Circumventing shortcuts in audio-visual deepfake detection datasets with unsupervised learning

Stefan Smeu^{*1} Dragos-Alexandru Boldisor^{*1} Dan Oneata² Elisabeta Oneata¹ ¹Bitdefender ²POLITEHNICA Bucharest

{ssmeu, dboldisor, eoneata}@bitdefender.com dan.oneata@gmail.com

Abstract

Good datasets are essential for developing and benchmarking any machine learning system. Their importance is even more extreme for safety critical applications such as deepfake detection—the focus of this paper. Here we reveal that two of the most widely used audio-video deepfake datasets suffer from a previously unidentified spurious feature: the leading silence. Fake videos start with a very brief moment of silence and, on the basis of this feature alone, we can separate the real and fake samples almost perfectly. As such, previous audio-only and audio-video models exploit the presence of silence in the fake videos and consequently perform worse when the leading silence is removed. To circumvent latching on such an unwanted artifact and possibly other unrevealed ones, we propose a shift from supervised to unsupervised learning by training models exclusively on real data. We show that by aligning selfsupervised audio-video representations we remove the risk of relying on dataset-specific biases and improve robustness in deepfake detection.

1. Introduction

Manipulated videos represent a threat to society as they have the potential of misleading people into believing actors with malicious intents. By spreading misinformation on social media platforms, people may be exposed to scams (e.g., identity theft operations), conspiracy theories and political misinformation. Therefore, deepfake detection methods are essential tools on a global scale.

The progress in automated deepfake detection is fueled by the datasets developed by the research community. Good quality data is essential for both training and benchmarking the progress of these methods. In recent years, numerous datasets have been proposed. Among the audio-video deepfake datasets, there have been released datasets that alter both streams [6, 23] or only one [36, 46, 56]; datasets with

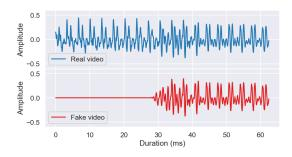


Figure 1. Audio-visual deepfake detection datasets have a silence bias: fake samples start with a brief moment of silence, which is not the case for real samples. Here we show the first 62.5 ms of the audio waveform for a real and the corresponding fake sample from the AV-Deepfake1M dataset [6].

full-video [23] or only local [4, 6] manipulations.

However, care has to be taken to ensure a good deepfake detection dataset. Any asymmetry in the preparation of fakes and reals can result in biases that correlate spuriously with the groundtruth label. For example, in the image domain, different preprocessing pipelines [8] or types of resizing [43] between real and fake samples paint an overly optimistic picture. In the audio domain, the very popular ASVSpoof19 dataset [56] has been shown to leak information about labels in the form of silence duration [35] or bitrate information [3]. Since many of the deepfake detection models are high capacity, they can easily use such artifacts as shortcuts for learning, consequently greatly impacting their ability to generalize in a real case scenario.

In this work, we first expose a bias present in two widely-adopted audio-video deepfake detection datasets, FakeAVCeleb [23] and AV-Deepfake1M [6]: a short moment of silence present at the beginning of manipulated videos (see Figure 1). Based on this information, a very simple silence classifier can reach a near-perfect performance of over 98% on both FakeAVCeleb and AV-Deepfake1M. Moreover, we observe that the silence distribution is similar across datasets, implying that prior methods may have potentially over estimated the generalization

^{*}Equal contribution.

performance based on this shortcut.

Introducing such biases when creating the datasets is unavoidable and there might be others that are more subtle and harder to reveal. To circumvent this problem, we show that one solution is a shift in learning paradigm, from the more common supervised setup to the unsupervised one [17, 44]. Removing fake samples from training eliminates the focus on the asymmetries induced by spurious artifacts. Moreover, this also has the potential to improve generalization among different manipulation techniques, since supervised detection methods tend to over-rely on generatorspecific fingerprints [34, 59]. By limiting to real data, we can also naturally leverage self-supervised representations, which have been shown to improve generalization [38].

To this end, we propose an approach, named AVH-Align, that learns a frame-level audio-video alignment score on top of AV-HuBERT features [49]. Since tampered videos are expected to have greater audio-video desynchronizations, this alignment score can effectively differentiate fake and real videos. We show that this approach is robust with respect to the identified shortcut of leading silence, and also outperforms other methods that do not use the silence bias, while not seeing any fake samples at training time.

To summarize, our work makes the following contributions: 1. We expose a previously unknown spurious feature in two of the most widely adopted deepfake detection datasets. 2. We analyze the impact of this shortcut on various state-of-the-art models. 3. We show that a way to mitigate such shortcuts is by training on real data only and we introduce a new method in this direction. Our code is available at: https://github.com/bit-ml/AVH-Align.

2. Related work

Audio-video deepfake detection. Many approaches for deepfake detection on videos have focused on the visual stream of information only [1, 5, 18, 19, 21, 50, 60]. But with the recent introduction of audio-visual datasets, (FakeAVCeleb [23], Deepfake TIMIT [25, 47], KODF [28], LAV-DF [4], AV-Deepfake-1M [6]), more research has shifted towards models that exploit both audio and video cues [17, 20, 27, 39, 48, 58]. An emerging trend in this direction is the use of pretrained representations in a selfsupervised way [17, 39]. But, different from our approach, these methods train the representations from scratch and use them as a first step in a more elaborated pipeline: supervised classification [39] or anomaly detection [17]. There are also works that similarly to us exploit the pretrained audio-video AV-HuBERT model [49] to extract representations [20, 48], but all of those methods are trained in the fully supervised learning paradigm.

Unsupervised deepfake detection. To make detection more generalizable across generators, a new direction is

to depart from the supervised paradigm and resort only to real data. There are two main classes of such unsupervised approaches: methods that rely on consistency checks and methods that treat the problem as an anomaly detection one. Among the first class, prior work proposed to verify that audio and visual streams align at a semantic level, for example, from the point of view of spoken content [2, 29], or at a representation level, based on the alignment of audio and video features [17, 44]. Consistency checks have also been used with respect to the identity of a speaker (comparing a query sample against real audio [41] or real images [44] of the target speaker) or between image and text modalities [44]. For the second class, deepfake detection as anomaly detection, recent work in the image domain has used the reconstruction loss of the query image to tell whether it is anomalous [14, 45]; for example, Ricker et al. [45] make the observation that images generated by a latent diffusion model (LDM) are easier to reconstruct by the LDM than real images. For the audio-visual domain, Feng et al. [17] use both classes of approaches: they use consistency checks to estimate synchronization between the two streams and then flag anomalies using density estimation.

3. Silence bias in audio-video datasets

In this section, we show that two popular datasets (Sec. 3.1) have a silence bias. We analyze its behavior and show that a simple classifier based on the leading silence alone can obtain almost perfect separation between fake and real samples (Sec. 3.2). This implies that the performance of prior work is susceptible to have been overestimated. For this reason we analyze its impact on various audio and audio-visual methods (Sec. 3.3).

3.1. Datasets

We consider two audio-visual datasets in our analysis: FakeAVCeleb [23] and AV-Deepfake1M [6]. They distinguish mainly in the fact that the first contains fullygenerated video sequences, while the second contains partially-manipulated sequences. Both are based on the VoxCeleb2 dataset [11], which consists of YouTube audiovideo of celebrities. Apart from the real samples—real video real audio (RVRA)—both datasets include three types of fake videos: real video fake audio (RVFA), fake video real audio (FVRA), and fake video fake audio (FVFA).

FakeAVCeleb contains 500 real videos from VoxCeleb2 and 19.5k fake videos (10k FVFA, 9k FVRA, 500 RVFA). The fake visual content was generated with face swapping methods (Faceswap [26] and FSGAN [37]) or the Wav2Lip lip syncing approach [42]. The fake audio content was generate with the voice cloning tool SV2TTS [22]. The dataset is diverse across age groups, genders, races, as well as with respect to the number of subjects in a single video, their

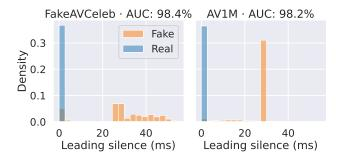


Figure 2. Normalized distribution plots of the leading silence duration for real and fake videos in the FakeAVCeleb (left) and AV-Deepfake1M (right) datasets. The fake samples start with 25–30 ms of silence.

placement, the visual and audio quality. In our experiments, we split the dataset in 70% (train and validation) and 30% (test). This split is kept consistent across all experiments.

AV-Deepfake1M is a large scale dataset, which consists of over one million videos and 2k subjects. As opposed to the FakeAVCeleb dataset, the manipulations here are local and consists of word-level replacements, insertions and deletions. The text manipulations are generated with the ChatGPT large language model. The fake video content is generated with the lip syncing method TalkLip [55], while the fake audio content is generated with the VITS [24] or YourTTS [7] methods. The authors ensure that the synthesized words share the same background noise with the full audio, by first extracting the audio noise with the Denoiser method [15] and then adding it to the synthesized words. The dataset is originally split into train, validation and test, with the test split having a different set of speakers than those encountered in the train and validation splits. For our experiments, we select training and validation samples from the original training split, and evaluate on 10k samples from the original validation split or on the full official test set.

3.2. Analysis of leading silence

We start by analyzing the silence distribution of the real and fake samples in the two considered datasets. We define the duration of the leading silence as the moment when the magnitude of the audio exceeds a certain threshold τ . For this experiment, we select this threshold to be $5 \cdot 10^{-4}$, but as we will shortly see, the results are robust to its choice. We carry this analysis only on the real (RVRA) and fully fake (FVFA) videos from each dataset's test set.

The results are shown in Figure 2. We observe that the real videos start with noise, while the fake samples have a leading silence of around 25–30 ms. The silence duration of fake samples is similar for both datasets, although the distribution is much sharper for the AV-Deepfake1M dataset. If we were to rank the samples based on this feature we

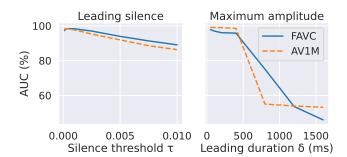


Figure 3. Left: The impact of the silence threshold on the leading silence classifier. Right: The impact of the leading duration on the maximum amplitude classifier.

would obtain an area under curve of the receiver operating characteristic curve (AUC) of over 98% for either datasets.

What counts as silence? For the previous experiment we have considered that silence is the signal that has an amplitude lower than $\tau = 5 \cdot 10^{-4}$. We investigate how sensitive the performance is to this threshold. We vary τ across a grid of values and show the results in Figure 3 (left). We observe that the results are strong as long as this threshold is small enough.

A different perspective: Maximum amplitude. Instead of looking at the silence duration, we can alternatively measure the maximum amplitude in the first δ seconds of the audio. Figure 3 shows the AUC obtained by ranking the samples based on this feature for various leading durations δ . We observe that this alternative measure also yields strong results (over 98% AUC), and that the optimum is obtained for a δ of around 30 ms, in line with the previous experiment. As we extend the window, the performance gets closer to random chance, AUC of 50%.

Other biases: Volume and trailing silence. If we extend the duration δ to cover the entire audio, we get an estimate of the maximum volume of the audio. This feature yields an AUC of 67.6% on FakeAVCeleb, which is much less than 98.4%, but still over random chance (50% AUC). Similarly, we have also investigated the trailing silence (the silence at the end of the audio) and have obtained AUC of over 99% for FakeAVCeleb. AV-Deepfake1M is less sensitive to these other biases, with values closer to 50%. While these biases are not as consistent as the leading silence, they are still problematic.

Why do fake samples have a leading silence? Given that we do not have access to generation process of the two datasets, it is challenging to pinpoint the exact reason for the occurrence of the leading silence bias. However, we speculate that this happens when the audio may be slightly shorter than the video counterpart. Note that this is a different reason from the silence observed in audio only datasets [35]. There the real audios had a leading silence, while the synthesized speech was silence-free. In the case of audiovideo datasets it might be challenging to completely avoid this problem, but an easy solution (for this particular bias) is to trim the leading silence. This is what we do in the next experiments.

Biases in other datasets. We consider three more datasets: LAV-DF [4], AVLips [31], DFDC [16]. We find that LAV-DF has a slight trailing silence bias (65% AUC), but it does not exhibit the other two biases (leading silence and volume). In the case of AVLips and DFDC we did not identify any of the three biases. This may happen because the samples in these datasets have real audio and the unmodified audio matches the visual sequence more precisely. This is confirmed by a fine-grained analysis on FakeAVCeleb, where we observe that on the FVRA split the biases are diminished (62.4% AUC for lead silence), while they persist on the RVFA split (100% AUC for lead silence).

3.3. Impact on prior work

We have shown that real and fake samples differ in terms of the leading silence. This is a simple feature which could be learned by the high-capacity neural networks. Here we investigate whether that is indeed the case for three existing methods:

- **RawNet2** [53], which is an audio-only method that operates on the raw waveform. Its architecture sequences sinc layers, convolutions, gated recurrent units and fully connected layers.
- **MDS** [10] (modality dissonance score), which is an audio-visual method that estimates the mismatch between audio and video segments. The score is computed as the distance between audio and visual features.
- **AVAD** [17] (audio-visual anomaly detection), which is an audio-visual method trained on real data only. The approach has two steps: first, it estimates the desynchronization between audio and video; then it estimates whether these patterns are typical of real data or anomalous.

We train the RawNet2 and MDS methods on both datasets using the code provided by the authors. For the AVAD we use the provided checkpoint (trained on LRS [52]) and do not retrain it since training code is not available. As a baseline we include our leading silence duration classifier described in the previous section.

We evaluate all methods in two settings: on the corresponding evaluation set and on a trimmed version of the same evaluation set. For the trimmed version, we discard the beginning of videos such that each of them starts with the first non-silent segment. We find the duration to discard by first computing the leading silence (using the same $5 \cdot 10^{-4}$ threshold on the magnitude) and then rounding it up to the nearest multiple of 1 / FPS (the reciprocal of the video's frame rate); this rounding ensures that the audio and

		Fake	AVCeleb	AV-De	epfake1M
Method	Mod.	Trim: 🗡	Trim: 🗸	Trim: 🗡	Trim: 🗸
Silence classifier	А	98.4	54.8 👭 43.6	98.2	50.6 🛛 47.6
RawNet2 [53]	А	99.9	97.3 1 2.6	99.9	88.1 😃 11.8
MDS [10]	AV	90.4	73.8 \mu 16.6	99.2	54.9 \mu 44.3
AVAD [17]	AV	95.2	95.2 ≈ 0.0	52.9	$52.9\ \simeq 0.0$

Table 1. The impact of leading silence on the performance (area under the receiver operator characteristic curve; AUC) for three existing deepfake detection methods and the silence classifier. Results are shown for RVRA-FVFA subsets.

video channels remain synchronized. For training, we do not perform trimming, but use the original dataset.

The results are shown in Table 1. First, we observe that the audio-based RawNet2 is the top performing method. Moreover, we see that the leading silence classifier is generally better than the two other approaches: MDS and AVAD. The relatively stable performance of AVAD indicates that this method dose not latch on the silence information.

In terms of the impact of the leading silence, we observe that removing it through trimming affects methods differently. As expected, the silence classifier is affected the most and its performance drops down to random chance on the trimmed data. RawNet2 is not as affected on the FakeAVCeleb, presumably because there is still enough information throughout the signal, but it suffers a larger hit on the more challenging AV-DeepFake1M, which has only partially-manipulated samples. MDS is affected by the leading silence bias on both FakeAVCeleb and AV-Deepfake1M, though significantly stronger on AV-Deepfake1M. AVAD is the most robust method, since this approach does not explicitly model the silence information. Finally, we notice that the RawNet2 audio-only method is best even on the trimmed settings. This is noteworthy since it is the first time an audio-only method has been applied to these datasets. This suggests that the audio stream is an important source of information that is often overlooked by prior work.

4. Modeling real data for deepfake detection

The previous section indicated that audio-visual datasets exhibit a silence bias which can easily be exploited. We want to develop a method that is robust to this bias (and possibly other uncovered ones) and still performs well. We have seen that models trained only on real data [17] are promising in being robust to the silence shortcut, but the performance was modest. To further improve them we propose to build on top of audio-focused self-supervised features. Self-supervised features have shown strong generalization for both visual [13, 38] and audio [40, 41] deepfake detection. We choose audio-focused self-supervised features be-

cause the audio models showed strong performance in the previous section. Note that we cannot rely on audio-only models because there are cases where manipulations appear only in the visual domain (the fake video, real audio case).

4.1. Method

We propose a method that aligns AV-HuBERT [49] features on real data. First, we extract audio and visual frame-level features with a pretrained AV-HuBERT model. Then, on top of these features we learn a network to better align them. The alignment network is learnt on real samples by matching each video frame to its corresponding audio frame [17]. We call our method AVH-Align (AV-HuBERT Aligned) and show its depiction in Figure 4.

Self-supervised features. We use AV-HuBERT to represent both the audio and visual content of a video. AV-HuBERT is a Transformer network trained in a selfsupervised way to predict iteratively refined centroids from masked inputs. The features extracted by AV-HuBERT encode audio information as proved by its strong performance on tasks such as lip reading or noisy audio-visual speech recognition. We extract the audio and visual representations independently: to extract audio features we mask the visual input, to extract visual features we mask the audio input. For a video, we obtain audio features a_i and visual features v_i features for each time step *i*. Both representations are 1024 dimensional and have a temporal resolution of 25 frames per second.

Alignment network. To tell how well the audio and visual features match each other, we first independently L2 normalize the feature vectors and then feed them into a network Φ . This is implemented as a multi-layer perceptron (MLP) over the concatenated normalized audio and visual features:

$$\Phi_{ij} = \mathrm{MLP}\left(\left[\mathbf{a}_i; \mathbf{v}_j\right]\right). \tag{1}$$

The MLP has four layers, which progressively reduce the feature dimensionality, with layers mapping from the AV-HuBERT feature size of 1024 to 512, 256, 128, and finally to a single output. Each hidden layer includes Layer Normalization and ReLU activations.

Loss function. To learn the alignment network Φ we maximize the probability of an audio frame \mathbf{a}_i to match the corresponding video frame \mathbf{v}_i ; this probability is defined as:

$$p(\mathbf{v}_i|\mathbf{a}_i) = \frac{\exp \Phi_{ii}}{\sum_{k \in \mathcal{N}(i)} \exp \Phi_{ik}},$$
(2)

where $\mathcal{N}(i)$ represents the temporal neighborhood around the frame *i*. In our case $\mathcal{N}(i)$ contains the 30 neighboring frames around *i*. We define the final loss as the negative probabilities averaged across the entire video:

$$\mathcal{L} = -\frac{1}{T} \sum_{i=1}^{T} \log p(\mathbf{v}_i | \mathbf{a}_j).$$
(3)

This loss is similar to the contrastive loss InfoNCE [54], which was also used for deepfake detection [17, 39].

Inference. Once Φ is learned, we can estimate the fakeness score as the negative of Φ_{ii} for each audio–video frame pair in a video; aligned audio–video frame pairs should yield lower scores. Then we compute an overall alignment score for the entire video by pooling the per-frame scores using the log-sum-exp function (a smooth version of the max function).

Supervised variant. To understand the impact of the silence bias on the standard supervised learning paradigm, we design a supervised variant, AVH-Align/sup, that uses the same features and alignment network as AVH-Align, but a classification loss. In this setup we assume that apart from the real videos, we also have access to fake videos in the training set, with corresponding labels y. To obtain a pervideo fakeness probability, we first pool the negated perframe scores Φ_{ii} with the log-sum-exp function and then we apply the sigmoid function σ . Finally, we optimize the binary cross-entropy (BCE) loss:

$$\mathcal{L}_{sup} = BCE\left(\sigma(\log sum \exp(-\Phi_{ii})), y\right).$$
(4)

4.2. Experimental setup

Datasets and metrics. We conducted our experiments on the two datasets introduced in Sec. 3.1: FakeAVCeleb and AV-Deepfake1M. For FakeAVCeleb, we use 70% of the dataset for training and validation, and the rest of 30% for testing. For AV-Deepfake1M, we evaluate on 10k samples from the original validation set, but for the best performing models we also report results on the official withheld test set. To train AVH-Align, we use 50k real samples from the training set of AV-Deepfake1M (45k samples for training and 5k for validation). Since AV-Deepfake1M is based on VoxCeleb2, these samples originate from Vox-Celeb2. To train the supervised variant, AVH-Align/sup, on AV-Deepfake1M, we select the same number of samples (45k for training and 5k for validation), but this time coming from both the real and fake classes. For both datasets, we evaluate video-level detection. Following prior work, we report results in terms of the area under the receiver operator characteristic curve (AUC) and average precision (AP), with the fake class being the positive class.

Implementation details. For AVH-Align we use a learning rate scheduler with a patience of 5 epochs and a factor of 0.1, with a starting learning rate of 10^{-5} . The training is

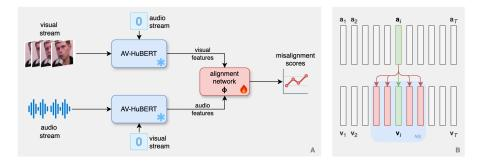


Figure 4. Overview of the AVH-Align method. A: We use the pretrained AV-HuBERT model to extract self-supervised features which we further align with a learnable network Φ . Note that we use a single AV-HuBERT model, but make two forward passes to obtain audio-only and video-only features (instead of a single set of multimodal features). B: At training we maximize the alignment score Φ_{ii} , between the audio features \mathbf{a}_i at time step i and the corresponding video features \mathbf{v}_i , while minimizing the alignment Φ_{ik} to the other features \mathbf{v}_k in a neighboring window $\mathcal{N}(i)$.

				Metric: AUC				Metric: AP			
				FakeA	VCeleb	AV-Dee	pfake1M	FakeA	VCeleb	AV-Dee	pfake1M
Method	Modality	Train type	Train data	Trim: 🗡	Trim: 🗸	Trim: 🗡	Trim: 🗸	Trim: 🗡	Trim: 🗸	Trim: 🗡	Trim: 🗸
AVH-Align/sup AVH-Align/sup	AV AV	sup. sup.	FAVC AV1M	99.2 77.5	99.2 ≅ 70.8 µ	69.0 100.0	63.6 µ 83.1 µ	100.0 99.4	100.0 ≃ 99.1 ≃	84.1 100.0	82.2 ↓ 94.4 µ
AVAD [17] SpeechForensics [30] AVH-Align	AV AV AV	unsup. unsup. unsup.	LRS VoxCeleb2 VoxCeleb2	84.5 98.8 94.6	84.7 ≃ 98.8 ≃ 94.6 ≃	54.3 68.8 85.9	54.3 ≅ 68.2 ≅ 83.5 ↓	99.5 100.0 99.8	99.5 ≃ 100.0 ≃ 99.8 ≃	76.3 83.7 94.3	76.3 ≃ 83.5 ≃ 93.5 ≃

Table 2. Comparison of AVH-Align and AVH-Align/sup on FakeAVCeleb (FAVC) and AV-Deepfake1M (AV1M) original and trimmed datasets. AVH-Align is not impacted by the presence of leading silence in the original datasets, showing similar performance on the trimmed versions. In contrast, the AUC performance of AVH-Align/sup degrades by 16.9% when tested on the trimmed variant of AV1M.

stopped if there is no loss improvement on the validation set for 10 consecutive epochs. AVH-Align/sup is learned using an Adam optimizer with a learning rate of 10^{-3} . For the AV-HuBERT feature extractor we use the checkpoint pretrained on LRS3 and VoxCeleb2 and finetuned on LRS3 for visual speech recognition.

4.3. Experimental results

We train our method, AVH-Align, as well as its supervised variant, AVH-Align/sup, on the two datasets, FakeAVCeleb and AV-Deepfake1M, and evaluate on either of them (that is, both in-domain and out-of-domain). For each evaluation, in addition to the original set, we also consider the trimmed version of the validation dataset (trim: \checkmark). The trimming is performed as described in Sec. 3.3. We always use the untrimmed, original data for training. Results are shown in Table 2.

Impact of leading silence bias. We observe that AVH-Align is robust to the leading silence bias: trimming the silence has no effect on FakeAVCeleb and only a slight effect on AV-Deepfake1M (2.4% AUC). On the other hand, the performance of the supervised variant, AVH-Align/sup, decreases considerably when testing on AV- Deepfake1M (by 16.9% or 5.4% AUC, depending on the train set). On FakeAVCeleb removing the leading silence has no impact for AVH-Align/sup, when training also on FakeAVCeleb. This may happen because FakeAVCeleb has full manipulations and there is other useful information in the video. Instead, when training on the locally-manipulated AV-Deepfake1M, the difference becomes significant (6.7% AUC).

Comparison with other unsupervised methods. We compare our results with those of AVAD [17] and SpeechForensics [30], which are also usupervised methods, trained on real data only. Similar to AVH-Align they are not impacted by the spurious leading silence, showing nearly identical results for trimmed and untrimmed datasets. However, their overall performance is considerably worse than ours on the AV-Deepfake1M dataset.

Score visualization. Figure 5 shows the per frame scores obtained by the two methods, AVH-Align and AVH-Align/sup, together with the groundtruth manipulated interval. For the AVH-Align method, the scores represent the misalignment probability between the audio and visual streams at each time frame; for the AVH-Align/sup method, the scores represent the probability of an audio-video frame

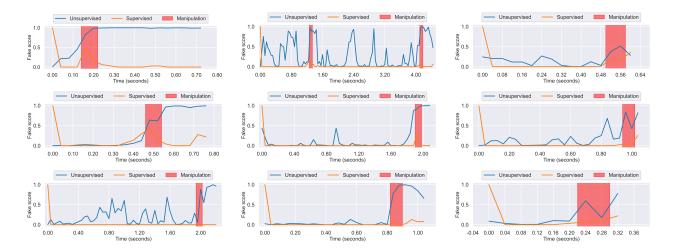


Figure 5. Per frame fakeness probabilities for AVH-Align and AVH-Align/sup on AV-Deepfake1M. AVH-Align/sup always marks the first frame—corresponding usually to the leading silence—as fake, thus confirming that it uses the bias to distinguish between real and fake videos. AVH-Align is not affected by the presence of the leading silence. The fakeness probabilities for AVH-Align can be interpreted as misalignment probabilities, which is why they are higher during or after the manipulated region.

of being fake. We see that AVH-Align/sup always predicts the first frame as being fake, confirming once again that it has learned to associate the spurious leading silence with a video being fake. When detected, the actual fake region is given a considerable lower fakeness probability than that assigned to the leading silence. On the other hand, AVH-Align is not affected by the presence of leading silence. In this case the manipulated areas have higher misalignment scores, a frame-level evaluation yielding 77.7% AUC. We do notice that there are other regions in the video that get a high misalignment score. This happens because the separation and re-composition of the audio and video streams can introduce desynchronizations between the two even in areas that were not intentionally manipulated.

4.4. Comparison on the official AV-Deepfake1M test

To further verify our conclusions, we evaluate our approach on the official test set of the AV-Deepfake1M dataset for which the labels are witheld. The main difference between the validation set, used in the previous section, and the test set are the subject identities: the test subjects are unseen at train time. We obtain the results by submitting our prediction to the official competition server. Our results are compared against those of other methods based on the values reported in the AV-Deepfake1M paper [6].

The results shown in Table 3 are in line to those obtained on the validation split (Table 2). Compared to the rest of the methods, AVH-Align has the highest performance (85.24% AUC) even if has seen only real data at training. The silence classifier described in Sec. 3 obtains again a performance of over 98% AUC, indicating that the test set suffers from the same spurious feature as the training and validation splits.

Methods	Modality	AUC
Segment-level methods		
Meso4 [1]	V	54.53
MesoInception4 [1]	V	57.16
MDS [10]	AV	56.57
MARLIN [5]	V	58.03
Frame-level methods		
Meso4 [1]	V	63.05
MesoInception4 [1]	V	64.04
Xception [9]	V	68.68
EfficientViT [12]	V	65.51
Ours		
AVH-Align	AV	85.24
AVH-Align/sup	AV	99.90
Silence classifier	А	98.44

Table 3. Results on the official AV-Deepfake1M test set. Except the methods that have access to the leading silence bias (shown in red), AVH-Align performs best with 85.24% AUC. Having access to the leading silence bias, the silence classifier and AVH-Align/sup show almost perfect performance of over 98% AUC.

Other methods that are trained at video level do not have access to the silence bias, and hence show only modest performance. Instead, we expect audio-based methods to use the bias and return over optimistic results. This is indeed the case for the supervised variant, AVH-Align/sup, which returns an AUC of 99.90% on the official test set.

4.5. Further analysis

Ablation of AVH-Align components. Here we analyze the impact of various design choices on the performance of the AVH-Align method. Specifically, we investigate the following: 1) removing feature normalization; 2) reducing the

	Configuration	FAVC	AV1M	AVLips
	AVH-Align	94.6	85.9	86.3
1	Feature norm: X	92.4	84.8	86.1
2	Train size: 8.7k	89.1	82.5	83.0
3	Score pooling: mean	97.4	76.8	88.8
4	AV-HuBERT: LRS3	84.8	60.3	80.1
5	Alignment net: Linear	31.5	51.9	43.4

Table 4. Ablation of the main components of AVH-Align in terms of AUC. Mean score pooling helps when videos are fully generated (FAVC, AVLips). Other ablations degrade the performance.

training set size from 45,000 to 8,782 samples (the real ones from the AVH-Align/sup train set); 3) using mean score pooling instead of log-sum-exp; 4) extracting features with the AV-HuBERT checkpoint pretrained on LRS3 only instead of LRS3 and VoxCeleb2; 5) using a linear layer instead of MLP. Results are shown in Table 4. All ablations lead to a decrease in performance with the exception of mean score pooling for FakeAVCeleb and AVLips. This is expected, however, since fake videos in FakeAVCeleb and AVLips are manipulated at every frame, while AV-Deepfake1M has only locally-manipulated fake videos.

Impact of VoxCeleb2 pretraining. Both FakeAVCeleb and AV1M datasets use VoxCeleb2 as their source dataset. Can there be a data leakage from AV-HuBERT VoxCeleb2 features to these datasets? We evaluate on a dataset that is not using VoxCeleb2, AVLips [31]. We observe that Vox-Celeb2 features perform better even on this dataset, suggesting that these features are simply stronger than LRS3 features. This is may be explained by the size of VoxCeleb data (about four times larger than LRS3) and is in line with the results on other downstream tasks (e.g., lip reading [49]).

Analysis of AVH-Align/sup architecture. We investigate how a simpler alignment network impacts the supervised model. To this end, we train a linear layer on top of the AV-HuBERT representations instead of the MLP network. In Table 5, we observe that unlike the unsupervised case where a linear layer was too weak to learn, here a linear layer performs as well or even better than the MLP. The largest difference between the MLP and then linear layer is observed when training on FakeAVCeleb and testing on AV-Deepfake1M. With a linear layer, the performance drop from untrimmed to trimmed AV-Deepafake1M is 19.3% (from 85.9% to 66.6% AUC), while with an MLP, the drop is 5.4% (from 69.0% to 63.6% AUC).

5. Discussion

We discuss how our conclusions fit into the broader scope of deepfake detection.

A different evaluation paradigm. We observed nearperfect performance on datasets such as FakeAVCeleb and

		FakeAVCeleb		AV-Deepfake1M		
Architecture	Train data	Trim: 🗡	Trim: 🗸	Trim: 🗡	Trim: 🗸	
Linear	FakeAVCeleb	99.6	99.5	85.9	66.6	
MLP	FakeAVCeleb	99.2	99.2	69.0	63.6	
Linear	AV-Deepfake1M	76.2	69.7	99.9	83.2	
MLP	AV-Deepfake1M	77.5	70.8	100.0	83.1	

Table 5. Architecture analysis of AVH-Align/sup. In most cases, the linear and MLP architectures perform similarly.

AV-Deepfake1M. The reasons are that the same generative models were used in both train and test, as well as the unintentional leakage of spurious features. The latter also affects cross-dataset performance, *e.g.*, training on FakeAVCeleb and testing on AV-Deepfake1M still yields strong performance. In a realistic scenario, however, we are not given access to the generators, nor to the pre-processing or postprocessing steps, which introduce unintentional alterations. Each deepfake released in the wild may be created through a different set of tools, unknown apriori. As such, we believe that another way of gauging the progress of deepfake detection is by refraining the training to real data only.

Circumventing shortcuts through alignment. Modeling real data is a way to avoid shortcuts in the data. A different direction is taken in the very recent work of Rajan *et al.* [43]. The idea is to generate fake samples by reconstructring real samples through a generator of choice. This approach ensures that fakes and reals are aligned, avoiding spurious features. On the other hand, this forces the model to focus on the fingerprint of the generator, hindering generalizability. Moreover, by equating fake to a fingerprint, we become susceptible to laundering [32], lose the ability to localise [33, 51] and distinguish benign fakes (*e.g.*, superresolution images [57]). We believe that both directions (alignment and real data) are complementary perspectives that should be considered to tackle the multi-faceted problem of deepfake detection.

6. Conclusions

In this paper we exposed a previously unknown bias in two widely adopted audio-video deepfake detection datasets a leading silence in fake videos. We showed that models exposed to this bias during training are prone to rely on it when deciding the authenticity of a video, thus displaying overly optimistic results. As an alternative, we propose to shift the learning paradigm towards unsupervised learning on real data only. Specifically, we find that self-supervised audio-video representations coupled with an alignment network trained on real videos produce more robust and consistent results. Our work raises awareness regarding dataset design and evaluation of deepfake detection.

Acknowledgments

This work was supported in part by the EU Horizon projects AI4TRUST (No. 101070190) and ELIAS (No. 101120237), and by CNCS-UEFISCDI (PN-IV-P7-7.1-PTE-2024-0600).

References

- Darius Afchar, Vincent Nozick, Junichi Yamagishi, and Isao Echizen. MesoNet: A compact facial video forgery detection network. In WIFS, page 1–7, 2018. 2, 7
- [2] Matyas Bohacek and Hany Farid. Lost in translation: Lipsync deepfake detection from audio-video mismatch. In *CVPR*, pages 4315–4323, 2024. 2
- [3] Stefano Borzì, Oliver Giudice, Filippo Stanco, and Dario Allegra. Is synthetic voice detection research going into the right direction? In *CVPRW*, pages 71–80, 2022. 1
- [4] Zhixi Cai, Shreya Ghosh, Abhinav Dhall, Tom Gedeon, Kalin Stefanov, and Munawar Hayat. Glitch in the matrix: A large scale benchmark for content driven audio-visual forgery detection and localization. *Comput. Vis. Image Underst.*, 236:103818, 2023. 1, 2, 4
- [5] Zhixi Cai, Shreya Ghosh, Kalin Stefanov, Abhinav Dhall, Jianfei Cai, Hamid Rezatofighi, Reza Haffari, and Munawar Hayat. MARLIN: Masked autoencoder for facial video representation learning, 2023. 2, 7
- [6] Zhixi Cai, Shreya Ghosh, Aman Pankaj Adatia, Munawar Hayat, Abhinav Dhall, Tom Gedeon, and Kalin Stefanov. AV-Deepfake1M: A large-scale LLM-driven audio-visual deepfake dataset, 2024. 1, 2, 7
- [7] Edresson Casanova, Julian Weber, Christopher Dane Shulby, Arnaldo Cândido Júnior, Eren Gölge, and Moacir A. Ponti. YourTTS: Towards zero-shot multi-speaker TTS and zeroshot voice conversion for everyone. In *ICML*, pages 2709– 2720, 2022. 3
- [8] Lucy Chai, David Bau, Ser-Nam Lim, and Phillip Isola. What makes fake images detectable? understanding properties that generalize. In *ECCV*, pages 103–120, 2020. 1
- [9] François Chollet. Xception: Deep learning with depthwise separable convolutions. In *CVPR*, pages 1800–1807, 2017.
 7
- [10] Komal Chugh, Parul Gupta, Abhinav Dhall, and Ramanathan Subramanian. Not made for each other-audiovisual dissonance-based deepfake detection and localization. In ACMM, pages 439–447, 2020. 4, 7
- [11] J. S. Chung, A. Nagrani, and A. Zisserman. VoxCeleb2: Deep speaker recognition. In *Interspeech*, 2018. 2
- [12] Davide Alessandro Coccomini, Nicola Messina, Claudio Gennaro, and Fabrizio Falchi. Combining EfficientNet and vision transformers for video deepfake detection. In *ICIAP*, pages 219–229, 2022. 7
- [13] Davide Cozzolino, Giovanni Poggi, Riccardo Corvi, Matthias Nießner, and Luisa Verdoliva. Raising the bar of AI-generated image detection with CLIP. In *CVPR*, pages 4356–4366, 2024. 4

- [14] Davide Cozzolino, Giovanni Poggi, Matthias Nießner, and Luisa Verdoliva. Zero-shot detection of AI-generated images. In *ECCV*, pages 54–72, 2024. 2
- [15] Alexandre Défossez, Gabriel Synnaeve, and Yossi Adi. Real time speech enhancement in the waveform domain. In *Inter-speech*, pages 3291–3295, 2020. 3
- [16] Brian Dolhansky, Joanna Bitton, Ben Pflaum, Jikuo Lu, Russ Howes, Menglin Wang, and Cristian Canton Ferrer. The deepfake detection challenge (dfdc) dataset. *arXiv preprint arXiv:2006.07397*, 2020. 4
- [17] Chao Feng, Ziyang Chen, and Andrew Owens. Selfsupervised video forensics by audio-visual anomaly detection. In *CVPR*, pages 10491–10503, 2023. 2, 4, 5, 6
- [18] Alexandros Haliassos, Konstantinos Vougioukas, Stavros Petridis, and Maja Pantic. Lips don't lie: A generalisable and robust approach to face forgery detection. In *CVPR*, pages 5039–5049, 2021. 2
- [19] Alexandros Haliassos, Rodrigo Mira, Stavros Petridis, and Maja Pantic. Leveraging real talking faces via selfsupervision for robust forgery detection. In CVPR, pages 14950–14962, 2022. 2
- [20] Ammarah Hashmi, Sahibzada Adil Shahzad, Chia-Wen Lin, Yu Tsao, and Hsin-Min Wang. AVTENet: Audio-visual transformer-based ensemble network exploiting multiple experts for video deepfake detection. *CoRR*, abs/2310.13103, 2023. 2
- [21] Baojin Huang, Zhongyuan Wang, Jifan Yang, Jiaxin Ai, Qin Zou, Qian Wang, and Dengpan Ye. Implicit identity driven deepfake face swapping detection. In *CVPR*, pages 4490–4499, 2023. 2
- [22] Ye Jia, Yu Zhang, Ron J. Weiss, Quan Wang, Jonathan Shen, Fei Ren, Zhifeng Chen, Patrick Nguyen, Ruoming Pang, Ignacio López-Moreno, and Yonghui Wu. Transfer learning from speaker verification to multispeaker text-to-speech synthesis. In *NeurIPS*, pages 4485–4495, 2018. 2
- [23] Hasam Khalid, Shahroz Tariq, Minha Kim, and Simon S. Woo. FakeAVCeleb: A novel audio-video multimodal deepfake dataset. In *NeurIPS Datasets and Benchmarks*, 2021. 1, 2
- [24] Jaehyeon Kim, Jungil Kong, and Juhee Son. Conditional variational autoencoder with adversarial learning for end-toend text-to-speech. In *ICML*, pages 5530–5540, 2021. 3
- [25] Pavel Korshunov and Sébastien Marcel. DeepFakes: A new threat to face recognition? Assessment and detection. *CoRR*, abs/1812.08685, 2018. 2
- [26] Iryna Korshunova, Wenzhe Shi, Joni Dambre, and Lucas Theis. Fast face-swap using convolutional neural networks. In *ICCV*, pages 3697–3705, 2017. 2
- [27] Christos Koutlis and Symeon Papadopoulos. DiMoDif: Discourse modality-information differentiation for audio-visual deepfake detection and localization. *CoRR*, abs/2411.10193, 2024. 2
- [28] Patrick Kwon, Jaeseong You, Gyuhyeon Nam, Sungwoo Park, and Gyeongsu Chae. KoDF: A large-scale Korean deepfake detection dataset. In *ICCV*, pages 10744–10753, 2021. 2

- [29] Xiaolou Li, Zehua Liu, Chen Chen, Lantian Li, Li Guo, and Dong Wang. Zero-shot fake video detection by audio-visual consistency. *CoRR*, abs/2406.07854, 2024. 2
- [30] Yachao Liang, Min Yu, Gang Li, Jianguo Jiang, Boquan Li, Feng Yu, Ning Zhang, Xiang Meng, and Weiqing Huang. SpeechForensics: Audio-visual speech representation learning for face forgery detection. In *NeurIPS*, 2024. 6
- [31] Weifeng Liu, Tianyi She, Jiawei Liu, Boheng Li, Dongyu Yao, Ziyou Liang, and Run Wang. Lips are lying: Spotting the temporal inconsistency between audio and visual in lipsyncing deepfakes. In *NeurIPS*, pages 91131–91155, 2024. 4, 8
- [32] Sara Mandelli, Paolo Bestagini, and Stefano Tubaro. When synthetic traces hide real content: Analysis of stable diffusion image laundering. *CoRR*, abs/2407.10736, 2024. 8
- [33] Hannes Mareen, Dimitrios Karageorgiou, Glenn Van Wallendael, Peter Lambert, and Symeon Papadopoulos. TGIF: Text-guided inpainting forgery dataset. *CoRR*, abs/2407.11566, 2024. 8
- [34] Francesco Marra, Diego Gragnaniello, Luisa Verdoliva, and Giovanni Poggi. Do GANs leave artificial fingerprints? In *MIPR*, pages 506–511, 2019. 2
- [35] Nicolas M. Müller, Franziska Dieckmann, Pavel Czempin, Roman Canals, and Konstantin Böttinger. Speech is silver, silence is golden: What do ASVspoof-trained models really learn? *CoRR*, abs/2106.12914, 2021. 1, 4
- [36] Nicolas M. Müller, Piotr Kawa, Wei Herng Choong, Edresson Casanova, Eren Gölge, Thorsten Müller, Piotr Syga, Philip Sperl, and Konstantin Böttinger. MLAAD: The multi-language audio anti-spoofing dataset. In *IJCNN*, pages 1–7, 2024. 1
- [37] Yuval Nirkin, Yosi Keller, and Tal Hassner. FSGAN: Subject agnostic face swapping and reenactment. In *ICCV*, pages 7183–7192, 2019. 2
- [38] Utkarsh Ojha, Yuheng Li, and Yong Jae Lee. Towards universal fake image detectors that generalize across generative models. In *CVPR*, pages 24480–24489, 2023. 2, 4
- [39] Trevine Oorloff, Surya Koppisetti, Nicolò Bonettini, Divyaraj Solanki, Ben Colman, Yaser Yacoob, Ali Shahriyari, and Gaurav Bharaj. AVFF: Audio-visual feature fusion for video deepfake detection. In *CVPR*, pages 27102–27112, 2024. 2, 5
- [40] Octavian Pascu, Adriana Stan, Dan Oneata, Elisabeta Oneata, and Horia Cucu. Towards generalisable and calibrated audio deepfake detection with self-supervised representations. In *Interspeech*, pages 4828–4832, 2024. 4
- [41] Alessandro Pianese, Davide Cozzolino, Giovanni Poggi, and Luisa Verdoliva. Training-free deepfake voice recognition by leveraging large-scale pre-trained models. In ACM Workshop on Information Hiding and Multimedia Security, page 289–294, 2024. 2, 4
- [42] K R Prajwal, Rudrabha Mukhopadhyay, Vinay P. Namboodiri, and C.V. Jawahar. A lip sync expert is all you need for speech to lip generation in the wild. In ACMM, 2020. 2
- [43] Anirudh Sundara Rajan, Utkarsh Ojha, Jedidiah Schloesser, and Yong Jae Lee. On the effectiveness of dataset alignment for fake image detection. *CoRR*, abs/2410.11835, 2024. 1, 8

- [44] Tal Reiss, Bar Cavia, and Yedid Hoshen. Detecting deepfakes without seeing any. *CoRR*, abs/2311.01458, 2023. 2
- [45] Jonas Ricker, Denis Lukovnikov, and Asja Fischer. AEROB-LADE: Training-free detection of latent diffusion images using autoencoder reconstruction error. In CVPR, pages 9130– 9140, 2024. 2
- [46] Andreas Rossler, Davide Cozzolino, Luisa Verdoliva, Christian Riess, Justus Thies, and Matthias Niessner. FaceForensics++: Learning to detect manipulated facial images. In *ICCV*, 2019. 1
- [47] Davide Salvi, Brian C. Hosler, Paolo Bestagini, Matthew C. Stamm, and Stefano Tubaro. TIMIT-TTS: A text-to-speech dataset for multimodal synthetic media detection. *IEEE Access*, 11:50851–50866, 2023. 2
- [48] Sahibzada Adil Shahzad, Ammarah Hashmi, Yan-Tsung Peng, Yu Tsao, and Hsin-Min Wang. AV-Lip-Sync+: Leveraging AV-HuBERT to exploit multimodal inconsistency for video deepfake detection. *CoRR*, abs/2311.02733, 2023. 2
- [49] Bowen Shi, Wei-Ning Hsu, Kushal Lakhotia, and Abdelrahman Mohamed. Learning audio-visual speech representation by masked multimodal cluster prediction. In *ICLR*, 2022. 2, 5, 8
- [50] Kaede Shiohara and Toshihiko Yamasaki. Detecting deepfakes with self-blended images. In CVPR, pages 18699– 18708, 2022. 2
- [51] Stefan Smeu, Elisabeta Oneata, and Dan Oneata. DeCLIP: Decoding CLIP representations for deepfake localization. *CoRR*, abs/2409.08849, 2024. 8
- [52] Joon Son Chung, Andrew Senior, Oriol Vinyals, and Andrew Zisserman. Lip reading sentences in the wild. In Proceedings of the IEEE conference on computer vision and pattern recognition, pages 6447–6456, 2017. 4
- [53] Hemlata Tak, Jose Patino, Massimiliano Todisco, Andreas Nautsch, Nicholas Evans, and Anthony Larcher. End-to-end anti-spoofing with RawNet2. In *ICASSP*, pages 6369–6373, 2021. 4
- [54] Aäron van den Oord, Yazhe Li, and Oriol Vinyals. Representation learning with contrastive predictive coding. *CoRR*, abs/1807.03748, 2018. 5
- [55] Jiadong Wang, Xinyuan Qian, Malu Zhang, Robby T. Tan, and Haizhou Li. Seeing what you said: Talking face generation guided by a lip reading expert. In *CVPR*, pages 14653– 14662, 2023. 3
- [56] Xin Wang, Junichi Yamagishi, Massimiliano Todisco, Héctor Delgado, Andreas Nautsch, Nicholas W. D. Evans, Md. Sahidullah, Ville Vestman, Tomi Kinnunen, Kong Aik Lee, Lauri Juvela, Paavo Alku, Yu-Huai Peng, Hsin-Te Hwang, Yu Tsao, Hsin-Min Wang, Sébastien Le Maguer, Markus Becker, and Zhen-Hua Ling. ASVspoof 2019: A large-scale public database of synthesized, converted and replayed speech. *Comput. Speech Lang.*, 64:101114, 2020. 1
- [57] Zhiyuan Yan, Taiping Yao, Shen Chen, Yandan Zhao, Xinghe Fu, Junwei Zhu, Donghao Luo, Li Yuan, Chengjie Wang, Shouhong Ding, and Yunsheng Wu. DF40: Toward next-generation deepfake detection. *CoRR*, abs/2406.13495, 2024. 8
- [58] Wenyuan Yang, Xiaoyu Zhou, Zhikai Chen, Bofei Guo, Zhongjie Ba, Zhihua Xia, Xiaochun Cao, and Kui Ren.

AVoiD-DF: Audio-visual joint learning for detecting deepfake. *IEEE Trans. Inf. Forensics Secur.*, 18:2015–2029, 2023. 2

- [59] Ning Yu, Larry S Davis, and Mario Fritz. Attributing fake images to GANs: Learning and analyzing GAN fingerprints. In *CVPR*, pages 7556–7566, 2019. 2
- [60] Yinglin Zheng, Jianmin Bao, Dong Chen, Ming Zeng, and Fang Wen. Exploring temporal coherence for more general video face forgery detection. In *ICCV*, pages 15024–15034, 2021. 2