Design and Optimization of a Metamaterial Absorber for Solar Energy Harvesting in the THz Frequency Range

Nafisa Anjum *, and Alok Kumar Paul [†] *[†]Dept. of Electrical & Electronic Engineering (EEE), Rajshahi University of Engineering & Technology (RUET), Bangladesh Email: nafisaanjum9999@gmail.com, alok@eee.ruet.ac.bd

arXiv:2410.15654v1 [physics.optics] 21 Oct 2024

Abstract—This paper introduces the design and comprehensive characterization of a novel three-layer metamaterial absorber. engineered to exploit the unique optical properties of gold, vanadium dioxide, and silicon dioxide. At the core of this design, silicon dioxide serves as a robust substrate that supports an intricately structured layer of gold and a top layer of vanadium dioxide. This configuration is optimized to harness and enhance absorption capabilities effectively across a broadband terahertz (THz) spectrum. The absorber demonstrates an extensive absorption bandwidth of 3.00 THz, spanning frequencies from 2.414 THz to 5.417 THz. Remarkably, throughout this range, the device maintains a consistently high absorption efficiency, exceeding 90%. This efficiency is characterized by two sharp absorption peaks located at 2.638 THz and 5.158 THz, which signify the precise tuning of the metamaterial structure to interact optimally with specific THz frequencies. The absorbance of the proposed model is almost equal to 99%. This absorber is polarization insensitive. The development of this absorber involved a series of theoretical simulations backed by experimental validations, which helped refine the metamaterial's geometry and material composition. This process illuminated the critical role of the dielectric properties of silicon dioxide and the plasmonic effects induced by gold and vanadium dioxide layers, which collectively contribute to the high-performance metrics observed.

Index Terms—Metamaterial, Absorber, THz, Broadband, Absorbance.

I. INTRODUCTION

Metamaterials, engineered composites that exhibit properties not typically found in nature, have captivated the scientific community since their theoretical inception and subsequent experimental realization in the late 20th and early 21st centuries. These materials are primarily defined by their structure rather than their composition, enabling unprecedented control over electromagnetic waves, sound, and other physical phenomena. The potential applications of metamaterials span from revolutionary advancements in optics and telecommunications to innovative solutions in acoustics and beyond [1].

The exploration of metamaterials began with Veselago's theory of negative refractive indices, leading to significant progress when Smith *et al.* [2] demonstrated negative refraction. Their work not only confirmed Veselago's predictions but also showcased practical examples of electromagnetic metamaterials that could manipulate microwave frequencies [2]. A class of artificial materials known as "metamaterial absorbers"

is created to have exceptional electromagnetic absorption qualities not present in natural materials. These materials utilize sub-wavelength resonant structures to absorb electromagnetic waves almost perfectly within a given frequency range. For optimal electromagnetic responses, such as perfect impedance matching and minimal reflection, the precise arrangement and geometry of metamaterial absorber elements are crucial [3].

Metamaterial solar absorbers have the potential to significantly enhance solar energy absorption efficiency by leveraging the unique properties of these engineered structures, surpassing the capabilities of traditional materials. By carefully designing the dimensions, forms, and configurations of their components, these absorbers achieve exceptional absorption and light trapping over a broad spectrum of solar radiation [4]. Metamaterials can operate across various frequency ranges, with particular interest in the terahertz (THz) range. Terahertz metamaterial absorbers are highly structured materials designed to achieve near-perfect absorption of THz radiation by exploiting the special interactions that occur between electromagnetic waves and metamaterials within the terahertz range (approximately 0.1 to 10 THz) [4].

II. LITERATURE REVIEW

Over the past two decades, numerous designs for THz metamaterial absorbers have been proposed. In 2002, Gay-Balmaz and Martin introduced a single split-ring resonator (SSR) with a frequency around 1 GHz, demonstrating the capability of metamaterials to manipulate electromagnetic waves at microwave frequencies [5]. By dividing two metallic resonators with a substrate, Landy *et al.* (2008) proposed a metamaterial absorber that achieved absorption more than 88% [3]. This design demonstrated how to obtain near-perfect absorption by mixing electric and magnetic resonances.

In 2011, Shen *et al.* introduced a complementary circular resonator (CCR) that demonstrated absorptions of 99%, 93%, and 95% near 4.06 GHz and 6.73 GHz. They also emphasized that their design was polarization insensitive, making it more versatile for practical applications [6]. A dual-band metamaterial absorber functioning at GHz, based on wire structures, was presented by Pang *et al.* in 2013 [7].Two years later, in 2015, Lim *et al.* developed a dual-band absorber utilizing a

grounded magnetic substrate with a split-ring resonator (SRR), enhancing absorption efficiency in the GHz range [8].

Significant advancements have also been made in the terahertz domain. In 2018, Song *et al.* proposed a novel approach using vanadium dioxide (VO₂)-based metamaterials to achieve high-efficiency terahertz absorption. By manipulating the conductivity of VO₂, they were able to create resonant absorbers that operate over a wide range of terahertz frequencies, achieving nearly perfect absorption under normal incidence [9]. Furthermore, in 2021, Wu *et al.* introduced an advanced VO₂-based metamaterial perfect absorber (MPA) with ultra-wideband terahertz absorption. Through the manipulation of VO₂ conductivity, their design facilitated changeable efficiency, allowing for peak intensity modulation ranging from 4% to 100% [10].

Despite the advancements in THz metamaterial absorber designs, several challenges remain. Many designs are hindered by their intricate configurations, large sizes, or low levels of absorption. Limited bandwidth is another significant issue, as well as the reliance on rare and expensive materials for metals and substrates, which increases the cost of these absorbers. Addressing these challenges is crucial for the further development of practical, cost-effective metamaterial absorbers. We address these shortcomings in this study by proposing a straightforward, configurable, broadband solar absorber.

III. METHODOLOGY

This work proposes an absorber with a multilayer structure composed of three layers: a gold (Au) ground plane, a dielectric layer composed of silicon dioxide (SiO₂), and a top layer formed of vanadium dioxide (VO₂). Each material is chosen based on its electromagnetic properties and specific role in enhancing the absorber's performance.

VO₂ is a critical material due to its phase transition properties, which allow it to switch between an insulator and a metal depending on the temperature. This property makes VO₂ highly tunable, and thus ideal for adaptive metamaterial applications where control over the electromagnetic response is required. The nonlinear behavior of VO₂ also enhances its functionality in the terahertz (THz) range, where precise manipulation of electromagnetic waves is crucial. Silicon dioxide (SiO_2) is used as the dielectric spacer layer due to its low-loss dielectric properties, which help to minimize energy dissipation. Furthermore, SiO₂ provides thermal and chemical stability, making the absorber more durable and efficient in practical applications. The ground plane, composed of gold, serves as a perfect conductor, preventing any transmission of electromagnetic waves, thus focusing the absorber's efficiency on reflection and absorption.

With a period of $P = 30 \ \mu\text{m}$, the absorber is composed of a periodic unit cell. VO₂ top layer dimensions are $L_1 =$ 18 μm and $L_2 = 9 \ \mu\text{m}$, respectively, with a thickness of $t_{\text{VO}_2} = 0.2 \ \mu\text{m}$. To guarantee full reflection of incident waves, the thickness of the gold ground plane is $t_{\text{Au}} = 2 \ \mu\text{m}$ electric conductivity = $4.56 \times 10^7 \ \text{S/m}$. The substrate between the VO₂ top layer and the gold ground plane is the SiO₂ dielectric

TABLE I Parameter List of the Model

Name	Value (µm)	Description	
Р	30	Period of the metasurface unit cell	
h	10	Thickness of the SiO ₂ dielectric layer	
L ₁	18	Outer length of the square top layer	
L ₂	9	Inner length of the square top layer	
t_Au	2	Thickness of the gold ground plane	
t_VO ₂	0.2	Thickness of the VO ₂ top layer	
Gm	5.75×10^{13}	Collision frequency of VO ₂ in Drude model	
Sg	2×10^{5}	Electrical conductivity of VO ₂	
Sg0	3×10^{5}	Parameter related to VO ₂ Drude model	
wp0	1.4×10^{15}	Plasma frequency parameter in the Drude	
		model	

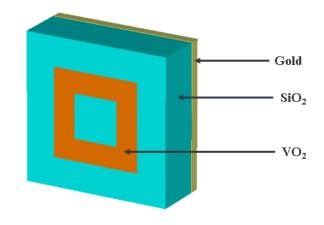


Fig. 1. 3D schematic view of the proposed metamaterial absorber model.

layer, which has a thickness of $h = 10 \ \mu \text{m}$ and a relative permittivity of $\varepsilon = 3.8$.

A. Electromagnetic Wave Propagation and Absorption Mechanism

The way incident electromagnetic waves interact with the multilayer structure controls how the metamaterial absorber functions. The energy of an electromagnetic wave that strikes an absorber is separated into three parts: reflected (R), transmitted (T), and absorbed (A). The transmitted component is effectively zero ($|S_{21}| = 0$) because the metal ground plane (gold) stops any transmission through the structure. The absorption of the metamaterial can thus be represented by the equation that follows:

$$|A(\omega)| = 1 - |S_{11}|^2 \tag{1}$$

Here, S_{11} represents the reflection coefficient, and the absorption is maximized when the reflection is minimized. The absorber achieves impedance matching to the free space, which reduces reflections and allows for near-total absorption.

B. Plasma Frequency and Drude Model

The plasma frequency (ω_p) in metamaterials is a fundamental concept that plays a crucial role in determining their electromagnetic behavior and response. It represents the frequency at which the free electrons in a material oscillate when disturbed by an external electromagnetic field. For metamaterials, which often consist of artificial structures or composites designed to exhibit unique electromagnetic properties, the plasma frequency is a key parameter in defining their ability to support or propagate electromagnetic waves. The following formula can be used to get the plasma frequency:

$$\omega_p = \sqrt{\frac{Ne^2}{m\varepsilon_0}} \tag{2}$$

where e denotes the electron charge, m denotes the electron mass, N is the carrier concentration, and ε_0 denotes the free space permittivity.

C. Impedance Matching Theory

In order to minimize reflections and optimize energy absorption, impedance matching making sure that the metamaterial's impedance matches that of free space is a crucial component of the absorber's construction. The permittivity (ε) and permeability (μ) of the metamaterial are connected to its intrinsic impedance (η) using the following equation:

$$\eta = \sqrt{\frac{\mu}{\varepsilon}} \tag{3}$$

By adjusting the material parameters and geometrical design, the absorber can achieve near-perfect impedance matching, allowing for efficient absorption of electromagnetic waves across a wide range of frequencies, particularly in the terahertz range.

D. Design Considerations for Tunability

 VO_2 's phase transition property enables tunability in the absorber's electromagnetic response. By varying the temperature, the conductivity of VO_2 can be modified, which, in turn, alters the reflection and absorption characteristics. This tunable behavior is highly desirable for applications where dynamic control of absorption is needed, such as in adaptive sensing, imaging, and stealth technologies. The combination of tunable VO_2 , stable SiO_2 , and highly conductive gold enables the proposed absorber to perform efficiently across a wide frequency range, particularly within the THz spectrum.

IV. RESULTS AND DISCUSSION

This section presents the outcomes derived from simulations alongside an analysis of how alterations to various structural parameters. The Finite Element Method (FEM) serves as the simulation technique utilized to evaluate the proposed model. This approach allows for a detailed exploration of each model's response to parameter variations, providing insights into the structural dynamics and potential improvements or optimizations that can be achieved. Through this rigorous computational framework, the chapter aims to elucidate the practical and theoretical implications of structural adjustments within the context of the studied models.

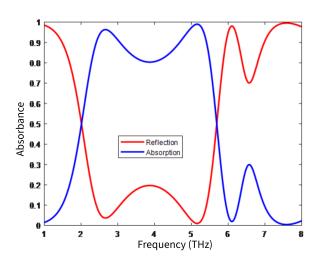


Fig. 2. Absorption and reflection spectrum of the proposed model.

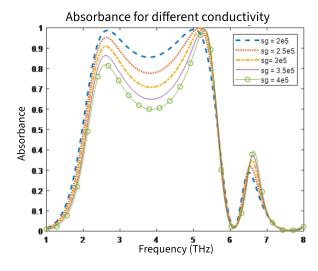


Fig. 3. Absorption for different conductivity values of VO₂.

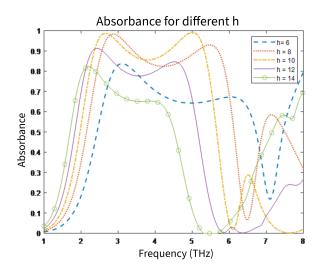


Fig. 4. Absorption for various SiO₂ thickness levels.

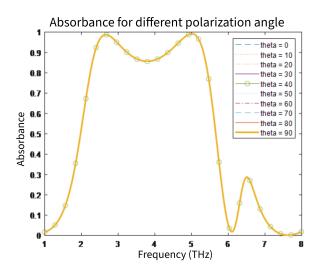


Fig. 5. Absorption for different polarization angles.

A. Simulation Results

The simulation results demonstrate that the proposed model achieves a broad absorption bandwidth spanning 3.00 terahertz (THz), ranging from 2.414 THz to 5.417 THz. Within this range, the model consistently maintains an absorption efficiency exceeding 90%, as shown in Fig. 2. Notably, two distinct absorption peaks are observed at frequencies of 2.638 THz and 5.158 THz, respectively. The central frequency of the model is positioned at 3.84 THz, where the highest absorption efficiency is achieved. This broad bandwidth and high absorption make the proposed absorber highly effective for applications across the terahertz spectrum.

As seen in Fig. 3, the absorption efficiency decreases with increasing conductivity of VO_2 . Higher conductivity enables more efficient electron movement, which reduces the material's ability to retain absorbed energy as heat. This tunability of the absorption with varying conductivity is a key feature, allowing for dynamic control of the metamaterial's performance. The tunable nature of VO_2 provides flexibility in optimizing the absorber for different operational conditions.

Fig. 4 presents the effect of varying the thickness of the SiO₂ layer (h) on the absorption performance. The thickness was varied from 6 μ m to 14 μ m. It is evident that the optimal thickness for achieving maximum absorption is $h = 10 \ \mu$ m. Beyond this value, the absorption efficiency decreases, indicating that the thickness of the dielectric layer plays a crucial role in determining the overall performance of the metamaterial absorber.

The graph in Fig. 5 illustrates the absorption behavior of the model for different polarization angles. The results show that the absorption remains nearly constant, regardless of the polarization angle. This demonstrates the polarizationinsensitive nature of the proposed absorber, which is crucial for practical applications where the orientation of the incident wave may vary. The symmetry of the metamaterial ensures consistent absorption performance independent of polarization.

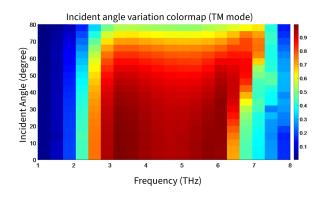


Fig. 6. Effect of varying incident angles on absorption.

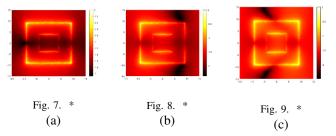


Fig. 10. Electric field distribution at (a) 2.64 THz, (b) 3.84 THz, and (c) 5.15 THz.

Fig. 6 displays a colormap showing the effect of varying incident angles on the absorption efficiency. The results indicate a significant change in the absorption spectrum with variations in the incident angle. The ability of the metamaterial to maintain high absorption across different angles of incidence makes it suitable for wide-angle applications, such as in sensing and imaging devices.

Fig. 10 illustrates the electric field distribution at the peak absorption frequencies of 2.64 THz, 3.84 THz, and 5.15 THz. At these frequencies, the field distributions are highly concentrated within the metamaterial structure, indicating strong resonant interactions between the structure and the incoming electromagnetic waves. The field concentrations highlight the efficient trapping of electromagnetic energy, resulting in enhanced absorption. These patterns also suggest the presence of electric dipole and magnetic dipole resonances, which contribute to the metamaterial's high absorption performance.

B. Comparative Study

Table II displays an analysis comparing the suggested model to other models that are currently in use. The proposed absorber outperforms other models in terms of absorption rate and bandwidth. With an absorption rate close to 99% and a bandwidth of 3.00 THz, the proposed design offers a significant improvement in both performance and simplicity. The superior absorption characteristics are attributed to the

 TABLE II

 Comparison of the Proposed Model with Existing Models

Reference	Absorption Rate	Bandwidth	Design
[11]	Greater than 90%	0.65 THz	Complex
[12]	Greater than 90%	0.52 THz	Simple
[13]	Greater than 90%	1.23 THz	Simple
[14]	Greater than 95%	1.25 THz	Complex
This Model	Almost equal to 99%	3.00 THz	Simple

innovative use of VO_2 and SiO_2 layers, combined with the optimized geometric design of the metamaterial. The proposed absorber demonstrates superior performance in terms of both absorption rate and bandwidth, while maintaining a simple and cost-effective design. Its features make it a desirable option for many different applications, such as energy harvesting, sensing, and imaging technologies.

V. CONCLUSION

This paper has detailed the development of a cutting-edge metamaterial absorber, engineered to facilitate outstanding absorption capabilities in the terahertz (THz) spectrum. The design presented herein distinguishes itself with a remarkably extensive absorption bandwidth that encompasses a total range of 3.00 THz, from 2.414 THz to 5.417 THz. Within these parameters, the absorber consistently sustains an absorption efficiency surpassing 90%. This level of efficiency exemplifies the absorber's capacity for attenuating THz radiation, positioning it as a potential cornerstone for applications necessitating stringent radiation management. The absorbance peak is almost equal to 99%. The implications of this research are profound, as the absorber's performance is suggestive of its suitability for a range of applications in THz technology, a domain that is rapidly advancing and increasingly relevant in scientific and technological communities. From enhancing the efficiency of THz imaging devices to improving the security of communications within this frequency range, the applications of such a metamaterial absorber are multifaceted and hold considerable promise.

REFERENCES

- J. B. Pendry, "Negative refraction makes a perfect lens," *Physical review letters*, vol. 85, no. 18, p. 3966, 2000.
- [2] D. R. Smith, W. J. Padilla, D. Vier, S. C. Nemat-Nasser, and S. Schultz, "Composite medium with simultaneously negative permeability and permittivity," *Physical review letters*, vol. 84, no. 18, p. 4184, 2000.
- [3] N. I. Landy, S. Sajuyigbe, J. J. Mock, D. R. Smith, and W. J. Padilla, "Perfect metamaterial absorber," *Physical review letters*, vol. 100, no. 20, p. 207402, 2008.
- [4] W. J. Padilla, A. J. Taylor, C. Highstrete, M. Lee, and R. D. Averitt, "Dynamical electric and magnetic metamaterial response at terahertz frequencies," *Physical review letters*, vol. 96, no. 10, p. 107401, 2006.
- [5] P. Gay-Balmaz and O. J. Martin, "Electromagnetic resonances in individual and coupled split-ring resonators," *Journal of applied physics*, vol. 92, no. 5, pp. 2929–2936, 2002.
- [6] X. Shen, T. J. Cui, J. Zhao, H. F. Ma, W. X. Jiang, and H. Li, "Polarization-independent wide-angle triple-band metamaterial absorber," *Optics express*, vol. 19, no. 10, pp. 9401–9407, 2011.
- [7] Y. Pang, H. Cheng, Y. Zhou, and J. Wang, "Analysis and design of wire-based metamaterial absorbers using equivalent circuit approach," *Journal of Applied Physics*, vol. 113, no. 11, 2013.

- [8] J.-H. Lim, Y.-H. Ryu, and S.-S. Kim, "Dual-band microwave absorption properties of metamaterial absorber composed of split ring resonator on carbonyl iron powder composites," *Electronic Materials Letters*, vol. 11, pp. 447–451, 2015.
- [9] Z. Song, K. Wang, J. Li, and Q. H. Liu, "Broadband tunable terahertz absorber based on vanadium dioxide metamaterials," *Optics express*, vol. 26, no. 6, pp. 7148–7154, 2018.
- [10] G. Wu, X. Jiao, Y. Wang, Z. Zhao, Y. Wang, and J. Liu, "Ultra-wideband tunable metamaterial perfect absorber based on vanadium dioxide," *Optics Express*, vol. 29, no. 2, pp. 2703–2711, 2021.
- [11] S. Wang, C. Cai, M. You, F. Liu, M. Wu, S. Li, H. Bao, L. Kang, and D. H. Werner, "Vanadium dioxide based broadband thz metamaterial absorbers with high tunability: simulation study," *Optics express*, vol. 27, no. 14, pp. 19436–19447, 2019.
- [12] Z. Song, M. Wei, Z. Wang, G. Cai, Y. Liu, and Y. Zhou, "Terahertz absorber with reconfigurable bandwidth based on isotropic vanadium dioxide metasurfaces," *IEEE Photonics Journal*, vol. 11, no. 2, pp. 1–7, 2019.
- [13] R.-n. Dao, X.-r. Kong, H.-f. Zhang, and X.-r. Su, "A tunable broadband terahertz metamaterial absorber based on the vanadium dioxide," *Optik*, vol. 180, pp. 619–625, 2019.
- [14] J. Bai, S. Zhang, F. Fan, S. Wang, X. Sun, Y. Miao, and S. Chang, "Tunable broadband thz absorber using vanadium dioxide metamaterials," *Optics Communications*, vol. 452, pp. 292–295, 2019.