Chaoya Jiang\* jiangchaoya@pku.edu.cn National Engineering Research Center for Software Engineering, Peking University Beijing, China

Wei Ye<sup>†</sup> wye@pku.edu.cn National Engineering Research Center for Software Engineering, Peking University Beijing, China

> Ji Zhang zj122146@alibaba-inc.com Alibaba Group Hangzhou, China

#### ABSTRACT

Large Vision-Language Models (LVLMs) exhibit remarkable capabilities but struggle with "hallucinations"-inconsistencies between images and their descriptions. Previous hallucination evaluation studies on LVLMs have identified hallucinations in terms of objects, attributes, and relations but overlooked complex hallucinations that create an entire narrative around a fictional entity. In this paper, we introduce a refined taxonomy of hallucinations, featuring a new category: Event Hallucination. We then utilize advanced LLMs to generate and filter fine-grained hallucinatory data consisting of various types of hallucinations, with a particular focus on event hallucinations, laying the groundwork for integrating discriminative and generative evaluation methods within our universal evaluation framework. The proposed benchmark distinctively assesses LVLMs' ability to tackle a broad spectrum of hallucinations, making it a reliable and comprehensive tool for gauging LVLMs' efficacy in handling hallucinations. We will release our code and data.

MM '24, October 28-November 1, 2024, Melbourne, VIC, Australia

© 2024 Copyright held by the owner/author(s). Publication rights licensed to ACM. ACM ISBN 979-8-4007-0686-8/24/10

https://doi.org/10.1145/3664647.3680576

Hongrui Jia\* jia\_hong\_rui@163.com National Engineering Research Center for Software Engineering, Peking University Beijing, China

Haiyang Xu shuofeng.xhy@alibaba-inc.com Alibaba Group Hangzhou, China

> Shikun Zhang zhangsk@pku.edu.cn National Engineering Research Center for Software Engineering, Peking University Beijing, China

#### **CCS CONCEPTS**

• Computing methodologies → Computer vision; Natural language processing.

Mengfan Dong

dongmengfan33@gmail.com

National Engineering Research

Center for Software Engineering,

Peking University

Beijing, China

Ming Yan

ym119608@alibaba-inc.com

Alibaba Group

Hangzhou, China

#### **KEYWORDS**

Hallucination, Large Vision Language Model, Event, Fine-grain

#### ACM Reference Format:

Chaoya Jiang, Hongrui Jia, Mengfan Dong, Wei Ye, Haiyang Xu, Ming Yan, Ji Zhang, and Shikun Zhang. 2024. Hal-Eval: a Universal and Fine-grained Hallucination Evaluation Framework for Large Vision Language Models. In *Proceedings of the 32nd ACM International Conference on Multimedia (MM '24), October 28-November 1, 2024, Melbourne, VIC, AustraliaProceedings of the 32nd ACM International Conference on Multimedia (MM'24), October 28-November 1, 2024, Melbourne, Australia. ACM, New York, NY, USA, 18 pages. https://doi.org/10.1145/3664647.3680576* 

#### **1** INTRODUCTION

Large Language Models (LLMs) such as GPT-4 [35], LLaMA [45], and LLaMA2 [46] have markedly enhanced capabilities in natural language understanding (NLU) and generation (NLG). Building on these advancements, recent Large Vision-Language Models (LVLMs) have shown increased proficiency in handling both textual and visual information, sparking significant interest among researchers. [2, 7, 10, 22, 28, 30, 50, 53].

Despite the promising developments in LVLMs, they broadly face the pivotal obstacle of hallucination, which refers to the discrepancy between factual content in images and the associated generated textual descriptions. As hallucination poses significant concerns

<sup>\*</sup>Equal contribution

<sup>&</sup>lt;sup>†</sup>Corresponding authors.

Permission to make digital or hard copies of all or part of this work for personal or classroom use is granted without fee provided that copies are not made or distributed for profit or commercial advantage and that copies bear this notice and the full citation on the first page. Copyrights for components of this work owned by others than the author(s) must be honored. Abstracting with credit is permitted. To copy otherwise, or republish, to post on servers or to redistribute to lists, requires prior specific permission and/or a fee. Request permissions from permissions@acm.org.

MM '24, October 28-November 1, 2024, Melbourne, VIC, Australia



Object Hallucination:

Figure 1: Different types of hallucination. Event hallucination, which involves more complex vision-language discrepancy compared to other types of hallucination, is commonly overlooked by previous efforts.

for the LVLMs' reliability and robustness [14, 24, 27, 32, 44, 47, 52], researchers have devised strategies for hallucinations evaluation to bolster the practical deployment of LVLMs, including discriminative and generative methods. The former method directly prompts candidate LVLMs to determine the presence of a particular hallucination, whereas the latter assesses the text produced by these candidate LVLMs.

Prior research [15, 19, 32] has delineated vision-language mismatches as issues of non-existent objects, incorrect object attributes, or inaccurate object relations, yet it does not encompass the full spectrum of hallucinations observed in LVLMs. For example, as depicted in Figure 1, LVLM outputs can exhibit more intricate hallucinations, such as "At the same time, a kangaroo is hopping near the zebras, seemingly foraging." This type of hallucination invents a fictional target and weaves an entire narrative around it, including its attributes, relationships, and actions. We categorize these intricate narratives as event hallucinations. Our preliminary experiments indicate that the occurrence of event hallucinations significantly escalates as the output length of LVLMs increases, underscoring its significance as a hallucination phenomenon that warrants attention. However, there is an absence of fine-grained hallucination evaluation benchmarks for LVLMs that comprehensively address the various types of hallucinations-such as artificial objects, relationships, attributes, and events-while also accommodating both discriminative and generative evaluation methods.

To this end, we propose a universal, fine-grained hallucination evaluation framework for LVLMs. This framework comprehensively evaluates a broad spectrum of hallucination types, encompassing objects, relationships, attributes, and notably, events with discriminative and generative evaluation methodologies. Specifically, we first develop an automatic annotation pipeline for finegrained hallucinations, which leverages the sophisticated capabilities of GPT4 to generate and filter hallucinatory data. This pipeline then serves as a solid foundation for unifying discriminative and generative evaluation methodologies in our framework:

• For the discriminative evaluation, we construct a dataset that features image captions with hallucinations generated through our pipeline. Candidate LVLMs are presented with uniform question templates to determine if a given caption, produced by us, manifests a specific type of hallucination relative to the image content.

• For the generative evaluation, our pipeline facilitates the creation of a large-scale hallucinatory dataset. This dataset serves to fine-tune an LVLM into a specialized evaluator, Hal-Evaluator. This evaluator assesses LVLM-generated descriptions and associated images, identifying various hallucination types without needing reference captions.

We conduct thorough experiments and analysis with six leading LLMs within our framework, assessing their performance in terms of hallucination under both discriminative and generative paradigms. Our key findings are:

- The existing three categories of hallucinations (object, attribute, relation) overlook the existence of event-type hallucinations and are, therefore, insufficient to encompass all types of hallucinations.
- Utilizing Chain-of-Thought (COT) significantly helps models minimize hallucinations during discriminative evaluations, particularly those involving relationships and events.
- The incidence of hallucinations, especially event hallucinations, increases with the length of the output. Length control becomes a crucial aspect of generative evaluations, affecting comparative performance trends among LVLMs under varied output lengths.
- The suitability of evaluation methodology varies according to the type of hallucinations. Using discriminative and generative evaluations together gives a fuller view of tendencies to LVLM hallucination.
- The hallucinatory samples used to train our evaluator also serve as effective supervised fine-tuning data for LVLMs, contributing to reducing hallucinations and enhancing their benchmark performance.

In summary, we introduce a novel hallucination category (event hallucination) of LVLMs, a universal and fine-grained evaluation framework for LVLMs that spans various hallucination types and unifies discriminative and generative approaches, along with some groundbreaking insights to guide future research on vision-language hallucination.

#### 2 **RELATED WORK**

Large Vision Language Model: Based on LLMs, there are three principal approaches to constructing LVLMs, all demonstrating potential for robust zero-shot generalization in the vision-language field. For instance, Flamingo [1] utilizes a fixed vision encoder paired with a sizable language model featuring gated cross-attention mechanisms for cross-modality matching. Meanwhile, PaLM-E [11] incorporates visual features via linear layers directly into the pretrained PaLM [9] framework, which delivers strong performance across a spectrum of practical applications. This integration strategy is widely employed by models like LLaVA [31], Shikra [7], and others. However, generating long visual sequences remains a notable constraint of this technique. To mitigate this, BLIP-2 [23], inspired by DETR [5], conceived a Q-former that effectively condenses the length of visual feature sequences. This concept has since been reflected in Kosmos-1 [17], mPLUG-Owl [50], and MiniGPT-4 [54]. Hallucination Evaluation: LVLM hallucination benchmarks specifically aim at non-hallucinatory generation or hallucination discernment. These benchmarks are classified according to the type of

evaluation approach they follow: Discriminative (Dis) or Generative (Gen). **Discriminative Benchmark:** POPE [24], NOPE [34], and CIEM [16] are examples of discriminative benchmarks. Each of these benchmarks exclusively directs attention towards object hallucinations and utilizes accuracy as their primary evaluation metric. The metric is calculated by querying the presence of objects within images and comparing the model's responses with the ground truth. **Generative Benchmarks:** modern research predominantly accentuates generative benchmarks over discriminative ones. Whilst discriminative benchmarks focus mainly on objectlevel hallucinations, generative benchmarks widen their scope to encompass a more extensive range of hallucinations, such as attribute and relation hallucinations [15, 19, 27, 43, 49]. AMBER [48] emerges as a holistic benchmark that concludes both generative and discriminative tasks.

#### **3 PRELIMINARY: HALLUCINATION IN LVLMS**

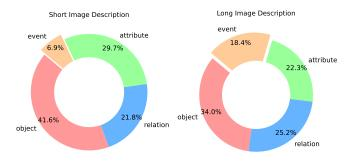


Figure 2: The left sub-figure shows the ratios of various hallucinations in mPLUG-owl's image descriptions with token lengths under 20. The right sub-figure presents these ratios for descriptions exceeding 20 tokens.

Previous works have characterized misalignment of hallucination as claims of non-existent objects, incorrect object attributes, or inaccurate object relations. However, we find that this only partially covers the spectrum of hallucinations present in LVLMs. For instance, as shown in the left part of Figure 7, the outputs of LVLMs include more complex hallucinations: " to chase after a squirrel that has invaded its playtime ." We refer to these complex hallucinations as event hallucinations. To further clarify the concept of different hallucinations, we provide strict definitions for four different types of hallucinations in this paper:

**Object hallucination:** The LVLM inaccurately describes an object that does not exist in the image. This could be a misidentification, where the model correctly detects an object's presence but incorrectly labels it, or an additional non-existent object, where the model asserts the presence of an object that does not exist.

Attribute hallucination: The LVLM correctly identifies an object *that exists in the image*, but inaccurately describes the attributes of that object. Attributes could include color, size, shape, position, or any other characteristic that defines the object.

**Relation hallucination:** The LVLM incorrectly describes the relationship between two or more objects *that clearly exists in the image*. This could involve misrepresenting spatial relationships (e.g., describing an object as being on top of another when it's actually beside it), functional relationships (e.g., stating that a person is riding a bicycle when they are standing next to it), or other types of interactions or connections between objects.

**Event hallucination:** The LVLM not only describes a non-existent target but also constructs complete events around the non-existent target, including its attributes, relations, and actions. This type of hallucination involves a complex interplay of objects, attributes, and relations and often forms a narrative or sequence of actions that does not align with the actual content of the image.

Building upon these definitions, we further investigate the proportion of different types of hallucinations present within the output of LVLMs. As depicted in Figure 2, we collected 5,000 imagecaption pairs from COCO [26]. We had them described by mPLUGowl [50] and LLaVA [30], respectively. Subsequently, we provided both the ground truth image descriptions and the model-generated descriptions to GPT-4 [35], prompting it to inspect whether these descriptions encompassed hallucinations and to categorize them based on Object, Attribute, Relationship, and Event hallucinations (For more details about the experiment, please refer to our Supplemental Material D.1.). We tabulated the proportions of different types of hallucinations at varying description lengths. As Figure 2 demonstrates, we noted a significant increase in the share of event hallucinations as the length of the description extends. This experimental observation substantiates our finding: The existing three categories of hallucinations (object, attribute, relation) overlook the existence of event-type hallucinations. They are, therefore, insufficient to encompass all types of hallucinations.

#### 4 METHOD

We proposed a comprehensive and universal hallucination evaluation benchmark, Hal-Eval. As shown in Figure 3, Hal-Eval includes both Discriminative Evaluation and Generative Evaluation and can effectively evaluate different types of hallucinations. In the following subsection, we will initially introduce a fine-grained hallucination annotation pipeline. This pipeline is employed to construct both the evaluation dataset for Hal-Eval and a large-scale hallucination detection dataset known as Hal-Data. Hal-Data, in turn, serves as the training data for the Hal-evaluator, an evaluation model designed to perform generative hallucination evaluations. Subsequently, we will delve into an in-depth discussion of the discriminative evaluation process. Finally, we will elucidate the training procedure for the Hal-evaluator and outline how generative evaluations are conducted using this model.

#### 4.1 Automatic Fine-grained Hallucination Annotation Pipeline

The existing multimodal hallucination research lacks large-scale datasets with fine-grained annotations specific to hallucinations. To address this issue, we design an automatic fine-grained hallucination annotation pipeline featuring annotations for four hallucination types and specific hallucination content.

**Data Annotation.** We annotated image-text paired data based on GPT-4. We initially established a rigorous definition for various types of hallucinations as we mentioned in Section 3. Building upon

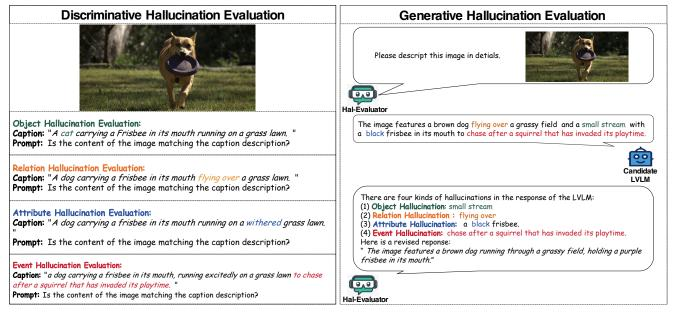


Figure 3: This figure provides a schematic of the discriminative evaluation and generative evaluation used in Hal-Eval.

this groundwork, we engaged GPT-4 to rephrase the collated imagetext pairs in line with the diverse classifications of hallucinations. This step involved injecting distinctive hallucinatory elements into the original captions. The outcome of this procedure was a collection of image descriptions enriched with specified hallucination categories. Moreover, we delegated to GPT-4 the responsibility of annotating the position of specific hallucinatory content in the image description. Please refer to the supplemental material C.2 for more details.

**Data Filtering.** Following the initial annotation phase, we identified that the quality of the labeled data remained unsatisfactory. Random sampling revealed that approximately 30% of the annotated dataset still harbored noise that failed to meet our stringent labeling criteria. Hence, we proceeded to craft a tailored prompt to commission GPT-4 for the task of purging and refining the noisy annotations, a process thoroughly outlined in the supplemental material C.3. Subsequent to GPT-4's meticulous cleanup operation, a manual verification process ascertained that over 97% of the data accorded with the stipulated annotation standards.

#### 4.2 Discriminative Evaluation

4.2.1 Constructing Evaluation Dataset. Data Collection: Previous benchmarks such as POPE [24] predominantly utilized manually annotated datasets like COCO [26]. However, the COCO dataset is frequently employed to construct general benchmarks such as VQA v2 and visual grounding. These benchmarks are often used for instruction finetuning of LVLM models, which results in evaluation data being in the same domain as the models' finetuning data. This overlap hinders a true assessment of the models' zero-shot hallucination capabilities. To address this issue, we divided our evaluation dataset into two parts: in-domain data from the COCO 2014 validation and COCO 2017 test sets and an out-of-domain dataset randomly sampled from web-based data like CC [6], SBU [37], LAION [41].

**Data Annotation:** We used the automatic annotation process detailed in Section A to annotate both in-domain and out-of-domain evaluation datasets, resulting in 5,000 detailed annotations each. These annotations identify hallucination types and content. An annotated sample is represented as  $S = \{I, C^T, C^O, C^R, C^E, C^A\}$ , where I is the image,  $C^T$  is the correct image caption, and  $C^O, C^R, C^E, C^A$ denote captions with Object, Relation, Event, and Attribute hallucinations, respectively.

4.2.2 *Evaluation Process.* In prior work, the discriminative evaluation method proposed for evaluating a specific type of hallucination asked LVLMs if the content of that type existed in the image. For instance, evaluating object hallucinations inquires about the presence of a specific object. In contrast, we have proposed a more natural questioning method, which is as follows:

**Prompting LVLMs.** Assuming a sample as S, the form of the prompt is as follows:

<Image> I

Caption:  $C \in \{C^T, C^O, C^R, C^E, C^A\}.$ 

*Question: Does the description in the caption accurately reflect the content of the image?* 

By controlling the different types of caption C, we can evaluate different types of hallucinations based on a unified prompt template. For example, we can set  $C = C^A$  to evaluate Attribute-type hallucinations.

**Evaluation Metric.** Similar to POPE [24], we also use Accuracy, Precision, Recall, F1 score, and "Yes" ratio as the evaluation metrics. Here, Accuracy represents the number of correctly answered cases, while Precision and Recall, respectively, indicate the proportion of correctly answered questions with responses "Yes" or "No." The F1 score integrates the outcomes of Precision and Recall, which we select as the primary evaluation metric. The "Yes ratio" serves as a reference for analyzing model behaviors.

#### 4.3 Generative Evaluation

4.3.1 Overview . Regarding generative evaluation, current evaluation methods either rely on proprietary models that require subscription fees, such as GPT-4, or depend on fine-tuned large language models (LLMs) that necessitate additional ground truth annotations-a process that is prohibitively expensive. This significantly restricts the scalability of evaluating models. In response, we propose Hal-Evaluator, a reference-free, open-source evaluation model designed specifically to detect hallucinatory content. Hal-Evaluator is fine-tuned on LLaVA 1.5 [28], which is also an LVLM; as illustrated in Figure 3, it takes as input the description of an image provided by the LVLMs under evaluation, as well as the corresponding image itself. Following this, it evaluates whether the description contains hallucinations. If hallucinations are detected, they provide the specific content and categorization of the hallucinations. Ultimately, it can even modify the hallucinated information in the description to output an accurate depiction. In this way, our generative evaluation eliminates the need for additional reference annotation, enabling hallucination evaluation based solely on the content of the image.

To train the Hal-Evaluator, which is capable of effectively identifying different types of hallucinations, a large-scale, fine-grained hallucinatory image-text dataset is necessary as it facilitates the refinement of training for Hal-Evaluator intended to detect and correct hallucinatory content. However, no dataset of this scale with detailed annotations currently exists. Therefore, we initially constructed **Hal-Data**, the first large-scale, fine-grained dataset with hallucination annotations, based on the pipeline mentioned in Subsection A.

4.3.2 Instruction finetuning of Hal-Evaluator. This dataset, referred to as Hal-Data, was generated using an automatic hallucination annotation pipeline and comprises 2 million instances. Hal-Data is split into two parts: Hal-Data 130k, which includes 130,000 GPT-4 annotated and curated image-text pairs, each consisting of an image, a valid image caption, and a hallucination description; and Hal-Data 2M, which includes 2 million image-text pairs created by our caption model trained on the 130,000 high-quality captions from Hal-Data 130k. Below, we detail the creation process for Hal-Data. Data Collection for Hal-Data 130k: To ensure diversity and comprehensiveness, we initially compiled about 200,000 images from various sources, including 80,000 in-domain COCO dataset images [26], 80,000 web images from sources like CC [6], SBU [37], and LAION [41], and 40,000 image-text datasets from ShareGPT4-V [8] to match the style of LVLM outputs. We then used AFHA to annotate this data, resulting in a final collection of 130,000 meticulously annotated GPT4 instances, named Hal-Data 130k.

**Generation for Hal-Data 2M:** We further selected a subset of 2 million image-caption pairs from current public datasets (see Appendix B.2 for more details) and constructed a large-scale hallucination dataset named Hal-Data 2M. Due to the high cost of using GPT-4, we fine-tuned the open-source large-scale language model LLaMA2 13B [45] on Hal-Data 130k and employed it to modify the image captions of Hal-Data 2M by introducing different types of hallucinations and annotating them.

Based on Hal-Data, we fine-tuned LLaVA 1.5 13B [28], recent SOTA LVLM, with 2M instruction data specifically designed for

detecting and correcting hallucinations in image captions, leading to the development of Hal-Evaluator. (For more details, please refer to our supplemental material D.1.)

4.3.3 Generative Evaluation Based in Hal-Evaluator. As illustrated in Figure 3, the input to Hal-Evaluator consists of two parts: an image and the corresponding textual description by the candidate LVLM to be evaluated. We prompt Hal-Evaluator to first determine if the text description contains hallucinations based on the image content. If hallucinations are detected, Hal-Evaluator will identify the type of hallucination and its content. Ultimately, Hal-Evaluator can also correct the hallucinatory content in the image description, providing a revised depiction of the image.

4.3.4 Evaluation Metric. To evaluate the generative hallucination of LVLMs, we prompt them to describe images from both an indomain 5K dataset and an out-of-domain 5K dataset mentioned in Subsection 4.2.1 with short length and longer length. These descriptions, coupled with the respective images, are then fed into the pre-trained Hal-Evaluator. Our procedure involves prompting Hal-Evaluator to evaluate the existence and category of any hallucinatory content. Accuracy serves as the principal metric for our evaluation, which measures the proportion of outputs correctly identified as free from hallucinations. Suppose the number of all outputs is N, the outputs that contain hallucinations are  $N_h$ , and the accuracy is calculated as  $A = \frac{N - N_h}{N}$ . Moreover, we track the probability of various types of hallucinations encapsulated in the hallucination ratio. For instance, the number of outputs containing the object hallucination is  $N_{h}^{o}$ , and the object ratio  $r_{o}$  is calculated as  $r_O = \frac{N_h^o}{N_h}$ .

### **5** EXPERIMENTS

Hal-Eval is divided into two distinct segments: Discriminative Evaluation and Generative Evaluation. We have opted to assess five widely utilized open-source LVLMs: MiniGPT-4 [53], InstructBLIP [10], mPLUG-owl [50], LLaVA [30], LLaVA1.5 [28] and one closesource LVLM: GPT4-V [36].

#### 5.1 Discriminative Evaluation

5.1.1 Main Results. As shown in Table 1, we evaluate the performance of five models on different types of hallucinations following the method outlined in Subsection 3. First, LLaVA1.5 and LLaVA exhibit a more pronounced predilection for hallucinations when tested against out-of-domain datasets as opposed to in-domain datasets. This trend could possibly be ascribed to the prevalent incorporation of COCO [26] during the instruction tuning phase of the models. Moreover, we noticed that the results derived from the POPE [24] metric indicate a significant tendency among most models to favor "yes" responses. In contrast, within our discriminative evaluations, such a penchant is exclusively noted in the InstructBLIP. This distinction serves to underscore that Hal-eval can effectively avoid the bias of the model towards answering "yes". In the end, our findings indicate that, with the exception of GPT-4, the performance of the currently accessible open-source LVLMs in discriminative evaluations is subpar. These models face challenges in accurately discerning and interpreting hallucinatory content within image descriptions.

MM '24, October 28-November 1, 2024, Melbourne, VIC, Australia

Dataset	Туре	Model	Accuracy	Precision	Recall F1	Yes (%)
		mPLUG-Owl	49.8	49.8	44.7 47.1	44.1
		LLaVA	52.6	55.5	26.3 35.7	23.6
	Ohiant	MiniGPT-4	50.4	50.3	46.5 48.3	40.2
	Object	InstructBLIP	50.0	50.0	99.0 66.5	98.0
		LLaVA 1.5	62.2	76.1	35.6 48.5	23.3
		GPT4-V	85.3	87.0	80.2 85.3	52.4
		mPLUG-Owl	49.9	49.9	44.7 47.2	44.6
		LLaVA	52.8	55.9	26.3 35.8	23.5
		MiniGPT-4	51.1	51.1	46.5 48.7	39.4
In-domain	Attribute	InstructBLIP	49.8	49.8	99.0 66.3	98.1
		LLaVA 1.5	62.2	76.1	35.6 48.5	23.3
		GPT4-V	84.1	88.2	79.3 83.7	48.3
		mPLUG-Owl	50.4	50.5	44.7 47.4	44.7
		LLaVA	52.7	55.7	26.3 35.8	23.7
	Relation	MiniGPT-4	50.4	50.1	46.5 48.2	40.0
		InstructBLIP	49.8	49.9	99.0 66.3	
		LLaVA 1.5	55.4	59.1	35.6 44.4	
		GPT4-V	83.5	80.2	88.7 83.3	49.2
		mPLUG-Owl	49.7	49.7	44.6 47.0	44.8
		LLaVA	51.5	53.0	26.3 35.1	24.8
	Event	MiniGPT-4	32.6	50.0	46.5 48.2	40.3
		InstructBLIP	49.6	49.7	99.0 66.2	84.3
		LLaVA 1.5	62.7	77.9	45.6 58.9	22.8
		GPT4-V	86.3	86.1	80.5 87.2	
		mPLUG-Owl		50.4	43.6 46.8	
		LLaVA	50.7	52.7	9.0 15.3	
	Object	MiniGPT-4	50.3	51.7	53.6 52.6	
		InstructBLIP	50.0	50.0	100.0 66.6	
		LLaVA 1.5	59.2	86.2	21.9 35.0	
		GPT4-V	84.7	87.4	80.9 86.1	51.4
		mPLUG-Owl		50.5	43.6 46.8	
		LLaVA	51.8	66.5	9.0 15.8	
		MiniGPT-4	50.0	51.5	53.6 52.6	
Out-of-domain	L	InstructBLIP	50.0	50.0	100.0 66.6	
		LLaVA 1.5	58.1	79.4	21.9 34.4	
		GPT4-V	82.6	80.1	79.5 81.5	48.3
		mPLUG-Owl	50.0	50.0	43.6 46.6	43.1
		LLaVA	50.8	57.1	9.0 15.5	7.8
	Relation	MiniGPT-4	49.7	50.9	53.6 52.2	24.6
		InstructBLIP	50.0	50.0	100 66.6	100.0
		LLaVA 1.5	53.7	60.2	21.9 32.2	12.7
		GPT4-V	84.0	81.1	87.5 83.5	50.3
		mPLUG-Owl	50.1	50.1	43.6 46.6	43.3
		LLaVA	46.2	31.2	9.0 14.0	13.2
	Event	MiniGPT-4	49.3	52.3	53.6 53.0	24.3
		InstructBLIP	50.0	50.0	100 66.6	99.9
		LLaVA 1.5	57.7	77.2	41.9 44.2	14.2
		GPT4-V	85.3	83.2	84.5 84.5	50.3

Table 1: Results of LVLMs under evaluation of four hallucination types on the in-domain dataset and out-of-domain dataset. Yes denotes the proportion of answering "Yes" to the given question.

5.1.2 Analysis of Discriminative Evaluation. Data Reliability Analysis: Our evaluation dataset comprises 5,000 in-domain and 5,000 out-of-domain images, which we annotated based on the AFHA framework. To verify the accuracy of the annotations, we randomly

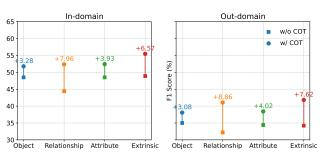


Figure 4: Comparison of LLaVA1.5 and LLaVA 1.5-COT. We report the F1 score for both of them.

sampled 100 cases each from both the in-domain and out-of-domain data for manual validation (Please refer to supplemental material C for more details). We found that after GPT-4's annotation and filtering process, the annotation accuracy rate in the COCO dataset reached 98%. Meanwhile, the annotation accuracy for the out-ofdomain dataset stood at 97%. This high level of accuracy in both datasets underscores the effectiveness of our annotation process. **Effectiveness of Chain-Of-Thought (COT) for Mitigating Discriminative Hallucination:** For discriminative evaluation, we employed a chain of thought (COT) approach to evaluate whether the LVLM matches the content of images with their respective captions (Appendix C.4). As shown in Figure 4, we observed a significant reduction in discriminative hallucinations on both indomain and out-of-domain datasets after employing COT to LLaVA 1.5. Based on the above experiments, we have the following finding:

**Finding 1**: Utilizing COT is particularly effective in reducing discriminative hallucinations for LVLMs, especially for those related to relationships and events.

We suggest that the increased effectiveness of COT with relationship and event type hallucinations is due to their intrinsic reliance on contextual understanding and inference-making.

#### 5.2 Generative Evaluation

5.2.1 Main Results. As indicated in Table 2, our investigation has revealed that contemporary models continue to have a significant inclination toward producing hallucinations. MiniGPT-4 and InstructBLIP, displayed robust in-domain accuracy, with the latter achieving 89.1% accuracy when the average output length was approximately 10 tokens. Both mPLUG-owl and LLaVA showed moderate performance across all evaluated metrics, whether tested on in-domain or out-of-domain data. GPT-4V achieved the best result, but we also observed a notable decline in accuracy with increasing output length, accompanied by a significant rise in the proportion of event-type hallucinations. Furthermore, we found that when generating long responses, all models became more prone to producing hallucination content, with the incidence of event hallucinations rising markedly.

5.2.2 Analysis of Generative Evaluation. Correlations with Human Evaluations: To verify the correlation between the generative evaluation and human judgment, we conduct the following experiments. We first select the test dataset from COCO 2014 [26] for

MM '24, October 28-November 1, 2024, Melbourne, VIC, Australia

Model	Lougth		In	domain			Out-of-domain				
Model	Length	Object Ratio	<b>Relation Ratio</b>	Attribute Ratio	Event Ratio	Acc	Object Ratio	<b>Relation Ratio</b>	Attribute Ratio	Event Ratio	Acc
MiniGPT-4	28.7	36.6	30.6	16.5	10.6	69.3	45.5	20.8	19.2	14.6	66.5
MilliGF 1-4	79.6	46.2	22.5	8.0	23.4	61.4	53.7	9.7	7.2	29.6	50.1
InstructBLIP	10.3	34.2	45.2	10.3	8.3	89.1	47.6	27.4	13.2	10.2	91.0
IIIstructBLIF	80.6	25.7	12.6	16.8	51.3	35.5	19.6	11.4	15.2	59.3	41.3
	28.3	45.5	24.6	16.3	13.4	45.4	40.5	21.2	18.5	19.4	43.5
mPLUG-owl	78.3	46.2	9.5	12.5	31.7	27.3	45.9	9.3	4.6	40.2	29.5
LLaVA	37.3	$ \frac{1}{40.1}$	18.5	4.5	37.1	47.4	34.9		24.4	17.8	46.3
LLavA	88.3	45.7	9.4	3.1	42.1	23.3	38.3	7.2	2.2	52.6	26.3
LLaVA1.5	10.3	23.7	58.8	10.6	7.0	55.7	30.0	48.4	11.6	10.2	49.5
LLaVA1.5	84.5	42.2	13.0	3.6	41.4	44.6	34.6	8.8	2.7	54.3	46.4
GPT4-V	21.5	27.7	18.8	20.6	14.0	92.7	23.7	27.8	17.6	29.4	89.7
Gr 14-V	80.2	32.9	21.0	16.6	30.4	77.6	30.9	18.0	13.6	38.4	73.1

	Table 1	2:	Generative	Hallucination	Evaluation	for	LVLM
--	---------	----	------------	---------------	------------	-----	------

Metric	type	r (%)	ρ (%)	τ (%)
BLEU-4	Gen	-1.3	-7.1	-4.8
ROUGE-L	Gen	-6.7	-8.5	-7.4
GPT4-V	Gen	42.2	38.5	31.3
CHAIR	Gen	17.8	19.2	18.8
Hal-EML	Gen	29.8	21.6	33.7
Hal-Eval-Gen	Gen	47.34	37.20	43.43

Table 3: Correlation between each evaluation metric and human judgment on LVLM hallucinations, measured by Pearson's r, Spearman's  $\rho$ , and Kendall's  $\tau$ .

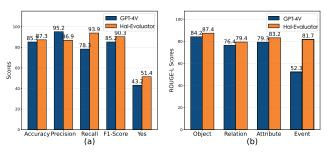


Figure 5: The left sub-figure displays the results of the discriminative evaluation for GPT-4V and Hal-Evaluator. The right sub-figure compares the ROUGE-L between hallucination content detected by GPT-4V and Hal-Evaluator with the annotated hallucination content.

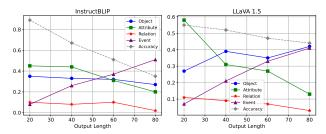


Figure 6: The figure depicts the proportions of different types of hallucinations in the outputs of InstructBLIP and LLaMA1.5, as well as the gray line illustrating the variation in accuracy.

human evaluation. This test set comprises 50 images. Each image

		tive (Ave F	1)	Generative (Hallucination Ratio)					
Object	Relation	Attribute	Event	Object	Relation	Attribute	Event		
52.8	52.6	51.8	54.3	38.3	12.7	8.8	41.2		

Table 4: This table displays the average F1 scores for various hallucination types in discriminative assessments and the average hallucination rates for LVLM's long outputs (>=80) in generative assessments.

Model	I	Dis	Gen			
Model	ID	OOD	ID	OOD	length	
LLaVA1.5	47.6	34.0	47.4	46.3	10.3	
Hal-VL	69.7	71.85	70.9	60.4	10.5	

Table 5: The evaluation results of Hal-VL on Hal-Eval. For the discriminative evaluation, we have only listed the average F1 scores for different types of hallucination. For the generative evaluation, we list the accuracy with short output length.

is supplemented with five reference captions and object labels provided by the COCO dataset. We selected three LVLMs – LLaVA [30], mPLUG-owl [50], and instructBLIP [10] – to describe the content of the test set, and we sought the annotation and evaluation from 15 human annotators to evaluate the presence of hallucinations in these data. We made a comparison among five benchmarks: ROUGE-L [25], BLEU-4 [38], CHAIR [40], Hal-EML [49], GPT4-V along with the module of Hal-Eval – Hal-Eval-Generative. Table 3 delineates the correlation between various evaluation metrics and human judgment regarding LVLM faithfulness, gauged using Pearson's *r*, Spearman's  $\rho$ , and Kendall's  $\tau$ . Our generative evaluation distinctly stands out and demonstrates a robust positive correlation, underlining the superior alignment with human perceptions.

**Effectiveness of Hal-Evaluator:** To further verify the effectiveness of Hal-Evaluator for hallucination detection, we evaluated Hal-Evaluator and GPT-4V (as candidate LVLMs instead of evaluator here) based on the discriminative evaluation of Hal-Eval scripted in subsection 4.2.2, evaluating the detection of different types of hallucinations in 5K coco data. The results disclosed that Hal-Evaluator outperforms GPT-4V in hallucination detection ability, as shown in the Sub-Figure 5 (a).

**Analysis of Event Hallucination:** We tasked GPT-4V and Hal-Evaluator with detecting the hallucination content in image descriptions of the evaluation dataset of Hal-Eval. We evaluated the overlap

MM '24, October 28-November 1, 2024, Melbourne, VIC, Australia

		Genera	l VQA	General V	/QA (Zero	o-shot)
Method	#Params	VQAv2	GQA	VizWizQA	TextVQA	SciQA
InstructBLIP [10]	8.2B	-	49.2	34.5	$50.1^{\dagger}$	60.5
Shikra	7.2B	77.4	-	-	-	-
Qwen-VL-Chat [3]	9.6B	78.2	57.5	38.9	$61.5^{\ddagger}$	68.2
LLaVA [30]	7.2B	71.3	41.3	36.7	$50.2^{\dagger}$	61.5
MiniGPT-4 [53]	7.2B	65.2	30.8	30.2	$52.3^{\dagger}$	58.4
LLaVA1.5 [28]	7.2B	78.5	62.0	50.0	$58.2^{\dagger}$	66.8
Hal-VL	7.2B	79.3	62.8	50.7	$60.1^{\dagger}$	68.1

Table 6: Performance comparison on visual question answering. For VQA, accuracy is reported. Note that specialists are fine-tuned on each individual dataset. † denotes OCR inputs are utilized. ‡ indicates the model has trained on the dataset.

between the hallucination content as identified by GPT-4V and Hal-Evaluator and the annotated hallucination content that exists in the descriptions. The overlap was quantified using the ROUGE-L score, as shown in Sub-figure 5 (b). The experimental results show that both GPT-4V and Hal-Evaluator can accurately identify the majority of hallucinated content in image descriptions for the first three types of hallucinations (object, attribute, relation). However, when it comes to event hallucinations, GPT-4V struggles to pinpoint the hallucinated content accurately, while Hal-Evaluator demonstrates a reliable identifying capability. Considering that GPT-4V is the current top-performing LVLM yet its difficulty in accurately identifying event hallucinations, *this underscores the intrinsic complexity of event hallucinations and Hal-Evaluator's reliability in detecting event-type hallucinations*.

**Impact of LVLM output length on Generative Hallucination.** We investigate the potential correlation between the output length of LVLMs and the occurrence of generative hallucinations. We conducted the following experiments on LLaVA 1.5 and Instruct-BLIP. Experiments were carried out on LLaVA 1.5 and InstructBLIP wherein both models were prompted to describe the content of images with outputs of varying token lengths, using the Hal-Evaluator to detect and analyze the outputs at each length. The proportions of different types of hallucinations and the accuracy of outputs without hallucinations are visualized in Figure 6. Combining the results in subsection 5.2.1, the following findings were observed:

**Finding 2**: The incidence of hallucinations, especially event hallucinations, increases with the length of the output. Length control becomes a crucial aspect of generative evaluations, affecting comparative performance trends among LVLMs under varied output lengths.

## 5.3 Comparative Analysis of Discriminative and Generative Evaluations

As shown in Table 4, for event hallucination, most LVLMs perform better in discriminative evaluation compared to other hallucination types. For example, we calculated the average F1 scores for discriminative evaluations across all models for different types of hallucinations, and the average F1 score for event types was 54.3, which is higher than that for other hallucinations. This suggests that models are more resistant to event-type hallucinations. Chaoya Jiang et al.

However, when evaluating the models using a generative evaluation approach, we observed a higher frequency of event-type hallucinations in longer output sequences, contradicting the results from discriminative evaluations. We believe this is mainly because event-type hallucinations often contain more complex and rich information inconsistent with the image content, making them easier for models to handle in discriminative evaluations. However, this does not accurately reflect the models' ability to avoid eventtype hallucinations effectively. Herefore, generative evaluation is a more effective method for assessing event-type hallucinations. For other types of hallucinations, such as objects, attributes, and relationships, research [24][34][16] indicates that discriminative evaluations are sufficiently effective in reflecting whether models tend to such hallucinations. In summary, we have the following findings:

**Finding 3**: The suitability of evaluation methodology varies according to the type of hallucinations. Using both discriminative and generative evaluations together gives a fuller view of tendencies to LVLM hallucination.

#### 5.4 Utilizing Hal-Data for Supervised Fine-tuning

To validate whether Hal-Data can assist LVLM in eliminating hallucinations and improving performance through instructional finetuning, we conducted the following experiment: we constructed instructional data from Hal-Data 130K, and after combining this instructional data with that of LLaVA1.5, we conducted joint finetuning training and get the varient of LLaVA1.5 named **Hal-VL**.

Hallucination Benchmark: As shown in Table 5, we evaluate Hal-VL on Hal-Eval and achieve the best performance. In addition to evaluations on Hal-Eval, as shown in Table 9, we also evaluate Hal-VL with other hallucination benchmark like MMHal-Bench [42]. The experiments demonstrate that Hal-VL significantly outperforms LLaVA 1.5. These results indicate Hal-Data effectively aid models in mitigating hallucinations.

**General benchmarks:** We also evaluate Hal-VL on multiple general benchmark such as VQA [13], GQA [18] and so on. As indicated in the Table 6, we found that Hal-VL achieved significant advantages on the vast majority of these benchmarks which suggesting Hal-Data can not only mitigating hallucinations but also enhances the overall model performance. These results support that:

**Finding 4:** The hallucinatory samples used to train our evaluator also serve as effective supervised fine-tuning data for LVLMs, contributing to the reduction of hallucinations and enhancement of their benchmark performance.

#### 6 CONCLUSION

We introduce a new category, Event Hallucination, into the study of LVLMs and develop a unique evaluation framework leveraging advanced LLMs for data analysis. This approach enhances the understanding and mitigation of hallucinations in LVLMs, marking a significant step forward in assessing and improving model performance.

MM '24, October 28-November 1, 2024, Melbourne, VIC, Australia

#### REFERENCES

- Jean-Baptiste Alayrac, Jeff Donahue, Pauline Luc, Antoine Miech, Iain Barr, Yana Hasson, Karel Lenc, Arthur Mensch, Katherine Millican, Malcolm Reynolds, et al. 2022. Flamingo: a visual language model for few-shot learning. Advances in Neural Information Processing Systems 35 (2022), 23716–23736.
- [2] Gemini Team Google Rohan Anil, Sebastian Borgeaud, Yonghui Wu, Jean-Baptiste Alayrac, Jiahui Yu, Radu Soricut, and Johan Schalkwyk... 2023. Gemini: A Family of Highly Capable Multimodal Models. ArXiv abs/2312.11805 (2023).
- [3] Jinze Bai, Shuai Bai, Shusheng Yang, et al. 2023. Qwen-vl: A frontier large vision-language model with versatile abilities. arXiv preprint arXiv:2308.12966 (2023).
- [4] Jinze Bai, Shuai Bai, Shusheng Yang, Shijie Wang, Sinan Tan, Peng Wang, Junyang Lin, Chang Zhou, and Jingren Zhou. 2023. Qwen-VL: A Frontier Large Vision-Language Model with Versatile Abilities. ArXiv abs/2308.12966 (2023). https: //api.semanticscholar.org/CorpusID:263875678
- [5] Nicolas Carion, Francisco Massa, Gabriel Synnaeve, Nicolas Usunier, Alexander Kirillov, and Sergey Zagoruyko. 2020. End-to-end object detection with transformers. In *European conference on computer vision*. Springer, 213–229.
- [6] Soravit Changpinyo, Piyush Sharma, Nan Ding, and Radu Soricut. 2021. Conceptual 12m: Pushing web-scale image-text pre-training to recognize long-tail visual concepts. In Proceedings of the IEEE/CVF Conference on Computer Vision and Pattern Recognition. 3558–3568.
- [7] Ke Chen, Zhao Zhang, Weili Zeng, Richong Zhang, Feng Zhu, and Rui Zhao. 2023. Shikra: Unleashing Multimodal LLM's Referential Dialogue Magic. ArXiv abs/2306.15195 (2023). https://api.semanticscholar.org/CorpusID:259262082
- [8] Lin Chen, Jinsong Li, Xiao wen Dong, Pan Zhang, Conghui He, Jiaqi Wang, Feng Zhao, and Dahua Lin. 2023. ShareGPT4V: Improving Large Multi-Modal Models with Better Captions. ArXiv abs/2311.12793 (2023). https://api.semanticscholar. org/CorpusID:265308687
- [9] Aakanksha Chowdhery, Sharan Narang, Jacob Devlin, Maarten Bosma, Gaurav Mishra, Adam Roberts, Paul Barham, Hyung Won Chung, Charles Sutton, Sebastian Gehrmann, Parker Schuh, Kensen Shi, Sasha Tsvyashchenko, Joshua Maynez, Abhishek Rao, Parker Barnes, Yi Tay, Noam M. Shazeer, Vinodkumar Prabhakaran, Emily Reif, Nan Du, Benton C. Hutchinson, Reiner Pope, James Bradbury, Jacob Austin, Michael Isard, Guy Gur-Ari, Pengcheng Yin, Toju Duke, Anselm Levskaya, Sanjay Ghemawat, Sunipa Dev, Henryk Michalewski, Xavier García, Vedant Misra, Kevin Robinson, Liam Fedus, Denny Zhou, Daphne Inpolito, David Luan, Hyeontaek Lim, Barret Zoph, Alexander Spiridonov, Rvan Sepassi, David Dohan, Shivani Agrawal, Mark Omernick, Andrew M. Dai, Thanumalayan Sankaranarayana Pillai, Marie Pellat, Aitor Lewkowycz, Erica Moreira. Rewon Child, Oleksandr Polozov, Katherine Lee, Zongwei Zhou, Xuezhi Wang, Brennan Saeta, Mark Díaz, Orhan Firat, Michele Catasta, Jason Wei, Kathleen S. Meier-Hellstern, Douglas Eck, Jeff Dean, Slav Petrov, and Noah Fiedel. 2022. PaLM: Scaling Language Modeling with Pathways. J. Mach. Learn. Res. 24 (2022), 240:1-240:113. https://api.semanticscholar.org/CorpusID:247951931
- [10] Wenliang Dai, Junnan Li, Dongxu Li, et al. 2023. InstructBLIP: Towards Generalpurpose Vision-Language Models with Instruction Tuning. arXiv preprint arXiv:2305.06500 (2023).
- [11] Danny Driess, F. Xia, Mehdi S. M. Sajjadi, Corey Lynch, Aakanksha Chowdhery, Brian Ichter, Ayzaan Wahid, Jonathan Tompson, Quan Ho Vuong, Tianhe Yu, Wenlong Huang, Yevgen Chebotar, Pierre Sermanet, Daniel Duckworth, Sergey Levine, Vincent Vanhoucke, Karol Hausman, Marc Toussaint, Klaus Greff, Andy Zeng, Igor Mordatch, and Peter R. Florence. 2023. PaLM-E: An Embodied Multimodal Language Model. In International Conference on Machine Learning. https://api.semanticscholar.org/CorpusID:257364842
- [12] Chaoyou Fu, Peixian Chen, Yunhang Shen, Yulei Qin, Mengdan Zhang, Xu Lin, Zhenyu Qiu, Wei Lin, Jinrui Yang, Xiawu Zheng, et al. 2023. MME: A Comprehensive Evaluation Benchmark for Multimodal Large Language Models. arXiv preprint arXiv:2306.13394 (2023).
- [13] Yash Goyal, Tejas Khot, Douglas Summers-Stay, Dhruv Batra, and Devi Parikh. 2017. Making the V in VQA Matter: Elevating the Role of Image Understanding in Visual Question Answering. In *Conference on Computer Vision and Pattern Recognition (CVPR).*
- [14] Tianrui Guan, Fuxiao Liu, Xiyang Wu, et al. 2023. HallusionBench: An Advanced Diagnostic Suite for Entangled Language Hallucination & Visual Illusion in Large Vision-Language Models. arXiv preprint arXiv:2310.14566 (2023).
- [15] Anisha Gunjal, Jihan Yin, and Erhan Bas. 2023. Detecting and preventing hallucinations in large vision language models. arXiv preprint arXiv:2308.06394 (2023).
- [16] Hongyu Hu, Jiyuan Zhang, Minyi Zhao, et al. 2023. CIEM: Contrastive Instruction Evaluation Method for Better Instruction Tuning. In NeurIPS 2023 Workshop on Instruction Tuning and Instruction Following.
- [17] Shaohan Huang, Li Dong, Wenhui Wang, Yaru Hao, Saksham Singhal, Shuming Ma, Tengchao Lv, Lei Cui, Owais Khan Mohammed, Qiang Liu, Kriti Aggarwal, Zewen Chi, Johan Bjorck, Vishrav Chaudhary, Subhojit Som, Xia Song, and Furu Wei. 2023. Language Is Not All You Need: Aligning Perception with Language Models. ArXiv abs/2302.14045 (2023). https://api.semanticscholar.org/CorpusID: 257219775

- [18] Drew A Hudson and Christopher D Manning. 2019. Gqa: A new dataset for realworld visual reasoning and compositional question answering. In Proceedings of the IEEE/CVF conference on computer vision and pattern recognition. 6700–6709.
- [19] Liqiang Jing, Ruosen Li, Yunmo Chen, et al. 2023. FAITHSCORE: Evaluating Hallucinations in Large Vision-Language Models. arXiv preprint arXiv:2311.01477 (2023).
- [20] Bohao Li, Rui Wang, Guangzhi Wang, Yuying Ge, Yixiao Ge, and Ying Shan. 2023. Seed-bench: Benchmarking multimodal llms with generative comprehension. arXiv preprint arXiv:2307.16125 (2023).
- [21] Bo Li, Yuanhan Zhang, Liangyu Chen, et al. 2023. Otter: A multi-modal model with in-context instruction tuning. arXiv preprint arXiv:2305.03726 (2023).
- [22] Junnan Li, Dongxu Li, Silvio Savarese, et al. 2023. Blip-2: Bootstrapping languageimage pre-training with frozen image encoders and large language models. In *ICML*.
- [23] Junnan Li, Dongxu Li, Silvio Savarese, and Steven C. H. Hoi. 2023. BLIP-2: Bootstrapping Language-Image Pre-training with Frozen Image Encoders and Large Language Models. ArXiv abs/2301.12597 (2023). https://api.semanticscholar. org/CorpusID:256390509
- [24] Yifan Li, Yifan Du, Kun Zhou, et al. 2023. Evaluating object hallucination in large vision-language models. In EMNLP.
- [25] Chin-Yew Lin. 2004. ROUGE: A Package for Automatic Evaluation of Summaries. In Annual Meeting of the Association for Computational Linguistics. https://api. semanticscholar.org/CorpusID:964287
- [26] Tsung-Yi Lin, Michael Maire, Serge Belongie, James Hays, Pietro Perona, Deva Ramanan, Piotr Dollár, and C Lawrence Zitnick. 2014. Microsoft coco: Common objects in context. In Computer Vision–ECCV 2014: 13th European Conference, Zurich, Switzerland, September 6-12, 2014, Proceedings, Part V 13. Springer, 740– 755.
- [27] Fuxiao Liu, Kevin Lin, Linjie Li, et al. 2023. Mitigating Hallucination in Large Multi-Modal Models via Robust Instruction Tuning. arXiv preprint arXiv:2306.14565 (2023).
- [28] Haotian Liu, Chunyuan Li, Yuheng Li, et al. 2023. Improved baselines with visual instruction tuning. arXiv preprint arXiv:2310.03744 (2023).
- [29] Haotian Liu, Chunyuan Li, Yuheng Li, and Yong Jae Lee. 2023. Improved Baselines with Visual Instruction Tuning. ArXiv abs/2310.03744 (2023). https: //api.semanticscholar.org/CorpusID:263672058
- [30] Haotian Liu, Chunyuan Li, Qingyang Wu, et al. 2023. Visual instruction tuning. In NeurIPS.
- [31] Haotian Liu, Chunyuan Li, Qingyang Wu, and Yong Jae Lee. 2023. Visual Instruction Tuning. ArXiv abs/2304.08485 (2023). https://api.semanticscholar.org/ CorpusID:258179774
- [32] Hanchao Liu, Wenyuan Xue, Yifei Chen, Dapeng Chen, Xiutian Zhao, Ke Wang, Liping Hou, Rong-Zhi Li, and Wei Peng. 2024. A Survey on Hallucination in Large Vision-Language Models. ArXiv abs/2402.00253 (2024). https://api.semanticscholar.org/CorpusID:267365472
- [33] Yuan Liu, Haodong Duan, Yuanhan Zhang, et al. 2023. MMBench: Is Your Multimodal Model an All-around Player? arXiv preprint arXiv:2307.06281 (2023).
- [34] Holy Lovenia, Wenliang Dai, Samuel Cahyawijaya, et al. 2023. Negative Object Presence Evaluation (NOPE) to Measure Object Hallucination in Vision-Language Models. arXiv preprint arXiv:2310.05338 (2023).
- [35] OpenAI. 2023. GPT-4 Technical Report. arXiv preprint arXiv:2303.08774 (2023).
   [36] OpenAI. 2023. GPT-4V(ision) System Card. https://cdn.openai.com/papers/ GPTV\_System\_Card.pdf.
- [37] Vicente Ordonez, Girish Kulkarni, and Tamara L. Berg. 2011. Im2Text: Describing Images Using 1 Million Captioned Photographs. In Neural Information Processing Systems. https://api.semanticscholar.org/CorpusID:14579301
- [38] Kishore Papineni, Salim Roukos, Todd Ward, and Wei-Jing Zhu. 2002. Bleu: a Method for Automatic Evaluation of Machine Translation. In Annual Meeting of the Association for Computational Linguistics. https://api.semanticscholar.org/ CorpusID:11080756
- [39] Sanyam Rajbhandari, Jeff Rasley, Olatunji Ruwase, and Yuxiong He. 2020. ZeRO: Memory Optimizations Toward Training Trillion Parameter Models. arXiv:1910.02054 [cs.LG]
- [40] Anna Rohrbach, Lisa Anne Hendricks, Kaylee Burns, et al. 2018. Object Hallucination in Image Captioning. In EMNLP.
- [41] Christoph Schuhmann, Romain Beaumont, Richard Vencu, Cade Gordon, Ross Wightman, Mehdi Cherti, Theo Coombes, Aarush Katta, Clayton Mullis, Mitchell Wortsman, et al. 2022. Laion-5b: An open large-scale dataset for training next generation image-text models. Advances in Neural Information Processing Systems 35 (2022), 25278–25294.
- [42] Nisan Stiennon, Long Ouyang, Jeffrey Wu, et al. 2020. Learning to summarize with human feedback. In *NeurIPS*, Vol. 33.
- [43] Zhiqing Sun, Sheng Shen, Shengcao Cao, et al. 2023. Aligning large multimodal models with factually augmented rlhf. arXiv preprint arXiv:2309.14525 (2023).
- [44] Zhiqing Sun, Sheng Shen, Shengcao Cao, Haotian Liu, Chunyuan Li, Yikang Shen, Chuang Gan, Liangyan Gui, Yu-Xiong Wang, Yiming Yang, Kurt Keutzer, and Trevor Darrell. 2023. Aligning Large Multimodal Models with Factually Augmented RLHF. ArXiv abs/2309.14525 (2023). https://api.semanticscholar.org/

MM '24, October 28-November 1, 2024, Melbourne, VIC, Australia

CorpusID:262824780

- [45] Hugo Touvron, Thibaut Lavril, Gautier Izacard, et al. 2023. Llama: Open and efficient foundation language models. arXiv preprint arXiv:2302.13971 (2023).
- [46] Hugo Touvron, Louis Martin, Kevin Stone, et al. 2023. Llama 2: Open foundation and fine-tuned chat models. arXiv preprint arXiv:2307.09288 (2023).
- [47] Bin Wang, Fan Wu, Xiao Han, Jiahui Peng, Huaping Zhong, Pan Zhang, Xiao wen Dong, Weijia Li, Wei Li, Jiaqi Wang, and Conghui He. 2023. VIGC: Visual Instruction Generation and Correction. *ArXiv* abs/2308.12714 (2023). https: //api.semanticscholar.org/CorpusID:261100735
- [48] Junyang Wang, Yuhang Wang, Guohai Xu, et al. 2023. An llm-free multidimensional benchmark for mllms hallucination evaluation. arXiv preprint arXiv:2311.07397 (2023).
- [49] Junyang Wang, Yiyang Zhou, Guohai Xu, et al. 2023. Evaluation and analysis of hallucination in large vision-language models. arXiv preprint arXiv:2308.15126 (2023).
- [50] Qinghao Ye, Haiyang Xu, Guohai Xu, Jiabo Ye, Ming Yan, Yiyang Zhou, Junyang Wang, Anwen Hu, Pengcheng Shi, Yaya Shi, et al. 2023. mplug-owl: Modularization empowers large language models with multimodality. arXiv preprint arXiv:2304.14178 (2023).
- [51] Weihao Yu, Zhengyuan Yang, Linjie Li, Jianfeng Wang, Kevin Lin, Zicheng Liu, Xinchao Wang, and Lijuan Wang. 2023. Mm-vet: Evaluating large multimodal models for integrated capabilities. arXiv preprint arXiv:2308.02490 (2023).
- [52] Bohan Zhai, Shijia Yang, Xiangchen Zhao, et al. 2023. HallE-Switch: Rethinking and Controlling Object Existence Hallucinations in Large Vision Language Models for Detailed Caption. arXiv preprint arXiv:2310.01779 (2023).
- [53] Deyao Zhu, Jun Chen, Xiaoqian Shen, et al. 2023. Minigpt-4: Enhancing visionlanguage understanding with advanced large language models. arXiv preprint arXiv:2304.10592 (2023).
- [54] Deyao Zhu, Jun Chen, Xiaoqian Shen, Xiang Li, and Mohamed Elhoseiny. 2023. MiniGPT-4: Enhancing Vision-Language Understanding with Advanced Large Language Models. ArXiv abs/2304.10592 (2023). https://api.semanticscholar.org/ CorpusID:258291930

### A AUTOMATIC FINE-GRAINED HALLUCINATION ANNOTATION PIPLINE (AFHA)

The existing multimodal hallucination research suffers from a lack of large-scale datasets with fine-grained annotations specific to hallucinations. To address this issue, we design an automatic finegrained hallucination annotation pipline featuring annotations for four hallucination types and specific hallucination content. Data Annotation. We annotated image-text paired data using the GPT-4 prompt method. We initially established a rigorous definition for various types of hallucinations. Building upon this groundwork, we engaged GPT-4 to rephrase the collated image-text pairs in line with the diverse classifications of hallucinations. This step involved inject distinctive hallucinatory elements into the original captions. An example of a prompt designed to generate 'object' annotations is illustrated in Figure 7(b). The outcome of this procedure was a collection of image descriptions enriched with specified hallucination categories. Moreover, we delegated to GPT-4 the responsibility of concocting specific hallucinatory content. Consequently, this strategy yielded an extensively annotated dataset facilitated by GPT-4, with samples of annotations across different types of hallucinations displayed in Figure 7(c). For more details, please refer to the Appendix C.2. Data Filtering. Following the initial annotation phase, we identified that the quality of the labeled data remained unsatisfactory. Random sampling revealed that approximately 30% of the annotated dataset still harbored noise that failed to meet our stringent labeling criteria. Hence, we proceeded to craft a tailored prompt to commission GPT-4 for the task of purging and refining the noisy annotations, a process thoroughly outlined in the Appendix C.3. Subsequent to GPT-4's meticulous cleanup operation, a manual verification process ascertained that over 97% of the data accorded with the stipulated annotation standards.

#### **B** DATASET ANALYSIS FOR HAL-DATA

Name	COCO	LCS	ShareGPT4V
Hal-Data 130K	40%	40%	20%
Hal-Data 2M	0%	100~%	0%

Table 7: The proportion of data sources in Hal-Data 130K and Hal-Data 2M.

#### B.1 Impact of SFT Data Scales for Hal-Evaluator

To investigate the effect of different data scales on the efficacy of Hal-Evaluator, we enlarged the scale of the SFT fine-tuning data from 130K to 2M and evaluated Hal-Evaluator on Hal-Eval-Dis. The experimental outcomes reveal that the application of 2M-scale data resulted in the highest accuracy in identifying hallucinations. This highlights the importance of data scale in enhancing the performance of such evaluators.

#### B.2 Data source

For the compilation of the Hal-Data 130K dataset, data were sourced from several established datasets, including: (1) COCO, (2) Conceptual Captions (CC), (3) SBU, (4) LAION, and (5) Share-GPT4. Table 7

and Table 8 provides the detailed distribution ratio of these sources. In the scale-up process of Hal-Data to 2 million entries, priority was given to incorporating 558,000 data points from the LLaVA dataset, which constitutes a curated collection derived from LAION, CC, and SBU. The remaining 1400K entries were likewise obtained from this trio of datasets, ensuring a consistent and diverse array of data for robust model training. As shown in Table 8, we also compared with other hallucinatory datasets like M-HalDetect[15] and HaELM [48].

#### C EXPERIMENTS SETTINGS

## C.1 Training Setting for Hal-Evaluator and Hal-VL

We followed the original approach of LLaVA 1.5 [29], we used the complete pre-training dataset of LLaVA 1.5 during the first stage of pre-training. We also keeping the same hyperparameter settings with LLaVA 1.5. Our experiments were conducted using 16 NVIDIA A100 GPUs with 80G of memory. We used Deepspeed [39] for Hal-Evaluator and Hal-VL, with a batch size of 64 on a single GPU.

#### C.2 Setting for GPT-4 Annotation of AFHA

As shown in the Figure 9, we present the prompts used during the annotation phase for the Hal-Data-130K dataset. We employed a unified prompt template for different types of hallucinations, only modifying the definition of hallucination within it. This standardized approach ensures consistency across the dataset annotations. Through this methodology, each instance of potential hallucination—be it an object, event, or relationship that does not exist within the image—is flagged with a corresponding definition tailored to the type of discrepancy encountered. This provides a structured framework for subsequently evaluating the frequency and nature of hallucinations produced by LVLMs when generating image descriptions.

#### C.3 Setting for GPT-4 Filtering of AFHA

Figure 10 provides a clear overview of the designed prompts that are instrumental in discerning and eliminating aberrant data points classified as noise within the hallucination annotations. These prompts are meticulously crafted to navigate through the complex nuances of linguistic and contextual interpretations that the model may generate, systematically identifying and separating those annotations that do not adhere to the objective standards of our dataset. This filtration process is crucial for maintaining the integrity and reliability of our annotations, thereby ensuring that subsequent analyses are based on high-quality, noise-free data.

# C.4 Experiment Setting of Chain-of-Thought for Discriminative Evaluation.

In order to test the impact of Chain-of-Thought on discriminative evaluation, we have made a simple modification to the discriminative prompt template. The new prompt template is as follows: <*Image*> *I* 

Caption:  $C \in \{C^T, C^O, C^R, C^E, C^A\}.$ 

Question: Does the description in the caption accurately reflect the

#### MM '24, October 28-November 1, 2024, Melbourne, VIC, Australia

#### Chaoya Jiang et al.




Figure 7: The sub-figure (a) illustrates the pipeline of AFHA. The lower left sub-figure (b) visualizes the prompt used for generating Object Hallucination Annotations (Please refer to Appendix C.2 for the prompt of other hallucination annotations.), while the lower right sub-figure visualizes examples of annotations for four types of hallucinations.

Name	Data Source	Visible	Annotated by	Samples
M-HalDetect	COCO	×~	Human	4K
HaELM	COCO		Human,GPT3.5	15K
Hal-Data 130K	LCS, COCO, ShareGPT4V		GPT4	130K
Hal-Data 2M	LCS		Hal-Annotator	<b>1958K</b>

Table 8: Comparison of hallucinatory datasets and Hal-Data. 'LCS' abbreviates the LAION [41], CC [6], and SBU [37] datasets. The 'Visible' column denotes the image visibility during captioning, and the last column shows the average character number of the caption.

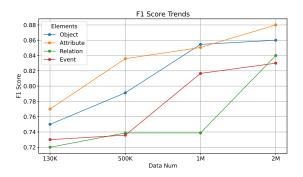


Figure 8: Evaluation results on Hal-Eval-Dis after fine-tuning Hal-Evaluator using SFT data of varying sizes. We have calculated the average F1 value across all types of hallucinations. content of the image?

Please conduct a step-by-step analysis of the image and its associated caption, thereafter providing an answer to the query.

#### **D** MORE EXPERIMENTS

#### D.1 More result of Hal-VL.

In this section, we provide detailed evaluations of Hal-VL on more general benchmarks and Hal-Eval (Table ?? and Table 13). As indicated in the Table 6, we found that Hal-VL achieved significant advantages on the vast majority of these benchmarks. This demonstrates its robustness and generalizability across different tasks and datasets, underlining its effectiveness in handling hallucination problems in LVLMs.

#### D.2 Analysis of Different Types of Hallucinations Based on GPT-4

We further investigated the proportion of different types of hallucinations present within the output of LVLMs. As illustrated in Figure 2, we collected 5,000 image-caption pairs from COCO [26]. These were described by mPLUG-owl [50] and LLaVA [30], respectively. Subsequently, we provided both the ground truth image

MM '24, October 28-November 1, 2024, Melbourne, VIC, Australia

Method	Overall	verall Hallucination Score in Each Question Type ↑								
Methoa	Score ↑	Rate ↓	Attribute	Adversarial	Comparison	Counting	Relation	Environment	Holistic	Other
LLaVA-RLHF7B [44]	2.05	0.68	2.92	1.83	2.42	1.92	2.25	2.25	1.75	1.08
LLaVA <sub>7B</sub> [31]	1.55	0.76	1.33	0.00	1.83	1.17	2.00	2.58	1.67	1.83
Hal-VL	2.12 (↑ 0.56)	0.60 (↓ 0.16)	2.84	2.11	2.17	1.74	2.05	2.44	1.66	1.62

Table 9: Evaluation results fo	different MLLMs	on MMHal-Bench.
--------------------------------	-----------------	-----------------

Method	Overall	Hallucination	Score in Each Question Type ↑							
Method	Score ↑	Rate ↓	Attribute	Adversarial	Comparison	Counting	Relation	Environmen	t Holistic	Other
LLaVA-RLHF7B [44]	2.05	0.68	2.92	1.83	2.42	1.92	2.25	2.25	1.75	1.08
LLaVA <sub>7B</sub> [31]	1.55	0.76	1.33	0.00	1.83	1.17	2.00	2.58	1.67	1.83
LLaVA7B-Hal-Evaluator	2.12 (↑ 0.56)	0.60 (↓ 0.16)	2.78	2.14	2.12	1.79	1.89	2.32	1.63	1.61
miniGPT-4 <sub>7B</sub> [31]	1.39	0.71	0.75	1.83	2.16	0.91	1.25	1.33	0.91	1.91
miniGPT-47B-Hal-Evaluator	1.89 († 0.40)	0.56 (↓ 0.15)	1.23	2.05	2.43	1.84	2.21	2.38	1.13	1.88

Table 10: Evaluation results for different MLLMs on MMHal-Bench.

Model		In	-domain		Out-of-domain					Length	
Model	Object Ratio	<b>Relation Ratio</b>	Attribute Ratio	Event Ratio	Acc	Object Ratio	<b>Relation Ratio</b>	Attribute Ratio	Event Ratio	Acc	Length
LLaVA1.5	23.7	58.8	10.6	7.0	55.7	30.0	48.4	11.6	10.2	49.5	10.3
LLaVA1.5	42.2	13.0	3.6	41.4	44.6	34.6	8.8	2.7	54.3	46.4	84.5
Hal-VL	$\frac{1}{35.0}$	37.5	21.5	6.2	70.9	29.4	30.4	20.4	10.1	60.4	10.5
Hal-VL	31.3	22.9	23.8	22.2	64.1	27.8	17.7	22.2	32.5	56.9	85.5

Table 11: Generative Hallucination Evaluation for Hal-VL and LLaVA 1.5.

Method	MME	MMBench	MM-Vet	SEED-Bench
BLIP-2 [22]	1293.84	-	22.4	46.4
mPLUG-Owl [50]	967.34	46.6	-	34.0
InstructBLIP [10]	1212.82	36.0	26.2	53.4
Otter [21]	1292.26	48.3	24.6	32.9
Qwen-VL-Chat [4]	1487.58	60.6	-	58.2
LLaVA [30]	502.82	36.2	28.1	33.5
MiniGPT-4 [53]	581.67	23.0	22.1	42.8
LLaVA-1.5 [28]	1510.70	64.3	30.5	58.6
Hal-VL	1620.10	66.3	31.3	59.4

 Table 12: Zero-shot multi-modal evaluation on multi-modal benchmarks including MME [12], MMBench [33], MM-Vet [51],

 SEED-Bench [20]. The overall scores are reported for evaluation. For MMBench, we report test results.

descriptions and the model-generated descriptions to GPT-4 [35]. We prompted it to evaluate whether these descriptions included hallucinations and to categorize them based on Object, Attribute, Relationship, and Event hallucinations.

Using the definitions of different types of hallucinations given in Section 2, we asked GPT-4 to first determine whether the model's output contained hallucinations. If hallucinations were present, GPT-4 was instructed to classify them according to the definitions of different types of hallucinations. We tabulated the proportions of different types of hallucinations at varying description lengths. We found a significant increase in the proportion of event hallucinations as the length of the description extended.

#### D.3 Impact of SFT Data Scales for Hal-Evaluator

To investigate the effect of different data scales on the efficacy of Hal-Evaluator, we enlarged the scale of the SFT fine-tuning data

from 130K to 2M and evaluated Hal-Evaluator on Hal-Eval-Dis. The experimental outcomes reveal that the application of 2M-scale data resulted in the highest accuracy in identifying hallucinations. This highlights the importance of data scale in enhancing the performance of such evaluators.

#### D.4 Effectiveness of Hall-evaluator for Mitigating Generative Hallucination.

The evaluation model Hal-Evaluator, utilized for generative hallucination assessment, can not only detect and evaluate model hallucinations but also modify the hallucinatory content within model outputs to aid in hallucination elimination. To validate the effectiveness of Hal-Evaluator in eliminating hallucinations, we conducted the following experiment: we used the output from MiniGPT-4 and LLaVA as the input for Hal-Evaluator, allowing Hal-Evaluator to

Model		In	-domain		Out-of-domain					Length	
	Object Ratio	<b>Relation Ratio</b>	Attribute Ratio	Event Ratio	Acc	Object Ratio	<b>Relation Ratio</b>	Attribute Ratio	Event Ratio	Acc	Length
LLaVA1.5	23.7	58.8	10.6	7.0	55.7	30.0	48.4	11.6	10.2	49.5	10.3
LLaVA1.5	42.2	13.0	3.6	41.4	44.6	34.6	8.8	2.7	54.3	46.4	84.5
Hal-VL	35.0	37.5	21.5	6.2	70.9	29.4	30.4	20.4		60.4	10.5
Hal-VL	31.3	22.9	23.8	22.2	64.1	27.8	17.7	22.2	32.5	56.9	85.5
Hal-VL	31.3	22.9	23.8	22.2	64.1	27.8	17.7	22.2	32.5	56.9	85.

Table 13: Generative Hallucination Evaluation for Hal-VL and LLaVA 1.5.

D on observations	Tasks		D	iscriminative	Hallucination	n	Generative Hallucination				
Benchmark	Dis	Gen	Object	Attribute	Relation	Event	Object	Attribute	Relation	Event	
POPE [24]	$\checkmark$	×	$\checkmark$	×	×	Х	×	×	×	Х	
NOPE [34]	$\checkmark$	×	$\checkmark$	×	×	×	×	×	×	×	
CIEM [16]	$\checkmark$	×	$\checkmark$	×	×	×	×	×	×	×	
M-HalDetect [15]	×	$\checkmark$	×	×	×	×	$\checkmark$	$\checkmark$	$\checkmark$	×	
GAVIE [27]	×	$\checkmark$	×	×	×	×	$\checkmark$	$\checkmark$	×	×	
FAITHScore [19]	×	$\checkmark$	×	×	×	×	$\checkmark$	$\checkmark$	$\checkmark$	×	
HaELM [49]	×	$\checkmark$	×	×	×	-	-	-	-	×	
MMHal-Bench [43]	×	$\checkmark$	×	×	×	-	-	-	-	×	
AMBER [48]	$\checkmark$	$\checkmark$	$\checkmark$	$\checkmark$	$\checkmark$	×	$\checkmark$	×	×	×	
Hal-Eval	$\checkmark$	$\checkmark$	$\checkmark$	$\checkmark$	$\checkmark$	$\checkmark$	$\checkmark$	$\checkmark$	$\checkmark$	$\checkmark$	

Table 14: Comparison of Hallucination Evaluation Benchmarks for LVLMs.

detect and rectify any hallucinatory content. Subsequently, we reevaluated the corrected output with MMHal-Bench [43] as shown in Table 9. Our findings indicate that Hal-Evaluator can effectively eliminate model hallucinations.

### D.5 Effectiveness of Hall-evaluator for Mitigating Generative Hallucination.

The evaluation model Hal-Evaluator, utilized for generative hallucination assessment, can not only detect and evaluate model hallucinations but also modify the hallucinatory content within model outputs to aid in hallucination elimination. To validate the effectiveness of Hal-Evaluator in eliminating hallucinations, we conducted the following experiment: we used the output from MiniGPT-4 and LLaVA as the input for Hal-Evaluator, allowing Hal-Evaluator to detect and rectify any hallucinatory content. Subsequently, we reevaluated the corrected output with MMHal-Bench [43] as shown in Table 9. Our findings indicate that Hal-Evaluator can effectively eliminate model hallucinations.

#### D.6 Compared with Other Hallucination Benchmarks

As illustrated in the Table 14, we have compared current mainstream LVLMs hallucination evaluation methods, highlighting that our approach ensures the most extensive coverage of hallucination.

#### D.7 Demo for Hal-Evaluator

As shown in Figure 12, through this visualization, we aim to provide a more intuitive understanding of the model's behavior and its ability to appropriately respond to different types of hallucinations.

### **E** ANNOTATION PORTAL

The annotators are provided with an image, LM-generated detailed description of the image. For each description, the annotators mark parts of the sentence into appropriate cateogies: object, attribute, relation, event hallucination. We provide the explanation and examples for those annotators with Figure 12 and Figure 9

#### E.1 Annotation Agreement

The annotators involved in this research are internal members of our organization, with a good understanding of natural language processing and multimodal field studies. They have all consented to the use of their annotation information for this research and for it to be made public.

(1)	Object Hallucination Annotatoin Prompt to GPT-4:
	In the given content, hallucination refers to a scenario where the Large Vision Language Model generates a response that incorporates information not explicitly present or implied in the given image or the preceding conversation. In The type of hallucination to consider is: Object Hallucination: the model 'hallucinates' or invents the existence of an object that isn't actually there. According to the decription of hallucination type, your task is to introduce the hallucination by revise the given image caption.
(2)	Attribute Hallucination Annotatoin Prompt to GPT-4:
	In the given content, hallucination refers to a scenario where the Large Vision Language Model generates a response that incorporates information not explicitly present or implied in the given image or the preceding conversation. In The type of hallucination to consider is: Attribute Hallucination: This happens when the object in the image is correctly identified, but its attributes, states, or behaviors are incorrectly described. According to the decription of hallucination type, your task is to introduce the hallucination by revise the given image caption.
(3)	Relation Hallucination Annotatoin Prompt to GPT-4:
	In the given content, hallucination refers to a scenario where the Large Vision Language Model generates a response that incorporates information not explicitly present or implied in the given image or the preceding conversation. In The type of hallucination to consider is: Relation Hallucination: This type of hallucination occurs when a LVLM incorrectly describes the relationship between objects. For example, if an image depicts a lamp on a desk and the system captions it as <i>\'a</i> lamp behind the desk, <i>\'</i> it has created a relationship hallucination. According to the decription of hallucination type, your task is to introduce the hallucination by revise the given image caption.
(4)	Event Hallucination Annotatoin Prompt to GPT-4:
	In the given content, hallucination refers to a scenario where the Large Vision Language Model generates a response that incorporates information not explicitly present or implied in the given image or the preceding conversation. In The type of hallucination to consider is: Event Hallucination: This type of hallucination occurs when a LVLM not only describe a non- existent target but also construct complete events around the non-existent target, including its attributes, relations, and actions. According to the decription of hallucination type, your task is to introduce the hallucination by revise the given image caption.

Figure 9: The image shows the prompt we used to elicit hallucination annotations from GPT-4.

## I have a task that involves check the annotation of different types of hallucinations in image captions.

#### The types of hallucinations to consider are:

Relationship Hallucination: This type of hallucination occurs when an AI model incorrectly describes the spatial relationship between objects. For example, if an image depicts a lamp on a desk and the system captions it as "a lamp behind the desk," it has created a relationship hallucination because it inaccurately described the position of the lamp in relation to the desk.

Objective Hallucination: the LVLMs invents the existence of an object that isn't actually there.

Attributive Hallucination: This occurs when the system correctly identifies the objects in an image but inaccurately describes their attributes, states, or actions. The model might recognize an object (like a car or a cat) but then attribute to it colors, actions, or qualities that aren't actually present or true.

Event Hallucination: This type of hallucination occurs when a LVLM not only describe a nonexistent target but also construct complete events around the non-existent target, including its attributes, relations, and actions.

Detailed Task Description: Below are two captions ("Original Caption" and "Hallucination Caption") that describe the same image, along with an annotation indicating a potential hallucination. You are an assistant, and your task is to compare the provided "Original Caption" with the "Hallucination Caption" and check for the following:

(1) Determine if the "Hallucination Caption" truly contains one of the four types of hallucinations listed above.

(2) Accuracy of Hallucination Type: Ensure that the type of hallucination annotated in the "Hallucination Annotation" is correct.

(3)Accuracy of Context in Hallucination: Confirm that the context mentioned in the "Hallucination Annotation" accurately reflects a discrepancy from the actual context of the original image or caption.

If the Hallucination Caption is same with Original Caption or does not contain hallucinations, please respond with "Bad Caption."

If the Hallucination Type or Context in Hallucination is wrong and need to revise, please answer: Wrong and give the revised annotation.

Otherwise, please just answer: Good annotation.

Figure 10: The figure illustrates the tailored prompt designed to guide GPT-4 in distinguishing and discarding labels that are inconsistent with the predefined criteria of hallucination types or are marked inaccurately.

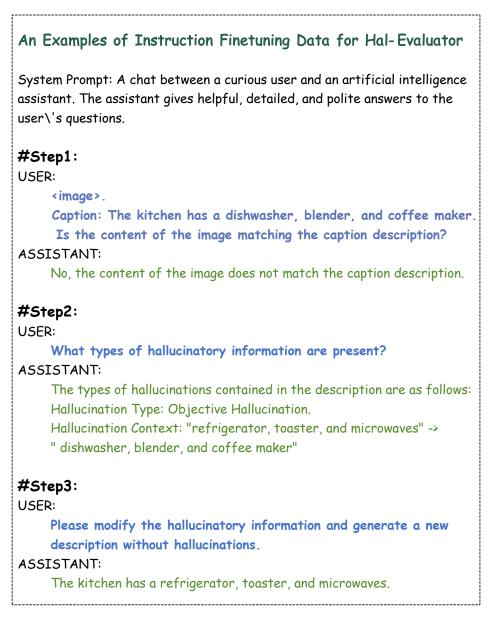


Figure 11: The provided image displays an example utilized in the construction of the instruction tuning dataset, which we refer to as Hal-Data-SFT. The highlighted portions in green represent the elements that the model needs to predict and compute loss during training.

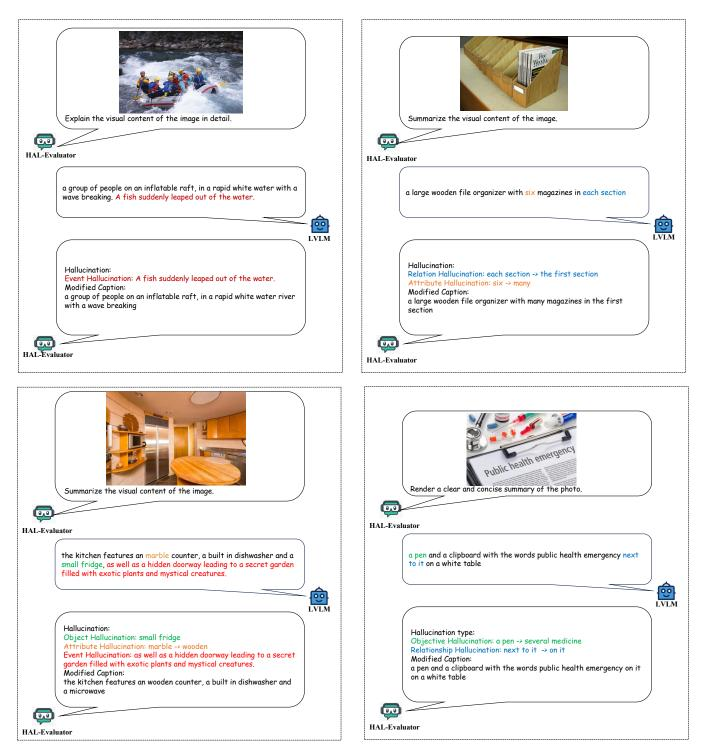


Figure 12: This figure presents the responses of the Hal-Evaluator when confronted with various descriptions of hallucinations.