Interactions of the Pseudoscalar Meson Octet and the Baryon Decuplet in the Continuum and a Finite Volume

Teng Ji⁰, ^{1,*} Xiang-Kun Dong⁰, ^{1,†} and Ulf-G. Meißner⁰, ^{2,3,‡}

¹Helmholtz-Institut für Strahlen- und Kernphysik and Bethe Center for Theoretical Physics, Universität Bonn, D-53115 Bonn, Germany ²Institute for Advanced Simulation, Institut für Kernphysik and Jülich Center for Hadron Physics, Forschungszentrum Jülich, D-52425 Jülich, Germany ³Tbilisi State University, 0186 Tbilisi, Georgia

This study focuses on the interaction of the pseudoscalar meson octet and the baryon decuplet. In the continuum, it is observed that several $J^P = \frac{3}{2}^-$ baryon resonances can be produced by the Weinberg-Tomozawa interaction in unitarized chiral perturbation theory, including the N(1875), $\Sigma(1670)$, $\Sigma(1910)$, $\Xi(1820)$ and $\Omega(2012)$. Among them, the $\Xi(1820)$ and $\Sigma(1670)$ may exhibit a potential two-pole structures. The unitarized chiral perturbation approach is then applied as the underlying theory to predict the energy levels of these systems in a finite volume. These energy levels are well described by the K-matrix parameterization constrained by flavor SU(3) symmetry. With the parameters from the best fits, the poles extracted from the K-matrix parameterization closely correspond to those derived from the underlying chiral effective field theory, as long as they are close to physical region and not significantly higher than the lowest relevant threshold.

I. INTRODUCTION

The interaction between the octet of pseudoscalar mesons (referred to as Φ , which are the Goldstone bosons resulting from the spontaneous breaking of chiral symmetry) and matter fields can be effectively described using chiral perturbation theory (ChPT). Unitary treatments of the chiral dynamics (for early reviews, see [1, 2]) can well reproduce the physical resonances as dynamical generated poles, including the $f_0(500)$, $f_0(980)$ and $a_0(980)$ in Ref. [3], the $\Lambda(1405)$ in Refs.[4–8], the low-lying axial-vector mesons in Ref. [9], the $D_0^*(2300)$ in Refs. [10–12] and so on.

In unitarized ChPT (UChPT) a characteristic finding is that certain systems may have two poles with overlapping signals on the real axis. This phenomenon is commonly referred to as the two-pole structure in literature, with notable examples being the $\Lambda(1405)$ and $D_0^*(2300)$. For a recent review on such two-pole structures, we refer to Ref. [13]. We also note the recent work [14] where two-pole structures in the isospin-1/2 $K\Sigma_c$ - $\pi\Xi_c'$ coupled channel system where discussed. Additionally, in Ref. [15], it was observed that the S-wave interaction between the Φ and the ground $J^P=\frac{3}{2}^+$ baryon decuplet (referred to as T hereafter) within the UChPT may result in potential two-pole structures in the (S,I)=(-1,1) and $(-2,\frac{1}{2})$ channels, where S and I represent strangeness and isospin, respectively.

On the other hand, lattice QCD is increasingly important in the study of the hadron spectrum. The energy levels obtained on the lattice are typically fitted using the K-matrix parameterization, as shown in Refs. [16, 17].

When dealing with coupled channels, the K-matrix parameterization often involves a large number of parameters if no symmetry is taken into account. In Ref. [17], the energy levels of the $D\pi$, $D\eta$, and $D_s\bar{K}$ coupled channels from the lattice study were fitted, resulting in nine sets of parameters with acceptable $\chi^2/\text{d.o.f.}$ in the Swave case. In addition to a reliable bound state below the $D\pi$ threshold, there is another higher pole in the complex plane. However, the precise position of this pole has large uncertainties and is not consistent across different solutions. This issue is addressed in Ref. [18], where flavor SU(3) symmetry is taken into account when constructing the K-matrix. This means that the parameters in the K-matrix are not completely independent, leading to a significant reduction in the number of free parameters. As a result, the higher pole becomes more stable, providing support for the two-pole structure of the $D_0^*(2300)$ [19].

In this study, we aim to reevaluate the interaction between Φ and T using a similar approach as outlined in Ref. [15]. However, we will make slight adjustments to the subtraction constants in the meson-baryon loop functions. We will then compare the dynamically generated poles with the resonances listed in the Review of Particle Physics (RPP) [20]. Additionally, we will investigate the behavior of the ΦT systems in a finite volume. By considering UChPT as the underlying framework, we can predict the energy levels of the ΦT systems. Subsequently, we will fit these energy levels using the amplitude parameterized by the K-matrix, incorporating constraints from flavor SU(3) symmetry. This analysis will allow us to assess whether the SU(3) constrained K-matrix parameterization adequately describes the energy levels in finite volume and accurately reproduces the pole positions. Ultimately, our findings will serve as valuable guidance for future lattice studies on such systems.

^{*} teng@hiskp.uni-bonn.de

[†] xiangkun@hiskp.uni-bonn.de

[‡] meissner@hiskp.uni-bonn.de

II. RESONANCES FROM UCHPT

The interaction between the pseudoscalar meson octet and baryon decuplet can be elucidated using chiral perturbation theory. Specifically, at the lowest order, the Lagrangian can be expressed as follows [21–24]

$$\mathcal{L} = -i\bar{T}^{\mu}_{abc} \mathcal{D}T^{abc}_{\mu} \tag{1}$$

where T_{μ}^{abc} represents the baryon decuplet, with $a,b,c \in \{1,2,3\}$ flavor indices. It is important to note that T_{μ}^{abc} is fully symmetric in the flavor indices. The identification of T_{μ}^{abc} with the physical states is 1

$$T^{111} = \Delta^{++}, T^{112} = \frac{\Delta^{+}}{\sqrt{3}}, T^{122} = \frac{\Delta^{0}}{\sqrt{3}}, T^{222} = \Delta^{-},$$

$$T^{113} = -\frac{\Sigma^{*+}}{\sqrt{3}}, T^{123} = -\frac{\Sigma^{*0}}{\sqrt{6}}, T^{223} = -\frac{\Sigma^{*-}}{\sqrt{3}},$$

$$T^{133} = \frac{\Xi^{*0}}{\sqrt{3}}, T^{233} = \frac{\Xi^{*-}}{\sqrt{3}}, T^{333} = -\Omega^{-}.$$
(2)

The covariant derivative is expressed as

$$\mathcal{D}^{\nu}T^{\mu}_{abc} = \partial^{\nu}T^{\mu}_{abc} + (V^{\nu})^{d}_{a}T^{\mu}_{abc} + (V^{\nu})^{d}_{b}T^{\mu}_{adc} + (V^{\nu})^{d}_{c}T^{\mu}_{abd} \tag{3}$$

where the vector current is

$$V^{\mu} = \frac{1}{2} \left(\xi \partial^{\mu} \xi^{\dagger} + \xi^{\dagger} \partial^{\mu} \xi \right) \tag{4}$$

with

$$\xi = \exp\left(\frac{i\Phi}{\sqrt{2}f_{\pi}}\right) , \qquad (5)$$

$$\Phi = \begin{pmatrix} \frac{1}{\sqrt{2}}\pi^0 + \frac{1}{\sqrt{6}}\eta & \pi^+ & K^+ \\ \pi^- & -\frac{1}{\sqrt{2}}\pi^0 + \frac{1}{\sqrt{6}}\eta & K^0 \\ K^- & \bar{K}^0 & -\frac{2}{\sqrt{6}}\eta \end{pmatrix}$$
(6)

and $f_{\pi} = 92.4 \text{ MeV}$ the pion decay constant.

The potential of the interaction between Φ and T can be determined by utilizing the Lagrangian equation provided in Eq.(1). The transition from channel i to channel j can be represented as stated in the following reference $[5, 15]^2$,

$$V_{ij} = -\frac{C_{ij}}{4f_{\pi}^2} \sqrt{4m_i m_j} (k^0 + k'^0), \tag{7}$$

where k and k' denote the momenta of the incoming and

outgoing mesons, respectively. The constant C_{ij} relies on the specific incoming and outgoing channels, and can be determined by utilizing the Lagrangian equation provided in Eq. $(1)^3$. As mostly done in the literature, we neglect here the Born terms, that are formally also of leading order. We refer to Refs. [26, 27] for some detailed discussions.

By utilizing the potential defined in Eq. (7), we can solve the on-shell Bethe-Salpeter equation

$$T = (1 - VG)^{-1}V (8)$$

to search for poles of the S-wave ΦT system. The two point loop function for a meson with mass M and a baryon with mass m reads [6]

$$G(s) = i \int \frac{d^4q}{(2\pi)^4} \frac{1}{(P-q)^2 - m^2 + i\epsilon} \frac{1}{q^2 - M^2 + i\epsilon}$$

$$= \frac{2m}{16\pi^2} \left\{ a(\mu) + \log \frac{m^2}{\mu^2} + \frac{s - \Delta}{2s} \log \frac{M^2}{m^2} + \frac{k}{\sqrt{s}} \left[\log \left(2k\sqrt{s} + s + \Delta \right) + \log \left(2k\sqrt{s} + s - \Delta \right) - \log \left(2k\sqrt{s} - s - \Delta \right) \right] \right\},$$

$$(9)$$

where $\Delta=m^2-M^2$, k represents the 3-momentum of the meson in the center of mass frame, and $a(\mu)$ is a subtraction constant with μ the scale of dimensional regularization (DR). In Ref. [15], the subtraction constant is assigned a value of -2 for $\mu=700$ MeV. Subsequently, several poles of the scattering amplitude T are found, some of which may provide an explanation for the $J^P=\frac{3}{2}^-$ baryons in the RPP [20]. In this paper, we follow the approach outlined in Refs. [28–30], where the loop function satisfies

$$G(s = m^2; a(\mu)) = 0,$$
 (10)

and accordingly, $a(\mu)$ is determined for a given μ . It is worth noting that this approach is consistent with Ref. [15] in the SU(3) symmetry case, albeit slightly different for the physical masses.

In order to search for poles of the scattering amplitude, it is necessary to examine the complex energy plane. The presence of intermediate states that satisfy the on-shell condition leads to what is known as right-hand cuts. By crossing the cut to the unphysical Riemann sheet (RS) of a specific channel, the loop function undergoes the following modification,

$$G^{(-)}(s) = G^{(+)}(s) + 2im\frac{k}{4\pi\sqrt{s}},$$
 (11)

¹ The negative signs associated with the Σ^* and Ω states can be attributed to the phase convention used in the SU(3) Clebsch–Gordan coefficients in Ref. [25].

² The convention used for V_{ij} differs from that in Ref. [15] by a factor of $\sqrt{4m_im_j}$. Consequently, the loop function in Eq. (9) is different from that in Ref. [15] by a factor of 2m.

³ Note that several C_{ij} are opposite to those in Ref. [15] due to the phase conventions in Eq. (2).

where $G^{(+)}(s)$ represents the loop function on the physical RS defined in Eq.(9) and k denotes the 3-momentum in the center-of-mass frame. In the case of n coupled channels, there are a total of 2^n RSs, which can be distinguished by the labels (\pm, \pm, \cdots, \pm) , where the i-th \pm indicates the loop function of the i-th channel. For a nice pictorial of this, see e.g. Fig. 3 in Ref. [31].

Based on the flavor SU(3) symmetry, we can decompose the ΦT system in flavor space as follows,

$$10 \otimes 8 = 8 \oplus 10 \oplus 27 \oplus 35. \tag{12}$$

The corresponding coefficients in the potential are

$$C_{ij} = diag(6, 3, 1, -1),$$
 (13)

as obtained in Refs.[15, 32]. These suggest that the octet and decuplet have strong attractions, the 27-plet exhibits a weak attraction while the 35-plet is repulsive. Therefore, we expect the presence of near-threshold poles in the octet and decuplet systems. After the breaking of SU(3) symmetry, channels in different multiplets with the same strangeness and isospin (S, I) can couple with each other. In the following discussion, we will focus on the six combinations of (S, I) that appear in the octet and decuplet systems. The possible poles in each (S, I) sector are listed in Table I, along with the possible corresponding resonances collected in the RPP [20]. In the following, we provide some detailed discussions for each sector.

For the case of (S, I) = (0, 1/2), there exist two channels, namely $(\pi \Delta, K\Sigma^*)$, with thresholds (1370, 1880) MeV. Utilizing the coefficient matrix C_{ij} where

$$C_{ij} = \begin{pmatrix} 5 & -2 \\ -2 & 2 \end{pmatrix}, \tag{14}$$

one can find two poles. One pole is located at 1387 -77i MeV on RS (-+), directly linked to the physical region and resulting in a broad peak on the physical axis. In the RPP, the closest baryon to this pole is the N(1520), situated approximately at 1510 - 55i MeV. We do not propose to match these states here as done in [15], as a better UChPT description based on Goldstone boson scattering of the baryon ground state octet can be obtained [26]. The second pole, found at 1883+12i MeV on RS(+-), is not directly connected to the physical region. Its influence on $|T_{K\Sigma^* \to K\Sigma^*}|$ is reflected as a peak-like threshold cusp exactly at the $K\Sigma^*$ threshold [33]. In the RPP, there is a nearby baryon N(1875) located around 1900 - 80i MeV. The threshold cusp in our model provides a possible explanation for the experimental signal of the N(1875). It is found in Refs. [34, 35] that there is no place for N(1875) being a three quark state in the constituent quark model. A detailed study of N(1875)from the $K\Sigma^*$ interaction, together with several coupled channels and possible triangle singularity, is presented in Ref. [36]. In Refs. [37, 38], the N(1875) is identified

as a $K\Sigma^*$ bound state in the one-boson-exchange model. A recent analysis [39] on the pion- and photon-induced production of $\pi N, \eta N, K\Lambda$ and $K\Sigma$ final states within the Jülich-Bonn model also indicates a dynamically generated state in D_{13} partial wave, whose mass is close to N(1875) but the total width ($\Gamma > 600$ MeV) is much larger.

For the case of (S, I) = (0, 3/2), there are three channels, namely $\pi\Delta$, $\eta\Delta$ and $K\Sigma^*$, with corresponding thresholds at 1370, 1780, and 1880 MeV. Utilizing the matrix C_{ij} where

$$C_{ij} = \begin{pmatrix} 2 & 0 & -\sqrt{5/2} \\ 0 & 0 & -3/\sqrt{2} \\ -\sqrt{5/2} & -3/\sqrt{2} & -1 \end{pmatrix}, \tag{15}$$

one can find three poles, located at 1477-194i MeV on the RS (-++), 1909-19i MeV on the RS (--+) and 1527-247i MeV on the RS (---). The first two poles can leave imprints on the scattering amplitude whereas the third pole lies far outside the physical region. However, there are no suitable candidates in the RPP for the first two poles.

For the case of (S, I) = (-1, 0), there are two channels, namely, $\pi \Sigma^*$ and $K\Xi^*$, with corresponding thresholds of 1523 and 2029 MeV. By utilizing the matrix C_{ij} given by

$$C_{ij} = \begin{pmatrix} 4 & \sqrt{6} \\ \sqrt{6} & 3 \end{pmatrix}, \tag{16}$$

one can find two poles, both located on the RS (-+), one at 1560 - 97i MeV and the other at 2033 - 18i MeV. However, there is no state in the RPP that corresponds to these two poles.

For the case of (S, I) = (-1, 1), there are four channels, namely, $\pi \Sigma^*$, $\bar{K}\Delta$, $\eta \Sigma^*$ and $K\Xi^*$, with with respective thresholds at 1523, 1728, 1932 and 2029 MeV. By utilizing the matrix C_{ij} given by

$$C_{ij} = \begin{pmatrix} 2 & 1 & 0 & -2 \\ 1 & 4 & -\sqrt{6} & 0 \\ 0 & -\sqrt{6} & 0 & -\sqrt{6} \\ 2 & 0 & -\sqrt{6} & 1 \end{pmatrix}, \tag{17}$$

one can find four poles. The one located at 1609-8i MeV on the RS (-+++) may correspond to the $\Sigma(1670)$ at 1665-30i MeV in the RPP. On the same RS, there exists a broader pole at 1664-194i MeV, which has the potential to distort the narrower pole and may result in a two-pole structure. The pole at 1986-11i MeV on the RS (--++) is not directly linked to the physical axis and therefore has a negligible effect. Conversely, the poles at 1965-62i MeV on the RS of (---+) are directly connected to the physical axis and can be matched to the $\Sigma(1910)$ at 1910-110i MeV in RPP.

For the case of (S, I) = (-2, 1/2), there are four channels, namely $\pi \Xi^*$, $\bar{K} \Sigma^*$, $\eta \Xi^*$ and $K \Omega$, respective thresh-

(S,I)	Threshold (MeV)	UChPT		RPP	
		Pole (MeV)	RS	Resonance	Pole (MeV)
$(0,\frac{1}{2})$	(1370, 1880)	1387 - 77i	(-+)		
		1883 + 12i	(+-)	N(1875)	1900 - 80i
$(0,\frac{3}{2})$	(1370, 1780, 1880)	1477 - 194i	(-++)		
		1909 - 19i	(+)		
		1527 - 247i	()		
(-1,0)	(1523, 2029)	1560 - 97i	(-+)		
		2033 - 18i	(-+)		
(-1,1)	(1523, 1728, 1932, 2029)	1609 - 8i	(-+++)	$\Sigma(1670)$	1665-28i
		1664 - 194i	(-+++)		
		1986 - 11i	(++)		
		1965 - 62i	(+)	$\Sigma(1910)$	1910 - 110i
$(-2, \frac{1}{2})$	(1671, 1880, 2081, 2168)	1806 - 16i	(-+++)	$\Xi(1820)$	1823-12i
		1818 - 170i	(-+++)		
		2093 - 51i	(+)		
(-3,0)	(2029, 2220)	2016	(++)	$\Omega(2012)$	2012 - 3i

TABLE I. The poles of ΦT systems prediced by UChPT and the possibly corresponding $J^P = \frac{3}{2}^-$ baryons as listed in the RPP [20].

olds at 1671, 1880, 2081, and 2168 MeV. By utilizing the matrix C_{ij} given by

$$C_{ij} = \begin{pmatrix} 2 & 1 & 0 & 3/\sqrt{2} \\ 1 & 2 & -3 & 0 \\ 0 & -3 & 0 & -3/\sqrt{2} \\ 3/\sqrt{2} & 0 & -3/\sqrt{2} & 3 \end{pmatrix}, (18)$$

one can find three poles. The pole at 1806-16i MeV on the RS (-+++) is close proximity to the $\Xi(1820)$ in the RPP. Similarly to the (S,I)=(-1,1) case, there is another broader pole at 1818-170i MeV on the same RS, which has a similar mass but significantly different width. This suggests the presence of a possible two-pole structure. It has been pointed out in Ref. [40] that these two poles can effectively describe the experimental data in the vicinity of the $\Xi(1820)$ region [41]. The pole at 2093-51i MeV on RS (---+) can lead to observable peaks around 2100 MeV, although as of now, no corresponding state has been identified in the RPP.

For the case of (S, I) = (-3, 0), there are two channels, namely $\bar{K}\Xi^*$ and $\eta\Omega$, with corresponding thresholds at 2029 and 2220 MeV. By utilizing the matrix C_{ij} given by

$$C_{ij} = \begin{pmatrix} 0 & 3 \\ 3 & 0 \end{pmatrix}, \tag{19}$$

one can find a bound state at 2016 MeV on RS (++). This finding is consistent with the recently observed $\Omega(2012)$ reported in the Belle experiment [42], as also discussed in Refs. [43–46]

Please note that the poles we have obtained are qual-

itatively consistent with those in Ref. [15], although the precise pole positions differ. It is important to emphasize that the positions of the poles depend significantly on the subtraction constants $a(\mu)$, and for each channel, $a(\mu)$ may need to be adjusted slightly in order to match the observed resonances. The dynamically generated poles from UChPT that are still missing can be searched for in future experiments and lattice studies.

III. ENERGY LEVELS IN FINITE VOLUME FROM UCHPT

In order to examine the energy levels of the ΦT systems within a finite volume, we have to modify the loop function used in the previous section. Instead of using dimensional regularization, we introduce a form factor to regularize the loop function, which is given by:

$$G(s) = i \int \frac{d^{4}q}{(2\pi)^{4}} \frac{1}{(P-q)^{2} - m^{2} + i\epsilon} \frac{1}{q^{2} - M^{2} + i\epsilon}$$

$$\rightarrow \int \frac{d^{3}\mathbf{q}}{(2\pi)^{3}} \frac{F(|\mathbf{q}|)}{2\omega_{m}(\mathbf{q})\omega_{M}(\mathbf{q})} \frac{\omega_{m}(\mathbf{q}) + \omega_{M}(\mathbf{q})}{s - (\omega_{m}(\mathbf{q}) + \omega_{M}(\mathbf{q}))^{2} + i\epsilon}$$
(20)

where $\omega_m(\mathbf{q}) = \sqrt{\mathbf{q}^2 + m^2}$, $\omega_M(\mathbf{q}) = \sqrt{\mathbf{q}^2 + M^2}$ and $P = (\sqrt{s}, \mathbf{0})$. The form factor, as chosen in Refs. [18, 47], is given by

$$F(q) = \frac{\Lambda^{12}}{\Lambda^{12} + q^{12}} \tag{21}$$

with the cutoff parameter $\Lambda=1.2$ GeV. Unitarity dictates that F(q) must be equal to 1 when the momentum q is on-shell. To ensure that the difference F(q)-1 is less than 1% within the energy range of interest in the subsequent analysis, the power 12 is chosen. It is worth noting that with this form factor, the loop function is significantly larger than the one used in last section, which in turn leads to the presence of bound states in certain channels. In lattice studies, the pion mass is typically larger than its physical mass. In ChPT, the interaction between Goldstone bosons and matter fileds becomes stronger as the masses of the Goldstone bosons increase. Therefore, in the following, we will retain the physical masses of the pseudoscalar mesons and utilize the larger loop function given in Eq. (20).

The energy levels in finite volume are determined by the poles of the scattering amplitude \tilde{T} , which can be solved using the equation

$$\tilde{T} = (1 - \tilde{V}\tilde{G})^{-1}\tilde{V} \tag{22}$$

where the loop function in finite volume reads

$$\tilde{G} = \frac{1}{L^3} \sum_{\mathbf{q}} \frac{F(|\mathbf{q}|)}{2\omega_m(\mathbf{q})\omega_M(\mathbf{q})} \frac{\omega_m(\mathbf{q}) + \omega_M(\mathbf{q})}{s - (\omega_m(\mathbf{q}) + \omega_M(\mathbf{q}))^2}$$
(23)

with L the length of the spatial space and

$$q = \frac{2\pi}{L} n, \ n \in \mathbb{Z}^3.$$
 (24)

The potential in the finite volume, denoted as \tilde{V} , is the same as that in the continuous case, with exponentially suppressed corrections [48, 49]. Therefore, we can use Eq.(7) for \tilde{V} . The lowest energy levels for each (S,I) sector are represented by the yellow circles in Figs. (1-6).

IV. FITTING WITH A SU(3) K-MATRIX PARAMETERIZATION

The energy levels obtained from lattice calculations in finite volume are often analyzed by fitting them with a parameterized scattering amplitude using the K-matrix approach. For example, in Refs. [16, 17], the S-wave coupled-channel scattering amplitudes are parameterized as

$$t_{ij}^{-1}(s) = K_{ij}^{-1}(s) + I_{ij}(s)$$
 (25)

where

$$K_{ij}(s) = \frac{\left(g_i^{(0)} + g_i^{(1)}s\right)\left(g_j^{(0)} + g_j^{(1)}s\right)}{m^2 - s} + \gamma_{ij}^{(0)} + \gamma_{ij}^{(1)}s,$$
(26)

$$I_{ij}(s) = \delta_{ij} \left(I_{\text{CM}}^{(i)}(s) - I_{\text{CM}}^{(i)}(m^2) \right).$$
 (27)

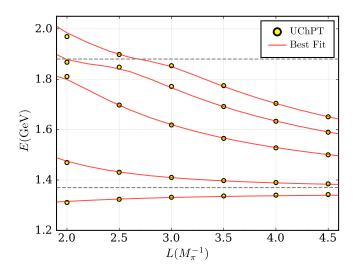


FIG. 1. The lowest energy levels in a cubic volume of finite size of length L, for the systems with (S,I)=(0,1/2). The yellow circles represent the predictions incorporating interaction from the UChPT. The red line represents the best fit achieved using the SU(3) constrained K-matrix parametrization. The gray dashed lines denotes the relevant thresholds in close proximity.

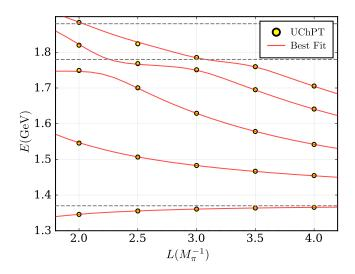


FIG. 2. The lowest energy levels in a cubic volume of finite size with a length of L for systems with (S,I)=(0,3/2). See the caption of Fig. 1.

Here, m, $g_i^{(0,1)}$ and $\gamma_{ij}^{(0,1)}$ are parameters. The imaginary part of $t_{ij}^{-1}(s)$ is constrained by the unitarity and $I_{\text{CM}}(s)$ is the Chew-Mandelstam prescription [50],

$$I_{\text{CM}}^{(i)}(s) = \frac{\rho_i(s)}{\pi} \log \left[\frac{\xi_i(s) + \rho_i(s)}{\xi_i(s) - \rho_i(s)} \right] - \frac{\xi_i(s)}{\pi} \frac{m_2^{(i)} - m_1^{(i)}}{m_2^{(i)} + m_1^{(i)}} \log \frac{m_2^{(i)}}{m_1^{(i)}}$$
(28)

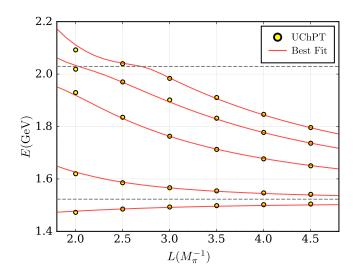


FIG. 3. The lowest energy levels for the systems with (S, I) = (-1, 0). See the caption of Fig. 1.

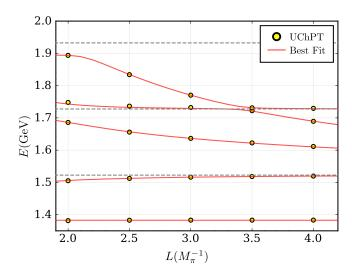


FIG. 4. The lowest energy levels for the systems with (S, I) = (-1, 1). See the caption of Fig. 1.

with

$$\xi_i(s) = 1 - \left(m_1^{(i)} + m_2^{(i)}\right)^2 / s,$$
 (29)

$$\rho_i^2(s) = \xi_i(s) \left(1 - \left(m_1^{(i)} - m_2^{(i)} \right)^2 / s \right),$$
(30)

where $m_1^{(i)}$ and $m_2^{(i)}$ are the masses of the two particles in channel *i*. Note that $I_{ij}(s)$ in Eq. (27) are subtracted at the mass of the bound state, if it exists. Otherwise, if no bound state is present, the subtraction points will be chosen at the corresponding threshold.

From Eq. (22), the scattering amplitude with the K-matrix parameterization in finite volume can be ex-

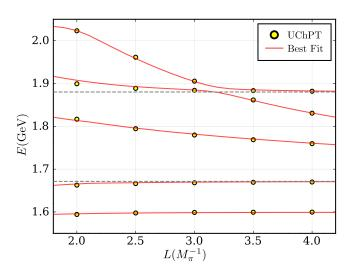


FIG. 5. The lowest energy levels for the systems with (S, I) = (-2, 1/2). See the caption of Fig. 1.

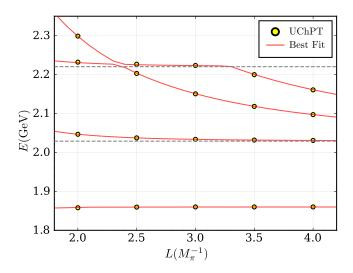


FIG. 6. The lowest energy levels for the systems with (S, I) = (-3, 0). See the caption of Fig. 1.

pressed as,

$$\tilde{T}_K = \frac{1}{\tilde{V}^{-1} - \tilde{G}} = \frac{1}{T_K^{-1} + G - \tilde{G}}$$

$$= \frac{1}{-t^{-1}/(16\pi) + G - \tilde{G}},$$
(31)

where $t^{-1} = -16\pi T_K^{-1}$ is defined in Eq. (25). After the parameters are determined by the fit procedure, we can extract the pole positions of \tilde{T}_K .

In the K-matrix parameterization, the RS is determined by the imaginary part of $\rho_i(s)$. More precisely, in the case of n coupled channels, the scattering amplitude's 2^n RSs are identified by (\pm, \pm, \cdots, \pm) , where the i-th \pm stands for the sign of the imaginary part of $\rho_i(s)$. Such a convention is consistent with Eq. (11).

A. Flavor SU(3) symmetry

The K-matrix parameterization mentioned above contains a large number of parameters. In order to reduce the number of free parameters, we adopt the approach outlined in Ref. [18] by modifying the K-matrix in Eq. (26) as follows:

$$K^{(S,I)} = \sum_{R} \left(\frac{\left(g_R^{(S,I)}\right)^2}{\left(m_R^{(S,I)}\right)^2 - s} + c_R^{(S,I)} \right) C_R^{(S,I)}, \quad (32)$$

where $g_R^{(S,I)}$, $c_R^{(S,I)}$ and $m_R^{(S,I)}$ are real parameters and C_R is a constant matrix that depends on the representation of SU(3) and the (S,I) of the system. For a given (S,I), the coupled channels can be decomposed into the direct sum of several multiplets of the SU(3) group, and R in Eq. (32) represents all multiplets involved in the decomposition. We have observed that for R=8 and 10, there exist near threshold poles, while for R=27 and 35, the interaction is too weak to generate poles. Therefore, we will not include the pole term in Eq. (32), specifically setting $g_{27}^{(S,I)}=g_{35}^{(S,I)}=0$. For the case of (S,I)=(0,1/2), the relation between

For the case of (S, I) = (0, 1/2), the relation between the isospin-symmetric particle basis $(|\pi\Delta\rangle, |K\Sigma^*\rangle)$ and the SU(3) flavor basis $(|8\rangle, |27\rangle)$ is given by

$$\begin{pmatrix} |8\rangle \\ |27\rangle \end{pmatrix} = U \begin{pmatrix} |\pi\Delta\rangle \\ |K\Sigma^*\rangle \end{pmatrix}, \tag{33}$$

where the transformation matrix U can be read from the SU(3) CG coefficients [25],

$$U = \sqrt{\frac{1}{5}} \begin{pmatrix} -2 & 1\\ 1 & 2 \end{pmatrix}. \tag{34}$$

By applying this transformation, we can obtain the following expressions

$$C_8^{(0,1/2)} = \frac{1}{5} \begin{pmatrix} 4 & -2 \\ -2 & 1 \end{pmatrix},$$
 (35)

$$C_{27}^{(0,1/2)} = \frac{1}{5} \begin{pmatrix} 1 & 2 \\ 2 & 4 \end{pmatrix}. \tag{36}$$

The same procedure can be applied to calculate the coupling structures for the other systems, and the results are summarized in Appendix A.

B. Fit results

By employing the loop function in equation Eq. (20), we can determine the poles of the scattering amplitude for each (S, I) sector. These poles are documented in Table II. Upon comparison with the poles listed in Table I,

it becomes evident that the employed form factor generates significantly stronger interactions in comparison to the DR form in Eq. (9).

The SU(3) constrained K-matrix parameterization in Eq. (32) has been used to fit the energy levels of ΦT systems in finite volumes generated by the UChPT interaction, as shown by the yellow circle in Fig. (1-6). The red solid lines in the same plots represent the obtained best fits. It is evident that that the lowest energy levels in each (S,I) sector can be well described by the K-matrix in Eq. (32). The parameters obtained from the fitting process are given in Appendix B.

The poles obtained from Eq. (31) using the best fitted parameters are presented in Table II. By comparing the poles listed in the third column to those in the fifth column, we can observe that in each (S, I) sector, the poles located near the physical region and with lower masses exhibit better agreement with each other, while the higher the pole is, the greater the difference between the two cases. This phenomenon can be attributed to the different energy dependence exhibited by the scattering amplitude. The K-matrix effectively describes the UChPT interaction within a finite energy range, and as the energy range expands, the discrepancy becomes more noticeable.

To verify the consistency of the poles in the two scenarios, taking into account the uncertainties of the fit procedure, we conducted an error analysis using the (S,I)=(0,1/2) sector as a case study. Since the energy levels were calculated using UChPT interaction without any errors, comparing the $\chi^2/d.o.f.$ directly with 1 and interpreting the uncertainties of the fitted parameters would be inappropriate. It is worth mentioning that the energy level errors in Ref. [17] are on the order of 10 MeV, which is typically larger for baryons in lattice studies. Therefore, we assigned an error of 20 MeV to the energy levels of the ΦT systems. For the particular case of the (S, I) = (0, 1/2) sector, the two poles were found to be located at 1343 ± 11 MeV on the RS (++) and at $1896^{+26}_{-19} - 14^{+13}_{-9}i$ MeV on the RS (-+). The first pole in both cases exhibits agreement within the uncertainty, while the higher pole does not, as shown in FIG. 7. We have used MINUIT [51–53] to fit the data and obtained the errors of the free parameters. According to the correlation matrix and errors, we can produce a number of samples. Then those sets of parameters within 1σ defined by the Mahalanobis distance [54] are used to calculate the pole positions.

V. SUMMARY

In this study, our primary focus is on investigating the interactions between the pseudoscalar meson octet and the baryon decuplet with $J^P = \frac{3}{2}^+$, with the aim of identifying any potential resonances with $J^P = \frac{3}{2}^-$. To achieve this, we have utilized slightly different subtraction constants compared to those used in Ref. [15].

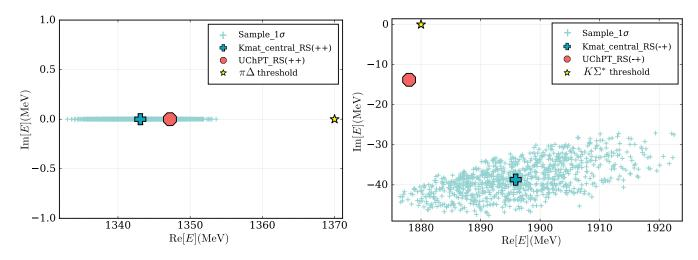


FIG. 7. The distribution of the pole positions on RS (++) and (-+) for the systems with (S, I) = (0, 1/2) within 1 σ .

TABLE II. The poles of ΦT systems predicted by the UChPT with loop function in Eq. (20) and those extracted from the K-matrix parameterization by fitting the energy levels in finite volume generated by the UChPT.

(S,I)	Threshold (MeV)	UChPT		K-matrix	
		Pole (MeV)	RS	Pole (MeV)	RS
$(0,\frac{1}{2})$	(1370, 1880)	1347	(++)	1343	(++)
		1878 - 14i	(-+)	1896 - 39i	(-+)
$(0,\frac{3}{2})$	(1370, 1780, 1880)	1431 - 53i	(-++)	1427 - 53i	(-++)
		1784 - 18i	(- + +)	1784 - 16i	(-++)
		1572 - 99i	(+)	1589 - 9i	(+)
(-1,0)	(1523, 2029)	1512	(++)	1507	(++)
		2000 - 48i	(-+)	2004 - 133i	(-+)
		1383	(+ + + + +)	1383	(++++)
(-1,1)	(1523, 1728, 1932, 2029)	1603 - 48i	(-+++)	1596 - 52i	(-+++)
		1925 - 39i	(-+++)	1922 - 11i	(-+++)
		1591 - 46i	(++)	1603 - 46i	(++)
		1929 - 57i	(++)	1926 - 8i	(++)
		1840 - 95i	(+)	1774 - 3i	(+)
		1600	(+ + + +)	1599	(+ + + +)
$(-2,\frac{1}{2})$	(1671, 1880, 2081, 2168)	1758 - 36i	(-+++)	1757 - 41i	(-+++)
		2041 - 94i	(++)	2023 - 45i	(++)
		2008 - 104i	(+)	1981 - 178i	(+)
(-3,0)	(2029, 2220)	1860	(++)	1860	(++)

By doing so, we have identified several poles which potentially correspond to the resonances listed in the RPP [20], such as the N(1857), $\Sigma(1670)$, $\Sigma(1910)$, $\Xi(1820)$, and $\Omega(2012)$. Furthermore, our findings confirm the two-pole structure of the $\Xi(1820)$, as pointed out in Ref. [40]. Additionally, we place emphasis on the potential two-pole structure for the $\Sigma(1670)$.

Next, we examine the interaction between ΦT in a finite volume. To regularize the two point Green's function, we introduce a form factor, which allows us to identify additional poles in these systems. These poles

include several bound states that lie below the lowest threshold in each (S,I) sector. Using UChPT as the underlying theory, we make predictions for the energy levels in finite volume with different lengths, denoted as L. These predicted energy levels are then fitted using an amplitude parameterized by the K-matrix, which satisfies flavor SU(3) symmetry. The utilization of SU(3) symmetry in the parameterization of the K-matrix helps reduce the number of parameters and improves the stability of the fit. The goodness of fit for the lowest four or five energy levels is satisfactory in each (S,I) sector. By

employing the parameters obtained from the best fits, we determine the pole positions of the K-matrix parameterized amplitude. We find that the K-matrix parametrization is able to accurately reproduce the poles of the underlying theory only when the pole is close to the physical region and its mass is not too far from the lowest relevant threshold. This suggests that when fitting the energy levels obtained from lattice study using the K-matrix parameterization, we should be mindful of the applicable energy region and be cautious when dealing with poles that are too high, as they may not be reliable. Note that if one wants to extend the range of applicability of the method discussed here, one has to include more terms (and poles) in the K-matrix parametrization, which also

increases the numebr of fit parameters.

ACKNOWLEDGMENTS

We express our gratitude to Anuvind Asokan, Feng-Kun Guo, Pan-Pan Shi and Meng-Na Tang for valuable discussions. This work is supported by the Deutsche Forschungsgemeinschaft (DFG, German Research Foundation) and the NSFC through the funds provided to the Sino-German Collaborative Research Center TRR110 "Symmetries and the Emergence of Structure in QCD" (DFG Project ID 196253076 - TRR 110, NSFC Grant No. 12070131001), the Chinese Academy of Sciences (CAS) President's International Fellowship Initiative (PIFI) (Grant No. 2018DM0034) and Volkswagen Stiftung (Grant No. 93562).

- J. A. Oller, Coupled-channel approach in hadron-hadron scattering, Prog. Part. Nucl. Phys. 110, 103728 (2020), arXiv:1909.00370 [hep-ph].
- [2] J. A. Oller, E. Oset, and A. Ramos, Chiral unitary approach to meson meson and meson baryon interactions and nuclear applications, Prog. Part. Nucl. Phys. 45, 157 (2000), arXiv:hep-ph/0002193.
- [3] J. A. Oller and E. Oset, Chiral symmetry amplitudes in the S wave isoscalar and isovector channels and the σ, f₀(980), a₀(980) scalar mesons, Nucl. Phys. A 620, 438 (1997), [Erratum: Nucl.Phys.A 652, 407–409 (1999)], arXiv:hep-ph/9702314.
- [4] N. Kaiser, P. B. Siegel, and W. Weise, Chiral dynamics and the low-energy kaon nucleon interaction, Nucl. Phys. A 594, 325 (1995), arXiv:nucl-th/9505043.
- [5] E. Oset and A. Ramos, Nonperturbative chiral approach to s wave anti-K N interactions, Nucl. Phys. A 635, 99 (1998), arXiv:nucl-th/9711022.
- [6] J. A. Oller and U.-G. Meißner, Chiral dynamics in the presence of bound states: Kaon nucleon interactions revisited, Phys. Lett. B 500, 263 (2001), arXiv:hepph/0011146.
- [7] D. Jido, J. A. Oller, E. Oset, A. Ramos, and U.-G. Meißner, Chiral dynamics of the two Lambda(1405) states, Nucl. Phys. A 725, 181 (2003), arXiv:nucl-th/0303062.
- [8] C. Garcia-Recio, J. Nieves, E. Ruiz Arriola, and M. J. Vicente Vacas, S = -1 meson baryon unitarized coupled channel chiral perturbation theory and the S(01) Lambda(1405) and Lambda(1670) resonances, Phys. Rev. D 67, 076009 (2003), arXiv:hep-ph/0210311.
- [9] L. Roca, E. Oset, and J. Singh, Low lying axial-vector mesons as dynamically generated resonances, Phys. Rev. D 72, 014002 (2005), arXiv:hep-ph/0503273.
- [10] E. E. Kolomeitsev and M. F. M. Lutz, On Heavy light meson resonances and chiral symmetry, Phys. Lett. B 582, 39 (2004), arXiv:hep-ph/0307133.
- [11] F.-K. Guo, P.-N. Shen, H.-C. Chiang, R.-G. Ping, and B.-S. Zou, Dynamically generated 0+ heavy mesons in a heavy chiral unitary approach, Phys. Lett. B 641, 278 (2006), arXiv:hep-ph/0603072.

- [12] F.-K. Guo, C. Hanhart, and U.-G. Meißner, Interactions between heavy mesons and Goldstone bosons from chiral dynamics, Eur. Phys. J. A 40, 171 (2009), arXiv:0901.1597 [hep-ph].
- [13] U.-G. Meißner, Two-pole structures in QCD: Facts, not fantasy!, Symmetry 12, 981 (2020), arXiv:2005.06909 [hep-ph].
- [14] J.-M. Xie, J.-X. Lu, L.-S. Geng, and B.-S. Zou, Twopole structures as a universal phenomenon dictated by coupled-channel chiral dynamics, Phys. Rev. D 108, L111502 (2023), arXiv:2307.11631 [hep-ph].
- [15] S. Sarkar, E. Oset, and M. J. Vicente Vacas, Baryonic resonances from baryon decuplet-meson octet interaction, Nucl. Phys. A 750, 294 (2005), [Erratum: Nucl.Phys.A 780, 90–90 (2006)], arXiv:nucl-th/0407025.
- [16] D. J. Wilson, J. J. Dudek, R. G. Edwards, and C. E. Thomas, Resonances in coupled $\pi K, \eta K$ scattering from lattice QCD, Phys. Rev. D **91**, 054008 (2015), arXiv:1411.2004 [hep-ph].
- [17] G. Moir, M. Peardon, S. M. Ryan, C. E. Thomas, and D. J. Wilson, Coupled-Channel $D\pi$, $D\eta$ and $D_s\bar{K}$ Scattering from Lattice QCD, JHEP **10**, 011, arXiv:1607.07093 [hep-lat].
- [18] A. Asokan, M.-N. Tang, F.-K. Guo, C. Hanhart, Y. Kamiya, and U.-G. Meißner, Can the two-pole structure of the $D_0^*(2300)$ be understood from recent lattice data?, Eur. Phys. J. C 83, 850 (2023), arXiv:2212.07856 [hep-ph].
- [19] M. Albaladejo, P. Fernandez-Soler, F.-K. Guo, and J. Nieves, Two-pole structure of the $D_0^*(2400)$, Phys. Lett. B **767**, 465 (2017), arXiv:1610.06727 [hep-ph].
- [20] R. L. Workman *et al.* (Particle Data Group), Review of Particle Physics, PTEP **2022**, 083C01 (2022).
- [21] E. E. Jenkins and A. V. Manohar, Chiral corrections to the baryon axial currents, Phys. Lett. B **259**, 353 (1991).
- [22] E. E. Jenkins, Baryon masses in chiral perturbation theory, Nucl. Phys. B 368, 190 (1992).
- [23] T. R. Hemmert, B. R. Holstein, and J. Kambor, Chiral Lagrangians and delta(1232) interactions: Formalism, J. Phys. G 24, 1831 (1998), arXiv:hep-ph/9712496.
- [24] N. Fettes and U.-G. Meißner, Pion nucleon scattering in

- an effective chiral field theory with explicit spin 3/2 fields, Nucl. Phys. A **679**, 629 (2001), arXiv:hep-ph/0006299.
- [25] P. S. J. McNamee and F. Chilton, Tables of Clebsch-Gordon coefficients of SU3, Rev. Mod. Phys. 36, 1005 (1964).
- [26] P. C. Bruns, M. Mai, and U.-G. Meißner, Chiral dynamics of the S11(1535) and S11(1650) resonances revisited, Phys. Lett. B 697, 254 (2011), arXiv:1012.2233 [nucl-th].
- [27] M. Mai, Review of the $\Lambda(1405)$ A curious case of a strangeness resonance, Eur. Phys. J. ST **230**, 1593 (2021), arXiv:2010.00056 [nucl-th].
- [28] M. F. M. Lutz and E. E. Kolomeitsev, Relativistic chiral SU(3) symmetry, large N(c) sum rules and meson baryon scattering, Nucl. Phys. A 700, 193 (2002), arXiv:nuclth/0105042.
- [29] T. Hyodo, D. Jido, and A. Hosaka, Origin of the resonances in the chiral unitary approach, Phys. Rev. C 78, 025203 (2008), arXiv:0803.2550 [nucl-th].
- [30] F.-K. Guo, Y. Kamiya, M. Mai, and U.-G. Meißner, New insights into the nature of the $\Lambda(1380)$ and $\Lambda(1405)$ resonances away from the SU(3) limit, Phys. Lett. B **846**, 138264 (2023), arXiv:2308.07658 [hep-ph].
- [31] M. Mai, U.-G. Meißner, and C. Urbach, Towards a theory of hadron resonances, Phys. Rept. 1001, 1 (2023), arXiv:2206.01477 [hep-ph].
- [32] E. E. Kolomeitsev and M. F. M. Lutz, On baryon resonances and chiral symmetry, Phys. Lett. B 585, 243 (2004), arXiv:nucl-th/0305101.
- [33] X.-K. Dong, F.-K. Guo, and B.-S. Zou, Explaining the Many Threshold Structures in the Heavy-Quark Hadron Spectrum, Phys. Rev. Lett. **126**, 152001 (2021), arXiv:2011.14517 [hep-ph].
- [34] J. He and X.-R. Chen, The roles of nucleon resonances in Λ(1520) photoproduciton off proton, Phys. Rev. C 86, 035204 (2012), arXiv:1209.4138 [nucl-th].
- [35] J. He, Theoretical study of the Λ(1520) photoproduction off proton target based on the new CLAS data, Nucl. Phys. A 927, 24 (2014), arXiv:1405.1145 [nucl-th].
- [36] D. Samart, W.-h. Liang, and E. Oset, Triangle mechanisms in the build up and decay of the N*(1875), Phys. Rev. C 96, 035202 (2017), arXiv:1703.09872 [hep-ph].
- [37] J. He, Internal structures of the nucleon resonances N(1875) and N(2120), Phys. Rev. C 91, 018201 (2015), arXiv:1501.00522 [nucl-th].
- [38] J. He, Nucleon resonances N(1875) and N(2100) as strange partners of LHCb pentaquarks, Phys. Rev. D **95**, 074031 (2017), arXiv:1701.03738 [hep-ph].
- [39] D. Rönchen, M. Döring, U.-G. Meißner, and C.-W. Shen, Light baryon resonances from a coupled-channel study including KΣ photoproduction, Eur. Phys. J. A 58, 229 (2022), arXiv:2208.00089 [nucl-th].
- [40] R. Molina, W.-H. Liang, C.-W. Xiao, Z.-F. Sun, and E. Oset, Two states for the $\Xi(1820)$ resonance, (2023), arXiv:2309.03618 [hep-ph].
- [41] M. Ablikim *et al.* (BESIII), Study of excited Ξ states in $\psi(3686) \to K^- \Lambda \overline{\Xi}^+ + c.c.$, (2023), arXiv:2308.15206 [hep-ex].
- [42] J. Yelton *et al.* (Belle), Observation of an Excited Ω^- Baryon, Phys. Rev. Lett. **121**, 052003 (2018), arXiv:1805.09384 [hep-ex].
- [43] M. P. Valderrama, $\Omega(2012)$ as a hadronic molecule, Phys. Rev. D **98**, 054009 (2018), arXiv:1807.00718 [hep-ph].
- [44] R. Pavao and E. Oset, Coupled channels dynamics in the

- generation of the $\Omega(2012)$ resonance, Eur. Phys. J. C **78**, 857 (2018), arXiv:1808.01950 [hep-ph].
- [45] J.-X. Lu, C.-H. Zeng, E. Wang, J.-J. Xie, and L.-S. Geng, Revisiting the $\Omega(2012)$ as a hadronic molecule and its strong decays, Eur. Phys. J. C **80**, 361 (2020), arXiv:2003.07588 [hep-ph].
- [46] N. Ikeno, G. Toledo, and E. Oset, Molecular picture for the Ω(2012) revisited, Phys. Rev. D 101, 094016 (2020), arXiv:2003.07580 [hep-ph].
- [47] M. Döring, U.-G. Meißner, E. Oset, and A. Rusetsky, Unitarized Chiral Perturbation Theory in a finite volume: Scalar meson sector, Eur. Phys. J. A 47, 139 (2011), arXiv:1107.3988 [hep-lat].
- [48] M. Lüscher, Volume Dependence of the Energy Spectrum in Massive Quantum Field Theories. 2. Scattering States, Commun. Math. Phys. 105, 153 (1986).
- [49] J. Gasser and H. Leutwyler, Spontaneously broken symmetries: Effective lagrangians at finite volume, Nucl. Phys. B 307, 763 (1988).
- [50] G. F. Chew and S. Mandelstam, Theory of low-energy pion pion interactions, Phys. Rev. 119, 467 (1960).
- [51] F. James and M. Roos, MINUIT: A System for Function Minimization and Analysis of the Parameter Errors and Correlations, Comput. Phys. Commun. 10, 343 (1975).
- [52] H. Dembinski et al. (iminuit team), iminuit: A Python interface to MINUIT.
- [53] F.-K. Guo, IMinuit.jl: A Julia wrapper of iminuit.
- [54] P. C. Mahalanobis, On the generalised distance in statistics, Proceedings of the National Institute of Sciences of India. 2, 49 (1936).

Appendix A: SU(3) symmetric coupling structures

In this appendix we present the SU(3) symmetric coupling structures $C_R^{(S,I)}$.

$$C_8^{(0,\frac{1}{2})} = \frac{1}{5} \begin{pmatrix} 4 & -2 \\ -2 & 1 \end{pmatrix},$$

$$C_{27}^{(0,\frac{1}{2})} = \frac{1}{5} \begin{pmatrix} 1 & 2 \\ 2 & 4 \end{pmatrix}.$$
(A1)

$$C_8^{(-1,0)} = \frac{1}{5} \begin{pmatrix} 3 & \sqrt{6} \\ \sqrt{6} & 2 \end{pmatrix},$$

$$C_{27}^{(-1,0)} = \frac{1}{5} \begin{pmatrix} 2 & -\sqrt{6} \\ -\sqrt{6} & 3 \end{pmatrix}.$$
(A2)

$$C_8^{(-1,1)} = \frac{1}{5} \begin{pmatrix} \frac{8}{3} & -2\sqrt{\frac{2}{3}} & \frac{4}{3} & \frac{4}{3} \\ -2\sqrt{\frac{2}{3}} & 1 & -\sqrt{\frac{2}{3}} & -\sqrt{\frac{2}{3}} \\ \frac{4}{3} & -\sqrt{\frac{2}{3}} & \frac{2}{3} & \frac{2}{3} & \frac{2}{3} \\ \frac{4}{3} & -\sqrt{\frac{2}{3}} & \frac{2}{3} & \frac{2}{3} & \frac{2}{3} \end{pmatrix},$$

$$C_{10}^{(-1,1)} = \frac{1}{3} \begin{pmatrix} 1 & -1 & 0 & 1 \\ -1 & 1 & 0 & -1 \\ 0 & 0 & 0 & 0 \\ 1 & -1 & 0 & 1 \end{pmatrix},$$

$$C_{27}^{(-1,1)} = \frac{1}{20} \begin{pmatrix} 9 & 3 & 3\sqrt{6} & -6 \\ 3 & 1 & \sqrt{6} & -2 \\ 3\sqrt{6} & \sqrt{6} & 6 & -2\sqrt{6} \\ -6 & -2 & -2\sqrt{6} & 4 \end{pmatrix},$$

$$C_{35}^{(-1,1)} = \frac{1}{12} \begin{pmatrix} 1 & -1 & -\sqrt{6} & -2 \\ -1 & 1 & \sqrt{6} & 2 \\ -\sqrt{6} & \sqrt{6} & 6 & 2\sqrt{6} \end{pmatrix}.$$

$$C_{35}^{(-1,1)} = \frac{1}{12} \begin{pmatrix} 1 & -1 & -\sqrt{6} & -2 \\ -\sqrt{6} & \sqrt{6} & 6 & 2\sqrt{6} \\ 2 & 2 & 2\sqrt{6} & 4 \end{pmatrix}.$$

 $C_8^{(-2,\frac{1}{2})} = \frac{1}{5} \begin{pmatrix} 1 & 1 & -1 & \sqrt{2} \\ 1 & 1 & -1 & \sqrt{2} \\ -1 & -1 & 1 & -\sqrt{2} \\ \sqrt{2} & \sqrt{2} & -\sqrt{2} & 2 \end{pmatrix},$

 $C_{10}^{(-2,\frac{1}{2})} = \frac{1}{8} \begin{pmatrix} 1 & -2 & 1 & \sqrt{2} \\ -2 & 4 & -2 & -2\sqrt{2} \\ 1 & -2 & 1 & \sqrt{2} \\ \frac{1}{2} & -2\sqrt{2} & \sqrt{2} & 2 \end{pmatrix},$

 $C_{35}^{(-2,\frac{1}{2})} = \frac{1}{16} \begin{pmatrix} 1 & -2 & -3 & -\sqrt{2} \\ -2 & 4 & 6 & 2\sqrt{2} \\ -3 & 6 & 9 & 3\sqrt{2} \\ \hline -3 & 6 & 9 & 3\sqrt{2} \\ \hline \end{array} \right).$

 $C_{27}^{(-2,\frac{1}{2})} = \frac{1}{80} \begin{pmatrix} 49 & 14 & 21 & -21\sqrt{2} \\ 14 & 4 & 6 & -6\sqrt{2} \\ 21 & 6 & 9 & -9\sqrt{2} \end{pmatrix},$

$$C_{10}^{(0,\frac{3}{2})} = \frac{1}{8} \begin{pmatrix} 5 & \sqrt{5} & -\sqrt{10} \\ \sqrt{5} & 1 & -\sqrt{2} \\ -\sqrt{10} & -\sqrt{2} & 2 \end{pmatrix},$$

$$C_{27}^{(0,\frac{3}{2})} = \frac{1}{16} \begin{pmatrix} 5 & -3\sqrt{5} & \sqrt{10} \\ -3\sqrt{5} & 9 & -3\sqrt{2} \\ \sqrt{10} & -3\sqrt{2} & 2 \end{pmatrix}, \quad (A6)$$

$$C_{35}^{(0,\frac{3}{2})} = \frac{1}{16} \begin{pmatrix} 1 & \sqrt{5} & \sqrt{10} \\ \sqrt{5} & 5 & 5\sqrt{2} \\ \sqrt{10} & 5\sqrt{2} & 10 \end{pmatrix}.$$

Appendix B: Parameters from best fits

We collected here the parameters from the best fits for each (S,I) sector.

$$g_8^{(0,1/2)} = 769 \text{ MeV},$$

 $m_8^{(0,1/2)} = 1343 \text{ MeV},$
 $c_8^{(0,1/2)} = -4.1,$
 $c_{27}^{(0,1/2)} = 2.1.$ (B1)

$$g_8^{(-1,1)} = 48.7 \text{ MeV},$$

$$m_8^{(-1,1)} = 1383 \text{ MeV},$$

$$c_8^{(-1,1)} = 19.5,$$

$$g_{10}^{(-1,1)} = 4275 \text{ MeV},$$

$$m_{10}^{(-1,1)} = 1841 \text{ MeV},$$

$$c_{10}^{(-1,1)} = -44.3,$$

$$c_{27}^{(-1,1)} = -2.8,$$

$$c_{35}^{(-1,1)} = 0.4.$$
(B2)

$$C_{10}^{(-3,0)} = \frac{1}{2} \begin{pmatrix} 1 & 1 \\ 1 & 1 \end{pmatrix},$$

$$C_{35}^{(-3,0)} = \frac{1}{2} \begin{pmatrix} 1 & -1 \\ -1 & 1 \end{pmatrix}.$$
(A5)

(A4)

$$g_8^{(-1,0)} = 984.5 \text{ MeV},$$

 $m_8^{(-1,0)} = 1506 \text{ MeV},$
 $c_8^{(-1,0)} = -7.2,$
 $c_{27}^{(-1,0)} = 2.1.$ (B3)

$$\begin{array}{c} g_8^{(-2,1/2)} = 618 \; \mathrm{MeV}, & g_8^{(0,3/2)} = 982 \; \mathrm{MeV}, \\ m_8^{(-2,1/2)} = 1599 \; \mathrm{MeV}, & m_8^{(0,3/2)} = 1411 \; \mathrm{MeV}, \\ c_8^{(-2,1.2)} = -16.2, & c_8^{(0,3/2)} = -1.5, & (B5) \\ g_{10}^{(-2,1/2)} = 1725 \; \mathrm{MeV}, & c_{27}^{(0,3/2)} = -85.6, \\ m_{10}^{(-2,1/2)} = 1972 \; \mathrm{MeV}, & c_{35}^{(0,3/2)} = -1.9. \\ c_{10}^{(-2,1.2)} = 5.7, & & & & & & \\ c_{10}^{(-2,1.2)} = 5.7, & & & & & & \\ c_{10}^{(-2,1.2)} = 1.5, & & & & & & \\ c_{10}^{(-3,0)} = 1499 \; \mathrm{MeV}, & & & & \\ c_{10}^{(-3,0)} = 1860 \; \mathrm{MeV}, & & & & \\ c_{10}^{(-3,0)} = -4.5, & & & \\ c_{35}^{(-3,0)} = -3.6. & & & & \\ \end{array}$$