Effects of nuclear structure and quantum interference on diffractive vector meson production in ultra-peripheral nuclear collisions

Heikki Mäntysaari,^{1,2} Farid Salazar,^{3,4,5,6} Björn Schenke,⁷ Chun Shen,^{8,9} and Wenbin Zhao^{8,3,4}

¹Department of Physics, University of Jyväskylä,

P.O. Box 35, 40014 University of Jyväskylä, Finland

²Helsinki Institute of Physics, P.O. Box 64, 00014 University of Helsinki, Finland

³Nuclear Science Division, Lawrence Berkeley National Laboratory, Berkeley, California 94720, USA

⁴Physics Department, University of California, Berkeley, California 94720, USA

⁵Department of Physics and Astronomy, University of California, Los Angeles, California 90095, USA

⁶Mani L. Bhaumik Institute for Theoretical Physics,

University of California, Los Angeles, California 90095, USA

⁷Physics Department, Brookhaven National Laboratory, Upton, NY 11973, USA

⁸Department of Physics and Astronomy, Wayne State University, Detroit, Michigan 48201, USA

⁹RIKEN BNL Research Center, Brookhaven National Laboratory, Upton, NY 11973, USA

We study diffractive vector meson production in ultra-peripheral collisions (UPCs) of heavy nuclei, utilizing a theoretical framework based on the Color Glass Condensate (CGC) formalism. We focus on Au+Au, U+U, Ru+Ru, Zr+Zr, and Pb+Pb collisions, examining the transverse momentum dependence of vector meson production cross-sections and $\cos(2\Delta\Phi)$ asymmetries in the decay product distributions to explore the role of nuclear geometry. The angular modulation is due to the linear polarization of the incoming photons and quantum interference effects. We extract nuclear radii and find them to be consistent with experimental data from the STAR collaboration. The amplitudes of the $\cos(2\Delta\Phi)$ modulation in the cross-section and the extracted radii depend on the nuclear geometry. This dependence is dominated by the geometry-dependent variation of the minimum impact parameter required for ultra-peripheral collisions.

I. INTRODUCTION

Exploring nuclear deformation has been a central topic in nuclear physics. The understanding of nuclear structure is essential as it plays a fundamental role in a wide range of phenomena, from nuclear reactions and element synthesis in stars to the behavior of matter in extreme astrophysical environments [1]. Recently, new methods for accessing nuclear structure in high-energy collision experiments have emerged, including heavy ion collisions [2–4] and future electron-ion collisions [5].

Heavy-ion collisions are used to explore nuclear matter under extreme conditions and have been shown to create the deconfined Quark-Gluon Plasma (QGP) [6, 7]. In these collisions, the initial shape of the colliding nuclei plays a crucial role in determining the spatial distribution of nuclear matter produced in the collision. This distribution determines the initial pressure anisotropies, which are transformed into observable momentum space correlations via strong final state interactions. Hydrodynamic modeling of heavy-ion collisions, incorporating a precise description of the initial state of different ion species, has demonstrated that the detailed structural properties of the colliding nuclei affect a variety of observables [8–20].

Future Deep Inelastic Scattering (DIS) facilities, such as the Electron-Ion Collider (EIC) [21, 22], LHeC/FCChe [23], and EicC [24], hold great promise in their pursuit to unravel the multi-dimensional structure of protons and nuclei. In particular, it has been recently demonstrated that exclusive vector meson production at high energy in electron-nucleus (e + A) collisions can provide valuable insights into the geometric structure of the target nucleus at multiple length scales, including its deformation [5]. One advantage of e + A over heavy-ion collisions is that it provides a cleaner probe of the nuclear properties.

Before these facilities are realized, ultra-peripheral collisions (UPCs) of heavy ions at the Relativistic Heavy Ion Collider (RHIC) and the Large Hadron Collider (LHC) offer a great opportunity to explore nuclear structure with beams of quasi-real photons [25, 26]. In UPCs, for which the distance between the two colliding nuclei is larger than the sum of the radii of the nuclei,¹ the strong hadronic interactions are suppressed and the photon-nucleus ($\gamma + A$) interactions involving photons emitted from one of the colliding nuclei are dominant. UPCs provide high-energy quasi-real photons at a high luminosity, allowing for the study of exclusive vector meson production with high precision.

In the dipole picture, valid at high energy, the production of vector meson in UPCs occurs as follows: the quasireal photon splits into a quark-antiquark pair, which then interacts with the nuclear target via a net color-neutral exchange. The transverse momentum Δ_{\perp} imparted by the nuclear target is Fourier conjugate to the impact parameter of the photon relative to the center of the target nucleus, allowing the spatial imaging of gluons inside the nuclei. Experimentally, one measures (reconstructs) the transverse momentum \mathbf{q}_{\perp} of the vector meson, which

¹ This statement is approximate as, in any given event, there can be fluctuations of which impact parameters allow for a UPC, as we will see below.

by momentum conservation is the sum of Δ_{\perp} and \mathbf{k}_{\perp} , the latter being the transverse momentum carried by the quasi-real photon. The inability to distinguish which nucleus is the photon source or the target, results in the quantum interference of the two contributions [25]. A proper description of the experimental measurement of vector meson production and decay requires the consideration of the photon \mathbf{k}_{\perp} , the quantum interference effects, as well as the linearly polarized nature of the incoming photons involved [27, 28].

Recent observations by the STAR collaboration have revealed significant $\cos(2\Delta\Phi)$ modulations in exclusive ρ meson photoproduction in UPCs [29], where $\Delta\Phi$ is the angle between the produced ρ meson transverse momentum \mathbf{q}_{\perp} and its decay product pions' relative transverse momentum. The observed modulations arise due to the linear polarization of the UPC photons, as well as the interference between the two indistinguishable channels.

STAR has used this data to extract the stronginteraction nuclear radii of ¹⁹⁷Au and ²³⁸U. For both nuclei, radii larger than the charge radius were found. For uranium, the obtained values were even larger than previous results that take into account the presence of a neutron skin. Recently, STAR presented a new measurement of the $\cos(2\Delta\Phi)$ modulation for diffractive J/ ψ production in ultra-peripheral Au+Au collisions at Quark Matter 2023 [30]. In addition, STAR has reported results for vector meson production in ultra-peripheral isobar ${}^{96}_{44}$ Ru + ${}^{96}_{40}$ Ru and ${}^{96}_{40}$ Zr + ${}^{96}_{40}$ Zr collisions [31], which show differences attributed to the different radii and deformations of Ru and Zr. The isobar collisions were originally proposed to control the background in search for the chiral magnetic effect (CME) [32–38]. However, the nuclear structure difference caused significant observable differences between the isobar systems, such as in their event multiplicities and elliptic flow coefficients [18, 39]. As these differences were not considered before the blind analysis, the original background estimates were not sufficient to allow for a CME signal extraction. This highlights the importance of a detailed understanding of nuclear structure.

In this work, we investigate the q_{\perp}^2 -dependence of the diffractive vector meson production cross-section and the $\cos(2\Delta\Phi)$ modulation in the angular distributions of decay products in ultra-peripheral Au+Au, U+U, Zr+Zr, Ru+Ru, and Pb+Pb collisions within the Color Glass Condensate (CGC) framework. We demonstrate how the deformation of the uranium nucleus impacts the q_{\perp}^2 -dependence of the cross-section and the extracted ra-

dius for ρ production. We further show predictions for ρ , ϕ and J/ψ production and their $\cos(2\Delta\Phi)$ modulation in ultra-peripheral Au+Au collisions. We discuss the sensitivity of the q_{\perp}^2 -dependent $\cos(2\Delta\Phi)$ modulation and extracted radius to the minimum impact parameter B_{\min} . We also study the $\cos(2\Delta\Phi)$ modulations in different forward neutron multiplicity classes in Pb+Pb collisions at the LHC and compare them to experimental data from the ALICE Collaboration. Finally, we present the sensitivity of the production of vector mesons in ultraperipheral isobar collisions to the structure of Ru and Zr nuclei.

This paper is organized as follows. In Sec. II we review the formalism for computing exclusive vector meson production cross-sections in ultra-peripheral collisions, including the decay of the vector meson using a joint impact parameter and transverse momentum-dependent framework. The CGC implementation of the calculation of the scattering amplitudes for vector meson production is presented in Sec. III. Our results are presented, compared with data (where available), and discussed in Sec. IV. We conclude by presenting a summary of our findings in Sec. V.

II. ULTRA PERIPHERAL COLLISIONS

As mentioned in the introduction, in UPCs there are two indistinguishable contributions to vector meson production. This is because either of the colliding nuclei can act as a source of linearly polarized photons while the other plays the role of the target. As a consequence, we need to take into account the quantum mechanical interference of these two processes [25]. Another important ingredient is the implementation of the non-zero transverse momentum of the incoming photons, as it significantly impacts the transverse momentum spectrum of the produced vector mesons. This effect is particularly important near the diffractive minima of the coherent cross-section.

Following the joint impact parameter and transverse momentum-dependent framework in Ref. [27, 40], the differential cross-section for the diffractive ρ or ϕ production, and the subsequent decay into pions or kaons, respectively, is given by

$$\frac{\mathrm{d}\sigma^{\rho \to \pi^+ \pi^-(\phi \to K^+ K^-)}}{\mathrm{d}^2 \mathbf{P}_{\perp} \mathrm{d}^2 \mathbf{q}_{\perp} \mathrm{d}y_1 \mathrm{d}y_2} = \frac{1}{2(2\pi)^3} \frac{f^2}{(Q^2 - M_V^2)^2 + M_V^2 \Gamma^2} \left\{ \left\langle \int \mathrm{d}^2 \mathbf{B}_{\perp} \mathcal{M}^i(y_1, y_2, \mathbf{q}_{\perp}, \mathbf{B}_{\perp}) \mathcal{M}^{\dagger, j}(y_1, y_2, \mathbf{q}_{\perp}, \mathbf{B}_{\perp}) \mathbf{P}_{\perp}^i \mathbf{P}_{\perp}^j \Theta(|\mathbf{B}_{\perp}| - B_{\min}) \right\rangle_{\Omega} \right\}. \quad (1)$$

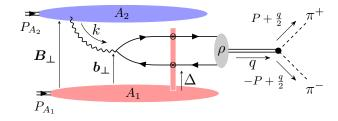


FIG. 1. Schematic of ρ meson production in UPCs. The red rectangle represents the CGC shock-wave interaction of the quark-antiquark pair with the target. The gray oval represents the formation of the ρ meson, and the black dot represents its decay into a $\pi^+\pi^-$ pair. We only show the diagram in which the nucleus A_1 acts as the target, while the nucleus A_2 acts as photon source. \mathbf{B}_{\perp} and \mathbf{b}_{\perp} are transverse position vectors of the center of the photon source (ion A_2) and the photon, respectively, relative to the center of the target (ion A_1).

This expression takes into account the (four-)momentum transfer k imparted by the linearly polarized quasi-real photons and the momentum transfer Δ of the nuclear target, both of which contribute to the momentum of the produced vector meson $q = k + \Delta$. The information on these momenta is encoded in the amplitude \mathcal{M}^i (see below). This framework also implements the interference effect in the exchange of photon source and target. The transition $\rho \to \pi^+ + \pi^-$, or $\phi \to K^+ + K^-$ follows the usual Breit-Wigner approach, implemented at the amplitude level [40].

Here M_V denotes the vector meson mass, Q is the invariant mass of the daughter particle system, and y_1

and y_2 are the daughter particles' rapidities. $\mathbf{P}_{\perp} = (\mathbf{p}_{1\perp} - \mathbf{p}_{2\perp})/2$ and $\mathbf{q}_{\perp} = \mathbf{p}_{1\perp} + \mathbf{p}_{2\perp}$ with $\mathbf{p}_{1\perp}$ and $\mathbf{p}_{2\perp}$ being the transverse momenta of the daughter particles. An important consequence of the linear polarization of the photons is its imprint on the angular correlations between the transverse momenta of the daughter particles \mathbf{P}_{\perp} and \mathbf{q}_{\perp} , which in Eq. (1) are reflected in the tensor contraction between $\mathcal{M}^{i}\mathcal{M}^{\dagger,j}$ and $\mathbf{P}_{\perp}^{i}\mathbf{P}_{\perp}^{j}$ [27, 41].

We use $\Gamma = \Gamma_{\rho} = 0.156$ GeV [40, 42, 43], and $\Gamma_{\phi} = 0.00443$ GeV [42, 44] for ρ and ϕ production, respectively. The effective couplings f are not used as the available experimental data does not determine the absolute normalization. The minimum impact parameter above which hadronic collisions seize to occur is denoted by B_{\min} . It is determined by requiring no nucleon-nucleon collision $(N_{\text{coll}} = 0)$ event-by-event, employing the Monte Carlo Glauber model. The average over the target configurations Ω is taken at the cross-section level, which corresponds to the total diffractive (sum of coherent and incoherent) cross-section. Consequently, our event-byevent calculation includes the interference term for both coherent and incoherent contributions. The interference term has a negligible contribution in the q_{\perp} region where the incoherent cross-section dominates over the coherent part. Whether or not the interference is included in the incoherent cross-section results in a small difference.

It is advantageous for our subsequent numerical implementation to express the amplitude $\mathcal{M}^i(y_1, y_2, \mathbf{q}_\perp, \mathbf{B}_\perp)$ as the convolution of the photon field $\widetilde{\mathcal{F}}^i_{A_k}(x_k, \mathbf{b}_\perp - \mathbf{B}_\perp)$ and the vector meson production amplitude $\widetilde{\mathcal{A}}_{A_k}(x_k, \mathbf{b}_\perp)$ in coordinate space [41]:

$$\mathcal{M}^{i}(y_{1}, y_{2}, \mathbf{q}_{\perp}, \mathbf{B}_{\perp}) = \int \mathrm{d}^{2}\mathbf{b}_{\perp} e^{-i\mathbf{q}_{\perp} \cdot \mathbf{b}_{\perp}} \left[\widetilde{\mathcal{A}}_{A_{1}}(x_{1}, \mathbf{b}_{\perp}) \widetilde{\mathcal{F}}_{A_{2}}^{i}(x_{2}, \mathbf{b}_{\perp} - \mathbf{B}_{\perp}) + \widetilde{\mathcal{A}}_{A_{2}}(x_{2}, \mathbf{b}_{\perp} - \mathbf{B}_{\perp}) \widetilde{\mathcal{F}}_{A_{1}}^{i}(x_{1}, \mathbf{b}_{\perp}) \right].$$
(2)

The subscripts A_1 and A_2 refer to the colliding nuclei, and the *x* values are $x_1 = \sqrt{(P_{\perp}^2 + m^2)/s}(e^{y_1} + e^{y_2})$ and $x_2 = \sqrt{(P_{\perp}^2 + m^2)/s}(e^{-y_1} + e^{-y_2})$, where *m* is the mass of the daughter particle. The first term in the square bracket of Eq. (2), corresponds to the contribution in which A_2 is the photon source and A_1 is the nuclear target, while the second term corresponds to the inverse. \mathbf{B}_{\perp} is the impact parameter vector between the two nuclei, and \mathbf{b}_{\perp} is the impact parameter vector of the quasireal photon relative to the center of the target nucleus. The functions $\tilde{\mathcal{F}}_{A_k}^j$ and $\tilde{\mathcal{A}}_{A_k}$ are the Fourier transforms of the electromagnetic field $\mathcal{F}_{A_k}^j(x_k, \mathbf{k}_{\perp})$ of the photon source and the amplitude for vector meson production $\mathcal{A}_{A_k}^j(x_k, \mathbf{\Delta}_{\perp})$, respectively. The latter is calculated in the CGC formalism.

We will specify the amplitude $\widetilde{\mathcal{A}}_{A_k}^j(x_k, \mathbf{b}_{\perp})$ in detail

in Sec. III. As we only need the electromagnetic field at distances $|\mathbf{B}_{\perp}| \gtrsim B_{\min}$, we can replace the electromagnetic field of the nucleus as that of a point particle of charge Z_A moving relativistically (using a Woods-Saxon form factor has a negligible effect on our results). In this case, we have

$$\widetilde{\mathcal{F}}_{A}^{j}(x_{k},\mathbf{b}_{\perp}) = \frac{1}{2\pi} \frac{Z_{A} \alpha_{\rm em}^{1/2}}{\pi} \frac{\mathbf{b}_{\perp}^{j}}{|\mathbf{b}_{\perp}|} x_{k} M_{p} K_{1}\left(x_{k} M_{p} |\mathbf{b}_{\perp}|\right) ,$$
(3)

where Z_A is the ion charge, and M_p is the mass of the nucleon.

In order to make the $\cos(2\Delta\Phi)$ modulation more clearly visible, we introduce the isotropic (C_0) and elliptic (C_2) coefficients and write Eq. (1) as

$$\frac{\mathrm{d}\sigma^{\rho \to \pi^+ \pi^-(\phi \to K^+ K^-)}}{\mathrm{d}^2 \mathbf{P}_\perp \mathrm{d}^2 \mathbf{q}_\perp \mathrm{d}y_1 \mathrm{d}y_2} = \frac{1}{4(2\pi)^3} \frac{P_\perp^2 f^2}{(Q^2 - M_V^2)^2 + M_V^2 \Gamma^2} \left\{ C_0(x_1, x_2, |\mathbf{q}_\perp|) + C_2(x_1, x_2, |\mathbf{q}_\perp|) \cos(2(\phi_{\mathbf{P}_\perp} - \phi_{\mathbf{q}_\perp})) \right\}, \quad (4)$$

where

$$C_{0}(x_{1}, x_{2}, |\mathbf{q}_{\perp}|) = \left\langle \int \mathrm{d}^{2} \mathbf{B}_{\perp} \mathcal{M}^{i}(x_{1}, x_{2}, \mathbf{q}_{\perp}, \mathbf{B}_{\perp}) \mathcal{M}^{\dagger, i}(x_{1}, x_{2}, \mathbf{q}_{\perp}, \mathbf{B}_{\perp}) \Theta(|\mathbf{B}_{\perp}| - B_{\min}) \right\rangle_{\Omega}, \text{ and}$$
(5)
$$C_{2}(x_{1}, x_{2}, |\mathbf{q}_{\perp}|) = \left(\frac{2\mathbf{q}_{\perp}^{i} \mathbf{q}_{\perp}^{j}}{\mathbf{q}_{\perp}^{2}} - \delta^{ij} \right) \left\langle \int \mathrm{d}^{2} \mathbf{B}_{\perp} \mathcal{M}^{i}(x_{1}, x_{2}, \mathbf{q}_{\perp}, \mathbf{B}_{\perp}) \mathcal{M}^{\dagger, j}(x_{1}, x_{2}, \mathbf{q}_{\perp}, \mathbf{B}_{\perp}) \Theta(|\mathbf{B}_{\perp}| - B_{\min}) \right\rangle_{\Omega}.$$
(6)

Similarly, the diffractive J/ψ production with subsequent decay into a dilepton can be written as

$$\frac{\mathrm{d}\sigma^{\mathrm{J}/\psi \to l^+ l^-}}{\mathrm{d}^2 \mathbf{P}_{\perp} \mathrm{d}^2 \mathbf{q}_{\perp} \mathrm{d}y_1 \mathrm{d}y_2} = \frac{24\alpha_{\mathrm{em}}^2 e_q^2}{(Q^2 - M_V^2)^2 + M_V^2 \Gamma^2} \frac{|\phi_{\mathrm{J}/\psi}(0)|^2}{\pi M_V} \left\{ \left[1 - \frac{2\mathbf{P}_{\perp}^2}{M_V^2} \right] C_0(x_1, x_2, |\mathbf{q}_{\perp}|) - \frac{2\mathbf{P}_{\perp}^2}{M_V^2} C_2(x_1, x_2, |\mathbf{q}_{\perp}|) \cos(2(\phi_{\mathbf{P}_{\perp}} - \phi_{\mathbf{q}_{\perp}})) \right\}, \quad (7)$$

where $|\phi_{J/\psi}(0)| = 0.0447 \text{ GeV}^3$ [43] is the value of the modulus squared of the radial wave function of the J/ψ at the origin. The J/ψ EM decay width into two leptons is related to the zero point wave function through $\Gamma =$ $16\pi \alpha_{\rm em}^2 e_q^2 \frac{|\phi_{{\rm J}/\psi}(0)|^2}{M_V^2}$ [43], with $e_q = 2/3$ the charm quark charge in units of e, and $\alpha_{\rm em} = 1/137$ the fine-structure constant. Eq. (7) is equivalent to the result derived in [28].

The difference in the angular dependence $\Delta \Phi$ of the differential cross-section for J/ψ and ρ or ϕ production can be attributed to the different spin of the decay products. The J/ψ decays into electrons or muons, which are spin 1/2 particles, while ρ and ϕ decay into pions or kaons, which are scalar particles [28, 40].

Note that with the definitions of C_0 and C_2 , the $\cos(2\Delta\Phi)$ asymmetry can be expressed as:

$$\langle \cos[2(\phi_{\mathbf{P}_{\perp}} - \phi_{\mathbf{q}_{\perp}})] \rangle = \frac{1}{2} \frac{\int \mathcal{V}_2 |\mathbf{P}_{\perp}| \mathrm{d} |\mathbf{P}_{\perp}| C_2(|\mathbf{q}_{\perp}|)}{\int \mathcal{V}_0 |\mathbf{P}_{\perp}| \mathrm{d} |\mathbf{P}_{\perp}| C_0(|\mathbf{q}_{\perp}|)}, \quad (8)$$

where $\mathcal{V}_2 = \mathcal{V}_0 = 1$ for $\rho \to \pi^+ \pi^-$ or $\phi \to K^+ K^-$, and $\mathcal{V}_2 = -2\mathbf{P}_{\perp}^2$, $\mathcal{V}_0 = (M_V^2 - 2\mathbf{P}_{\perp}^2)$ for $J/\psi \to l^+ l^-$. Here the *x* dependence of C_0 and C_2 in Eqs. (5) and (6) is removed by integrating y_1 and y_2 over the experimental kinematic range.

In the case of ρ and ϕ there are potential problems with contributions from non-perturbative physics that are not well under control. Due to the relatively small vector meson masses, there is no large scale ensuring that only small dipoles in the perturbative domain contribute. This could be remedied at high energy, where saturation scales are large and cross-sections will be dominated by contributions from small dipoles. We will study the sensitivity of our results in realistic kinematics to the largedipole contributions below.

Classification of UPC events is possible by detecting neutrons emitted at forward angles. The probability for the target nucleus to emit a neutron is strongly dependent on the impact parameter. This leads to a larger weight for smaller impact parameters when more neutrons are detected. To account for this effect, we integrate the differential cross-section over an impact parameter range from B_{\min} to ∞ with a weight function,

$$2\pi \int_{B_{\min}}^{\infty} B_{\perp} \mathrm{d}B_{\perp} P^2(B_{\perp}) \mathrm{d}\sigma(B_{\perp}, \dots) \,, \tag{9}$$

where the probability $P(B_{\perp})$ of emitting a neutron from a nucleus is conventionally parametrized as [27, 45] $P(B_{\perp}) = P_{1n}(B_{\perp}) \exp\left[-P_{1n}(B_{\perp})\right]$ which is denoted as the "1n" event, while for emitting any number of neutrons ("Xn" event), the probability is given by $P(B_{\perp}) =$ $1 - \exp[-P_{1n}(B_{\perp})]$ with²

$$P_{1n}(B_{\perp}) = 5.45 \times 10^{-5} \frac{Z^3(A-Z)}{A^{2/3}B_{\perp}^2} \text{ fm}^2.$$
 (10)

To compare to STAR measurements, the subsequent numerical calculations for Au+Au and U+U [29] are made for "XnXn" events. For isobar collisions STAR does not select events using neutron multiplicity classes [31]. Consequently, our calculations use $P(B_{\perp}) = 1$ for the ultraperipheral isobar collisions. For the comparison to AL-ICE data, we will present different neutron multiplicity classes.

 $^{^{2}}$ There is some uncertainty related to the prefactor in Eq. (10) reflected by different numerical values quoted in Refs. [46] and [27]. We further note that neither of these values accurately reproduces the photon fluxes quoted in recent ALICE papers [47, 48] obtained from the $n_{O}^{O}n$ (noon) [49] Monte Carlo setup.

III. VECTOR MESON PRODUCTION AT HIGH ENERGY

As discussed in the introduction, we employ the dipole picture to describe vector meson production in photonnucleus scattering at high energy. In the nucleus rest frame, the lifetime of a fluctuation of the incoming photon into a quark-antiquark dipole is much longer than the characteristic timescale of the dipole-target interaction. Consequently, the scattering amplitude can be factorized into a convolution of photon and vector meson wave functions and the dipole-target interaction. The latter is described in the CGC framework [50–54]. It can be written as [55–57] (see also Refs. [58–61] for recent developments towards NLO accuracy)

$$\widetilde{\mathcal{A}}_A(x, \mathbf{b}_\perp) = 2i \int \mathrm{d}^2 \mathbf{r}_\perp \, \frac{\mathrm{d}z}{4\pi} [\Psi_V^* \Psi_\gamma](\mathbf{r}_\perp, z) N_A(x, \mathbf{r}_\perp, \mathbf{b}_\perp) \,.$$
(11)

Here, z is the fraction of the large photon lightcone momentum carried by the quark, \mathbf{r}_{\perp} is the relative transverse spatial separation of the $q\bar{q}$ dipole, and \mathbf{b}_{\perp} is the impact parameter measured relative to the target center. The quasi-real photon $\gamma \rightarrow q\bar{q}$ splitting is described by the photon light-cone wave function Ψ_{γ} [50]. The non-perturbative vector meson wave function Ψ_V is parametrized using the Boosted Gaussian model from [55], with model parameters constrained by the decay width data.

The dipole-target scattering amplitude $N_A(x, \mathbf{r}_{\perp}, \mathbf{b}_{\perp})$ describes the eikonal propagation of the quark-antiquark pair in the target color field and reads

$$N_A(x, \mathbf{r}_{\perp}, \mathbf{b}_{\perp}) = 1 - \frac{1}{N_c} \operatorname{tr} \left[V \left(\mathbf{b}_{\perp} + (1-z)\mathbf{r}_{\perp} \right) V^{\dagger} \left(\mathbf{b}_{\perp} - z\mathbf{r}_{\perp} \right) \right], \quad (12)$$

where $V(\mathbf{x}_{\perp})$ is the light-like Wilson line, which describes the color rotation of a quark state when propagating through the target field at transverse coordinate \mathbf{x}_{\perp} , and it is given by

$$V(\mathbf{x}_{\perp}) = \mathbf{P}_{-} \left\{ \exp\left(-ig \int_{-\infty}^{\infty} \mathrm{d}x^{-} \frac{\rho^{a}(x^{-}, \mathbf{x}_{\perp})t^{a}}{\boldsymbol{\nabla}^{2} - m^{2}}\right) \right\}.$$
(13)

Here, P₋ represents path ordering in the x^- direction, and we introduced the infrared regulator m, which is needed to avoid the emergence of unphysical Coulomb tails. As in [62], the color charges ρ^a (with a the color index) are sampled from a distribution whose width is given by the average squared color charge density, which is obtained from its relation to the local saturation scale extracted from the IPSat dipole-proton amplitude [63]. The geometry of the nucleus and nucleons is essential for determining this saturation scale and will be discussed in detail below. To simplify the calculation, the Wilson lines are evaluated at a fixed $x_{1,2} = \sqrt{M_V^2/s}$. When calculating J/ ψ production at RHIC kinematics this value would be greater than 0.01, and we compute the Wilson lines at $x_{\mathbb{P}} = 0.01$ to stay in the small- $x_{\mathbb{P}}$ region where the setup is applicable.

In this work, we introduce an event-by-event fluctuating nucleon density by following Refs. [64, 65]. We write the density profile of nucleons $T_p(\mathbf{b}_{\perp})$ as

$$T_p(\mathbf{b}_{\perp}) = \frac{1}{N_q} \sum_{i=1}^{N_q} p_i T_q(\mathbf{b}_{\perp} - \mathbf{b}_{\perp,i}), \qquad (14)$$

with the single hot spot density distribution $T_q(\mathbf{b}_{\perp}) = \frac{1}{2\pi B_q} e^{-\mathbf{b}_{\perp}^2/(2B_q)}$. The coefficients p_i allow for different normalizations for individual hot spots. They follow a log-normal distribution with the width σ controlling the magnitude of the density fluctuations. The sampled p_i are normalized to make their expectation value one.

This prescription results in N_q hot spots with width B_q , whose positions $\mathbf{b}_{\perp,i}$ are sampled from a twodimensional Gaussian distribution of width B_{qc} . The center of mass is shifted to the origin (of the nucleon) in the end. In this work, we use the Maximum a Posteriori (MAP) parameter set from a Bayesian analysis, in which the geometric parameters of the proton were constrained by the exclusive J/ψ production data from HERA [66] at $x = 1.7 \cdot 10^{-3}$ with $N_q \equiv 3$.

To model the geometric shape of large nuclei, we first sample nucleon positions from a Woods-Saxon distribution

$$\rho(r,\theta) = \frac{\rho}{1 + \exp[(r - R'(\theta))/a_{\rm WS}]},\qquad(15)$$

with $R'(\theta) = R_{\rm WS}[1 + \beta_2 Y_2^0(\theta) + \beta_3 Y_3^0(\theta) + \beta_4 Y_4^0(\theta)]$, and ρ is the nuclear density at the center of the nucleus. Here $R_{\rm WS}$ is the radius parameter, $a_{\rm WS}$ is the skin diffuseness, and θ is the polar angle. The spherical harmonic functions $Y_l^m(\theta)$ and the parameters β_i account for possible deformations. Following [14, 67], we further impose a minimal distance of $d_{\rm min} = 0.9$ fm between nucleons when sampling in three dimensions. When a nucleon is added and violates the minimum distance criterion with one or more already sampled nucleons, we re-sample its azimuthal angle ϕ to keep the distributions of radial distances and polar angles unchanged [67]. A random rotation of the entire nucleus is applied after the sampling process.

The default Woods-Saxon parameters for gold, lead, uranium, ruthenium, and zirconium are listed in Table I. Note that the radius of uranium is fixed by fitting the STAR data shown in Fig. 4 under the assumption that $\beta_2 = 0.28$. We note that this value of $R_{\rm WS} = 7.2$ fm is close to the mass radius determined from an effective density functional method in [20]. We have neglected any deformation for the gold nucleus in this study to provide a cleaner reference for the studies of deformed nuclei. Including a small β_2 for Au only minimally affects the observables discussed in this paper. In the case of ruthenium, we study the default (case 1) along with

TABLE I. The parameter sets for the nuclear geometries. The parametrizations for Ru and Zr are from Refs. [17, 68, 69]

Nucleus	$R_{\rm WS}$ [fm]	$a_{\rm WS}$ [fm]	β_2	β_3	β_4
Au	6.38	0.54	0.0	0.0	0.0
Pb	6.62	0.546	0.0	0.0	0.0
U	7.20	0.55	0.28	0.0	0.093
Ru (case 1)	5.09	0.46	0.16	0.0	0.0
Ru (case 2)	5.09	0.46	0.16	0.20	0.0
Ru (case 3)	5.09	0.46	0.06	0.20	0.0
Ru (case 4)	5.09	0.52	0.06	0.20	0.0
Zr	5.02	0.52	0.06	0.20	0.0

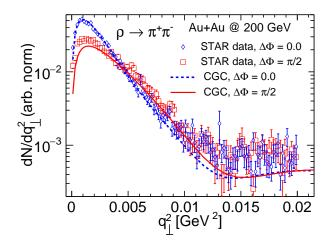


FIG. 2. The dN/dq_{\perp}^2 as a function of q_{\perp}^2 for Au+Au collisions for ϕ bins at 0° and 90°. The STAR data is from [29].

three other cases. These cases gradually approach the parameter values for zirconium [17, 68, 69].

IV. RESULTS

A. ρ production in ultra-peripheral Au+Au and U+U collisions

The transverse momentum squared, q_{\perp}^2 , dependence of ρ meson production in ultra-peripheral Au+Au collisions for the pair rapidity |y| < 1.0 and pair invariant mass of 0.65 < Q < 0.9 GeV, as measured by the STAR Collaboration [29] and calculated in our framework, is shown in Fig. 2. As the STAR data is presented with arbitrary normalization, we normalize the calculated spectra such that we reproduce the measured cross-section integrated over $q_{\perp} < 60$ MeV at $\Delta \Phi = 0$.

The differential cross-section vanishes as $q_{\perp} \rightarrow 0$ as a result of the destructive interference. Turning our attention to the angular dependence, after reaching a peak, the spectrum at $\Delta \Phi = 0$ decreases faster as a function of q_{\perp}^2 than the spectrum at $\Delta \Phi = \pi/2$. For our calculation to reproduce all these features, we must consider the lin-

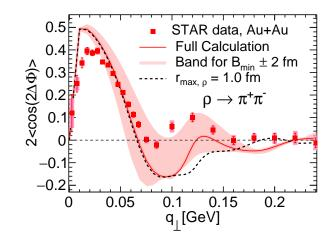


FIG. 3. The $2\langle \cos 2\Delta\Phi \rangle$ modulation as a function of q_{\perp} of $\rho \rightarrow \pi^+\pi^-$ in Au+Au collisions. The red band is calculated by varying the $B_{\min} \pm 2$ fm: the upper limit corresponds to smaller B_{\min} and the lower limit to larger B_{\min} . The black line is calculated with the wave function of ρ cut at $r_{\max,\rho} = 1.0$ fm. The STAR data is from [29].

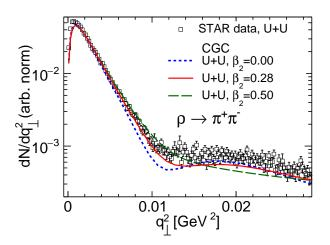


FIG. 4. The dN/dq_{\perp}^2 as a function of q_{\perp}^2 for U+U collisions with different β_2 values averaged over $\Delta \Phi$. The STAR data is from [29].

ear polarization of photons, the interference effects, and the photon \mathbf{k}_{\perp} [41]. We note that the slope of the q_{\perp}^2 spectrum is sensitive to both the nuclear and vector meson size and as such depends on the ρ wave function in the poorly constrained region of non-perturbatively large dipoles. However, the ρ meson size is mainly determined by its mass, and all realistic ρ wave function models are expected to result in very similar sizes.

In Figure 3, we present the $2 \langle \cos 2\Delta \Phi \rangle$ modulation as a function of q_{\perp} in ultra-peripheral Au+Au collisions, with the solid red line representing the full calculation. The band indicates the systematic uncertainty resulting from the lack of precise knowledge of the lower limit of the inter-nuclear impact parameter, B_{\min} . The upper and lower bounds of the band shown in Fig. 3 correspond

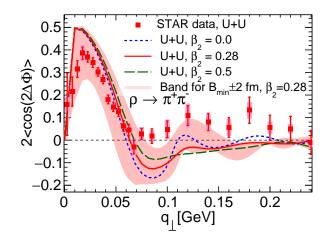


FIG. 5. The $2\langle \cos 2\Delta\Phi \rangle$ modulation as a function of q_{\perp} for $\rho \to \pi^+\pi^-$ in U+U collisions with different deformation parameter β_2 . The red band is calculated by varying the $B_{\min}\pm 2$ fm: the upper limit corresponds to smaller B_{\min} and the lower limit to larger B_{\min} for $\beta_2 = 0.28$. The STAR data is from [29].

to the results when B_{\min} is decreased or increased by 2 fm, respectively.

Our default setup, where B_{\min} is determined by ensuring $N_{\rm coll} = 0$ as obtained from the Monte-Carlo Glauber model, results in $\langle B_{\min} \rangle = 15$ fm. This means that the scenario with reduced B_{\min} leads to an average value $\langle B_{\rm min} \rangle \approx 13$ fm, which is close to $2R_{\rm WS}$, the value used in [27]. Reassuringly, the result corresponding to this choice for B_{\min} , the upper limit of the shaded band, is consistent with that of Ref. [27], which uses exactly $B_{\min} = 2R_{\text{WS}}$. This exercise demonstrates the important effect that the minimal distance between the nuclei has on the angular modulation. It is expected that interference effects vanish at very large impact parameters, as they disappear at very large q_{\perp} [25, 41]. Reversely, interference effects, in this case, angular modulations, are stronger for small impact parameters and are thus increased when decreasing $B_{\rm min}$. Fig. 3 also shows that the variation of $2 \langle \cos 2\Delta \Phi \rangle$ with B_{\min} is mild at low q_{\perp} and becomes maximal around $q_{\perp} \approx 0.1 \,\text{GeV}$. This is because variations in B_{\min} need to be at least of order $1/q_{\perp}$ to show a significant effect.

To study the sensitivity of our results to nonperturbatively large distance scales we also show in Fig. 3 the $2 \langle \cos 2\Delta \Phi \rangle$ modulation calculated by neglecting the contribution from dipole sizes $|\mathbf{r}_{\perp}| > 1$ fm in Eq. (11). In this case, the obtained modulation is identical up to $q_{\perp} \approx 0.1$ GeV. In the larger transverse momentum region there is moderate sensitivity to non-perturbatively large dipoles, and we consider our results to be most reliable in the $q_{\perp} < 0.1$ GeV region.

Fig. 4 shows the effects of nuclear deformation on the q_{\perp}^2 dependence of the (angle averaged) spectra in ultra-peripheral U+U collisions. As already mentioned in Sec. III, we determine an optimal value for the uranium radius parameter $R_{\rm WS}$ by requiring that the q_{\perp}

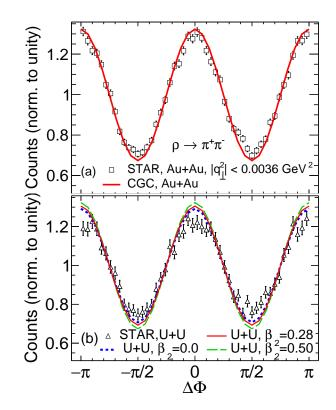


FIG. 6. The $\Phi_P - \Phi_q$ distribution for $\pi^+\pi^-$ pairs collected from Au+Au (a) and U+U collisions with different β_2 values (b) with a pair transverse momentum less than 60 MeV. The STAR data is from [29].

dependence of the STAR data is reproduced. It is evident that increasing the degree of deformation leads to a flatter dN/dq_{\perp}^2 distribution. The sensitivity to deformations is due to two separate effects. First, a larger β_2 value results in increased fluctuations that enhance the incoherent cross-sections, causing the total cross-section to drop at a slower rate at large q_{\perp}^2 compared to cases with smaller β_2 [5]. Second, the larger β_2 value leads to a wider B_{\min} distribution. Configurations that allow for small B_{\min} , that have a different degree of interference and larger photon transverse momentum, result in flatter spectra and enter with a larger weight [41].

To demonstrate the sensitivity of the angular modulation to the deformed structure of uranium we show in Fig. 5 the extracted magnitude of the modulation, $2\langle \cos 2\Delta\Phi \rangle$, as a function of ρ meson transverse momentum. Strong sensitivity on β_2 is seen especially in the $0.05 \text{ GeV} < q_{\perp} < 0.1 \text{ GeV}$ region.³ Again, the main driver of the β_2 dependence is the change in impact parameter distributions with β_2 . As mentioned in our discussion of Fig. 3, to achieve a noticeable effect on the modulation, changes in B_{\min} need to be of order $1/q_{\perp}$,

³ We emphasize that, as demonstrated above, results in this kinematical domain are not sensitive to non-perturbatively large dipoles.

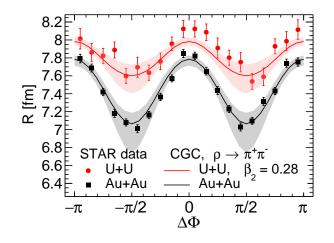


FIG. 7. The effective radius obtained from a fit using Eq. (16) as a function of the $\Phi_P - \Phi_q$ angle for Au+Au and U+U with $\beta_2 = 0.28$. The bands show errors from varying B_{\min} by 2 fm along with errors from the fit used to extract R. The lower edge of the band corresponds to the smaller B_{\min} . The STAR data is from [29].

explaining why we do not observe strong effects of different β_2 at small q_{\perp} . The positive modulation coefficient measured for $q_{\perp} \gtrsim 0.1 \,\text{GeV}$ is only reproduced for reduced B_{\min} , shown as the upper end of the band for the $\beta_2 = 0.28$ case.

Fig. 6 shows the $\Delta \Phi$ distribution for Au+Au and U+U events. Here, we include the $\pi^-\pi^+$ pairs with a pair transverse momentum squared $q_{\perp}^2 < 0.0036 \text{ GeV}^2$, corresponding to the range used by the STAR Collaboration [29]. Each distribution is scaled such that the average yield (integrated over $\Delta \Phi$) is normalized to unity. Both the Au+Au and U+U data sets exhibit a clear and prominent $\cos(2\Delta\Phi)$ modulation, which is well reproduced by the CGC calculations. The β_2 dependence seen in Fig. 5 is present here, but it is small in the chosen q_{\perp}^2 range. As can already be seen from the q_{\perp}^2 spectra shown in Fig. 4, the cross-section is sensitive to deformation only in the larger $q_{\perp}^2 \gtrsim 0.006 \text{ GeV}^2$ region.

The STAR collaboration has also extracted the nuclear radius by using an empirical model to fit the measured q_{\perp}^2 -spectrum [29, 70]. This model is composed of a coherent contribution characterized by the form factor of a spherically symmetric Woods-Saxon distribution, Eq. (15), and an incoherent contribution characterized by a dipole form factor. Following the STAR method, we perform the Fourier transform of the thickness function obtained from the density distribution in Eq. (15) to get the nuclear form factor, denoted as $F[...](q_{\perp}^2)$ in Eq. (16) below (see also Ref. [41] for a discussion on how the saturation effects modify the nuclear geometry). The effective radius is then extracted by fitting the calculated

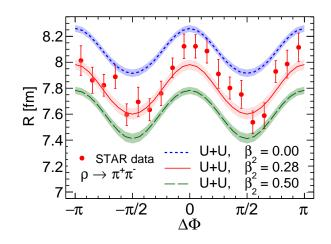


FIG. 8. The effective radius obtained from a fit using Eq. (16) as a function of the $\Phi_P - \Phi_q$ angle for U+U with different β_2 values. The bands indicate the uncertainties from extracting the radius. The STAR data is from [29].

 q_{\perp}^2 -spectra with a function of the form

$$f(q_{\perp}^2) = A_c |F[\rho_A(r; R, a)](|q_{\perp}^2|)|^2 + \frac{A_i/Q_0^2}{(1+|q_{\perp}^2|/Q_0^2)^2}.$$
(16)

Here A_c is the amount of coherent production and A_i is the amount of incoherent production. We use the value $Q_0^2 = 0.099 \text{ GeV}^2$ for ρ , $Q_0^2 = 0.084 \text{ GeV}^2$ for ϕ and $Q_0^2 = 0.53 \text{ GeV}^2$ for J/ψ production obtained by fitting the calculated e+A incoherent photoproduction cross-sections at $0.2 < |t| < 0.5 \text{ GeV}^2$. Then, we determine optimal values for the parameters A_c , A_i and Rin Eq. (16) by fitting the calculated q_{\perp}^2 spectra within $0.0034 < q_{\perp}^2 < 0.0127 \text{ GeV}^2$.

Fig. 7 presents the fitted radius R as a function of $\Delta \Phi$ in Au+Au and U+U collisions computed using the parameters provided in Table I. The plot reveals a clear modulation in the resulting R values with respect to $\Delta \Phi$, similar to the behavior observed in Fig. 6. Consistent with the STAR data, U+U collisions show a weaker $\cos(2\Delta \Phi)$ modulation than Au+Au collisions. This difference can be attributed to the larger radius of uranium nuclei, which leads to larger B_{\min} values. As discussed above, larger B_{\min} reduces interference effects and leads to smaller modulation. This effect is also seen in the systematic error band shown in this figure, where again we have varied B_{\min} by ± 2 fm. The lower edge of the band, which varies more strongly with $\Delta \Phi$ than the upper edge, corresponds to the smaller overall B_{\min} .

It is noteworthy that the fitted radii R are significantly larger than the input parameters $R_{\rm WS}$ for the Woods-Saxon distribution shown in Table I. This difference is due to the contributions from the finite size of the ρ meson wave function, interference effects, and the photon transverse momentum (with the latter leading to smaller effective radii), and as such R should not be directly interpreted as the nuclear radius.

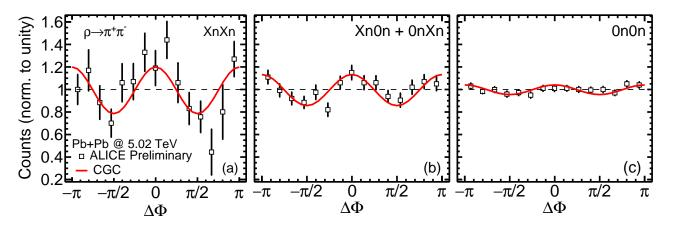


FIG. 9. The $\Delta \Phi = \Phi_P - \Phi_q$ distribution for $\pi^+ \pi^-$ pairs collected from Pb+Pb at 5.02 TeV with XnXn (a) Xn0n + 0nXn (b) and 0n0n (c) with a pair transverse momentum less than 100 MeV. The preliminary ALICE data is from [71].

To remedy this situation, we also extract the radii of gold and uranium from our calculations using the same method as STAR [29], which estimates the contributions from the interference effect and the finite size ρ wave function. We find $R_{Au} = 6.59 \pm 0.02$ fm, and $R_U = 7.31 \pm 0.04$ fm, which are consistent with the STAR data [29]. The extracted radius from our calculations of ¹⁹⁷Au, which use the commonly used default value for $R_{\rm WS}$ is consistent with the world measurements of Au charge radii plus neutron skin width at low energies, with $R_{Au} = 6.45 \pm 0.27$ fm from the German Electron Synchrotron (DESY) and $R_{Au} = 6.74 \pm 0.06$ fm from Cornell [72–75]. As we have chosen an $R_{\rm WS}$ for uranium to be larger than the commonly used value to fit the spectra, our result for the radius of ²³⁸U agrees with the STAR result and is larger than that expected from its charge radius $R_{\rm U} = 6.90 \pm 0.06$ fm measured at DESY plus the known value of neutron skins of similar nuclei [72-75].

To further investigate the effect of nuclear deformations on the effective radius R, we present the radius as a function of $\Delta \Phi$ using different deformation parameters $\beta_2 = 0.0, 0.28$ and 0.50 in Fig. 8. Smaller deformations (small β_2) are found to result in larger effective radii R, a trend consistent with the results in Fig. 4 where a steeper spectrum corresponding to a larger size is obtained with smaller β_2 . See discussion of Fig. 4 for more details. We note that the stronger dependence on β_2 compared to what is observed in Fig. 6 is a result of including here contributions from higher q_{\perp}^2 , which are sensitive to shorter scale structures.

To complete this section, we present in Fig. 9 the angular modulation in $\rho \to \pi^+\pi^-$ production in Pb+Pb collisions at the LHC compared with the preliminary ALICE data [71]. At the LHC energy, the nucleus is probed at much smaller Bjorken-*x* values compared to RHIC, where the nuclear saturation scale is larger. This further suppresses contributions from the non-perturbatively large dipoles. The ALICE data is reported separately in different neutron multiplicity classes [71]. Fig. 9 shows the

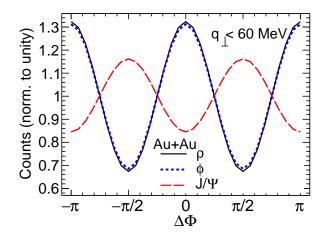


FIG. 10. The $\Phi_P - \Phi_q$ distribution for $\rho \to \pi^+\pi^-$, $\phi \to K^+K^-$ and $J/\psi \to e^+e^-$ pairs collected from Au+Au at 200 GeV with a pair transverse momentum less than 60 MeV.

 $\Delta \Phi$ distribution for Pb+Pb collisions at $\sqrt{s} = 5.02$ TeV. Following the ALICE measurement [71], we include the $\pi^-\pi^+$ pairs with a pair invariant mass of 0.6 < Q < 0.95 GeV, a pair transverse momentum $q_{\perp} < 0.1$ GeV and rapidity values within -0.8 and 0.8. Each distribution is scaled so that the average yield, integrated over $\Delta \Phi$, is normalized to unity. The magnitude of the modulation strongly depends on the neutron multiplicity class, with the most pronounced modulation observed in the "XnXn" case. This dependence arises from the fact that events with higher forward neutron multiplicities are biased towards smaller impact parameters. As discussed earlier, smaller nucleus-nucleus distances result in an enhanced angular modulation. Our calculation accurately reproduces this dependence on neutron multiplicity.

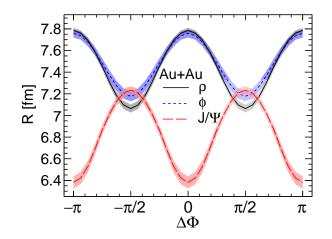


FIG. 11. The effective radius obtained from a fit using Eq. (16) as a function of the $\Phi_P - \Phi_q$ angle for $\rho \to \pi^+\pi^-$, $\phi \to K^+K^-$ and $J/\psi \to e^+e^-$ at Au+Au 200 GeV. The bands indicate the fit uncertainties.

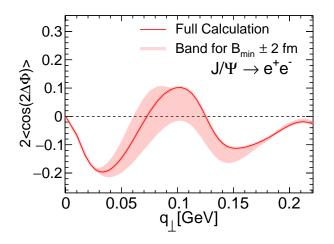


FIG. 12. The $2 \langle \cos 2\Delta \Phi \rangle$ modulation as a function of q_{\perp} of $J/\psi \rightarrow e^+e^-$ in Au+Au collisions. The band is calculated by varying the $B_{\min} \pm 2$ fm.

B. ϕ and J/ ψ production

We now examine the production of vector mesons ϕ and J/ψ in ultra peripheral collisions of Au+Au nuclei at 200 GeV. The J/ψ production is especially intriguing, as the large mass provides a scale suppressing contributions from the non-perturbatively large dipoles even if the saturation scale of the nucleus is not clearly in the perturbative domain.

The dependence on the vector meson species is illustrated in Fig. 10, where we present the $\Delta \Phi = \Phi_P - \Phi_q$ distributions of $\rho \to \pi^+\pi^-$, $\phi \to K^+K^-$, and $J/\psi \to e^+e^$ production, with the pair transverse momentum being less than 60 MeV. The invariant mass range for the decay process $\phi \to K^+K^-$ is specified as 1.0 < Q < 1.1 GeV. As the J/ψ decay width $\Gamma_{J/\psi} = 5.5 \times 10^{-6}$ GeV is very small, we approximate the Breit-Wigner distribution by a delta function when calculating J/ψ production.

We demonstrate that both the ρ and ϕ mesons exhibit the same sign for the $\cos(2\Delta\Phi)$ modulation, with their magnitudes being remarkably close, which is expected based on the similar form of ρ and ϕ wave functions used. The equal sign of the modulation is a result of the decay products, namely K and π , being both scalar particles. In contrast, for the $J/\psi \rightarrow e^- + e^+$ decay, where the daughter particles are spin-1/2, the $\cos(2\Delta\Phi)$ modulation peaks at $\Delta \Phi = \pm \pi/2$, see also Refs. [28, 40]. This sign difference is already apparent from Eq. (8). We note that the modulation of the effective radius with $\Delta \Phi$ is larger for J/ψ production compared to the other mesons. This is in contrast to the smaller modulation of the crosssection for J/ψ shown in Fig. 10. The difference could emerge because the effective radius is sensitive to larger q_{\perp} compared to those included in Fig. 10.

In Fig. 11, we present the extracted radii as a function of the angle $\Delta \Phi$ for ρ , ϕ , and J/ψ production. Again, it is evident that the ρ and ϕ mesons exhibit similar $\Delta \Phi$ dependencies, whereas the J/ψ meson exhibits the opposite sign for the modulation. We note that the extracted radius in the case of ϕ production is slightly smaller than that for ρ meson production. This difference can be attributed to the narrower width of the wave function of the ϕ meson compared to that of the ρ meson, as discussed in Ref. [55]. Additionally, due to the comparatively narrower wave function of the J/ψ vector meson, its extracted radius is the smallest among the three.

To conclude the discussion of heavy vector meson production, we present the q_{\perp} dependence of the $\cos 2\Delta\Phi$ modulation in J/ ψ production. The predicted modulation in STAR kinematics is shown in Fig. 12. Again, the sensitivity to the uncertainty in B_{\min} is illustrated by varying the minimum impact parameter by ± 2 fm. As seen before, for J/ ψ production, the modulation has the opposite sign from light meson production studied previously, and the magnitude of this modulation is smaller by approximately a factor of 2. We note that, unlike in Ref. [28], we have not incorporated the correction for soft photon radiation in the case of J/ ψ production. This correction predominantly affects results at $q_{\perp} > 0.12$ GeV/c [28] and as such our main results should not be significantly modified by this contribution.

C. Vector meson production in ultra-peripheral isobar collisions

In this section, we present the results for ultraperipheral ${}^{96}_{44}\text{Ru} + {}^{96}_{44}\text{Ru}$ and ${}^{96}_{40}\text{Zr} + {}^{96}_{40}\text{Zr}$ collisions, showcasing the sensitivity of vector meson production to the nuclear structure of the isobars.

Fig. 13 shows the q_{\perp}^2 -spectra of ρ production in ultraperipheral ${}^{96}_{44}\text{Ru} + {}^{96}_{44}\text{Ru}$ and ${}^{96}_{40}\text{Zr} + {}^{96}_{40}\text{Zr}$ collisions, considering different deformation parameters for Ru and one set of parameters for Zr as shown in Table I. Following the STAR measurement [31], we include all possible Zero

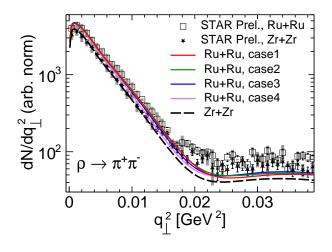


FIG. 13. Differential ρ photoproduction cross-section in ultra-peripheral Ru+Ru and Zr+Zr collisions using different parametrizations for the Ru geometry shown in Table I. The preliminary STAR data is from [31]

Degree Calorimeter (ZDC) neutron classes in the isobar calculations. With the default parameter sets (case 1 for Ru), our framework provides a reasonable description of the shape of the q_{\perp}^2 -spectra for ρ production. The agreement is particularly good for $q_{\perp}^2 < 0.015 \,\text{GeV}^2$, beyond which the data is underestimated for both collision systems.

Fig. 14 presents the ratio between the q_{\perp}^2 spectra of the two systems, which helps to mitigate some systematic uncertainties, also in our calculation (e.g. related to the vector meson wave function). Our results demonstrate that this ratio is sensitive to the specific choice of Woods-Saxon parameters. For instance, at $q_{\perp}^2 \approx 0.016 \text{ GeV}^2$, the ratio reaches 1.44 for the (Ru+Ru, case 1)/(Zr+Zr) parameter choice, while it is 1.19 for case 4. By comparing different cases, one can isolate the effects of the parameters a_{WS} , β_2 , and β_3 , respectively. The difference between Ru+Ru, case 4, and Zr+Zr is primarily caused by the photon flux, which is proportional to the square of the atomic number $(Z_{\text{Ru}}/Z_{\text{Zr}})^2 = 1.21$.

The preliminary STAR data for the ratio exhibit a clear increasing trend for $q_{\perp}^2 < 0.014 \text{ GeV}^2$, which aligns well with our calculation of the ratio between the case using the complete ruthenium parameter set and zirconium [(Ru+Ru, case 1)/(Zr+Zr)]. Cases 3 and 4 are clearly different from this result, with case 4 being the least compatible with the data. This indicates that the β_2 and diffuseness $a_{\rm WS}$ differences between isobars could be constrained using precise measurements of ratios like this. At higher q_{\perp}^2 (where non-perturbatively large dipoles also have a non-negligible contribution) the different choices for Ru parameters result in very similar cross-section ratios and the STAR data can not distinguish between the different geometries. These results emphasize the significance of considering the detailed nuclear structure in studying vector meson production in ultra-peripheral collisions of ${}^{96}_{44}$ Ru+ ${}^{96}_{44}$ Ru and ${}^{96}_{40}$ Zr+ ${}^{96}_{40}$ Zr. The sensitivity to

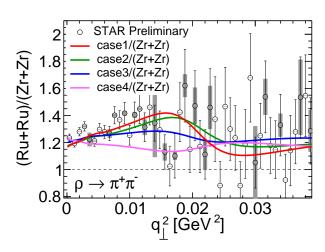


FIG. 14. The ratio of dN/dq_{\perp}^2 as a function of q_{\perp}^2 between Ru+Ru and Zr+Zr collisions with different parameter sets on Table. I. The preliminary STAR data is from [31].

various deformation parameters opens up opportunities for further investigations and constraining the nuclear structure of isobar systems.

V. CONCLUSIONS

We have studied vector meson production in ultraperipheral collisions at RHIC and the LHC involving Au+Au, U+U, Pb+Pb, and Ru–Zr isobar systems within the CGC framework. We investigated the q_{\perp}^2 dependence of the differential cross-sections and studied the $\cos(2\Delta\Phi)$ modulations in the momentum distribution of the decay particles.

Including the interference effect and the transverse momentum of the linearly polarized photons in the UPC, our CGC calculations for vector meson production successfully reproduced the q_{\perp}^2 spectrum of ρ production and the $\cos(2\Delta\Phi)$ azimuthal angular correlation of the decay pions in ultra-peripheral collisions both at RHIC and the LHC. For the angular modulation, it was essential to consider the linear polarization of the incoming photons.

We studied the dependence of the cross-section and its modulations on the nuclear species with a focus on the role of different radii and deformations. We identified that the sensitivity to variations of the nuclear radius and degree of deformation is mainly a result of different radii and deformations requiring different minimal impact parameters B_{\min} between the two nuclei to obtain a UPC. Increasing B_{\min} leads to weaker interference effects and smaller modulation amplitudes. We further reported the systematic uncertainty of our results from the lack of precise knowledge of B_{\min} .

We next extracted the nuclear radius as a function of the angle $\Delta \Phi$ by fitting the q_{\perp}^2 spectra. The extracted radius from the CGC calculations for Au nuclei is in good agreement with that obtained by the STAR Collaboration when using the default Woods-Saxon parameters for Au. For uranium nuclei, we need to assume a larger radius than the default value to describe the STAR data. When this is done, the extracted radius, which agrees with the STAR result, is larger than the U charge radius plus a neutron skin typical for similar nuclei.

Investigating the effects of nuclear deformation on the extracted radii, we found that more deformation leads to smaller extracted radii because i) more deformation leads to more fluctuations and thus an increased incoherent contribution, which makes the total spectra flatter; and ii) deformation alters the distribution of impact parameters, allowing in particular for smaller impact parameters that enter with a larger weight and go along with larger photon transverse momentum, which also flattens the spectra.

We further predicted the ϕ and J/ψ meson production cross-sections, along with the $\cos(2\Delta\Phi)$ modulations in their decay product distributions, for ultra-peripheral Au+Au collisions. The behavior of ϕ mesons resembled that of ρ production due to the same scalar nature of their decay products and similar wave functions. In contrast, J/ψ mesons exhibited $\cos(2\Delta\Phi)$ modulations with an opposite sign to those of ρ and ϕ mesons, which is attributed to the spin 1/2 nature of its decay products.

Compared to ρ production data in Pb+Pb UPCs at LHC from the ALICE Collaboration, our calculations showed good agreement with the measured angular modulations. The trend with changing forward neutron multiplicity classes is well reproduced and again is dominated by the role of the minimally allowed impact parameter.

Using a ratio of cross-sections, we presented the sensitivity of the production of ρ mesons in ultra-peripheral isobar collisions to the specific structures of Ru and Zr nuclei. Our calculation demonstrates the potential of this process as an innovative means to constrain the geometric features of isobaric nuclei.

Our study highlights the potential of vector meson production in ultra-peripheral collisions as a powerful tool for exploring spatial gluon distributions and geometric deformations of nuclei at small-x.

ACKNOWLEDGMENTS

We thank J. Zhao for providing the STAR data. We are grateful to J. D. Brandenburg, A. G. Riffero, A. I. Sheikh, Z. Xu, Z. Ye, W. Zha, C. Zhang, and Y.-J. Zhou for valuable discussions. This material is based upon work supported by the U.S. Department of Energy, Office of Science, Office of Nuclear Physics, under DOE Contract No. DE-SC0012704 (B.P.S.) and Award No. DE-SC0021969 (C.S.), and within the framework of the Saturated Glue (SURGE) Topical Theory Collaboration. C.S. acknowledges a DOE Office of Science Early Career Award. H.M. is supported by the Research Council of Finland, the Centre of Excellence in Quark Matter, and projects 338263 and 346567, and under the European Union's Horizon 2020 research and innovation programme by the European Research Council (ERC, grant agreement No. ERC-2018-ADG-835105 YoctoLHC) and by the STRONG-2020 project (grant agreement No 824093) and wishes to thank the EIC Theory Institute at BNL for its hospitality during the completion of this work. F.S. is supported by the National Science Foundation under grant No. PHY-1945471, and partially supported by the UC Southern California Hub, with funding from the UC National Laboratories division of the University of California Office of the President. F.S. and W.B.Z. are supported by the National Science Foundation (NSF) under grant number ACI-2004571 within the framework of the XSCAPE project of the JETSCAPE collaboration. W.B.Z is also supported by the US DOE under Contract No. DE-AC02-05CH11231, and within the framework of the SURGE Topical Theory Collaboration. The content of this article does not reflect the official opinion of the European Union and responsibility for the information and views expressed therein lies entirely with the authors. This research was done using resources provided by the Open Science Grid (OSG) [76, 77], which is supported by the National Science Foundation award #2030508.

- A. Gade, S. Quaglioni, G. Rogachev and R. Surman, White paper on nuclear structure reactions and astrophysics, 10.2172/1999724 (2023). https://www.osti.gov/biblio/1999724.
- [2] G. Giacalone, Observing the deformation of nuclei with relativistic nuclear collisions, Phys. Rev. Lett. 124 (2020) no. 20 202301 [arXiv:1910.04673 [nucl-th]].
- G. Giacalone, J. Jia and V. Somà, Accessing the shape of atomic nuclei with relativistic collisions of isobars, *Phys. Rev. C* 104 (2021) no. 4 L041903
 [arXiv:2102.08158 [nucl-th]].
- [4] B. Bally et. al., Imaging the initial condition of heavy-ion collisions and nuclear structure across the nuclide chart, arXiv:2209.11042 [nucl-ex].
- [5] H. Mäntysaari, B. Schenke, C. Shen and W. Zhao, Multiscale Imaging of Nuclear Deformation at the

Electron-Ion Collider, *Phys. Rev. Lett.* **131** (2023) no. 6 062301 [arXiv:2303.04866 [nucl-th]].

- [6] J. W. Harris and B. Muller, The Search for the quark gluon plasma, Ann. Rev. Nucl. Part. Sci. 46 (1996) 71 [arXiv:hep-ph/9602235].
- [7] J. W. Harris and B. Müller, "QGP Signatures" Revisited, arXiv:2308.05743 [hep-ph].
- [8] P. Filip, R. Lednicky, H. Masui and N. Xu, *Initial* eccentricity in deformed Au-197 + Au-197 and U-238 + U-238 collisions at $\sqrt{s_{NN}} = 200$ GeV at the BNL Relativistic Heavy Ion Collider, Phys. Rev. C 80 (2009) 054903.
- [9] H. Masui, B. Mohanty and N. Xu, Predictions of elliptic flow and nuclear modification factor from 200 GeV U + U collisions at RHIC, Phys. Lett. B 679 (2009) 440 [arXiv:0907.0202 [nucl-th]].

- [10] T. Hirano, P. Huovinen, K. Murase and Y. Nara, Integrated Dynamical Approach to Relativistic Heavy Ion Collisions, Prog. Part. Nucl. Phys. 70 (2013) 108 [arXiv:1204.5814 [nucl-th]].
- [11] C. Shen, Z. Qiu, H. Song, J. Bernhard, S. Bass and U. Heinz, The iEBE-VISHNU code package for relativistic heavy-ion collisions, Comput. Phys. Commun. 199 (2016) 61 [arXiv:1409.8164 [nucl-th]].
- [12] B. Schenke, P. Tribedy and R. Venugopalan, Initial-state geometry and fluctuations in Au + Au, Cu + Au, and U + U collisions at energies available at the BNL Relativistic Heavy Ion Collider, Phys. Rev. C 89 (2014) no. 6 064908 [arXiv:1403.2232 [nucl-th]].
- [13] H. Mäntysaari, B. Schenke, C. Shen and P. Tribedy, Imprints of fluctuating proton shapes on flow in proton-lead collisions at the LHC, Phys. Lett. B 772 (2017) 681 [arXiv:1705.03177 [nucl-th]].
- [14] B. Schenke, C. Shen and P. Tribedy, Running the gamut of high energy nuclear collisions, Phys. Rev. C 102 (2020) no. 4 044905 [arXiv:2005.14682 [nucl-th]].
- [15] H.-j. Xu, W. Zhao, H. Li, Y. Zhou, L.-W. Chen and F. Wang, Probing nuclear structure with mean transverse momentum in relativistic isobar collisions, *Phys. Rev. C* 108 (2023) no. 1 L011902 [arXiv:2111.14812 [nucl-th]].
- [16] G. Giacalone, J. Jia and C. Zhang, Impact of Nuclear Deformation on Relativistic Heavy-Ion Collisions: Assessing Consistency in Nuclear Physics across Energy Scales, Phys. Rev. Lett. 127 (2021) no. 24 242301 [arXiv:2105.01638 [nucl-th]].
- [17] C. Zhang and J. Jia, Evidence of Quadrupole and Octupole Deformations in Zr96+Zr96 and Ru96+Ru96 Collisions at Ultrarelativistic Energies, Phys. Rev. Lett. 128 (2022) no. 2 022301 [arXiv:2109.01631 [nucl-th]].
- [18] G. Nijs and W. van der Schee, Inferring nuclear structure from heavy isobar collisions using Trajectum, SciPost Phys. 15 (2023) 041 [arXiv:2112.13771 [nucl-th]].
- [19] J. Zhao and S. Shi, Detecting nuclear mass distribution in isobar collisions via charmonium, Eur. Phys. J. C 83 (2023) no. 6 511 [arXiv:2211.01971 [hep-ph]].
- [20] W. Ryssens, G. Giacalone, B. Schenke and C. Shen, Evidence of Hexadecapole Deformation in Uranium-238 at the Relativistic Heavy Ion Collider, Phys. Rev. Lett. 130 (2023) no. 21 212302 [arXiv:2302.13617 [nucl-th]].
- [21] R. Abdul Khalek et. al., Science Requirements and Detector Concepts for the Electron-Ion Collider: EIC Yellow Report, Nucl. Phys. A 1026 (2022) 122447 [arXiv:2103.05419 [physics.ins-det]].
- [22] E. C. Aschenauer, S. Fazio, J. H. Lee, H. Mäntysaari, B. S. Page, B. Schenke, T. Ullrich, R. Venugopalan and P. Zurita, *The electron-ion collider: assessing the energy dependence of key measurements*, *Rept. Prog. Phys.* 82 (2019) no. 2 024301 [arXiv:1708.01527 [nucl-ex]].
- [23] LHeC, FCC-he Study Group collaboration,
 P. Agostini et. al., The Large Hadron-Electron Collider at the HL-LHC, J. Phys. G 48 (2021) no. 11 110501 [arXiv:2007.14491 [hep-ex]].
- [24] D. P. Anderle et. al., Electron-ion collider in China, Front. Phys. (Beijing) 16 (2021) no. 6 64701 [arXiv:2102.09222 [nucl-ex]].

- [25] C. A. Bertulani, S. R. Klein and J. Nystrand, Physics of ultra-peripheral nuclear collisions, Ann. Rev. Nucl. Part. Sci. 55 (2005) 271 [arXiv:nucl-ex/0502005].
- [26] S. R. Klein and H. Mäntysaari, Imaging the nucleus with high-energy photons, Nature Rev. Phys. 1 (2019) no. 11 662 [arXiv:1910.10858 [hep-ex]].
- [27] H. Xing, C. Zhang, J. Zhou and Y.-J. Zhou, The cos 2φ azimuthal asymmetry in ρ⁰ meson production in ultraperipheral heavy ion collisions, JHEP **10** (2020) 064 [arXiv:2006.06206 [hep-ph]].
- [28] J. D. Brandenburg, Z. Xu, W. Zha, C. Zhang, J. Zhou and Y. Zhou, Exploring gluon tomography with polarization dependent diffractive J/ψ production, Phys. Rev. D 106 (2022) no. 7 074008 [arXiv:2207.02478 [hep-ph]].
- [29] STAR collaboration, M. Abdallah et. al., Tomography of ultrarelativistic nuclei with polarized photon-gluon collisions, Sci. Adv. 9 (2023) no. 1 eabq3903
 [arXiv:2204.01625 [nucl-ex]].
- [30] A. I. Sheikh, "Exclusive J/\u03c6 Photoproduction and Entanglement-Enabled Spin Interference in Ultra-Peripheral Collisions at STAR." Presented at the Quark Matter 2023 conference. https://indico.cern. ch/event/1139644/contributions/5541475/.
- [31] J. Zhao, "Probing the isobaric Ru and Zr nuclear structure with the diffractive photoproduction of ρ mesons." Presented at the 9th Asian Triangle Heavy-Ion Conference (ATHIC 2023). https://indico. cern.ch/event/1176274/contributions/5323680/.
- [32] D. E. Kharzeev, L. D. McLerran and H. J. Warringa, The Effects of topological charge change in heavy ion collisions: 'Event by event P and CP violation', Nucl. Phys. A 803 (2008) 227 [arXiv:0711.0950 [hep-ph]].
- [33] S. A. Voloshin, Testing the Chiral Magnetic Effect with Central U+U collisions, Phys. Rev. Lett. 105 (2010) 172301 [arXiv:1006.1020 [nucl-th]].
- [34] D. E. Kharzeev, J. Liao, S. A. Voloshin and G. Wang, Chiral magnetic and vortical effects in high-energy nuclear collisions—A status report, Prog. Part. Nucl. Phys. 88 (2016) 1 [arXiv:1511.04050 [hep-ph]].
- [35] W.-T. Deng, X.-G. Huang, G.-L. Ma and G. Wang, Test the chiral magnetic effect with isobaric collisions, Phys. Rev. C 94 (2016) 041901 [arXiv:1607.04697 [nucl-th]].
- [36] J. Zhao and F. Wang, Experimental searches for the chiral magnetic effect in heavy-ion collisions, Prog. Part. Nucl. Phys. 107 (2019) 200 [arXiv:1906.11413 [nucl-ex]].
- [37] STAR collaboration, J. Adam et. al., Methods for a blind analysis of isobar data collected by the STAR collaboration, Nucl. Sci. Tech. 32 (2021) no. 5 48 [arXiv:1911.00596 [nucl-ex]].
- [38] **STAR** collaboration, M. Abdallah *et. al.*, Search for the chiral magnetic effect with isobar collisions at $\sqrt{s_{NN}} = 200 \text{ GeV}$ by the STAR Collaboration at the BNL Relativistic Heavy Ion Collider, Phys. Rev. C 105 (2022) no. 1 014901 [arXiv:2109.00131 [nucl-ex]].
- [39] H.-J. Xu, X. Wang, H. Li, J. Zhao, Z.-W. Lin, C. Shen and F. Wang, *Importance of isobar density distributions* on the chiral magnetic effect search, *Phys. Rev. Lett.* 121 (2018) no. 2 022301 [arXiv:1710.03086 [nucl-th]].
- [40] Y. Hagiwara, C. Zhang, J. Zhou and Y.-J. Zhou, Coulomb nuclear interference effect in dipion production

- [41] H. Mäntysaari, F. Salazar and B. Schenke, Nuclear geometry at high energy from exclusive vector meson production, Phys. Rev. D 106 (2022) no. 7 074019 [arXiv:2207.03712 [hep-ph]].
- [42] F. V. Flores-Baez, G. L. Castro and G. Toledo Sanchez, The Width difference of ρ vector mesons, Phys. Rev. D 76 (2007) 096010 [arXiv:0708.3256 [hep-ph]].
- [43] Particle Data Group collaboration, M. Tanabashi et. al., Review of Particle Physics, Phys. Rev. D 98 (2018) no. 3 030001.
- [44] Particle Data Group collaboration, K. A. Olive et. al., Review of Particle Physics, Chin. Phys. C 38 (2014) 090001.
- [45] G. Baur, K. Hencken and D. Trautmann, Photon-photon physics in very peripheral collisions of relativistic heavy ions, J. Phys. G 24 (1998) 1657 [arXiv:hep-ph/9804348].
- [46] A. J. Baltz and M. Strikman, Suppression of heavy ion $\gamma\gamma$ production of the Higgs by Coulomb dissociation, *Phys. Rev. D* **57** (1998) 548 [arXiv:hep-ph/9705220].
- [47] ALICE collaboration, Energy dependence of coherent photonuclear production of J/ψ mesons in ultra-peripheral Pb-Pb collisions at $\sqrt{s_{\rm NN}} = 5.02$ TeV, arXiv:2305.19060 [nucl-ex].
- [48] **ALICE** collaboration, S. Acharya *et. al.*, First measurement of the |t|-dependence of incoherent J/ψ photonuclear production, arXiv:2305.06169 [nucl-ex].
- [49] M. Broz, J. G. Contreras and J. D. Tapia Takaki, A generator of forward neutrons for ultra-peripheral collisions: n^O_On, Comput. Phys. Commun. 253 (2020) 107181 [arXiv:1908.08263 [nucl-th]].
- [50] Y. V. Kovchegov and E. Levin, *Quantum Chromodynamics at High Energy*, vol. 33. Oxford University Press, 2013.
- [51] E. Iancu and R. Venugopalan, The Color glass condensate and high-energy scattering in QCD, pp. 249-3363. 3, 2003. arXiv:hep-ph/0303204.
- [52] F. Gelis, E. Iancu, J. Jalilian-Marian and R. Venugopalan, *The Color Glass Condensate*, *Ann. Rev. Nucl. Part. Sci.* **60** (2010) 463 [arXiv:1002.0333 [hep-ph]].
- [53] J. L. Albacete and C. Marquet, Gluon saturation and initial conditions for relativistic heavy ion collisions, Prog. Part. Nucl. Phys. 76 (2014) 1 [arXiv:1401.4866 [hep-ph]].
- [54] A. Morreale and F. Salazar, Mining for Gluon Saturation at Colliders, Universe 7 (2021) no. 8 312
 [arXiv:2108.08254 [hep-ph]].
- [55] H. Kowalski, L. Motyka and G. Watt, Exclusive diffractive processes at HERA within the dipole picture, Phys. Rev. D 74 (2006) 074016 [arXiv:hep-ph/0606272].
- [56] Y. Hatta, B.-W. Xiao and F. Yuan, Gluon Tomography from Deeply Virtual Compton Scattering at Small-x, Phys. Rev. D 95 (2017) no. 11 114026 [arXiv:1703.02085 [hep-ph]].
- [57] H. Mäntysaari, K. Roy, F. Salazar and B. Schenke, Gluon imaging using azimuthal correlations in diffractive scattering at the Electron-Ion Collider, Phys. Rev. D 103 (2021) no. 9 094026 [arXiv:2011.02464 [hep-ph]].

- [58] H. Mäntysaari and J. Penttala, Complete calculation of exclusive heavy vector meson production at next-to-leading order in the dipole picture, JHEP 08 (2022) 247 [arXiv:2204.14031 [hep-ph]].
- [59] H. Mäntysaari and J. Penttala, Exclusive heavy vector meson production at next-to-leading order in the dipole picture, Phys. Lett. B 823 (2021) 136723
 [arXiv:2104.02349 [hep-ph]].
- [60] H. Mäntysaari and J. Penttala, Exclusive production of light vector mesons at next-to-leading order in the dipole picture, Phys. Rev. D 105 (2022) no. 11 114038 [arXiv:2203.16911 [hep-ph]].
- [61] R. Boussarie, A. V. Grabovsky, D. Y. Ivanov,
 L. Szymanowski and S. Wallon, Next-to-Leading Order Computation of Exclusive Diffractive Light Vector Meson Production in a Saturation Framework, Phys. Rev. Lett. 119 (2017) no. 7 072002 [arXiv:1612.08026 [hep-ph]].
- [62] B. Schenke, P. Tribedy and R. Venugopalan, Fluctuating Glasma initial conditions and flow in heavy ion collisions, Phys. Rev. Lett. 108 (2012) 252301 [arXiv:1202.6646 [nucl-th]].
- [63] B. Schenke, P. Tribedy and R. Venugopalan, Event-by-event gluon multiplicity, energy density, and eccentricities in ultrarelativistic heavy-ion collisions, Phys. Rev. C 86 (2012) 034908 [arXiv:1206.6805 [hep-ph]].
- [64] H. Mäntysaari and B. Schenke, Revealing proton shape fluctuations with incoherent diffraction at high energy, Phys. Rev. D 94 (2016) no. 3 034042 [arXiv:1607.01711 [hep-ph]].
- [65] H. Mäntysaari and B. Schenke, Evidence of strong proton shape fluctuations from incoherent diffraction, Phys. Rev. Lett. 117 (2016) no. 5 052301 [arXiv:1603.04349 [hep-ph]].
- [66] H. Mäntysaari, B. Schenke, C. Shen and W. Zhao, Bayesian inference of the fluctuating proton shape, Phys. Lett. B 833 (2022) 137348 [arXiv:2202.01998 [hep-ph]].
- [67] J. S. Moreland, J. E. Bernhard and S. A. Bass, Alternative ansatz to wounded nucleon and binary collision scaling in high-energy nuclear collisions, Phys. Rev. C 92 (2015) no. 1 011901 [arXiv:1412.4708 [nucl-th]].
- [68] S. Bhatta, C. Zhang and J. Jia, Energy dependence of heavy-ion initial condition in isobar collisions, arXiv:2301.01294 [nucl-th].
- [69] J. Jia and C. Zhang, Scaling approach to nuclear structure in high-energy heavy-ion collisions, Phys. Rev. C 107 (2023) no. 2 L021901 [arXiv:2111.15559 [nucl-th]].
- [70] STAR collaboration, L. Adamczyk et. al., Coherent diffractive photoproduction of ρ⁰ mesons on gold nuclei at 200 GeV/nucleon-pair at the Relativistic Heavy Ion Collider, Phys. Rev. C 96 (2017) no. 5 054904 [arXiv:1702.07705 [nucl-ex]].
- [71] A. G. Riffero, "Latest ALICE results from angular correlations studies in UPCs." Presented at XXXth International Conference on Ultra-relativistic Nucleus-Nucleus Collisions (Quark Matter 2023). https://indico.cern.ch/event/1139644/ contributions/5491650/.
- [72] G. Mcclellan, N. B. Mistry, P. Mostek, H. Ogren, A. Silverman, J. Swartz and R. Talman,

Photoproduction of neutral rho mesons, Phys. Rev. D 4 (1971) 2683.

- [73] H. De Vries, C. W. De Jager and C. De Vries, Nuclear charge and magnetization density distribution parameters from elastic electron scattering, Atom. Data Nucl. Data Tabl. 36 (1987) 495.
- [74] M. Centelles, X. Roca-Maza, X. Vinas and M. Warda, Nuclear symmetry energy probed by neutron skin thickness of nuclei, Phys. Rev. Lett. 102 (2009) 122502 [arXiv:0806.2886 [nucl-th]].
- [75] PREX collaboration, D. Adhikari et. al., Accurate Determination of the Neutron Skin Thickness of ²⁰⁸Pb

through Parity-Violation in Electron Scattering, Phys. Rev. Lett. **126** (2021) no. 17 172502 [arXiv:2102.10767 [nucl-ex]].

- [76] R. Pordes et. al., The Open Science Grid, J. Phys. Conf. Ser. 78 (2007) 012057.
- [77] I. Sfiligoi, D. C. Bradley, B. Holzman, P. Mhashilkar, S. Padhi and F. Wurthwrin, *The pilot way to Grid resources using glideinWMS*, *WRI World Congress* 2 (2009) 428.