The Impact of Silence on Speech Anti-Spoofing

Yuxiang Zhang, Zhuo Li, Jingze Lu, Hua Hua, Wenchao Wang, Pengyuan Zhang

Abstract—The current speech anti-spoofing countermeasures (CMs) show excellent performance on specific datasets. However, removing the silence of test speech through Voice Activity Detection (VAD) can severely degrade performance. In this paper, the impact of silence on speech anti-spoofing is analyzed. First, the reasons for the impact are explored, including the proportion of silence duration and the content of silence. The proportion of silence duration in spoof speech generated by textto-speech (TTS) algorithms is lower than that in bonafide speech. And the content of silence generated by different waveform generators varies compared to bonafide speech. Then the impact of silence on model prediction is explored. Even after retraining, the spoof speech generated by neural network based end-toend TTS algorithms suffers a significant rise in error rates when the silence is removed. To demonstrate the reasons for the impact of silence on CMs, the attention distribution of a CM is visualized through class activation mapping (CAM). Furthermore, the implementation and analysis of the experiments masking silence or non-silence demonstrates the significance of the proportion of silence duration for detecting TTS and the importance of silence content for detecting voice conversion (VC). Based on the experimental results, improving the robustness of CMs against unknown spoofing attacks by masking silence is also proposed. Finally, the attacks on anti-spoofing CMs through concatenating silence, and the mitigation of VAD and silence attack through low-pass filtering are introduced.

Index Terms—Anti-spoofing, content of silence, proportion fo silence duration, visual explanations, speech synthesis.

I. Introduction

ITH the development of deep learning, text-to-speech (TTS) [1], [2] and voice conversion (VC) [3] technologies have made significant improvements. Malicious use of spoof speech poses a huge threat to society. Attacking automatic speaker verification (ASV) systems with spoof speech generated by TTS and VC algorithms is defined as logical access (LA) attacks. To improve the performance of LA spoof speech detection countermeasures (CMs), several challenges have been successfully organized. The biennial ASVspoof Challenge [4]–[7] leads the way in speech anti-spoofing development and provides standard datasets containing a variety of TTS and VC algorithms. Unified evaluation metrics such as the equal error rate (EER) and the minimum normalized tandem detection cost function (min t-DCF) [8] are also proposed.

Manuscript received November 24, 2022; revised June 21, 2023; accepted August 03, 2023. Date of current version August 11, 2023. This work is partially supported by the National Key Research and Development Program of China (No. 2021YFC3320103). The associate editor coordinating the review of this manuscript and approving it for publication was Dr. Yu Tsao. (Corresponding author: Wenchao Wang and Pengyuan Zhang.)

The authors are with Key Laboratory of Speech Acoustics and Content Understanding, Institute of Acoustics, Chinese Academy of Sciences, Beijing 100190, China and also with University of Chinese Academy of Sciences, Beijing 100049, China (e-mail: {zhangyuxiang, lujingze, huahua, wangwenchao, zhangpengyuan}@hccl.ioa.ac.cn and li_zhuo@foxmail.com).

Based on these challenges, a large number of CMs with great performance have emerged.

Traditional anti-spoofing CMs can be divided into two parts: classifier and feature extraction. A popular category of classifiers is based on convolutional neural network (CNN), of which the residual neural network (ResNet) [9]–[11] and the light convolutional neural network (LCNN) [12]–[14] are commonly used. The input features of CNN based classifiers are two-dimensional features including short-time Fourier transform (STFT) spectrogram, constant Q transform (CQT) spectrogram, Mel-scale transform (MSTFT), as well as cepstral features such as constant Q cepstral coefficient (CQCC) [15] and linear frequency cepstral coefficient (LFCC) [16]. Recently, neural network (NN) classifiers that use raw audio as input features have emerged, such as RawNet2 [17], [18] and graph attention network based AASIST [19]. The state-of-the-art (SOTA) systems can reach an EER of around 1% [18], [19].

Although showing excellent performance on specific datasets, current spoof speech detection algorithms still suffer from some shortcomings, especially poor robustness and lack of interpretability. The latest challenges focused on improving the robustness of spoof speech detection systems. Due to interference from coding and transmission artifacts introduced by telecommunication systems and compression codecs, data from different domains make ASVspoof 2021 [7] more challenging. The Audio Deep synthesis Detection Challenge (ADD) [20] also considered realistic scenarios, including various real-world noises and background music effects, concatenating of fake segments with real speech, and new TTS and VC algorithms. Many methods for enhancing robustness, such as data augmentation [21] and adversarial training [22] [23] are applied to spoof speech detection. The latest self-supervised model effectively improves the robustness of CMs in complex scenarios. Systems using wav2vec 2.0 [24] gain a huge performance boost in ASVspoof 2021 Deepfake (DF) task [25], ADD low-quality fake audio detection [26] and partially fake audio detection [27] compared to systems with hand-crafted acoustic features.

In addition to the issues above, the impact of silence has overshadowed speech anti-spoofing. In the detection of replay attacks, non-speech has a significant impact in ASVspoof 2017 dataset [28], [29] and ASVspoof 2019 PA dataset [30]. While there was less research on silence in LA scenarios at that time, we found that silence had a significant impact on LA spoof speech detection [31]. Removing silence segments by voice activity detection (VAD), especially at the beginning and end of the speech, results in approximately doubling the EER of CMs. Although the impact of silence on anti-spoofing systems has gradually attracted the attention of researchers and has become a hidden track of ASVspoof 2021 Challenge [32], the reasons for this impact are still lacking in exploration. Recent

work [33], [34] finds that due to the uneven distribution of silence duration in the training and evaluation partitions of ASVspoof 2019 LA dataset, the systems trained are considered to be more concerned with silence than speech. Here we improve the silence duration to the proportion of silence duration and show that the impact of silence differs for different spoofing algorithms. There are also some efforts to explain the anti-spoofing systems [35], but the impact of silence on LA anti-spoofing systems and its reasons is essential to be explored in-depth.

In this paper, the impact of silence on speech anti-spoofing, especially on the detection of different spoofing algorithms, is explored in detail. First, the difference in the silence between bonafide and spoof speech is intuitively analyzed. On the one hand, for the speech generated by most TTS algorithms, the proportion of silence duration is significantly smaller than that of bonafide speech when silence segments are not processed. On the other hand, although the speech generated by VC algorithms and some TTS algorithms is similar to bonafide speech in the proportions of silence duration, there are differences in the content of silence generated by different waveform generators. Then the impact of silence on speech anti-spoofing is explored by comparing the detection capabilities of CMs before and after removing silence. The reasons for the difference in silence are analyzed from how silence is embedded in the bonafide or spoof speech. To further demonstrate the reasons for the impact of silence, the CM based on STFT and Squeezeand-Excitation ResNet (SENet) [36] is visually analyzed with class activation mapping (CAM) [37]. In addition, removing silence changes both the proportion of silence duration and the content of silence. So experiments with masking silence or non-silence are performed to analyze the impact of silence content. And improving the robustness of CMs in complex situations by masking the content of silence is proposed.

With a clear understanding of how and why silence impacts speech anti-spoofing systems, in turn, concatenating silence segments at the beginning and end of spoof speech can attack anti-spoofing systems. By comparing the attack results of different silence segments, it can also be found that the content of silence has a significant impact on CMs.

Last but not least, a method for mitigating VAD and silence attacks is also proposed. The low-frequency part can represent the pitch and fundamental frequency of speech. It can be assumed that the low-frequency part, together with interval silence, characterizes naturalistic information such as speech rhythm and prosody. And it is demonstrated that the EERs of anti-spoofing CMs can be reduced by low-pass filtering in the face of the test speech after VAD. Combining low-pass filtering speech and full-frequency silence can mitigate the performance degradation caused by silence attacks.

Overall, based on our previous work [31], this paper is further extended and makes the following contributions.

 The main reasons for the impact of silence on speech antispoofing are analyzed: On the one hand, speech generated by most TTS algorithms has a lower proportion of silence duration if the silence segments are not processed. On the other hand, the content of silence in spoof speech

- generated by different waveform generators is different from bonafide speech.
- The impact of silence and the two reasons are demonstrated through the experiments before and after VAD, as well as masking silence and non-silence. And a visualization analysis is conducted. Based on the impact of silence content, improving the robustness of CMs in complex scenarios by masking silence is proposed.
- Due to the difference in the proportion of silence duration, the silence at the beginning and end of speech is used to attack CMs. And the content of silence is demonstrated to be an important basis for detecting VC-generated spoof speech from another perspective.
- Mitigating the impact of VAD and silence attacks by lowpass filtering is proposed.

II. REASONS FOR THE IMPACT OF SILENCE

Several studies have demonstrated the impact of silence in both LA and PA spoof speech detection [28]–[33]. However, the reasons for the impact remain unexplained. In this section, the reasons for the impact of silence on the anti-spoofing systems are explained visually.

The analysis of the impact of silence and its causes is developed mainly based on ASVspoof 2019 LA dataset. ASVspoof 2019 LA dataset [38], which was released in ASVspoof 2019 Challenge [6], has contributed to the development of speech anti-spoofing. And there is still plenty of work done with this dataset today. Therefore, analyzing the impact of silence based on this dataset is convenient for comparison with other works. In addition, the dataset contains a rich set of spoofing algorithms, as well as nowadays commonly used spoofing algorithms, such as Tacotron2 [39] and WaveNet [40]. And the dataset has detailed algorithm descriptions. So it is possible to analyze the impact of silence and reasons on different algorithms. The acoustic models and waveform generators in ASVspoof 2019 LA dataset are summarized in Table I.

TABLE I
THE SUMMARY OF ASVSPOOF 2019 LA DATASET.

Algorithms	Acoustic and conversion model	Waveform generator
A01	AR RNN	WaveNet
A02	AR RNN	WORLD
A03	Feed-forward network	WORLD
A04	CART	Waveform concat.
A05	VAE	WORLD
A06	GMM-UBM	Spectral filtering
A07	RNN	WORLD + GAN
A08	AR RNN	Neural source filter
A09	RNN	Vocaine (SPSS)
A10	Tacotron2 (AR RNN + CNN)	WaveRNN
A11	Tacotron2 (AR RNN + CNN)	Griffin-Lim (SPSS)
A12	RNN	WaveNet
A13	Feed-forward network	Spectral filtering
A14	RNN	STRAIGHT (SPSS)
A15	RNN	WaveNet
A16	CART	Waveform concat.
A17	VAE	Waveform filtering
A18	Linear	MFCC vocoder
A19	GMM-UBM	Spectral filtering

A. The Proportion of Silence Duration

The uneven distribution of the duration of silence in ASVspoof 2019 LA dataset was visualized in [33]. However, due to the various lengths of speech, the simple statistics of the average length of silence cannot fully represent the distribution of silence. Therefore, the proportion of silence duration for each utterance is calculated. The proportion of silence is defined as the proportion of the silence frames compared to the total frames in an utterance and has been applied to speech emotion recognition [41]. The proportion of silence duration in an utterance can be calculated as:

$$P = N_s/N_t$$

where N_s is the number of frames categorized as silence and N_t is the total number of frames in the utterance. Each frame is categorized as silence or not by WebRTC VAD [42] with frame length of 10 ms.

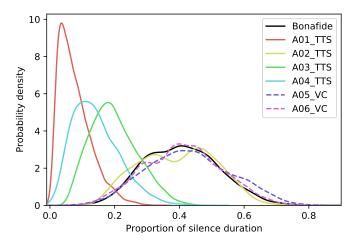


Fig. 1. Probability density plot of the proportion of silence duration for ASVspoof 2019 LA training and development set.

Figure 1 shows the probability density distribution of the proportion of silence duration for different algorithms in ASV spoof 2019 LA training and development partitions. Since the algorithms of both subsets are the same, the proportion of silence duration for both subsets is counted together. The distribution of the proportion of silence duration between spoof speech generated by the TTS algorithms and the bonafide speech differs significantly except A02. As shown in Figure 2, the difference in the distributions is more obvious in the evaluation dataset. For bonafide speech, the proportion of silence duration is approximately Gaussian distributed, with a mean value of about 0.4. The proportion of silence duration in the speech generated by TTS algorithms is significantly smaller and has a different distribution. In contrast, the distributions of the proportion of silence in the speech generated by VC algorithms are similar to that of bonafide speech in all subsets.

To demonstrate this difference through data, the proportion of silence duration is directly used as the scores to calculate EER. Although a similar approach is used in [32], the analysis of different algorithms is missing. The results in Figure 3 can more significantly reflect the difference in the proportion of silence duration between the TTS-generated speech and

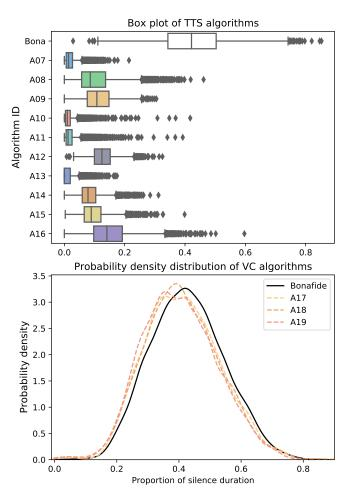


Fig. 2. Box plot of the proportion of silence duration for TTS algorithms, as well as probability density plot for VC algorithms in ASVspoof 2019 LA evaluation dataset.

the bonafide speech. Consistent with the distribution shown in the figures above, the proportion of silence duration has discrimination for A01, A03, and A04 in the development partition. And in the evaluation partition, the proportion of silence is effective in distinguishing all TTS algorithms.

The proportion of silence duration for bonafide speech may vary depending on factors such as recording equipment and data processing. And the proportion of silence duration for spoof speech may also vary with training data and text analysis algorithms. This leads to the possibility that the patterns in ASVspoof 2019 LA dataset may fail in other datasets. To validate the generalizability of this hypothesis, the distribution of the proportions of silence duration in ASVspoof 2015 [4] and fake audio detection dataset (FAD) [43] are counted and shown in Figure 4. In ASVspoof 2015, S3 and S4 are TTS algorithms based on hidden Markov model (HMM). S10 is a TTS algorithm implemented with the open-source MARY TTS system, which is similar to A04 and A16 in ASVspoof 2019 LA. The figure indicates that the proportion of silence duration of the speech generated by these three TTS algorithms is also lower compared to human speech. In FAD dataset, two TTS algorithms are implemented, based on Tacotron2 and FastSpeech. The proportion of silence duration of speech

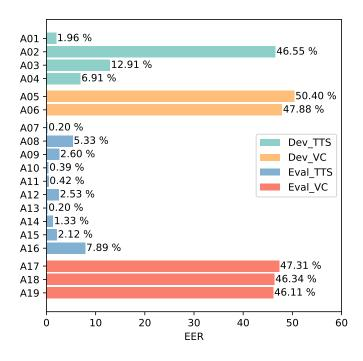


Fig. 3. Results in terms of EER for ASVspoof 2019 LA Dev and Eval datasets based on the portion of silence.

generated by FastSpeech is significantly smaller than bonafide speech. However, unlike A10 and A11 in ASVspoof 2019 LA, the proportion of silence duration of speech generated by Tacotron2 in FAD is similar to bonafide speech. It should be noted that the proportion of silence duration of bonafide speech in FAD dataset is lower than that in ASVspoof datasets. In general, the distribution of the proportion of silence duration of speech generated by TTS algorithms differs from that of bonafide speech. The proportion of silence duration of speech generated by TTS algorithms is smaller when the silence segments are not processed, and this is more prominent in ASVspoof 2019 LA. Exceptions may occur due to the process of data collection and algorithm implementation, such as A02 in ASVspoof 2019 and Tacotron in FAD.

The reason for the different proportion of silence duration can be inferred from the difference between the generation process of spoof speech and bonafide speech. The TTS systems usually consist of three parts: 1) Text analysis converts characters into phonemes or linguistic features; 2) Acoustic models generate acoustic features from linguistic features or characters/phonemes; 3) Vocoders generate waveform based on linguistic features or acoustic features [44]. All these parts lack the handling of silence, especially at the beginning and end. The acoustic models of TTS algorithms generate acoustic features based on text sequences and do not add silence between sentences. And in sentences, pauses are an important part of prosody [45], and are strongly related to the fillers, speaker, style, etc [46]. However, due to the rich variety of speech and text, it is difficult for current text analysis algorithms to model diverse and accurate pauses. In contrast, the bonafide speech is obtained by recording. And inevitably, the silence at the beginning and end is retained

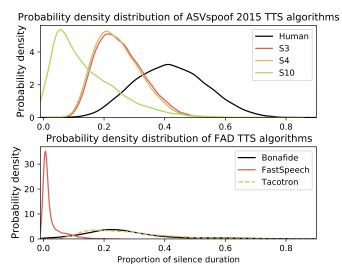


Fig. 4. Probability density plot in ASVspoof 2015 and FAD datasets.

during the recording process. There are also inevitable pauses during inspiration and respiration [45]. Thus bonafide speech contains a higher proportion of silence duration than speech generated by TTS or TTS_VC algorithms when the silence is not processed. Since the spoof speech generated by VC algorithms is based on bonafide speech, it also preserves a high proportion of silence duration.

B. The Content of Silence

For most TTS algorithms, the proportion of silence duration is significantly smaller. In contrast, for the spoof speech generated by VC algorithms, and some of TTS algorithms such as A02, the proportion of silence duration is similar to that of the bonafide speech. But silence still has an impact on the detection of these algorithms. So the proportion of silence duration may not be the only reason why silence has an impact on speech anti-spoofing. Also analyzed from the difference between the bonafide and spoof speech generation process, there are also differences in the content of silence. The content of the silence may include inspiration, swallowing, any laryngo-phonatory reflex or silent expiration [45], or breathing during the intervals of continuous speech [47]. The silence from the inevitable breathing during natural pronunciation is so informative that can even be used in speaker identification [48]. Acoustic models in TTS usually do not generate acoustic features or generate features that are strongly correlated with the training data at pauses. Due to the inevitable loss in the waveform generator, the generated waveform at the silence is also defective. These reasons lead to differences in the silence content of spoof speech and the highly random silence content of bonafide speech. For spoofing algorithms in ASV spoof 2019 LA dataset, the content of silence can be broadly classified into three types according to the waveform generator: WORLD [49] class, such as A02 and A05; other filtering based class, such as A06, A17, A19; and waveform concatenation class including A04 and A16.

As shown in Figure 5, the content of silence for all three classes of spoofing algorithms differs from that of the bonafide

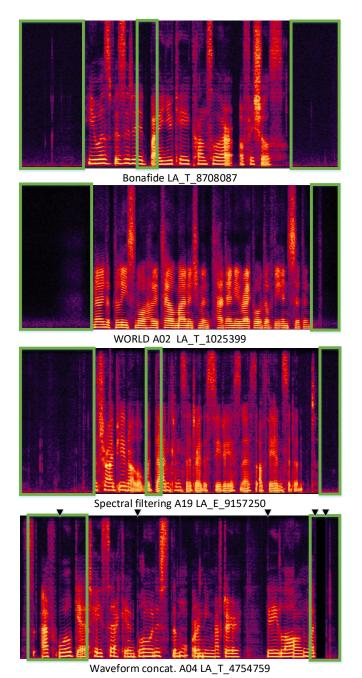


Fig. 5. Spectrogram differences in the content of silence due to different waveform generators.

speech. For speech generated by TTS based on WORLD, its silence content lacks white noise and the speech interval compared with bonafide speech. Even though white noise and breathing sounds are present in VC algorithms based on WORLD, there are no sounds associated with the vocalization process, such as lip contact. For the VC algorithms based on spectral filtering, the silence content is most similar to that of bonafide speech. Especially A06 and A19 only convert the voice frames detected by VAD and do not change the non-speech frames [38]. But there are still some differences, such as some vertical bands in the spectrogram that seem to be impulse noise, and the too-short interval. As for the

spoof speech generated by waveform concatenation, silence is missing at the beginning and end of the speech. Due to the signal discontinuity caused by the concatenating, there is spectral broadening across all frequencies at the possible concatenation points. Four possible concatenation points are marked with triangles in Figure 5.

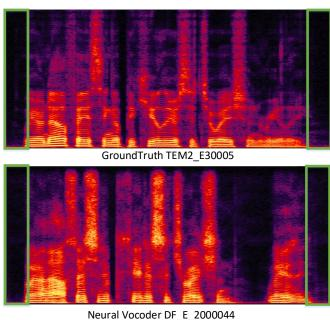


Fig. 6. Difference in the content of silence of a speech in VCC 2020 and ASVspoof 2021 DF.

To demonstrate the generalization of the content of silence, the comparison of a speech in Voice Conversion Challenge (VCC) 2020 [50] and ASVspoof 2021 DF [32] dataset is supplemented in Figure 6. The spoof speech is generated by a non-autoregressive neural vocoder. Even with the speech of the same content, the VC algorithm still generates speech with differences in the content of silence.

Collectively, the proportion of silence duration and the content of silence are the main differences between the bonafide and spoof speech. Silence becomes a *shortcut* [51] to NN-based CMs since it is easier to discriminate between bonafide and spoof speech in the training set through these differences in silence than by differences in non-silence. They are also the reasons why silence has a great impact on anti-spoofing CMs, as shown below. In order to learn the difference between bonafide and spoof speech in non-silence, more training data may be required [52].

III. SPOOFING COUNTERMEASURES

To fully analyze the decision basis across different CMs, this section describes three CMs implemented in this paper. Detailed descriptions of the evaluation metrics and datasets are also provided.

A. Features

Two acoustic features are used as input for CNN-based CMs, including low-frequency STFT spectrograms for SENet and LFCC fed into LCNN.

The STFT spectrogram is similar to the excellent system in ASVspoof 2019 [12], and is extracted with window length of 108 ms, hop length of 8.125 ms, and Fast Fourier Transform (FFT) points of 1,728. And the number of frames of the spectrogram features is fixed at 600. The shorter spectrograms are padded reflectively and the longer spectrograms are trimmed. The low-frequency features are demonstrated to have better robustness than the full spectrograms [31]. Features that pass through a finite impulse response (FIR) filter for data augmentation [14], [26] have similar ideas to our low frequency features. Therefore, only the spectrograms of the low frequency part below 4 kHz are used as input features.

As one of the baseline systems for ASVspoof 2021, the 60-dimensional LFCC feature is similar to [13] and is extracted with window length of 20 ms, hop length of 10 ms, FFT of 1024 points, a linearly spaced triangle filter bank of 20 channels and delta plus delta-delta coefficients. In addition, the maximum frequency of extracted FFT spectrograms is also 4 kHz. To be consistent with the SENet system, the duration of speech is fixed to 6 seconds by reflection padding or trimming before extracting features.

As in [19], the end-to-end CM AASIST directly feeds raw speech into SincNet [53] to extract features. The length of the input speech is 4 s. If the speech is shorter it will be padded by repetition. If the speech is longer, a segment of speech is selected from a random starting point.

B. Classifiers

Two CNN-based classifiers and one end-to-end classifier are implemented to explore the impact of silence.

The SENet is a combination of ResNet with the Squeeze and Excite (SE) block [36], which is one of the commonly used models for spoof speech detection. The SENet can assign weights to the features of different channels through attention, thereby enhancing features that are more important for antispoofing. The SENet implemented here is SENet34. The angular margin based softmax loss (A-softmax) [54] is used as the loss function. Adam [55] is adopted as the optimizer with $\beta_1 = 0.9$, $\beta_2 = 0.98$, $\epsilon = 10^{-9}$ and weight decay 10^{-4} .

The LCNN is the same as the baseline for ASVspoof 2021 [6], [13], with two Bi-LSTM layers added to the LCNN9 for pooling. A skip connection is added to the two Bi-LSTM layers. The size of the Bi-LSTM layers and the size of the LCNN output feature are both 128. The final fully connected layer projects the 128-dimensional embeddings to 2-dimensional outputs. The loss function and optimizer are the same as the SENet above.

The end-to-end anti-spoofing CM AASIST is the same as [19], where the encoder is based on six residual blocks. The graph attention layer and the graph pooling layer are similar to [18]. The graph attention layer uses heterogeneous attention mechanism and stack nodes to model artifacts across heterogeneous temporal and spectral domains. The max graph operation can improve the robustness of the end-to-end antispoofing system. The loss function is cross-entropy loss with weights of (0.1, 0.9) for spoof and bonafide classes. Adam optimizer with a learning rate of 10^{-4} and cosine annealing learning rate decay are utilized.

C. Dataset and Metrics

The training of models is based on the training set of ASVspoof 2019 LA database, whose spoof speech is generated by 6 different spoofing algorithms. The development partition contains the same algorithms as the training partition and is used for model selection and determining if the model is overfitting. The model with the lowest loss on the development set is selected as the model for evaluation. In evaluating of ASVspoof 2021 datasets, the models are trained with online data augmentation. The MUSAN [56] and RIRS_NOISES [57] datasets are used for data augmentation.

The evaluation data includes the evaluation partition of ASVspoof 2019 LA, ASVspoof 2021 LA, as well as ASVspoof 2021 DF datasets. The evaluation partition of ASVspoof 2019 LA includes 2 known algorithms (A16 and A19) and 11 unseen algorithms which are different from those in the training and development partitions. ASVspoof 2021 LA evaluation data includes speech over a variety of telephony systems, including Voice over IP (VoIP) and Public Switched Telephone Network (PSTN). The transfer of data across channels introduces nuisance variability that can arise in real-world application scenarios. The spoofing algorithms in the dataset are the same as ASVspoof 2019 LA evaluation partition. ASVspoof 2021 DF evaluation data is a collection of bonafide and spoof speech processed with different codecs typically used for media storage. The codec process creates distortion, which significantly lowers the performance of CMs. In addition, ASVspoof 2021 DF evaluation dataset contains spoofing attacks produced by more than 100 different spoofing algorithms. These factors make ASVspoof 2021 DF dataset close to the real scene, which is beneficial to evaluate the robustness of CMs.

The metric used here is EER, which is an evaluation metric used by both ASVspoof Challenge and ADD Challenge. EERs of different algorithms are also calculated and reported.

IV. EXPLORING THE IMPACT OF SILENCE

This section explores the impact of silence on the CMs. The performance differences of the three CMs described in Section III before and after silence removal are analyzed. Through experiments, it is demonstrated that even after retraining, current CMs cannot work effectively without silence. The reasons for the impact of silence on the CMs are also explored visually through CAM. The significance of the proportion of silence duration for detecting TTS and the importance of silence content for detecting VC is demonstrated by masking silence and non-silence. Based on this experiment, we propose masking silence to improve the robustness of CMs in the face of out-of-distribution data such as ASVspoof 2021 DF.

A. Impact of Silence on Model Prediction

It has been shown that silence, especially at the beginning and end of the speech, has a significant impact on CMs [31]–[34]. Even after retraining using data without silence, CMs still have difficulty detecting spoof speech without silence. In this section, the impact of silence on different spoofing attacks is analyzed by comparing the experimental results with

TABLE II

RESULTS IN TERMS OF EER/% FOR ALGORITHMS IN ASVSPOOF 2019 LA DEVELOPMENT (A01-A06) AND EVALUATION (A07-A19) SUBSETS UNDER DIFFERENT TRAINING AND PREDICTION CONFIGURATIONS. THE EER OF EACH SPOOF METHOD IS CALCULATED SEPARATELY.

Model	Conf	A01	A02	A03	A04	A05	A06	Dev	A07	A08	A09	A10	A11	A12	A13	A14	A15	A16	A17	A18	A19	Eval
	i	0.24	0.51	0.24	0.48	0.54	1.02	0.55	0.19	1.77	0.06	0.37	0.53	0.08	0.16	0.08	0.27	0.35	2.50	1.24	1.48	1.14
SENet	ii	21.3	3.30	7.97	29.2	5.49	3.06	14.8	31.8	18.1	9.64	44.1	54.9	31.2	21.9	13.5	28.1	23.7	7.55	9.91	5.07	25.5
	iii	3.22	1.10	1.53	6.99	1.34	3.06	3.26	27.8	20.4	3.06	35.0	42.5	16.9	3.93	11.1	29.6	6.96	2.97	2.38	4.46	20.1
	i	0.40	1.25	0.08	1.13	0.35	1.41	0.94	0.51	3.15	0.08	0.55	0.53	0.47	0.47	0.42	0.38	0.71	21.9	17.6	6.63	6.76
LCNN	ii	15.4	16.6	9.93	38.8	17.4	1.85	18.5	47.8	9.89	3.03	45.3	37.3	32.3	37.0	28.1	24.9	34.2	16.6	22.8	5.13	28.7
	iii	9.37	4.28	3.65	32.0	4.82	12.1	13.3	47.4	3.75	0.53	46.0	47.0	27.7	25.7	23.3	9.99	30.3	7.83	21.8	19.6	26.4
	i	0.24	0.16	0.11	0.62	0.40	0.94	0.47	0.91	0.38	0.04	1.24	0.45	0.87	0.14	0.20	0.67	0.95	1.69	4.56	0.67	1.59
AASIST	ii	4.04	0.03	0.11	12.2	1.34	4.20	5.45	45.2	1.34	0.67	51.3	23.2	45.9	13.9	9.14	37.5	12.4	5.49	9.18	2.71	23.8
	iii	0.24	0.11	0.11	3.65	0.48	1.13	1.34	38.0	0.34	0.10	45.6	33.8	35.8	6.58	7.69	22.3	4.78	1.87	4.78	1.14	21.0

or without silence during training and prediction. This leads to a preliminary demonstration of the reasons why silence has a significant impact on CMs.

The three training and prediction configurations in the experiment are as follows, with the same VAD implementation as in Section II:

- i. The training and prediction of models are done using unprocessed speech.
- ii. The models are trained using unprocessed speech, and prediction is done using speech without silence.
- iii. The models training and prediction are done using the speech cut out of the silence by VAD.

As shown in Table II, The performance of all models degrades dramatically when using speech without silence for prediction, regardless of whether the training was done with or without silence. By retraining models with speech without silence, the EERs of the predictions on the development set are significantly reduced. However, the models still struggle to effectively detect unknown spoofing attacks without silence in the evaluation partition.

Compared to the TTS algorithms (A01-A04, A07-A16), the VC algorithms (A05, A06, A17-A19) have less performance degradation under configuration ii and iii. An exception is the difficulty of detecting A06 and A19 algorithms in the LFCC-LCNN system under configuration iii. A possible explanation is that the LFCC feature is primarily concerned with spectral envelope information and may be more sensitive to speech silence connections. So removing the silence and then concatenating the speech further breaks the speech-silence connection within the speech, causing the LFCC features to fail to detect the speech generated by A06 and A19.

The VC algorithms are more difficult to detect under the condition that silence exists, while the TTS algorithms are more difficult to detect when silence is removed. This is consistent with the different proportions of silence duration shown in Section II. Among the TTS algorithms, A02, A03, A08, and A09 still have small EERs after removing silence. The common points between them [38] are that the acoustic models are based on an autoregressive structure, while the vocoders are source filter-based models, such as WORLD [49]. The source filter model introduces white noise as an aperiodic excitation signal for speech waveform generation [58], [59]. A probable explanation is that these aperiodic excitation signals introduce silence information and the proportion of silence duration is higher among the TTS algorithm, making the CMs

more focused on the non-silence part. The algorithm that is more impacted by silence in the development partition is the A04 based on waveform concatenating. A10 and A11 are algorithms with large performance degradation in the evaluated partitions. Both of them are based on Tacotron2 [39], which converts character sequences into Mel-spectrograms frame by frame through recurrent neural network (RNN). This end-to-end acoustic model is an advanced acoustic model [60] that generates high quality acoustic features and has a wide range of applications [61]. However, the features generated by this model lack silence at the beginning and end. As a result, CMs trained with unprocessed speech can detect such spoof speech by the duration of silence, whereas models trained on speech without silence are difficult to detect for these high quality unknown algorithms.

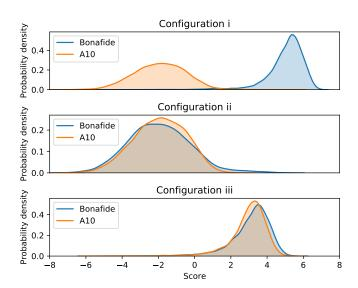


Fig. 7. AASIST scores distribution of the speech generated by the A10 algorithm and the bonafide speech under the three configurations.

Because A10 has the most severe performance degradation, the distribution of the scores of the A10-generated speech and the bonafide speech are shown in Figure 7. The scores are obtained through the AASIST system. When the threshold is set to zero, the false rejection rate for a bonafide speech is higher in configuration ii. However, the false acceptance ratio of the spoof speech generated by A10 is significantly higher for the model trained with speech without silence.

This indicates that the model trained with speech without VAD tends to classify the speech lacking silence as spoof speech. While the model trained with speech without silence has difficulty in classifying the spoof speech generated by unknown TTS algorithms.

TABLE III
THE EER/% FOR ASVSPOOF 2021 DF (DF) AND ASVSPOOF 2021 LA
(LA) PROGRESS AND EVALUATION DATASETS UNDER DIFFERENT
TRAINING AND PREDICTION CONFIGURATIONS.

Model	Configurations	Г	F	LA			
Model	Configurations	Prog	Eval	Prog	Eval		
	i	7.58	22.95	9.01	8.71		
SENet	ii	36.58	39.84	39.14	42.42		
	iii	28.35	30.89	26.49	28.31		
	i	6.71	22.46	6.62	6.89		
LCNN	ii	34.03	35.61	34.55	35.75		
	iii	30.24	33.23	31.75	32.96		
	i	3.71	16.92	8.65	7.52		
AASIST	ii	28.66	31.20	31.09	28.66		
	iii	25.64	27.88	26.13	27.66		

The impact of different silence configurations on ASVspoof 2021 datasets is similar to that on ASVspoof 2019 datasets as shown in Table III. Comparing the impact of different silence configurations, the worst performance is found for configuration ii, in which training and testing do not match. The SENet model is the most affected by silence, while AASIST is the most robust. The performance of the three models is improved by retraining models with speech without silence. But the improvements are not obvious, and the LCNN model shows the least improvement.

B. Exploring Silence through CAM

In order to visually analyze the reasons for the significant impact of silence on CMs, we visualized the CM based on the STFT spectrogram and SENet. The visualization analysis is performed by Grad-CAM [62], which derives the attention distribution of the trained model on the feature map from the gradient information.

According to the analysis in subsection IV-A, three spoofing algorithms of A09, A10, and A18 are used as examples for comparative analysis through CAM. The reasons why different TTS algorithms have different sensitivity to silence are analyzed through A09 and A10. The reasons why silence has a smaller impact on the VC algorithms are explained using A18. One speech from each of the three algorithms and bonafide speech is randomly selected. And the SENet model trained with configuration i and iii is used for prediction. Grad-CAMs show the difference in the region where the model focuses on before and after removing silence.

As shown in Figure.8, from top to bottom, heatmaps correspond bonafide speech LA_T_1563149, and spoof speech LA_E_1023808, LA_E_1002474, LA_E_1323026 generated by A09, A10, and A18. As shown on the left, the model trained with unprocessed speech is mainly concerned with the presence of silence at the beginning of speech when detecting the speech generated by TTS algorithms such as A09 and A10. Since silence exists at the beginning of both, the distinction between the bonafide speech and the spoof

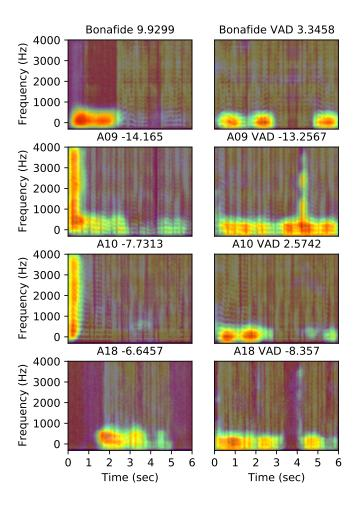


Fig. 8. CAM heatmaps for bonafide speech and spoof speech generated by different algorithms. Left represents the attention distribution in configuration i, and the right represents the attention distribution in configuration iii. The names of algorithms are followed by the scores of the model prediction.

speech generated by VC algorithms is mainly based on the spectrogram of frequency below 1 kHz in the non-silence part. For the model trained with speech without silence, the model still mainly focuses on low frequency spectrograms below 1 kHz. However, the remaining silence in the middle of the speech attracts attention from the model for the speech generated by A09. Therefore, the detection error rate of A09 is lower than that of A10 algorithm without silence at all.

While for VC algorithms such as A18, the attention of the model trained without silence is distributed over the remaining silence, especially at the onset boundaries of speech. Although VC algorithms retain the proportion of silence duration, the algorithms, except A06 and A19, do not exclude the silence during the conversion. This results in their silence being different from bonafide speech. Because A06 and A19 do not change the non-speech frames [38], most of the silence is the same as bonafide speech. But there are still differences as shown in Figure 5. Therefore the model trained with the speech after VAD still pays attention to the remaining silence. In addition, due to the similarity of silence, the model mainly detects VC spoof speech through the non-

silence low-frequency spectrograms similar to configuration i. So its performance degradation is relatively small compared to detecting TTS spoof speech.

C. Enhancing Robustness by Masking Silence

As shown in Section II, without additional processing of silence, the proportion of silence duration is an important gap between speech generated by some TTS algorithms and bonafide speech. While the spoof speech generated by different waveform generators also differs from the bonafide speech in terms of the content of silence. In the CAM-based visual analysis, even if the silence in the speech is removed through VAD, the model still pays attention to the remaining silence. The second and last heatmap on the right of Figure. 8 shows that the model assigns attention to the full band of the spectrograms at the remaining silence. To more convincingly demonstrate the focus of the model on remaining silence, an experiment is conducted with the window lengths of the VAD algorithm set to 10ms, 20ms, and 30ms respectively. The larger the window length the lower the time domain resolution of the VAD and the more silence that remains. The results of the experiment are shown in Table IV.

TABLE IV THE EER/% WITH DIFFERENT VAD WINDOW LENGTHS ON ASVSPOOF 2019 LA DEVELOPMENT (DEV) AND EVALUATION (EVAL) DATASETS.

Window lengths	SE	Net	LC	NN	AA	SIST
window lengths	Dev	Eval	Dev	Eval	Dev	Eval
VAD 10ms	3.26	20.11	13.30	26.39	1.34	20.96
VAD 20ms	2.47	14.07	8.56	24.06	1.45	21.17
VAD 30ms	2.87	8.73	6.87	23.12	1.25	17.54

Experimental results show that the EERs of all systems tend to decrease with increasing VAD algorithm window length and increasing remaining silence. This indicates that the anti-spoofing models are concerned about remaining silence. Combined with the analysis of the content of silence in Section II, we hypothesize that silence can be utilized to detect spoof speech. Even though only silence remains, CMs still have the ability to detect spoof speech.

There are three configurations as follows:

- After the silence frames are determined by VAD, the speech frames can be masked (Speech-mask), and only the duration, position and content of silence can be retained. In this way, it is possible to detect whether the spoof speech can be detected only by silence.
- Conversely, the silence frames are masked by zero (Silmask). Silmask preserves the duration and position of silence and removes the content of silence to explore the impact of the content of silence on CMs.
- 3. The models training and prediction are done using the unprocessed speech.

The experimental results are shown in Table V. TTS-generated spoof speech can be effectively detected using nothing but silence in configuration 1, even when the speech is masked. The content of silence also contributes to the detection of VC speech compared to using only the proportion of silence duration. The comparison of the experimental results between

configuration 2 and 3 provides a more direct understanding of the role played by the content of silence in CMs. After masking the silence, the EER of the SENet model increases by more than 4x and 2x on the development and evaluation partitions, respectively. While the EER of AASIST is increased by 51% and 57%, respectively. The lack of the content of silence mainly leads to a decrease in the detection of spoof speech generated by VC algorithms. As analyzed above, most VC algorithms change the content of silence.

The content of silence is proved to be an important basis for CMs. The SENet and AASIST perform worse when silence is masked, especially when detecting spoof speech generated by VC algorithms. However, the EER of the LCNN model on the evaluation partition is relatively decreased by 31%. The Sil-mask can improve the performance of the LCNN on evaluating partitions, especially for unknown algorithms such as A08 and A17. This is because LCNN models with lower robustness have trouble concentrating on the details of features. On the one hand, the model can still detect spoof speech produced by TTS algorithms after masking silence depending on the proportion of silence duration. To identify spoof speech generated by VC algorithms, on the other hand, the model can pay more attention to the non-silence parts of speech. Therefore, we argue that the model may overfit the silence in the training set because the silence parts are constrained by the generation methods inside the dataset. And training models using speech with silence masked can improve the robustness of models with a poor performance against unknown algorithms.

The results on ASVspoof 2021 DF and LA evaluation datasets are shown in Table VI. All three CMs generalize poorly to ASVspoof 2021 DF dataset due to the large differences between the training and evaluation datasets. Thus the performance of the three CMs is improved by silence masking. The EERs of the three systems on ASVspoof 2021 DF evaluation set are relatively reduced by 3.5%, 9.1%, and 5.1%. However, the distribution of ASVspoof 2021 LA dataset is relatively similar to the training set. So the LCNN and AASIST show a slight decrease in performance, with relative increases of 4.8% and 4.9% in EER, respectively. But the EER of the SENet model is still decreased by 9.0% relatively after masking silence.

To further demonstrate the effectiveness of masking silence, we conduct cross-dataset experiments on ASVspoof 2015 [4]. The models are trained using ASVspoof 2019 LA training set and evaluated on ASVspoof 2015 development (15 Dev) and evaluation (15 Eval) datasets. Table VII (a) demonstrates that masking silence effectively improves the cross-dataset performance of SENet and LCNN. For AASIST, the performance is also improved on 15 Dev, while there is almost no change on 15 Eval. The method is also applied in the STFT-LCNN system submitted to ADD 2023 Challenge [63] Track 1.2. Track 1.2 of ADD 2023 has two rounds of evaluation and required participants to detect fake speech, specifically the speech generated by other participants. Table VII (b) indicates that masking silence is still effective on datasets other than ASV spoof and improves the performance by 26% and 18% in the first and second rounds of evaluation, respectively.

TABLE V

RESULTS IN TERMS OF EER/% FOR ALGORITHMS IN ASVSPOOF 2019 LA DEV AND EVAL DATASETS WITH DIFFERENT MASKED FEATURES. THE PROPORTION REPRESENTS THE PROPORTION OF SILENCE DURATION IN SECTION II.

Model	Sil	A01	A02	A03	A04	A05	A06	Dev	A07	A08	A09	A10	A11	A12	A13	A14	A15	A16	A17	A18	A19	Eval
Proportion	-	1.96	46.6	12.9	6.91	50.4	47.9	31.68	0.20	5.33	2.60	0.39	0.42	2.53	0.20	1.33	2.12	7.89	47.3	46.3	46.1	18.2
	1	1.18	1.05	1.05	2.35	1.37	6.05	2.98	0.51	3.91	0.41	0.65	0.55	0.55	0.86	0.63	1.28	1.75	19.8	6.22	12.8	6.24
SENet	2	2.28	2.71	2.28	2.67	3.18	3.61	2.83	0.59	6.15	0.19	0.81	0.96	0.90	0.57	0.55	0.68	0.90	5.66	5.15	9.60	3.44
	3	0.24	0.51	0.24	0.48	0.54	1.02	0.55	0.19	1.77	0.06	0.37	0.53	0.08	0.16	0.08	0.27	0.35	2.50	1.24	1.48	1.14
	1	5.89	0.11	2.71	17.5	1.15	26.8	12.8	4.36	17.7	2.99	4.50	3.66	6.86	3.62	6.24	7.91	12.3	40.5	37.5	42.3	18.5
LCNN	2	0.48	1.42	0.19	0.99	0.91	1.34	1.02	0.88	0.99 ↓	0.02 ↓	0.95	0.95	0.83	0.75	0.77	0.63	1.24	6.33 ↓	20.0	6.68	4.66 ↓
	3	0.40	1.25	0.08	1.13	0.35	1.41	0.94	0.51	3.15	0.08	0.55	0.53	0.47	0.47	0.42	0.38	0.71	21.9	17.6	6.63	6.76
	1	0.11	0.00	0.03	0.24	0.00	0.24	0.15	1.97	12.8	0.45	4.23	4.25	1.77	0.79	4.70	11.2	5.45	45.3	7.20	14.4	11.2
AASIST	2	0.24	0.16	0.13	0.82	0.30	1.64	0.71	1.18	1.16	0.02	1.18	0.31	1.22	0.11	0.53	1.20	1.63	3.17	7.43	1.02	2.50
	3	0.24	0.16	0.11	0.62	0.40	0.94	0.47	0.91	0.38	0.04	1.24	0.45	0.87	0.14	0.20	0.67	0.95	1.69	4.56	0.67	1.59

TABLE VI EER/% FOR ASVSPOOF 2021 DF (DF) AND ASVSPOOF 2021 LA (LA) PROGRESS AND EVALUATION DATASETS BASED ON SILENCE MASKING.

Model	Silence mask or not	Ι)F	LA			
Model	Shence mask of not	Prog	Eval	Prog	Eval		
SENet	Sil-mask	6.54	22.14	7.52	7.93		
SENCE	Unprocessed	7.58	22.95	9.01	8.71		
LCNN	Sil-mask	5.44	20.41	6.97	7.22		
LUNIN	Unprocessed	6.71	22.46	6.62	6.89		
AASIST	Sil-mask	3.61	16.06	9.61	7.89		
AASIST	Unprocessed	3.71	16.92	8.65	7.52		

Model	Silence mask or not	15 Dev	15 Eval
SENet	Sil-mask	12.12	13.15
SENCE	Unprocessed	35.49	45.09
LCNN	Sil-mask	18.88	14.42
LCNN	Unprocessed	21.04	15.13
AASIST	Sil-mask	2.40	2.02
AASIST	Unprocessed	3.60	1.99

(a) EER/% of experiments on ASVspoof 2015.

Model	Silence mask or not	Round 1	Round 2
LCNN	Sil-mask	20.23	17.69
LCNN	Unprocessed	27.31	21.58

(b) EER/% on ADD 2023 Track 1.2.

V. ATTACKING COUNTERMEASURES WITH SILENCE

The proportion of silence duration and content of silence are important bases for NN-based CMs to detect spoof speech as shown in Section II and IV. On the one hand, although the general speech systems remove the silence through VAD, the performance of most current CMs detecting speech after removing silence will deteriorate [32]. So silence attacks are currently easy to implement and difficult to defend against. On the other hand, silence attacks can effectively improve the success rate of spoof speech against detection systems, such as the top two of ADD 2022 track 3.1 [23], [64]. As spoof speech generation and detection continue to evolve, generation and countermeasures of silence are issues that need to be addressed. In this section, three types of attacks against speech anti-spoofing CMs are proposed and their attack performance is compared. Only spoof speech is concatenated with silence for two reasons. First of all, the attacker should only deal with spoof speech, and it is debatable whether the post-processed bonafide speech is still bonafide speech. Secondly, the bonafide

speech is not changed, so only the changes in spoof speech cause changes in EERs. This is convenient for comparison and analysis of the experimental results.

A. Attacking Countermeasures with Bonafide Silence

Bonafide silence segments are obtained from the bonafide speech in ASVspoof 2019 LA training set. The VAD is applied to the bonafide speech, and then the first and last segments of silence are saved separately. For a spoof speech, two segments of silence at the beginning and end are randomly selected and concatenated at the beginning and end of the spoof speech. The concatenated spoof speech is saved for evaluation in order to ensure that the experimental results of different CMs are comparable. The spoof speech in ASVspoof 2019 LA development and evaluation partitions, as well as ASVspoof 2021 LA and DF datasets is concatenated with silence segments. Three systems trained with unprocessed speech are attacked.

TABLE VIII EER/% of attacking CMs with bonafide silence.

		2010	\ T A	202	DE	2021	T A
Model	Setting	2019			l DF		LA
Model	Setting	Dev	Eval	Prog	Eval	Prog	Eval
	Original	0.55	1.14	7.58	22.95	9.01	8.71
SENet	Attack	13.96	23.05	44.97	72.67	47.97	58.93
	Change	13.41	21.91	37.39	49.72	38.96	50.22
	Original	0.94	6.76	6.71	22.46	6.62	6.89
LCNN	Attack	9.89	25.37	36.30	52.73	37.23	36.72
	Change	8.95	18.61	29.59	30.27	30.61	29.83
	Original	0.47	1.59	3.71	16.92	8.65	7.52
AASIST	Attack	4.63	15.88	22.76	38.41	26.05	26.55
	Change	4.16	14.29	19.05	21.49	17.40	19.03

Table VIII shows the results obtained by attacking the antispoofing systems with bonafide silence. 'Original' represents the unattacked results in Table V and Table VI, 'Attack' denotes the results of attacked systems, and 'Change' refers to the difference between EER after and before the attack. The EERs with the largest and smallest changes in each of the three evaluation datasets are bolded. Since only the spoof speech is manipulated, the increase of EER is mainly due to the false acceptance of spoof speech. The EERs are greatly increased by the attack based on concatenating bonafide silence across all CMs and datasets. Among all datasets, the 19 LA datasets are relatively less affected. Although the EER of the 21 LA dataset is about 10% lower than the 21 DF dataset, the increase in EER

caused by the bonafide silence attack is similar. Comparing the impact of bonafide silence attack on different CMs, the AASIST suffers the smallest impact with a maximum increase in EER of 21%. The SENet is the most vulnerable to bonafide silence attack, with up to 50% increase in EER. Combined with the results in Table II, the AASIST is the most robust to the impact of silence. On the one hand, the performance of NN and the ability to fit data improves with the increasing number of parameters [65]. And the robustness decreases with the increase of the width and depth of the over-parameterized network [66]. On the other hand, according to the experimental results, the larger the parameters of the models [19], the higher the EER after being attacked by bonafide silence. Therefore, one possible reason is that the AASIST model has the smallest number of parameters. In addition, as the training method of AASIST selects segments from random points instead of from the starting point, the frequency of silence occurrences during training is reduced and the robustness is improved. The amount of parameters of the LCNN model is between the two, so its robustness to bonafide silence attack is also moderate. In contrast, the SENet model has a large number of parameters. And its input features are STFT spectrograms, which are the largest among the three models. So the SENet trained with unprocessed speech has the best performance in 19 LA datasets, but its robustness against silence is poor.

B. Attacking Countermeasures with Spoof Silence

The implementation of the attack with spoof silence is similar to the bonafide silence attack, except that the silence segments are from spoof speech. According to the distribution of silence duration in spoof speech, the silence segments mainly come from VC-generated spoof speech.

TABLE IX EER/% of attacking CMs with spoof silence.

	Setting	201	9 LA	2021	DF	2021 LA			
Wiodei	Setting	Dev	Eval	Prog	Eval	Prog	Eval		
	Original	0.55	1.14	7.58	22.95	9.01	8.71		
SENet	Attack	1.88	2.65	10.56	38.29	16.71	16.37		
	Change	1.33	1.51	2.98	15.34	7.70	7.66		
	Original	0.94	6.76	6.71	22.46	6.62	6.89		
LCNN	Attack	1.69	5.14	11.45	22.99	7.04	7.07		
	Change	0.75	-1.62	4.74	0.53	0.42	0.18		
	Original	0.47	1.59	3.71	16.92	8.65	7.52		
AASIST	Attack	3.18	10.13	16.16	32.65	19.93	18.89		
	Change	2.71	8.54	12.45	15.73	11.28	11.37		

Table IX shows the results obtained by attacking the CMs with spoof silence. The EERs with the largest and smallest changes in each of the three evaluation datasets are bolded. In general, the impact of the spoof silence attack on different datasets is similar to that of the bonafide silence attack, but the increase of EER is lower. The 21 DF is still the most impacted, with the greatest increase in EER by 15.73%. However, the impact of different attacks on different CMs varies significantly. The AASIST becomes the most vulnerable CM to the attack with spoof silence, while the LCNN is hardly affected. On the 19 LA evaluation partition, the EER of the LCNN system is even reduced by 1.62%.

In order to explore the reasons for the changes in EER, the impacts of the two attack methods on different spoofing algorithms are shown in Table X. The EERs of all CMs and spoofing algorithms increase when bonafide silence is concatenated. This suggests that the CMs pay attention to the silence part of speech. The impact of concatenating spoof silence is more complex. The impact on the AASIST-based CM is similar to that of concatenating bonafide silence. However, concatenating spoof silence increases the EERs of TTS algorithms for SENet and LCNN while decreasing the EERs of VC algorithms. CNN-based LCNN and SENet have two-dimensional input features with stronger discrimination ability. Consequently, the detection of TTS algorithms and VC algorithms is affected differently by spoof silence attacks. For the spoof speech generated by TTS algorithms without silence, any type of silence attack can significantly improve the detection EER of CMs. As for the spoof speech generated by VC algorithms, Section II and Subsection IV-C indicate that the content of silence is an effective basis for discrimination. The experimental results here demonstrate from another perspective that the CMs with two-dimensional inputs can identify the artifacts in the silence part of spoof speech generated by VC algorithms. Since the spoof silence mainly comes from the known spoof speech generated by VC algorithms, the artifacts of the spoof silence are enhanced after concatenating the spoof silence at the beginning and end of the VC spoof speech. And the LCNN and SENet can correct the judgment results of a part of spoof speech generated by VC algorithms, especially A17 which does not change silence.

C. Attacking Countermeasures with White Noise

The two attacks mentioned above require silence data and are probably slightly difficult to implement. Therefore, an attack with white noise, which is easier to implement is proposed. Since the average signal-to-noise ratio (SNR) of the speech in ASVspoof 2019 training set is about 40 dB, two segments of white noise with an SNR of 40 dB are concatenated at the beginning and end of the spoof speech. Because the average duration of silence in bonafide speech is about 2/5 of the whole speech, the length of each segment of silence is evenly distributed in (0,0.4*T) where T is the duration of the whole speech.

The experimental results are shown in Table XI, the EERs with the largest changes in each of the three evaluation datasets are bolded. Compared with the results in Table VIII and Table IX, white noise attacks result in an increase in EER that is more than attacks with spoof silence and less than attacks that use bonafide silence. The 21 DF suffers the greatest impact while the 19 LA suffers the least. According to the results in Table X, although the white noise attack can also increase the EERs of TTS algorithms, the value is lower since it differs from bonafide silence. White noise, however, is analogous to bonafide silence rather than spoof silence processed by spoofing algorithms. Thus for SENet and LCNN, the EER increase of TTS algorithms caused by white noise is greater than spoof silence, while the EER reduction of VC algorithms is lower. The AASIST is the most vulnerable system to white

TABLE X
EER/% RESULTS FOR ALGORITHMS IN ASVSPOOF 2019 LA DATASETS USING UNPROCESSED SPEECH (NONE), CONCATENATING BONAFIDE SILENCE ATTACKING (BONA), CONCATENATING SPOOF SILENCE ATTACKING (SPOOF) AND CONCATENATING WHITE NOISE ATTACKING (WHITE).

Model	Attack	A01	A02	A03	A04	A05	A06	Dev	A07	A08	A09	A10	A11	A12	A13	A14	A15	A16	A17	A18	A19	Eval
	None	0.24	0.51	0.24	0.48	0.54	1.02	0.55	0.19	1.77	0.06	0.37	0.53	0.08	0.16	0.08	0.27	0.35	2.50	1.24	1.48	1.14
SENet	Bona	23.7	4.39	10.4	23.1	3.06	3.45	14.0	35.5	30.3	9.81	37.9	39.2	18.3	13.4	18.6	31.8	19.1	5.80	3.75	3.40	23.1
SENCE	Spoof	3.06	0.54	1.34	3.14	0.51 ↓	0.02 ↓	1.88	3.97	3.40	1.02	3.97	4.72	2.16	1.40	2.26	3.82	2.34	1.45 ↓	0.81 ↓	0.90 ↓	2.65
	White	2.94	0.32	0.83	4.31	0.43 ↓	0.70 ↓	2.67	3.54	2.22	0.90	4.24	4.78	2.62	1.39	1.83	3.40	2.56	1.20 ↓	0.61 ↓	0.71 ↓	2.90
	None	0.40	1.25	0.08	1.13	0.35	1.41	0.94	0.51	3.15	0.08	0.55	0.53	0.47	0.47	0.42	0.38	0.71	21.9	17.6	6.63	6.76
LCNN	Bona	16.0	6.08	3.72	22.7	3.89	2.51	9.89	41.7	15.1	2.49	41.8	35.9	12.1	30.2	27.4	21.2	22.0	27.2	24.5	9.40	25.4
LCININ	Spoof	2.62	1.49	0.94	3.45	0.83 ↓	0.94 ↓	1.69	5.31	3.06	0.45	5.70	5.06	1.87	4.13	4.25	3.68	3.24	10.4 ↓	9.07 ↓	3.72 ↓	5.14
	White	3.45	2.57	1.92	10.6	1.57	1.85	4.23	13.4	5.06	1.24	12.8	11.3	6.25	8.31	7.29	6.01	9.26	14.7 ↓	11.7 ↓	5.44 ↓	9.30
	None	0.24	0.16	0.11	0.62	0.40	0.94	0.47	0.91	0.38	0.04	1.24	0.45	0.87	0.14	0.20	0.67	0.95	1.69	4.56	0.67	1.59
AASIST	Bona	2.47	0.48	1.05	13.4	1.05	1.45	4.63	27.5	1.91	0.55	36.4	10.9	33.5	7.00	6.51	21.39	13.6	2.44	5.76	2.26	15.9
AASIST	Spoof	1.61	0.27	0.59	8.75	0.83	1.29	3.18	17.2	0.96	0.33	23.3	5.97	21.8	4.91	3.46	13.2	9.30	2.32	5.19	1.87	10.1
	White	1.37	1.02	0.48	10.8	1.80	2.00	3.92	20.0	0.95	0.20	26.7	6.73	28.2	4.58	3.54	17.5	11.4	2.32	5.23	2.36	12.6

TABLE XI EER/% of attacking CMs with white noise.

Model	Setting	201	9 LA	2021	DF	2021 LA			
Model	Setting	Dev	Eval	Prog	Eval	Prog	Eval		
	Original	0.55	1.14	7.58	22.95	9.01	8.71		
SENet	Attack	2.67	2.90	12.17	45.60	21.71	20.60		
	Change	2.12	1.76	4.59	22.65	12.70	11.89		
	Original	0.94	6.76	6.71	22.46	6.62	6.89		
LCNN	Attack	4.23	9.30	18.12	45.52	13.13	13.01		
	Change	3.29	2.54	11.41	23.06	6.51	6.12		
	Original	0.47	1.59	3.71	16.92	8.65	7.52		
AASIST	Attack	3.92	12.59	18.03	36.47	22.18	21.32		
	Change	3.45	11.00	14.32	19.55	13.53	13.80		

noise attack. The EERs of all algorithms are also increased, but the value is between the increases caused by the bonafide silence attack and spoof silence attack.

In summary, the spoof speech detection systems can be attacked by concatenating silence at the beginning and end of the spoof speech, specifically to increase the confusion of the unidentified TTS spoofing algorithms.

VI. MITIGATE THE IMPACT OF SILENCE

Recently there is work related to enhancing the robustness of CMs to VAD, such as low-pass filtering and bandwidth extension [67] and pre-trained model [68]. However, these methods are complex and there is still a lack of methods against the silence attacks. It is demonstrated that the spectrogram in low-frequency part below 4 kHz has better performance and robustness than the spectrogram in fullfrequency in our previous work [31]. Moreover, the CAMs in Figure 8 show that the SENet-based CM mainly concentrates on spectrograms below 1 kHz. Similarly, the champion of ASVspoof 2021 LA and DF tasks used a low-pass filter to improve robustness, but with a cutoff frequency of 3.4 kHz [14]. The speech below 1 kHz mainly describes information such as fundamental frequency (F0), lower formant, and pitch. The low-frequency information can improve the performance of speech recognition [69], [70], and enhance the F0 and amplitude envelope representations of vocoders [71], [72]. Pitch and F0 are also important indicators to examine the performance of TTS and VC algorithms [73], [74]. Therefore, the performance and robustness of low-frequency information below 1 kHz in speech anti-spoofing are explored in this section. The experimental results show that using only low-frequency information can effectively improve the robustness of CMs against VAD and silence attacks.

A. Mitigate the Impact of VAD

Many speech signal processing systems remove the silence by VAD before feeding the speech. But current spoof speech detection systems have poor performance after VAD. So mitigating the impact of VAD is important for the practical application of CMs. According to the results in Section IV, the model trained with speech without silence can get better performance in the face of the test speech after VAD. So speech filtered by a low-pass filter with a cutoff frequency of 1 kHz similar to [14] is used to train the CMs. The low-pass filter is obtained through the 8th-order Butterworth filter. The filtered speech waveform and spectrogram are shown in Figure 9. For the waveform, the high-frequency details such as those inside the red box are lost after filtering. And for the spectrogram, the high-frequency part is blurred and only the details below the cutoff frequency are retained.

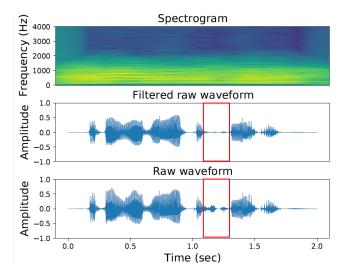


Fig. 9. The waveforms of speech before and after being filtered, as well as the spectrogram feature of filtered speech.

The speech after filtering and VAD is used to retrain the three CMs in Section III. Their performance in detecting spoof

speech without silence is evaluated as shown in table XII. The smallest EERs for the three evaluation datasets and the most reduced EERs for the three models are bolded separately. The robustness of the CMs to spoof speech without silence, especially the spoof speech generated by unknown algorithms, can be effectively improved by training and testing with the speech below 1 kHz obtained by low-pass filtering. Compared with unfiltered speech, the EERs are reduced by about 2% to 9% on 19 LA evaluation partition, as well as 21 LA and 21 DF datasets containing unknown spoofing algorithms and channel interference outside the training set. However, there is an increase in EER for 19 LA development partition containing known spoofing algorithms. Among the three CMs, the AASIST still has the best performance.

TABLE XII
EER% OBTAINED FROM SPEECH AFTER LOW-PASS FILTERING AND VAD,
AND THE CHANGE OF EER COMPARED WITH THE RESULTS OBTAINED BY
SPEECH AFTER VAD IN TABLES II AND TABLE III.

Model	Setting	2019 LA		2021 DF		2021 LA	
		Dev	Eval	Prog	Eval	Prog	Eval
SENet	VAD	3.26	20.11	28.35	30.89	26.49	28.31
	Filtered	6.04	18.14	21.27	25.73	24.28	24.95
	Change	2.78	-1.97	-7.08	-5.16	-2.21	-3.36
LCNN	VAD	13.30	26.39	30.24	33.23	31.75	32.96
	Filtered	10.20	23.34	21.15	28.88	24.46	24.25
	Change	-3.10	-3.05	-9.09	-4.35	-7.29	-8.71
AASIST	VAD	1.13	21.0	25.64	27.88	26.13	27.66
AASIST	Filtered	2.47	18.93	18.74	19.23	23.57	21.59
	Change	1.13	-2.03	-6.90	-8.65	-2.56	-6.07

B. Mitigate the Impact of Silence Attacks

In order to confront different types of silence attacks, a method of speech anti-spoofing fusing the results by silence and speech separately is proposed. The silence frames and speech frames are first distinguished by the VAD algorithm. Then two spoof speech detection models are trained using full-band silence and 1 kHz low-pass filtered speech respectively. Finally, the scores of the two systems are fused in equal proportions to obtain the final decision. The experimental results of the proposed method on different datasets for silence attacks are as follows and the smallest EERs for the three evaluation datasets and the most reduced EERs for the three models are bolded separately:

As shown in Table XIII(a), detecting spoof speech with full-band silence and low-frequency speech respectively can mitigate the impact of the bonafide silence attack. The EERs decrease in almost all cases except for the LCNN system on 19 LA datasets, as well as the AASIST on 21 LA datasets. The robustness of the SENet against bonafide silence attacks has been greatly improved.

In contrast, for the attack with spoof silence and white noise, the proposed method has uneven mitigation effects on different datasets and systems, as shown in Table XIII (b) and (c). The possible causes are that the content of silence is an important judgment basis for CMs, and silence attacks are only performed on spoof speech. As a result, the more discriminative SENet and AASIST effectively defended against these two silence attacks on 19 LA and 21 DF datasets.

TABLE XIII

EER% OBTAINED FROM THE PROPOSED METHOD AND THE CHANGE OF EER COMPARED WITH THE RESULTS OBTAINED BY ATTACKING THE SYSTEM WITH BONAFIDE SILENCE IN TABLE VIII, SPOOF SILENCE IN TABLE IX AND WHITE NOISE IN TABLE XI.

Model	Setting	2019 LA		2021 DF		2021 LA	
		Dev	Eval	Prog	Eval	Prog	Eval
SENet	Attack	13.96	23.05	44.97	72.67	47.97	58.93
	Mitigated	2.62	16.04	25.03	29.01	28.94	29.45
	Change	-11.34	-7.01	-19.94	-43.66	-19.03	-29.48
LCNN	Attack	9.89	25.37	36.30	52.73	37.23	36.72
	Mitigated	14.63	29.37	26.70	35.82	24.63	25.22
	Change	4.74	4.00	-9.60	-16.91	-12.60	-11.50
AASIST	Attack	4.63	15.88	22.76	38.41	26.05	26.55
	Mitigated	1.57	15.69	18.22	36.01	30.43	32.62
	Change	-3.06	-0.19	-4.54	-2.40	4.38	6.07

(a) Mitigate bonafide silence attacks.

Model		2019 LA		2021 DF		2021 LA	
	Setting	Dev	Eval	Prog	Eval	Prog	Eval
SENet	Attack	1.88	2.65	10.56	38.29	16.71	16.37
	Mitigated	0.04	1.33	17.39	22.62	20.83	22.03
	Change	-1.84	-1.32	6.83	-15.67	4.12	5.66
LCNN	Attack	1.69	5.14	11.45	22.99	7.04	7.07
	Mitigated	3.96	8.66	12.88	19.61	8.77	9.21
	Change	2.27	3.52	1.43	-3.38	1.73	2.14
AASIST	Attack	3.18	10.13	16.16	32.65	19.93	18.89
	Mitigated	0.01	0.99	1.42	10.95	15.51	20.48
	Change	-3.17	-9.14	-14.74	-21.70	-4.42	1.59

(b) Mitigate spoof silence attacks.

Model	Setting	2019 LA		2021 DF		2021 LA	
		Dev	Eval	Prog	Eval	Prog	Eval
SENet	Attack	2.67	2.90	12.17	45.60	21.71	20.60
	Mitigated	0.04	0.53	16.44	18.66	19.64	19.96
	Change	-2.63	-2.37	4.27	-26.94	-2.07	-0.64
LCNN	Attack	4.23	9.30	18.12	45.52	13.13	13.01
	Mitigated	5.66	9.72	18.93	26.69	13.54	14.17
	Change	1.43	0.42	0.81	-18.83	0.41	1.16
AASIST	Attack	3.92	12.59	18.03	36.47	22.18	21.32
	Mitigated	0.43	3.71	6.44	25.77	23.87	19.24
	Change	-3.49	-8.88	-11.59	-10.70	1.69	-2.08

(c) Mitigate white noise attacks.

Additionally, most systems under silence attack still have an EER of around 20% on ASVspoof 2021 datasets. This is a big gap compared to SOTA anti-spoofing systems.

VII. CONCLUSION AND DISCUSSION

In recent years, various NN-based speech anti-spoofing CMs have significantly improved the performance of spoof speech detection on specific datasets such as ASV spoof. However, most of the CMs lack interpretability and are not robust enough to be applied to practical data. In particular, silence has been shown to have a significant impact on the performance of speech anti-spoofing CMs. The EER of CMs increases significantly when silence is removed by VAD. There are still some questions that remain unclear, such as whether CMs are more concerned about silence or speech, and why? Therefore, it is of great significance to investigate the reasons for the impact of silence on CMs and explore methods to mitigate the performance degradation caused by removing and concatenating silence.

In this paper, the reasons why silence impacts speech anti-spoofing systems are analyzed. On the one hand, TTS algorithms generate spoof speech with a low proportion of silence duration when the silence is not processed. The spoof speech generated by TTS algorithms can be distinguished even if the proportion of silence duration is directly used as scores in ASVspoof 2019 LA. On the other hand, it can be observed from the spectrograms that spoof speech and bonafide speech differ in the content of silence. This may be caused by differences in the waveform generator.

In order to demonstrate these findings, experiments are performed on three CMs with various silence configurations. The different impact of silence on the spoofing algorithms is explained in terms of the difference in the theory of the spoofing algorithms. And the models trained with unprocessed speech tend to misclassify bonafide speech without silence. While the models trained with speech after VAD tend to falsely accept spoof speech generated by unknown spoofing algorithms. Based on the attention visualization of the SENet through CAM, it appears that the models focus on the region of the low-frequency part below 1 kHz in the speech spectrogram.

For the speech generated by TTS algorithms, the proportion of silence duration becomes one of the important bases for anti-spoofing. As shown in Table II, the current CMs have difficulty in the detection of unknown TTS algorithms if silence is removed by VAD. However, if the proportion of silence duration is preserved, either by using it directly as a score in Figure 3 or by masking the silence or even masking the speech in Table V, the TTS algorithms can be detected. As for the speech generated by VC algorithms, the model focuses on the parts of speech and silence at the seams because silence has different contents. Silence content is an important basis for CMs, as demonstrated by experiments on masking silence and speech. Furthermore, masking silence as a way to improve the robustness of speech anti-spoofing systems is proposed.

Then, attacks on the CMs by concatenating silence at the beginning and end of spoof speech are proposed. The ability of CMs to discriminate the content of silence can be demonstrated again by comparing the attack results of different silence. Low-frequency filtering is proposed to mitigate the impact of silence because the CAM heatmaps indicate that the SENet model focuses on the spectrogram of low-frequency part below 1 kHz, together with the implication of low-frequency information. Experimental results demonstrate that low-pass filtering can mitigate the performance degradation caused by VAD. And fusing the scores of low-frequency speech and full-frequency silence can improve the robustness of the CMs against silence attacks.

In conclusion, the impact of silence on speech anti-spoofing and its reasons are visually explored and demonstrated. However, after silence is removed, it is still challenging for current CMs to effectively detect whether a speech is spoofed, especially when the spoof speech is generated by unknown algorithms. Therefore, developing interpretable CMs and detecting spoof speech generated by unknown algorithms from the non-silence part is of great significance to the speech antispoofing community.

REFERENCES

- [1] Y. Wang, R. Skerry-Ryan, D. Stanton *et al.*, "Tacotron: Towards end-to-end speech synthesis," *arXiv preprint arXiv:1703.10135*, 2017.
- [2] J. Kong, J. Kim, and J. Bae, "Hifi-gan: Generative adversarial networks for efficient and high fidelity speech synthesis," *Advances in Neural Information Processing Systems*, vol. 33, pp. 17022–17033, 2020.
- [3] T. Kaneko and H. Kameoka, "Cyclegan-vc: Non-parallel voice conversion using cycle-consistent adversarial networks," in *Proc. EUSIPCO* 2018. IEEE, 2018, pp. 2100–2104.
- [4] Z. Wu, T. Kinnunen, N. Evans et al., "Asvspoof 2015: the first automatic speaker verification spoofing and countermeasures challenge," in Proc. Interspeech 2015, 2015, pp. 2037–2041.
- [5] T. Kinnunen, M. Sahidullah, H. Delgado et al., "The asvspoof 2017 challenge: Assessing the limits of replay spoofing attack detection," in Proc. Interspeech 2017, 2017, pp. 2–6.
- [6] M. Todisco, X. Wang, V. Vestman et al., "Asvspoof 2019: Future horizons in spoofed and fake audio detection," Proc. Interspeech 2019, pp. 1008–1012, 2019.
- [7] J. Yamagishi, X. Wang, M. Todisco et al., "ASVspoof 2021: accelerating progress in spoofed and deepfake speech detection," in Proc. 2021 Edition of the Automatic Speaker Verification and Spoofing Countermeasures Challenge, 2021, pp. 47–54.
- [8] T. Kinnunen, H. Delgado, N. Evans et al., "Tandem assessment of spoofing countermeasures and automatic speaker verification: Fundamentals," IEEE/ACM Transactions on Audio, Speech, and Language Processing, vol. 28, pp. 2195–2210, 2020.
- [9] C.-I. Lai, N. Chen, J. Villalba, and N. Dehak, "Assert: Anti-spoofing with squeeze-excitation and residual networks," in *Proc. Interspeech* 2019, 2019, pp. 1013–1017.
- [10] T. Chen, E. Khoury, K. Phatak, and G. Sivaraman, "Pindrop Labs' Submission to the ASVspoof 2021 Challenge," in *Proc. 2021 Edition* of the Automatic Speaker Verification and Spoofing Countermeasures Challenge, 2021, pp. 89–93.
- [11] X. Li, N. Li, C. Weng et al., "Replay and synthetic speech detection with res2net architecture," in Proc. ICASSP 2021. IEEE, 2021, pp. 6354–6358.
- [12] G. Lavrentyeva, A. Tseren, M. Volkova et al., "Stc antispoofing systems for the asvspoof2019 challenge," in *Proc. Interspeech 2019*, 2019, pp. 1033–1037.
- [13] X. Wang and J. Yamagishi, "A Comparative Study on Recent Neural Spoofing Countermeasures for Synthetic Speech Detection," in *Proc. Interspeech 2021*, 2021, pp. 4259–4263.
- [14] A. Tomilov, A. Svishchev, M. Volkova et al., "STC Antispoofing Systems for the ASVspoof2021 Challenge," in Proc. 2021 Edition of the Automatic Speaker Verification and Spoofing Countermeasures Challenge, 2021, pp. 61–67.
- [15] M. Todisco, H. Delgado, and N. Evans, "Constant q cepstral coefficients: A spoofing countermeasure for automatic speaker verification," *Computer Speech & Language*, vol. 45, pp. 516–535, 2017.
- [16] M. Sahidullah, T. Kinnunen, and C. Hanilçi, "A comparison of features for synthetic speech detection," in *Proc. Interspeech 2015*, 2015, pp. 2087–2091.
- [17] H. Tak, J. Patino, M. Todisco et al., "End-to-end anti-spoofing with rawnet2," in Proc. ICASSP 2021, 2021, pp. 6369–6373.
- [18] H. Tak, J. weon Jung, J. Patino et al., "End-to-end spectro-temporal graph attention networks for speaker verification anti-spoofing and speech deepfake detection," in Proc. 2021 Edition of the Automatic Speaker Verification and Spoofing Countermeasures Challenge, 2021, pp. 1–8.
- [19] J.-w. Jung, H.-S. Heo, H. Tak et al., "Aasist: Audio anti-spoofing using integrated spectro-temporal graph attention networks," in *Proc. ICASSP* 2022, 2022, pp. 6367–6371.
- [20] J. Yi, R. Fu, J. Tao et al., "Add 2022: the first audio deep synthesis detection challenge," in Proc. ICASSP 2022, 2022, pp. 9216–9220.
- [21] R. K. Das, "Known-unknown Data Augmentation Strategies for Detection of Logical Access, Physical Access and Speech Deepfake Attacks: ASVspoof 2021," in Proc. 2021 Edition of the Automatic Speaker Verification and Spoofing Countermeasures Challenge, 2021, pp. 29–36.
- [22] X. Chen, Y. Zhang, G. Zhu, and Z. Duan, "UR Channel-Robust Synthetic Speech Detection System for ASVspoof 2021," in *Proc. 2021 Edition* of the Automatic Speaker Verification and Spoofing Countermeasures Challenge, 2021, pp. 75–82.
- [23] C. Wen, T. Guo, X. Tan et al., "Time domain adversarial voice conversion for add 2022," in Proc. ICASSP 2022, 2022, pp. 9221–9225.

- [24] A. Baevski, Y. Zhou, A. Mohamed, and M. Auli, "wav2vec 2.0: A frame-work for self-supervised learning of speech representations," *Advances in Neural Information Processing Systems*, vol. 33, pp. 12449–12460, 2020.
- [25] X. Wang and J. Yamagishi, "Investigating self-supervised front ends for speech spoofing countermeasures," arXiv preprint arXiv:2111.07725, 2021.
- [26] J. M. Martín-Doñas and A. Álvarez, "The vicomtech audio deepfake detection system based on wav2vec2 for the 2022 add challenge," in *Proc. ICASSP* 2022, 2022, pp. 9241–9245.
- [27] Z. Lv, S. Zhang, K. Tang, and P. Hu, "Fake audio detection based on unsupervised pretraining models," in *Proc. ICASSP* 2022, 2022, pp. 9231–9235.
- [28] B. Chettri and B. L. Sturm, "A deeper look at gaussian mixture model based anti-spoofing systems," in *Proc. ICASSP* 2018, 2018, pp. 5159– 5163.
- [29] B. Chettri, E. Benetos, and B. L. Sturm, "Dataset artefacts in anti-spoofing systems: a case study on the asvspoof 2017 benchmark," *IEEE/ACM Transactions on Audio, Speech, and Language Processing*, vol. 28, pp. 3018–3028, 2020.
- [30] B. Chettri, D. Stoller, V. Morfi et al., "Ensemble Models for Spoofing Detection in Automatic Speaker Verification," in Proc. Interspeech 2019, 2019, pp. 1018–1022.
- [31] Y. Zhang, W. Wang, and P. Zhang, "The Effect of Silence and Dual-Band Fusion in Anti-Spoofing System," in *Proc. Interspeech* 2021, 2021, pp. 4279–4283.
- [32] X. Liu, X. Wang, M. Sahidullah et al., "Asvspoof 2021: Towards spoofed and deepfake speech detection in the wild," arXiv preprint arXiv:2210.02437, 2022.
- [33] N. Müller, F. Dieckmann, P. Czempin et al., "Speech is Silver, Silence is Golden: What do ASVspoof-trained Models Really Learn?" in Proc. 2021 Edition of the Automatic Speaker Verification and Spoofing Countermeasures Challenge, 2021, pp. 55–60.
- [34] Y.-Y. Ding, H.-J. Lin, L.-J. Liu, Z.-H. Ling, and Y. Hu, "Robustness of speech spoofing detectors against adversarial post-processing of voice conversion," *IEEE/ACM Transactions on Audio, Speech, and Language Processing*, vol. 29, pp. 3415–3426, 2021.
- [35] W. Ge, J. Patino, M. Todisco, and N. Evans, "Explaining deep learning models for spoofing and deepfake detection with shapley additive explanations," in *Proc. ICASSP* 2022, 2022, pp. 6387–6391.
- [36] J. Hu, L. Shen, and G. Sun, "Squeeze-and-excitation networks," in *Proceedings of the IEEE conference on computer vision and pattern recognition*, 2018, pp. 7132–7141.
- [37] B. Zhou, A. Khosla, A. Lapedriza et al., "Learning deep features for discriminative localization," in *Proceedings of the IEEE conference on* computer vision and pattern recognition, 2016, pp. 2921–2929.
- [38] X. Wang, J. Yamagishi, M. Todisco et al., "Asvspoof 2019: A large-scale public database of synthesized, converted and replayed speech," Computer Speech & Language, vol. 64, p. 101114, 2020.
- [39] J. Shen, R. Pang, R. J. Weiss et al., "Natural tts synthesis by conditioning wavenet on mel spectrogram predictions," in Proc. ICASSP 2018. IEEE, 2018, pp. 4779–4783.
- [40] A. v. d. Oord, S. Dieleman, H. Zen, K. Simonyan, O. Vinyals, A. Graves, N. Kalchbrenner, A. Senior, and K. Kavukcuoglu, "Wavenet: A generative model for raw audio," arXiv preprint arXiv:1609.03499, 2016.
- [41] B. T. Atmaja and M. Akagi, "The effect of silence feature in dimensional speech emotion recognition," in *Proc. 10th International Conference on Speech Prosody 2020*, 2020, pp. 26–30.
- [42] J. Wiseman, "Python interface to the webrtc voice activity detector," [Online]. Available: https://github.com/wiseman/py-webrtcvad.
- [43] H. Ma, J. Yi, C. Wang, X. Yan, J. Tao, T. Wang, S. Wang, L. Xu, and R. Fu, "Fad: A chinese dataset for fake audio detection," arXiv preprint arXiv:2207.12308, 2022.
- [44] X. Tan, T. Qin, F. Soong, and T.-Y. Liu, "A survey on neural speech synthesis," arXiv preprint arXiv:2106.15561, 2021.
- [45] B. Zellner, Pauses and the Temporal Structure of Speech. GBR: John Wiley and Sons Ltd., 1995, p. 41–62.
- [46] S. Betz and L. Kosmala, "Fill the silence! Basics for modeling hesitation," in *Disfluency in Spontaneous Speech 2019*, Budapest, Hungary, 2019, pp. 12 – 14. [Online]. Available: https://hal.science/hal-02360611
- [47] Y. Gao, "Audio deepfake detection based on differences in human and machine generated speech," Ph.D. dissertation, Carnegie Mellon University, 2022.
- [48] W. Zhao, Y. Gao, and R. Singh, "Speaker identification from the sound of the human breath," arXiv preprint arXiv:1712.00171, 2017.

- [49] M. Morise, F. Yokomori, and K. Ozawa, "World: a vocoder-based high-quality speech synthesis system for real-time applications," *IEICE TRANSACTIONS on Information and Systems*, vol. 99, no. 7, pp. 1877–1884, 2016.
- [50] Z. Yi, W.-C. Huang, X. Tian, J. Yamagishi, R. K. Das, T. Kinnunen, Z.-H. Ling, and T. Toda, "Voice Conversion Challenge 2020 Intra-lingual semi-parallel and cross-lingual voice conversion —," in *Proc. Joint Workshop for the Blizzard Challenge and Voice Conversion Challenge 2020*, 2020, pp. 80–98. [Online]. Available: http://dx.doi.org/10.21437/VCC_BC.2020-14
- [51] R. Geirhos, J.-H. Jacobsen, C. Michaelis et al., "Shortcut learning in deep neural networks," *Nature Machine Intelligence*, vol. 2, no. 11, pp. 665–673, 2020.
- [52] K. Tyagi and K. Lee, "Applications of deep learning network on audio and music problems," *IEEE Computational Intelligence Society Walter Karplus Summer Research Grant*, 2013.
- [53] M. Ravanelli and Y. Bengio, "Speaker recognition from raw waveform with sincnet," in 2018 IEEE Spoken Language Technology Workshop (SLT). IEEE, 2018, pp. 1021–1028.
- [54] W. Liu, Y. Wen, Z. Yu et al., "Sphereface: Deep hypersphere embedding for face recognition," in Proceedings of the IEEE conference on computer vision and pattern recognition, 2017, pp. 212–220.
- [55] D. P. Kingma and J. Ba, "Adam: A method for stochastic optimization," in *ICLR (Poster)*, 2015.
- [56] D. Snyder, G. Chen, and D. Povey, "MUSAN: A Music, Speech, and Noise Corpus," 2015, arXiv:1510.08484v1.
- [57] T. Ko, V. Peddinti, D. Povey et al., "A study on data augmentation of reverberant speech for robust speech recognition," in Proc. ICASSP 2017. IEEE, 2017, pp. 5220–5224.
- [58] X. Wang, S. Takaki, and J. Yamagishi, "Neural source-filter-based waveform model for statistical parametric speech synthesis," in *Proc.* ICASSP 2019, 2019, pp. 5916–5920.
- [59] Y. Agiomyrgiannakis, "Vocaine the vocoder and applications in speech synthesis," in *Proc. ICASSP* 2015, 2015, pp. 4230–4234.
- [60] Y.-Y. Yang, M. Hira, Z. Ni, A. Astafurov, C. Chen, C. Puhrsch, Pollack et al., "Torchaudio: Building blocks for audio and speech processing," in *Proc. ICASSP* 2022. IEEE, 2022, pp. 6982–6986.
- [61] E. Cooper, C.-I. Lai, Y. Yasuda, F. Fang, X. Wang, N. Chen, and J. Yamagishi, "Zero-shot multi-speaker text-to-speech with state-of-theart neural speaker embeddings," in *Proc. ICASSP* 2020. IEEE, 2020, pp. 6184–6188.
- [62] R. R. Selvaraju, M. Cogswell, A. Das et al., "Grad-cam: Visual explanations from deep networks via gradient-based localization," in Proceedings of the IEEE international conference on computer vision, 2017, pp. 618–626.
- [63] J. Yi, J. Tao, R. Fu, X. Yan, T. Wang, Chenglong ang Wang, C. Y. Zhang, X. Zhang et al., "Add 2023: the second audio deepfake detection challenge," in accepted by IJCAI 2023 Workshop on Deepfake Audio Detection and Analysis (DADA 2023), 2023.
- [64] H. Hua, Z. Chen, Y. Zhang, M. Li, and P. Zhang, "Improving spoofing capability for end-to-end any-to-many voice conversion," in Proceedings of the 1st International Workshop on Deepfake Detection for Audio Multimedia, ser. DDAM '22. New York, NY, USA: Association for Computing Machinery, 2022, p. 93–100. [Online]. Available: https://doi.org/10.1145/3552466.3556532
- [65] A. Golubeva, G. Gur-Ari, and B. Neyshabur, "Are wider nets better given the same number of parameters?" in *International Conference on Learning Representations*, 2021. [Online]. Available: https://openreview.net/forum?id=_zx8Oka09eF
- [66] Z. Zhu, F. Liu, G. Chrysos, and V. Cevher, "Robustness in deep learning: The good (width), the bad (depth), and the ugly (initialization)," in Advances in Neural Information Processing Systems, vol. 35. Curran Associates, Inc., 2022, pp. 36094–36107.
- [67] Y. Wang, X. Wang, H. Nishizaki, and M. Li, "Low pass filtering and bandwidth extension for robust anti-spoofing countermeasure against codec variabilities," arXiv preprint arXiv:2211.06546, 2022.
- [68] X. Wang and J. Yamagishi, "Spoofed training data for speech spoofing countermeasure can be efficiently created using neural vocoders," in *Proc. ICASSP* 2023. IEEE, 2023, pp. 1–5.
- [69] J. E. Chang, J. Y. Bai, and F.-G. Zeng, "Unintelligible low-frequency sound enhances simulated cochlear-implant speech recognition in noise," *IEEE Transactions on Biomedical Engineering*, vol. 53, no. 12, pp. 2598–2601, 2006.
- [70] X. Luo and Q.-J. Fu, "Contribution of low-frequency acoustic information to chinese speech recognition in cochlear implant simulations," The Journal of the Acoustical Society of America, vol. 120, no. 4, pp. 2260–2266, 2006.

- [71] M. K. Qin and A. J. Oxenham, "Effects of introducing unprocessed low-frequency information on the reception of envelope-vocoder processed speech," *The Journal of the Acoustical Society of America*, vol. 119, no. 4, pp. 2417–2426, 2006.
- [72] C. A. Brown and S. P. Bacon, "Low-frequency speech cues and simulated electric-acoustic hearing," *The Journal of the Acoustical Society of America*, vol. 125, no. 3, pp. 1658–1665, 2009.
- [73] Y. Ren, C. Hu, X. Tan *et al.*, "Fastspeech 2: Fast and high-quality end-to-end text to speech," *arXiv preprint arXiv:2006.04558*, 2020.
- [74] K. Qian, Z. Jin, M. Hasegawa-Johnson, and G. J. Mysore, "F0-consistent many-to-many non-parallel voice conversion via conditional autoencoder," in *Proc. ICASSP 2020*. IEEE, 2020, pp. 6284–6288.