arXiv:2308.04278v1 [eess.SP] 8 Aug 2023

Achieving Covert Communication With A Probabilistic Jamming Strategy

Xun Chen, Fujun Gao, Min Qiu, Member, IEEE, Jia Zhang, Member, IEEE, Feng Shu, Member, IEEE, and Shihao Yan, Senior Member, IEEE

Abstract-In this work, we consider a covert communication scenario, where a transmitter Alice communicates to a receiver Bob with the aid of a probabilistic and uninformed jammer against an adversary warden's detection. The transmission status and power of the jammer are random and follow some priori probabilities. We first analyze the warden's detection performance as a function of the jammer's transmission probability, transmit power distribution, and Alice's transmit power. We then maximize the covert throughput from Alice to Bob subject to a covertness constraint, by designing the covert communication strategies from three different perspectives: Alice's perspective, the jammer's perspective, and the global perspective. Our analysis reveals that the minimum jamming power should not always be zero in the probabilistic jamming strategy, which is different from that in the continuous jamming strategy presented in the literature. In addition, we prove that the minimum jamming power should be the same as Alice's covert transmit power, depending on the covertness and average jamming power constraints. Furthermore, our results show that the probabilistic jamming can outperform the continuous jamming in terms of achieving a higher covert throughput under the same covertness and average jamming power constraints.

Index Terms—Covert Communication, probabilistic jammer, friendly jammer, covert throughput.

I. INTRODUCTION

Covert communication, also named low probability of detection (LPD) communication, is to hide the very existence of transmissions with proven performance. This can mitigate the threat of discovering the presence of a user or communication to achieve a high level of security and privacy, which is especially suitable for ensuring user privacy and information security in wireless networks [2]. In recent years, with the rapid development and wide application of wireless communication technologies, an increasing amount of research has focused on wireless covert communication [2].

A pioneering work for covert communication over the additive white Gaussian noise (AWGN) channel was conducted in [3], which has proved that an arbitrarily LPD is possible if the transmitter sends at most $\mathcal{O}(\sqrt{n})$ bits over *n* channel

X. Chen, F. Gao and F. Shu are with the School of Information and Communication Engineering, Hainan University, Haikou 570228, China. M. Qiu is with the School of Electrical Engineering and Telecommunications, UNSW, NSW 2052, Australia. J. Zhang is with the College of Information Science and Engineering, Shandong Normal University, Jinan, China. S. Yan is with the School of Science and Security Research Institute, Edith Cowan University, Perth, WA 6027, Australia. (e-mails: {chenxun, gaofj}@hainanu.edu.cn, min.qiu@unsw.edu.au, zhangjia@sdnu.edu.cn, shufeng0101@163.com, s.yan@ecu.edu.au.)

uses to the receiver. This result, known as the square-root law, has been shown to hold true for various channel models, such as the binary symmetric channel without a secret key [4], discrete memoryless channel [5], multi-access channel [6], multiple-input multiple-output AWGN channel [7], and the relay channel [8]–[10].

To improve the performance of covert communication, several works exploited the uncertainty in the adversary's observations in terms of noise power [11], communication channels [12], artificial noise (AN) [13], [14], and transmission time [15]. Notably, [13] studied covert communication in the presence of a uninformed jammer that generates AN with randomized power and showed that a positive covert rate is achievable. Meanwhile, [14] employed a full-duplex receiver to generate AN with varying power to enhance covert communication performance. In [16], the optimal power adaptation scheme of a legitimate transmitter was developed in term of minimizing the outage probability subject to covertness and average power constraints. When equipped with multiple antennas, the optimal strategy of the jamming is to perform beamforming towards a single direction with all the available power [17]. Besides, covert communication with a finite blocklength was studied in multiple works (e.g., [18]-[20]).

It is worth emphasizing that jamming signals transmitted by a friendly jammer can also become interference to the legitimate receiver. To reduce the detrimental effects of jamming on the legitimate receiver while enhancing covertness at the same time, [21] and [22] considered using a probabilistic jammer which emits the jamming signals with a certain probability. This is in sharp contrast to conventional continuous jamming that always has a transmission probability of one. Specifically, [21] adopted a probabilistic jamming scheme with fixed power to aid covert communication in the finite blocklength regime, where the average effective covert throughput was maximized by optimizing the transmit power and blocklength. Meanwhile, [22] demonstrated the superiority of covert communication aided by a probabilistic jammer with varying jamming power over that aided by a conventional continuous jammer in terms of achieving a higher energy efficiency.

A probabilistic jammer decides whether to transmit AN with a prior probability, while a continuous jammer can be regarded as a special case of the probabilistic jammer with one as the prior probability. Thus, a probabilistic jammer represents a new generalized jamming strategy. The power of a probabilistic jammer can follow a specific distribution, e.g., Bernoulli distribution [21] or a mixed distribution over interval

Part of this work has been accepted by the 2023 IEEE Global Communications Conference (GLOBECOM) [1].

 $[0, P_{\text{max}}]$ [22]. Taking the AWGN channel as an example, if the transmission probability of AN is very low, the adversary warden will be able to determine the legitimate user's transmission status with a very low probability of error. On the other hand, a high transmission probability of AN will bring a high probability of having interference to the receiver and also degrade the legitimate communication performance. Therefore, in the probabilistic jamming strategy, the prior transmission probability of AN needs to be optimized to achieve the best balance between enhancing covertness and communication. Considering the limitations (e.g., probabilistic jamming with fixed power, minimum AN power set as zero) of the pioneering works [21] and [22] on the probabilistic jamming strategy, its benefits in the context of covert communications have not been fully revealed, which mainly motivates this work.

Motivated by the above promising potential benefits, we aim to further investigate the performance of covert communication based on the probabilistic jammer strategy. For generality, we consider that the transmission status of the jammer follows a Bernoulli distribution while the AN power follows a uniform distribution over the interval of the minimum and maximum jamming power $[P_{\min}, P_{\max}]$. Meanwhile, we consider two practical constraints, i.e., the covertness constraint and the average jamming power constraint. The main contributions of this work are summarized as follows:

- We analyze the detection performance of the adversary warden and the communication performance of covert communication over the AWGN channel, where a radiometer is used as the detector. Specifically, we analytically derive the optimal detection threshold, warden's minimum detection error probability, covert throughput, covertness constraint, and design the transmission scheme of covert communication.
- Under the average jamming power constraint, we maximize the covert throughput from Alice's perspective, the jammer's perspective, and also from the jointly global point of view of both Alice and the jammer. For the maximization problems, we derive the feasible ranges of values for the optimizable parameters and derive the optimal designs of covert communication from the aforementioned three different perspectives. In addition, we show that from the jammer's perspective, the optimal design of covert communication is not unique.
- Both our analytical and numerical results demonstrate the superiority of the probabilistic jamming strategy over the continuous jamming strategy in terms of achieving a higher covert throughput. Multiple extra insights on the probabilistic jamming strategy in covert communications have been provided. For example, it is revealed that, in the probabilistic jamming strategy, the jammer's minimum AN transmit power is not always zero but the same as Alice's covert transmit power, which depends on the required covertness level and the available average jamming power.

II. SYSTEM MODEL

A. Communication Scenario and Assumptions

We consider a covert communication network consisting of four single-antenna nodes, a transmitter (Alice), a receiver (Bob), a warden (Willie), and a friendly jammer (Jammer). The system model is depicted in Fig. 1. Alice aims to transmit messages to Bob covertly under the surveillance of Willie. Willie tries to determine whether Alice transmits messages, by means of detecting any transmission from Alice. Jammer generates AN to deteriorate the detection performance of Willie for assisting the covert transmission from Alice to Bob.

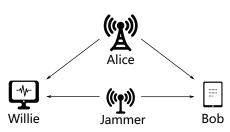


Fig. 1. Covert communication model with a friendly jammer.

In order to focus on the impact of Jammer's signaling strategy on covert communication, we consider the AWGN channel model in this work. We use s_k and p_k to denote the transmission status of the transmitter $k \in \{a, j\}$ and its prior transmission probability, respectively, where k = a represents Alice and k = j represents Jammer with $s_j \sim \text{Bernoulli}(p_j)$. Alice and Jammer has no knowledge on the transmission status of each other. Thus, a reasonable assumption is that s_a and s_j are independent of each other. This means that Alice and Jammer do not cooperate with each other.

We assume that each transmitter adopts complex Gaussian signaling [18]. That is, $\mathbf{x}_k[i] \sim \mathcal{CN}(0, P_k)$, where P_k is the transmit power of the transmitter k and i = 1, ..., N represents the symbol index in one time slot and N is the length of the symbol block. We also assume that the symbol block length is very large such that $N \to +\infty$. The signal received at receiver l for the *i*-th symbol period is given by

$$\mathbf{y}_{l}[i] = s_{a}\mathbf{x}_{a}[i] + s_{j}\mathbf{x}_{j}[i] + \mathbf{r}_{l}[i], \qquad (1)$$

where l can be w or b, representing Willie or Bob respectively, and $\mathbf{r}_{l}[i] \sim \mathcal{CN}(0, \sigma_{l}^{2})$ is the AWGN noise at receiver l with variance σ_{l}^{2} . We note that \mathbf{x}_{a} and \mathbf{x}_{j} are independent of each other. We assume that P_{a} is fixed and P_{j} is uniformly distributed over different time slots in the interval $[P_{\min}, P_{\max}]$, i.e., $P_{j} \sim \mathcal{U}(P_{\min}, P_{\max})$. Meanwhile, Willie is aware of the value of P_{a} and the distribution of P_{j} . For given s_{a} and s_{j} , $\mathbf{y}_{l}[i]$ follows a complex Gaussian distribution, i.e.,

$$\mathbf{y}_{l}[i] \sim \mathcal{CN}(0, s_{a}P_{a} + s_{j}P_{j} + \sigma_{l}^{2}), \ l \in \{b, w\}.$$
(2)

B. Willie's Detection Scheme

Willie aims to determine whether Alice is transmitting in a certain time slot based on the received signal y_w , i.e. $s_a = 0$ or

 $s_a = 1$. Thus, Willie faces a binary hypothesis testing problem, which is given by

$$\begin{cases} \mathcal{H}_0: \quad \mathbf{y}_w[i] = s_j \mathbf{x}_j[i] + \mathbf{r}_w[i], \\ \mathcal{H}_1: \quad \mathbf{y}_w[i] = \mathbf{x}_a[i] + s_j \mathbf{x}_j[i] + \mathbf{r}_w[i], \end{cases}$$
(3)

where \mathcal{H}_0 is the null hypotheses and denotes that Alice has not transmitted, and \mathcal{H}_1 is the alternative hypothesis and denotes that Alice has transmitted.

We assume that Willie adopts a radiometer [13], [14] to detect the covert communication from Alice to Bob, due to its low complexity and ease of implementation. Thus, Willie employs its average receive power P_w as the test statistic to conduct a threshold test. In each time slot, P_w is given by

$$P_w = \frac{1}{N} \sum_{i=1}^{N} |\mathbf{y}_w[i]|^2.$$
(4)

As per (2), $\mathbf{y}_w[i]$ follows a complex Gaussian distribution and thus P_w is a chi-squared random variable with 2N degrees of freedom multiplied by a constant, i.e.,

$$P_{w} = \frac{s_{a}P_{a} + s_{j}P_{j} + \sigma_{w}^{2}}{2N}\chi^{2}(2N),$$
(5)

where $\chi^2(2N)$ represents a chi-squared random variable with 2N degrees of freedom. According to the Strong Law of Large Numbers, as $N \to \infty$, we have

$$P_w \xrightarrow{P} s_a P_a + s_j P_j + \sigma_w^2. \tag{6}$$

Then, the problem of binary hypothesis testing in (3) can be rewritten as

$$\begin{cases} \mathcal{H}_0: \quad P_w = s_j P_j + \sigma_w^2, \\ \mathcal{H}_1: \quad P_w = P_a + s_j P_j + \sigma_w^2, \end{cases}$$
(7)

which is a binary composite hypothesis testing. Under both hypothesis, P_w is jointly determined by s_j and P_j , and thus it leads to a mixed discrete-continuous distribution. The probability density functions (pdfs) of P_w under hypothesis \mathcal{H}_0 and \mathcal{H}_1 are given, respectively, as

$$f_{P_w}\left(x|\mathcal{H}_0\right) = q_j \delta\left(x - \sigma_w^2\right) + p_j f_{P_j}\left(x - \sigma_w^2\right), \qquad (8a)$$
$$f_{P_w}\left(x|\mathcal{H}_1\right) = q_j \delta\left(x - P_a - \sigma_w^2\right)$$

$$(x|\mathcal{H}_1) = q_j \delta (x - P_a - \sigma_w^2) + p_j f_{P_j} (x - P_a - \sigma_w^2),$$
 (8b)

where we define $q_j \triangleq 1 - p_j$, $\delta(x)$ is the unit impulse function and $f_{P_i}(x)$ is the generalized pdf of P_j given as

$$f_{P_j}(x) = \frac{u(x - P_{\min}) - u(x - P_{\max})}{P_L},$$
(9)

where u(x) is the unit step function and $P_L \triangleq P_{\max} - P_{\min}$.

In the radiometer detector, Willie's decision rule is given by

$$P_w \stackrel{\mathcal{D}_1}{\underset{\mathcal{D}_0}{\geq}} \gamma, \tag{10}$$

where \mathcal{D}_0 and \mathcal{D}_1 are the binary decisions that infer \mathcal{H}_0 and \mathcal{H}_1 , respectively, and γ is the detection threshold.

In this work, the total detection error probability is adopted as the metric on Willie's detection performance [3], which is defined as

$$\xi \triangleq \mathbb{P}_{FA} + \mathbb{P}_{MD},\tag{11}$$

where $\mathbb{P}_{FA} = \Pr(\mathcal{D}_1|\mathcal{H}_0)$ denotes the false alarm probability and $\mathbb{P}_{MD} = \Pr(\mathcal{D}_0|\mathcal{H}_1)$ denotes the miss detection probability. Thus, \mathbb{P}_{FA} and \mathbb{P}_{MD} are equally important for Willie. Willie's ultimate goal is to detect the presence of Alice's transmission with the minimum total detection error probability ξ^* . To this end, Willie needs to obtain the optimal threshold γ^* to minimize ξ . Therefore, the general covertness constraint is given by $\xi^* \geq 1 - \epsilon$ for any $\epsilon > 0$, where ϵ denotes the predetermined minimum covertness level.

C. Transmission from Alice to Bob

We assume that Alice transmits its messages with a fixedrate to Bob. The covert throughput is employed to evaluate the communication performance from Alice to Bob [23], which is defined as

$$\Omega \triangleq R\left(1-\lambda\right),\tag{12}$$

where R denotes the transmission rate of Alice, and λ denotes the transmission outage probability. A transmission outage occurs when C < R, where C is the channel capacity, and thus $\lambda = \Pr(C < R)$. The channel capacity between Alice and Bob varies with the AN power. Thus the outage is caused by the AN, since the AN power is unknown to Bob. As per (1), we have $C = \log_2(1 + \frac{P_a}{s_1P_4 + \sigma_1^2})$.

III. PERFORMANCE ANALYSIS ON COVERT COMMUNICATION

In this section, we analyze the performance of covert communication, where Willie's optimal detection threshold γ^* is derived simultaneously when analyzing the minimum total detection error probability ξ^* .

A. Covertness Analysis

We first derive the expression of ξ^* , based on which we tackle the covertness constraint $\xi^* \ge 1-\epsilon$. For the convenience of deriving ξ^* and γ^* , we define

$$\eta \triangleq \int_{\gamma - P_a - \delta}^{\gamma - \delta} f_{P_w}(x|\mathcal{H}_0) dx, \tag{13}$$

where the notation $-\delta$ for an arbitrarily small $\delta > 0$ represents the left limit and $\eta^* \triangleq \max_{\gamma} \eta$. We then have the following lemma.

Lemma 1: The minimum detection error probability is given by $\xi^* = 1 - \eta^*$.

Proof: First, we note that $f_{P_w}(x|\mathcal{H}_1)$ can be obtained by shifting $f_{P_w}(x|\mathcal{H}_0)$ to the right by P_a , i.e.,

$$f_{P_w}\left(x|\mathcal{H}_1\right) = f_{P_w}\left(x - P_a|\mathcal{H}_0\right). \tag{14}$$

Hence, we have

$$\Pr(P_w < \gamma | \mathcal{H}_1) = \int_{-\infty}^{\gamma - \delta} f_{P_w}(x | \mathcal{H}_1) dx$$

$$= \int_{-\infty}^{\gamma - \delta} f_{P_w}(x - P_a | \mathcal{H}_0) dx$$

$$= \int_{-\infty}^{\gamma - P_a - \delta} f_{P_w}(x | \mathcal{H}_0) dx$$

$$= \Pr(P_w < \gamma - P_a | \mathcal{H}_0).$$
 (15)

Condition 1	Condition 2	γ^*	ξ*
$P_a \ge P_{\max}$	$p_j < 1$	$[\sigma_w^2 + P_{\max}, \sigma_w^2 + P_a]$. 0
	$p_j = 1$	$[\sigma_w^2 + P_{\max}, \sigma_w^2 + P_{\min} + P_a]$	
$P_a \leq \min(P_{\min}, P_L)$	$p_j < \frac{P_L}{P_L + P_a}$	$(\sigma_w^2, \sigma_w^2 + P_a]$	p_j
	$p_j > \frac{P_L}{P_L + P_a}$	$[\sigma_w^2 + P_{\min} + P_a, \sigma_w^2 + P_{\max}]$	$1 - p_j \frac{P_a}{P_L}$
$P_{\min} < P_a \le P_L$	$p_j < \frac{P_L}{P_{\max}}$	$\sigma_w^2 + P_a$	$p_j \frac{P_{\max} - P_a}{P_L}$
	$p_j > \frac{P_L}{P_{\max}}$	$[\sigma_w^2 + P_{\min} + P_a, \sigma_w^2 + P_{\max}]$	$1 - p_j \frac{P_a}{P_L}$
$P_L < P_a \le P_{\min}$	$p_j < \frac{1}{2}$	$(\sigma_w^2, \sigma_w^2 + P_a]$	p_j
	$p_j > \frac{1}{2}$	$[\sigma_w^2 + P_{\max}, \sigma_w^2 + P_{\min} + P_a]$	q_j
$\max(P_{\min}, P_L) < P_a < P_{\max}$	$p_j < \frac{P_L}{P_L + P_{\max} - P_a}$	$\sigma_w^2 + P_a$	$p_j \frac{P_{\max} - P_a}{P_L}$
	$p_j > \frac{P_L}{P_L + P_{\max} - P_a}$	$[\sigma_w^2 + P_{\max}, \sigma_w^2 + P_{\min} + P_a]$	q_j
1 0			

TABLE I Expressions for γ^* and ξ^*

 ${}^{1}P_{L} \triangleq P_{\max} - P_{\min}$. ² When $P_{a} < P_{\max}$, condition 2 does not list the case where = holds. When the expressions of ξ^{*} in the two cases of < and > are equal, γ^* is the union of the expressions in the two cases.

Substituting (14) into (11), we have

$$\begin{aligned} \xi = &\Pr(P_w \ge \gamma | \mathcal{H}_0) + \Pr(P_w < \gamma | \mathcal{H}_1) \\ = &\Pr(P_w \ge \gamma | \mathcal{H}_0) + \Pr(P_w < \gamma - P_a | \mathcal{H}_0) \\ = &1 - \Pr(\gamma - P_a \le P_w < \gamma | \mathcal{H}_0) \\ = &1 - \int_{\gamma - P_a - \delta}^{\gamma - \delta} f_{P_w}(x | \mathcal{H}_0) dx \\ = &1 - \eta. \end{aligned}$$
(16)

Then, the minimum detection error probability is

$$\xi^* = \min_{\gamma} \xi = 1 - \max_{\gamma} \eta = 1 - \eta^*.$$
 (17)

This completes the proof.

Following *Lemma 1*, we derive ξ^* and γ^* in the following theorem.

Theorem 1: The minimum total detection error probability ξ^* , and the optimal threshold γ^* , are given in Table I at the top of next page.

Proof: The proof is provided in Appendix A.

As per Table I, when $P_a \geq P_{\rm max},$ Willie achieves zero minimum detection error probability. Hence, $P_a < P_{\rm max}$ is the precondition for achieving any degree of covertness. Furthermore, we present the following corollary regarding the covertness constraint.

Corollary 1: The covertness constraint $\xi^* \ge 1 - \epsilon$ for $\epsilon \in$ $(0, \frac{1}{2})$ is equivalent to the following constraints on Jammer's transmission probability p_j , the minimum AN power P_{\min} , the maximum AN power P_{max} , and Alice's transmit power P_a .

$$\begin{cases} p_j \ge 1 - \epsilon, \\ P_{\max} - P_{\min} \ge \frac{p_j}{\epsilon} P_a, \\ \left(\frac{p_j}{1 - \epsilon} - 1\right) P_{\max} + P_{\min} \ge \frac{p_j}{1 - \epsilon} P_a. \end{cases}$$
(18)

Proof: For $\epsilon \in (0, \frac{1}{2})$, we have $\xi^* \geq 1 - \epsilon > \frac{1}{2}$. Thus, $\xi^* > \frac{1}{2}$ is necessary. As per Table I, we analyze the covertness constraint in the following five cases.

- 1) Case $P_a \ge P_{\text{max}}$: According to Table I, $\xi^* = 0$ always holds, thus the covertness constraint $\xi^* \geq 1 - \epsilon$ cannot be satisfied.
- 2) Case $P_L < P_a \leq P_{\min}$: If $p_j < \frac{1}{2}$, then $\xi^* = p_j < \frac{1}{2}$; otherwise $\xi^* = 1 p_j \leq \frac{1}{2}$. Thus $\xi^* = \min(p_j, 1 p_j) \leq \frac{1}{2} < 1 \epsilon$, which does not satisfy the covertness constraint.
- 3) Case $\max(P_{\min}, P_L) < P_a < P_{\max}$: ξ^* achieves the maximum value of $\frac{P_{\max} P_a}{P_L + P_{\max} P_a}$, when $p_j = \frac{P_L}{P_L + P_{\max} P_a}$. Since $P_L > P_{\max} P_a$, we have $\xi^* \le \frac{P_{\max} P_a}{P_L + P_{\max} P_a} < \frac{1}{2} < 1 \epsilon$. Again, the covertness constraint cannot be satisfied.
- 4) Case $P_{\min} < P_a \le P_L$: When $p_j = \frac{P_L}{P_{\max}}$, ξ^* achieves the maximum value of $1 \frac{P_a}{P_{\max}}$ with respect to (w.r.t.) p_j . To guarantee $\xi^* \ge 1 \epsilon$, the followings should hold.

$$\begin{cases} 1 - \frac{P_a}{P_{\max}} \ge 1 - \epsilon, \\ p_j \frac{P_{\max} - P_a}{P_L} \ge 1 - \epsilon, \\ 1 - p_j \frac{P_a}{P_L} \ge 1 - \epsilon, \end{cases} \Rightarrow \begin{cases} p_j > 1 - \epsilon, \\ \frac{P_L}{P_a} \ge \frac{p_j}{\epsilon}, \\ \frac{P_{\min} - P_a}{P_{\max} - P_a} \ge 1 - \frac{p_j}{1 - \epsilon}. \end{cases}$$
(19)

5) Case $P_a \leq \min(P_{\min}, P_L)$: When $p_j = \frac{P_L}{P_L + P_a}$, ξ^* achieves the maximum value of $\frac{P_L}{P_L + P_a}$ w.r.t. p_j . To guarantee $\xi^* \ge 1 - \epsilon$, the followings should hold.

$$\begin{cases} \frac{P_L}{P_L + P_a} \ge 1 - \epsilon, \\ p_j \ge 1 - \epsilon, \\ 1 - p_j \frac{P_a}{P_L} \ge 1 - \epsilon, \end{cases} \Rightarrow \begin{cases} p_j \ge 1 - \epsilon, \\ \frac{P_L}{P_a} \ge \frac{p_j}{\epsilon}. \end{cases}$$
(20)

From above, we see that the covertness constraint $\xi^* \geq 1 - \epsilon$ can only be satisfied in cases 4) and 5). By combing the results of the last two cases above, we obtain (18).

Corollary 1 provides the necessary and sufficient conditions for covert communication to satisfy the covertness requirement $\epsilon \in (0, \frac{1}{2})$, which will be used for solving the optimization problem in Section IV.

B. Covert Communication Scheme Design

In this subsection, we first derive the expression for the covert throughput Ω . Since the transmission rate R is independent of covertness constraint, we can maximize Ω by designing R, which leads to the optimal value of R.

When Alice transmits, Jammer is either active or silent. Applying the Law of Total Probability, the transmission outage probability can be written as

$$\begin{split} \lambda &= q_{j} \operatorname{Pr} \{ C < R | s_{j} = 0 \} + p_{j} \operatorname{Pr} \{ C < R | s_{j} = 1 \} \\ &= q_{j} \operatorname{Pr} \{ P_{r} < 0 \} + p_{j} \operatorname{Pr} \{ P_{j} > P_{r} \} \\ &= \begin{cases} 0, & P_{r} \ge P_{\max}, \\ p_{j} \frac{P_{\max} - P_{r}}{P_{\max} - P_{\min}}, & P_{\min} \le P_{r} \le P_{\max}, \\ p_{j}, & 0 \le P_{r} \le P_{\min}, \\ 1, & P_{r} < 0, \end{cases} \\ &= \begin{cases} 0, & R \le C_{n}, \\ p_{j} \frac{P_{\max} - P_{r}}{P_{\max} - P_{\min}}, & C_{n} \le R \le C_{j}, \\ p_{j}, & C_{j} \le R \le C_{f}, \\ 1, & R > C_{f}, \end{cases} \end{split}$$
(21)

where we define $P_r \triangleq \frac{P_a}{2^R - 1} - \sigma_b^2$, $C_n \triangleq \log_2\left(1 + \frac{P_a}{\sigma_b^2 + P_{\max}}\right)$, $C_j \triangleq \log_2\left(1 + \frac{P_a}{\sigma_b^2 + P_{\min}}\right)$, and $C_f \triangleq \log_2\left(1 + \frac{P_a}{\sigma_b^2}\right)$. It is worth noting that C_n is the minimum channel capacity for $s_j = 1$, which represents the maximum R that guarantees $\lambda = 0$. In addition, C_j is the maximum R that guarantees $\lambda < 1$ for $p_j < 1$. Meanwhile, C_f is the maximum R that guarantees $\lambda < 1$ for $p_j < 1$. Meanwhile, C_f is the minimum channel capacity of all the time, which represents the minimum R that results in $\lambda = 1$.

Combining (12) and (21), we obtain the covert throughput given by

$$\Omega = \begin{cases} R, & R \leq C_n, \\ R \left(1 - p_j \frac{P_{\max} - P_r}{P_{\max} - P_{\min}} \right), & C_n \leq R \leq C_j, \\ q_j R, & C_j \leq R \leq C_f, \\ 0, & R > C_f. \end{cases}$$
(22)

For given σ_b^2 , P_a , P_{\min} and P_{\max} , Ω is a piecewise and continuous function w.r.t. R. Thus, R can be optimized to achieve the maximum covert throughput. Let $\Omega_f \triangleq \Omega|_{R=C_f} = q_j C_f$ and $\Omega_n \triangleq \Omega|_{R=C_n} = C_n$, we have the following proposition.

Proposition 1: The optimal value of the transmission rate R is either C_n or C_f . This implies that the maximum value of the throughput Ω is either Ω_f or Ω_n .

Proof: As per (22), when $0 < p_j < 1$ and $P_{\min} > 0$, Ω is a piecewise and continuous function of $R \in [0, C_f]$. Moreover, Ω is a strictly monotonically increasing function of R in both the intervals $[0, C_n]$ and $[C_j, C_f]$. In interval $[C_n, C_j]$, the second derivative of Ω w.r.t. R is derived as

$$\Omega^{''}(R) = -p_j \frac{P_a}{P_L} \frac{2^R \ln 2}{\left(2^R - 1\right)^3} \omega(R), \tag{23}$$

5

where $\omega(R) \triangleq 2^{R+1} - 2^R R \ln 2 - R \ln 2 - 2$. The first and second derivatives of $\omega(R)$ w.r.t R are $\omega'(R) = (2^R - 2^R R \ln 2 - 1) \ln 2$ and $\omega''(R) = -2^R R (\ln 2)^3$, respectively. For R > 0, we have

$$\begin{cases} \omega'(0) = 0\\ \omega''(R) < 0 \end{cases} \Rightarrow \omega'(R) < \omega'(0) = 0, \qquad (24)$$

and

$$\begin{cases} \omega(0) = 0\\ \omega'(R) < 0 \end{cases} \Rightarrow \omega(R) < \omega(0) = 0. \tag{25}$$

Substituting (25) into (23), we have $\Omega''(R) > 0$ for R > 0. Hence, Ω is convex w.r.t R in the interval $[C_n, C_j]$. Combining with the fact that Ω monotonically increases with R for $R \in [0, C_n]$ and $R \in [C_j, C_f]$, we obtain the conclusion stated in *Proposition 1*. For $p_j = 1$ or $P_{\min} = 0$, the same conclusion still holds.

Following *Proposition 1*, we note that the maximum covert throughput is achieved when the transmission rate of Alice is set to the minimum or the maximum channel capacity. When AN was transmitted continuously, the optimal transmission rate is the minimum channel capacity C_n , because setting the transmission rate to the maximum channel capacity C_j will lead to the outage probability being one. Therefore, using a probabilistic jammer in covert communication gives another degree-of-freedom in designing the optimal transmission rate R. This is different from the scenario with a conventional continuous jammer.

IV. OPTIMIZATION OF COVERT THROUGHPUT

In this section, we maximize the covert throughput Ω subject to a given covertness requirement ϵ and a given average jamming power constraint P_m . The optimization problem is formulated as

(P1):
$$\begin{array}{l} \underset{R,P_{a},P_{\min},P_{\max},p_{j}}{\text{max},p_{j}} \\ \text{s.t.} \quad (S1): \quad \xi^{*} \geq 1 - \epsilon, \\ (S2): \quad \frac{1}{2}p_{j}\left(P_{\min} + P_{\max}\right) \leq P_{m}, \end{array}$$
(26)

where (S2) represents Jammer's average power constraint and P_m denotes the maximum average transmit power of Jammer.

In the following three subsections, we solve the optimization problem (P1) from Jammer's perspective, Alice's perspective, and the global perspective, respectively. That is, we investigate the optimal design to maximize the covert throughput from the point view of Jammer, Alice, and both Jammer and Alice, respectively.

A. Optimal Design at Jammer

In this subsection, we aim at maximizing the covert throughput from Jammer's perspective by designing Jammer's optimal transmission probability p_j^* , the optimal minimum AN power P_{\min}^* , and the optimal maximum AN power P_{\max}^* , for given Alice's transmission rate R and Alice's transmit power P_a . As per (12), to maximize the covert throughput for given P_a and R is to minimize the transmission outage probability λ . Thus, (P1) can be rewritten as

(P1.1): minimize
$$\lambda$$

 P_{\min,P_{\max},P_j}
s.t. (S1), (S2). (27)

First, we investigate the feasibility of the optimization problem (P1.1). Then, we analyze the feasible value ranges for p_j , P_{\min} , and P_{\max} .

Lemma 2: The feasible conditions for the optimization problem (P1.1) are given by

$$\begin{cases} P_a \le \frac{2\epsilon}{1-\epsilon^2} P_m, \\ R \le C_f. \end{cases}$$
(28)

For any P_a and R satisfying (28), the feasible value ranges for p_j , P_{\min} and P_{\max} are derived as

$$\begin{cases}
1 - \epsilon \leq p_j \leq p_{ju}, \\
\frac{1}{\epsilon} P_a \leq P_{\max} \leq \min\left(\frac{2(1-\epsilon)P_m - p_j^2 P_a}{2(1-\epsilon)p_j - p_j^2}, \frac{2}{p_j} P_m\right), \\
\max\left(0, \frac{1-\epsilon-p_j}{1-\epsilon} P_{\max} + \frac{p_j}{1-\epsilon} P_a\right) \leq P_{\min} \\
\leq \min\left(P_{\max} - \frac{p_j}{\epsilon} P_a, \frac{2}{p_j} P_m - P_{\max}\right),
\end{cases}$$
(29)

where

$$p_{ju} = \begin{cases} 1, & P_a \le 2\epsilon P_m, \\ 1 - \sqrt{1 - 2\epsilon \frac{P_m}{P_a}}, & 2\epsilon P_m \le P_a \le \frac{2\epsilon}{1 - \epsilon^2} P_m, \end{cases}$$
(30)

is the maximum jamming transmission probability.

Proof: The proof is provided in Appendix B.

Following Lemma 2, we note that, under Jammer's average power constraint, to satisfy the covertness constraint $\xi^* \geq 1-\epsilon$, Alice's transmission rate R and transmit power P_a must be small enough. Specifically, Alice's transmission rate R must be small enough for non-zero covert throughput, while Alice's transmit power P_a must be small enough to meet the covertness constraint.

Following *Lemma 2*, we derive the following solution to the optimization problem (P1.1).

Theorem 2: Let $P_r \triangleq \frac{P_a}{2^R - 1} - \sigma_b^2$, $C_\epsilon \triangleq \log_2\left(1 + \frac{\epsilon P_a}{\epsilon \sigma_b^2 + P_a}\right)$, and $C_a \triangleq \log_2\left(1 + \frac{P_a}{\sigma_b^2 + P_a}\right)$, from Jammer's perspective, the optimal design solutions can be given in the following four cases:

1) Case
$$R < C_{\epsilon}$$
:

$$\begin{cases}
1 - \epsilon \leq p_j \leq p_{ju}, \\
\frac{1}{\epsilon} P_a \leq P_{\max} \leq \min\left(\frac{2(1-\epsilon)P_m - p_j^2 P_a}{2(1-\epsilon)p_j - p_j^2}, \frac{2}{p_j} P_m, P_r\right), \\
\max\left(0, \frac{1-\epsilon-p_j}{1-\epsilon} P_{\max} + \frac{p_j}{1-\epsilon} P_a\right) \leq P_{\min} \\
\leq \min\left(P_{\max} - \frac{p_j}{\epsilon} P_a, \frac{2}{p_j} P_m - P_{\max}\right).
\end{cases}$$
(31)

2) Case
$$C_{\epsilon} \leq R < C_a$$
:

$$\begin{cases} 1 - \epsilon \leq p_j \leq p_{ju}, \\ P_{\max} = \frac{P_a}{\epsilon}, \\ P_{\min} = \frac{1 - p_j}{\epsilon} P_a. \end{cases}$$
(32)

3) Case $R = C_a$:

$$\begin{cases} 1 - \epsilon \leq p_j \leq p_{ju}, \\ \frac{1}{\epsilon} P_a \leq P_{\max} \leq \min\left(\frac{2(1-\epsilon)P_m - p_j^2 P_a}{2(1-\epsilon)p_j - p_j^2}, \frac{p_j}{p_j + \epsilon - 1} P_a\right), \\ P_{\min} = \frac{1-\epsilon - p_j}{1-\epsilon} P_{\max} + \frac{p_j}{1-\epsilon} P_a. \end{cases}$$
(33)

4) Case
$$C_a < R \leq C_f$$
:

$$\begin{cases} p_j = 1 - \epsilon, \\ P_a \le P_{\min} \le \frac{1}{1 - \epsilon} P_m - \frac{1 - \epsilon}{2\epsilon} P_a, \\ \frac{1 - \epsilon}{\epsilon} P_a + P_{\min} \le P_{\max} \le \frac{2}{1 - \epsilon} P_m - P_{\min}. \end{cases}$$
(34)

The corresponding maximum covert throughput Ω^* is given by

$$\Omega^* = \begin{cases}
R, & R \leq C_{\epsilon}, \\
\epsilon R \frac{P_r}{P_a}, & C_{\epsilon} \leq R \leq C_a, \\
\epsilon R, & C_a \leq R \leq C_f.
\end{cases}$$
(35)

Proof: The proof is provided in Appendix C.

Following *Theorem 2*, we note that, from Jammer's perspective, the optimal transmission probability p_j^* , the optimal minimum AN power P_{max}^* are not always unique. Hence, the expressions for their feasible value ranges are derived in different cases determined by the relationship between P_a and R. It is worth noting that the proposed design with $p_j^* = 1 - \epsilon$, $P_{\text{min}}^* = P_a$, and $P_{\text{max}}^* = \frac{P_a}{\epsilon}$ is always optimal, which leads to the lowest average jamming power $\frac{1-\epsilon^2}{2\epsilon}P_a$ and the lowest covertness level $1 - \epsilon$. The reason is that when Alice's transmission parameters are given, maximizing covert throughput is equivalent to minimizing the outage probability. In addition, the jamming parameters of minimizing the outage probability are not always unique.

B. Optimal Design at Alice

In this subsection, we aim at maximizing the covert throughput from Alice's perspective. Specifically, we design Alice's transmission rate R and her transmit power P_a , for given Jammer's transmission probability p_j , minimum AN power P_{\min} , and maximum AN power P_{\max} . Thus from Alice's point of view, the optimization problem (P1) can be reformulated as

(P1.2): minimize
$$\Omega$$

s.t. (S1), (S2). (36)

We still solve problem (P1.2) in two steps. First, we analyze the feasibility of the problem and the feasible value ranges for the parameters of interest. Then, we derive the optimal values of P_a and R.

Lemma 3: The feasible conditions for the optimization problem (P1.2) can be written as

$$\begin{cases}
p_j > 1 - \epsilon, \\
0 \le P_{\min} < \frac{1}{p_j} P_m, \\
P_{\min} < P_{\max} \le \frac{2}{p_j} P_m - P_{\min},
\end{cases}$$
(37)

and

$$\begin{cases} p_j = 1 - \epsilon, \\ 0 < P_{\min} < \frac{1}{1 - \epsilon} P_m, \\ P_{\min} < P_{\max} \le \frac{2}{1 - \epsilon} P_m - P_{\min}, \end{cases}$$
(38)

and the feasible value ranges of P_a and R can be given by

$$\begin{cases} P_a \le P_{au}, \\ R \le C_f, \end{cases}$$
(39)

where

$$P_{au} = \begin{cases} \left(1 - \frac{1 - \epsilon}{p_j}\right) P_{\max} + \frac{1 - \epsilon}{p_j} P_{\min}, & \frac{P_{\min}}{P_{\max}} \le 1 - p_j, \\ \frac{\epsilon}{p_j} \left(P_{\max} - P_{\min}\right), & \frac{P_{\min}}{P_{\max}} \ge 1 - p_j, \end{cases}$$
(40)

is Alice's maximum transmit power.

Proof: Following *Corollary 1*, constraints (S1) and (S2) can be rewritten together as

$$\begin{cases} p_{j} \geq 1 - \epsilon, \\ P_{a} \leq \frac{\epsilon}{p_{j}} \left(P_{\max} - P_{\min} \right), \\ P_{a} \leq \left(1 - \frac{1 - \epsilon}{p_{j}} \right) P_{\max} + \frac{1 - \epsilon}{p_{j}} P_{\min}, \\ P_{\max} + P_{\min} \leq \frac{2}{p_{j}} P_{m}. \end{cases}$$

$$(41)$$

For the feasibility, the constraints on p_j , P_{\max} and P_{\min} can be written as

$$\gamma p_j \ge 1 - \epsilon, \tag{42a}$$

$$\frac{\epsilon}{p_j} \left(P_{\max} - P_{\min} \right) > 0, \tag{42b}$$

$$\left(1 - \frac{1 - \epsilon}{p_j}\right) P_{\max} + \frac{1 - \epsilon}{p_j} P_{\min} > 0, \qquad (42c)$$

$$P_{\max} + P_{\min} \le \frac{2}{p_j} P_m, \tag{42d}$$

and the feasible value range of P_a can be written as

$$P_{a} \leq \min\left[\left(1 - \frac{1 - \epsilon}{p_{j}}\right)P_{\max} + \frac{1 - \epsilon}{p_{j}}P_{\min}, \frac{\epsilon}{p_{j}}\left(P_{\max} - P_{\min}\right)\right]$$
(43)
$$= \begin{cases} \left(1 - \frac{1 - \epsilon}{p_{j}}\right)P_{\max} + \frac{1 - \epsilon}{p_{j}}P_{\min}, \quad \frac{P_{\min}}{P_{\max}} \leq 1 - p_{j}, \frac{\epsilon}{p_{j}}\left(P_{\max} - P_{\min}\right), \quad \frac{P_{\min}}{P_{\max}} \geq 1 - p_{j}. \end{cases}$$

Besides, according to (22), to achieve non-zero covert throughput, we should have $R \leq C_f$. We note that, when $p_j > 1 - \epsilon$ and $p_j = 1 - \epsilon$, (42b) and (42c) always hold for $P_{\max} > P_{\min} \geq 0$ and $P_{\max} > P_{\min} > 0$. Hence, (42) can be rewritten as

$$\begin{cases} p_j > 1 - \epsilon, \\ P_{\max} > P_{\min} \ge 0, \\ P_{\max} + P_{\min} \le \frac{2}{p_j} P_m, \end{cases}$$
(44)

and

$$\begin{cases} p_j = 1 - \epsilon, \\ P_{\max} > P_{\min} > 0, \\ P_{\max} + P_{\min} \le \frac{2}{p_j} P_m. \end{cases}$$

$$(45)$$

Rearranging (44) and (45) completes the proof.

We note that both *Lemma 2* and *Lemma 3* provide the feasible value ranges for the parameters P_a , R, p_j , P_{\min} and

only if $p_j > 1 - \epsilon$. By using *Lemma 3*, we derive the solution to the optimization problem (P1.2) in the following theorem.

 $P_{\rm max}$ in problem (P1). We also note that $P_{\rm min}$ can be zero

Theorem 3: From Alice's perspective, the optimal design can be given by

$$\begin{cases}
P_a = P_{au}, \\
R = R_o,
\end{cases}$$
(46)

where P_{au} is given in (40) and

$$R_o = \begin{cases} C_f, & \Omega_f|_{P_a = P_{au}} \ge \Omega_n|_{P_a = P_{au}}, \\ C_n, & \Omega_f|_{P_a = P_{au}} \le \Omega_n|_{P_a = P_{au}}, \end{cases}$$
(47)

is the optimal transmission rate.

Proof: We note that the covertness constraint (S1) and the average power constraint (S2) in the optimization problem (P1) are both independent of R. Thus, as per **Proposition** I, we only need to choose the optimal P_a that maximizes $\max(\Omega_f, \Omega_n)$, and then choose the larger one between Ω_f and Ω_n . This identifies the optimal R. For given p_j , P_{\min} , and P_{\max} , according to the expressions for Ω_f and Ω_n , they are both strictly monotonically increasing w.r.t. P_a . Thus, the optimal P_a is P_{au} . When Ω_f is larger, C_f is optimal, while C_n becomes optimal when Ω_n is larger.

If Jammer's parameters are given, to maximize the covert throughput, Alice needs to transmit with the maximum feasible power satisfying the covertness constraint (S1). Since Alice's transmission rate is constraint-independent, according to *Proposition 1*, the one that maximizes covert throughput (either C_f or C_n) should be chosen. Different from the optimal design at Jammer, the optimal design at Alice is unique.

C. Global Optimal Design

In this subsection, we aim at maximizing the covert throughput from global perspective. In other words, we jointly design the transmission parameters of Alice and Jammer. The optimization problem we face in this case is (P1).

The first thing we need to discuss is still the feasibility of the optimization problem such that (P1) always has a solution. This can be derived from *Lemmas 2* and 3. Also according to *Theorem 1*, for any $P_m > 0$ and $\epsilon \in (0, \frac{1}{2})$, there exists P_{\min} , P_{\max} and P_a , satisfying $0 < P_a \le P_{\min} < P_{\max}$, $\frac{1}{2}(P_{\min} + P_{\max}) \le P_m$, and $\frac{P_L}{P_L + P_a} \ge 1 - \epsilon$. Taking $p_j = \frac{P_L}{P_L + P_a}$, as in Table I, we have $\xi^* = p_j \ge 1 - \epsilon$, and $\frac{1}{2}p_j(P_{\min} + P_{\max}) \le P_m$. Hence, there are always feasible parameters that satisfy the constraints (S1) and (S2), which leads to that there is always a feasible solution to (P1).

Since the constraints (S1) and (S2) are independent of R, according to *Proposition 1*, (P1) can be transformed into

(P1.3):
$$\max_{P_a, P_{\min}, P_{\max}, p_j} \max(\Omega_f, \Omega_n)$$

s.t. (S1), (S2). (48)

By solving problem (P1.3), the optimal P_a , P_{\min} , P_{\max} , and p_j can be obtained, and then the optimal R can be determined by comparing Ω_f and Ω_n based on *Proposition 1*.

We first present the solution to the optimization problem (P1.3) in the following theorem.

Theorem 4: Alice's optimal transmit power P_a^* , Jammer's optimal transmission probability p_j^* , the optimal minimum AN power P_{\min}^* , and the optimal maximum AN power P_{\max}^* for maximizing the covert throughput are given by $P_a^* = \frac{2\epsilon}{1-\epsilon^2}P_m$, $p_j^* = 1 - \epsilon$, $P_{\min}^* = \frac{2\epsilon}{1-\epsilon^2}P_m$, and $P_{\max}^* = \frac{2}{1-\epsilon^2}P_m$, respectively.

Proof: According to Lemma 2, we have $P_{\max} \ge \frac{1}{\epsilon}P_a$ for any given p_j and P_a . Moreover, P_a achieves the maximum value of $\frac{2\epsilon}{1-\epsilon^2}P_m$ when $p_j = 1 - \epsilon$, $P_{\min} = P_a$, and $P_{\max} = \frac{1}{\epsilon}P_a$. Thus,

ſ

$$\Omega_{f} = (1 - p_{j}) \log_{2} \left(1 + \frac{P_{a}}{\sigma_{b}^{2}} \right)$$

$$\stackrel{(a)}{\leq} \epsilon \log_{2} \left(1 + \frac{2\epsilon}{1 - \epsilon^{2}} \frac{P_{m}}{\sigma_{b}^{2}} \right),$$

$$\Omega_{n} = \log_{2} \left(1 + \frac{P_{a}}{\sigma_{b}^{2} + P_{\max}} \right)$$

$$\stackrel{(b)}{\leq} \log_{2} \left(1 + \frac{P_{a}}{\sigma_{b}^{2} + \frac{1}{\epsilon}P_{a}} \right)$$

$$\stackrel{(c)}{\leq} \log_{2} \left(1 + \frac{2\epsilon P_{m}}{(1 - \epsilon^{2})\sigma_{b}^{2} + 2P_{m}} \right),$$
(49)
$$(50)$$

where (a) follows by applying $p_j \ge 1 - \epsilon$ and $P_a \le \frac{2\epsilon}{1-\epsilon^2}P_m$, (b) follows that $P_{\max} \ge \frac{1}{\epsilon}P_a$, and (c) is due to $P_a \le \frac{2\epsilon}{1-\epsilon^2}P_m$. Thus, either Ω_f or Ω_n can be the maximum covert throughput when $p_j = 1 - \epsilon$, $P_{\min} = P_a = \frac{2\epsilon}{1-\epsilon^2}P_m$, and $P_{\max} = \frac{1}{\epsilon}P_a = \frac{2}{1-\epsilon^2}P_m$.

Intuitively, when $P_{\min} = 0$, Jammer has a lower average power compared to the case of $P_{\min} > 0$. However, to satisfy the covertness constraint, AN needs to be transmitted with a higher probability. Thus, Jammer's average power consumption becomes higher. Meanwhile, when $P_{\min} = 0$, Alice must transmit messages with a lower power, which reduces the covert throughput. Therefore, the optimal value of P_{\min} always satisfies $P_{\min} > 0$. When Jammer transmits AN with the minimum feasible probability $1 - \epsilon$, Alice's transmit power should be the same as the minimum jamming power P_{\min}^* . In this way, the maximum covert throughput can be achieved.

We then present the explicit expression for Alice's optimal transmission rate in the following proposition.

Proposition 2: Alice's optimal transmission rate R^* for maximizing the covert throughput is given by

$$R^* = \begin{cases} C_f, & \frac{P_m}{\sigma_b^2} \ge \rho^* \\ C_n, & \frac{P_m}{\sigma_b^2} \le \rho^*, \end{cases}$$
(51)

where ρ^* is the only positive solution of

^ D

$$\epsilon \ln\left(1 + \frac{2\epsilon\rho}{1 - \epsilon^2}\right) = \ln\left(1 + \frac{2\epsilon\rho}{1 - \epsilon^2 + 2\rho}\right).$$
 (52)

Proof: Let
$$\rho \equiv \frac{I_m}{\sigma_b^2}$$
 and
 $l(\rho) \triangleq \epsilon \ln \left(1 + \frac{2\epsilon\rho}{1 - \epsilon^2}\right) - \ln \left(1 + \frac{2\epsilon\rho}{1 - \epsilon^2 + 2\rho}\right).$

According to *Theorem 4*, if $l(\rho) > 0$, then $\Omega_f > \Omega_n$, and $R^* = C_f$ can be derived. Similarly, $R^* = C_n$ if $l(\rho) < 0$. Consider the derivative of $l(\rho)$, which is given by

$$l'(\rho) = 2\epsilon \frac{4\epsilon\rho^2 + 2\epsilon\left(1 - \epsilon^2\right)\rho - \left(1 - \epsilon^2\right)^2}{\left(1 - \epsilon^2 + 2\epsilon\rho\right)\left(1 - \epsilon^2 + 2\rho\right)\left(1 - \epsilon + 2\rho\right)}.$$

Let $l_1(\rho) \triangleq 4\epsilon\rho^2 + 2\epsilon(1-\epsilon^2)\rho - (1-\epsilon^2)^2$ and $l_2(\rho) \triangleq (1-\epsilon^2+2\epsilon\rho)(1-\epsilon^2+2\rho)(1-\epsilon+2\rho)$. We note that for any $\epsilon \in (0, \frac{1}{2})$ and $\rho > 0$, we have $l_2(\rho) > 0$, thus the sign of $l'(\rho)$ is determined by that of $l_1(\rho)$. Let $l_1(\rho) = 0$. It has a positive root $\rho_1 = \frac{1}{4}(1-\epsilon^2)(\sqrt{1+\frac{4}{\epsilon}}-1)$ and a negative root $\rho_2 = -\frac{1}{4}(1-\epsilon^2)(\sqrt{1+\frac{4}{\epsilon}}+1)$. Thus, for any $\rho > 0$, we have $l_1(\rho) > 0$ when $\rho > \rho_1$, and $l_1(\rho) < 0$ when $\rho < \rho_1$. This implies that $l'(\rho) < 0$ when $\rho < \rho_1$ while $l'(\rho) > 0$ when $\rho > \rho_1$. Hence, $l(\rho)$ is decreasing on $\rho \in (0, \rho_1)$ and increasing on $\rho \in (\rho_1, +\infty)$. Since l(0) = 0 and there exists $\rho \ge \rho_1$ such that $l(\rho) > 0$. Thus, there exists only one positive solution for $l(\rho) = 0$.

Note that $\epsilon \to 0 \Rightarrow \rho_1 \to +\infty$. Since $\rho^* > \rho_1$, thus $\rho^* \to +\infty$ and $R^* = C_n$ always holds. For $\epsilon \in (0, \frac{1}{2})$ and $P_m > \rho^* \sigma_b^2$, to achieve the maximum covert throughput, Alice should transmit messages at the maximum feasible rate that makes the outage probability $\lambda < 1$ by setting $R = C_f$. Otherwise, Alice should transmit at the maximum feasible rate that makes $\lambda = 0$ by setting $R = C_n$.

V. NUMERICAL RESULTS

In this section, we present numerical results to verify our analysis and examine the performance of the considered covert communication strategy.

We first compare the maximum covert throughput achieved by probabilistic and continuous jamming strategies, represented by Ω_p^* and Ω_c^* , respectively. As demonstrated in Figs. 2-3, we first confirm that with a fixed ϵ or P_m/σ_h^2 , Ω_p^* is always larger than Ω_c^* . This means that the probabilistic jamming can achieve a higher maximum covert throughput than the continuous jamming. We note that the continuous jamming strategy is a special case of the proposed probabilistic jamming strategy with $p_i = 1$. The specific reason for this observation is that the optimal values of P_a , P_{\min} and P_{\max} for continuous jamming are $2\epsilon P_m$, 0 and $2P_m$, respectively. Thus, according to *Proposition 1*, the maximum covert throughput achieved by the continuous jamming is the optimal value of R, which is given by $\Omega_c^* = \log_2 \left(1 + \frac{2\epsilon P_m}{\sigma_{\star}^2 + 2P_m} \right)$. In contrast, the maximum covert throughput achieved by the probabilistic jamming strategy is $\max\{\Omega_f^*, \Omega_n^*\}$. We also note that, as P_m/σ_b^2 increases, the value of Ω_c^* saturates to a constant independent of P_m/σ_b^2 , while the value of Ω_{f}^{*} increases continuously. This explains the reason why the probabilistic jamming strategy is capable of significantly outperforming the continuous jamming strategy when P_m/σ_b^2 is larger than a specific value, as observed from Figs. 2-3.

In Figs. 4-5, we examine the impacts of the covertness constraint parameter ϵ and Jammer's average power constraint P_m on Alice's optimal transmission rate and transmission power, i.e., R^* and P_a^* , Jammer's optimal transmission probability

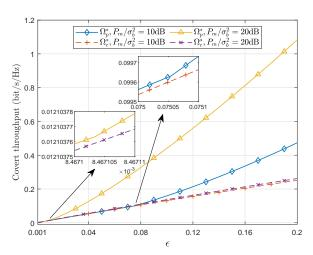


Fig. 2. Maximum covert throughput achieved by the probabilistic and continuous jamming strategies Ω_p^* and Ω_c^* , versus the covertness constraint ϵ .

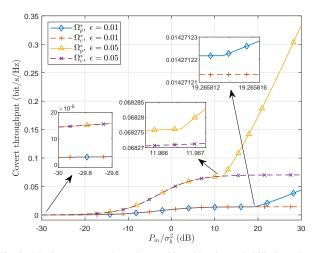


Fig. 3. Maximum covert throughput achieved by the probabilistic and continuous jamming strategies Ω_p^* and Ω_c^* , versus the ratio of the average jamming power constraint parameter and Bob's receiver noise variance P_m/σ_b^2 .

 p_j^* , the optimal distribution parameters of AN transmit power (P_{\min}^*, P_{\max}^*) . As proved in *Theorem 4*, Jammer's optimal minimum jamming power is the same as Alice's optimal transmit power, i.e., $P_a^* = P_{\min}^* > 0$. Hence, we omit P_a^* in both plots. First of all, the curves presented in the two figures confirm the correctness of our analysis presented in *Theorem 4* and *Proposition 2*. Specifically, p_j^* decreases with ϵ , which means that Jammer is less likely to transmit AN as the covertness requirement becomes less stringent. In addition, we can observe a sudden jump on Alice's optimal transmission rate R^* for the larger P_m/σ_b^2 . This is due to the swap of R^* between C_f and C_n , as presented in *Proposition 2*. Further, we see that P_{\min}^* increases with ϵ while P_{\max}^* does not change much with ϵ . The latter observation is mainly due that the considered ϵ is small.

VI. CONCLUSION

In this work, we analyzed the detection performance of the adversary and the transmission performance of covert communication with probabilistic jamming on AWGN channels based

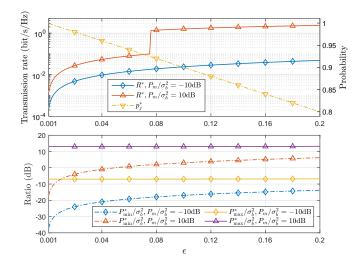


Fig. 4. Optimal system parameters R^* , p_j^* , P_{\min}^* , and P_{\max}^* of the probabilistic jamming strategy versus the covertness constraint parameter ϵ .

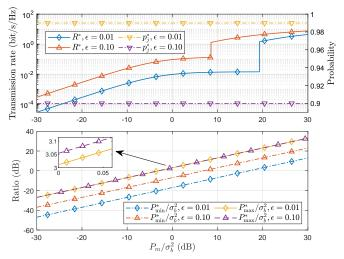


Fig. 5. Optimal system parameters R^* , p_j^* , P_{\min}^* , and P_{\max}^* of the probabilistic jamming strategy versus the ratio of the average jamming power constraint parameter and Bob's receiver noise variance P_m/σ_h^2 .

on a radiometer detector. Adopting the minimum total detection error probability and covert throughput as the metrics, their closed-form expressions were derived, and the scheme to maximize covert throughput was presented. By formulating and solving the optimization problem of maximizing covert throughput subject to a covertness constraint and an average jamming power constraint, the optimal design was derived from the transmitter, the jammer and the global perspectives, respectively. Our numerical results show that the proposed strategy with a probabilistic jammer can achieve a higher covert throughput than that with a continuous jammer under the same covertness and average jamming power constraints. It was revealed that the minimum jamming power should be the same as Alice's transmit power, which depends on the required covertness level and the available average jamming power.

APPENDIX A Proof of Theorem 1

Denote the integral interval of η , the discrete distribution point, the continuous distribution interval and the non-zero distribution interval of $f_{P_w}(x|\mathcal{H}_0)$ by I_i , I_d , I_c , and I_f , respectively. Specifically, $I_i = [\gamma - P_a, \gamma)$, $I_d = \{\sigma_w^2\}$, $I_c = (\sigma_w^2 + P_{\min}, \sigma_w^2 + P_{\max})$, and $I_f = [\sigma_w^2, \sigma_w^2 + P_{\max})$. By using *Lemma 1*, we analyze the value of γ by case to obtain η^* and γ^* in the following.

- Case P_a ≥ P_{max}: As shown in Fig. 6(a) and 6(b), as long as I_f ⊆ I_i, η can take the maximum value of 1. Thus, we have γ* = [σ²_w + P_{max}, σ²_w + P_a], η* = 1.
- 2) Case P_a ≤ min(P_{min}, P_L): As shown in Figs. 6(c) and 6(d), I_i can cover I_d or a segment of I_c. When I_d ⊆ I_i, we have γ* = (σ²_w, σ²_w + P_a], η* = q_j. When I_i covers a segment of I_c, η achieves the maximum value in the case I_i ⊆ I_c, we have γ* = [σ²_w + P_{min} + P_a, σ²_w + P_{max}], η* = p_j P_a/P_L. Thus if q_j > p_j P_a/P_L ⇒ p_j < P_L/P_L+P_a, then I_d ⊆ I_i. If p_j > P_L/P_L+P_a, then I_i ⊆ I_c.
 3) Case max(P)
- 3) Case max(P_{min}, P_L)^a < P_a < P_{max}: As shown in Fig. 6(e) and 6(f), I_i can cover I_d and a segment of I_c or the entire I_c. When I_i covers I_d and a segment of I_c, then γ* = σ²_w + P_a, η* = 1-p_j P_{max}-P_a/P_L. When I_c ⊆ I_i, then γ* = [σ²_w + P_{max}, σ²_w + P_{min} + P_a], η* = p_j. Hence, if p_j > 1 p_j P_{max}-P_a/P_L ⇒ p_j > P_L/P_L+P_{max}-P_a, then I_i should cover I_c. If p_j < P_L < P_L < P_L + P_{max}-P_a, then I_i should cover I_d and a segment of I_c.
- 4) Case $P_{\min} < P_a \leq P_L$: As shown in Fig. 6(g) and 6(h), I_i can cover I_d and a segment of I_c or only a segment of I_c . If I_i covers I_d and a segment of I_c , we have $\gamma^* = \sigma_w^2 + P_a$, $\eta^* = 1 - p_j \frac{P_{\max} - P_a}{P_L}$. If I_i covers only a segment of I_c , we have $\gamma^* = [\sigma_w^2 + P_{\min} + P_a, \sigma_w^2 + P_{\max}]$, $\eta^* = p_j \frac{P_a}{P_L}$. As such, if $p_j \frac{P_a}{P_L} > 1 - p_j \frac{P_{\max} - P_a}{P_L} \Rightarrow p_j > \frac{P_L}{P_{\max}}$, then I_i should cover only a segment of I_c . If $p_j < \frac{P_L}{P_{\max}}$, then I_i should cover both I_d and a segment of I_c .
- 5) Case $P_L < P_a \le P_{\min}$: As shown in Fig. 6(i) and 6(j), I_i can cover I_d or the entire I_c . When $I_d \subseteq I_i$, we have $\gamma^* = (\sigma_w^2, \sigma_w^2 + P_a], \ \eta^* = q_j$. When $I_c \subseteq I_i$, we have $\gamma^* = [\sigma_w^2 + P_{\max}, \sigma_w^2 + P_{\min} + P_a], \ \eta^* = p_j$. Thus if $q_j > p_j \Rightarrow p_j < \frac{1}{2}$, then $I_d \subseteq I_i$. If $p_j > \frac{1}{2}$, then $I_i \subseteq I_c$.

The above analyses are based on the condition of $0 < p_j < 1$. It is easy to verify that they are also true for the condition $p_j = 1$, except that for the case of $P_a \ge P_{\max}$, where $\gamma^* = [\sigma_w^2 + P_{\max}, \sigma_w^2 + P_{\min} + P_a]$.

Summarizing the above arguments completes the proof.

APPENDIX B Proof of Lemma 2

Applying *Corollary 1*, for given p_j and P_a , the constraints (S1) and (S2) can be written as

$$\begin{cases} \frac{P_{\min} - P_a}{P_{\max} - P_a} \ge 1 - \frac{p_j}{1 - \epsilon} \\ P_{\max} - P_{\min} \ge \frac{p_j}{\epsilon} P_a \\ P_{\max} + P_{\min} \le \frac{2}{p_j} P_m, \end{cases}$$
(53)

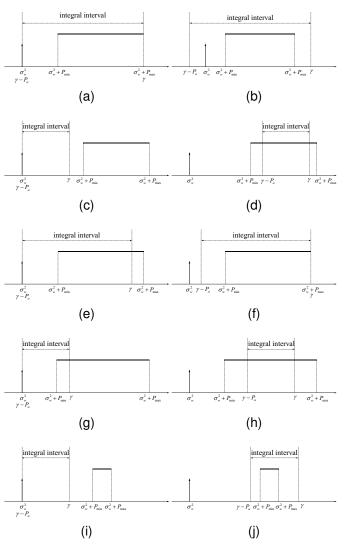


Fig. 6. The integral interval of η .

which represents the region of a triangle above the horizontal axis, as the region consisting of region I and II shown in Fig. 7, where the coordinates of seven interception points P_0, \ldots, P_6 are provided in the title.

For feasibility, P_4 must be above P_1 , i.e.,

$$\frac{2}{p_j}P_m - \frac{1}{\epsilon}P_a \ge \frac{1 - p_j}{\epsilon}P_a \tag{54}$$

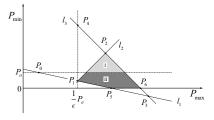
Solving (54), we have

$$P_a \le \frac{2\epsilon}{2p_j - p_j^2} P_m = \frac{2\epsilon}{1 - (1 - p_j)^2} P_m \le \frac{2\epsilon}{1 - \epsilon^2} P_m,$$
 (55)

$$p_j \leq \begin{cases} 1, & P_a \leq 2\epsilon P_m \\ 1 - \sqrt{1 - 2\epsilon \frac{P_m}{P_a}}, & 2\epsilon P_m \leq P_a \leq \frac{2\epsilon}{1 - \epsilon^2} P_m. \end{cases}$$
(56)

Then, referring to Fig. 7, the feasible ranges of values for $P_{\rm min}$ and $P_{\rm max}$ can be derived.

Besides, according to (22), to achieve non-zero covert throughput, one should have $R \leq C_f$.



APPENDIX C Proof of Theorem 2

Denote the minimum value of λ by λ^* . For any given feasible P_a and R, according to the expression of λ , (21), we have $P_r \geq 0$, and when $P_{\max} \leq P_r$, λ achieves the minimum value of 0, i.e., $\lambda^* = 0$. According to *Lemma* 2 and Fig. 7, $\min(P_{\max}) = \frac{P_a}{\epsilon}$ always holds. Thus, in the case $P_r \geq \frac{P_a}{\epsilon}$, $\lambda^* = 0$ only if the additional constraint $P_{\max} \leq P_r$ is satisfied.

In the case $P_r \leq \frac{P_a}{\epsilon}$, $P_{\max} \geq P_r$ always holds, as per (21). Depending on the relationship between P_{\min} and P_r , λ has two different forms of expressions. Given feasible p_j , λ is smaller for $P_{\min} < P_r$ than that for $P_{\min} > P_r$. Therefore, we need to analyze the feasible range of values of P_{\min} . Denote the ordinate of P_3 by $y_3 = \frac{2(1-\epsilon-p_j)P_m+p_j^2P_a}{2(1-\epsilon)p_j-p_j^2}$. Consider the derivative of y_3 w.r.t. p_j , which is given by

$$y'_{3} = \frac{2(1-\epsilon)P_{m}}{p_{j}^{2}[2(1-\epsilon)-p_{j}]^{2}}g(p_{j}),$$
(57)

where $g(p_j) = -\left(\frac{1}{1-\epsilon} - \frac{P_a}{P_m}\right)p_j^2 + 2p_j - 2(1-\epsilon)$. Since $\epsilon < \frac{1}{2}$, and $P_a \le \frac{2\epsilon}{1-\epsilon^2}P_m$, we have $\frac{1}{1-\epsilon} - \frac{P_a}{P_m} > 0$. When $P_a \le \frac{1}{2(1-\epsilon)}P_m$, we have $g(p_j) \le 0$. When $P_a > \frac{1}{2(1-\epsilon)}P_m$, and $p_{j1} < p_j < p_{j2}$, we have $g(p_j) > 0$, where $p_{j1,j2} = (1-\epsilon) \frac{P_m \pm \sqrt{2(1-\epsilon)}P_a P_m - P_m^2}{P_m - (1-\epsilon)P_a}$. Since $2\epsilon < \frac{1}{2(1-\epsilon)}$ always holds for $\epsilon \in (0, \frac{1}{2})$, when $P_a > \frac{1}{2(1-\epsilon)}P_m$, for feasibility, we have $p_j \le 1 - \sqrt{1-2\epsilon\frac{P_m}{P_a}} < p_{j1}$, and thus $g(p_j) < 0$. Hence, for any given feasible p_j , we have $g(p_j) \le 0$, and thus $y'_3 \le 0$, i.e., P_3 moves down as p_j increases. When $p_j = 1-\epsilon$, we have $y_3 = P_a$, i.e., the minimum feasible values of P_{\min} is P_a . With some algebraic calculations, when $P_a \le 2\epsilon P_m$, and $p_j \ge p_{j0}$, we have $y_3 \le 0$, where $p_{j0} = \frac{P_m - \sqrt{P_m^2 - 2(1-\epsilon)}P_m P_a}{P_a}$, i.e., the minimum feasible values of P_{\min} is zero. In what follows, we analyze the value of λ case by case to obtain the optimal design when $P_r \le \frac{1}{\epsilon}P_a$.

1) Case $P_a \leq P_r \leq \frac{1}{\epsilon}P_a$: Note that $\min(P_{\min}) \leq P_r$ always holds. Thus, for any given feasible p_j , there exists feasible P_{\min} that satisfies $P_{\min} \leq P_r$. If $P_a \leq$ $2\epsilon P_m$, $p_j \ge p_{j0}$, and $P_{\max} \ge \frac{p_j}{p_j + \epsilon - 1}P_a$, we have $\min(P_{\min}) = 0$, as per (21),

$$\lambda \stackrel{(a)}{\geq} p_j \frac{P_{\max} - P_r}{P_{\max} - P_{\min}} \stackrel{(b)}{\geq} p_j \left(1 - \frac{P_r}{P_{\max}} \right)$$

$$\stackrel{(c)}{\geq} p_j \left(1 - \frac{P_r}{P_a} \right) + (1 - \epsilon) \frac{P_r}{P_a} \stackrel{(d)}{\geq} 1 - \epsilon \frac{P_r}{P_a},$$
(58)

where (a) follows by using $P_{\min} \leq P_r$, (b) is due to the application of $P_{\min} \geq 0$, (c) follows from $P_{\max} \geq \frac{p_j}{p_j + \epsilon - 1} P_a$, and (d) is due to $p_j \leq 1$. Otherwise, $\min(P_{\min}) = \frac{1 - \epsilon - p_j}{1 - \epsilon} P_{\max} + \frac{p_j}{1 - \epsilon} P_a$,

$$\begin{split} \lambda &\stackrel{(a)}{\geq} p_j \frac{P_{\max} - P_r}{P_{\max} - P_{\min}} \\ &\stackrel{(e)}{\geq} (1 - \epsilon) \left(1 - \frac{P_r - P_a}{P_{\max} - P_a} \right) \\ &\stackrel{(f)}{\geq} 1 - \epsilon \frac{P_r}{P_a}, \end{split} \tag{59}$$

where (e) follows that $P_{\min} \geq \frac{1-\epsilon-p_j}{1-\epsilon}P_{\max} + \frac{p_j}{1-\epsilon}P_a$, and (f) is due to $P_{\max} \geq \frac{1}{\epsilon}P_a$. Note that if $P_a = P_r$, we have $\lambda = 0$ when $P_{\min} = \frac{1-\epsilon-p_j}{1-\epsilon}P_{\max} + \frac{p_j}{1-\epsilon}P_a$. i.e., when the point (P_{\max}, P_{\min}) is on the line l_1 as shown in Fig. 7. Thus, the optimal design can be given by (33). If $P_r = P_a$, then we have $\lambda = 1 - \epsilon \frac{P_r}{P_a}$ when $P_{\max} = \frac{P_a}{\epsilon}$, the optimal design can be given by (32).

2) Case $P_r < P_a$: As per (29) and (21), if $P_{\min} \ge P_r$, we have $\lambda = p_j \ge 1 - \epsilon$, while if $P_{\min} \le P_r$, we have

$$\lambda = p_j \frac{P_{\max} - P_r}{P_{\max} - P_{\min}}$$

$$\stackrel{(e)}{\geq} (1 - \epsilon) \left(1 + \frac{P_a - P_r}{P_{\max} - P_a} \right) > 1 - \epsilon.$$
(60)

Hence, $\lambda^* = 1 - \epsilon$, and the optimal design can be given by (34).

Summarizing and converting the conditions w.r.t. P_r to w.r.t. R completes the proof.

References

- X. Chen, F. Gao, M. Qiu, J. Zhang, S. Yan, and F. Shu, "Achieving covert communication with a probabilistic friendly jammer," in *Proc. IEEE Globecom, accepted*, Dec. 2023.
- [2] S. Yan, X. Zhou, J. Hu, and S. V. Hanly, "Low probability of detection communication: Opportunities and challenges," *IEEE Wireless Commun.*, vol. 26, no. 5, pp. 19–25, Oct. 2019.
- [3] B. A. Bash, D. Goeckel, and D. Towsley, "Limits of reliable communication with low probability of detection on awgn channels," *IEEE J. Sel. Areas Commun.*, vol. 31, no. 9, pp. 1921–1930, Sep. 2013.
- [4] P. H. Che, M. Bakshi, and S. Jaggi, "Reliable deniable communication: Hiding messages in noise," in 2013 IEEE Int. Symp. Inf. Theory, Jul. 2013, pp. 2945–2949.
- [5] L. Wang, G. W. Wornell, and L. Zheng, "Fundamental limits of communication with low probability of detection," *IEEE Trans. Inf. Theory*, vol. 62, no. 6, pp. 3493–3503, Jun. 2016.
- [6] K. S. K. Arumugam and M. R. Bloch, "Keyless covert communication over multiple-access channels," in 2016 IEEE Int. Symp. Inf. Theory (ISIT), Jul. 2016, pp. 2229–2233.
- [7] A. Abdelaziz and C. E. Koksal, "Fundamental limits of covert communication over mimo awgn channel," in 2017 IEEE Conf. Commun. and Netw. Security (CNS), Oct. 2017, pp. 1–9.
- [8] J. Hu, S. Yan, F. Shu, and J. Wang, "Covert transmission with a selfsustained relay," *IEEE Trans. Wireless Commun.*, vol. 18, no. 8, pp. 4089–4102, Aug. 2019.

- [9] J. Si, Z. Li, Y. Zhao, J. Cheng, L. Guan, J. Shi, and N. Al-Dhahir, "Covert transmission assisted by intelligent reflecting surface," *IEEE Trans. Wireless Commun.*, vol. 69, no. 8, pp. 5394–5408, Aug. 2021.
- [10] C. Wang, Z. Li, J. Shi, and D. W. K. Ng, "Intelligent reflecting surfaceassisted multi-antenna covert communications: Joint active and passive beamforming optimization," *IEEE Trans. Wireless Commun.*, vol. 69, no. 6, pp. 3984–4000, Jun. 2021.
- [11] B. He, S. Yan, X. Zhou, and V. K. N. Lau, "On covert communication with noise uncertainty," *IEEE Commun. Lett.*, vol. 21, no. 4, pp. 941– 944, Apr. 2017.
- [12] J. Wang, W. Tang, Q. Zhu, X. Li, H. Rao, and S. Li, "Covert communication with the help of relay and channel uncertainty," *IEEE Wireless Commun. Lett.*, vol. 8, no. 1, pp. 317–320, Feb. 2019.
- [13] T. V. Sobers, B. A. Bash, S. Guha, D. Towsley, and D. Goeckel, "Covert communication in the presence of an uninformed jammer," *IEEE Trans. Wireless Commun.*, vol. 16, no. 9, pp. 6193–6206, Sep. 2017.
- [14] K. Shahzad, X. Zhou, S. Yan, J. Hu, F. Shu, and J. Li, "Achieving covert wireless communications using a full-duplex receiver," *IEEE Trans. Wireless Commun.*, vol. 17, no. 12, pp. 8517–8530, Dec. 2018.
- [15] X. Lu, S. Yan, W. Yang, M. Li, and D. W. K. Ng, "Covert communication with time uncertainty in time-critical wireless networks," *IEEE Trans. Wireless Commun.*, vol. 22, no. 2, pp. 1116–1129, Feb. 2023.
- [16] K. Li, P. A. Kelly, and D. Goeckel, "Optimal power adaptation in covert communication with an uninformed jammer," *IEEE Trans. Wireless Commun.*, vol. 19, no. 5, pp. 3463–3473, May 2020.
- [17] O. Shmuel, A. Cohen, O. Gurewitz, and A. Cohen, "Multi-antenna jamming in covert communication," in 2019 IEEE Int. Symp. Inf. Theory (ISIT), Jul. 2019, pp. 987–991.
- [18] S. Yan, B. He, X. Zhou, Y. Cong, and A. L. Swindlehurst, "Delayintolerant covert communications with either fixed or random transmit power," *IEEE Trans. Inf. Forensics Security*, vol. 14, no. 1, pp. 129–140, Jan. 2019.
- [19] K. Shahzad, X. Zhou, and S. Yan, "Covert wireless communication in presence of a multi-antenna adversary and delay constraints," *IEEE Trans. Veh. Technol.*, vol. 68, no. 12, pp. 12432–12436, Dec. 2019.
- [20] W. Yang, X. Lu, S. Yan, F. Shu, and Z. Li, "Age of information for shortpacket covert communication," *IEEE Wireless Commun. Lett.*, vol. 10, no. 9, pp. 1890–1894, Sep. 2021.
- [21] R. Ma, W. Yang, K. Cheng, and X. Lu, "Probabilistic jamming aided covert communication in the finite blocklength regime," in 2022 14th Int. Conf. Wireless Commun. and Signal Process. (WCSP), Nov. 2022, pp. 309–314.
- [22] X. Lu, Y. Huang, S. Yan, W. Yang, and P. Haskell-Dowland, "Energyefficient covert wireless communication through probabilistic jamming," *IEEE Wireless Commun. Lett.*, pp. 1–1, May 2023.
- [23] T.-X. Zheng, H.-M. Wang, D. W. K. Ng, and J. Yuan, "Multi-antenna covert communications in random wireless networks," *IEEE Trans. Wireless Commun.*, vol. 18, no. 3, pp. 1974–1987, Mar. 2019.