Theoretical determination of Ising-type transition by using the Self-Consistent Harmonic Approximation

A. R. Moura^{1,*}

¹Departamento de Física, Universidade Federal de Viçosa, 36570-900, Viçosa, Minas Gerais, Brazil (Dated: September 20, 2023)

Over the years, the Self-Consistent Harmonic Approximation (SCHA) has been successfully utilized to determine the transition temperature of many different magnetic models, particularly the Berezinskii-Thouless-Kosterlitz transition in two-dimensional ferromagnets. More recently, the SCHA has found application in describing ferromagnetic samples in spintronic experiments. In such a case, the SCHA has proven to be an efficient formalism for representing the coherent state in the ferromagnetic resonance state. One of the main advantages of using the SCHA is the quadratic Hamiltonian, which incorporates thermal spin fluctuations through renormalization parameters, keeping the description simple while providing excellent agreement with experimental data. In this article, we investigate the SCHA application in easy-axis magnetic models, a subject that has not been adequately explored to date. We obtain both semiclassical and quantum approaches of the SCHA for a general anisotropic magnetic model and employ them to determine various quantities such as the transition temperature, spin-wave energy spectrum, magnetization, and critical exponents. To verify the accuracy of the method, we compare the SCHA results with experimental and Monte Carlo simulation data for many distinct well-known magnetic materials.

Keywords: Magnetism; Self-Consistent Harmonic Approximation; Ising-type transition

I. INTRODUCTION AND MOTIVATION

The continuous advancements in material science have driven the device miniaturization to sizes approaching the atomic scale. In this scale, dimensionality plays a crucial role and, usually, the three-dimensional Physics of macroscopic models does not apply as one might expect. An example of this is the Berezinskii-Thouless-Kosterlitz (BKT) transition, defined by a topological phase transition exclusively of two-dimensional models with order parameters exhibiting continuous O(2) symmetry, typically found in magnetic models with easyplane anisotropy. The BKT transition was initially confirmed in the superfluid state of thin Helium films[1], as well as in controlled experiments involving ultracold trapping of 2D Bose gas[2]. Although the theoretical analysis of BKT transition has been performed in magnetic models over the years, obtaining experimental results has been challenging due to the difficulty of finding genuine two-dimensional magnetic materials with planar anisotropy. In many cases, the systems studied are quasi-two-dimensional magnets composed of weakly coupled layers. It is only recently that the synthesis of twodimensional magnetic compounds, such as those based on rare-earth oxide YbMgGaO₄[3, 4], has made it possible to observe the occurrence of the BKT transition in magnetic models[5].

Contrary to the easy-plane scenario, we have the 2D magnetic models with easy-axis anisotropy, which break the continuous internal symmetry and provide an Ising-type transition. It should be noted that in this case, the

Mermin-Wagner theorem does not apply, and even a minor anisotropy is sufficient to induce a finite transition temperature [6-8]. In addition, since the first synthesis of graphene monolayers[9], there has been tremendous interest in utilizing low-dimensional materials for technological applications. Specifically, numerous studies focused on the deployment of spintronic devices, which employ spin rather than electronic charge for processing and storing information[10, 11]. However, graphene is a strongly diamagnetic material and shows a weak spin-orbit coupling[12], which hinders its effectiveness as a spin current detector via Inverse Spin-Hall Effect[13]. On the other hand, the recent development of the 2D van der Waals magnets[14-16] has further intensified research in low-dimensional magnets. For instance, Torelli et al. used Monte Carlo simulation models to investigate the role of anisotropy in several two-dimensional magnets[17], some of which exhibit order even at room temperature.

As it is well-known, there is no theoretical method capable of yielding exact results in two-dimensional magnetic models, and approximations are required to extract any physical information about the system. Among the most traditional methods, we have bosonic representations such as the Holstein-Primakoff (HP), Schwinger, and Dyson-Maleev formalism, which replace the spin by magnon annihilation/creation operators (for a review of bosonic representations, and other methods, see Ref. [18, 19]. Each method is more or less convenient depending on the magnetic system properties, but in the simpler description of non-interacting spin waves, they all result in quadratic models. However, eventually, the traditional quadratic representation is not suficient to describe the properties even as an initial approximation. In the spin conductivity evaluation, for example, the first

^{*} antoniormoura@ufv.br

non-null contributions arise from terms associated with interacting magnons[20]. These contributions necessitate the inclusion of terms beyond the second order in the Hamiltonian. In these scenarios, an extensive perturbative analysis is required, and the solution can be hard to be obtained. Therefore, the SCHA formalism emerges as an alternative to the traditional bosonic representations in order to address these complexities.

The main idea of the SCHA is the replacement of the original spin Hamiltonian by another one containing only quadratic terms, similar to the aforementioned methods, involving the canonically conjugate fields (operators, in the quantum approach) φ and S^z . However, unlike the Holstein-Primakoff formalism, the SCHA includes spin fluctuations through self-consistently solved renormalization parameters. Therefore, the SCHA model is simultaneously simple and precise in determining the thermodynamics of ordered phases in magnetic materials. Indeed, over the years, the SCHA has been successfully used to determine the critical temperature [7, 21–25], the topological BKT transition [21, 24, 26–36], and the large-D quantum phase transition [37-41] in a wide variety of magnetic models. In addition, the description by using canonically conjugate fields supply the most convenient formalism to describe coherent states in magnetism, as demonstrated by Moura and Lopes[42]. More recently, Moura has applied the same formalism to present a detailed theoretical analysis of the ferromagnetic resonance and spin pumping process at the ferromagnetic/normal metal junction[43].

In this paper, we employ the SCHA to analyze ferro and antiferromagnetic 2D models exhibiting easy-axis anisotropy. While the method has been extensively utilized to investigate magnetic models with easy-plane anisotropy, we have a dearth of studies focusing on the effects of easy-axis anisotropy. Therefore, we developed the SCHA formalism for determining the properties of anisotropic two-dimensional magnetic models, which are given by the Hamiltonian

$$H = \pm J \sum_{\langle i,j \rangle} (S_i^y S_j^y + S_i^z S_j^z + \lambda_0 S_i^x S_j^x) - g\mu_B \sum_i \mathbf{S_i} \cdot \mathbf{B_i},$$
(1)

where -J (+J) represents the ferromagnetic (antiferromagnetic) coupling, λ_0 is the (bare) anisotropic constant, and the first sum is carried out over nearest-neighbor sites. The last term is the Zeeman energy associated with the magnetic field **B**. For a thin film, we can write $\mathbf{B} = \mu_0(\mathbf{H}_{\text{ext}} - N_x \mathbf{M}_x)$, where \mathbf{H}_{ext} is the external H-field and $-N_x \mathbf{M}_x$ is the demagnetizing field. Here, we are considering the special case with uniform magnetization along the x-axis that provides the demagnetization factors $N_x = 1$, while $N_y = N_z = 0$. In the antiferromagnetic case, $\mathbf{M} = \mathbf{0}$, and there is no demagnetizing field to be considered. For ferromagnetic models, the demagnetizing field effects are considered replacing λ_0 by an effective anisotropy, as demonstrated in the next section. To facilitate the application of the SCHA for-

malism, we consider sites located on the yz-plane while the anisotropy is defined along the x-axis. The easy-axis anisotropy is achieved by setting $\lambda > 1$, and the limit λ approaching infinity corresponds to the Ising model. Alternatively, a uniaxial anisotropy, which also represents easy-axis anisotropic systems, could be considered in replacement of $\lambda S_i^x S_i^x$ with minor modifications. Moreover, other interactions or anisotropies can be easily implemented, enabling the application of formalism in a wide variety of situations. The SCHA proves to be a valuable tool for determining essential properties of the ordered phase, such as the spectrum energy, the transition temperature, the magnetization, and others. The results obtained from SCHA exhibit excellent agreement with numerous experimental and Monte Carlo simulation studies.

II. THE SCHA FORMALISM

As mentioned earlier, the initial step of the SCHA formalism is replacing the spin fields with quadratic representations of angle φ around the z-axis and its conjugate momentum, denoted as S^z . Typically, in problems covering planar anisotropy, we consider spins located on the xy-plane and define the quantization along the z-axis. However, this choice is not mandatory. In the present context, to properly apply the SCHA formalism, we opt to place the spins on the yz-plane, while retaining the x-axis as the magnetization axis, as shown in Fig. (1). Due to the anisotropy, $\varphi \ll 1$ and thus, the transverse

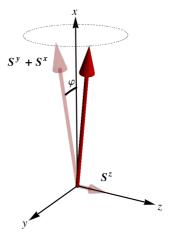


FIG. 1. The quantization axis is adopted along the x axis. S^z and φ are canonically conjugate, and φ is defined as the angle between the spin projection on the xy plane and the x axis.

spin components S^y and S^z are much smaller than the longitudinal component S^x . From the classical point of view, the fields φ_i and S^z_j , on sites i and j, respectively, satisfy the Poisson bracket $\{\varphi_i, S^z_j\} = \delta_{ij}$, and the quantization is achieved by promoting the fields to operators that obey the commutation relation $[\varphi_i, S^z_j] = \delta_{ij}$.

We can consider the spin as a quantum operator from the beginning, and then use the Villain representation[44] to represent the raising operator as $S_i^+ = e^{i\varphi} \sqrt{\tilde{S}^2 - S_i^z(S_i^z + 1)}$, where $\tilde{S} = \sqrt{S(S+1)}$. Alternatively, we can start in the semiclassical limit, for which the spins are represented by three-dimensional vectors. Then, we perform the quantization by the usual second quantization procedure. Since the second approach is more convenient for the present scenario, we will proceed with this approach.

Semiclassical approach

To begin with, we write the Hamiltonian (1) in terms of the φ and S^z fields, which results in

$$H = \frac{J}{2} \sum_{\langle ij \rangle} \left[-(1 + \lambda_0) f_{ij} \cos \Delta \varphi + (1 - \lambda_0) f_{ij} \cos \Sigma \varphi \pm \pm 2S_i^z S_j^z \right] - g\mu_B B^x \sum_i \sqrt{f_{ii}} \cos \varphi_i,$$
 (2)

where $f_{ij} = \sqrt{[S^2 - (S_i^z)^2][S^2 - (S_j^z)^2]}, \ \Delta \varphi = \varphi_j - \varphi_i,$ and $\Sigma \varphi = \varphi_i + \varphi_i$. In the above equation, for the antiferromagnetic model, we apply a rotation of π around the z-axis for one of the sublattices. The quadratic Hamiltonian H_0 is then obtained by expanding the cosines and the fij function in terms of φ and S^z . The dynamics of S^z relies on the choice of Hamiltonian used to determine the time derivative, whether it is H or H_0 . The resulting dynamics are strongly affected by whether the quadratic Hamiltonian or the complicated full version is used. To address this issue, we introduce renormalization parameters ρ_{Δ} , ρ_{Σ} , and ρ_x replacing the cosine functions $\cos \Delta \varphi$, $\cos \Sigma \varphi$, and $\cos \varphi_i$ with the terms $-\rho_{\Delta} \Delta \varphi^2/2$, $-\rho_{\Sigma} \Sigma \varphi^2/2$, and $-\rho_x \varphi^2/2$, respectively. The determination nation of the renormalization parameters aims to optimize the harmonic model, providing the most accurate representation of the system's behavior. Therefore, the quadratic Hamiltonian, in momentum space, is expressed as

$$H_0 = \frac{1}{2} \sum_{q} \left(h_q^{\varphi} \bar{\varphi}_q \varphi_q + h_q^z \bar{S}_q^z S_q^z \right), \tag{3}$$

where $\bar{\varphi}_q = \varphi_{-q}$, $\bar{S}_q^z = S_{-q}^z$. The matrix coefficients are expressed as $h_q^{\varphi} = zJS^2(\lambda\rho_x - \rho_y\gamma_q)$ and $h_q^z = zJ(\lambda\pm\gamma_q)$. Here, $\lambda = \lambda_0 + \lambda_M$, with $\lambda_M = g\mu_B\mu_0M_x/S$. Note that, for antiferromagnetic models, $M_x = 0$ and $\lambda = \lambda_0$. The renormalization parameters $\rho_{x,y}$ are based on an alternative expansion of the angular part. By adopting the ansatz $S^y \approx S\sqrt{\rho_y}\varphi$ and $S^x \approx S-(S^z)^2/2S-S\rho_x\varphi^2/2$, it is a straightforward procedure to demonstrate that the revised expansion yields the same Hamiltonian H_0 with

$$\rho_x = \frac{(\lambda+1)\rho_{\Delta} + (\lambda-1)\rho_{\Sigma}}{2\lambda}, \qquad (4a)$$

$$\rho_y = \frac{(\lambda+1)\rho_{\Delta} - (\lambda-1)\rho_{\Sigma}}{2}. \qquad (4b)$$

$$\rho_y = \frac{(\lambda + 1)\rho_{\Delta} - (\lambda - 1)\rho_{\Sigma}}{2}.$$
 (4b)

For the square lattice, the structure factor is written as $\gamma_q = \cos(q_x/2)\cos(q_y/2)$, considering the unitary lattice parameter, and the number of nearest neighbors is z =4. In Appendix A, we show that the renormalization parameters are obtained from two coupled self-consistent equations given by

$$\rho_{\Delta} = \left(1 - \frac{\langle (S^z)^2 \rangle_0}{S^2}\right) \exp\left(-\frac{\langle \Delta \varphi^2 \rangle_0}{2}\right)$$
 (5a)

$$\rho_{\Sigma} = \left(1 - \frac{\langle (S^z)^2 \rangle_0}{S^2}\right) \exp\left(-\frac{\langle \Sigma \varphi^2 \rangle_0}{2}\right), \quad (5b)$$

where we use the harmonic Hamiltonian H_0 for evaluating the averages. In the semiclassical limit, the Hamiltonian consists of two independent fields, and the thermodynamic averages can be easily determined. Extending the integration limit to $-\infty < \varphi, S^z < \infty$, we deal with Gaussian integrals that provide

$$\langle (S^z)^2 \rangle_0 = S^2 \int_{BZ} \frac{d^2q}{A_{BZ}} \frac{t}{z(\lambda \pm \gamma_q)},$$
 (6)

$$\langle (\Delta \varphi)^2 \rangle_0 = \int_{BZ} \frac{d^2 q}{A_{BZ}} \frac{2(1 - \gamma_q)t}{z(\lambda \rho_x - \rho_y \gamma_q)}, \tag{7}$$

and

$$\langle (\Sigma \varphi)^2 \rangle_0 = \int_{BZ} \frac{d^2 q}{A_{BZ}} \frac{2(1 + \gamma_q)t}{z(\lambda \rho_x - \rho_y \gamma_q)},$$
 (8)

where we define the dimensionless reduced temperature $t = k_B T/JS^2$. The integrals are carried out in the first Brillouin zone with the correspondent area denoted as $A_{\rm BZ} = 8\pi^2.$

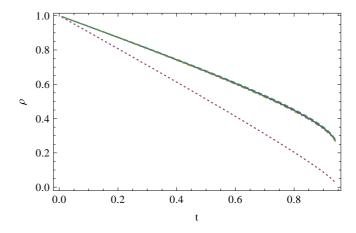


FIG. 2. Temperature dependence of the renormalization parameters ρ_{Δ} , ρ_{Σ} , ρ_{x} , and ρ_{y} , for a classical antiferromagnetic model with $\lambda = 1.05$. The self-consistent equations yield the reduced critical temperature $t_c = 0.94$. The (purple) dotted line represents ρ_{Σ} , while ρ_x , ρ_y , and ρ_{Δ} are given approximately by the same line.

Note that, for small anisotropies, $\delta \lambda = \lambda - 1 \ll 1$, the deviation between the parameters ρ_{Δ} , ρ_{Σ} , and ρ_{x}

is negligible. Indeed, for small $\delta\lambda$, we can write $\rho_x = \rho_\Delta - \delta\lambda(\rho_\Delta - \rho_\Sigma)/2$ and $\rho_y = \rho_\Delta + \delta\lambda(\rho_\Delta - \rho_\Sigma)/2$. Fig. (2) shows the dependence on the temperature for the renormalization parameters ρ_Δ , ρ_Σ , ρ_x , and ρ_y , in an antiferromagnetic model with $\lambda = 1.05$. For this case, the critical temperature provided by the self-consistent equations is $t_c = 0.94$. Using Eq. (11), demonstrated below, the critical temperature is given by $t_c = 0.97$.

The spin dynamics is obtained from the Hamilton equations $\hbar \dot{\varphi}_q = -\partial H_0/\partial \bar{S}^z_q$ and $\hbar \dot{S}^z_q = \partial H_0/\partial \bar{\varphi}_q$, which yield the coupled transverse spin equations

$$\hbar \dot{S}_q^y = -(S\sqrt{\rho_y})h_q^z S_q^z, \tag{9a}$$

$$\hbar \dot{S}_q^z = (S\sqrt{\rho_y})^{-1} h_q^{\varphi} S_q^y. \tag{9b}$$

By adopting the typical elliptical oscillating transverse behavior of the spin field, characterized by the solutions $S_q^y(t) = A_q^y \cos(\omega_q t)$ and $S_q^z(t) = A_q^z \sin(\omega_q t)$, with $A_q^{y,z}$ representing the the transverse amplitudes, we obtain the spin-wave energy $\epsilon_q=\hbar\omega_q=\sqrt{h_q^{\varphi}h_q^z}$. At the lowtemperature limit, the renormalization has a minor effect, and we can assume $\rho_x \approx \rho_y = \rho$ (at T = 0, it is easy to show that $\rho = 1$). Therefore, the spin-wave energy takes on a simpler form denoted as $\epsilon_q = zJ_rS(\lambda - \gamma_q)$ for ferromagnetic insulator, and $\epsilon_q = zJ_rS\sqrt{\lambda^2 - \gamma_q^2}$ for antiferromagnetic one, where we define the temperaturedependent renormalized coupling $J_r(T) = \sqrt{\rho(T)}J$. Note that J_r represents the exchange coupling obtained from experiments at finite temperatures, while the bare value J is the physical parameter only at zero temperature. In addition, due to the anisotropy, both cases show an energy gap, which vanishes when $\lambda = 1$, that suppresses the spin fluctuations resulting in a finite transition temperature. In the long-wavelength limit, the ferromagnetic model shows the usual non-relativistic behavior with $\epsilon_q \approx 4J_r S \delta \lambda + J_r S q^2$, where $\delta \lambda = \lambda - 1$ represents the deviation from the isotropic limit. Considering $\delta\lambda \ll 1$, the antiferromagnet also presents the non-relativistic energy $\epsilon_q = 4J_r S\sqrt{2\delta\lambda} + (J_r S/\sqrt{2\delta\lambda})q^2$ in contrast to the relativistic spectrum $\epsilon_q = (2\sqrt{2}J_rS)q$ obtained in the isotropic model.

At finite temperatures, the evaluation of the renormalization parameters entails the resolution of the system of coupled equations given by Eq. (5). Generally, we perform this assessment through the utilization of self-consistently numeric integration techniques. Nevertheless, under the condition of small anisotropy ($\delta\lambda\ll 1$), we can acquire an analytical expression for t_c . In this case, $\rho_x\approx\rho_y=\rho$, even at high temperatures, close to T_c . Therefore, we can simplify Eq. (7) for obtaining $\langle\Delta\phi^2\rangle_0=[1-\delta\lambda I(\delta\lambda)]t/2\rho$, where

$$I(\delta\lambda) = \int_{BZ} \frac{d^2q}{A_{BZ}} \frac{1}{1 + \delta\lambda \pm \gamma_q}$$
 (10)

The self-consistent equation exhibits an abrupt nonphysical vanishing at the critical temperature t_c . The same behavior is observed in the magnetization obtained from SCHA, as described subsequently. Consequently, this phenomenon leads to an erroneous first-order transition for magnetization. Such anomalies are frequently encountered in theories based on harmonic expansions. Nevertheless, despite this limitation, for temperatures $t < t_c$, the SCHA method provides excellent results, while the formalism exhibits an issue only at temperatures very close to tc. It is worth noting that even for traditional spin representations, such as the Holstein-Primakoff formalism, it is difficult to properly describe the thermodynamics close to the critical temperature. Despite the excellent agreement in the low-temperature regime, when adopting the non-interacting spin-wave limit, the HP representation provides poor results for T_c . In this scenario, it is necessary to incorporate the quartic-order terms, which renormalize the spin-wave energy and thereby furnish a more reasonable critical temperature [45]. On the other hand, the critical temperature t_c obtained from the harmonic approximation is very close to the real critical temperature. Therefore, notwithstanding the imprecise behavior at $t = t_c$, we will consider t_c as a reasonable estimation for the critical temperature. Using the condition $dt/d\rho = 0$, at the critical temperature, it is a straightforward procedure to reach the result

$$t_c(\delta\lambda) = \frac{4}{e + (1 - e\delta\lambda)I(\delta\lambda)},\tag{11}$$

where e is the base of the natural logarithm. In Sec. (III), we will apply Eq. (11) to determine the critical temperature of many experimental and Monte Carlo simulation studies.

Due to the easy-axis anisotropy, the spontaneous magnetization occurs in the direction perpendicular to the yz-plane and $M = \langle S^x \rangle$. Taking into account the uncoupled harmonic fields φ and S^z , the average $\langle S^x \rangle$ for the ferromagnetic model is simply expressed as

$$\frac{M_{\rm FM}}{M_s} = \left(1 - \frac{\langle (S^z)^2 \rangle_0}{2S^2}\right) \exp\left(-\frac{\langle \varphi^2 \rangle_0}{2}\right),\tag{12}$$

where we expand the square root up to first-order and use the equality $\langle \cos \varphi \rangle_0 = \exp(-\langle \varphi^2 \rangle_0/2)$, valid for Gaussian distributions. In the above equation, $M_s = S$ represents the saturation magnetization. For the antiferromagnetic model, it is necessary to analyze each sublattice separately, which results in

$$\frac{M_{\text{AFM}}}{M_s} = \left(1 - \frac{\langle (S^z)^2 \rangle_0}{4S^2}\right) \exp\left(-\frac{\langle \varphi^2 \rangle_0}{4}\right), \quad (13)$$

where the averages are reduced by two because the sublattice average takes into account only half of the sites.

Quantum approach

Although the semiclassical approach proves highly effective in solving large spin models, it is imperative to

treat models featuring half-integer spin as purely quantum models. In the case of planar anisotropy, the quantum SCHA has been formulated by considering the spins in Hamiltonian either as operators[25, 44] or through the quantization of classical fields[27]. Regardless of which mode we used, the final results coincide. Hence, a resembling construction is expected for the easy-axis anisotropic model, and given our prior development of the classical SCHA, we proceed to quantize the Hamiltonian (3) following the conventional procedure of second quantization.

Within the quantum framework, the fields φ and S^z are replaced by operators that satisfy the commutation relation $[\varphi_i, S_j^z] = \delta_{ij}$. Consequently, it becomes advantageous to represent the Hamiltonian in terms of annihilation and creation operators. In favor of the bosonic operators a_q and a_q^{\dagger} , we perform the transformation

$$\varphi_q = \frac{1}{\sqrt{2}} \left(\frac{h_q^z}{h_q^\varphi} \right)^{1/4} (a_q^\dagger + a_{-q}), \tag{14a}$$

$$S_q^z = \frac{i}{\sqrt{2}} \left(\frac{h_q^{\varphi}}{h_q^z}\right)^{1/4} (a_q^{\dagger} - a_{-q}),$$
 (14b)

to yield the quantum harmonic Hamiltonian $H_0 = \sum_q \epsilon_q (a_q^{\dagger} a_q + 1/2)$, where the magnon energy is $\epsilon_q = \sqrt{h_q^{\varphi} h_q^z}$ (identical to the spin-wave energy obtained from the semiclassical analysis). The self-consistent equations are the same as given by Eq. (5) except that S is replaced by $\tilde{S} = \sqrt{S(S+1)}$, and the averages must be determined by using the magnon number states $|n_q\rangle$ (eigenvalues of H_0). Therefore, we obtain

$$\langle S_{-q}^z S_q^z \rangle_0 = \frac{1}{2} \sqrt{\frac{h_q^{\varphi}}{h_q^z}} \coth\left(\frac{\beta \epsilon_q}{2}\right),$$
 (15)

and

$$\langle \varphi_{-q} \varphi_q \rangle_0 = \frac{1}{2} \sqrt{\frac{h_q^z}{h_q^\varphi}} \coth\left(\frac{\beta \epsilon_q}{2}\right).$$
 (16)

Note that, in the semiclassical limit, $\beta \epsilon_q \ll 1$, and the series expansion $\coth(\beta \epsilon_q/2) \approx 2/\beta \epsilon_q$ provides the same averages as those obtained in the previous section. However, due to the complexity of the average equations, it is not feasible to derive a quantum version of Eq. (11). Therefore, we can determine the critical temperature only by solving the quantum self-consistent equations. Furthermore, quantum fluctuations persist even at zero temperature, resulting in significant reductions in the renormalization parameters across the entire temperature range, as shown in Fig. (3).

III. APPLICATIONS OF THE SCHA

In this section, we employ the SCHA for describing a large number of studies involving easy-axis anisotropic

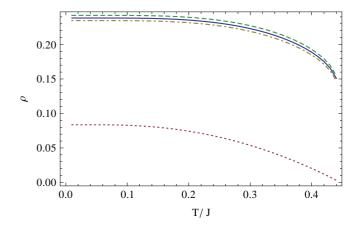


FIG. 3. Temperature dependence of the renormalization parameters ρ_{Δ} , ρ_{Σ} , ρ_{x} , and ρ_{y} , for a quantum antiferromagnetic model with $\lambda = 1.05$ and S = 1/2. The (purple) dotted line represents ρ_{Σ} , while ρ_{x} , ρ_{y} , and ρ_{Δ} are given approximately by the same line. Here, the critical temperature is given by $T_{c} = 0.44J$.

models. In the description of two-dimensional ferromagnetic materials, certain experimental investigations have adopted a theory based on an external staggered magnetic field, which breaks the symmetry and provides ordering across all temperatures, as a means to describe the anisotropic behavior. However, following Cuccoli et. al.[8], we favor the utilization of the easy-axis anisotropy, as it aligns more closely with physical plausibility and yields satisfactory outcomes.

In the subsequent paragraphs, we utilize the SCHA to analyze some experimental data of antiferromagnetic systems. Among these systems, Rb₂MnF₄[46–49], Rb₂MnCl₄[50, 51], K₂MnF₄[48, 52], and (CH₃NH₃)₂MnCl₄[50] exhibit a square crystalline lattice and possess large spin value of S=5/2, which allow the effective application of the semiclassical approach. In addition, we include an S=1 model given by the K₂NiF₄][48, 53, 54] compound. For the S=1 spin value, the semiclassical approach does not provide good results as occurs for the S=5/2 case, and a quantum analysis is necessary.

For a proper description, instead of using a predetermined coupling constant and anisotropy, which are determined for other models rather than SCHA, we use the spectrum energy data to find the best parameters to fit the experimental measurement. For antiferromagnetic models, the gap is expressed as $\Delta = zJ_rS\sqrt{\lambda^2-1}$, which provides the anisotropy deviation $\delta\lambda = (1/2)(\Delta/zJ_rS)^2$. The renormalized coupling, at temperature T_0 , is then determined by applying the minimum square method to the error $\sum_q (\epsilon_q - \epsilon_q^{\rm exp})^2$, where $\epsilon_q^{\rm exp}$ is the experimental energy data, measured at T_0 , and the momentum sum is done over the experimental values. The minimization in

relation to J_r yields

$$J_r = \frac{1}{zS} \frac{\sum_q \epsilon_q^{\text{exp}} \sqrt{1 + 2\delta\lambda - \gamma_q^2}}{\sum_q (1 + 2\delta\lambda - \gamma_q^2)},$$
 (17)

which is self-consistently solved to find $J_r(T_0)$. Finally, we solve Eq. (5) at T_0 to determine the bare coupling constant $J = J_r/\sqrt{\rho}$, which is temperature independent and used to obtain the SCHA outcomes that are listed in Table (III). Since $\delta\lambda \ll 1$, the critical temperature is evaluated through the self-consistent equations and using Eq. (11). Details about each one of the compounds are listed below.

 ${\bf Rb_2MnF_4}$ - Based on Ref. [49], we obtain the gap energy $\Delta(T_0)=0.510$ meV (5.92 K), measured at $T_0=4.2$ K, which provides $\lambda=1.00284$. The bare coupling constant calculated is given by J=8.14 K. The critical temperature obtained from SCHA is in remarkable agreement with the experimental data.

 $\mathbf{K}_2\mathbf{MnF}_4$ - From the Ref. [52], we extract the energy gap $\Delta(T_0) = 0.649$ meV (7.53 K) at $T_0 = 4.5$ K. The anisotropy is determined as $\lambda = 1.00372$, while the exchange constante is J = 9.05 K. In this case, the evaluated critical temperature is also in good agreement with the real value.

 $\mathbf{Rb_2MnCl_4}$ - The data from Ref. [50], gives the energy gap $\Delta(T_0)=11.38$ K, determined at $T_0=8$ K. For S=5/2, we find $\lambda=1.00466$ and J=11.80 K, which results in a critical temperature of approximately 9 percent larger than the experimental value.

MAMC - The organic chloride compound $(CH_3NH_3)_2MnCl_4$ (abbreviated MAMC) shows a structure similar to the Rb₂MnCl₄. Using the data of Ref. [50], measured at $T_0 = 8.5$ K, we obtain J = 10.28 K and $\lambda = 1.00336$, using S = 5/2. In this case, the critical temperature obtained from SCHA is almost 10 percent larger than the real value.

 $\mathbf{K}_2\mathbf{NiF}_4$ - This is the one analyzed compound with S=1. Due to the small spin value, the semiclassical provides only a qualitative result, and better results are achieved through the quantum approach. From the Ref. ([54]), we get the energy gap $\Delta=27.70$ meV, measured at $T_0=5$ K, which results in J=114.49 K and in $\lambda=1.00175$.

Fig. (4) shows the energy spectrum for the four compounds listed in Table (III), taking into account a spin value of S=5/2. The parameters J and λ were adjusted to achieve the optimal fit between theoretical predictions and experimental data. The SCHA formalism yields a notable agreement, as observed.

The critical temperature T_c for different compounds, namely Rb₂MnF₄, K₂MnF₄, Rb₂MnCl₄, and MAMC, was determined using the SCHA. The results indicate that T_c is in notable agreement with experimental values for Rb₂MnF₄ and K₂MnF₄, while for Rb₂MnCl₄ and MAMC, the calculated T_c is approximately 10 percent higher than the actual value. Generally, theoretical methods are better for describing Rb₂MnF₄ and

Compound	Spin	Eq. (11)	SC-SCHA	Q-SCHA	Exp.
Rb_2MnF_4	5/2	39.0 K	38.7 K	36.4 K	$38.4~\mathrm{K}^a$
K_2MnF_4	5/2	$44.1~\mathrm{K}$	$43.6~\mathrm{K}$	$41.0~\mathrm{K}$	42.1 K^{b}
MAMC	5/2	$49.7~\mathrm{K}$	$49.5~\mathrm{K}$	$45.3~\mathrm{K}$	$45.3~{\rm K}^c$
	2.28	$45.6~\mathrm{K}$	$45.4~\mathrm{K}$	$42.1~\mathrm{K}$	$45.3~\mathrm{K}$
Rb_2MnCl_4	5/2	$61.1~\mathrm{K}$	$60.2~\mathrm{K}$	$56.0~\mathrm{K}$	$56.0~\mathrm{K}^c$
	2.32	$56.9~\mathrm{K}$	$56.1~\mathrm{K}$	$52.8~\mathrm{K}$	$56.0~\mathrm{K}$
K_2NiF_4	1	$85.7~\mathrm{K}$	$84.7~\mathrm{K}$	$98.1~\mathrm{K}$	$97.2~\mathrm{K}^d$

TABLE I. The results of the SCHA analysis are presented herein. The critical temperature was determined by applying Eq. (11), using the numeric results of the semiclassical approach (SC-SCHA) as well as the quantum SCHA formalism (Q-SCHA). Additionally, for Rb₂MnCl₄ and MAMC, we display the critical temperature calculated by considering the spin value S=5/2, along with an effective value estimated using Eq. (11).

- ^a Phys. Rev. B 15, 4292 (1977)
- ^b Phys. Rev. B 8, 304 (1973)
- ^c Phys. Status Solidi (B) 97, 501 (1980)
- ^d Phys. Rev. B 3, 1736 (1971)

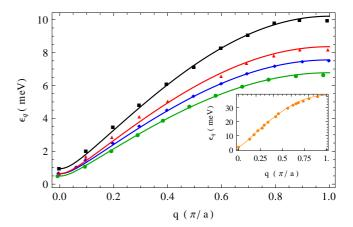


FIG. 4. Spin-wave energy for Rb₂MnF₄ (circles in green), K₂MnF₄ (diamonds in blue), MAMC (triangles in red), and Rb₂MnCl₄ (squares in black), measured along the $\mathbf{q} = (q, 0, 0)$ direction. Solid lines represent the SCHA results, while points are experimental data from the references cited in the main text. Here, the solid lines are determined by adopting S = 5/2 for all compounds. Additionally, the inset plot presents the energy spectrum for K₂NiF₄.

 $\rm K_2MnF_4$. For instance, Pich and Schwabl applied the method of Callen to evaluate Green's function for the same compounds listed in Table (III) and they also obtained better agreement for $\rm Rb_2MnF_4$ and $\rm K_2MnF_4$ rather than $\rm Rb_2MnCl_4$ and $\rm MAMC[55,56]$. In their studies, the spin S was replaced by an effective spin $S_{\rm eff}=2.32$, accounting for quantum and thermal renormalizations. Cuccoli et. al. have applied the pure-quantum self-consistent harmonic approximation [57], a different harmonic approximation based on Weyl quantization for determining thermodynamic averages, to successfully estimate the critical temperature of $\rm Rb_2MnF_4[8]$. Conversely, Random Phase Approximation formalism have

been used for Rb₂MnCl₄[58] and MAMC[59] to obtain more precise values for T_c .

To improve the results for Rb₂MnCl₄ and MAMC, we also adopt an effective spin $S_{\rm eff}$ in place of S, as explored in Ref. [55]. Taking an interesting perspective, Köbler has considered the interaction between magnons and Glashow-Weinberg-Salam (GWS) bosons of the magnetic continuum field to explain the energy gap and the behavior in the long-wavelength limit of various magnetic models[60]. According to this approach, due to the magnon-GWS boson interaction, the spin of Rb₂MnCl₄ was reduced from S=5/2 to $S_{\rm eff}=2$. Here, we used Eq. (11) to estimate the effective spin that results in a critical temperature close to the experimental values, obtaining $S_{\rm eff}=2.28$ for MAMC, and $S_{\rm eff}=2.32$ for Rb₂MnCl₄, close to the values of Ref.[55]. Both critical temperature values, using S=5/2 and $S_{\rm eff}$ are listed in Table III.

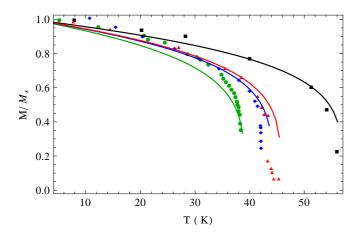


FIG. 5. Dependence on temperature of the magnetization for Rb_2MnF_4 (circles in green), K_2MnF_4 (diamonds in blue), MAMC (triangles in red), and Rb_2MnCl_4 (squares in black). Solid lines represent the SCHA results while points are experimental data from the references cited in main text. Here, Rb_2MnF_4 and K_2MnF_4 outcomes are determined using S=5/2, while for Rb_2MnCl_4 and MAMC we adopt effective spin values for critical temperature with better experimental agreement.

Fig. (5) shows the magnetization dependence on temperature for the four S = 5/2 compounds. The outcomes derived from the SCHA exhibit a moderate level of concordance with experimental data. Specifically, when applied to the compound Rb₂MnF₄, the agreement between theoretical predictions and experimental observations is notably less pronounced. A potential remedy for this discrepancy is given by incorporating spin interactions that extend beyond the nearest-neighbors coupling. Cowley et al. adopted interactions between nearest and next-nearest neighbors to describe Rb₂MnF₄[49]. This extended model yielded agreement with experimental results that was threefold superior to the conventional model, which solely considers nearest-neighbor coupling. It is noteworthy, however, that including these additional interactions within the SCHA formalism falls outside the scope of the present study. Considering the power-law behavior for the magnetization $M(T)/M_s \propto (1-T/T_c)^{\beta}$ over the entire temperature interval, we obtain an almost uniform β parameter, varying between $\beta = 0.19$ (Rb₂MnCl₄) up to $\beta = 0.23$ (K₂NiF₄). It is well-known, from the critical phenomena theory, that the power-law behavior is expected only close to the critical temperature, and the β parameter must be determined around T_c . Adopting the interval $0.9T_c \le T < T_c$, we use the SCHA results for determining the critical exponent, and the obtained values are exhibited in Table (III). Provided the complicated behavior close to the critical temperature, it is not expectable a precise result for β and so, the critical exponents show only a moderate agreement with experiments. The same problem is also obtained by using other theoretical formalisms, and a precise analysis at the critical point is not simple. In addition, note that close to T_c , we have $dM/dT \propto -(T-T_c)^{\beta-1}$, and the magnetization exhibits a rapid decreasing that justifies the difficult to obtain measurements in the interval around to the critical temperature. For instance, the experimental values of β are known for Rb₂MnF₄ ($\beta \approx 0.16$)[46], $K_2MnF_4 \ (\beta \approx 0.15)[48], MAMC \ (\beta \approx 0.18)[50], and$ $K_2NiF_4 \ (\beta \approx 0.14)[46, 54].$

	$\mathrm{Rb_{2}MnF_{4}}$	K_2MnF_4	MAMC	$\mathrm{Rb_{2}MnCl_{4}}$	K_2NiF_4
SCHA	0.155	0.132	0.165	0.121	0.187
Exp.	0.16^{-a}	0.15^{b}	0.18^{c}	-	0.138^{d}

TABLE II. Critical exponent β for the magnetization powerlaw behavior $M(T)/M_s = B(1-T/T_c)^{\beta}$ obtained from SCHA and the respective experimental values.

^a Phys. Rev. B 1, 2211 (1970)

^b Phys. Rev. B 8, 304 (1973)

^c Phys. Status Solidi (B) 97, 501 (1980)

^d Phys. Rev. B 3, 1736 (1971)

The aforementioned results were obtained utilizing the semiclassical (SCHA) approach. However, an alternative quantum approach can also be employed to determine the critical temperature. In this case, the same procedure is followed to obtain the values of J and λ , which exhibit slight differences when determined using the quantum SCHA approach. As expected, the spectrum energy presents excellent agreement with the experimental data. However, the calculated critical temperature exceeds the experimental value. To address this discrepancy, we adopt a correction method developed by Ariosa and Beck, which is specifically designed to determine the BKT transition using the SCHA approach[61]. The authors argue that topological excitations show excessive energy, leading to an elevated critical temperature. The issue arises due to the replacement of the periodic cosine function $\cos \Delta \varphi$ by $\Delta \varphi^2$, which displays a single bump at $\Delta \varphi = 0$. In our particular case, there are no vortex solutions; however, the excessive energy resulting from magnon excitations persists. Indeed, consider the full probability function $P(x) = (1/Z) \exp[(\cos x)/t]$, where t is a dimensionless parameter representing the reduced

temperature, and the quadratic alternative $P_0(x)=(1/Z_0)\exp[(1-x^2/2)/t]$ (Z and Z_0 are normalization factors). Numeric integration for small values of t reveals that $\langle\cos x\rangle\approx\langle(1-x^2/2)\rangle_0$. For example, when considering the interval $-\pi\leq x\leq \pi$, we find that $\langle\cos x\rangle=0.95$ and $\langle(1-x^2/2)\rangle_0=0.9486$, when t=0.1. However, for t=1, the discrepancy increases, resulting in $\langle\cos x\rangle=0.509$ and $\langle(1-x^2/2)\rangle_0=0.446$. A similar observation can be made in the SCHA, where $t=T/J_rS^2$ governs the average convergence. Observe that, in this case, we include the renormalization factor for considering the real magnon energy in the calculation. In the semiclassical limit, $t\ll 1$, the SCHA method offers a more accurate approximation compared to the quantum limit, where the renormalization parameter ρ is smaller than the semiclassical limit resulting in a larger t.

Therefore, following Ariosa and Beck, an improvement is achieved considering a three-bump probability function defined by $P(\Delta\varphi)=(1-p_\Delta)P_0(\Delta\varphi)+(p_\Delta/2)[P_0(\Delta\varphi-2\pi)+P_0(\Delta\varphi+2\pi)]$, where $P_0(\Delta\varphi)$ denotes the probability function associated with a single bump at $\Delta\varphi=0$ and p represents the probability for $\Delta\varphi$ to fall outside the interval $[-\pi,\pi]$. The angle average is then replaced by $\langle \Delta\varphi^2 \rangle = \langle \Delta\varphi^2 \rangle_0 + 4\pi^2 p_\Delta$, where

$$p_{\Delta} = 1 - \operatorname{erf}\left(\sqrt{\frac{(1+\lambda)\rho_{\Delta}\pi^2}{4t}}\right),$$
 (18)

and erf is the error function. Replacing the index Δ by Σ , we obtain a similar equation for $\langle \Sigma \varphi^2 \rangle$. The critical temperatures obtained through the quantum SCHA, endowed with the above correction, are presented in Table (III). The obtained values of T_c exhibit good agreement with experimental data. It is worth noting that, when utilizing the quantum approach, Rb₂MnCl₄ and MAMC demonstrate improved results when considering S = 5/2 rather than the effective spin.

From an experimental standpoint, there is a limited availability of compounds with significant anisotropy. However, materials with large anisotropy can be studied by theoretical and computational simulation methods. Fig. (6) shows the results of SCHA, $(S \to \infty)$ RPA analysis, and classical Monte Carlo simulation[62] regarding the relationship between critical temperature and anisotropy. The outcomes of (semiclassical) SCHA and RPA methods display close agreement, while the MC data yields lower values of t_c .

IV. SUMMARY AND CONCLUSIONS

This paper explores the application of the Self-Consistent Harmonic Approximation (SCHA) to investigate two-dimensional magnetic models characterized by easy-axis anisotropy. While the SCHA formalism has been extensively employed to study phase transitions in various magnetic models, it has not been previously utilized for magnetic materials featuring easy-axis anisotropy. Thus, we have developed the SCHA

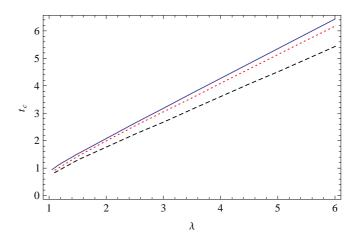


FIG. 6. The dependence on the anisotropy of the reduced critical temperature $t_c = T_c/JS^2$. The (blue) solid line is the SCHA result, the (red) dotted line is from RPA analysis, and the (black) dashed line is data from Monte Carlo simulation.

approach, both in the semiclassical and quantum limits, for a general magnetic Hamiltonian that encompasses the easy-axis anisotropy. A comprehensive description is presented, encompassing essential information such as the energy spectrum, transition temperature, magnetization, and critical exponents for both ferromagnetic and antiferromagnetic models.

To validate the outcomes obtained using the SCHA method, we have applied it to describe five magnetic materials: Rb_2MnF_4 , K_2MnF_4 , MAMC, Rb_2MnCl_4 , and K_2NiF_4 . The first four materials exhibit a large spin value of S=5/2, while K_2NiF_4 has a spin of S=1. For the spin S=5/2 models, the semiclassical approach demonstrates excellent agreement with experimental data. However, the semiclassical SCHA results for K_2NiF_4 show only qualitative agreement. In contrast, the quantum SCHA method yields remarkable results for all five materials.

In summary, the SCHA formalism proves to be an outstanding tool for describing magnetic models featuring easy-axis anisotropy. We anticipate that this work can also be applied in the investigation of novel 2D Van der Waals systems and contribute to the understanding of magnetic devices in the field of spintronics, where easy-axis anisotropic magnetic materials are commonly used in spin-filters, for example.

Appendix A: Renormalization parameters

For determining the renormalization parameters, we compare the average $\langle \dot{S}_q^z \dot{S}_{-q}^z \rangle$ evaluated through the quadratic Hamiltonian, given by Eq. (3), with the value obtained from the full Hamiltonian, given by Eq. (2). The harmonic Hamiltonian provides the straightforward

result

$$\langle \hbar^2 \dot{S}^z_q \dot{S}^z_{-q} \rangle_0 = \frac{h^\varphi_q}{\beta}, \tag{A1} \label{eq:A1}$$

where $h_q^{\varphi} = zJS^2(\lambda \rho_x - \rho_y \gamma_q)$. In addition, using the full Hamiltonian, we can write the second average, in position space, as

$$\langle \hbar^2 S_i^z S_j^z \rangle = \frac{1}{Z} \int D\varphi D S^z \frac{1}{\beta} \frac{\partial^2 H}{\partial \varphi_i \partial \varphi_j} e^{-\beta H},$$
 (A2)

where Z is the partition function. The partial derivative is given by

$$\frac{\partial^2 H}{\partial \varphi_l \partial \varphi_{l'}} = -J f_{ll'} [(1+\lambda) \cos \Delta \varphi_{ll'} + (1-\lambda) \cos \Sigma \varphi_{ll'}] + J \sum_j f_{lj} [(1+\lambda) \cos \Delta \varphi_{lj} - (1-\lambda) \cos \Sigma \varphi_{lj}] \delta_{ll'}, \quad (A3)$$

where l and l' represent nearest neighbor locations, and $f_{ll'}$ is the same function defined in Eq. (2). Therefore, the Fourier transform reads

$$\langle \hbar^2 \dot{S}_q^z \dot{S}_{-q}^z \rangle = \frac{J}{2\beta N} \left\{ -\sum_{\langle ll' \rangle} [(1+\lambda)\langle f_{ll'} \cos \Delta \varphi_{ll'} \rangle + \frac{J}{2\beta N} \right\}$$

$$+(1-\lambda)\langle f_{ll'}\cos\Sigma\varphi_{ll'}\rangle]e^{iq(l-l')} + \sum_{\langle lj\rangle}[(1+\lambda)\langle f_{lj}\cos\Delta\varphi_{lj}\rangle -$$

$$-(1-\lambda)\langle f_{lj}\cos\Sigma\varphi_{lj}\rangle]\}$$
,

where the factor of 2 was included to avoid double counting. Adopting independent bound averages, we achieve

$$\langle f_{lj}\cos\Delta\varphi_{lj}\rangle\approx\left(S^2-\langle(S^z)^2\rangle_0\right)\exp\left(-\frac{\langle\Delta\varphi^2\rangle_0}{2}\right),$$
(A5)

and a similar equation for $\langle f_{lj} \cos \Sigma \varphi_{lj} \rangle$. Then, the previous equation becomes

$$\langle \hbar^2 \dot{S}_q^z \dot{S}_{-q}^z \rangle = \frac{zJS^2}{2\beta} \{ [(1+\lambda)\rho_{\Delta} - (1-\lambda)\rho_{\Sigma}] + (1+\lambda)\rho_{\Delta} + (1-\lambda)\rho_{\Sigma}] \gamma_q \}. \tag{A6}$$

The direct comparison with $\langle \hbar^2 \dot{S}^z_q \dot{S}^z_{-q} \rangle_0$ yields the self-(A4) consistent equations.

- D. J. Bishop and J. D. Reppy, Physical Review Letters 40, 1727 (1978).
- [2] Z. Hadzibabic, P. Krüger, M. Cheneau, B. Battelier, and J. Dalibard, Nature 441, 1118 (2006).
- [3] Y. Li, S. Bachus, H. Deng, W. Schmidt, H. Thoma, V. Hutanu, Y. Tokiwa, A. A. Tsirlin, and P. Gegenwart, Physical Review X 10, 011007 (2020).
- [4] Y. Shen, C. Liu, Y. Qin, S. Shen, Y.-D. Li, R. Bewley, A. Schneidewind, G. Chen, and J. Zhao, [15] K. S. Burch, D. Nature Communications 10 (2019), 10.1038/s41467-019-12410-3. Nature 563, 47 (2018).
- [5] H. Li, Y. D. Liao, B.-B. Chen, X.-T. Zeng, X. L. Sheng, Y. Qi, Z. Y. Meng, and W. Li, J. Nature Communications 11 (2020), 10.1038/s41467-020-14907.
- [6] M. Bander and D. L. Mills, Physical Review B 38, 12015 (1988).
- [7] M. E. Gouvêa, G. M. Wysin, S. A. Leonel, A. S. T. Pires, T. Kamppeter, and F. G. Mertens, Physical Review B 59, 6229 (1999).
- [8] A. Cuccoli, T. Roscilde, V. Tognetti, P. Verrucchi, and R. Vaia, Physical Review B 62, 3771 (2000).
- [9] K. S. Novoselov, A. K. Geim, S. V. Morozov, D. Jiang, Y. Zhang, S. V. Dubonos, I. V. Grigorieva, and A. A. Firsov, Science 306, 666 (2004).
- [10] E. C. Ahn, NPJ 2D Materials and Applications 4 (2020), 10
- [11] C. Liu, H. Chen, S. Wang, Q. Liu, Y.-G. Jiang, D. W. Zhang, M. Liu, and P. Zhou, Nature Nanotechnology 15, 545 (2020).

- [12] A. Avsar, H. Ochoa, F. Guinea, B. Özyilmaz, B. van Wees, and I. Vera-Marun, Reviews of Modern Physics **92**, 021003 (2020).
- [13] E. Saitoh, M. Ueda, H. Miyajima, and G. Tatara, Applied Physics Letters 88, 182509 (2006).
- [14] C. Gong, L. Li, Z. Li, H. Ji, A. Stern, Y. Xia, T. Cao, W. Bao, C. Wang, Y. Wang, Z. Q. Qiu, R. J. Cava, S. G. Louie, J. Xia, and X. Zhang, Nature 546, 265 (2017).
- [15] K. S. Burch, D. Mandrus, and J.-G. Park, 0-3. Nature 563, 47 (2018).
- [16] X. Jiang, Q. Liu, J. Xing, N. Liu, Y. Guo, Z. Liu, and J. Zhao, Applied Physics Reviews 8, 031305 (2021).
- [7] D. Torelli, K. S. Thygesen, and T. Olsen, 2D Materials 6, 045018 (2019).
- [18] A. Auerbach, Interacting Electrons and Quantum Magnetism (Springer Science & Business Media, United States of America, 2012).
- [19] A. S. T. Pires, Theoretical Tools for Spin Models in Magnetic Systems (Institute of Physics Publishing, 2021) p. 167.
- [20] M. Sentef, M. Kollar, and A. P. Kampf, Physical Review B 75, 214403 (2007).
- [21] A. S. T. Pires, A. R. Pereira, and M. E. Gouvêa, Physical .1038 3344699-6229015263. (1994).
- [22] A. Pires, Physics Letters A 202, 309 (1995).
- [23] A. R. Pereira, A. S. T. Pires, and M. E. Gouvea, Physical Review B 51, 16413 (1995).

and G. Shirane.

- [24] B. V. Costa, A. R. Pereira, and A. S. T. Pires, Physical Review B 54, 3019 (1996).
- A. S. T. Pires, Solid State Communications **104**, 771 (1997). [47] H.
- and A. S. T. Pires, [26] S. Menezes, M. Gouvêa, Physics Letters A **166**, 330 (1992).
- Τ. Pires and Physical Review B 48, 12698 (1993)
- [28] A. S. T. Pires, Physical Review B 50, 9592 (1994).
- [29] A. Pires, Solid state communications **100**, 791 (1996).
- [30] A. S. T. Pires, Physical Review B 53, 235 (1996).
- [31] A. S. T. Pires, Physical Review B 54, 6081 (1996).
- [32] A. Pires, Solid state communications **112**, 705 (1999).
- [33]Α. S. Pires and M. Gouvêa. The European Physical Journal B-Condensed Matter and Complete Synthesis 1944, sites O(2005) d State Physics 19, 4503 (1986)
- Gouvêa. Pires. and Α. physica status solidi (b) 242, 2138 (2005).
- [35] A. S. T. Pires, B. V. Costa, and R. A. Dias, Physical Review B 78, 212408 (2008).
- [36] A. Pires, Journal of Magnetism and Magnetic Materials 452, [345] R2013. Birgeneau, J. Skalyo,
- [37] A. Pires, Physica A: Statistical Mechanics and its Applications 3734,3867a(2007)ew B 3, 1736 (1971).
- [38] A. Pires, L. Lima, and M. Gouvea, Journal of Physics: Condensed Matter 20, 015208 (2008).
- Pires [39] A. Μ. Gouvea. and
- [40] A. Pires and В. Costa. Physica A: Statistical Mechanics and its Applications 388, 3779 (2009)cal Review A 45, 8418 (1992).
- [41] A. R. Moura, A. S. Pires, and A. R. Pereira, Journal of magnetism and magnetic materials **357**, 45 (2014).
- [42] A. R. Moura and R. J. С. Lopes.
- [43] A. R. Moura, Physical Review B **106**, 054313 (2022).
- [44] J. Villain, Journal de Physique **35**, 27 (1974).
- [45] G. G. Low, Proceedings of the Physical Society 82, 992 (1963)60]

- [46] R. J. Birgeneau, H. J. Guggenheim, and G. Shirane, Physical Review B 1, 2211 (1970).
- W. D. Wijn, R., Ε. Walstedt. Guggenheim, L. R., Walker. and Η. J. Journal of Applied Physics 42, 1595 (1971).
- H. W. de Wijn, L. R. Walker, and R. E. Walstedt, Physical Review B 8, 285 (1973).
- [49] R. A. Cowley, G. Shirane, R. J. Birgeneau, and H. J. Guggenheim, Physical Review B 15, 4292 (1977).
- [50] B. Schröder, V. Wagner, N. Lehner, K. M. Kesharwani, and R. Geick, physica status solidi (b) 97, 501 (1980).
- [51] H. Rauh, W. A. C. Erkelens, L. P. Regnault, J. Rossat-Mignod, W. Kullman, and R. Geick,
- [52] R. J. Birgeneau, H. J. Guggenheim, and G. Shirane, Physical Review B 8, 304 (1973).
- [53] J. Skalyo, G. Shirane, R. J. Birgeneau, and H. J. Guggenheim, Physical Review Letters 23, 1394 (1969).
- [55] C. Pich and Schwabl,
- Physical Review B **49**, 413 (1994). [56] C. Pich and
- Schwabl, Physica A: Statistical Mechanics and its Applications 388, 21 (2009) rnal of Magnetism and Magnetic Materials 140-144, 1709 (1)
 - [57] A. Cuccoli, V. Tognetti, P. Verrucchi, and R. Vaia,
 - M. Pavkov-Hrvojević, [58] S. Radošević, Μ. Pantić, Kapor, Rutonjski, D. and M. Skrinjar,
- The European Physical Journal B 68, 511 (2009). Journal of Magnetism and Magnetic Materials 472, 1 (2019)[59] S. M. Radošević, M. S. Rutonjski, M. R. Pantić, M. V. Pavkov-Hrvojević, D. V. Kapor, and M. G. Škrinjar,
 - Solid State Communications 151, 1753 (2011). U. Köbler, Acta Physica Polonica A 127, 1694 (2015).
 - D. Ariosa and H. Beck, Helvetica Physica Acta 65, 499
 - [62] D. Torelli and T. Olsen, 2D Materials 6, 015028 (2018).