Exact results of one-dimensional repulsive Hubbard model

Jia-Jia Luo^{1,2}, Han Pu³ and Xi-Wen Guan^{1,4,5,6*},

- 1 Innovation Academy for Precision Measurement Science and Technology, Chinese Academy of Sciences, Wuhan 430071, China
 - 2 University of Chinese Academy of Sciences, Beijing 100049, China
- **3** Department of Physics and Astronomy, and Rice Center for Quantum Materials, Rice University, Houston, Texas 77251-1892, USA
- 4 Hefei National Laboratory, University of Science and Technology of China, Hefei 230088, China
- 5 Peng Huanwu Center for Fundamental Theory, Xi'an 710069, China
 6 Department of Fundamental and Theoretical Physics, Research School of Physics, Australian National University, Canberra ACT 0200, Australia
 * xwe105@wipm.ac.cn

July 4, 2023

Abstract

We present analytical results of fundamental properties of one-dimensional (1D) Hubbard model with a repulsive interaction, ranging from fractional excitations to universal thermodynamics, interaction-driven criticality, correlation functions, Contact susceptibilities and quantum cooling. Using the exact solutions of the Bethe Ansatz equations of the Hubbard model, we first rigorously calculate the gapless spin and charge excitations, exhibiting exotic features of fractionalized spinons and holons. While we investigate the gapped excitations in terms of the spin string and the $k-\Lambda$ string bound states at arbitrary driving fields, showing subtle differences of spin magnons and charge η -pair excitations. Based on the analysis on the fractional charge and spin excitations, the spin-incoherent Luttinger liquid with only the charge propagation mode is elucidated by the asymptotic of the two-point correlation functions with the help of the conformal field theory. For a high density and high spin magnetization region, i.e. near quadruple critical point, we then further analytically obtain the thermodynamical properties, dimensionless ratios and scaling functions near quantum phase transitions in terms of chemical potential, magnetic field and interaction. These results of thermodynamics provide rich universal low energy physics and critical scaling laws for the phase transitions near the quadruple point. In particular, we determine additivity rules of spin and charge susceptibilities, and derive explicit forms of thermodynamics of spinincoherent Luttinger liquid. Finally, in order to capture deeper insight into the Mott insulator and interaction driven criticality, we further study the double occupancy and its associated Contact and Contact susceptibilities through which an adiabatic cooling scheme upon the quantum criticality is introduced. Our methods provide rich perspectives of quantum integrability in 1D strongly correlated systems and offer promising guidance to future experiments with interacting electrons and ultracold atoms with and without a lattice.

Contents

1	Inti	roduction	2
2	Fra	ctional holons and spinons	5
	2.1	Bethe ansatz equations and root patterns	5
	2.2	Ground state	8
	2.3	Fractional charge and spin excitations	12
		2.3.1 Two holon excitations	13
		2.3.2 Antiholon- and holon-spinon excitations	14
	2.4	$k - \Lambda$ string excitations	15
	2.5	High spin string excitations	16
	2.6	Generic features in elementary excitations	17
3	Universal thermodynamics		18
	3.1	Dimensionless ratios and phase diagram	18
	3.2	Contributions from $k - \Lambda$ string in phase III	20
	3.3	Magnetic properties at zero temperature near quadruple critical point	22
	3.4	Additivity rules of charge and spin susceptibilities	26
	3.5	Quantum criticality near quadruple critical point	30
	3.6	Universal scaling functions at quantum criticality	40
4	Spin incoherent liquid		41
	4.1	Thermodynamics in SILL	41
	4.2	Correlation functions in SILL	43
5	Contact and Contact susceptibility		45
	5.1	Double occupancy and Mott phase	46
	5.2	Contact susceptibilities and Mott phase transition	47
	5.3	Interaction-driven quantum cooling	49
	5.4	Calculation of α_u for phase transition IV-V	51
	5.5	Calculation of α_u for phase transition IV-II	52
6	Cor	nclusion and remarks	53
A	APPENDIX A: Universal thermodynamics		54
В	AP	PENDIX B: Free energy of phase III	57
\mathbf{R}_{0}	References		

1 Introduction

The strongly correlated electronic systems provide us with a powerful platform to investigate novel and intriguing many-body phenomena, such as high- T_c superconductor [1–4], Mott metal-insualtor transition [5–9], colossal magnetoresistance [2,10], antiferromagnetic correlations [11–19] etc., which cannot be merely explained by compounding of single particle motions. Among the continuous and lattice models of interacting electrons and

ultracold atoms, one of the prototypical integrable models is the one-band Hubbard model [20–22]. Recently, particular attention has been paid to this model because of its operability and accessibility in trapping ultracold atoms on lattices [8, 23–26]. There have been numerous publications focusing on the 1D Hubbard model with on-site interaction as well as its variants in one or higher dimensions [27–33], involving the studies of spectral weights and critical exponents for correlation functions [6, 7, 34–37], dynamical transport [36, 38–41], interaction quench [42–44] etc. In this scenario, the well-celebrated Landau theory of Fermi liquid [45, 46] remarkably describes universal low energy physics of interacting fermions and leads to a wide range of applications in higher dimensional quantum many-body systems.

On the other hand, the low energy excitations of 1D many-body systems usually lack individual motions of quasiparticles. Instead, they form collective motions of bosons, i.e., Tomonaga-Luttinger liquid (TLL) [47–49]. A hallmark of interacting electrons in 1D is the splitting of low-lying spin and charge excitations into two separate collective motions [26, 50–58], i.e., one solely carrying spin and the other carrying charge. This is one of the most significant features predicted by both the integrable theory and the TLL theory, namely, the propagators generated by excitations separate into two massless wave packets with distinctive velocities v_c , v_s in charge and spin degrees of freedom, respectively [51, 53, 59, 60]. The spin-charge separation phenomenon was experimentally evidenced in literature [54, 58, 61–63]. This phenomenon was further evidenced by detecting spin and charge propagating velocities [26,54] from quenching an initial Mott state into few hole doped states in the 1D Hubbard model. While some high-energy or gapped excitations may contribute to the optical conductivity [64]. The spin-charge separation has been recently verified and confirmed by the virtue of spin and charge dynamical structure factors in 1D Fermi gas of ultracold atoms [58]. In this research, the team used Bragg beams to excite spin and charge density waves separately and measured the corresponding spin and charge Bragg spectra at different interacting strengths.

By taking into account the curvature correction to the linear charge excitation spectrum and the nonlinear effect of the spin backward scattering in the spin sector, theoretical and experimental results are in good agreement. Nevertheless, when the temperature T exceeds a characteristic energy scale of spin, but still less than typical energy of charge Fermi energy, i.e. $E_s \ll T \ll E_c$, the spin degree of freedom is fully disordered, while the charge degree of freedom still remains in propagating mode. Such a state is referred to as spin incoherent Luttinger liquid (SILL) [65–70]. The correlation function of the SILL shows an exponential decay of distance in the spin sector, while it remains a power-law decay in the charge sector, giving a characteristic of the emergent SILL [65–68], in contrast to the case of the usual TLL that correlation functions in both spin and charge sectors exhibit power-law decaying in distance [6, 34, 71–73]. An evidence for the spin-incoherent Luttinger liquid was recently reported by R Hulet's group at Rice University [74]. Although there have been extensive study on this model, a comprehensive study of the spin-coherent and incoherent Luttinger liquids, universal thermodynamics, fractional quasiparticles and Mott phase in the 1D Hubbard model still remains elusive.

Moreover, comparing with the continuum gas systems, one has a consensus that the Mott insulator phase dominated by antiferromagnetic ordering is of great importance on account of its uniqueness stemming from the umklapp scattering in terms of bosonization [75]. There are ample thoughts and debates on the mechanism for the onset of the Mott insulator for a long time [7,76–78]. But it is still a big theoretical challenge to capture the essential nature of the insulating phase. This massive charge sector with massless spin degree belongs to the category of Luther-Emery model [79–81] whose dynamical spectral function for Mott phase displays one or two singularities without anomalous dimension

[80,81]. A quantity which is experimentally accessible is the double occupancy, embodying charge fluctuations. It gives insights into the emergence of the Mott phase [30,31,82] and conveys plentiful information apart from Mott phenomenon, for instance, the Pomeranchuk effect [30,31,33], antiferromagnetic correlations [33,83,84], adiabatic cooling [31,85,86] over a wide energy scales and temperature regimes. One of the key contents in this paper is to define the Contact and Contact susceptibilities through which we further study adiabatic cooling scheme at quantum criticality.

The Bethe Ansatz provides us with a feasible way to solve the 1D Hubbard Hamiltonian [20,87]. The framework of building up the finite-temperature thermodynamics of 1D integrable systems was attributed to C N Yang and C P Yang's seminal paper [88]. Later M Takahashi made an important step forward by treating the thermodynamics of some more complicated integrable systems [21]. In this scenario, quantum transfer matrix was successfully developed to the study of the thermodynamics of integrable models in terms of path integral [89,90]. These two approaches endow us with possibility to acquire the excitation spectra [91,92], universal free Luttinger liquids information [57] and correlation functions [34,36] for the repulsive Hubbard model and the attractive Hubbard model [92–103] despite big challenges in actual calculations of physical properties due to the complexity of the TBA equations at arbitrary temperature. For higher dimensionality and various lattice symmetries [27–29,32], there does not seem to have completely applicable theoretical schemes and commonly exploited numerical simulation methods including quantum Monte Carlo [28, 33, 37, 86], matrix-decomposition algorithms [104], dynamical mean-field theory [27,32,33], exact diagonalization [105,106], perturbation theory [107,108], density-Matrix renormalization group [44,53] and other generalization [29,108].

The elementary excitations in spin and charge degree and universal thermodynamics of the 1D repulsive Hubbard model are briefly discussed in [132]. In this paper, we develop analytical methods to obtain fundamental properties of the 1D Hubbard model with repulsive interaction and external fields. In particular, using the exact solutions of the Bethe Ansatz equations of the Hubbard model, we rigorously calculate fractional excitation spectra, universal thermodynamics, scaling functions, incoherent correlation functions, Contact, Contact susceptibilities, quantum cooling and interaction-driven quantum phase transitions in a pedagodical way. Exact results of various excitation spectra reveal exotic features of fractionalized spinons and holons and show subtle differences of spin magnons and charge η -pair excitations. Universal thermodynamical properties of spin and charge Luttigner liquids, dimensionless ratios and scaling functions near quantum phase transitions in terms of chemical potential, magnetic field and interaction are obtained explicitly near quadruple critical point. The asymptotic two-point correlation functions for the spin-incoherent Luttinger liquid are derived with the help of the conformal field theory. Finally, we study the double occupancy, the Contact, Contact susceptibilities, interaction-driven adiabatic cooling scheme and criticality and Mott insulator behaviour of the model as well.

The outline of this paper is the following. In section 2, we introduce the basic knowledge of exact Bethe ansatz solution of the repulsive Hubbard model and calculate the excitation spectra of fractional holons and spinons as well as the gapped excitations above the ground state. In section 3, we initiate our study on the thermal and magnetic properties of TLL, quantum criticality, non-Fermi liquid behaviour and the universal laws in the 1D Hubbard model. In section 4, we study the SILL from the Bethe ansatz perspective. The asymptotic single particle Green's function and pairing correlation function are presented. A depiction of double occupancy and analytical calculation of Contact and its susceptibilities with respect to the chemical potential, magnetic field and interaction near Mott phase are given in section 5. In this section, we also carry out a brief analysis on quantum cooling

and interaction driven phase transitions. The last section 6 remains for a summary and outlooks.

2 Fractional holons and spinons

Fundamental low energy physics is intimately related to the elementary excitations in 1D many-body systems. In particular, the low-lying excited states involve many-body correlations and determine the unique dynamics of the 1D Hubbard model, showing novel features of fractional holons and spinons. In the Mott phase, the excitations show a charge gapped phase with antiferromagnetic correlations in spin sector. Spin and charge particle-hole excitations reveal the origins of the spin-coherent TLL and spin-incoherent liquid in a crossover temperature regime. The purpose of this section is aimed to calculate such typical excitation spectra of the repulsive Hubbard model, which complement the study in literature, see a review [22].

2.1 Bethe ansatz equations and root patterns

In the presence of external potentials, the 1D Hamiltonian of Hubbard model is given by

$$H = -\sum_{j=1}^{L} \sum_{a=\uparrow\downarrow} \left(c_{j,a}^{+} c_{j+1,a} + c_{j+1,a}^{+} c_{j,a} \right) + u \sum_{j=1}^{L} (1 - 2n_{j\uparrow}) (1 - 2n_{j\downarrow}) - \mu \hat{N} - 2B \hat{S}_{z}, \quad (1)$$

where $c_{j,a}^{\dagger}$ and $c_{j,a}$ are the creation and annihilation operators of fermions with spin a $(a=\uparrow \text{ or } a=\downarrow)$ at site j in a periodic lattice of length L, $n_{j\sigma}$ is particle density operator of spin σ at site j, $\hat{N}=\sum_{j=1}^{L}(n_{j\uparrow}+n_{j\downarrow})$ is the total number particle operator, and $\hat{S}_z=\frac{1}{2}\sum_{j=1}^{L}(n_{j\uparrow}-n_{j\downarrow})$ is the magnetization operator. The hopping amplitude is set to unity, and u represents an on-site interaction between particles. The chemical potential μ and magnetic field B are rescaled with respect to the hopping term. u>0 for repulsion and u<0 for attraction, they can be converted into each other by the Shiba transformation. We choose a unit system by setting k_B , \hbar to 1 throughout the paper.

At an absence of the external potential ($\mu = 0, B = 0$) and even lattice sites, the Hamiltonian 1 possesses $SO(4) \cong SU(2) \times SU(2)/\mathbb{Z}_2$ full symmetry composed of spin rotational and η -pairing invariance [92]:

$$[H, S^{\alpha}] = 0, \qquad [H, \eta^{\alpha}] = 0, \tag{2}$$

where the spin and η -pair operators are given by

$$S^{\alpha} = \frac{1}{2} \sum_{j=1}^{L} \sum_{a,b=\uparrow,\downarrow} c_{j,a}^{+} (\sigma^{\alpha})_{b}^{a} c_{j,b},$$

$$\eta^{x} = -\frac{1}{2} \sum_{j=1}^{L} (-1)^{j} \left(c_{j,\uparrow}^{+} c_{j,\downarrow}^{+} + c_{j,\uparrow} c_{j,\downarrow} \right),$$

$$\eta^{y} = \frac{i}{2} \sum_{j=1}^{L} (-1)^{j} \left(c_{j,\uparrow}^{+} c_{j,\downarrow}^{+} - c_{j,\uparrow} c_{j,\downarrow} \right),$$

$$\eta^{z} = \frac{1}{2} (N - L),$$
(3)

which are useful to analyze elementary excitations at zero magnetic field and half-filled band [92]. In the above equation, σ^{α} with $\alpha = x, y, z$ denote the Pauli matrices.

In this paper, we will consider the case where the number of particles n_c is less than one with the magnetization less than $n_c/2$ for repulsive interaction, i.e., it corresponds to a negative chemical potential and positive magnetic field. The other argument spaces can be involved in terms of discrete symmetries [22].

The eigenvalues of $\{k\}$, $\{\Lambda\}$, respectively the solutions of charge quasimomentum and spin rapidity of this model, can be obtained by solving the Lieb-Wu equations [20]. While Takahashi [21] assumed that the patterns of quasimomenta $\{k\}$, $\{\Lambda\}$ exhibit different patterns, which determine full states of the model. The root patterns of repulsive Hubbard model can be categorized into three types of strings: single k, length-n Λ strings composed of n spin-down electrons, length- $m \ k - \Lambda$ string containing m spin-down and m spin-up particles. Let M_e, M_n, M'_n denote the number of k, Λ strings and $k - \Lambda$ strings of length n, respectively. Therefore, the total particle number N and spin down electron number M read:

$$M = \sum_{n=1}^{\infty} n \left(M_n + M'_n \right),$$

$$N = \mathcal{M}_e + \sum_{n=1}^{\infty} 2nM'_n.$$
(4)

In order to carry easily out our study, we prefer to present the following Bethe ansatz equations and the TBA equations of the 1D Hubbard model with a repulsive interaction. Based on these, we will derive analytically physical properties of the model. In terms of the string solutions, the real centers of these roots satisfy the so-called Takahashi's forms of Bethe ansatz equations [21]:

$$k_{j}L = 2\pi I_{j} - \sum_{n=1}^{\infty} \sum_{\alpha=1}^{M_{n}} \theta\left(\frac{\sin k_{j} - \Lambda_{\alpha}^{n}}{nu}\right) - \sum_{n=1}^{\infty} \sum_{\alpha=1}^{M'_{n}} \theta\left(\frac{\sin k_{j} - \Lambda_{\alpha}^{\prime n}}{nu}\right),$$

$$\sum_{j=1}^{N-2M'} \theta\left(\frac{\Lambda_{\alpha}^{n} - \sin k_{j}}{nu}\right) = 2\pi J_{\alpha}^{n} + \sum_{m=1}^{\infty} \sum_{\beta=1}^{M_{m}} \Theta_{nm}\left(\frac{\Lambda_{\alpha}^{n} - \Lambda_{\beta}^{m}}{u}\right),$$

$$2L \operatorname{Re}\left[\arcsin\left(\Lambda_{\alpha}^{\prime n} + \operatorname{ni}u\right)\right] = 2\pi J_{\alpha}^{\prime n} + \sum_{j=1}^{N-2M'} \theta\left(\frac{\Lambda_{\alpha}^{\prime n} - \sin k_{j}}{nu}\right) + \sum_{m=1}^{\infty} \sum_{\beta=1}^{M'_{m}} \Theta_{nm}\left(\frac{\Lambda_{\alpha}^{n} - \Lambda_{\beta}^{\prime m}}{u}\right),$$

$$(5)$$

where $\theta(x) = 2 \arctan(x)$ and Θ_{nm} is defined as

$$\Theta_{nm}(x) = \begin{cases} \theta\left(\frac{x}{|n-m|}\right) + 2\theta\left(\frac{x}{|n-m|+2}\right) + \dots + 2\theta\left(\frac{x}{n+m-2}\right) + \theta\left(\frac{x}{n+m}\right), & \text{if } n \neq m \\ 2\theta\left(\frac{x}{2}\right) + 2\theta\left(\frac{x}{4}\right) + \dots + 2\theta\left(\frac{x}{2n-2}\right) + \theta\left(\frac{x}{2n}\right), & \text{if } n = m \end{cases}$$
(6)

The counting numbers $I_j, J_\alpha^n, J_\alpha'^n$ are integer or half-odd integers, which rely on the odevity of string number,

$$I_j$$
 is $\begin{cases} \text{integer} & \text{if } \sum_m (M_m + M'_m) \text{ is even} \\ \text{half-odd integer} & \text{if } \sum_m (M_m + M'_m) \text{ is odd} \end{cases}$, (7)

$$J_{\alpha}^{n}$$
 is $\begin{cases} \text{integer} & \text{if } N - M_{n} \text{ is odd} \\ \text{half-odd integer} & \text{if } N - M_{n} \text{ is even,} \end{cases}$ (8)

$$J_{\alpha}^{n} \text{ is } \begin{cases} \text{integer} & \text{if } N - M_{n} \text{ is odd} \\ \text{half-odd integer} & \text{if } N - M_{n} \text{ is even,} \end{cases}$$

$$J_{\alpha}^{\prime n} \text{ is } \begin{cases} \text{integer} & \text{if } L - N + M_{n}^{\prime} \text{ is odd} \\ \text{half-odd integer} & \text{if } L - N + M_{n}^{\prime} \text{ is even} \end{cases}$$

$$(8)$$

The classification of these quantum numbers will be needed for characterizing the excitations which will be presented later.

Every selected set of quantum numbers $I_j, J_\alpha^n, J_\alpha'^n$ uniquely determine the value of quasimomentum $k_j, \Lambda_\alpha^n, \Lambda_\alpha'^n$, and thus give a specific state, either the ground state or an excited state of various filling of the model. These numbers are in the ranges of

$$-\frac{L}{2} < I_{j} \le \frac{L}{2},$$

$$|J_{\alpha}^{n}| \le \frac{1}{2} \left(N - 2M' - \sum_{m=1}^{\infty} t_{nm} M_{m} - 1 \right),$$

$$|J_{\alpha}^{\prime n}| \le \frac{1}{2} \left(L - N + 2M' - \sum_{m=1}^{\infty} t_{nm} M'_{m} - 1 \right),$$
(10)

where $M' = \sum_{n=1}^{\infty} n M'_n$ is the entire number of spin-down particles included in $k - \Lambda$ strings, and $t_{mn} = 2\min(m, n) - \delta_{mn}$.

Denote ρ^p , σ_n^p , $\sigma_n'^p$ (ρ^h , σ_n^h , $\sigma_n'^h$) as the densities of real quasimomenta k, the real part of the length-n spin strings and the real part of length-n strings for particles (holes), the root distributions of these types of root patterns are given by [21]

$$\rho^{p}(k) + \rho^{h}(k) = \frac{1}{2\pi} + \cos k \sum_{n=1}^{\infty} \int_{-\infty}^{\infty} d\Lambda a_{n}(\Lambda - \sin k) \left(\sigma_{n}^{\prime p}(\Lambda) + \sigma_{n}^{p}(\Lambda) \right),$$

$$\sigma_{n}^{p}(\Lambda) + \sigma_{n}^{h}(\Lambda) = -\sum_{m=1}^{\infty} A_{nm} * \sigma_{m}^{p}(\Lambda) + \int_{-\pi}^{\pi} dk a_{n}(\sin k - \Lambda) \rho^{p}(k),$$

$$\sigma_{n}^{\prime p}(\Lambda) + \sigma_{n}^{\prime h}(\Lambda) = \frac{1}{\pi} \operatorname{Re} \frac{1}{\sqrt{1 - (\Lambda - inu)^{2}}} - \sum_{m=1}^{\infty} A_{nm} * \sigma_{m}^{\prime p}(\Lambda) - \int_{-\pi}^{\pi} dk a_{n}(\sin k - \Lambda) \rho^{p}(k),$$

$$(11)$$

respectively. In the above equations $a_n(x) = \frac{1}{2\pi} \frac{2nu}{(nu)^2 + x^2}$, and the convolution term denoted by * denotes a convolution

$$A_{nm} * f(x) = \int_{-\infty}^{\infty} \frac{\mathrm{d}y}{2\pi} \frac{\mathrm{d}}{\mathrm{d}x} \Theta_{nm} \left(\frac{x-y}{u}\right) f(y). \tag{12}$$

The function A_{nm} denotes a derivative of the function Θ_{nm} , namely

$$A_{nm}\left(\frac{x-y}{u}\right) = \frac{1}{2\pi} \frac{\mathrm{d}}{\mathrm{d}x} \Theta_{nm}\left(\frac{x-y}{u}\right) = \begin{cases} a_{|n-m|}(x-y) + 2a_{|n-m|+2}(x-y) + \dots + 2a_{n+m-2}(x-y) + a_{n+m}(x-y), & \text{if } n \neq m \\ 2a_{2}(x-y) + 2a_{4}(x-y) + \dots + 2a_{2n-2}(x-y) + a_{2n}(x-y), & \text{if } n = m \end{cases}$$

$$(13)$$

Following the Yang-Yang method [88], the true physical equilibrium states at finite temperature can be determined by the minimization of the free energy with respect to the densities. The TBA equations for dressed energies $\kappa(k)$, $\varepsilon_n(\Lambda)$, $\varepsilon'_n(\Lambda)$, associated with the product of the logarithm of the ratio of hole density to particle density and temperature

$$\kappa = T \ln \left(\frac{\rho^h}{\rho^p} \right), \varepsilon_n = T \ln \left(\frac{\sigma_n^h}{\sigma_n^p} \right), \varepsilon_n' = T \ln \left(\frac{\sigma_n'^h}{\sigma_n'^p} \right), \text{ are given by the following form } [21]$$

$$\kappa(k) = -2\cos k - \mu - 2u - B + \sum_{n=1}^{\infty} \int_{-\infty}^{\infty} d\Lambda a_n (\sin k - \Lambda) T \ln\left(1 + e^{-\frac{\varepsilon_n'(\Lambda)}{T}}\right)$$
$$-\sum_{n=1}^{\infty} \int_{-\infty}^{\infty} d\Lambda a_n (\sin k - \Lambda) T \ln\left(1 + e^{-\frac{\varepsilon_n(\Lambda)}{T}}\right), \tag{14}$$

$$\varepsilon_n(\Lambda) = 2nB - \int_{-\pi}^{\pi} dk \cos k a_n (\sin k - \Lambda) T \ln \left(1 + e^{-\frac{\kappa(k)}{T}} \right) + \sum_{m=1}^{\infty} A_{nm} * T \ln \left(1 + e^{-\frac{\varepsilon_m(\Lambda)}{T}} \right)$$

$$\varepsilon'_{n}(\Lambda) = 4\operatorname{Re}\sqrt{1 - (\Lambda - \operatorname{i} n u)^{2}} - 2n\mu - 4nu - \int_{-\pi}^{\pi} dk \cos k a_{n}(\sin k - \Lambda)T \ln\left(1 + e^{-\frac{\kappa(k)}{T}}\right) + \sum_{m=1}^{\infty} A_{nm} * T \ln\left(1 + e^{-\frac{\varepsilon'_{m}(\Lambda)}{T}}\right).$$

$$(16)$$

It is observed that the above dressed energies are even functions with respect to their variables and admit monotonically increasing behavior in the positive argument space. The Gibbs free energy per site is given by

$$f = -T \int_{-\pi}^{\pi} \frac{dk}{2\pi} \ln\left(1 + e^{-\frac{\kappa(k)}{T}}\right) + u$$
$$-T \sum_{n=1}^{\infty} \int_{-\infty}^{\infty} \frac{d\Lambda}{\pi} \operatorname{Re} \frac{1}{\sqrt{1 - (\Lambda - inu)^2}} \ln\left(1 + e^{-\frac{\varepsilon'_n(\Lambda)}{T}}\right). \tag{17}$$

Eq. (17) serves as the equation of state from which one can directly obtain the profiles of ground state and thermodynamic properties of the Hubbard model at zero and finite temperatures by solving eqs. (14), (15) and (16). However, finding the solution to the TBA eqs. (14), (15) and (16) imposes a big theoretical challenge. Analytical results of universal thermodynamics, Luttinger liquid properties, magnetic properties, scaling functions in the vicinities of the critical points, as well as behaviour of the Mott phase, quantum cooling are still lacking of a comprehensive study in literature.

2.2 Ground state

In the limit of zero temperature, one can see that the dressed energies of the length-n Λ strings with n > 1 and all $k - \Lambda$ are always positive in the parameter space. Consequently, they do not contribute to zero temperature thermal and magnetic properties. The real k and length-1 Λ string should be cut off at the points where dressed energies switch sign. Thereby, in the ground state, the coupled equations for dressed energies and densities and

hole distribution functions [20] are greatly simplified

$$\kappa(k) = -2\cos k - \mu - 2u - B + \int_{-A}^{A} d\Lambda a_{1}(\sin k - \Lambda)\varepsilon_{1}(\Lambda), \qquad (18)$$

$$\varepsilon_{1}(\Lambda) = 2B + \int_{-Q}^{Q} dk \cos k a_{1}(\sin k - \Lambda)\kappa(k) - \int_{-A}^{A} d\Lambda' a_{2} \left(\Lambda - \Lambda'\right)\varepsilon_{1}(\Lambda'), \qquad (19)$$

$$\rho^{p}(k) = \theta_{H}(Q - |k|) \left[\frac{1}{2\pi} + \cos k \int_{-A}^{A} d\Lambda a_{1}(\sin k - \Lambda)\sigma_{1}^{p}(\Lambda) \right], \qquad (19)$$

$$\sigma_{1}^{p}(\Lambda) = \theta_{H}(A - |\Lambda|) \left[-\int_{-A}^{A} d\Lambda' a_{2} \left(\Lambda - \Lambda'\right)\sigma_{1}^{p} \left(\Lambda'\right) + \int_{-Q}^{Q} dk a_{1}(\sin k - \Lambda)\rho^{p}(k) \right], \qquad (19)$$

$$\rho^{h}(k) = \theta_{H}(|k| - Q) \left[\frac{1}{2\pi} + \cos k \int_{-A}^{A} d\Lambda a_{1}(\sin k - \Lambda)\sigma_{1}^{p}(\Lambda) \right], \qquad (19)$$

$$\sigma_{1}^{h}(\Lambda) = \theta_{H}(|A| - A) \left[-\int_{-A}^{A} d\Lambda' a_{2} \left(\Lambda - \Lambda'\right)\sigma_{1}^{p} \left(\Lambda'\right) + \int_{-Q}^{Q} dk a_{1}(\sin k - \Lambda)\rho^{p}(k) \right], \qquad (19)$$

$$\sigma_{1}^{h}(\Lambda) = \theta_{H}(|A| - A) \left[-\int_{-A}^{A} d\Lambda' a_{2} \left(\Lambda - \Lambda'\right)\sigma_{1}^{p} \left(\Lambda'\right) + \int_{-Q}^{Q} dk a_{1}(\sin k - \Lambda)\rho^{p}(k) \right], \qquad (19)$$

where Q, A are the Fermi points of charge and spin, respectively, i.e. $\kappa(Q) = 0$, $\varepsilon_1(A) = 0$. θ_H is the Heaviside step function. We observe that particles only exist within Fermi points, while holons locate outside in the ground state. In the above equations, we also present the hole density distribution functions for Λ strings and $k - \Lambda$ strings for our later calculation. Defining the total quantities $\rho = \rho^p + \rho^k$, $\sigma_1 = \sigma_1^p + \sigma_1^h$, thus the density Bethe ansatz equations can be recast in a more succinct form

 $\sigma_n^{\prime h}(\Lambda) = \frac{1}{\pi} \operatorname{Re} \frac{1}{\sqrt{1 - (\Lambda - inu)^2}} - \int_{-Q}^{Q} dk a_n (\sin k - \Lambda) \rho^p(k),$

$$\rho(k) = \frac{1}{2\pi} + \cos k \int_{-\Lambda}^{\Lambda} d\Lambda a_1(\Lambda - \sin k) \sigma_1(\Lambda), \tag{20}$$

$$\sigma_1(\Lambda) = -\int_{-A}^{A} d\Lambda' a_2(\Lambda - \Lambda') \sigma_1(\Lambda') + \int_{-Q}^{Q} dk a_1(\sin k - \Lambda) \rho(k).$$
 (21)

Thus, the particle number and spin-down number can be expressed as in terms of eqs. (20) and (21)

$$n = \int_{-Q}^{Q} \mathrm{d}k \rho(k), \tag{22}$$

$$n_{\downarrow} = \int_{-\Lambda}^{\Lambda} d\Lambda \sigma_1(\Lambda). \tag{23}$$

The momenta of the charge and spin quasiparticles for $|k| \leq Q$, $|\Lambda| \leq A$, and holons for |k| > Q, $|\Lambda| > A$ in terms of the quasi-momentum parameters k_j , Λ_{α}^n , Λ_{α}^n can be calculated

via the following expressions

$$p(k) = \frac{2\pi I_k}{L} = 2\pi \int_0^k dk' \rho(k'), \qquad (24)$$

$$p_1(\Lambda) = \frac{2\pi J_1}{L} = 2\pi \int_0^{\Lambda} d\Lambda' \sigma_1(\Lambda'), \qquad (25)$$

$$p_n(\Lambda) = \frac{2\pi J_n}{L} = 2\pi \int_0^{\Lambda} d\Lambda' \sigma_n^h(\Lambda'), \quad n \ge 2,$$
 (26)

$$p'_n(\Lambda) = \frac{2\pi J'_n}{L} = -2\pi \int_0^{\Lambda} d\Lambda' \sigma_n'^h \left(\Lambda'\right) + \pi(n+1), \quad n \ge 1.$$
 (27)

Let us denote N_{GS} be the total particle number, and M_{GS} the spin-down number in the ground state. Consider the ground state structure in the presence of magnetic field and $0 < n_c < 1$ as follows (assume lattice length L is even): $M_e = N_{GS} = 2 * M_{GS} < L$, $M_1 = M_{GS}$ is an odd number and less than $N_{GS}/2$, $M_n = 0$ for $n \geq 2$, $M'_n = 0$ for $n \geq 1$, that is, both charge and spin sectors are partially filled and all particles form charge and spin Fermi seas, inside of which are referred as antiholon states for charge and spinon states for spin degree of freedom. At zero temperature, the system lies in its lowest energy state and particles are symmetrically distributed around zero momentum. Using eqs. (7) (8) and (24)-(27), we can evaluate that $\{I_j\}$ are half-odd integers and fill in the interval $\left[-\frac{N_{GS}-1}{2}, \frac{N_{GS}-1}{2}\right]$, whereas $\left\{J_{\alpha}^{1}\right\}$ are integer within $\left[-\frac{M_{GS}-1}{2}, \frac{M_{GS}-1}{2}\right]$. The momentum distribution p(k), $p_1(\Lambda)$ respectively covers the intervals of $[-\pi n_c, \pi n_c]$ and $[-\pi n_{\downarrow}, \pi n_{\downarrow}]$. It is inferred from eq. (10) that the values for quantum numbers $\{J^1_{\alpha}\}$ satisfiy $|J_{\alpha}^{1}| \leq \frac{1}{2} (N_{GS} - M_{GS} - 1)$. This implies that there are $N_{GS} - M_{GS}$ vacancies for J_{α}^{1} and thus $N_{GS} - 2M_{GS}$ holes are left. Building on the quantum numbers of the ground state, elementary excitations can be classified into two types: gapless and gapped excitations. Particle-hole excitations as well as their combinations belong to the gapless ones, which always occur at sufficient low energy sector. Whereas the length- $n k - \Lambda$ and Λ strings with n > 1 require an additional energy to be excited. The key points for excitation spectrum calculation are stated below:

- dressed energy is an exact excitation energy of the particle with the corresponding momentum, and holon energy corresponds to the negative dressed energy. In other words, energies of particle excitations for different types of quasiparticles are $\kappa(k)$, $\varepsilon_n(\Lambda)$ and $\varepsilon'_n(\Lambda)$, while their corresponding holon excitations are $-\kappa(k)$, $-\varepsilon_n(\Lambda)$ and $-\varepsilon'_n(\Lambda)$, respectively.
- by changing quantum numbers M_e , M_n and M'_n , one can analyze the excited structure with respect to ground state for capturing the holon or particle excitations of each type strings.
- if there is no extra hole or particle appearing over the ground state, the particle-hole excitation can exist. This type of excitation does not alter the total particle number or parity.
- individual particle and holon excitations can be transformed into each other, **e.g.**, in Fig. 1, a holon excitation can be created by conducting two particle-hole excitations over a particle excitation.

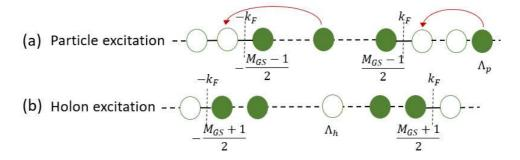


Figure 1: Illustration of two equivalent excitations: a transformation between particle excitation and holon excitation.

• when I_j converts from half-odd (interger) to interger (half-odd), extra constant momentum $\pm \pi n_c$ needs to be added to total momentum with a change of parity (In the later study, we only consider the case of πn_c which can find common in continuous model. The case for $-\pi n_c$ is symmetric with the former.), see, for example, Fig. 2.

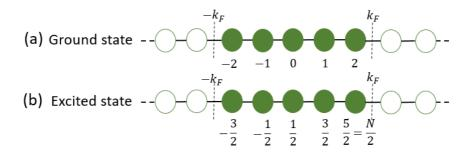


Figure 2: Illustration of the variation of parity in excitation.

• a multi-parametric excitation can be decomposed into few-parametric elementary excitations. Once few particle excitations are determined, analytical expressions of multiple particle excitations are created by few elementary excitations. We elucidate this approach in sections 2.4 and 2.6, e.g., $M_e = N_{GS} + 2$ is compose of double excitations with $M_e = N_{GS} + 1$.

The techniques mentioned above enable us to classify the processes of complicated excitations, based on which we can conceive unique collective nature of fractional excitations. In what follows we will present various spectrum patterns of elementary excitations, which are helpful for latter analysis.

2.3 Fractional charge and spin excitations

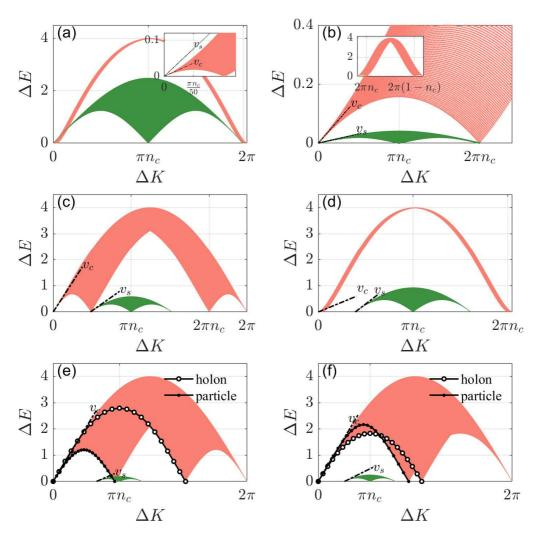


Figure 3: Elementary excitations in spin and charge. The shaded area in orange represents a particle-hole excitation of charge, where one particle inside the Fermi sea is excited to outside at different fillings. Whereas the shaded area in green presents a two-holon excitation in spin sector. All figures are drawn in the first Brillouin zone. Interaction u is fixed to unity for all figures: (a) near half-filled band at zero magnetic field with $B=0, \mu=-0.6619$, we have the density n=0.9801 and charge and spin sound velocities $v_c=0.5995, v_s=1.2403$, respectively; (b) low density area at zero magnetic field, $B=0, \mu=-3.8508$, we have the density n=0.1389 and charge and spin sound velocities $v_c=0.7206, v_s=0.1454$, respectively. (c) presents a general case with a presence of magnetization, $B=0.555, \mu=-1.32$; (d) presents charge and spin excitations near half filled phase with a finite magnetization, $B=0.555, \mu=-0.722$; (e) shows excitations near a spin-polarized band, $B=0.555, \mu=-1.77$. At a low energy scale, holon excition energy (empty-circles) is higher than particle excitation energy (filled-circles); (f) shows excitations at $B=0.3, \mu=-2.5$ for a comparison with the figure (e).

Elementary excitations of the Hubbard model were studied in literature, see review [22]. Here we present a comprehensive understanding of fractional excitations and various gapped excitations which provide deep insight into understanding Luttinger liquid, spin incoherent liquid and low energy physics.

2.3.1 Two holon excitations

We first study the elementary excitation of flipping one spin-down particle, for which we have a change $M_e = L$, $M_1 = M_{GS} - 1$. Here we take M_{GS} an odd number. From eqs. (7), (8), we can determine that the quantum number $\{I_j\}$ are integers and J^1_{α} are half-odd integers within ranges $-\frac{L}{2} < I_j \le \frac{L}{2}$ and $|J_{\alpha}^1| \le \frac{1}{2} (N_{GS} - M_{GS})$, respectively. Therefore the vacancies for spin are $N_{GS} - M_{GS} + 1$. In contrast to the ground state, one more vacancy arises with a diminished particle in the spin sector, and thus two holes Λ_{h1} , Λ_{h2} carrying separately spin $\frac{1}{2}$ are created in the spinon band for Λ . For this spin flipping excitation, η pairing and spin magnetization $(\Delta \eta^z, \Delta S^z)$ are determined through $\Delta \eta^z = \frac{\Delta N}{2}$, $\Delta S^z = \frac{\Delta N - 2\Delta M}{2}$ with N, M total particle number and spin-down number in the excited state, i.e., $(\Delta \eta^z, \Delta S^z) = (0, 1)$ in this sample.

On the other hand, the particle-hole excitation can be constructed in the charge sector with a particle taken out from |k| < Q to |k| > Q, leaving a holon k_h inside the antiholon band and a particle k_p in the holon states. The energies and momenta of the particle-hole excitation in the charge sector and the two-spinon excitation in the spin sector are

$$E_{ph} = \kappa(k_p) - \kappa(k_h), \quad P_{ph} = p(k_p) - p(k_h),$$

$$E_{ss} = -\varepsilon_1(\Lambda_{h1}) - \varepsilon_1(\Lambda_{h2}), \quad P_{ss} = -p_1(\Lambda_{h1}) - p_1(\Lambda_{h2}) + \pi n_c.$$
(28)

$$E_{ss} = -\varepsilon_1(\Lambda_{h1}) - \varepsilon_1(\Lambda_{h2}), \qquad P_{ss} = -p_1(\Lambda_{h1}) - p_1(\Lambda_{h2}) + \pi n_c. \tag{29}$$

In Fig. 3, we demonstrate the results of the particle-hole and the two-spinon excitations for various parameters. Obviously, one universal nature of low-energy excitation spectra is the existence of spin-charge separation behavior [51, 53, 60], visualizing the theory of the spin-charge separated TLL. In the absence of the magnetic field, the system has spin rotation symmetry. Fig. 3 (a) shows the particle-hole excitation in the charge sector and the two-spinon excitation in the spin sector which fully accounts for the first Brillouin zone near a half-filled lattice. The charge band is very narrow, behaving like a single particle, which was experimentally studied in [26]. The spin velocity exceeds the sound velocity of charge. In contrast, Fig. 3 (b) shows the particle-hole excitation and the two-spinon excitation for a dilute filling, reminiscent of the spin-charge separated spectra in the 1D Yang-Gaudin model [57]. The inset shows the charge band in the entire Brillouin zone. The slopes of the dispersion are characterised by velocities v_c , v_s , which were recently measured experimentally in a quasi-1D trapped repulsive Fermi gas [58]. This regime offers a remarkable possibility to study the spin-incoherent Luttinger liquid (SILL), which occurs when the temperature exceeds the spin characteristic energy, but is still less than the charge energy. In the SILL, the spin degree of freedom is frozen. However, the charge degree of freedom propagates as a sound mode, behaving like spinless fermions [65–67].

Fig. 3 (c), (d) presents the particle-hole excitation and the two-spinon excitation for an arbitrary magnetic field, away from half-filling and near half-filling, respectively. In these two cases, the spin degree is highly suppressed in the presence of the magnetic field. The spin and charge velocities are significantly different, and the spectra of spin and charge display a large separation. Fig. 3 (e), (f) shows that in the charge sector the energy of holon excitation at small momentum can exceed that of particle excitation in the Hubbard model due to the cosine term presented in the charge dispersion, which is prohibited in continuous model [57, 72]. Nevertheless, when the system approaches the Mott phase, charge excitation gradually shrinks to the cases of the Fig. 3 (a) and (d), indicating an emergence of single particle excitation in the charge sector [26]. In general, the spin sector exhibits similar behaviour as that of Heisenberg chain [109, 110]. When magnetic field is applied, the two-spinon excitation is no longer the low-energy one in the sense that it does not fill the entire Brillouin area. The role played by the low-energy excitation in spin degree of freedom is the spin particle-hole spectrum as depicted in Fig. 4.

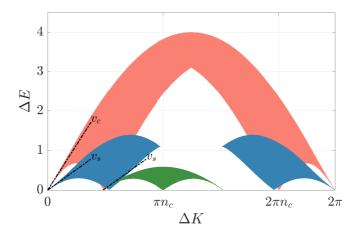


Figure 4: The shaded area in orange represents a particle-hole excitation of charge. The blue shaded area denotes spin particle-hole excitation. The green color denotes the two-spinon excitation, same as Fig. 3 (c). Parameter setting: $B = 0.555, \mu = -1.32, u = 1$.

2.3.2 Antiholon- and holon-spinon excitations

Let's further consider adding or removing a particle with spin up or down over the ground state in the Hubbard model. There are four configurations with the following quantum numbers: $(a)M_e = N_{GS} + 1$, $M_1 = M_{GS} + 1$; (b) $M_e = N_{GS} - 1$, $M_1 = M_{GS}$; (c) $M_e = N_{GS} + 1$, $M_1 = M_{GS}$; (d) $M_e = N_{GS} - 1$, $M_1 = M_{GS} - 1$. These four excitations can be classified by the charge and spin magnetization values $(\Delta \eta^z, \Delta S^z)$: correspondingly, (a) antiholon-spinon particle $(\frac{1}{2}, -\frac{1}{2})$, (b) holon-spinon particle $(-\frac{1}{2}, -\frac{1}{2})$, (c) antiholon-spinon hole $(\frac{1}{2}, \frac{1}{2})$, and (d) holon-spinon hole $(-\frac{1}{2}, \frac{1}{2})$. Consequently, (a) has one antiholon particle in the charge and one spinon particle in the spin sector; (b) has one holon in the charge and one spinon hole in the spin sector; (d) has one holon in the charge and one spinon hole in the spin sector; (d) has one holon in the following results of excitation spectra

(a)
$$\begin{cases} E_{\overline{h}\overline{s}} = \kappa(k_p) + \varepsilon_1(\Lambda_p) \\ P_{\overline{h}\overline{s}} = p(k_p) + p_1(\Lambda_p) + \pi n_c \end{cases},$$
(b)
$$\begin{cases} E_{h\overline{s}} = -\kappa(k_h) + \varepsilon_1(\Lambda_p) \\ P_{h\overline{s}} = -p(k_h) + p_1(\Lambda_p) \end{cases},$$
(c)
$$\begin{cases} E_{\overline{h}s} = \kappa(k_p) - \varepsilon_1(\Lambda_h) \\ P_{\overline{h}s} = p(k_p) - p_1(\Lambda_h) \end{cases},$$
(d)
$$\begin{cases} E_{hs} = -\kappa(k_h) - \varepsilon_1(\Lambda_h) \\ P_{hs} = -p(k_h) - p_1(\Lambda_h) + \pi n_c \end{cases}.$$
(30)

In the light of the above discussion, these four excitation patterns can be converted to each other through certain numbers of particle-hole excitations. Their continuum spectra are depicted in Fig. 5. Comparing upper (away from half-filling) and lower (near half-filling) panels of the Fig. 5, we observe that the cases (a) and (c), which are respectively related to the antiholon excitations accompanied by spinon particle and hole excitations, are severely affected by the filling. Away from the half-filling, three-hole configuration is observed in the excitation of one antiholon together with one spinon hole $(\frac{1}{2}, \frac{1}{2})$. Near the half-filling, the two antiholon holes disappear and the only spinon hole lefts. However, the cases (b) and (d), which are respectively related to the holon excitation accompanied by spinon particle and hole excitations, respectively, are only slightly affected by the filling.

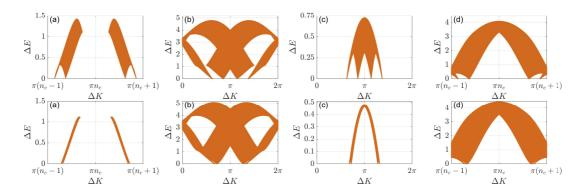


Figure 5: From left to right: (a) antiholon-spinon particle excitation $(\frac{1}{2}, -\frac{1}{2})$, (b) holon-spinon particle excitation $(-\frac{1}{2}, -\frac{1}{2})$, (c) antiholon-spinon hole excitation $(\frac{1}{2}, \frac{1}{2})$ and (d) holon-spinon hole excitation $(-\frac{1}{2}, \frac{1}{2})$. Upper panel: excitation spectra away from half-filling with the potentials $B = 0.555, \mu = -1, u = 1$; Lower panel: excitation spectra near half-filling with the potentials $B = 0.555, \mu = -0.722, u = 1$. In each panel, the excitation bands in (a) and (d) are centered around the πn_c , whereas the excitation bands in (b) and (c) are centered around π .

In general, we observe that the gapless excitations occur only at a sufficiently small energy scale. The charge and spin excitations are well decoupled only in certain configurations demonstrated in Fig. 3 and Fig. 4. This spin-charge separation phenomenon is unique in 1D strongly correlated electron systems and can be described by the spin-coherent and spin-incoherent TLL theory. We will further discuss the spin-coherent and spin-incoherent TLLs in the 1D Hubbard model below.

2.4 $k - \Lambda$ string excitations

In comparison with the continuous systems, one peculiar excitation of 1D Hubbard model is the gapped bound states called $k-\Lambda$ string, with length-1 formed by two electrons with opposite spins due to lattice effect. Such states make important contributions to optical conductivity close to half-filling [64]. The continuum spectra are shaped like a parabola with a convex opening, see the bottom of the excitation spectra in Fig. 6. The length-1 $k-\Lambda$ string shows to be the lowest charge gapped excitation among the other $k-\Lambda$ strings, leading to the appearance of quasiparticle Λ_1 in the distribution of quantum number J'^1_{α} . Such a gapped excitation also leads to the change of the parity of I_j . It can be seen that the excited energy of this length-1 $k-\Lambda$ has an energy and momentum $E=\varepsilon'_1(\Lambda_1), P=p'_1(\Lambda_1)+\pi n_c$. For a more general consideration of $k-\Lambda$ excitations, one $k-\Lambda$ string is added to the occupation numbers as discussed in section 2.3.2, i.e., for antiholon-spinon $M_e=N_{GS}+1, M_1=M_{GS}+1, M'_1=1$, of which we decompose the multi-parameter excitation into elementary ones. Similarly, we obtain the information of such gapped excited states. The energy and momentum of this compound case read

(a)
$$\begin{cases} E_{\overline{h}\overline{s}} = \kappa(k_p) + \varepsilon_1(\Lambda_p) + \varepsilon_1'(\Lambda_1) \\ P_{\overline{h}\overline{s}} = p(k_p) + p_1(\Lambda_p) + p_1'(\Lambda_1) \end{cases},$$
(31)

$$(b) \begin{cases} E_{h\overline{s}} = -\kappa(k_h) + \varepsilon_1(\Lambda_p) + \varepsilon_1'(\Lambda_1) \\ P_{h\overline{s}} = -p(k_h) + p_1(\Lambda_p) + p_1'(\Lambda_1) + \pi n_c \end{cases}$$
(32)

$$(c) \begin{cases} E_{\overline{h}s} = \kappa(k_p) - \varepsilon_1(\Lambda_h) + \varepsilon_1'(\Lambda_1) \\ P_{\overline{h}s} = p(k_p) - p_1(\Lambda_h) + p_1'(\Lambda_1) + \pi n_c \end{cases},$$
(33)

$$(d) \begin{cases} E_{hs} = -\kappa(k_h) - \varepsilon_1(\Lambda_h) + \varepsilon_1'(\Lambda_1) \\ P_{hs} = -p(k_h) - p_1(\Lambda_h) + p_1'(\Lambda_1) \end{cases}$$
(34)

The corresponding excitation spectra are plotted in Fig. 6. The length-1 $k-\Lambda$ string leads to gapped continuum bands over the states (a) antiholon-spinon excitation, (b) holon-spinon excitation, (c) antiholon-spinon excitation and (d) holon-spinon excitation.

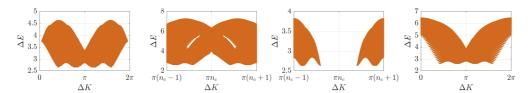


Figure 6: From left to right: length-1 $k-\Lambda$ string is added to the excitations given in section 2.3.2: (a) antiholon-spinon particle excitation, (b) holon-spinon particle excitation, (c) antiholon-spinon hole excitation and (d) holon-spinon hole excitation. The parameters are $B=0.555, \mu=-1.32, u=1$.

2.5 High spin string excitations

Now we discuss the excitations of high spin string. Due to the antiferromagnetic ordering, the spin Λ string bound states in the 1D Heisenberg chain have received a great deal of interest [22, 111, 112]. Like the spin root patterns in 1D repulsive Fermi gas, the Λ strings with length greater than 1 are gapped too. We consider the case of the quantum numbers $M_1 = M_{GS} - 1$, $M_n = 1$ with n > 1, leading to an extra particle Λ_n created in the parameter space of J_{α}^n . This configuration corresponds to the process of flipping n-1 spin-up and simultaneously removing a spin-down from the channel of J_{α}^1 to constitute a length-n Λ string, and thus one has the energy $\varepsilon_n(\Lambda_n)$ and momentum $p_n(\Lambda_n)$ for the newly generated quasiparticle. This situation is different from a multi-spinon-magnon excitation, where the quantum number of down-spin M is fixed [22]. Meanwhile we can apply a particle-hole excitation in spin sector together with the length-n Λ string. In general, its energy and momentum are given by

$$E = -\varepsilon_1(\Lambda_h) + \varepsilon_1(\Lambda_n) + \varepsilon_n(\Lambda_n), \tag{35}$$

$$P = -p_1(\Lambda_h) + p_1(\Lambda_n) + p_n(\Lambda_n). \tag{36}$$

In Fig. 7, we present the continuum excitation spectra for high spin strings of length-2 and -3. The magnitudes of the energy gaps depend on the length of the spinon bound states.

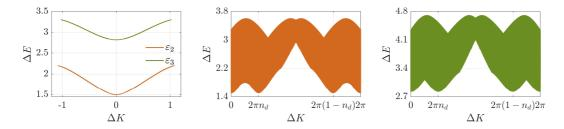


Figure 7: Excitation spectra of length-n spinon strings. From left to right: one-parametric excitation of length-2 Λ string (orange line) and length-3 Λ string (green line); the length-1 Λ particle-hole excitation with a length-2 Λ particle excitation; length-1 Λ particle-hole excitation with a length-3 Λ particle excitation. The parameters are $B=0.555, \mu=-1.32, u=1$.

2.6 Generic features in elementary excitations

In this subsection, we consider the situation where high-spin and charge bound state excitation coexists. We take $M_1 = M_{GS} - 1$, $M_2 = 1$, $M_1' = 1$ as an example. Consider a gapped excitation of a length-2 Λ string and length-1 $k-\Lambda$ string. The occupancy numbers satisfying the setting are $M_1 = M_{GS} - 1$, $M_2 = 1$, $M_1' = 1$, which can be presented as a combination of $M_1 = M_{GS} - 1$, $M_2 = 1$ and $M_1' = 1$, a typical excitation upon bound states of spinon and charge, respectively. Combining these two gapped excitations, the energy and momentum can be given by

$$E = \varepsilon_1'(\Lambda_1) + \varepsilon_2(\Lambda_2), \tag{37}$$

$$P = p_1'(\Lambda_1) + p_2(\Lambda_2) + \pi n_c. \tag{38}$$

The spectrum is shown in Fig. 8, where the black dotted lines indicate dispersion relations of the $k-\Lambda$ string. While the energy gap in this excitation is determined by the spectra of both ε'_1 and ε_2 .

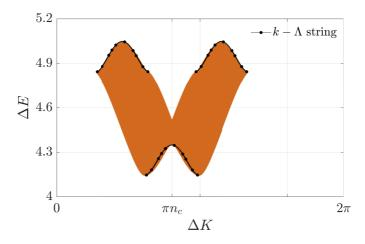


Figure 8: Excitation spectrum of one length-1 $k-\Lambda$ string with a length-2 Λ string, forming a continuum spectra. We set the parameter $B=0.555, \mu=-1.32$ and u=1.

3 Universal thermodynamics

The 1D Hubbard model lays out profound many-body physics at zero and finite temperatures. It exhibits rich quantum phases and universal thermodynamics when the temperature is much less than the Fermi energy. A comprehensive understanding of the universal low temperature behaviour still remains challenging due to complexity of the Bethe ansatz equations and its N!-many terms of the wave function. Most study on thermal and magnetic properties of the 1D Hubbard model has been carried out at zero temperature and half-filling or in dilute limit due to the complexity and intricacy of spin and charge root string patterns in the Bethe ansatz equations and the TBA equations. Even in the low-temperature regime, there is no well established understanding of universal behaviour, such as TLL and quantum scaling functions etc. Likely, this can be resorted to numerical simulation by iterative means [5, 36, 38, 113, 114]. However, analytical results of the TLL and quantum criticality are still elusive. In this section, we will present our analytical and numerical study of universal thermodynamics and quantum criticality of the 1D Hubbard model by means of the TBA equations near quadruple critical point. In this regime, the model is rarely studied.

3.1 Dimensionless ratios and phase diagram

In this subsection, we study the dimensionless ratios and their application in the 1D Hubbard model. Before doing so, let us first give a brief view of the ground state phase diagram determined by eqs. (18) and (19). In the limit of zero temperature, the dressed energies $\kappa(k)$ and $\varepsilon_1(\Lambda)$ can be used to analyze the phase transitions and thermodynamic quantities. In the grand canonical ensemble, the magnetic field and chemical potential determine the integration boundaries Q, A through the conditions $\kappa(Q) = 0$, $\varepsilon_1(A) = 0$. The particle density $n_c = \int_{-Q}^{Q} dk \rho(k)$, the spin-down electrons per site $n_{\downarrow} = \int_{-A}^{A} d\Lambda \sigma_1(\Lambda)$ and the magnetization $m = n_c/2 - n_{\downarrow}$ can be obtained from the root densities eqs. (20) and (21). The magnetic field and chemical potential drive the system from one phase to another at zero temperature. Phase transitions usually occur with the conditions $\kappa(0) = 0$ or $\varepsilon_1(0) = 0$, or with the presence of an energy gap $\kappa(\pi) = 0$ in part. Using these conditions we may give five phases of states [22, 115]: (I) vacuum with Q = 0, A = 0 or $n_c = m = 0$; (II) partially filled and spin fully polarized state with $0 < Q < \pi$, A = 0 or $0 < n_c < 1$, $m = n_c/2$; the boundary condition is given by Q = 0 and $Q = \pi$; (III) halffilled and spin fully polarized state with $Q = \pi$, A = 0 or $n_c = 1, m = 1/2$; (IV) partially filled and magnetized band with $0 < Q < \pi$, $0 < A \le \infty$ or $0 < n_c < 1, 0 \le m < n_c/2$; the phase boundary between phase (II) and (IV) is given by $\kappa(0) < 0 < \kappa(\pi)$, $\varepsilon_1(0) = 0$; (V) half-filled, magnetized band, also referred to as Mott insulator with $Q = \pi$, $0 < A \le$ ∞ or $n_c = 1, 0 \le m < n_c/2$, the phase boundary between (V) and (IV) is given by $\kappa(\pi) = 0, \varepsilon_1(0) < 0$. Substituting each phase boundary conditions into the dressed energy equations eqs. (18) and (19), we can analytically determine all critical fields in the $B-\mu$ plane, also see [22]. As a matter of fact, thermal properties feature dramatic quantum fluctuations around a quantum critical point (QCP), whereas the dimensionless ratios, the ratios between the fluctuations of two types of sources, can become comparable to temperature, for instance the susceptibility Wilson ratio $R_w^{\chi_s}$ [116] and the compressibility Wilson ratio $R_w^{\chi_c}$ [117,118]

$$R_w^{\chi_s} = \frac{4}{3} \left(\frac{\pi k_B}{\mu_B g}\right)^2 \frac{\chi_s}{C_v/T}, \qquad R_w^{\chi_c} = \frac{\pi^2 k_B^2}{3} \frac{\chi_c}{C_v/T},$$
 (39)

describing the competition between magnetic fluctuation or particle number fluctuation and thermal fluctuations, respectively. In the above expressions, χ_s (χ_c) is the magnetic

susceptibility (compressibility), respectively.

These ratios can be constants independent of temperature in the TLL phase. Therefore the ground state phase diagram can be characterized by the dimensionless ratios.

Moreover, the Grüneisen ratio [119, 120], which was introduced by Eduard Grüneisen [121] in the beginning of 20th Century in the study of the effect of volume change of a crystal lattice on its vibrational frequencies,

$$\Gamma = \frac{V \frac{\mathrm{d}p}{\mathrm{d}T}|_{V,N}}{\frac{\mathrm{d}E}{\mathrm{d}T}|_{V,N}} = \frac{1}{T} \frac{\frac{\partial^2 p}{\partial \mu^2} \frac{\partial p}{\partial T} - \frac{\partial^2 p}{\partial \mu \partial T} \frac{\partial p}{\partial \mu}}{\frac{\partial^2 p}{\partial \mu^2} \frac{\partial^2 p}{\partial T^2} - \left(\frac{\partial^2 p}{\partial \mu \partial T}\right)^2},$$
(40)

has been widely used to study the caloric effect of solids and phase transitions associated with the changes of volume, chemical potential, interaction and magnetic field. Similar to the magnetic Grüneisen ratio, which quantifies the magnetocaloric effect in the refrigeration with the variation of magnetic field, the interaction driven Grüneisen ratio will be studied later, quantifying the caloric effect in the refrigeration driven by the variation of the interaction strength.

A significant aspect of these ratios is their characterization of the TLL and their scaling behaviour near critical points [101,117,118,122]. In Fig. 9 (a), we present the contour plots of the magnetic Wilson ratio in the $B-\mu$ parameter space, while in Fig. 9 (b) we show the Wilson ratio as a function of μ for fixed B. It is remarkable that the magnetic Wilson ratio is suddenly enhanced near the QCP, distinguishing different phases. Moreover, in terms of bosonization results of the magnetic susceptibility, specific heat, Luttinger parameter and velocity, the Wilson ratios are given by

$$\begin{split} \text{II:} \quad R_w^{\chi_s} &\approx 2, \\ \text{IV:} \quad R_w^{\chi_s} &\approx 4v_cK_s/(v_s+v_c), \\ \text{V:} \quad R_w^{\chi_s} &\approx 8K_s, \\ \text{I and III:} \quad R_w^{\chi_s} &= 0, \end{split} \tag{41}$$

where K_s is the Luttinger parameter for spin, and $v_{c,s}$ are sound velocities for charge and spin, respectively. These relations eqs. (41) are in excellent agreement with Fig. 9.

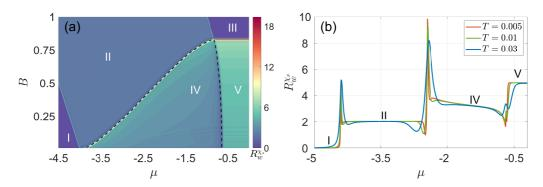


Figure 9: (a) Phase diagram of the 1D Hubbard model at low temperature. Contour plot of magnetic susceptibility Wilson ratio $R_w^{\chi_s}$, which significantly mark different phases of states. The dotted lines represents analytic solution obtained at zero temperature. The parameter setting reads: T=0.005 and u=1. (b) Plot of Wilson ratio $R_w^{\chi_s}$ at fixed B=0.4, u=1. As chemical potential varies, four phases I II IV V can be reached.

The ground state of the 1D repulsive Hubbard model consists of five phases: empty lattice I, partially filled and fully-polarized phase II, fully-filled and -polarized phase III,

partially-filled and -polarized phase IV, and fully-filled and partially-polarized phase V (Mott insulator) in Fig. 9. Among these, the phase IV shows the most abundant physics In this phase, charge and spin degrees of freedom coexist and dramatically make up the phase of spin-charge separated TLLs [47–49], showing non-Landau Fermi liquid behaviour in one dimension. In the TLL phase, all quasiparticles form collective motions and thus decouple into two propagating modes with different different velocities v_c , v_s [51,53,60]. which rely on the value of the coupling and can be effectively estimated from TBA equations. The separated phenomenon can also be observed from their excitation spectra. In APPENDIX A, we show that the phase IV can be seen as two-component free fluids characterised by additivity of free energy at low-energy level, while phase II and V are representatives of single TLL:

$$f = f_0 - \frac{\pi T^2}{6} \left(\frac{1}{v_c} + \frac{1}{v_s} \right) \quad \text{phase IV}, \tag{42}$$

$$f = f_0 - \frac{\pi T^2}{6} \frac{1}{v_c}$$
 phase II, (43)

$$f = f_0 - \frac{\pi T^2}{6} \frac{1}{v_s}$$
 phase V, (44)

where v_c and v_s are defined through $v_c = \kappa'(Q)/(2\pi\rho(Q))$, $v_s = \varepsilon_1'(A)/(2\pi\sigma_1(A))$ with cut-off points Q,A respectively. The relation between free energy and velocity is a universal common nature enjoyed by a large family of systems [57, 101, 123]. Taking derivative of free energy with respect to temperature, specific heat is directly derived $C_v = \pi T/3 (1/v_c + 1/v_s)$, $C_v = \pi T/(3v_c)$, $C_v = \pi T/(3v_s)$ for IV,II and V, respectively. The above results (42)-(44) provide the universal leading order correction of the temperature at low energy of interacting many-body systems, i.e., characteristic of thermodynamics in the TLLs.

3.2 Contributions from $k - \Lambda$ string in phase III

$$f = -\mu - u - B + g_{\frac{3}{2}}T^{\frac{3}{2}} + g_2T^2 + g_{\frac{5}{2}}T^{\frac{5}{2}} + O(T^3, e^{-\frac{4B}{T}}, e^{\frac{4\mu}{T}}), \tag{45}$$

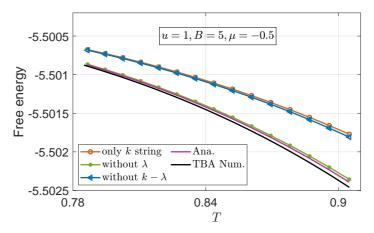


Figure 10: Free energy for gapped length-1 Λ and $k-\Lambda$ strings. The black and purple solid curves denote the numerical result and analytical results eq. (45) of the free energy, respectively. The red empty-circle-solid line denotes the only contribution from the charge k degree of freedom. The green filled-circle-solid line denotes the free energy without $\Lambda-\Lambda$ strings, while the blue triangular-solid line denotes the free energy without $k-\Lambda$ strings. It is obvious that the Λ string contribution is negligible.

where the coefficients are given explicitly by

$$g_{\frac{3}{2}} = -\frac{\lambda_{1}\pi^{\frac{1}{2}}}{\eta_{1}^{\frac{1}{2}}} e^{-\frac{2B+\eta_{0}}{T}} + \frac{f_{\frac{1}{2}}}{2\pi^{\frac{1}{2}}} e^{\frac{2\mu}{T}} + \frac{f_{\frac{3}{2}}}{2\pi^{\frac{1}{2}}}, \tag{46}$$

$$g_{2} = -\left(\frac{\lambda_{1}f_{\frac{3}{2}}}{\eta_{1}^{\frac{1}{2}}u} + \frac{f_{\frac{1}{2}}}{2\eta_{1}^{\frac{1}{2}}\pi u}\right) e^{-\frac{2B+\eta_{0}}{T}} + \frac{f_{\frac{1}{2}}f_{\frac{3}{2}}}{4\pi u} e^{\frac{2\mu}{T}},$$

$$g_{\frac{5}{2}} = -\left(\frac{\lambda_{1}f_{\frac{3}{2}}^{2}}{2\eta_{1}^{\frac{1}{2}}\pi^{\frac{1}{2}}u^{2}} + \frac{\lambda_{2}\pi^{\frac{1}{2}}}{4\eta_{1}^{\frac{3}{2}}} + \frac{f_{\frac{1}{2}}f_{\frac{3}{2}}}{2\eta_{1}^{\frac{1}{2}}\pi^{\frac{3}{2}}u^{2}}\right) e^{-\frac{2B+\eta_{0}}{T}} + \left(\frac{3f_{\frac{1}{2}}f_{\frac{3}{2}}^{2}}{32\pi^{\frac{3}{2}}u^{2}} + \frac{f_{\frac{3}{2}}}{32\pi^{\frac{1}{2}}}\right) e^{\frac{2\mu}{T}} + \frac{f_{\frac{5}{2}}}{32\pi^{\frac{1}{2}}},$$

where we denote the function $f_n = \text{Li}_n\left(-e^{\frac{2-\mu-2u-B}{T}}\right)$, and the parameters $\lambda_1 = \frac{1}{\pi\sqrt{1+u^2}}$, $\lambda_2 = \frac{1-2u^2}{\pi(1+u^2)^{5/2}}$, $\eta_0 = 4(u-\sqrt{1+u^2})$, and $\eta_1 = \frac{2}{(1+u^2)^{3/2}}$. By analysing eqs. (46), we observe that in the functions $g_{\frac{3}{2},2,\frac{5}{2}}$, the terms involving exponents $e^{-\frac{2B+\eta_0}{T}}$ and $e^{\frac{2\mu}{T}}$ come from gapped length-1 Λ and $k-\Lambda$ strings, respectively, while the terms that do not contain any exponential terms stem from the contributions of gapless charge k. In the above results, we have omitted the contributions from the strings with the lengths more than length-2.

From Fig. 10, we observe that our analytic expression of the free energy is consistent with the numerical result obtained from the TBA equations eqs. (14), (15) and (16). The contributions from the $k-\Lambda$ string are greater than that from the Λ strings due to the choice of parameters B>T and $|\mu|\sim T$. Moreover, from the absolute value of free energy, we observe that the order of the $k-\Lambda$ string contributions is $O(10^{-4})$ as temperature tends to T=1. In general, it can be safely ignored in the low temperature behaviour. In the phase III, the contributions from the gapped Λ strings are very small and negligible too. But the length-1 Λ string plays an important role in the phase IV and V. More detailed calculations of the free energy for the phase III are given in APPENDIX B.

3.3 Magnetic properties at zero temperature near quadruple critical point

The magnetic properties of the 1D Hubbard model at zero temperature provide a benchmark for understanding universal low energy physics. In order to get insightful analytical results of magnetic properties of the model, here we try to analytically calculate of the magnetic properties under the conditions of high density (Fermi point Q tends to π) and high magnetization limits (A tends to 0), namely, the region in Fig. 9 around the quadruple point. The physics in this region has not been studied thoroughly in the literature. The main idea is to expand the TBA equations in terms of small quantities $\delta = \pi - Q$ and A. To this end, we need to calculate the integral interval of charge from the range [0,Q] to $[0,\pi-Q]$ and thus the second term of eq. (19) can be re-expressed by substituting k by $\pi-k$, namely

$$\int_{-Q}^{Q} dk \cos k a_1(\sin k - \Lambda) \kappa(k) \tag{47}$$

$$= \int_{-Q}^{0} dk \cos k (a_1(\sin k + \Lambda) + a_1(\sin k - \Lambda)) \kappa(k)$$

$$= -4 \operatorname{Re} \sqrt{1 - (\Lambda - \mathrm{i}u)^2} + 4u + \int_{0}^{\pi - Q} dk \cos k (a_1(\sin k + \Lambda) + a_1(\sin k - \Lambda)) \kappa(\pi - k).$$

Using the above expression, the spin dressed energy is rewritten in terms of small integral boundaries

$$\varepsilon_{1}(\Lambda) = \varepsilon^{0}(\Lambda) + \int_{0}^{\pi-Q} dk \cos k (a_{1}(\sin k + \Lambda) + a_{1}(\sin k - \Lambda)) \kappa(\pi - k)$$
$$- \int_{-A}^{A} d\Lambda' a_{2} (\Lambda - \Lambda') \varepsilon_{1}(\Lambda'), \tag{48}$$

where $\varepsilon^0(\Lambda) = 2B - 4\operatorname{Re}\sqrt{1 - (\Lambda - iu)^2} + 4u$ is the leading term. We further write the dressed energies $\kappa(\pi - k) = \sum_{i=0}^{\infty} \kappa^i(\pi - k)\delta^i$, $\varepsilon_1(\Lambda) = \sum_{i=0}^{\infty} \varepsilon^i(\Lambda)A^i$, where the coefficients κ^i , ε^i can be determined by iterations of the TBA equations. Here, we present $\kappa(k)$ in terms of $\delta = \pi - Q$

$$\int_{0}^{\pi-Q} dk \cos k (a_{1}(\sin k + \Lambda) + a_{1}(\sin k - \Lambda)) \kappa(\pi - k)$$

$$= \delta 2a_{1}(\Lambda)\kappa^{0}(\pi) + \delta^{2} (2a_{1}(\Lambda)\kappa^{1}(\pi) - a_{1}(\Lambda)\kappa^{0'}(\pi))$$

$$+ \delta^{3} (2a_{1}(\Lambda)\kappa^{2}(\pi) - a_{1}(\Lambda)\kappa^{1'}(\pi) + \frac{1}{3}(a_{1}''(\Lambda) - a_{1}(\Lambda))\kappa^{0}(\pi) + \frac{1}{3}a_{1}(\Lambda)\kappa^{0''}(\pi)), (49)$$

where the prime ' ('') denotes first (second) derivative with respect to k. In order to derive above expansion, the following derivative formula are used

$$F(n) = \int_0^{a(n)} dx f(x, n),$$

$$F'(n) = \int_0^{a(n)} dx \frac{\partial f(x, n)}{\partial n} + f(a(n), n) \frac{da(n)}{dn},$$
(50)

here n stands for a small quantity. Using the above expressions, we may calculate (48)

$$\varepsilon_1(\Lambda) = \varepsilon^0(\Lambda) - \int_{-A}^{A} d\Lambda' a_2 \left(\Lambda - \Lambda'\right) \varepsilon_1(\Lambda'), \tag{51}$$

where the leading term $\varepsilon^0(\Lambda)$ incorporating the role of charge is modified as:

$$\varepsilon^{0}(\Lambda) = 2B - 4\operatorname{Re}\sqrt{1 - (\Lambda - iu)^{2}} + 4u
+ \delta(2a_{1}(\Lambda)\kappa^{0}(\pi))
+ \delta^{2}(2a_{1}(\Lambda)\kappa^{1}(\pi) - a_{1}(\Lambda)\kappa^{0'}(\pi))
+ \delta^{3}(2a_{1}(\Lambda)\kappa^{2}(\pi) - a_{1}(\Lambda)\kappa^{1'}(\pi) + \frac{1}{3}(a_{1}''(\Lambda) - a_{1}(\Lambda))\kappa^{0}(\pi) + \frac{1}{3}a_{1}(\Lambda)\kappa^{0''}(\pi)).$$
(52)

Taking an expansion on eq. (51) and comparing order by order with respect to the small A on both sides, we obtain the coefficients of the first three orders in $\varepsilon_1(\Lambda)$

$$\varepsilon_{1}(\Lambda) = \varepsilon^{0}(\Lambda) + A(-2a_{2}(\Lambda)\varepsilon^{0}(0))
+ A^{2}(-2a_{2}(\Lambda)\varepsilon^{1}(0) - a_{2}(\Lambda)\varepsilon^{0'}(0))
+ A^{3}(-a_{2}(\Lambda)\varepsilon^{1'}(0) - 2a_{2}(\Lambda)\varepsilon^{2}(0) - \frac{1}{3}(a_{2}''(\Lambda)\varepsilon^{0}(0) + a_{2}(\Lambda)\varepsilon^{0''}(0))),$$
(53)

with

$$\varepsilon^{0}(0) = 2B + 4(u - \sqrt{1 + u^{2}}) + \frac{2}{\pi u} \kappa^{0}(\pi) \delta + \frac{1}{\pi u} (2\kappa^{1}(\pi) - \kappa^{0'}(\pi)) \delta^{2}, \tag{54}$$

$$\varepsilon^{0'}(0) = 0, \quad \varepsilon^{0''}(0) = \frac{4}{(1+u^2)^{\frac{3}{2}}}.$$
 (55)

The quantities associated with the charge degrees of freedom can be calculated using the same manner. Consequently, expressions of charge and spin equations can be written in terms of the orders of δ and A

$$\kappa(k) = \bar{\delta} \mathbf{M}_{c} \bar{A}^{T}, \qquad (56)$$

$$\varepsilon_{1}(\Lambda) = \bar{\delta} \mathbf{M}_{s} \bar{A}^{T}, \qquad (57)$$

$$\varepsilon_1(\Lambda) = \bar{\delta} \mathbf{M_s} \bar{A}^T, \tag{57}$$

where $\bar{\delta} = (\delta^0, \delta^1, \delta^2, \delta^3)$, $\bar{A} = (A^0, A^1, A^2, A^3)$, T denotes transpose and M_c, M_s are two matrices which take the following forms

$$\mathbf{M_c} = \begin{pmatrix}
-2\cos k - \mu - 2u - B & 0 & 0 & 0 \\
2a_1(\sin k)\beta_2 & \frac{4}{\pi u}a_1(\sin k)\beta_1 & 0 & 0 \\
-\frac{2}{\pi u}a_1(\sin k)\beta_2 & -\frac{4}{\pi^2 u^2}a_1(\sin k)\beta_1 + \frac{8}{\pi^2 u^2}a_1(\sin k)\beta_2 & 0 & 0 \\
\begin{pmatrix}
\frac{2}{\pi^2 u^2}a_1(\sin k)\beta_2 \\
+\frac{1}{3}a_1''(\sin k)\beta_2 \\
+\frac{4}{3(1+u^2)^{\frac{3}{2}}}a_1(\sin k)
\end{pmatrix} & 0 & 0 & 0
\end{pmatrix}, (58)$$

$$\mathbf{M}_{s} = \begin{pmatrix}
\left(\frac{2B+4u}{-4\operatorname{Re}\sqrt{1-(\Lambda-iu)^{2}}}\right) & 2a_{1}(\Lambda)\beta_{1} & 0 & \left(\frac{\frac{1}{3}(a_{1}''(\Lambda)}{-a_{1}(\Lambda))\beta_{1}}\right) \\
-2a_{2}(\Lambda)\beta_{2} & \left(\frac{\frac{4}{\pi u}(a_{1}(\Lambda)\beta_{2})}{-a_{2}(\Lambda)\beta_{1}}\right) & \frac{8}{\pi^{2}u^{2}}a_{1}(\Lambda)\beta_{1} & 0 \\
\frac{2}{\pi u}a_{2}(\Lambda)\beta_{2} & \left(\frac{-\frac{4}{\pi^{2}u^{2}}a_{1}(\Lambda)\beta_{2}}{-\frac{8}{\pi^{2}u^{2}}a_{2}(\Lambda)\beta_{2}}\right) & 0 & 0 \\
\left(\frac{-\frac{2}{\pi^{2}u^{2}}a_{2}(\Lambda)\beta_{2}}{-\frac{1}{3}a_{2}''(\Lambda)\beta_{2}}\right) & 0 & 0 & 0 \\
\left(\frac{-\frac{2}{\pi^{2}u^{2}}a_{2}(\Lambda)\beta_{2}}{-\frac{4}{3(1+u^{2})^{\frac{3}{2}}}a_{2}(\Lambda)}\right) & 0 & 0 & 0
\end{pmatrix}.$$
(59)

To simplify our notations in the following analysis, we define

$$\beta_1 = 2 - \mu - 2u - B, \qquad \beta_2 = 2B + 4(u - \sqrt{1 + u^2}),$$
(60)

which characterize the leading contributions in the charge and spin dressed energies, respectively. By analysing the construction of the matrices M_c , M_s , it can be deduced that β_1 and β_2 are at least the second orders of A or δ , namely we have

$$\kappa(k) = -2\cos k - \mu - 2u - B + 2a_1(\sin k)\beta_2 A + \frac{4}{3(1+u^2)^{\frac{3}{2}}}a_1(\sin k)A^3, \quad (61)$$

$$\varepsilon_{1}(\Lambda) = 2B + 4(u - \operatorname{Re}\sqrt{1 - (\Lambda - iu)^{2}})
+ 2a_{1}(\Lambda)\beta_{1}\delta - \frac{2}{3}a_{1}(\Lambda)\delta^{3} - 2a_{2}(\Lambda)\beta_{2}A - \frac{4}{3(1 + u^{2})^{\frac{3}{2}}}a_{2}(\Lambda)A^{3}.$$
(62)

In the above results, we only retain terms up to the third order. By applying the Fermi point conditions $\kappa(Q) = 0$ and $\varepsilon_1(A) = 0$, we obtain β_1 and β_2 as

$$\beta_1 = \delta^2 + \frac{4\eta_1}{3\pi u} A^3, \tag{63}$$

$$\beta_2 = -\frac{4}{3\pi u}\delta^3 - \eta_1 \left(A^2 + \frac{2}{3\pi u}A^3\right) \tag{64}$$

with $\eta_1 = \frac{2}{(1+u^2)^{3/2}}$. Utilizing iteration repeatedly, the Fermi point conditions give rise to (up to the order $O(\beta_1^2, \beta_2^2)$)

$$\delta^{2} = \beta_{1} - \frac{4}{3\pi u \eta_{1}^{\frac{1}{2}}} (-\beta_{2})^{\frac{3}{2}} \left\{ 1 - \frac{1}{\pi u} \left[(\frac{-\beta_{2}}{\eta_{1}})^{\frac{1}{2}} + \frac{2\beta_{1}^{\frac{3}{2}}}{(-\beta_{2})} \right] \right\},$$
(65)

$$\eta_{1} A^{2} = -\beta_{2} - \frac{2}{3\pi u} \left[\frac{(-\beta_{2})^{\frac{3}{2}}}{\eta_{1}^{\frac{1}{2}}} + 2\beta_{1}^{\frac{3}{2}} \right] + \frac{2}{3\pi^{2} u^{2}} \frac{(-\beta_{2})^{2}}{\eta_{1}} + \frac{8}{3\pi^{2} u^{2} \eta_{1}^{\frac{1}{2}}} \left[\frac{1}{2} (-\beta_{2})^{\frac{1}{2}} \beta_{1}^{\frac{3}{2}} + (-\beta_{2})^{\frac{3}{2}} \beta_{1}^{\frac{1}{2}} \right].$$
(66)

Similarly, we apply the above technique to deal with the density Bethe ansatz eqs. (20) and (21) and find the matrix form:

$$\rho(k) = \bar{\delta} \mathbf{M_{dc}} \bar{A}^T, \tag{67}$$

$$\sigma_1(\Lambda) = \bar{\delta} \mathbf{M_{ds}} \bar{A}^T, \tag{68}$$

where the matrices M_{dc}, M_{ds} are given by

$$M_{dc} = \begin{pmatrix} \frac{1}{2\pi} & 0 & 0 & 0 & 0 \\ 2\cos ka_{1}(\sin k)\lambda_{1} & -\frac{2}{\pi^{2}u}\cos ka_{1}(\sin k) & 0 & 0 \\ -\frac{2}{\pi^{u}}\cos ka_{1}(\sin k)\lambda_{1} & \frac{4}{\pi^{u}}\cos ka_{1}(\sin k) & 0 & 0 \\ \frac{2}{\pi^{2}u^{2}}\cos ka_{1}(\sin k)\lambda_{1} & 0 & 0 & 0 \\ +\frac{1}{3}a_{1}''(\sin k)\cos k\lambda_{1} & 0 & 0 & 0 \end{pmatrix},$$
(69)
$$M_{ds} = \begin{pmatrix} \frac{1}{\pi}\operatorname{Re}\frac{1}{\sqrt{1-(\Lambda+iu)^{2}}} & -\frac{1}{\pi}a_{1}(\Lambda) & 0 & -\frac{1}{6\pi}a_{1}''(\Lambda) \\ -2a_{2}(\Lambda)\lambda_{1} & \frac{4}{\pi^{u}}(a_{1}(\Lambda)\lambda_{1} + \frac{1}{2\pi}a_{2}(\Lambda)) & -\frac{4}{\pi^{3}u^{2}}a_{1}(\Lambda) & 0 \\ & -\frac{2}{\pi^{u}}a_{2}(\Lambda)\lambda_{1} & \begin{pmatrix} -\frac{4}{\pi^{2}u^{2}}a_{1}(\Lambda)\lambda_{1} \\ -\frac{8}{\pi^{2}u^{2}}a_{2}(\Lambda)\lambda_{1} \\ -\frac{1}{3}a_{2}'(\Lambda)\lambda_{2} \end{pmatrix} & 0 & 0 & 0 \\ & \begin{pmatrix} -\frac{2}{\pi^{2}u^{2}}a_{2}(\Lambda)\lambda_{1} \\ -\frac{1}{3}a_{2}(\Lambda)\lambda_{2} \end{pmatrix} & 0 & 0 & 0 \end{pmatrix}$$

where the constant values $\lambda_1 = \frac{1}{\pi\sqrt{1+u^2}}$, $\lambda_2 = \frac{1-2u^2}{\pi(1+u^2)^{5/2}}$ related to the interaction scale. By integrating the densities within the Fermi points (22), (23), the particle number n_c and down-spin number n_{\perp} are given by

$$n_{c} = 1 - 2 \int_{0}^{\pi - Q} dk \rho(\pi - k) = 1 - 2\delta \left(\frac{1}{2\pi} - \frac{2\lambda_{1}}{\pi u} A + \frac{2\lambda_{1}}{\pi^{2} u^{2}} A^{2} \right) - \frac{4}{\pi^{3} u^{2}} \delta^{2} A, \tag{71}$$

$$n_{\downarrow} = 2 \left[A \left(\lambda_{1} - \frac{2}{\pi u} \delta \left(\frac{1}{2\pi} - \frac{2\lambda_{1}}{\pi u} A \right) \right) - A^{2} \frac{1}{\pi u} \left(\lambda_{1} - \frac{1}{\pi^{2} u} \delta \right) + A^{3} \left(\frac{\lambda_{1}}{\pi^{2} u^{2}} + \frac{\lambda_{2}}{6} \right) \right] \tag{72}$$

It is more intuitive to express the Fermi points in terms of particle numbers. Based on the above relations, we have the small parameters near the Fermi points $\delta = \pi - Q$ and A in terms of doping parameter $\hat{n}_c = 1 - n_c$ and n_{\downarrow} ,

$$\delta = \pi \hat{n}_c \left(1 + \frac{2}{u} n_{\downarrow} + \frac{4}{u^2} n_{\downarrow}^2 \right), \tag{73}$$

$$A = \frac{\pi u}{2} \zeta_1 n_{\downarrow} \left[1 + \zeta_1 \left(\hat{n}_c + \frac{n_{\downarrow}}{2} \right) + \zeta_1^2 \left(\hat{n}_c + \frac{n_{\downarrow}}{2} \right)^2 - \zeta_2 n_{\downarrow}^2 \right]$$
 (74)

with $\zeta_1 = \frac{1}{\pi u \lambda_1}$, and $\zeta_2 = \frac{\lambda_2}{24 \lambda_1^3}$. Using the free energy (17) with T = 0 and the above expression eq. (61) for $\kappa(k)$, we may obtain

$$f = -\mu - u - B - \frac{8\lambda_1}{3(1+u^2)^{\frac{3}{2}}} A^3 - \frac{2}{3\pi} \delta^3.$$
 (75)

On the other hand, in terms of the discrete symmetries of the repulsive Hubbard model [22], the free energy of the repulsive system can be transformed to that of the attractive case via the relation $f_r(\mu, B, T, u) = f_a(-B, -\mu, T, -u) - \mu - B$, where subscript a(r) means attractive (repulsive) interaction. It turns out that the results obtained not only cover that of the attractive model [101] in the low density and strong coupling limits, but also are valid for the arbitrary interaction strength away from the strong coupling limit. In general, it is straightforward to show that there is a one-to-one correspondence from the high density area for repulsive case to low density regime for attractive case [101]. Take

the derivative of free energy, one can obtain the relationship between their thermodynamic quantities:

$$\frac{\partial f_r}{\partial \mu} = -\frac{\partial f_a}{\partial B} - 1 \longrightarrow n_{r,\mu} = 1 - 2m_{a,B}, \tag{76}$$

$$\frac{\partial f_r}{\partial B} = -\frac{\partial f_a}{\partial \mu} - 1 \longrightarrow 2m_{r,B} = 1 - n_{a,\mu}. \tag{77}$$

Using these results, and by the definitions of spin and charge characteristic velocities $v_c = \frac{\kappa'(k)}{2\pi\rho(k)}|_{k=Q}, v_s = \frac{\varepsilon_1'(\Lambda)}{2\pi\sigma(\Lambda)}|_{\Lambda=A}$, we obtain the following quantities

$$\kappa'(Q) = 2\delta - \frac{1}{3}\delta^3, \tag{78}$$

$$\rho(Q) = \frac{1}{2\pi} - \frac{2\lambda_1}{\pi u} A + \frac{2\lambda_1}{\pi^2 u^2} A^2 - \frac{2\lambda_1}{\pi^3 u^3} A^3 + \frac{2\lambda_1}{\pi u^3} \delta^2 A + \frac{2\lambda_1}{3\pi u^3} A^3 - \frac{\lambda_2}{3\pi u} A^3 + \frac{\lambda_1}{\pi u} \delta^2 A + \frac{2}{\pi^3 u^2} \delta A - \frac{2}{\pi^4 u^3} (1 + 4\pi\lambda_1) \delta A^2,$$
 (79)

$$\varepsilon_{1}'(A) = 2\eta_{1}A + \frac{\eta_{2}}{6}A^{3},$$
(80)

$$\sigma_{1}(A) = \lambda_{1} + \frac{\lambda_{2}}{2}A^{2} - \frac{1}{\pi^{2}u}\delta + \frac{4\lambda_{1}}{\pi^{2}u^{2}}\delta A - \frac{8\lambda_{1}}{\pi^{3}u^{3}}\delta A^{2} + \frac{1}{\pi^{2}u^{3}}\delta A^{2} - \frac{4}{\pi^{4}u^{3}}\delta^{2}A + \frac{1}{3\pi^{2}u^{3}}\delta^{3} - \frac{\lambda_{1}}{\pi u}A + \frac{1}{\pi^{3}u^{2}}\delta A + \frac{\lambda_{1}}{3\pi u^{3}}A^{3} + \frac{\lambda_{1}}{\pi^{2}u^{2}}A^{2} - \frac{1}{\pi^{4}u^{3}}\delta A^{2} - \frac{\lambda_{1}}{\pi^{3}u^{3}}A^{3} - \frac{\lambda_{2}}{6\pi u}A^{3}$$
(81)

with $\eta_2 = 12 \frac{1-4u^2}{\pi(1+u^2)^{7/2}}$. The analytic results and numerical simulation of sound velocities and thermodynamic properties by the solution of TBA equations are showed in Fig. 11. From the Fig. 11 (a), we observe that v_c approaches zero at the critical point for the phase transition from magnetized phase IV to the Mott phase V. On the other hand, v_s goes to zero that signifies an approach to the spin fully polarized phase II. Thus the velocities can serve as a signature of quantum phase transition. In Fig. 11 (b), we show the specific heat in terms of velocities at various temperatures: demonstrating the analytical results in comparing with numerical calculations. The analytical results of the specific heat are given by

$$C_v = \frac{\pi T}{3} \left(\frac{1}{v_c} + \frac{1}{v_s} \right)$$
 phase IV, (82)

$$C_v = \frac{\pi T}{3} \frac{1}{v_c}$$
 phase II, (83)

$$C_v = \frac{\pi T}{3} \frac{1}{v_s} \quad \text{phase V.}$$
 (84)

The quantity C_v/T becomes temperature independent for the TLL states.

3.4 Additivity rules of charge and spin susceptibilities

Now we calculate the charge and spin susceptibilities $\chi_c = \frac{\partial n_c}{\partial \mu}|_{B(m)}$ and $\chi_s = \frac{\partial m}{\partial B}|_{\mu(n_c)}$ with $m = \frac{n_c}{2} - n_{\downarrow}$. In the grand canonical ensemble driven by external potentials B and

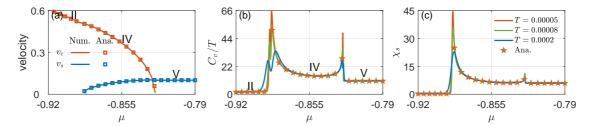


Figure 11: (a) Spin and charge velocities as function of chemical potential in phase II, IV and V, in which analytic results are given by the eqs. (78)-(81) for IV, eq. (104) for II and eq. (109) for V, respectively. (b) shows the analytical and numerical results of the specific heat in terms of chemical potential. The curves of C_v/T at different temperatures collapse to a single curve of the analytical result in each phase. (c) shows the magnetic susceptibility: agreement between the numerical and analytical results which are given by eqs. (86), (104), (108). In the TLL phases, the susceptibility does not depend on temperature. The whole numerical setting reads B = 0.825, u = 1.

 μ , we have the following expressions of spin and charge susceptibilities

$$\chi_{c} = \frac{\partial n}{\partial \mu}|_{B} = \left(-\frac{1}{\pi} + \frac{4\lambda_{1}}{\pi u}A - \frac{4\lambda_{1}}{\pi^{2}u^{2}}A^{2} - \frac{8}{\pi^{3}u^{2}}\delta A\right) \frac{\partial \delta}{\partial \mu}
+ \left(\frac{4\lambda_{1}}{\pi u}\delta - \frac{8\lambda_{1}}{\pi^{2}u^{2}}\delta A - \frac{4}{\pi^{3}u^{2}}\delta^{2}\right) \frac{\partial A}{\partial \mu} = \chi_{c}^{(1)} + \chi_{c}^{(2)},$$

$$\chi_{s} = \frac{\partial m}{\partial B}|_{\mu} = \left[-\frac{1}{2\pi} - \frac{4}{\pi^{3}u^{2}}\delta A + \frac{2}{\pi^{2}u}(1 + \pi\lambda_{1})A - \frac{2}{\pi^{3}u^{2}}(1 + 5\pi\lambda_{1})A^{2}\right] \frac{\partial \delta}{\partial B}
+ \left[-2\lambda_{1}\left(1 - \frac{2}{\pi u}A + \frac{3}{\pi^{2}u^{2}}A^{2}\right) - \frac{2}{\pi^{3}u^{2}}\delta^{2} \right]
+ \frac{2}{\pi^{2}u}(1 + \pi\lambda_{1})\delta - \frac{4}{\pi^{3}u^{2}}(1 + 5\pi\lambda_{1})\delta A - \lambda_{2}A^{2} \frac{\partial A}{\partial B}
= \chi_{s}^{(1)} + \chi_{s}^{(2)}.$$
(86)

We observe that the charge susceptibilities $\chi_c^{(1)}$, $\chi_c^{(2)}$ (the spin susceptibility $\chi_s^{(1)}$, $\chi_s^{(2)}$) denote the contributions from different resources δ and A, respectively, see eqs. (85) and (86). The susceptibilities can be split into two parts which are reminiscent of the additivity rules found in the FFLO state of attractive situation [101]. It should be noted that the decomposition terms stem from two sources, i.e., the changes of charge and spin with respect to the chemical potential and magnetic field. In the eqs. (85) and (86), $\frac{\partial \delta}{\partial \mu}$, $\frac{\partial A}{\partial \mu}$, $\frac{\partial \delta}{\partial B}$ and $\frac{\partial A}{\partial B}$ can be determined by taking the derivative of both sides of eqs. (63) and (64) (note: β_1 , β_2 depend on μ and B):

$$\frac{\partial A}{\partial \mu} = \frac{1}{\eta_1 \left(A + \frac{A^2}{\pi u} \right) \frac{\pi u}{\delta} - \frac{4\eta_1}{\pi u} A^2},\tag{87}$$

$$\frac{\partial \delta}{\partial \mu} = -\frac{\left(A + \frac{A^2}{\pi u}\right)}{2\delta \left(A + \frac{A^2}{\pi u}\right) - \frac{8}{\pi^2 u^2} \delta^2 A^2},\tag{88}$$

$$\frac{\partial A}{\partial B} = -\frac{1 - \frac{1}{\pi u}\delta}{\eta_1 \left(A + \frac{A^2}{\pi u}\right) - \frac{4\eta_1}{\pi^2 u^2}\delta A^2},\tag{89}$$

$$\frac{\partial \delta}{\partial B} = -\frac{1 - \frac{3A}{\pi u}}{2\delta \left(1 + \frac{A}{\pi u}\right) - \frac{8}{\sigma^2 v^2} \delta^2 A}.$$
(90)

We plot the magnetic susceptibility in Fig. (11) (c) and observe that the susceptibility does not depend on temperature in the TLL regime, but becomes divergent in the vicinities of the critical points.

In the canonical ensemble with fixed density and magnetization, we take the total derivative of eq. (73) and eq. (74) with respect to n_c and m under the condition $dn_{\downarrow} = dn_c/2 - dm$

$$d\delta = \left[\pi \left(1 + \frac{2}{u} n_{\downarrow} + \frac{4}{u^{2}} n_{\downarrow}^{2} \right) - \pi \hat{n}_{c} \left(\frac{1}{u} + \frac{4}{u^{2}} n_{\downarrow} \right) \right] d\hat{n}_{c} - \pi \hat{n}_{c} \left(\frac{2}{u} + \frac{8}{u^{2}} n_{\downarrow} \right) dm, (91)$$

$$dA = d\hat{n}_{c} \left\{ -\frac{\pi u \zeta_{1}}{4} \left[1 + \zeta_{1} \left(\hat{n}_{c} + \frac{n_{\downarrow}}{2} \right) + \zeta_{1}^{2} \left(\hat{n}_{c} + \frac{n_{\downarrow}}{2} \right)^{2} - \zeta_{2} n_{\downarrow}^{2} \right] \right.$$

$$\left. + \frac{\pi u \zeta_{1}}{2} n_{\downarrow} \left[\frac{3\zeta_{1}}{4} + \frac{3\zeta_{1}^{2}}{2} \left(\hat{n}_{c} + \frac{n_{\downarrow}}{2} \right) + \zeta_{2} n_{\downarrow} \right] \right\}$$

$$\left. + dm \left\{ -\frac{\pi u \zeta_{1}}{2} \left[1 + \zeta_{1} \left(\hat{n}_{c} + \frac{n_{\downarrow}}{2} \right) + \zeta_{1}^{2} \left(\hat{n}_{c} + \frac{n_{\downarrow}}{2} \right)^{2} - \zeta_{2} n_{\downarrow}^{2} \right] \right.$$

$$\left. + \frac{\pi u \zeta_{1}}{2} n_{\downarrow} \left[-\frac{\zeta_{1}}{2} - \zeta_{1}^{2} \left(\hat{n}_{c} + \frac{n_{\downarrow}}{2} \right) + 2\zeta_{2} n_{\downarrow} \right] \right\}. \tag{92}$$

Here $\frac{\partial \mu}{\partial n_c}|_m$, $\frac{\partial B}{\partial m}|_{n_c}$ can be similarly extracted from (63) (64). Similar to the eqs. (87)-(90) with the difference in the quantity being differentiated, we have

$$-\frac{\partial \mu}{\partial \hat{n}_c(m)}|_{m(\hat{n}_c)} - \frac{\partial B}{\partial \hat{n}_c(m)}|_{m(\hat{n}_c)} = 2\delta \frac{\partial \delta}{\partial \hat{n}_c(m)}|_{m(\hat{n}_c)} + \frac{4\eta_1}{\pi u} A^2 \frac{\partial A}{\partial \hat{n}_c(m)}|_{m(\hat{n}_c)}, \quad (93)$$

$$\frac{\partial B}{\partial \hat{n}_c(m)}|_{m(\hat{n}_c)} = -\frac{2}{\pi u} \delta^2 \frac{\partial \delta}{\partial \hat{n}_c(m)}|_{m(\hat{n}_c)} - \eta_1 \left(A + \frac{A^2}{\pi u}\right) \frac{\partial A}{\partial \hat{n}_c(m)}|_{m(\hat{n}_c)}. \quad (94)$$

Therefore, by solving this set of equations together with total differential expressions eqs. (91) and (92), we obtain the charge and spin susceptibilities in terms of n_c , m in the canonical ensemble

$$\frac{1}{\chi_c} = \frac{\partial \mu}{\partial n_c}|_m = 2\delta \left(1 - \frac{\delta}{\pi u}\right) \frac{\partial \delta}{\partial \hat{n}_c}|_m - \eta_1 A \left(1 - \frac{3A}{\pi u}\right) \frac{\partial A}{\partial \hat{n}_c}|_m$$

$$= \frac{1}{\chi_c^{(1)}} + \frac{1}{\chi_c^{(2)}}, \qquad (95)$$

$$\frac{1}{\chi_s} = \frac{\partial B}{\partial m}|_{\hat{n}_c} = -\frac{2}{\pi u} \delta^2 \frac{\partial \delta}{\partial m}|_{\hat{n}_c} - \eta_1 A \left(1 + \frac{A}{\pi u}\right) \frac{\partial A}{\partial m}|_{\hat{n}_c}$$

$$= \frac{1}{\chi_s^{(1)}} + \frac{1}{\chi_s^{(2)}}. \qquad (96)$$

In contrast to the the case for fixed external potentials, these formulas expose reciprocal additivity relation at a fixed magnetization and density, see (95) and (96). The two ensembles are related to each other by the Jacobian determinant evaluated by total differential of μ , B with respect to n, m. Apart from the numerical arithmetic and approximation method as we have conducted above, we would like to discuss dressed charge matrix Z [22,34,35]

$$Z = \begin{pmatrix} \xi_{cc}(Q) & \xi_{cs}(A) \\ \xi_{sc}(Q) & \xi_{ss}(A) \end{pmatrix}, \tag{97}$$

whose elements are determined by

$$\xi_{ab}(x_b) = \delta_{ab} + \sum_{d} \int_{-X_d}^{X_d} dx_d \xi_{ad}(x_d) K_{db}(x_d, x_b).$$
 (98)

Here the kernels are given by

$$K_{cc}(x_c, y_c) = 0,$$

$$K_{sc}(x_c, x_s) = a_1 (\sin(x_c) - x_s),$$

$$K_{cs}(x_c, x_s) = \cos(x_c) a_1 (\sin(x_c) - x_s),$$

$$K_{ss}(x_s, y_s) = -a_2 (x_s - y_s).$$
(99)

These dressed charges can be used to calculate rigorous solutions for susceptibilities and conformal dimensions in asymptotics of correlation functions [34, 35]. We will discuss about this study later.

One advantage of this method is that the iteration process is greatly simplified both analytically and numerically, and the final result is clear and unambiguous. In the grand canonical ensemble, some exact relations are relevant to the dressed charge matrix (97), for example [22],

$$\chi_c|_B = \frac{\partial n_c}{\partial \mu}|_B = \frac{Z_{cc}^2}{\pi v_c} + \frac{Z_{cs}^2}{\pi v_s} = \chi_c^{(1)} + \chi_c^{(2)}, \tag{100}$$

$$\chi_s|_{\mu} = \frac{\partial m}{\partial B}|_{\mu} = \frac{(\mathbf{Z}_{cc} - 2\mathbf{Z}_{sc})^2}{2\pi v_c} + \frac{(\mathbf{Z}_{cs} - 2\mathbf{Z}_{ss})^2}{2\pi v_s} = \chi_s^{(1)} + \chi_s^{(2)}.$$
 (101)

Regarding the circumstance of variable changes, we can work out the Jacobian determinant from the eqs. (100) and (101), namely, $J = 2(\text{detZ})^2/(\pi^2 v_c v_s)$. As a result, we obtain ¹ for canonical ensemble

$$\frac{1}{\chi_c}|_{m} = \frac{\partial \mu}{\partial n_c}|_{m} = \frac{\pi}{4} \frac{v_c (\mathbf{Z}_{cs} - 2\mathbf{Z}_{ss})^2 + v_s (\mathbf{Z}_{cc} - 2\mathbf{Z}_{sc})^2}{(\det \mathbf{Z})^2} = \frac{1}{\chi_c^{(1)}} + \frac{1}{\chi_c^{(2)}}, \quad (102)$$

$$\frac{1}{\chi_s}|_{n_c} = \frac{\partial B}{\partial m}|_{n_c} = \frac{\pi}{2} \frac{v_c Z_{cs}^2 + v_s Z_{cc}^2}{(\det Z)^2} = \frac{1}{\chi_s^{(1)}} + \frac{1}{\chi_s^{(2)}}.$$
 (103)

Comparing our analytic results eqs. (85) and (86) (or (95), (96)) with the dressed charge formula (100) and (101) (or (102), (103)), we observe that the derivative term with respect to δ in the eq. (85) is equivalent to the first term associated with the charge velocity v_c in eq. (100), whereas the derivative term with respect to A in eq. (85) is equivalent to the second term associated with the spin velocity v_s in eq. (100), respectively. Similar correspondences can be found from the eq. (86) and eq. (101) in the grand canonical ensemble, as well as in these eqs. (95), (96) and (102), (103), respectively.

We remark that the results we obtained can also be applied to the phase II and the Mott phase V, i.e., omitting the terms related to A in II or δ in phase V, respectively. Explicitly, the corresponding thermodynamic quantities and velocities are given by **phase II:**

$$n_c = 1 - \frac{\delta}{\pi}, n_{\downarrow} = 0, \chi_c = \frac{1}{2\pi\delta}, \chi_s = \frac{1}{4\pi\delta}, v_c = 2\delta - \frac{1}{3}\delta^3,$$
 (104)

¹The second equality in the eq. (6.79) of the book [22] misses a factor of 2.

phase V:

$$n_c = 1, (105)$$

$$n_{\downarrow} = \int_{-A}^{A} d\Lambda \sigma_1(\Lambda) = 2 \left[\lambda_1 A - \frac{\lambda_1}{\pi u} A^2 + A^3 \left(\frac{\lambda_1}{\pi^2 u^2} + \frac{\lambda_2}{6} \right) \right], \tag{106}$$

$$\chi_c = 0, \tag{107}$$

$$\chi_{s} = \left[2\lambda_{1}\left(1 - \frac{2}{\pi u}A + \frac{3}{\pi^{2}u^{2}}A^{2}\right) + \lambda_{2}A^{2}\right]\frac{1}{\eta_{1}A\left(1 + \frac{A}{\pi u}\right)},\tag{108}$$

$$v_s = \frac{\eta_1 A + \frac{\eta_2}{12} A^3}{\pi \left(\lambda_1 + \frac{\lambda_2}{2} A^2 - \frac{\lambda_1}{\pi u} A + \frac{\lambda_1}{3\pi u^3} A^3 + \frac{\lambda_1}{\pi^2 u^2} A^2 - \frac{\lambda_1}{\pi^3 u^3} A^3 - \frac{\lambda_2}{6\pi u} A^3\right)}.$$
 (109)

Finally, we make direct comparison between our analytical results and numerical results from the TBA equations. In Fig. 12, the first row shows density (a), compressibility (b) in the grand canonical ensemble and (c) in the canonical ensemble. Whereas the second row shows the magnetization (d), susceptibility (e) in the grand canonical ensemble and (f) in the canonical ensemble. The density and magnetization in Fig. 12 (a)(d) cross quantum phases from II, to IV and V as chemical potential varies. In Fig. 12 (b), (c), (e), (f), we observe additivity rules in both the grand canonical and the canonical ensemble. All analytic results agree well with the corresponding numerical results in this figure.

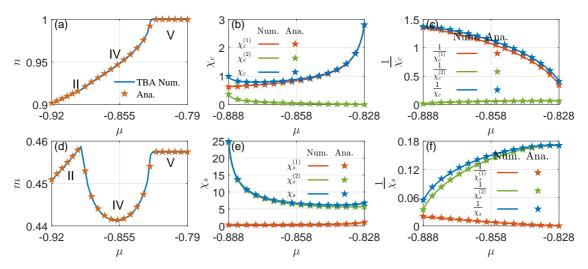


Figure 12: Charge density (a) and (d) magnetization vs chemical potential in phases II, IV and V: agreement between analytic results given by eq. (104) for phase II, eqs. (71) (72) for phase IV, eqs. (105)(106) for phase V and the numerical calculations from the TBA equations. The compressibility (b) and susceptibility (e) in grand canonical ensemble show agreement between the analytic results given by eqs. (85) (86) and numerical simulations based on eqs. (100) (101). While compressibility (c) and susceptibility (f) in canonical ensemble show agreement between the analytic results given by eqs. 95 (96) and numerical simulations based on eqs. (102) (103). All figures are set to B = 0.825, u = 1.

3.5 Quantum criticality near quadruple critical point

The results obtained in the previous subsections present an elementary understanding of the ground state properties and the behaviour of the TLLs. Although the criticality induced by the variation of some external potentials such as magnetic field and chemical potential has been well studied in literature, this is not the case for the interaction-driven quantum critical behaviour, even though interaction plays a central role in many-body

systems. In this subsection, we study quantum phase transitions and universal scaling functions of properties of the 1D Hubbard model in terms of external fields. And in the last section we focus on the interaction driven quantum transitions. From the phase diagram Fig. (9), it can be observed that a phase transition occurs in the repulsive Hubbard model when a degree of freedom appears, disappears or become gapped. Although phase transition occurs at zero temperature, thermal and quantum fluctuations can reach the same level of the energy scale in the V-shaped critical regions at finite temperatures. A natural question is whether quantum critical region has its own set of universal laws similar to the TLL. The obvious answer, of course, is that the quantum criticality for the same universality class of models is insensitive to the microscopic details of the systems and shares general and universal critical phenomena characterised by the critical exponents [124, 125]. For example, the universal scaling laws of magnetization and susceptibility satisfy [124, 125]

$$m = m_0 + T^{d/z+1-1/(vz)}O_1\left[\frac{\mu - \mu_c}{T^{1/vz}}, \frac{B - B_c}{T^{1/vz}}, \frac{u - u_c}{T^{1/vz}}\right], \tag{110}$$

$$\chi_s = \chi_{s0} + T^{d/z + 1 - 2/(vz)} O_2 \left[\frac{\mu - \mu_c}{T^{1/vz}}, \frac{B - B_c}{T^{1/vz}}, \frac{u - u_c}{T^{1/vz}} \right], \tag{111}$$

respectively. Where m, χ_s represent the first and second orders of thermodynamic quantities respectively, μ_c , B_c , u_c denotes the critical fields at the critical point and z, v stand for the dynamical and the correlation critical exponent, respectively. The scaling functions (110) and (111) consist of two parts: the first term denotes the background contributions stemming from the unchanged degrees of freedom, and the second term accounts for the singular part stemming from the sudden change of the density of state of one degree of freedom. Another salient feature of critical region is that the characteristic length scale diverges, providing us with a feasible opportunity to capture system information by fractional exclusive statistics (FES) [124,126–128].

In what follows, we embark on the analytical derivation of the singular behaviours of thermodynamical properties involved solely charge quasimomenta k and length-1 Λ strings. Without losing generality, we first consider the dressed energy equations for the magnetized phase IV

$$\kappa(k) = -2\cos k - \mu - 2u - B - T \int_{-\infty}^{\infty} d\Lambda a_1(\sin k - \Lambda) \ln(1 + e^{-\frac{\varepsilon_1(\Lambda)}{T}}), \quad (112)$$

$$\varepsilon_1(\Lambda) = 2B - T \int_{-\pi}^{\pi} dk \cos k a_1(\sin k - \Lambda) \ln(1 + e^{-\frac{\kappa(k)}{T}})$$

$$+ T \int_{-\infty}^{\infty} d\Lambda' a_2 \left(\Lambda - \Lambda'\right) \ln(1 + e^{-\frac{\varepsilon_1(\Lambda')}{T}}), \quad (113)$$

where $a_n(x) = \frac{1}{2\pi} \frac{2nu}{(nu)^2 + x^2}$. There are five phase transitions in total, I-II, II-III, III-V, II-IV and IV-V, among which the four cases can be treated uniformly around the quadruple point.

I-II phase transition: To this end, we first study the phase transition from an empty lattice phase I to partially filled II with the absence of down-spin. In this transition, the phase transition boundary is simply expressed as $2 + 2u + B_c + \mu_c = 0$ with subscript B_c and μ_c stand for the critical fields. Thus the charge dressed energy is given by $\kappa(k) = -2\cos k - \mu - 2u - B$, showing free fermions on a 1D lattice. This gives the free energy $f = u + \frac{T^{3/2}}{2\pi^{1/2}} \text{Li}_{\frac{3}{2}} \left(-e^{\frac{\Delta B + \Delta \mu}{T}}\right)$. Using fundamental thermodynamic relations, we directly

obtain the first and second order thermodynamic quantities

$$m = \frac{n}{2} = -\frac{T^{\frac{1}{2}}}{4\pi^{\frac{1}{2}}} f_{\frac{1}{2}},\tag{114}$$

$$\chi_s = \frac{\chi_c}{2} = -\frac{T^{-\frac{1}{2}}}{4\pi^{\frac{1}{2}}} f_{-\frac{1}{2}},\tag{115}$$

$$\frac{c_v}{T} = -\frac{3T^{-\frac{1}{2}}}{8\pi^{\frac{1}{2}}} f_{\frac{3}{2}} + \frac{T^{-\frac{3}{2}} (\Delta B + \Delta \mu)}{2\pi^{\frac{1}{2}}} f_{\frac{1}{2}} - \frac{T^{-\frac{5}{2}} (\Delta B + \Delta \mu)^2}{2\pi^{\frac{1}{2}}} f_{-\frac{1}{2}}$$
(116)

with
$$f_n = \operatorname{Li}_n\left(-e^{\frac{\Delta B + \Delta \mu}{T}}\right)$$
.

For the remaining four phase transitions, what we need to prepare before obtaining the scaling forms is to express the dressed energy equations and the free energy in terms of polylog functions. Under the assumption of $n \to 1$, $n_{\downarrow} \to 0$, we expand the kernal function a_n around $k = \pi$ and $\Lambda = 0$, the coupled equations become as

$$\kappa(k) = -2\cos k + 2\left(\frac{1}{\pi u^3}I_1 - \frac{6}{\pi u^5}I_2\right)\sin^2 k + \left(-\mu - 2u - B - \frac{2}{\pi u}I_1 + \frac{2}{\pi u^3}I_2\right)
= -2\cos k + 2C_1\sin^2 k + C_2,$$

$$\varepsilon_1(\Lambda) = \Lambda^2\left(\eta_1 + \frac{2J_1}{\pi u^3} - \frac{12J_2}{\pi u^5} - \frac{I_1}{4\pi u^3} + \frac{3I_2}{8\pi u^5}\right)
+ \left(2B + 4(u - \sqrt{1 + u^2}) - \frac{2J_1}{\pi u} + \frac{2J_2}{\pi u^3} + \frac{I_1}{\pi u} - \frac{I_2}{4\pi u^3}\right)
= D_1\Lambda^2 + D_2,$$
(118)

where the functions C_1 , C_2 , D_1 , D_2 denote the corresponding coefficients

$$C_1 = \frac{1}{\pi u^3} I_1 - \frac{6}{\pi u^5} I_2, \tag{119}$$

$$C_2 = -\mu - 2u - B - \frac{2}{\pi u} I_1 + \frac{2}{\pi u^3} I_2, \tag{120}$$

$$D_1 = \eta_1 + \frac{2J_1}{\pi u^3} - \frac{12J_2}{\pi u^5} - \frac{I_1}{4\pi u^3} + \frac{3I_2}{8\pi u^5},\tag{121}$$

$$D_2 = 2B + 4(u - \sqrt{1 + u^2}) - \frac{2J_1}{\pi u} + \frac{2J_2}{\pi u^3} + \frac{I_1}{\pi u} - \frac{I_2}{4\pi u^3}.$$
 (122)

while the integrals (I_1, I_2) and (J_1, J_2) are related to spin and charge degrees of freedom and make contributions only near zero point. Integrating by parts, the formal solutions in terms of polylog functions read

$$I_{1} = \int_{0}^{\infty} d\Lambda T \ln(1 + e^{-\frac{\varepsilon_{1}(\Lambda)}{T}}) = -\frac{T^{\frac{3}{2}} \pi^{\frac{1}{2}}}{2D_{1}^{\frac{1}{2}}} \operatorname{Li}_{\frac{3}{2}} \left(-e^{\frac{-D_{2}}{T}}\right), \tag{123}$$

$$I_2 = \int_0^\infty d\Lambda \Lambda^2 T \ln(1 + e^{-\frac{\varepsilon_1(\Lambda)}{T}}) = -\frac{T^{\frac{5}{2}} \pi^{\frac{1}{2}}}{4D_1^{\frac{3}{2}}} \text{Li}_{\frac{5}{2}} \left(-e^{\frac{-D_2}{T}}\right), \tag{124}$$

$$J_{1} = T \int_{0}^{\pi} dk \cos k \ln(1 + e^{\frac{\kappa(k)}{T}})$$

$$= \frac{T^{\frac{3}{2}}}{\sqrt{1 - 2C_{1}}} \Gamma(\frac{3}{2}) \operatorname{Li}_{\frac{3}{2}} \left(-e^{\frac{2+C_{2}}{T}}\right) - \frac{T^{\frac{5}{2}}}{8(1 - 2C_{1})^{\frac{5}{2}}} \Gamma(\frac{5}{2}) \operatorname{Li}_{\frac{5}{2}} \left(-e^{\frac{2+C_{2}}{T}}\right), \quad (125)$$

$$J_2 = T \int_0^{\pi} dk \cos k \sin^2 k \ln(1 + e^{\frac{\kappa(k)}{T}}) = \frac{T^{\frac{5}{2}}}{3(1 - 2C_1)^{\frac{3}{2}}} \Gamma(\frac{5}{2}) \operatorname{Li}_{\frac{5}{2}} \left(-e^{\frac{2+C_2}{T}}\right). \quad (126)$$

With the help of the presentations of these four integrals, the Gibbs free energy is given by

$$f = -\mu - u - B - 2\lambda_1 I_1 - \lambda_2 I_2 + \frac{1}{\pi} J_1 + \frac{1}{2\pi} J_2.$$
 (127)

Although we have greatly simplified the dressed equations, the four integrals (I_1, I_2) and (J_1, J_2) are still coupled to each other. These four quantities are intertwined and are needed to carefully distinguish the primary and secondary contributions according to the critical field conditions. Based on the above eqs. (117)-(126), we proceed to evaluate critical behaviours from three aspects: critical fields, polylog functions and free energy. The polylog functions contain the sources of criticality, from which we can derive the scaling function of the free energy for quantum critical region. For the part that causes criticality, we take expansions under the limit of $T \gg \Delta B$ or $T \gg \Delta \mu$.

II-III phase transition: For the phase transition II-III, the critical field is determined by $2 - 2u - B_c - \mu_c = 0$ and $\varepsilon_1(\Lambda)$ is gapped. The free energy is given by

$$f = -\mu - u - B + \frac{T^{\frac{3}{2}}}{2\pi^{\frac{1}{2}}} \operatorname{Li}_{\frac{3}{2}} \left(-e^{\frac{-\Delta B - \Delta \mu}{T}} \right), \tag{128}$$

leading to the scattering forms of thermodynamics

$$m = \frac{n}{2} = \frac{1}{2} + \frac{T^{\frac{1}{2}}}{4\pi^{\frac{1}{2}}} f_{\frac{1}{2}}, \tag{129}$$

$$\chi_s = \frac{\chi_c}{2} = -\frac{T^{-\frac{1}{2}}}{4\pi^{\frac{1}{2}}} f_{-\frac{1}{2}},\tag{130}$$

$$\frac{C_v}{T} = -\frac{3T^{-\frac{1}{2}}}{8\pi^{\frac{1}{2}}} f_{\frac{3}{2}} - \frac{T^{-\frac{3}{2}} (\Delta B + \Delta \mu)}{2\pi^{\frac{1}{2}}} f_{\frac{1}{2}} - \frac{T^{-\frac{5}{2}} (\Delta B + \Delta \mu)^2}{2\pi^{\frac{1}{2}}} f_{-\frac{1}{2}}$$
(131)

with $f_n = \operatorname{Li}_n\left(-\mathrm{e}^{\frac{-\Delta B - \Delta \mu}{T}}\right)$. These present universal scaling behaviour for the charge gapped phase transition in a lattice. The situation is very similar to the case of I-II transition where only charge sector exists.

III-V phase transition: For the phase transition III-V, the emergence of spin degree of freedom on a half-filled lattice generates the criticality with respect to the critical field $B_c = 2\sqrt{1+u^2} - 2u$, independent of chemical potential. This gives the integrable $I_1 \approx -\frac{T^{3/2}\pi^{1/2}}{2\eta_1^{1/2}} \text{Li}_{\frac{3}{2}} \left(-\mathrm{e}^{-\frac{2\Delta B}{T}}\right)$. In this case $\kappa(k)$ is always less than zero in charge momentum space. For the charge degree, $|2+C_2|\gg T$, thus the J_1 with respect to temperature magnitude can be evaluated by

$$J_{1} = \frac{1}{2} \pi^{\frac{1}{2}} T^{\frac{3}{2}} \operatorname{Li}_{\frac{3}{2}} \left(-e^{\frac{2+C_{2}}{T}} \right) \approx \frac{1}{2} \pi^{\frac{1}{2}} T^{\frac{3}{2}} \left[-e^{\frac{2+C_{2}}{T}} + \frac{1}{2^{\frac{3}{2}}} e^{\frac{2(2+C_{2})}{T}} \cdots \right] \ll \frac{1}{2} \pi^{\frac{1}{2}} T^{\frac{3}{2}} \approx I_{1}. \quad (132)$$

For this reason, J_1, J_2 can be safely neglected, equivalent to the case of XXX spin chain. Whereas for spin degrees of freedom, the term I_1 is relevant to the low temperature criticality, in contrast the integral I_2 has higher order of power of the temperature than that of I_1 . Under this circumstance, we determine the free energy near the phase transition III-V as

$$f = -\mu - u - B + \frac{T^{\frac{3}{2}} \pi^{\frac{1}{2}} \lambda_1}{\eta_1^{\frac{1}{2}}} \operatorname{Li}_{\frac{3}{2}} \left(-e^{-\frac{2\Delta B}{T}} \right).$$
 (133)

Using the standard thermodynamic relation, we give the following forms of scaling functions for density, magnetization, compressibility, susceptibility and specific heat

$$n = 1, \quad m = \frac{1}{2} + \frac{T^{\frac{1}{2}}\pi^{\frac{1}{2}}\lambda_1}{\eta_1^{\frac{1}{2}}} f_{\frac{1}{2}},$$
 (134)

$$\chi_c = 0, \quad \chi_s = -\frac{2T^{-\frac{1}{2}}\pi^{\frac{1}{2}}\lambda_1}{\eta_1^{\frac{1}{2}}}f_{-\frac{1}{2}},$$
(135)

$$\frac{C_v}{T} = -\frac{3T^{-\frac{1}{2}}\pi^{\frac{1}{2}}\lambda_1}{4\eta_1^{\frac{1}{2}}}f_{\frac{3}{2}} - \frac{2T^{-\frac{3}{2}}\pi^{\frac{1}{2}}\lambda_1\Delta B}{\eta_1^{\frac{1}{2}}}f_{\frac{1}{2}} - \frac{4T^{-\frac{5}{2}}\pi^{\frac{1}{2}}\lambda_1\Delta B^2}{\eta_1^{\frac{1}{2}}}f_{-\frac{1}{2}}$$
(136)

with $f_n = \operatorname{Li}_n\left(-e^{-\frac{2\Delta B}{T}}\right)$.

II-IV phase transition: For quantum phase transition II-IV, the phase transition occurs at $\varepsilon_1(0) = 0$ with charge dispersion $\kappa(k) = -2\cos k - \mu - 2u - B$. Let Q denote Fermi point of $\kappa(k)$, which satisfies $2\cos Q = -\mu - 2u - B$. Via eq. (63) corresponding to $\kappa(Q) = 0$, the critical field is obtained

$$B_c = 2\sqrt{1+u^2} - 2u - \frac{2}{3\pi u}(\pi - Q)^3,$$

$$\mu_c = -2\cos Q - 2u - B_c = 2 - 2\sqrt{1+u^2} - (\pi - Q)^2 + \frac{2}{3\pi u}(\pi - Q)^3.$$
 (137)

From (117) and (118) at criticality, we observe that the term C_1 is a small quantity, while $\frac{2+C_2}{T} = \frac{\kappa(\pi)}{T}$ in polylog function in J_1 , J_2 is a large quantity. Using the property of the polylog function

$$\text{Li}_p(-e^w) \xrightarrow{w>>1} -2 \sum_{k=0}^{\infty} \eta(2k) \frac{w^{p-2k}}{\Gamma(p-2k+1)} + O(-e^w),$$
 (138)

we have

$$J_{1} \approx \frac{1}{2}(1+C_{1})\left[-\frac{4}{3}\left(\kappa(\pi)\right)^{\frac{3}{2}} - \frac{\pi^{2}T^{2}}{6}\left(\frac{1}{\kappa(\pi)}\right)^{\frac{1}{2}}\right] + \frac{3}{32}(1+5C_{1})\left[\frac{8}{15}\left(\kappa(\pi)\right)^{\frac{5}{2}} + \frac{\pi^{2}T^{2}}{3}\left(\kappa(\pi)\right)^{\frac{1}{2}}\right],$$

$$J_{2} \approx -\frac{1}{4}(1+3C_{1}+\frac{15}{2}C_{1}^{2})\left[\frac{8}{15}\left(\kappa(\pi)\right)^{\frac{5}{2}} + \frac{\pi^{2}T^{2}}{3}\left(\kappa(\pi)\right)^{\frac{1}{2}}\right].$$

$$(139)$$

While I_1 , I_2 indicate that they are the orders of $O(T^{\frac{3}{2}})$ and $O(T^{\frac{5}{2}})$, respectively. Therefore we reasonably ignore the effect of I_2 . The leading term I_1 is given by

$$I_1 \approx -\frac{T^{\frac{3}{2}}\pi^{\frac{1}{2}}}{2D_1^{\frac{1}{2}}} \operatorname{Li}_{\frac{3}{2}} \left(-e^{-\frac{D_2}{T}}\right).$$
 (141)

In the above eqs. (139) and (140), we have an approximation $C_1 \approx \frac{1}{\pi u^3} I_1$, $C_2 \approx -\mu - 2u - B - \frac{2}{\pi u} I_1$. It follows that

$$\kappa(\pi) = 2 + C_2 = 2 - \mu - 2u - B - \frac{2}{\pi u} I_1 = 2 + 2\cos Q - \frac{2}{\pi u} I_1 = \beta_1 - \frac{2}{\pi u} I_1, (142)$$

where $\beta_1 = 2 - \mu - 2u - B$ which is defined previously. Follow these approximations, we rewrite the functions J_1 and J_2

$$J_{1} \approx -\frac{2}{3}\beta_{1}^{\frac{3}{2}} + \frac{2\beta_{1}^{\frac{1}{2}}}{\pi u}I_{1} - \frac{\pi^{2}T^{2}}{12\beta_{1}^{\frac{1}{2}}} - \frac{2\beta_{1}^{\frac{3}{2}}}{3\pi u^{3}}I_{1} + \frac{1}{20}\beta_{1}^{\frac{5}{2}} - \frac{\beta_{1}^{\frac{3}{2}}}{4\pi u}I_{1} + \frac{\pi^{2}T^{2}\beta_{1}^{\frac{1}{2}}}{32}, \quad (143)$$

$$J_2 \approx -\frac{2}{15}\beta_1^{\frac{5}{2}} + \frac{2\beta_1^{\frac{3}{2}}}{3\pi u}I_1 - \frac{\pi^2 T^2 \beta_1^{\frac{1}{2}}}{12}.$$
 (144)

Substituting eq. (143) to the definition of D_2 in eq. (122) which reflects the distance away from QCP, D_2 can then be represented with ΔB , $\Delta \mu$ as

$$\Delta t \equiv : D_2 \approx 2B + 4(u - \sqrt{1 + u^2}) - \frac{2J_1}{\pi u} \approx 2B + 4(u - \sqrt{1 + u^2}) + \frac{4}{3\pi u} \beta_1^{\frac{3}{2}}$$

$$= 2B + 4(u - \sqrt{1 + u^2}) + \frac{4}{3\pi u} \left(\beta_{1c}^{\frac{3}{2}} - \frac{3\beta_{1c}^{\frac{3}{2}}}{2} (\Delta B + \Delta \mu)\right) - 2B_c + 2B_c$$

$$= 2\left(1 - \frac{\beta_{1c}^{\frac{1}{2}}}{\pi u}\right) \Delta B - \frac{2\beta_{1c}^{\frac{1}{2}}}{\pi u} \Delta \mu, \tag{145}$$

where $\beta_{1c} = 2 - \mu_c - 2u - B_c$. In the above equation, we only inserted the leading term $-\frac{2}{3}\beta_1^{\frac{3}{2}}$ of J_1 that is irrelevant of T. While J_2 has been neglected and the identity $2 - \beta_1 - 2u - B - \mu = 0$ has been used. Substituting the results of J_1 , J_2 , I_1 into the free energy (127), we have

$$f \approx -\mu - u - B - \frac{2}{3\pi}\beta_1^{\frac{3}{2}} - \frac{1}{60\pi}\beta_1^{\frac{5}{2}} - \frac{\pi T^2}{12\beta_1^{\frac{1}{2}}} - \frac{\pi T^2\beta_1^{\frac{1}{2}}}{96} + \frac{T^{\frac{3}{2}}\pi^{\frac{1}{2}}a_0}{\eta_1^{\frac{1}{2}}} \text{Li}_{\frac{3}{2}}\left(-e^{-\frac{\Delta t}{T}}\right), \quad (146)$$

here
$$a_0 = \lambda_1 - \frac{\beta_1^{\frac{1}{2}}}{\pi^2 u} + \beta_1^{\frac{3}{2}} \left(\frac{2\lambda_1}{3\pi u^3 \eta_1} - \frac{1}{24\pi^2 u} + \frac{1}{3\pi^2 u^3} \right)$$
 and $\Delta t = 2 \left(1 - \frac{\beta_{1c}^{\frac{1}{2}}}{\pi u} \right) \Delta B - \frac{2\beta_{1c}^{\frac{1}{2}}}{\pi u} \Delta \mu$.

Taking derivatives of free energy with respect to B, μ and T, we obtain the following

scaling forms of the thermal and magnetic properties

$$n = 1 - \frac{\beta_1^{\frac{1}{2}}}{\pi} - \frac{\beta_1^{\frac{3}{2}}}{24\pi} - \frac{2T^{\frac{1}{2}}\beta_{1c}^{\frac{1}{2}}a_0}{\pi^{\frac{1}{2}}u\eta_1^{\frac{1}{2}}} f_{\frac{1}{2}}, \tag{147}$$

$$m = \frac{1}{2} - \frac{\beta_1^{\frac{1}{2}}}{2\pi} - \frac{\beta_1^{\frac{3}{2}}}{48\pi} + \frac{T^{\frac{1}{2}} \left(1 - \frac{\beta_{1c}^{\frac{1}{2}}}{\pi u}\right) \pi^{\frac{1}{2}} a_0}{\eta_1^{\frac{1}{2}}} f_{\frac{1}{2}}, \tag{148}$$

$$\chi_c = \frac{1}{2\pi\beta_1^{\frac{1}{2}}} + \frac{\beta_1^{\frac{1}{2}}}{16\pi} - \frac{4T^{-\frac{1}{2}}\beta_{1c}a_0}{\pi^{\frac{3}{2}}u^2\eta_1^{\frac{1}{2}}} f_{-\frac{1}{2}}, \tag{149}$$

$$\chi_s = \frac{1}{4\pi\beta_1^{\frac{1}{2}}} + \frac{\beta_1^{\frac{1}{2}}}{32\pi} - \frac{2T^{-\frac{1}{2}} \left(1 - \frac{\beta_{1c}^{\frac{1}{2}}}{\pi u}\right)^2 \pi^{\frac{1}{2}} a_0}{\eta_1^{\frac{1}{2}}} f_{-\frac{1}{2}}, \tag{150}$$

$$\frac{C_{v}}{T} = \frac{\pi}{6\beta_{1}^{\frac{1}{2}}} + \frac{\pi\beta_{1}^{\frac{1}{2}}}{48} - \frac{3T^{-\frac{1}{2}}\pi^{\frac{1}{2}}a_{0}}{4\eta_{1}^{\frac{1}{2}}} f_{\frac{3}{2}} - \frac{2T^{-\frac{3}{2}}\pi^{\frac{1}{2}}a_{0}}{\eta_{1}^{\frac{1}{2}}} \left[\left(1 - \frac{\beta_{1c}^{\frac{1}{2}}}{\pi u} \right) \Delta B - \frac{\beta_{1c}^{\frac{1}{2}}}{\pi u} \Delta \mu \right] f_{\frac{1}{2}} - \frac{4T^{-\frac{5}{2}}\pi^{\frac{1}{2}}a_{0}}{\eta_{1}^{\frac{1}{2}}} \left[\left(1 - \frac{\beta_{1c}^{\frac{1}{2}}}{\pi u} \right) \Delta B - \frac{\beta_{1c}^{\frac{1}{2}}}{\pi u} \Delta \mu \right]^{2} f_{-\frac{1}{2}} \tag{151}$$

with $f_n = \operatorname{Li}_n\left(-e^{-\frac{\Delta t}{T}}\right)$.

It is further noticed from eq. (146) that the background of free energy involves two types of terms, the temperature-dependent term $-\frac{\pi T^2}{12\beta_1^{\frac{1}{2}}} - \frac{\pi T^2\beta_1^{\frac{1}{2}}}{96}$ comes from the contribution of

TLL, whereas the remining terms $-\mu - u - B - \frac{2}{3\pi}\beta_1^{\frac{3}{2}} - \frac{1}{60\pi}\beta_1^{\frac{5}{2}}$ is equivalent to the energy of non-interacting electrons on a lattice. For simplicity and without losing generality, we only keep the order of $\beta_1^{\frac{3}{2}}$ in the free energy. For the 1D repulsive Hubbard model, zero-temperature background is given by

$$f_{\rm H} \approx -\mu - u - B - \frac{2}{3\pi} \beta_1^{\frac{3}{2}} \approx \beta_1 - 2 - \frac{2}{3\pi} \beta_1^{\frac{3}{2}}.$$
 (152)

While the ground state free energy of a non-interacting lattice system is given by

$$f_{\rm NI} = -\frac{1}{\pi} \left[\sum_{\uparrow,\downarrow} 2\sin(k_{F,\sigma}) + \mu_{\sigma}\sin(k_{F,\sigma}) \right], \qquad (153)$$

in which $k_{F,\sigma} = \arccos(-\mu_{\sigma}/2) = \pi n_{\sigma}, \mu_{\uparrow} = \mu + B, \mu_{\downarrow} = \mu - B$. In the limit of high density at spin-polarized phase, these two free energies (152) and (153) are equivalent

$$f_{\rm NI} \approx -\frac{2}{\pi} \left(\beta_1^{\frac{1}{2}} - \frac{1}{6} \beta_1^{\frac{3}{2}} \right) - (\mu + B) n \approx -\frac{2}{\pi} \left(\beta_1^{\frac{1}{2}} - \frac{1}{6} \beta_1^{\frac{3}{2}} \right) - (2 - \beta_1) \left(1 - \frac{\beta_1^{\frac{1}{2}}}{\pi} \right) = f_{\rm H}. \tag{154}$$

In light of quantum criticality, we refer to the phase II as the background. Thus the terms that do not contribute to the singular part in thermodynamic quantities can be readily

recognised, namely,

$$\chi_c^{\text{II}} = \frac{1}{2\pi\beta_1^{\frac{1}{2}}} + \frac{\beta_1^{\frac{1}{2}}}{16\pi},\tag{155}$$

$$\chi_s^{\text{II}} = \frac{1}{4\pi\beta_1^{\frac{1}{2}}} + \frac{\beta_1^{\frac{1}{2}}}{32\pi},\tag{156}$$

$$\frac{C_v^{\text{II}}}{T} = \frac{\pi}{6\beta_1^{\frac{1}{2}}} + \frac{\pi\beta_1^{\frac{1}{2}}}{48}.$$
 (157)

These background results are in agreement with eq. (104) with $\delta = \beta_1^{\frac{1}{2}} \left(1 + \frac{1}{24}\beta_1\right)$, here $\beta_1 = 2 - \mu - 2u - B \approx (\pi - Q)^2 - \frac{1}{12}(\pi - Q)^4 = \delta^2 - \frac{1}{12}\delta^4$. Furthermore the Wilson ratios for the phase II are given by

$$R_w^{\chi_s} = \frac{4\pi^2}{3} \frac{\chi_s}{C_v/T} \approx 2, \qquad R_w^{\chi_c} = \frac{\pi^2}{3} \frac{\chi_c}{C_v/T} \approx 1.$$
 (158)

IV-V phase transition: The phase transition from IV to V displays a novel subtlety of quantum criticality with charge. At this phase transition, the charge degree of freedom becomes gapped and the dressed energy $\kappa(\pi)$ approaches zero. We can directly use the dressed energy equations with the help of eq. (64) and $\kappa(\pi) = 0$ under the condition $\delta = 0$, giving the critical fields

$$\mu_c = 2 - 2\sqrt{1 + u^2} + \frac{1}{(1 + u^2)^{\frac{3}{2}}} A_c^2 \left(1 - \frac{2}{\pi u} A_c \right),$$
 (159)

$$B_c = -2u + 2\sqrt{1 + u^2} - \frac{1}{(1 + u^2)^{\frac{3}{2}}} A_c^2 \left(1 + \frac{2}{3\pi u} A_c \right). \tag{160}$$

From eqs. (60) and (66), it is convenient to represent A_c in term of B_c

$$A_c^2 = -\frac{\beta_2}{\eta_1} - \frac{2}{3\pi u} \frac{(-\beta_2)^{\frac{3}{2}}}{\eta_1^{\frac{3}{2}}} + \frac{2}{3\pi^2 u^2} \frac{(-\beta_2)^2}{\eta_1^2},\tag{161}$$

with $\eta_1 = \frac{2}{(1+u^2)^{3/2}}$. Due to the criticality induced from charge degree, precisely opposite to the transition from phase II to IV, we rewrite the eq. (160) as

$$2B + 4(u - \sqrt{1 + u^2}) + \frac{2\eta_1}{3\pi u}A^3 + \eta_1 A^2 = 0.$$
 (162)

This equation represents the boundary condition. Using the relation $-D_2$ at zero temperature is approximate by $\eta_1 A^2$, we get the main contribution $I_1 = 2\eta_1 A^3/3$ of the first iteration. Comparing this equation with the boundary condition and eqs. (121)(122), up to the leading contribution, we have $-D_2 \approx \eta_1 A^2 + 2J_1/(\pi u)$, which is the leading order in the arguments of the polylog functions in I_1 and I_2 . The integral I_1 and I_2 serve as the background contributions resulting from of the spin degrees of freedom of the TLL. Up to the leading order of the temperature contributions and using the approximation (138), we obtain the function for the second iteration

$$I_1 \approx \frac{2}{3}\eta_1 A^3 + \frac{\pi^2 T^2}{12\eta_1 A} + \frac{2A}{\pi u} J_1 - \frac{2A^3}{3\pi u^3} J_1 + \frac{\pi T^2}{144u^3 \eta_1} A^2, \tag{163}$$

$$I_2 \approx \frac{2}{15}\eta_1 A^5 + \frac{\pi^2 T^2}{12\eta_1} A + \frac{2A^3}{3\pi u} J_1.$$
 (164)

The term $2 + C_2$ in the charge dressed energy determines the criticality in the charge degrees of freedom. Substituting the above expressions of I_1 and I_2 into the C_2 in (120) and using the critical fields (159) and (160), we give

$$\Delta t \equiv 2 + C_2 = -\Delta \mu - \left(1 - \frac{4A_c}{\pi u + A_c}\right) \Delta B. \tag{165}$$

Subsequently, the scaling function J_1 is given by

$$J_1 = \frac{1}{2} T^{\frac{3}{2}} \pi^{\frac{1}{2}} \left(1 + \frac{2\eta_1}{3\pi u^3} A^3 \right) \operatorname{Li}_{\frac{3}{2}} \left(-e^{\frac{\Delta t}{T}} \right). \tag{166}$$

Using the leading order contribution in J_1 and I_1 , I_2 , we finally obtain the following scaling form of the Gibbs free energy

$$f \approx -\mu - u - B - \frac{4}{3}\lambda_1\eta_1 A^3 - \frac{\pi^2 T^2 \lambda_1}{6\eta_1 A} - \frac{2}{15}\lambda_2\eta_1 A^5 - \frac{\pi^2 T^2 \lambda_2}{12\eta_1} A + \frac{T^{\frac{3}{2}}b_0}{2\pi^{\frac{1}{2}}} \text{Li}_{\frac{3}{2}} \left(-e^{\frac{\Delta t}{T}} \right)$$
(167)

with $b_0 = 1 - \frac{4\lambda_1}{u}A + (\frac{\eta_1}{\pi} + 2\lambda_1 - u^2\lambda_2)\frac{2A^3}{3u^3}$. Using the thermodynamic relations, the scaling forms of thermal and magnetic properties are given explicitly by

$$n = 1 + \frac{T^{\frac{1}{2}}b_0}{2\pi^{\frac{1}{2}}}f_{\frac{1}{2}}, \tag{168}$$

$$m = \frac{1}{2} - \frac{2\lambda_1 A}{1 + \frac{A}{\pi u}} - \frac{1}{3}\lambda_2 A^3 + \frac{T^{\frac{1}{2}} \left(1 - \frac{4A_c}{\pi u + A_c}\right) b_0}{4\pi^{\frac{1}{2}}} f_{\frac{1}{2}}, \tag{169}$$

$$\chi_c = -\frac{T^{-\frac{1}{2}}b_0}{2\pi^{\frac{1}{2}}}f_{-\frac{1}{2}},\tag{170}$$

$$\chi_s = \frac{2\lambda_1}{\eta_1 A \left(1 + \frac{A}{\pi u}\right)^3} + \frac{\lambda_2}{\eta_1} \frac{A}{1 + \frac{A}{\pi u}} - \frac{T^{-\frac{1}{2}} \left(1 - \frac{4A_c}{\pi u + A_c}\right)^2 b_0}{4\pi^{\frac{1}{2}}} f_{-\frac{1}{2}},\tag{171}$$

$$\frac{C_v}{T} = \frac{\pi^2 \lambda_1}{3\eta_1 A} + \frac{\pi^2 \lambda_2 A}{6\eta_1} - \frac{3T^{-\frac{1}{2}}b_0}{8\pi^{\frac{1}{2}}} f_{\frac{3}{2}} - \frac{T^{-\frac{3}{2}}b_0}{2\pi^{\frac{1}{2}}} \left[\Delta \mu + \left(1 - \frac{4A_c}{\pi u + A_c} \right) \Delta B \right] f_{\frac{1}{2}} - \frac{T^{-\frac{5}{2}}b_0}{2\pi^{\frac{1}{2}}} \left[\Delta \mu + \left(1 - \frac{4A_c}{\pi u + A_c} \right) \Delta B \right]^2 f_{-\frac{1}{2}},$$
(172)

where we denoted $f_n = \operatorname{Li}_n\left(-e^{\frac{\Delta t}{T}}\right)$.

Moreover, we observe that the phase V represents the source of the background for the spin degrees of freedom. Thus we may easily identify the contributions from Mott phase V in the above scaling functions, namely

$$\chi_c^{V} = 0, (173)$$

$$\chi_s^{V} = \frac{2\lambda_1}{\eta_1 A \left(1 + \frac{A}{\pi u}\right)^3} + \frac{\lambda_2}{\eta_1} \frac{A}{1 + \frac{A}{\pi u}},$$
(174)

$$\frac{C_v^{V}}{T} = \frac{\pi^2 \lambda_1}{3\eta_1 A} + \frac{\pi^2 \lambda_2 A}{6\eta_1}.$$
 (175)

Comparing above results with eqs. (105) to (109), we find these results consistent with each other. Consequently, the Wilson ratios are given by

$$R_w^{\chi_s} = \frac{4\pi^2}{3} \frac{\chi_s}{C_v/T} \approx \frac{8}{\left(1 + \frac{A}{\pi u}\right)^3} + \frac{8\lambda_2 A^3}{\pi u \lambda_1}, \quad R_w^{\chi_c} = \frac{\pi^2}{3} \frac{\chi_c}{C_v/T} = 0, \tag{176}$$

showing the nature of the TLL at low temperature.

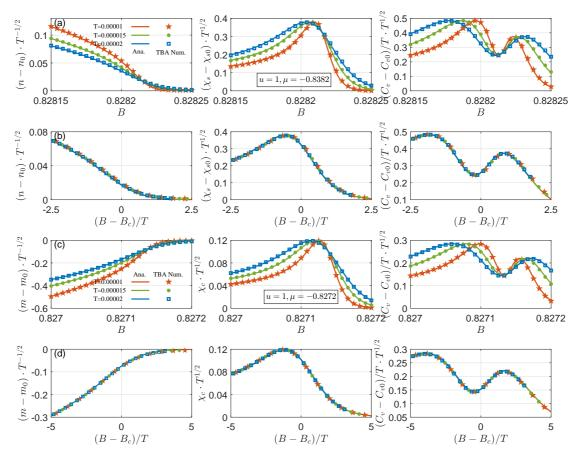


Figure 13: Row (a) ((b)) shows universal scaling behaviour of electron density, spin susceptibility as well as specific heat v.s. magnetic field B (the argument $(B - B_c)/T$) for phase transitions II-IV. The analytical results (solid lines) (147)-(151) agree well with the numerical solutions of the TBA equations. The parameter setting is u = 1, $\mu = -0.8382$. Row (c) ((d)) shows universal scaling behaviour of magnetization, charge susceptibility as well as specific heat v.s. magnetic field B (the argument $(B - B_c)/T$) for phase transitions IV-V. The analytical results (solid lines) (168)-(172) agree well with the numerical solution of the TBA equations. The parameter setting is u = 1, $\mu = -0.8272$.

In Fig. 13 (a) (b) and Fig. 13 (c) (d), we plot universal scaling behaviour of electron density and magnetization, spin and charge susceptibilities as well as specific heat for phase transitions II-IV and IV-V, respectively. They show that analytic expressions of their scaling functions (147)-(151) and (168)-(172) are in good agreement with numerical results obtained from the TBA equations. We note that in Fig. 13 (a), (c) all lines at different temperatures intersect at QCP, while Fig. 13 (b), (d) show the scaling function invariant in terms of $\frac{\Delta B}{T}$. It is essential to note that all these scaling functions read off the dynamical exponent z=2 and correlation critical exponent $\nu=1/2$, for example, the susceptibility (111), also see [124]. In the critical region, the polylog function represents the free fermion type of generating function associated with dynamic critical exponent z=2 and correlation critical exponent $\nu=\frac{1}{2}$ [124, 129]. In the zero temperature limit, the singular part of the susceptibility can be expressed as $\chi_s^s \propto T^{-\frac{1}{2}}(\Delta B/T)^{-\frac{1}{2}} = (\Delta B)^{-\frac{1}{2}}$. Regarding the definition of the critical exponent γ with respect to the general form $\chi \propto (g-g_c)^{-\gamma}$, here g is the driving parameter, we find $\gamma=\frac{1}{2}$ for the second order derivatives of the free energy.

On the other hand, the correlation length can be expressed as $\xi \propto T^{-\frac{1}{z}}$. In summary, at the critical point $\Delta B = 0$, we also find that thermodynamical properties $\frac{C_v}{T}$, χ_s , ξ satisfy the following scaling laws

$$\frac{C_v}{T} \propto T^{\frac{d-z}{z}}, \quad \chi_s \propto T^{-\frac{\gamma}{vz}}, \quad \xi \propto T^{-\frac{1}{z}},$$
 (177)

which signify the non-Fermi liquid behaviour at QCP [129–131].

3.6 Universal scaling functions at quantum criticality

In the previous subsection, we presented some analytic results for each phase transition. We observe that the coefficients a_0 in eq. (146) and b_0 in eq. (167) of free energies solely rely on the root densities in eqs. (79) and (81) with $a_0 \approx \sigma(0)$, $b_0 \approx 2\pi\rho(\pi)$. Significantly, it is found that the free energies are related to densities and dressed energies in compact forms for different phase transitions

I-II:
$$f = u + T^{\frac{3}{2}} \pi^{\frac{1}{2}} \rho(0) \left(\frac{\kappa''(0)}{2} \right)^{-\frac{1}{2}} \operatorname{Li}_{\frac{3}{2}} \left(-e^{-\frac{\kappa(0)}{T}} \right),$$
 (178)

II-III:
$$f = f_0 + T^{\frac{3}{2}} \pi^{\frac{1}{2}} \rho(\pi) \left(\frac{-\kappa''(\pi)}{2} \right)^{-\frac{1}{2}} \operatorname{Li}_{\frac{3}{2}} \left(-e^{\frac{\kappa(\pi)}{T}} \right),$$
 (179)

V-III:
$$f = f_0 + T^{\frac{3}{2}} \pi^{\frac{1}{2}} \sigma_1(0) \left(\frac{\varepsilon_1''(0)}{2} \right)^{-\frac{1}{2}} \operatorname{Li}_{\frac{3}{2}} \left(-e^{-\frac{\varepsilon_1(0)}{T}} \right),$$
 (180)

II-IV:
$$f = f_0 - \frac{\pi T^2}{6v_c} + T^{\frac{3}{2}} \pi^{\frac{1}{2}} \sigma_1(0) \left(\frac{\varepsilon_1''(0)}{2}\right)^{-\frac{1}{2}} \operatorname{Li}_{\frac{3}{2}} \left(-e^{-\frac{\varepsilon_1(0)}{T}}\right),$$
 (181)

V-IV:
$$f = f_0 - \frac{\pi T^2}{6v_s} + T^{\frac{3}{2}} \pi^{\frac{1}{2}} \rho(\pi) \left(\frac{-\kappa''(\pi)}{2} \right)^{-\frac{1}{2}} \operatorname{Li}_{\frac{3}{2}} \left(-e^{\frac{\kappa(\pi)}{T}} \right),$$
 (182)

where f_0 comes from the ground state, the terms with T^2 reflect the contributions from the background parts. $\sigma_1(0)$ denotes the density of length-1 spin strings at $\Lambda=0$, the second derivative $\varepsilon_1''(0) \equiv \frac{d^2\varepsilon_1}{d\Lambda^2}\Big|_{\Lambda=0}$, and $\rho(0)$, $\rho(\pi)$ denotes the charge density at $k=0, \pi$,

respectively. Similarly, for the charge dressed energy, $\kappa''(0) \equiv \frac{d^2\kappa}{dk^2}\Big|_{k=0}$, $\kappa''(\pi) \equiv \frac{d^2\kappa}{dk^2}\Big|_{k=\pi}$. The polylog function Li_{3/2} represents the generating function of free fermion criticality. The above scaling functions of the free energy for different quantum phase transitions are valid for arbitrary interaction strengths and fillings, revealing a microscopic origin of the quantum phase transitions associated with the dressed energies. The functions $-\varepsilon_1(0)$, $-\kappa(0)$, $\kappa(\pi)$ serve as criticality and depend on the energy gaps away from the QCPs, i.e.

$$-\varepsilon_1(0), -\kappa(0), \kappa(\pi) \approx \alpha_B \Delta B + \alpha_u \Delta \mu + \alpha_u \Delta u.$$
 (183)

The factors $\alpha_{(B,\mu,u)}$ represent the different transition paths in the vicinities of QCPs driven by external fields. These expressions eqs. (178)-(182) display concise and elegant configurations independent of specific details for arbitrary filling and interaction strength, and can apply to other models with second order phase transitions associated with the dynamical critical experiment z=2 and correlation length exponent $\nu=1/2$. The derivations for these formulas are given in [132].

4 Spin incoherent liquid

Although spin incoherent Luttinger liquid has been studied in literature [65–69], almost all those works are based on the framework of bosonization. There still lacks a study of such novel phenomenon from the Bethe ansatz perspective. In Section 2, we used the variations of η -pair and spin magnetizations ($\Delta \eta^z, \Delta S^z$) to characterize the fractional charge and spinon excitations. Such fractionalized quasi-particles reveal fermionic nature of quasiparticles, forming the Luttinger liquid. Meanwhile we found the only possible fractional spin excitations which can lead to the spin incoherent liquid at low temperatures. Besides the fractional excitations, here we present rigorous results of the SILL in terms of Wilson ratio, criticality and correlation function.

4.1 Thermodynamics in SILL

In the previous analysis given in section 3.5, we observe that a crossover region fanning out from the critical point does show the existence of the SILL above the phase boundary of the TLL and up to a critical temperature. This phenomenon can be revealed through thermodynamic quantities of the model, such as specific heat. We now identify different energy scaling of the SILL from the TLL and quantum criticality. We first analyze the variables $\varepsilon_1(0)$ emerged in the polylog functions of II-IV transition in (181),

$$\varepsilon_1(0) = 2B - \int_{-\pi}^{\pi} dk \cos k a_1(\sin k - \Lambda) T \ln(1 + e^{-\frac{\kappa(k)}{T}}) |_{\Lambda=0}, \tag{184}$$

where $\varepsilon_1(0) = 0, < 0, > 0$ at exact critical point, at phase IV and phase II, representing the distance away from the phase boundary of II-IV. In this case the Fermi point of the charge $\kappa(Q) = 0$ gives $2\cos Q = -\mu - 2u - B$, leading to $\kappa(k) = -2\cos k + 2\cos Q$, here Q is the Fermi point in charge sector. Thus $\varepsilon_1(0)$ at zero temperature can be simplified by

$$\varepsilon_1(0) = 2B - \frac{4u}{\pi} \int_0^Q dk \frac{\cos k}{u^2 + \sin^2 k} (\cos k - \cos Q) + O(T^2)$$
 (185)

with the temperature term omitted. By further performing Taylor expansion around the critical point B_c for fixed μ and u, thus we have

$$Q \approx Q_c + \frac{1}{2\sin Q_c} \Delta B \tag{186}$$

with $Q_c = \arccos\left(-\frac{1}{2}(\mu_c + 2u_c + B_c)\right)$. After some algebra, the quantity $\varepsilon_1(0)$ in the vicinity of the critical point of phase transition II-IV can be found to be given by

$$\varepsilon_{1}(0) \approx 2B - \frac{4u}{\pi} \int_{0}^{Q_{c}} dk \frac{\cos k}{u^{2} + \sin^{2} k} (\cos k - \cos Q_{c} + \sin Q_{c}(Q - Q_{c}))$$

$$\approx 2\Delta B - \frac{2u}{\pi} \int_{0}^{Q_{c}} dk \frac{\cos k}{u^{2} + \sin^{2} k} \Delta B$$

$$\approx 2\Delta B \left[1 - \frac{1}{\pi} \arctan\left(\frac{\sin Q_{c}}{u}\right) \right], \qquad (187)$$

where the second line brings in the condition $\varepsilon_1(0)|_{B,Q_c} = 2\Delta B$ with limitation $\varepsilon_1(0)|_{B_c,Q_c} = 0$. Therefore $\alpha_B = -2\left[1 - \arctan\left(\sin Q_c/u\right)/\pi\right]$ can be obtained in terms of the definition $-\varepsilon_1(0) \equiv \alpha_B \Delta B$.

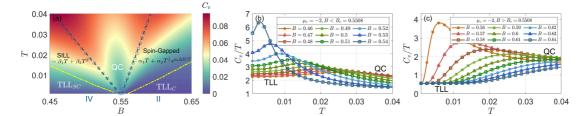


Figure 14: (a) Contour plot of specific heat in the T-B plane at $\mu=-2, u=1$ for IV-II phase transition. The blue dashed lines present the critical temperatures determined by the maximum values of the specific heat (eq. (188)) and squared symbols denote the numerical evaluations from the TBA equations. The dash-dotted yellow lines mark the TLL phase boundaries below which the specific heat show a linear temperature dependent. Crossover regimes between the blue dashed and the yellow dash-dotted lines denote the SILL phase (on the left) and the spin-gapped phase (on the right). In this figure, $\alpha_{1,2,3}$, $\beta_{1,2}$ in the scaling functions of the specific heat denote the coefficients independent of the temperature, see eqs. (190) and (193). (b) and (c) show the specific heat v.s. temperature near the phase transition IV-II for the magnetic field is less than (greater than) critical magnetic field B_c , respectively. The temperature-independent region and the temperature-square-dependent region in the ratio C_v/T can be visible, charactering the thermodynamics of the TLL and SILL, respectively.

On the other hand, in the quantum critical region, heat capacity satisfies the universal scaling form

$$C_v/T = c_0 + c_1 T^{-1/2} \left[\frac{3}{4} \operatorname{Li}_{\frac{3}{2}} \left(-e^x \right) - x \operatorname{Li}_{\frac{1}{2}} \left(-e^x \right) + x^2 \operatorname{Li}_{-\frac{1}{2}} \left(-e^x \right) \right] + O((\Delta B/T)^{5/2}), (188)$$

where c_0 is the zero temperature background, c_1 a coefficient depending on the transition point, see eq. (151), and $x = -\varepsilon_1(0)/T = \alpha_B \Delta B/T$. One characteristic of heat capacity is that it displays bimodal structures around QCP. Thus it is efficient to mark the QC boundaries in terms of the maxima points given by heat capacity. The local maxima can be determined by $\partial C_v/\partial B = 0$, i.e.

$$\frac{1}{4} \operatorname{Li}_{\frac{1}{2}} (-e^x) - x \operatorname{Li}_{-\frac{1}{2}} (-e^x) - x^2 \operatorname{Li}_{-\frac{3}{2}} (-e^x) = 0, \tag{189}$$

which gives two solutions $x_1 = -1.5629$, $x_2 = 3.6205$. Fig. 14 (a) shows an overall behavior of quantum criticality in the vicinity of the IV-II phase transition in the T-B plane. The blue-dashed lines and squares denote the maxima of specific heat from analytical results eq. (188) and numerical TBA equations, respectively, showing a good agreement between them. In this critical region, $T \gg \Delta B = B - B_c$, other thermodynamic properties also show universal scaling behaviour given by eqs. (147)-(151).

As temperature decreases gradually from the QC part to a certain extent, TLL regions appear, see the areas below the yellow lines in Fig. 14 (a). Around the critical point $B_c = 0.55$, there emerges two TLLs. In the region with $B < B_c$, denoted as TLL_{SC} , the system lies in phase IV with spin and charge degrees of freedom coexisting. More than B_c , the system lies in phase II with only charge degree, denoted as TLL_C . In the TLL region, the specific heat C_v is linearly dependent on T, also see discussion in Section 3. In the crossover region between QC and the TLL_C phase, the spin sector is gapped. By utilizing the asymptotic behaviour of polylog function [133] and expanding eq. (151), the specific heat is given by

$$C_v \approx \frac{\pi T}{3v_c} + \frac{3\pi^{\frac{1}{2}}a_0}{4} (\eta_1)^{-\frac{1}{2}} T^{\frac{1}{2}} e^{\alpha_B \Delta B/T} + O\left(\Delta B e^{\alpha_B \Delta B/T}\right).$$
 (190)

By comparison, in the crossover region between QC and the TLL_{SC} phase, the SILL lies in the temperature range $E_s \sim k_F v_s \ll k_B T \ll E_c \sim k_F v_c$. This area corresponds to SILL (spin-incoherent Luttinger liquid) [65–69] with specific heat

$$C_v \approx \frac{\pi T}{3v_c} + \frac{\pi^2 a_0 (\eta_1)^{-\frac{1}{2}} (-\varepsilon_1(0))^{-\frac{1}{2}} T}{3} \left[1 + \frac{21\pi^2}{40} (-\varepsilon_1(0))^{-2} T^2 \right] + O(T^4), \tag{191}$$

which manifests a gas-liquid co-existence. We note that the coefficient before the square bracket should be $\pi T/(3v_s)$. The proof is given in following. The spin dressed energy around QCP is written as $\varepsilon_1(\Lambda) = D_1\Lambda^2 + D_2$. Thus for the SILL region, the spin Fermi point A is related with $\varepsilon_1(A) = D_1A^2 + D_2 = 0$, resulting in $A = (-D_2/D_1)^{1/2}$. On the other hand, by the definition of $D_{1,2}$ given in (121) and (122), we have $D_1 = \varepsilon_1''(0)/2 = \eta_1, D_2 = \varepsilon_1(0)$. Therefore the Fermi point A is expressed as $A = (-\varepsilon_1(0)/\eta_1)^{1/2}$. Using the definition of a_0 , see eq. (146), we have $a_0 = \sigma_1(0) \approx \sigma_1(A)$ and $\varepsilon_1'(A) = 2\eta_1 A$, which renders

$$\frac{\pi^{2}a_{0}(\eta_{1})^{-\frac{1}{2}}(-\varepsilon_{1}(0))^{-\frac{1}{2}}T}{3}$$

$$= \frac{\pi^{2}\sigma_{1}(A)T(\eta_{1})^{\frac{1}{2}}}{3} \frac{1}{\eta_{1}(-\varepsilon_{1}(0))^{\frac{1}{2}}}$$

$$= \frac{\pi^{2}\sigma_{1}(A)T}{3\eta_{1}A} = \frac{\pi \cdot 2\pi\sigma_{1}(A)T}{3\varepsilon'_{1}(A)}$$

$$= \frac{\pi T}{3v_{s}}.$$
(192)

This immediately gives an universal thermodynamic relation of the SILL

$$C_v \approx \frac{\pi T}{3} \left(\frac{1}{v_c} + \frac{1}{v_s} \right) + \frac{7\pi^3 T^3}{40v_s (-\varepsilon_1(0))^2} + O(T^4).$$
 (193)

Furthermore, in Fig. 14 (b) and (c), we plot the specific heat below and above the QCP for different values of magnetic fields. It is obvious to see the region of the linear-temperature dependent specific heat, a crossover region of the SILL with both the linear-and cubic-temperature-dependent specific heat. The latter marks the crossover region $E_s \sim k_F v_s \ll k_B T \ll E_c \sim k_F v_c$, showing the thermodynamic behaviour of the SILL.

4.2 Correlation functions in SILL

The SILL regime with $k_F v_s < k_B T \ll k_F v_c$ lies between the boundaries of TLL and QC. In this region, the spin degree of freedom behaves like hot spins, whereas the charge still behaves as a collective motion of bosons. As a result, the SILL largely behaves like a spin and charge decohered liquid, i.e., possessing solely a propagating charge mode but not a spin mode, see [65–69]. In the spin sector, the magnetic exchange energy is lower than the Fermi energy, resulting in spin thermally excited with equal probability [69]. In the strong coupling regime, the spin degrees of freedom shows a spin dynamics of Heisenberg chain with nondispersive spinon band due to small effective exchange coupling $J = 4t^2/U$. Whereas the charge acts as noninteracting fermions with dispersive spectrum $\kappa(k) = -2t\cos(k)$. This SILL theory can also be captured in the excitation spectrum in the low density regime in Fig. 3 (b). The concept of SILL is helpful to explain the appearance of conductance plateau in a quantum wire [70]. When interaction increases or in the vicinity of QCP, the spin velocity progressively dwindles to zero. This means that the spin sector loses dynamics, indicating the emergence of the SILL.

In this regime $E_s \ll T \ll E_c$, the spin sector is totally thermal averaged and equally excited, whereas the charge remains at relevant low-energy performance, rendering the correlation functions independent of temperature [67]. We note that the TLL theory has its own applicable condition $T \ll E_c$, E_s . Whereas for the region $E_s \ll T \ll E_c$, the energy scales of charge and spin degrees of freedom can be dealt with separately [65]. Under such a circumstance, the finite-temperature correlation functions in terms of conformal field theory [6, 34, 35] still remain valid for the charge and spin degrees of freedom operating with different limits, i.e.

$$|x \pm iv_c t| \ll v_c/T, \qquad |x \pm iv_s t| \gg v_s/T.$$
 (194)

This is essential to capture the asymptotic behaviour of the SILL. Here we would like to mention that the remaining temperature term in the spin sector can be replaced by the typical energy scale of spin $T \sim E_s \sim J \sim (k_{F\uparrow} + k_{F\downarrow})/2 \cdot v_s \equiv k_F v_s$. With the help of the finite temperature asymptotics of correlation functions under the condition (194), the two-point correlation functions of prime fields can be obtained as

$$\langle \phi(x,t)\phi(0,0)\rangle = \sum A(D_c, D_s, N_c^{\pm}, N_s^{\pm}) \exp(-2iD_c k_{F,\uparrow} x) \exp(-2i(D_c + D_s) k_{F,\downarrow} x)$$

$$\times \frac{1}{(x - iv_c t)^{2\Delta_c^{+}} (x + iv_c t)^{2\Delta_c^{-}}} (2\pi\alpha k_F)^{2\Delta_s^{+} + 2\Delta_s^{-}} e^{-\pi\alpha (2\Delta_s^{+} + 2\Delta_s^{-}) k_F x}, \tag{195}$$

where the conformal dimensions in gapless phases read

$$2\Delta_c^{\pm}(\Delta \boldsymbol{N}, \boldsymbol{D}) = \left(Z_{cc}D_c + Z_{sc}D_s \pm \frac{Z_{ss}\Delta N_c - Z_{cs}\Delta N_s}{2\det Z}\right)^2 + 2N_c^{\pm},$$

$$2\Delta_s^{\pm}(\Delta \boldsymbol{N}, \boldsymbol{D}) = \left(Z_{cs}D_c + Z_{ss}D_s \pm \frac{Z_{cc}\Delta N_s - Z_{sc}\Delta N_c}{2\det Z}\right)^2 + 2N_s^{\pm}.$$
 (196)

Here Z is the dressed charge matrix given in eq. (97), while N_{α}^{\pm} , $\Delta \vec{N}$, \vec{D} are related to the three types of excitations: adding particle from left and right Fermi points, changing total particle number, moving of the particle center displacement, also see [22]. From eq. (195), the spin-spin correlation in the spin sector displays exponential decay as a function of distance, while the correlation in the charge sector shows a power-law decay. Explicitly, based on the correlation functions obtained from the finite temperature CFT, we may calculate various two-point correlations of field operators close to critical field B_c in SILL regime, including the single particle Green's function

 $(1) G^{\uparrow}$

$$G_{B\to B_c}^{\uparrow} \sim \frac{\exp(-ik_{F,\uparrow}x)}{(x-iv_ct)^{1-\frac{2}{\pi}}\sqrt{1-\frac{B}{B_c}}} (2\pi\alpha k_F)^{\frac{1}{2}-\frac{1}{\pi}}\sqrt{1-\frac{B}{B_c}} e^{-\pi\alpha\left(\frac{1}{2}-\frac{1}{\pi}\sqrt{1-\frac{B}{B_c}}\right)k_Fx} + h.c.. (197)$$

This result was derived for the region close to the critical field B_c , corresponding to the phase transition II-IV. Similarly, for other correlations

(2) G^{\downarrow}

$$G_{B\to B_c}^{\downarrow} \sim \frac{\exp(-\mathrm{i}k_{F,\downarrow}x)}{(x-\mathrm{i}v_c t)^{\frac{1}{4}+\frac{1}{\pi}}\sqrt{1-\frac{B}{B_c}}(x+\mathrm{i}v_c t)^{\frac{1}{4}-\frac{1}{\pi}}\sqrt{1-\frac{B}{B_c}}} \times (2\pi\alpha k_F)^{1-\frac{2}{\pi}}\sqrt{1-\frac{B}{B_c}} e^{-\pi\alpha\left(1-\frac{2}{\pi}\sqrt{1-\frac{B}{B_c}}\right)k_F x} + h.c..$$
(198)

(3) G^n

$$G_{B\to B_c}^{n} \sim n^2 + (\exp(2ik_{F,\uparrow}x) + \exp(-2ik_{F,\uparrow}x)) \frac{1}{|x - iv_c t|^{2-\frac{8}{\pi}}\sqrt{1-\frac{B}{B_c}}} \times (2\pi\alpha k_F)^{2-\frac{4}{\pi}}\sqrt{1-\frac{B}{B_c}} e^{-\pi\alpha\left(2-\frac{4}{\pi}\sqrt{1-\frac{B}{B_c}}\right)k_F x} + (\exp(2ik_{F,\downarrow}x) + \exp(-2ik_{F,\downarrow}x)) (2\pi\alpha k_F)^{2-\frac{4}{\pi}}\sqrt{1-\frac{B}{B_c}} e^{-\pi\alpha\left(2-\frac{4}{\pi}\sqrt{1-\frac{B}{B_c}}\right)k_F x} + (\exp(2i(k_{F,\uparrow} + k_{F,\downarrow})x) + \exp(-2i(k_{F,\uparrow} + k_{F,\downarrow})x)) \frac{1}{|x - iv_c t|^2}.$$
 (199)

 $(4) G^{\perp}$

$$G_{B\to B_c}^{\perp} \sim (\exp(\mathrm{i}(k_{F,\uparrow} + k_{F,\downarrow})x) + \exp(-\mathrm{i}(k_{F,\uparrow} + k_{F,\downarrow})x)) \frac{1}{|x - \mathrm{i}v_c t|^{\frac{1}{2}}} \times (2\pi\alpha k_F)^{\frac{1}{2} + \frac{1}{\pi}} \sqrt{1 - \frac{B}{B_c}} e^{-\pi\alpha \left(\frac{1}{2} + \frac{1}{\pi}\sqrt{1 - \frac{B}{B_c}}\right)k_F x}.$$
(200)

(5) G^p

$$G_{B\to B_c}^{p} \sim \exp(-\mathrm{i}(k_{F,\uparrow} + k_{F,\downarrow})x) \frac{1}{(x - \mathrm{i}v_c t)^{\frac{9}{4}}(x + \mathrm{i}v_c t)^{\frac{1}{4}}} \times (2\pi\alpha k_F)^{\frac{1}{2} - \frac{3}{\pi}} \sqrt{1 - \frac{B}{B_c}} e^{-\pi\alpha \left(\frac{1}{2} - \frac{3}{\pi}\sqrt{1 - \frac{B}{B_c}}\right)k_F x} + h.c..$$
(201)

It should be noticed that although these results are obtained in a very rough approximation, they capture the essential features of the SILL [67], i.e., spin-spin correlation decays exponentially while the correlation in the charge degree of freedom behaves like spinless noninteracting fermions. The field theory approach was given in [65–67]. The reason why the crossover in the vicinity of phase transition between IV and V can not develop such a similar concept as charge incoherent Luttinger liquid is that near a half-filled lattice, the charge velocity monotonically and exponentially tends to zero [72]. This means subtlety occurring near the Mott phase transition due to rapid vanishing charge collective mode. This limitation is called as the holon confinement. In the next section, we will develop a new concept, Contact susceptibility, to study the Mott phase transition.

5 Contact and Contact susceptibility

In this section, we focus on an experimentally measurable quantity double occupancy [134, 135], as well as the associated Contact, revealing the competition between thermal fluctuations and quantum fluctuations from different sources, i.e., external fields and interaction. The double occupancy serves as an efficient instrument to demarcate phase transition, especially the Mott phase transition in the extended Hubbard model with long range interaction [30,31]. On the other hand, the partial wave Contact, which was first proposed in ultracold Fermi gas [136,137], has become an important theme in the study of ultracold atoms [138–143]. Here we will introduce the concept of Contact susceptibilities with respect to the temperature, magnetic field and chemical potential, and investigate applications of these Contact susceptibilities. We will show that the susceptibilities build up a general connection between interaction-driven quantum criticality and the phase transitions induced by external fields. Using these relations, we will also obtain caloric effect in interaction-driven quantum refrigeration and scaling laws at quantum criticality.

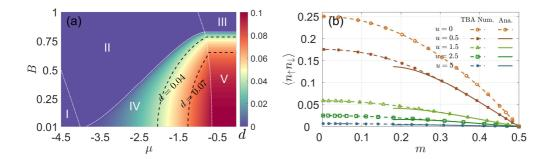


Figure 15: (a): Double occupancy maps out the phase diagram of the 1D Hubbard model plotted. The white dot-dashed lines show the zero temperature phase boundaries. While the thick dashed lines show the contour lines of d=0.04 and d=0.07, respectively. At the critical points, the double occupancy suddenly changes. Parameter setting for numerics is the same as Fig. (9) (a), i.e. T=0.005 and u=1. (b): Double occupancy versus magnetization in Mott phase for various coupling strengths. The numerics from the TBA equations confirms the accuracy of the analytical result (202) with the Contact given by (204).

5.1 Double occupancy and Mott phase

In the Hubbard model, the lattice filling parameter, interaction strength and external fields can drive different phase transitions [75,144]. In contrast to the dilute limit case, the Mott insulator phase induced by interaction is much less understood. When the interaction strength increases up to a critical value u_c [30,31,72] in the canonical ensemble, the system reaches a Mott insulator state in the extended Hubbard model. The half-filled phase can be delineated by the Luther-Emery liquid with one gapless and one gapped sectors [79], in which the excitations comply with bosonic and fermionic statistics, respectively. In order to explore the magnetic order and detect the Mott phase transition, one can introduce the double occupancy $d = \frac{1}{N} \sum_{i} \langle n_{i,\uparrow} n_{i,\downarrow} \rangle$, which depicts the probability of two electrons with opposite spin occupying a single lattice site with potential energy $E_{\rm pot} = ud$. The double occupancy has been invested extensively in theoretical and experimental research on the Hubbard model at half filling. It appears to show discontinuity as the interaction approaches critical coupling in interaction-induced Mott transition (note that $u_c = 0$ for this model in the canonical ensemble in which this phenomenon is unconspicuous) and exhibits nonmonotonic behavior in the half-filled state as temperature varies, similar to the Pomeranchuk effect (the melting pressure of liquid Helium-3 shows a trend of first decreasing and then increasing with temperature) [30,31,33]. It also reveals the competing physics from the charge and spin fluctuations. For doping-induced Mott transition, d is significantly suppressed in the area of $\mu < u$ and generates a pronounced signal when density exceeds unity [31]. It is useful to locate the Mott transition point through the detection of double occupancy.

In the canonical ensemble, the double occupancy can be obtained from the free energy f by

$$d = \frac{1}{4} \frac{\partial f}{\partial u} - \frac{1}{4} + \frac{n_c}{2}, \tag{202}$$

in which the last two terms $-1/4 + n_c/2$ stem from the extra terms -2uN + uL in the Hamiltonian. We can define $C = \partial f/\partial u$ to be the lattice version of Contact C,

$$C = \partial f / \partial u = 4d - 2n_c + 1, \tag{203}$$

which is analogous to the Tan's Contact [136,143] in the continuous systems of ultracold atoms. Regarding the role that the double occupancy can reflect the phase information, we expect that d distinguishes different phases with and without internal degrees of freedom, see Fig. 15 (a). d always vanishes for phases I, II, and III and has no demarcation lines between these phases. The boundaries of II and IV or III and V are obvious, while for IV and V the inflection point of the contour line marks the phase transition. By the fact that the double occupancy essentially reflects charge fluctuations at Mott insulator accompanying with the existence of the antiferromagnetic order, we demonstrate the roles of magnetic field B and interaction strength u on d in Fig. (15) (b). It is clear to observe that repulsive interaction always lowers the possibility of double occupancy which is quite intuitive. When the interaction increases, the electrons with different spins are repel each other more strongly and the system becomes more incompressible. The infinity coupling $u \to \infty$ makes the particles fully localized. The decrease caused by magnetization originates from the tendency that the magnetic field tends to align the spins of electrons in the field direction. Through the derivative of the background term in eq. (167) with respect to u, the exact analytic expression of the Contact C_0 at Mott phase V of ground state can be obtained as

$$C_0 = -1 - \frac{4}{3} \frac{\partial}{\partial u} (\lambda_1 \eta_1) A^3 - 4\lambda_1 \eta_1 A^2 \frac{\partial A}{\partial u} - \frac{2}{15} \frac{\partial}{\partial u} (\lambda_2 \eta_1) A^5 - \frac{2}{3} \lambda_2 \eta_1 A^4 \frac{\partial A}{\partial u}, \qquad (204)$$

where $\partial A/\partial u$ is given in eq. (213) below. We plotted the double occupancy through (204) (solid lines) in Fig. 15 (b), showing a good agreement between this analytical result and the numerical calculation from the TBA equations. Based on the relation from eq. (203), it is more essential to investigate the variations of the Contact with respect to the changes of the external fields and temperature.

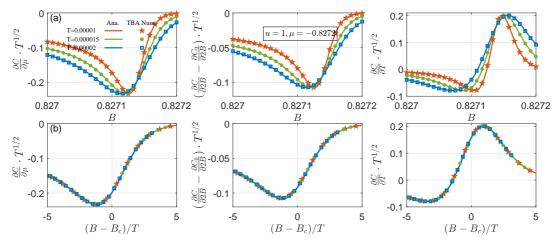


Figure 16: Universal Scaling behaviours of susceptibilities: (a) Contact susceptibilities with respect to chemical potential, magnetic field and temperature v.s. magnetic field at the quantum criticality of phase transition IV-V. (b) Contact susceptibilities v.s. the argument $(B - B_c)/T$ show universal scaling forms at quantum criticality. Parameter setting reads u = 1, and $\mu = -0.8272$. Numerical results obtained from the TBA equations (symbols) confirm the scaling functions of Contact susceptibilities (208)-(211) (solid lines).

5.2 Contact susceptibilities and Mott phase transition

In comparison to the double occupancy d, the Contact C is more essential to capture many-body effects induced by interaction strength. Using the thermal potential $f = e - \mu n_c - 2Bm - Ts - uC$ and the Maxwell relations in its derivatives with respect to the temperature,

chemical potential and magnetic fields, we may build up general relations between Contact susceptibilities and interaction-driven variations of density, magnetization and entropy:

$$\frac{\partial n_c}{\partial u} = -\frac{\partial C}{\partial \mu},\tag{205}$$

$$\frac{\partial m}{\partial u} = -\frac{\partial C}{\partial (2B)},\tag{206}$$

$$\frac{\partial s}{\partial u} = -\frac{\partial C}{\partial T}. (207)$$

We prove that these Contact susceptibilities will provide striking features of interaction effect in the thermodynamics of the model.

Building on the Contact susceptibilities, we further show that the Contact susceptibilities exhibit universal scaling behaviour in the quantum critical region [143]. The Mott insulator phase with average one electron occupying one site is of particular interest in many-body physics. Here using the free energy eq. (167) for the transition from IV to V, we obtain the Contact susceptibilities

$$C = -1 - \frac{4}{3}f_{11}A^3 - 4\lambda_1\eta_1A^2\frac{\partial A}{\partial u} - \frac{2}{15}f_{21}A^5 - \frac{2}{3}\lambda_2\eta_1A^4\frac{\partial A}{\partial u} + \frac{T^{\frac{1}{2}}b_0b_1}{2\pi^{\frac{1}{2}}}f_{\frac{1}{2}}(208)$$

$$\frac{\partial C}{\partial \mu} = -\frac{b_0 b_1}{2\pi^{\frac{1}{2}} T^{\frac{1}{2}}} f_{-\frac{1}{2}},\tag{209}$$

$$\frac{\partial C}{\partial (2B)} = \frac{\partial C_0}{\partial 2B} - \frac{b_0 b_1}{4\pi^{\frac{1}{2}} T^{\frac{1}{2}}} \left(1 - \frac{4A_c}{\pi u + A_c} \right) f_{-\frac{1}{2}}, \tag{210}$$

$$\frac{\partial C}{\partial T} = \frac{b_0 b_1}{4\pi^{\frac{1}{2}} T^{\frac{1}{2}}} f_{\frac{1}{2}} + \frac{b_0 b_1}{2\pi^{\frac{1}{2}} T^{\frac{3}{2}}} \left[\Delta \mu + \left(1 - \frac{4A_c}{\pi u + A_c} \right) \Delta B \right] f_{-\frac{1}{2}}, \tag{211}$$

where C_0 denotes the background terms of ground state, that is eq. (204). We have denoted the background of the magnetic susceptibility and other functions as

$$\frac{\partial C_0}{\partial 2B} = -4A^2 \left(f_{11} + \frac{1}{6} f_{21} A^2 \right) \frac{\partial A}{\partial (2B)} - 8\eta_1 A \left(\lambda_1 + \frac{1}{3} \lambda_2 A^2 \right) \frac{\partial A}{\partial (2B)} \frac{\partial A}{\partial u},
-4\eta_1 A^2 \left(\lambda_1 + \frac{1}{6} \lambda_2 A^2 \right) \frac{\partial^2 A}{\partial (2B) \partial u},$$

$$f_{11} = \frac{\partial}{\partial u} \left(\lambda_1 \eta_1 \right), f_{21} = \frac{\partial}{\partial u} \left(\lambda_2 \eta_1 \right), \qquad \frac{\partial A}{\partial B} = -\frac{1}{\eta_1 A \left(1 + \frac{A}{\pi u} \right)},$$

$$b_1 = \frac{\partial (2 + C_2)}{\partial u} = -2 - \frac{8}{\pi u \left(1 + u^2 \right)^{\frac{3}{2}}} A^2 \frac{\partial A}{\partial u}.$$
(212)

Solving eq. (161), we have

$$\frac{\partial A}{\partial u} = (1+u^2) \frac{u - (1+u^2)^{\frac{1}{2}}}{A(1+\frac{A}{2})} + \frac{3u}{2(1+u^2)} \frac{A\left[1 + \frac{2}{9\pi u}\left(4 + \frac{1}{u^2}\right)A\right]}{1 + \frac{A}{2}}, \quad (213)$$

$$\frac{\partial^2 A}{\partial B \partial u} = \frac{1 + \frac{2A}{\pi u}}{\eta_1 A^2 \left(1 + \frac{A}{\pi u}\right)^2} \frac{\partial A}{\partial u} - \frac{1}{\eta_1 \pi u^2 \left(1 + \frac{A}{\pi u}\right)^2}.$$
 (214)

In Fig. 16, we demonstrate scaling behaviour of Contact susceptibilities, confirming the analytic expressions (208)-(211) (solid lines) with the numerical data from TBA (symbols).

5.3 Interaction-driven quantum cooling

It is remarkable to observe that eq. (207) essentially relates entropy, temperature and interaction strength. This relation is of great importance for interaction driven quantum cooling since the interaction can be tuned in cold atom experiments via Feshbach resonance, and temperature plays a vital role in controlling the entropy. Therefore an adiabatic cycle process can be used in realization of quantum refrigeration in real physical systems. Inspired by this, here we consider an isentropic process by ramping up or down the interaction strength. Focusing on the (T,u) coordinates for a fixed magnetic field, we perform total derivatives on entropy s, i.e.,

$$ds = \frac{\partial s}{\partial u}du + \frac{\partial s}{\partial T}dT = 0. {215}$$

Using eq. (207) and the relation $\partial s/\partial T = C_v/T$, the points on the isentropic line in the (u,T) coordinates satisfy the relation:

$$\frac{C_v}{T}\frac{\partial T}{\partial u} = \frac{\partial C}{\partial T}.$$
(216)

Thus the interaction driven Grüneisen ratio $\Gamma_{\rm int}$ is related to $\partial C/\partial T$ via the relation $\Gamma_{\rm int} = \partial C/\partial T \cdot u/C_v$. Note that $\partial C/\partial T$ dramatically changes near quantum phase transition (see eq. (211) and Fig. 16), where C_v has a minimum (see Fig. 13) and the entropy has a maximum (see Fig. 17). A good cooling effect is observed when the interaction drives the system approaching a critical point. The lowest temperature point can be estimated by $\partial C/\partial T = 0$. To characterise the refrigerating efficiency, we give a brief description on the lowest reachable temperature during an adiabatic cooling cycle. From the results of eq. (211) $\partial C/\partial T$, the condition for determining the lowest temperature reads

$$\frac{1}{2} \operatorname{Li}_{\frac{1}{2}} (-e^x) - x \operatorname{Li}_{-\frac{1}{2}} (-e^x) = 0, \tag{217}$$

where $x = \alpha_u \Delta u/T$. It is found that, to an good approximation, $x \approx 1.3117$. Thus the extreme point can be determined. In Fig. 17, we plot the isentropic lines near the phase boundaries of II-IV (a) and IV-V (b), respectively. It is obvious that entropy shows a minimum in the quantum critical regions. Away from QCP with temperature $T \ll |u - u_c|$, entropy linearly depends on temperature, see the left part of Fig. 17 (a) and right part of Fig. 17 (b). In Fig. 17 (b) we draw an Otto cycle for the interactiondriven refrigeration process. The stages A, D lie around QCP, whereas the stages B,C are located in the TLL area. There contains four steps to cool the target material. For A \rightarrow B, the working substance is adiabatically ramped up from the target temperature T_{target} to the nonthermal higher temperature stage B. Then through a hot isochore process $B \rightarrow$ C, the working substance comes into contact with the ambient, transferring heat to the high temperature source. While the temperature of working substance reduces to the one at the thermal state C. Next, for the isentrope process $C \to D$, the working substance is adiabatically ramped down to the low temperature stage D. This is an opposite process contrast to the $A \to B$. Finally, for the isochore process $D \to A$, the working substance contacts with the target object, absorbing heat from the target material and reaching the thermal state A. Consequently, the target object is cooled down by this cycle.

Now let us determine the lowest temperature which can be reached through an isentropic process indicated in the Fig. 17. From eqs. (178)-(182), the phase II (V) contains one charge (spin) degrees of freedom. Consequently, their entropy s_{L1} and s_{L2} are given

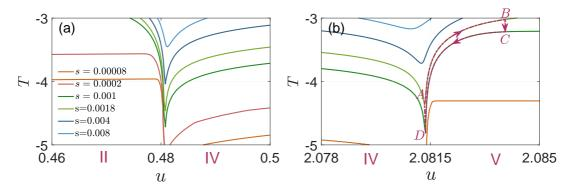


Figure 17: Plot of isentropic lines in T-u plane for the interaction-driven phase transitions II-IV (a) and IV-V (b) at B=0.15 and $\mu=-2.5$, of which the temperature on the vertical axis is logarithmic. The purple dotted lines in (b) denote the interaction driven Otto cycle, where the stages A and B (or stages C, D) lie on the isentropic lines, see the main text.

by eqs. (43) and (44), respectively, namely,

$$s_{\rm L1} \approx \frac{\pi T_{\rm L1}}{3v_c},\tag{218}$$

$$s_{\text{L1}} \approx \frac{\pi T_{\text{L1}}}{3v_c}, \qquad (218)$$

$$s_{\text{L2}} \approx \frac{\pi T_{\text{L2}}}{3v_s}. \qquad (219)$$

Comparing isentropic lines with the same entropy for phase II, IV and V, for example s = 0.00008 in Fig. 17, the temperature of TLL_C (phase II) is higher than that of TLL_S (phase V) since charge velocity v_c changes faster than spin velocity v_s when the interaction is changed around the critical point, i.e.,

$$T_{\rm L1} > T_{\rm L2}.$$
 (220)

On the other hand, when it approaches the QCP, i.e., at the extreme low temperature for each isentropic line, entropy have explicit expressions for the transition II-IV and IV-V

$$s_{\rm s1} \approx \lambda_1 \pi^{1/2} \sigma_1(0) (\varepsilon_1''(0)/2)^{-1/2} T_{c1}^{1/2},$$
 (221)

$$s_{\rm s2} \approx \lambda_1 \pi^{1/2} \rho(\pi) (-\kappa''(\pi)/2)^{-1/2} T_{c2}^{1/2},$$
 (222)

respectively, where $\lambda_1 = x \text{Li}_{1/2} (-e^x) - 3/2 \text{Li}_{3/2} (-e^x) \approx 1.3467$.

With the above analysis, we observe that the entropy shows a square root dependence on the temperature at extreme point, it is proportional to temperature in the Luttinger liquid. Therefore, considering an isentropic cooling process through the ramping up or down in the T-u plane around critical phase transitions from II to IV or from V to IV, see Fig. 17, the minimum temperatures can be reached

$$\frac{T_{c1}^{1/2}}{T_{L1}} = \frac{\pi^{1/2} (\varepsilon_1''(0)/2)^{1/2}}{3\lambda_1 v_c \sigma_1(0)}, \tag{223}$$

$$\frac{T_{c2}^{1/2}}{T_{L2}} = \frac{\pi^{1/2}(-\kappa''(\pi)/2)^{1/2}}{3\lambda_1 v_s \rho(\pi)},$$
(224)

respectively. These suggest that the lowest temperature can be reached around QCPs, which can be also reachable through adiabatic demagnetization cooling, see the study of the Grüneisen parameters in [122]. Moreover, we further note that the location of the minimum temperature for each contour entropy line in the T-u plane is governed by the relation $\alpha_u \Delta u/T \approx 1.3117$ in eq. (217), where α_u needs to be determined.

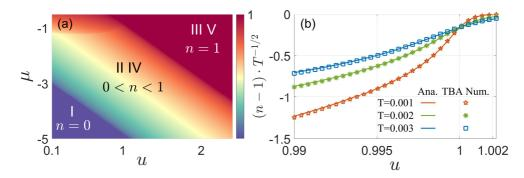


Figure 18: (a) Contour plot of density n in $u - \mu$ plane with fixed B = 0.82714: showing quantum phases I, II (IV) and III (V). (b) Quantum scaling behaviour of density near phase transition from IV to V driven by interaction. Numerical result from the TBA equations and analytical result are in good agreement.

5.4 Calculation of α_u for phase transition IV-V

One remaining problem from the discussion in the previous subsection is that the underlying coefficient α_u is not given. It not only determines the scaling factor of the critical temperature at quantum criticality driven by the interaction, but also determines the extreme point associated with the lowest temperature in an isotropic process in the refrigeration cycle. We know that α_u emerged in polylog function is related to the phase transition line via the formula $\kappa(\pi) = \alpha_B \Delta B + \alpha_\mu \Delta \mu + \alpha_u \Delta u$. For transition IV-V, the phase boundary between phase IV and V is marked by $\kappa(\pi) = 0$, where $\kappa(\pi)$ is expressed via $\varepsilon_1(\Lambda)$ by

$$\kappa(\pi) = 2 - \mu - 2u - B + \int_{-A}^{A} d\Lambda a_1(\Lambda) \varepsilon_1(\Lambda), \qquad (225)$$

$$\varepsilon_1(\Lambda) = 2B - 4\operatorname{Re}\sqrt{1 - (\Lambda - iu)^2} + 4u - \int_{-A}^{A} d\Lambda' a_2 \left(\Lambda - \Lambda'\right) \varepsilon_1(\Lambda'). \tag{226}$$

However for the transition IV-V, the corresponding eqs. (225) and (226) are not in polynomial forms in terms of interaction u. In this part, we present a numerical scheme with eq. (205) based on the quality that phase transition from IV to V occurs due to the emergence of Mott insulator with constant density. In addition to the magnetic field B and chemical potential μ that can drive the phase transition, the interaction also drives the system from one phase to others. In Fig. 18 (a), we plot the phase diagram in the $(u - \mu)$ plane at fixed magnetic field B = 0.82714. The vacuum phase I has $n_c = 0$. The density is $0 < n_c < 1$ corresponding to phase II or IV and $n_c = 1$ for the phase III or V. The boundary line for IV and V (or II and III) is marked with a constant density $n_c = 1$. On this transition line, we perform total derivatives of n_c , yielding

$$dn_c = \frac{\partial n_c}{\partial u} du + \frac{\partial n_c}{\partial \mu} d\mu = 0.$$
 (227)

Substituting eq. (205) for $\partial n_c/\partial u = -\partial C/\partial \mu$ with eq. (209) and $\partial n_c/\partial \mu = \chi_c$ with eq. (170) into (227), near the boundary line $n_c = 1$ in the $u - \mu$ plane, we have

$$\alpha_u = -\alpha_\mu \frac{\partial \mu}{\partial u}.\tag{228}$$

where we use $b_1 = \alpha_u$, $-1 = \alpha_\mu$. Near the phase transition IV to V, we see $\alpha_\mu = -1$ since the chemical potential μ only appears in the charge leading term, no contribution to the

driving terms in spin string, see eqs. (225) and (226). At this point, we relate the value of α_u to the slope at QCP in the $u_c - \mu_c$ plane. Therefore eq. (228) provides us with a way to obtain the unknown coefficient α_u . Moreover, $\partial \mu/\partial u$ can also be obtained directly from eqs. (225) and (226)

$$2\frac{\partial \mu}{\partial u} = -2 + \int_{-A}^{A} d\Lambda \left[\frac{\partial a_1(\Lambda)}{\partial u} \varepsilon_1(\Lambda) + a_1(\Lambda) \frac{\partial \varepsilon_1(\Lambda)}{\partial u} \right], \tag{229}$$

$$\frac{\partial \varepsilon_1(\Lambda)}{\partial u} = -4 \frac{\partial}{\partial u} [\text{Re}\sqrt{1 - (\Lambda - iu)^2} - u] - \int_{-A}^{A} d\Lambda' \frac{\partial}{\partial u} [a_2(\Lambda - \Lambda') \varepsilon_1(\Lambda')]. \quad (230)$$

Then $\partial \mu/\partial u$ can be obtained by iteratively solving the above two equations. Here, we use color map to get α_u instead. In Fig. 18 (a), we plot local contour density phase diagram near QCP (u_c, μ_c) . In order to evaluate $\alpha_u(u_c, \mu_c)$ numerically for the interaction-driven phase transitions, compared to Fig. 13 (c) (d) driven by external fields, we choose two adjacent points $(u_1, \mu_1), (u_2, \mu_2)$ near QCP $u_c = 1$. It is evaluated from eq. (228) that $\alpha_u(u_c = 1) \approx (\mu_1 - \mu_2)/(u_1 - u_2) \approx -1.9627$. Using this value as the argument factor of the scaling function for the phase transition IV-V, see eqs. (167) and (182), we plot the density scaling law in Fig. 18 (b) in terms of the variation of interaction strength. One can see that the obtained α_u captures well the thermodynamic scaling law.

5.5 Calculation of α_u for phase transition IV-II

Similar to the analysis of the parameter α_u for the transition of IV to V, the relevant coefficients $\alpha_B, \alpha_\mu, \alpha_u$ for transition II to IV are related to each other. Contrast to the Mott-insulator transition, this transition arises from the introduction of spin-down electrons, i.e., the phase transition points are determined by zero spin-down particle density $n_{\downarrow} = 0$. Considering a magnetic field B and coupling strength u driven phase transition, we perform total derivative of n_{\downarrow} , i.e.,

$$dn_{\downarrow} = \frac{\partial n_{\downarrow}}{\partial u} du + \frac{\partial n_{\downarrow}}{\partial (2B)} d(2B) = 0.$$
 (231)

Substituting $\partial m/\partial B = \chi_s$ with eq. (150) and eq. (207) into the eq. (231), with the help of $n_{\downarrow} = n_c/2 - m$ we obtain

$$\alpha_u = -\alpha_B \frac{\partial B}{\partial u}.\tag{232}$$

Recall that (187) gives us the value of $\alpha_B = -2 \left[1 - \arctan\left(\sin Q_c/u\right)/\pi\right]$. We also note that the quantity $\partial B/\partial u$ can be obtained from the eq. (185), namely, near the critical line, we have the following relation

$$B = \frac{2u}{\pi} \int_0^Q dk \frac{\cos k}{u^2 + \sin^2 k} (\cos k - \cos Q).$$
 (233)

Therefore, $\partial B/\partial u$ is easily obtained through the derivative on both sides of this equation with respect to u. From eq. (232), we finally get the following analytic expression

$$\alpha_u = \frac{4}{\pi} \left[\int_0^{Q_c} dk \frac{\cos^2 k}{u_c^2 + \sin^2 k} - 2u_c^2 \int_0^{Q_c} dk \frac{\cos^2 k}{(u_c^2 + \sin^2 k)^2} + \arctan\left(\frac{\sin Q_c}{u_c}\right) + \frac{\sin(2Q_c)}{2(u_c^2 + \sin Q_c^2)} \right].$$
(234)

In summary, there exist simple relations between any pair of these scaling factors α_B , α_μ and α_u . In the previous two subsections, via Contact susceptibilities eqs. (205)

and (207), we build up relationships between α_u and α_μ as well as between α_u and α_B , see eqs. (228) and (232). In fact, in terms of thermodynamic potential, Maxwell relations can also build a connection between the charge susceptibility $\partial n/\partial(2B)$ and magnetization susceptibility $\partial m/\partial \mu$. Moreover, eqs. (228) and (232) remain valid for other transitions, like I-II, II-III and III-V. Based on this feature, we can conclude that the following relations

$$\frac{\alpha_u}{\alpha_u} = -\frac{\partial \mu}{\partial u},\tag{235}$$

$$\frac{\alpha_u}{\alpha_\mu} = -\frac{\partial \mu}{\partial u},$$

$$\frac{\alpha_u}{\alpha_B} = -\frac{\partial B}{\partial u},$$

$$\frac{\alpha_B}{\alpha_\mu} = -\frac{\partial \mu}{\partial B}$$
(235)
$$\frac{\alpha_B}{\alpha_\mu} = -\frac{\partial \mu}{\partial B}$$
(237)

$$\frac{\alpha_B}{\alpha_\mu} = -\frac{\partial \mu}{\partial B} \tag{237}$$

hold true in general, i.e., for arbitrary interaction strength and density. In the above, we have discussed the exact values of α_B for the phase transition II-IV and α_μ for the phase transition IV-V. The remaining coefficients can be derived through eqs. (235), (236), (237) in a straightforward way. Together with eqs. (178)-(182), the results obtained here offer more general description of quantum criticality in terms of full internal and external potentials in the 1D Hubbard model. These hold true for the second order phase transition in higher dimensional quantum systems too.

6 Conclusion and remarks

We have presented analytical results of thermal and magnetic properties of 1D Hubbard model, ranging from elementary spin and change excitations, to the spin incoherent Luttinger liquid, universal thermodynamics, quantum criticality and interaction-driven refrigeration. A summary of our new results is the following:

- 1) We have studied elementary excitations involving fractional spin and charge excitations, gapped charge $k-\Lambda$ strings and spinon bound state excitations as well as some combinations of them in section 2. These are complementary to that studied in [22]. Based on the study of such excitations, together with the dimensionless Wilson ratio, universal scalings of thermodynamics of the model, we have a rigorous investigation of the spin incoherent Luttinger liquid, which was previously studied only in the framework of effective theory via bosonization. From the conformal field theory point of view, we have given rigorously the characteristics of various correlation functions near the phase transition from phase II to phase IV, showing an existence of collective mode in charge degrees of freedom rather than the spin degrees of freedom.
- 2) We have presented general analytical results of thermodynamics, independent of microscopic details of the model. Explicitly, we have determined the additivity rules of charge and spin susceptibilities in grand canonical ensemble eqs. (85) (86) and canonical ensemble eqs. (95) (96). Away from the critical point and in the low-energy regime, in general, coherent spin and charge degrees of freedom give rise to the well known phenomenon of spin-charge separation, indicating the nature of the TLL. The crossover regime between the TLL and the quantum critical region belongs to the SILL, indicating a coexistence of liquid and gas, see eq. (193). Besides the thermodynamics, the quantum criticality and universal scaling laws induced by the variation of magnetic field and chemical potential have been obtained analytically and confirmed numerically, see general results of criticality eqs. (178)-(182). In addition, the interaction-driven quantum critical behaviour has been studied too.
- 3) We have introduced the lattice version of the Contact and Contact susceptibilities with

respect to the external fields and temperature. In particular, we have investigated applications of Contact susceptibilities, that build up a general connection between interaction-driven quantum criticality and the phase transitions induced by external fields. By virtue of the Contact susceptibilities, we have discussed Mott transition, quantum refrigeration and interaction-induced quantum transitions, see section 5.

In view of the rapid advances in trapping and controlling ultracold atoms in experiment, the results obtained here will provide direct guidance to explore experimentally various many-body phenomena in the 1D Hubbard model, such as quantum criticality, spin coherent and incoherent Luttinger liquids, generalized hydrodynamics and transport properties. These relations reveal deep insights into quantum criticality of the Hubbard model in higher dimensions. Furthermore, applications of our method to quantum metrology and other quantum technologies are also highly desirable.

Acknowledgements

We thank the Integrable Theory Group at WIPM for their helpful discussions. X.W.G. acknowledges kind hospitalities of Rice University and Institute for Advanced Study, Tsinghua University during his visits in 2018 and 2021, respectively.

Author contributions J.J.L. performed the analytical and numerical study of the model. X.W.G. supervised JJL for conducting the results reported in this paper. Both X.W.G. and H.P. initiated this study.

Funding information J.J.L and X.W.G. is supported by the NSFC key grant No. 12134015, the NSFC grant No. 11874393 and No. 12121004. X.W.G. is also partially supported by the Innovation Program for Quantum Science and Technology 2021ZD0302000. H.P. acknowledges support from the US NSF (PHY-2207283) and the Welch Foundation (Grant No. C-1669).

A APPENDIX A: Universal thermodynamics

Universal low energy physics can be derived from the TBA equations under the conditions of $B/T\gg 1$ and $|\mu|/T\gg 1$. In such low energy limits, the TBA eqs. (14) and (15) reduce to two coupled equations in terms of charge quasimomentum k and spin length-1 Λ string, see eqs. (112) and (113). Analysing the structure of the simplified TBA eqs. (112) and (113), we find that it is efficient to take Sommerfeld expansion of the kernel functions in terms of the Fermi points. Let us denote the fermi point Q, A for charge and spin degrees of freedom satisfying $\kappa(Q) = 0$, $\varepsilon_1(A) = 0$. For our convenience, we denote $\frac{\partial \bar{a}_1(\sin k, \Lambda)}{\partial \Lambda} = a_1(\sin k, \Lambda)$, $\frac{\partial \bar{a}(\sin k, \Lambda)}{\partial \Lambda} = a_1(\sin k, \Lambda) + a_1(\sin k, \Lambda)$. Now we focus on the

second term in the eq. (112)

$$\begin{split} &-\int_{-\infty}^{\infty}\mathrm{d}\Lambda a_{1}(\sin k-\Lambda)T\ln(1+\mathrm{e}^{-\frac{\varepsilon_{1}(\Lambda)}{T}})\\ &=&-\bar{a}_{1}(\sin k,\Lambda)T\ln(1+\mathrm{e}^{-\frac{\varepsilon_{1}(\Lambda)}{T}})|_{-\infty}^{\infty}-\int_{0}^{\infty}\mathrm{d}\Lambda\bar{a}(\sin k,\Lambda)\frac{1}{1+\mathrm{e}^{\frac{\varepsilon_{1}(\Lambda)}{T}}}\frac{\partial \varepsilon_{1}(\Lambda)}{\partial\Lambda}\\ &=&-\int_{0}^{\infty}\mathrm{d}\Lambda\bar{a}(\sin k,\Lambda)\frac{1}{1+\mathrm{e}^{\frac{\varepsilon_{1}(\Lambda)}{T}}}\frac{\partial \varepsilon_{1}(\Lambda)}{\partial\Lambda}\\ &=&-\int_{\varepsilon_{1}(0)}^{\varepsilon_{1}(\infty)}\mathrm{d}\varepsilon_{1}\bar{a}(\sin k,\Lambda(\varepsilon_{1}))\frac{1}{1+\mathrm{e}^{\frac{\varepsilon_{1}}{T}}}\\ &=&-\int_{\frac{\varepsilon_{1}(0)}{T}}^{\frac{\varepsilon_{1}(\Lambda)}{T}}\mathrm{d}xT\bar{a}(\sin k,\Lambda(Tx))\frac{1}{1+\mathrm{e}^{x}}-\int_{\frac{\varepsilon_{1}(\Lambda)}{T}}^{\frac{\varepsilon_{1}(\infty)}{T}}\mathrm{d}xT\bar{a}(\sin k,\Lambda(Tx))\frac{1}{1+\mathrm{e}^{x}}\\ &=&-\int_{\frac{\varepsilon_{1}(0)}{T}}^{\frac{\varepsilon_{1}(\Lambda)}{T}}\mathrm{d}xT\bar{a}(\sin k,\Lambda(Tx))\left(1-\frac{1}{1+\mathrm{e}^{-x}}\right)-\int_{\frac{\varepsilon_{1}(\Lambda)}{T}}^{\frac{\varepsilon_{1}(\infty)}{T}}\mathrm{d}xT\bar{a}(\sin k,\Lambda(Tx))\frac{1}{1+\mathrm{e}^{x}}\\ &=&-\int_{\frac{\varepsilon_{1}(0)}{T}}^{0}\mathrm{d}xT\bar{a}(\sin k,\Lambda(Tx))+\int_{0}^{-\frac{\varepsilon_{1}(0)}{T}}\mathrm{d}xT\bar{a}(\sin k,\Lambda(-Tx))\frac{1}{1+\mathrm{e}^{x}}\\ &=&-\int_{0}^{0}\mathrm{d}xT\bar{a}(\sin k,\Lambda(Tx))\frac{1}{1+\mathrm{e}^{x}}\\ &=&-\int_{\varepsilon_{1}(0)}^{0}\mathrm{d}\varepsilon_{1}\bar{a}(\sin k,\Lambda(\varepsilon_{1}))+\int_{0}^{\infty}\mathrm{d}xT\frac{\bar{a}(\sin k,\Lambda(-Tx))-\bar{a}(\sin k,\Lambda(Tx))}{1+\mathrm{e}^{x}}\\ &=&-\int_{\varepsilon_{1}(0)}^{0}\mathrm{d}\varepsilon_{1}\bar{a}(\sin k,\Lambda(\varepsilon_{1}))+\int_{0}^{\infty}\mathrm{d}xT\frac{\bar{a}(\sin k,\Lambda(-Tx))-\bar{a}(\sin k,\Lambda(Tx))}{1+\mathrm{e}^{x}}\\ &=&\int_{0}^{0}\mathrm{d}\varepsilon_{1}\frac{\partial\Lambda}{\partial\varepsilon_{1}}\varepsilon_{1}(a_{1}(\sin k-\Lambda)+a_{1}(\sin k+\Lambda))\\ &-\int_{0}^{\infty}\mathrm{d}xT\frac{(a_{1}(\sin k-\Lambda)(0))+a_{1}(\sin k+\Lambda(0)))\Lambda'(0)2Tx}{1+\mathrm{e}^{x}}\\ &=&\int_{0}^{\Lambda}\mathrm{d}\Lambda\varepsilon_{1}(\Lambda)(a_{1}(\sin k-\Lambda)+a_{1}(\sin k+\Lambda))-2T^{2}(a_{1}(\sin k-\Lambda)+a_{1}(\sin k+\Lambda))\\ &-\frac{\pi^{2}T^{2}}{6}\frac{1}{\varepsilon_{1}'(A)}(a_{1}(\sin k-\Lambda)+a_{1}(\sin k+\Lambda)). \end{split}$$

In the above calculations, the following equations are used:

$$\frac{\bar{a}(\sin k, \Lambda(Tx)) - \bar{a}(\sin k, \Lambda(-Tx))}{2Tx} = \frac{\partial \bar{a}}{\partial \Lambda}|_{\Lambda = \Lambda(0)} \Lambda'(0),$$

$$\Lambda'(0) = \frac{1}{\frac{d\varepsilon_1}{d\Lambda}|_{\varepsilon_1 = 0}} = \frac{1}{\varepsilon_1'(A)}, \qquad \int_0^\infty dx \frac{x}{1 + e^x} = \frac{\pi^2}{12}.$$
(A2)

Conducting similar calculation in the integrals of $\varepsilon_1(\Lambda)$, the dressed energies can be

converted to

$$\kappa(k) = -2\cos k - \mu - 2u - B + \int_{-A}^{A} d\Lambda \varepsilon_{1}(\Lambda) a_{1}(\sin k - \Lambda)$$

$$-\frac{\pi^{2}T^{2}}{6} \frac{1}{\varepsilon'_{1}(A)} (a_{1}(\sin k - A) + a_{1}(\sin k + A)), \qquad (A3)$$

$$\varepsilon_{1}(\Lambda) = 2B - \frac{\pi^{2}T^{2}}{6\kappa'(Q)} \cos Q(a_{1}(\sin Q - \Lambda) + a_{1}(\sin Q + \Lambda))$$

$$+\frac{\pi^{2}T^{2}}{6\varepsilon'_{1}(A)} (a_{2}(\Lambda - A) + a_{2}(\Lambda + A))$$

$$+ \int_{-Q}^{Q} dk \kappa(k) \cos k a_{1}(\sin k - \Lambda)$$

$$- \int_{0}^{A} d\Lambda' \varepsilon_{1}(\Lambda') (a_{2}(\Lambda - \Lambda') + a_{2}(\Lambda + \Lambda')). \qquad (A4)$$

Compare above equations with root densities (20) and (21), we gain insight that there is an implicit connection between the two sets of equations which are highly symmetric. In order to get a compact and closed form of the free energy, combing eqs. (20) and (21) with (A3) and (A4) and using Sommerfeld expansion, we obtain the free energy

$$f = -\int_{-\pi}^{\pi} \frac{dk}{2\pi} T \ln(1 + e^{-\frac{\kappa(k)}{T}}) + u$$

$$= -\frac{\pi^{2}T^{2}}{6\kappa'(Q)} + \int_{0}^{Q} \frac{dk}{\pi} \kappa(k) + u$$

$$= -\frac{\pi^{2}T^{2}}{6\kappa'(Q)} + u$$

$$+ \int_{-Q}^{Q} dk \left[-2\cos k - \mu - 2u - B - \frac{\pi^{2}T^{2}}{6} \frac{1}{\varepsilon'_{1}(A)} (a_{1}(\sin k - A) + a_{1}(\sin k + A)) \right] \rho(k)$$

$$+ \int_{-A}^{A} d\Lambda \left[2B - \frac{\pi^{2}T^{2}}{6\kappa'(Q)} \cos Q(a_{1}(\sin Q - \Lambda) + a_{1}(\sin Q + \Lambda)) + \frac{\pi^{2}T^{2}}{6\varepsilon'_{1}(A)} (a_{2}(\Lambda - A) + a_{2}(\Lambda + A)) \right] \sigma_{1}(\Lambda)$$

$$= -\frac{\pi^{2}T^{2}}{6\kappa'(Q)} + u + \left[\int_{-Q}^{Q} dk \left(-2\cos k - \mu - 2u - B \right) \rho(k) + 2B \int_{-A}^{A} d\Lambda \sigma_{1}(\Lambda) \right]$$

$$-\frac{\pi^{2}T^{2}}{6\varepsilon'_{1}(A)} \left[\int_{-Q}^{Q} dk (a_{1}(\sin k - A) + a_{1}(\sin k + A)) \rho(k) - (a_{2}(\Lambda - A) + a_{2}(\Lambda + A)) \sigma_{1}(\Lambda) \right]$$

$$-\frac{\pi^{2}T^{2}}{6\kappa'(Q)} \left[\int_{-A}^{A} d\Lambda \cos Q(a_{1}(\sin Q - \Lambda) + a_{1}(\sin Q + \Lambda)) \right]$$

$$= -\frac{\pi^{2}T^{2}}{6\kappa'(Q)} + f_{0} - \frac{\pi^{2}T^{2}}{6\varepsilon'_{1}(A)} \left[\sigma_{1}(A) + \sigma_{1}(-A) + \int_{-A}^{A} d\Lambda (a_{2}(\Lambda - A) + a_{2}(\Lambda + A)) \sigma_{1}(\Lambda) \right]$$

$$-\frac{\pi^{2}T^{2}}{6\kappa'(Q)} \left[\rho(Q) + \rho(-Q) - \frac{1}{\pi} \right] + \frac{\pi^{2}T^{2}}{6\varepsilon'_{1}(A)} \int_{-A}^{A} d\Lambda (a_{2}(\Lambda - A) + a_{2}(\Lambda + A)) \sigma_{1}(\Lambda)$$

$$= f_{0} - \frac{\pi^{2}T^{2}}{6\kappa'(Q)} \left(\frac{1}{v_{0}} + \frac{1}{v_{0}} \right), \tag{A5}$$

where $f_0 = \int_{-Q}^{Q} dk \left(-2\cos k - \mu - 2u - B\right) \rho(k) + 2B \int_{-A}^{A} d\Lambda \sigma_1(\Lambda)$ is the background contribution from zero temperature. The form of the free energy serves as universal thermodynamics of the TLL in terms of spin and charge degrees of freedom. Notice that in the above calculation process, following integral identity was used

$$\begin{cases}
f_1 = f_1^{(0)} + K_{12} * f_2 \\
f_2 = f_2^{(0)} + K_{21} * f_1 + K_{22} * f_2 \\
g_1 = g_1^{(0)} + K_{21} * g_2
\end{cases}
\rightarrow \int f_1 g_1^{(0)} + \int f_2 g_2^{(0)} = \int g_1 f_1^{(0)} + \int g_2 f_2^{(0)}. \quad (A6)$$

$$g_2 = g_2^{(0)} + K_{12} * g_1 + K_{22} * g_2$$

In spin polarized band II, spin degree vanishes. The free energy in low temperature is simplified as $f=f_0-\frac{\pi T^2}{6}\frac{1}{v_c}$, specific heat $\frac{C_v}{T}=\frac{\pi}{3}\frac{1}{v_c}$ accordingly. While in phase V with charge half filled, the free energy is denoted as $f=f_0-\frac{\pi T^2}{6}\frac{1}{v_s}$ and specific heat $\frac{C_v}{T}=\frac{\pi}{3}\frac{1}{v_s}$.

B APPENDIX B: Free energy of phase III

In previous consideration, the effects from $k-\Lambda$ strings are ignored at low-temperature limit $T\ll B, \mu$. Meanwhile, one can infer from eqs. (15) and (16) that the leading orders of ε_n' and high Λ string with length n contributing to free energy are $\mathrm{e}^{\frac{2n\mu}{T}}$ and $\mathrm{e}^{-\frac{2nB}{T}}$, respectively, rendering these gapped terms omitted reasonably. In order to estimate those energy scales, in this appendix, we rigorously calculate the contributions to the thermodynamics from the lowest gapped $k-\Lambda$ strings ε_1' and from the real spin rapidity ε_1 . To make calculations less difficult, we choose area that ε_1 is strictly positive and make the two driving terms $\mathrm{e}^{\frac{2\mu}{T}}$, $\mathrm{e}^{-\frac{2B}{T}}$ commensurable. Here we treat the problem in the weak chemical potential region and high particle density regime, i.e. close to the quadruple critical point. Consequently, we are intend to discuss the case in phase III. On the basis of above limitations, for the phase III, the TBA equations in terms of length-1 ε_1 and ε_1' are rewritten as

$$\varepsilon_{1}(\Lambda) = 2B - 4 \operatorname{Re} \sqrt{1 - (\Lambda - iu)^{2}} + 4u + \sum_{m=1}^{\infty} A_{1m} * T \ln \left(1 + e^{-\frac{\varepsilon_{m}}{T}} \right) \\
-2J_{1}a_{1}(\Lambda) + 2J_{2} \left[\frac{\pi}{u} a_{1}^{2}(\Lambda) - \frac{4\pi^{2}}{u^{2}} \Lambda^{2} a_{1}^{3}(\Lambda) \right], \tag{B1}$$

$$\varepsilon_{1}'(\Lambda) = -2\mu - 2J_{1}a_{1}(\Lambda) + 2J_{2} \left[\frac{\pi}{u} a_{1}^{2}(\Lambda) - \frac{4\pi^{2}}{u^{2}} \Lambda^{2} a_{1}^{3}(\Lambda) \right],$$
(B2)

$$\kappa(k) = -2\cos k - C_1 2\sin^2 k + C_2, \tag{B3}$$

in which C_1, C_2 are the integral functions related to the gapped dressed energies ε_1 and ε_1'

$$C_1 = \int_0^\infty d\Lambda \left[\frac{\pi}{u} a_1^2(\Lambda) - \frac{4\pi^2}{u^2} \Lambda^2 a_1^3(\Lambda) \right] \left[T \ln(1 + e^{-\frac{\varepsilon_1'(\Lambda)}{T}}) - T \ln(1 + e^{-\frac{\varepsilon_1(\Lambda)}{T}}) \right] (B4)$$

$$C_2 = -\mu - 2u - B + \int_0^\infty d\Lambda 2a_1(\Lambda) \left[T \ln(1 + e^{-\frac{\varepsilon_1'(\Lambda)}{T}}) - T \ln(1 + e^{-\frac{\varepsilon_1(\Lambda)}{T}}) \right], \quad (B5)$$

and J_1, J_2 come from charge degree

$$J_{1} = \frac{T^{\frac{3}{2}}}{\sqrt{1+2C_{1}}}\Gamma(\frac{3}{2})\operatorname{Li}_{\frac{3}{2}}\left(-e^{\frac{2+C_{2}}{T}}\right) - \frac{T^{\frac{5}{2}}}{8(1+2C_{1})^{\frac{5}{2}}}\Gamma(\frac{5}{2})\operatorname{Li}_{\frac{5}{2}}\left(-e^{\frac{2+C_{2}}{T}}\right), \quad (B6)$$

$$J_2 = \frac{T^{\frac{5}{2}}}{3(1+2C_1)^{\frac{3}{2}}} \Gamma(\frac{5}{2}) \operatorname{Li}_{\frac{5}{2}} \left(-e^{\frac{2+C_2}{T}}\right). \tag{B7}$$

Above expressions are similar to previous eqs. (117)-(126), except that the contribution from $k - \Lambda$ string is taken into account.

In terms of the above formations of TBA equations within high density region, the Gibbs free energy per site is given by

$$f = -\mu - u - B - T \int_{-\infty}^{\infty} \frac{d\Lambda}{\pi} \operatorname{Re} \frac{1}{\sqrt{1 - (\Lambda - iu)^2}} \ln \left(1 + e^{-\frac{\varepsilon_1(\Lambda)}{T}} \right)$$
$$-T \ln \left(1 + e^{\frac{\kappa(0)}{T}} \right) + \frac{1}{\pi} \frac{T^{\frac{3}{2}}}{\sqrt{1 + 2C_1}} \Gamma(\frac{3}{2}) \operatorname{Li}_{\frac{3}{2}} \left(-e^{\frac{2 + C_2}{T}} \right)$$
$$+ \frac{1}{24\pi} \frac{T^{\frac{5}{2}} (1 + 8C_1)}{(1 + 2C_1)^{\frac{5}{2}}} \Gamma(\frac{5}{2}) \operatorname{Li}_{\frac{5}{2}} \left(-e^{\frac{2 + C_2}{T}} \right). \tag{B8}$$

In order to get $C_{1,2}$ or $J_{1,2}$, we should solve the coupled eqs. (B1)- (B3). We may ignore the convolution terms whose leading order is $1 + e^{-\frac{2B}{T}}$. After carefully analysing the terms related to the parameter Λ , the integral term $\ln(1 + e^{-\frac{\varepsilon_1(\Lambda)}{T}})$ is approximately equal to $e^{-\frac{\varepsilon_1(\Lambda)}{T}}$, and with expansions around $\Lambda = 0$ we arrive at,

$$e^{-\frac{\varepsilon_1(\Lambda)}{T}} \approx e^{-\frac{2B+\eta_0}{T}} e^{-\frac{\eta_1\Lambda^2}{T}} e^{\frac{g_\Lambda}{T}},$$
 (B9)

where we denote $g_{\Lambda} = 2J_1a_1(\Lambda) - \frac{2\pi}{u}J_2a_1^2(\Lambda) + \frac{8\pi^2}{u^2}J_2\Lambda^2a_1^3(\Lambda)$. Conducting similar manipulation to charge bound states and using eqs. (B4) and (B5) related with the integral ε_1 and ε_1' , we get the coefficients C_1 , C_2

$$C_1 = Te^{\frac{2\mu}{T}} \left[\frac{\pi}{u} t_2 - \frac{4\pi^2}{u^2} t_3 \right] - Te^{-\frac{2B+\eta_0}{T}} \left[\frac{\pi}{u} s_2 - \frac{4\pi^2}{u^2} s_3 \right], \tag{B10}$$

$$C_2 = -\mu - 2u - B + 2Tt_1 e^{\frac{2\mu}{T}} - 2Ts_1 e^{-\frac{2B+\eta_0}{T}},$$
 (B11)

in which

$$s_1(s_2, s_3) = \int_0^\infty d\Lambda a_1(\Lambda) (a_1^2(\Lambda), \Lambda^2 a_1^3(\Lambda)) e^{-\frac{\eta_1 \Lambda^2}{T}} e^{\frac{g_\Lambda}{T}},$$
 (B12)

$$t_1(t_2, t_3) = \int_0^\infty d\Lambda a_1(\Lambda)(a_1^2(\Lambda), \Lambda^2 a_1^3(\Lambda)) e^{\frac{g_\Lambda}{T}},$$
 (B13)

resulting from the subleading terms of ε_1 , ε'_1 . To this point, we note that eqs. (B1) and (B2) depend on the value of J_1 , J_2 , while eq. (B3) relies on C_1 , C_2 . Meanwhile, we observe that C_1 , C_2 are given by J_1 , J_2 , in turn J_1 and J_2 also contain C_1 and C_2 . Therefore, the remaining problem is to get the expressions for C_1 , C_2 and the entire story can be solved. By complicated and lengthy iterative procedures, the J_1 and J_2 can be obtained explicitly

$$J_{1} = \frac{1}{2}\pi^{\frac{1}{2}}T^{\frac{3}{2}}\tau_{1} + \frac{1}{2}\pi^{\frac{1}{2}}T^{\frac{5}{2}}f_{\frac{3}{2}}e^{-\frac{2B+\eta_{0}}{T}}\left(\frac{\pi}{u}s_{2}^{(0)} - \frac{4\pi^{2}}{u^{2}}s_{3}^{(0)}\right) - \frac{3}{32}\pi^{\frac{1}{2}}T^{\frac{5}{2}}\tau_{2}, \quad (B14)$$

$$J_2 = \frac{\pi^{\frac{1}{2}} T^{\frac{5}{2}}}{4} \tau_2, \tag{B15}$$

where
$$f_n = \operatorname{Li}_n\left(-e^{\frac{2-\mu-2u-B}{T}}\right)$$
, $s_2^{(0)} = \frac{1}{2\pi^{3/2}u}\left(a^{-\frac{1}{2}} - a^{-\frac{3}{2}}\right)$, $s_3^{(0)} = \frac{\pi^{-5/2}a^{-3/2}}{4}$, $a = \frac{\eta_1 u^2}{T}$,

erfc is complementary error function, and τ_1 , τ_2 are defined by

$$\tau_{1} = f_{\frac{3}{2}} + \left(1 + \frac{T^{\frac{1}{2}}f_{\frac{3}{2}}}{2\pi^{\frac{1}{2}}u} + \frac{3Tf_{\frac{3}{2}}^{2}}{16\pi u^{2}}\right) e^{\frac{2\mu}{T}}f_{\frac{1}{2}} - \left[e^{a}\operatorname{erfc}(\sqrt{a}) + \left(\frac{T^{\frac{1}{2}}f_{\frac{3}{2}}}{\pi^{\frac{3}{2}}u} + \frac{Tf_{\frac{3}{2}}^{2}}{2\pi^{2}u^{2}}\right) \frac{\pi^{\frac{1}{2}}}{a^{\frac{1}{2}}} - \left(\frac{2T^{\frac{1}{2}}f_{\frac{3}{2}}}{\pi^{\frac{3}{2}}u} + \frac{3Tf_{\frac{3}{2}}^{2}}{2\pi^{2}u^{2}}\right) \frac{\pi^{\frac{1}{2}}}{2a^{\frac{3}{2}}}\right] e^{-\frac{2B+\eta_{0}}{T}}f_{\frac{1}{2}},$$

$$\tau_{2} = f_{\frac{5}{2}} + e^{\frac{2\mu}{T}}f_{\frac{3}{2}} - e^{a}\operatorname{erfc}(\sqrt{a})e^{-\frac{2B+\eta_{0}}{T}}f_{\frac{3}{2}}.$$
(B16)

Substituting these results obtained here into the expression of free energy (B8), then the final solution (45) is finally obtained.

References

- [1] T. Pruschke, M. Jarrell and J. K. Freericks, Anomalous normal-state properties of high-Tc superconductors: intrinsic properties of strongly correlated electron systems?, Adv. Phys. 44, 187–210 (1995), doi:10.1080/00018739500101526.
- [2] E. Dagotto, Complexity in Strongly Correlated Electronic Systems, Science 309, 257–262 (2005), doi:10.1126/science.1107559.
- [3] Y. Yanase, T. Jujo, T. Nomura, H. Ikeda, T. Hotta, K. Yamada, Theory of superconductivity in strongly correlated electron systems, Phys. Rep. 387, 1–149 (2003), doi:10.1016/j.physrep.2003.07.002.
- [4] K. Miyake, New trend of superconductivity in strongly correlated electron systems, J. Phys.: Condens. Matter 19, 125201 (2007), doi:10.1088/0953-8984/19/12/125201.
- [5] N. F. Mott, Metal-Insulator Transition, Rev. Mod. Phys. 40, 677 (1968), doi:10.1103/RevModPhys.40.677.
- [6] H. J. Schulz, Correlation exponents and the metal-insulator transition in the one-dimensional Hubbard model, Phys. Rev. Lett. **64**, 2831 (1990), doi:10.1103/PhysRevLett.64.2831.
- [7] C. A. Stafford and A. J. Millis, Scaling theory of the Mott-Hubbard metal-insulator transition in one dimension, Phys. Rev. B 48, 1409 (1993), doi:10.1103/PhysRevB.48.1409.
- [8] R. Jördens, N. Strohmaier, K. Günter, H. Moritz and T. Esslinger, A Mott insulator of fermionic atoms in an optical lattice, Nature 455, 204–207 (2008), doi:10.1038/nature07244.
- [9] J. Kokalj and R. H. McKenzie, Thermodynamics of a Bad Metal-Mott Insulator Transition in the Presence of Frustration, Phys. Rev. Lett. 110, 206402 (2013), doi:10.1103/PhysRevLett.110.206402.
- [10] A. P. Ramirez, Colossal magnetoresistance, J. Phys.: Condens. Matter **9**, 8171 (1997), doi:10.1088/0953-8984/9/39/005.

[11] R. A. Hart, P. M. Duarte, T.-L. Yang, X. Liu, T. Paiva, E. Khatami, R. T. Scalettar, N. Trivedi, D. A. Huse and R. G. Hulet, Observation of antiferromagnetic correlations in the Hubbard model with ultracold atoms, Nature 519, 211–214 (2015), doi:10.1038/nature14223.

- [12] C. S. Chiu, G. Ji, A. Mazurenko, D. Greif, and M. Greiner, *Quantum State Engineering of a Hubbard System with Ultracold Fermions*, Phys. Rev. Lett. **120**, 243201 (2018), doi:10.1103/PhysRevLett.120.243201.
- [13] T. Giamarchi, A firmer grip on the Hubbard model, Nature 545, 414–415 (2017), doi:10.1038/545414a.
- [14] M. Boll, T. A. Hilker, G. Salomon, A. Omran, J. Nespolo, L. Pollet, I. Bloch and C. Gross, Spin-and density-resolved microscopy of antiferromagnetic correlations in Fermi-Hubbard chains, Science 353, 1257–1260 (2016), doi:10.1126/science.aag1635.
- [15] M. F. Parsons, A. Mazurenko, C. S. Chiu, G. Ji, D. Greif and M. Greiner, Site-resolved measurement of the spin-correlation function in the Fermi-Hubbard model, Science 353, 1253–1256 (2016), doi:10.1126/science.aag1430.
- [16] L.W. Cheuk, M.A. Nichols, K.R. Lawrence, M. Okan, H. Zhang, E. Khatami, N. Trivedi, T. Paiva, M. Rigol and M. W. Zwierlein, Observation of spatial charge and spin correlations in the 2D Fermi-Hubbard model, Science 353, 1260–1264 (2016), doi:10.1126/science.aag3349.
- [17] U. Schneider, L. Hackermüller, J. P. Ronzheimer, S. Will, S. Braun, T. Best, I. Bloch, E. Demler, S. Mandt, D. Rasch and A. Rosch, Fermionic transport and out-of-equilibrium dynamics in a homogeneous Hubbard model with ultracold atoms, Nat. Phys. 8, 213–218 (2012), doi:10.1038/nphys2205.
- [18] G. Salomon, J. Koepsell, J. Vijayan, T. A. Hilker, J. Nespolo, L. Pollet, I. Bloch and C. Gross, *Direct observation of incommensurate magnetism in Hubbard chains*, Nature **565**, 56–60 (2019), doi:10.1038/s41586-018-0778-7.
- [19] D. Mitra, P. T. Brown, E. Guardado-Sanchez, S. S. Kondov, T. Devakul, D. A. Huse, P. Schauß and W. S. Bakr, Quantum gas microscopy of an attractive Fermi-Hubbard system, Nat. Phys. 14, 173–177 (2018), doi:10.1038/nphys4297.
- [20] E. H. Lieb and F. Y. Wu, Absence of Mott Transition in an Exact Solution of the Short-Range, One-Band Model in One Dimension, Phys. Rev. Lett. 20, 1445 (1968).
- [21] M. Takahashi, One-Dimensional Hubbard Model at Finite Temperature, Prog. Theor. Phys. 47, 69–82 (1972), doi:10.1143/PTP.47.69.
- [22] F. H. L. Essler, H. Frahm, F. Göhmann, A. Klümper and V. E. Korepin, *The One-Dimensional Hubbard Model* (Cambridge University Press, Cambridge, 2005).
- [23] J. Koepsell, J. Vijayan, P. Sompet, F. Grusdt, T. A. Hilker, E. Demler, G. Salomon, I. Bloch and C. Gross, *Imaging magnetic polarons in the doped Fermi-Hubbard model*, Nature 572, 358–362 (2019), doi:10.1038/s41586-019-1463-1.
- [24] S. Scherg, T. Kohlert, P. Sala, F. Pollmann, B. H. Madhusudhana, I. Bloch and M. Aidelsburger, Observing non-ergodicity due to kinetic constraints in tilted Fermi-Hubbard chains, Nat. Commun. 12, 4490 (2021), doi:10.1038/s41467-021-24726-0.

[25] M. Gall, N. Wurz, J. Samland, C. F. Chan and M. Köhl, Competing magnetic orders in a bilayer Hubbard model with ultracold atoms, Nature 589, 40–43 (2021), doi:10.1038/s41586-020-03058-x.

- [26] J. Vijayan, P. Sompet, G. Salomon, J. Koepsell, S. Hirthe, A. Bohrdt, F. Grusdt, I. Bloch and C. Gross, Time-resolved observation of spin-charge deconfinement in fermionic Hubbard chains, Science 367, 186–189 (2020), doi:10.1126/science.aay2354.
- [27] J. E. Hirsch, Two-dimensional Hubbard model: Numerical simulation study, Phys. Rev. B **31**, 4403 (1985), doi:10.1103/PhysRevB.31.4403.
- [28] M. Jarrell, Hubbard model in infinite dimensions: A quantum Monte Carlo study, Phys. Rev. Lett. **69**, 168 (1992), doi:10.1103/PhysRevLett.69.168.
- [29] A. Georges and G. Kotliar, *Hubbard model in infinite dimensions*, Phys. Rev. B **45**, 6479 (1992), doi:10.1103/PhysRevB.45.6479.
- [30] S. Glocke, A. Klümper and J. Sirker, *Half-filled one-dimensional extended Hub-bard model: Phase diagram and thermodynamics*, Phys. Rev. B **76**, 155121 (2007), doi:10.1103/PhysRevB.76.155121.
- [31] L. De Leo, J.-S. Bernier, C. Kollath, A. Georges and V. W. Scarola, *Thermodynamics of the three-dimensional Hubbard model: Implications for cooling cold atomic gases in optical lattices*, Phys. Rev. A 83, 023606 (2011), doi:10.1103/PhysRevA.83.023606.
- [32] E. Ibarra-García-Padilla, R. Mukherjee, R. G. Hulet, K. R. A. Hazzard, T. Paiva, and R. T. Scalettar, Thermodynamics and magnetism in the two-dimensional to three-dimensional crossover of the Hubbard model, Phys. Rev. A 102, 033340 (2020), doi:10.1103/PhysRevA.102.033340.
- [33] A. Wietek, R. Rossi, F. Šimkovic, IV, M. Klett, P. Hansmann, M. Ferrero, E. M. Stoudenmire, T. Schäfer and A. Georges, Mott Insulating States with Competing Orders in the Triangular Lattice Hubbard Model, Phys. Rev. X 11, 041013 (2021), doi:10.1103/PhysRevX.11.041013.
- [34] H. Frahm and V. E. Korepin, Critical exponents for the one-dimensional Hubbard model, Phys. Rev. B 42, 10553 (1990), doi:10.1103/PhysRevB.42.10553.
- [35] H. Frahm and V. E. Korepin, Correlation functions of the one-dimensional Hubbard model in a magnetic field, Phys. Rev. B 43, 5653 (1991), doi:10.1103/PhysRevB.43.5653.
- [36] M. Qin, T. Schäfer, S. Andergassen, P. Corboz and E. Gull, The Hubbard Model: A Computational Perspective, Annu. Rev. Condens. Matter Phys. 13, 275–302 (2022), doi:10.1146/annurev-conmatphys-090921-033948.
- [37] A. J. Kim, F. Šimkovic IV., and E. Kozik, Spin and Charge Correlations across the Metal-to-Insulator Crossover in the Half-Filled 2D Hubbard Model, Phys. Rev. Lett. 124, 117602 (2020), doi:10.1103/PhysRevLett.124.117602.
- [38] E. Ilievski and J. De Nardis, *Ballistic transport in the one-dimensional Hubbard model: The hydrodynamic approach*, Phys. Rev. B **96**, 081118(R) (2017), doi:10.1103/PhysRevB.96.081118.

[39] E. Ilievski, J. De Nardis, M. Medenjak, and T. Prosen, Superdiffusion in One-Dimensional Quantum Lattice Models, Phys. Rev. Lett. 121, 230602 (2018), doi:10.1103/PhysRevLett.121.230602.

- [40] E. Guardado-Sanchez, A. Morningstar, B. M. Spar, P. T. Brown, D. A. Huse, and W. S. Bakr, Subdiffusion and Heat Transport in a Tilted Two-Dimensional Fermi-Hubbard System, Phys. Rev. X 10, 011042 (2020), doi:10.1103/PhysRevX.10.011042.
- [41] B. Bertini, F. Heidrich-Meisner, C. Karrasch, T. Prosen, R. Steinigeweg, and M. Žnidarič, Finite-temperature transport in one-dimensional quantum lattice models, Rev. Mod. Phys. 93, 025003 (2021), doi:10.1103/RevModPhys.93.025003.
- [42] M. Moeckel and S. Kehrein, Interaction Quench in the Hubbard Model, Phys. Rev. Lett. 100, 175702 (2008), doi:10.1103/PhysRevLett.100.175702.
- [43] M. Eckstein, M. Kollar, and P. Werner, Thermalization after an Interaction Quench in the Hubbard Model, Phys. Rev. Lett. 103, 056403 (2009), doi:10.1103/PhysRevLett.103.056403.
- [44] N. Schlünzen, J.-P. Joost, F. Heidrich-Meisner and M. Bonitz, Nonequilibrium dynamics in the one-dimensional Fermi-Hubbard model: Comparison of the nonequilibrium Green-functions approach and the density matrix renormalization group method, Phys. Rev. B 95, 165139 (2017), doi:10.1103/PhysRevB.95.165139.
- [45] L. Landau, On the theory of the Fermi liquid, Sov. Phys. JETP 8, 70 (1959).
- [46] G. Baym and C. Pethick, Landau Fermi-Liquid Theory: Concepts and Applications (John Wiley & Sons, 2008).
- [47] S.-i. Tomonaga, Remarks on Bloch's Method of Sound Waves applied to Many-Fermion Problems, Prog. Theor. Phys. 5, 544–569 (1950), doi:10.1143/ptp/5.4.544.
- [48] J. M. Luttinger, An Exactly Soluble Model of a Many Fermion System, J. Math. Phys. 4, 1154–1162 (1963), doi:10.1063/1.1704046.
- [49] F. D. M. Haldane, 'Luttinger liquid theory' of one-dimensional quantum fluids. I. Properties of the Luttinger model and their extension to the general 1D interacting spinless Fermi gas, J. Phys. C: Solid State Phys. 14, 2585 (1981), doi:10.1088/0022-3719/14/19/010.
- [50] S. Scopa, P. Calabrese and L. Piroli, Generalized hydrodynamics of the repulsive spin-¹/₂ Fermi gas, Phys. Rev. B **106**, 134314 (2022), doi:10.1103/PhysRevB.106.134314.
- [51] T. Lorenz, M. Hofmann, M. Grüninger, A. Freimuth, G. S. Uhrig, M. Dumm and M. Dressel, Evidence for spin-charge separation in quasi-one-dimensional organic conductors, Nature 418, 614–617 (2002), doi:10.1038/nature00913.
- [52] E. Demler, C. Nayak, H.-Y. Kee, Y. B. Kim, and T. Senthil, Fractionalization patterns in strongly correlated electron systems: Spin-charge separation and beyond, Phys. Rev. B 65, 155103 (2002), doi:10.1103/PhysRevB.65.155103.
- [53] C. Kollath, U. Schollwöck and W. Zwerger, Spin-Charge Separation in Cold Fermi Gases: A Real Time Analysis, Phys. Rev. Lett. **95**, 176401 (2005), doi:10.1103/PhysRevLett.95.176401.

[54] Y. Jompol, C. J. B. Ford, J. P. Griffiths, I. Farrer, G. A. C. Jones, D. Anderson, D. A. Ritchie, T. W. Silk and A. J. Schofield, *Probing Spin-Charge Separation in a Tomonaga-Luttinger Liquid*, Science 325, 597–601 (2009), doi:10.1126/science.1171769.

- [55] T. L. Schmidt, A. Imambekov and L. I. Glazman, Spin-charge separation in onedimensional fermion systems beyond Luttinger liquid theory, Phys. Rev. B 82, 245104 (2010), doi:10.1103/PhysRevB.82.245104.
- [56] Y. Ma, H. C. Diaz, J. Avila, C. Chen, V. Kalappattil, R. Das, M. H. Phan, T. Čadež, J. M. P. Carmelo, M. C. Asensio and M. Batzill Angle resolved photoemission spectroscopy reveals spin charge separation in metallic MoSe₂ grain boundary, Nat. Commun. 8, 14231 (2017), doi:10.1038/ncomms14231.
- [57] F. He, Y.- Z. Jiang, H.-Q. Lin, R. G. Hulet, H. Pu, and X.-W. Guan, Emergence and Disruption of Spin-Charge Separation in One-Dimensional Repulsive Fermions, Phys. Rev. Lett. 125, 190401 (2020), doi:10.1103/PhysRevLett.125.190401.
- [58] R. Senaratne, D. Cavazos-Cavazos, S. Wang, F. He, Y.-T. Chang, A. Kafle, H. Pu, X.-W. Guan and R. G. Hulet, Spin-charge separation in a onedimensional Fermi gas with tunable interactions, Science 376, 1305–1308 (2022), doi:10.1126/science.abn1719.
- [59] A. Recati, P. O. Fedichev, W. Zwerger, and P. Zoller, Spin-Charge Separation in Ultracold Quantum Gases, Phys. Rev. Lett. 90, 020401 (2003), doi:10.1103/PhysRevLett.90.020401.
- [60] J. Voit, Charge-spin separation and the spectral properties of Luttinger liquids, J. Phys.: Condens. Matter 5, 8305 (1993), doi:10.1088/0953-8984/5/44/020.
- [61] C. Kim, A. Y. Matsuura, Z.-X. Shen, N. Motoyama, H. Eisaki, S. Uchida, T. To-hyama and S. Maekawa, Observation of Spin-Charge Separation in One-Dimensional SrCuO₂, Phys. Rev. Lett. 77, 4054 (1996), doi:10.1103/PhysRevLett.77.4054.
- [62] O. M. Auslaender, H. Steinberg, A. Yacoby, Y. Tserkovnyak, B. I. Halperin, K. W. Baldwin, L. N. Pfeiffer, and K. W. West, Spin-Charge Separation and Localization in One Dimension, Science 308, 88–92 (2005), doi:10.1126/science.1107821.
- [63] B. J. Kim, H. Koh, E. Rotenberg, S.-J. Oh, H. Eisaki, N. Motoyama, S. Uchida, T. Tohyama, S. Maekawa, Z.-X. Shen and C. Kim. Distinct spinon and holon dispersions in photoemission spectral functions from one-dimensional SrCuO₂, Nat. Phys., 2, 397–401 (2006), doi:10.1038/nphys316.
- [64] T. Veness and F. H. L. Essler, Mobile impurity approach to the optical conductivity in the Hubbard chain, Phys. Rev. B **93**, 205101 (2016), doi:10.1103/PhysRevB.93.205101.
- [65] V. V. Cheianov and M. B. Zvonarev, Nonunitary Spin-Charge Separation in a One-Dimensional Fermion Gas, Phys. Rev. Lett. 92, 176401 (2004), doi:10.1103/PhysRevLett.92.176401.
- [66] G. A. Fiete and L. Balents, Green's Function for Magnetically Incoherent Interacting Electrons in One Dimension, Phys. Rev. Lett. 93, 226401 (2004), doi:10.1103/PhysRevLett.93.226401.

[67] G. A. Fiete, Colloquium: The spin-incoherent Luttinger liquid, Rev. Mod. Phys. 79, 801 (2007), doi:10.1103/RevModPhys.79.801.

- [68] G. A. Fiete, J. Qian, Y. Tserkovnyak, and B. I. Halperin, Theory of momentum resolved tunneling into a short quantum wire, Phys. Rev. B 72, 045315 (2005), doi:10.1103/PhysRevB.72.045315.
- [69] G. A. Fiete, K. Le Hur, and L. Balents, Transport in a spin-incoherent Luttinger liquid, Phys. Rev. B 72, 125416 (2005), doi:10.1103/PhysRevB.72.125416.
- [70] W. K. Hew, K. J. Thomas, M. Pepper, I. Farrer, D. Anderson, G. A. C. Jones, and D. A. Ritchie, Spin-Incoherent Transport in Quantum Wires, Phys. Rev. Lett. 101, 036801 (2008), doi:10.1103/PhysRevLett.101.036801.
- [71] V. Meden, Nonuniversality of the one-particle Green's function of a Luttinger liquid, Phys. Rev. B **60**, 4571 (1999), doi:10.1103/PhysRevB.60.4571.
- [72] T. Giamarchi, Quantum Physics in One Dimension (Clarendon Press, 2003).
- [73] E. Miranda, *Introduction to bosonization*, Braz. J. Phys. **33**, 3–35 (2003), doi:10.1590/S0103-97332003000100002.
- [74] D. Cavazos-Cavazos, R. Senaratne, A. Kafle and R. G. Hulet, Realization of a spin-incoherent Luttinger liquid, https://arxiv.org/abs/2210.06306.
- [75] T.Giamarchi, Umklapp process and resistivity in one-dimensional fermion systems, Phys. Rev. B 44, 2905 (1991), doi:10.1103/PhysRevB.44.2905.
- [76] J. Hubbard, *Electron correlations in narrow energy bands*, Proc. R. Soc. Lond. A **276**, 238–257 (1963), doi:10.1098/rspa.1963.0204.
- [77] W. F. Brinkman and T. M. Rice, Application of Gutzwiller's Variational Method to the Metal-Insulator Transition, Phys. Rev. B 2, 4302 (1970), doi:10.1103/PhysRevB.2.4302.
- [78] X. J. Han, Y. Liu, Z. Y. Liu, X. Li, J. Chen, H. J. Liao, Z. Y. Xie, B. Normand and T. Xiang, Charge dynamics of the antiferromagnetically ordered Mott insulator, New J. Phys. 18, 103004 (2016), doi:10.1088/1367-2630/18/10/103004.
- [79] A. Luther and V. J. Emery, *Backward Scattering in the One-Dimensional Electron Gas*, Phys. Rev. Lett. **33**, 589 (1974), doi:10.1103/PhysRevLett.33.589.
- [80] J.Voit, Dynamical correlation functions of one-dimensional superconductors and Peierls and Mott insulators, Eur. Phys. J. B 5, 505–519 (1998), doi:10.1007/s100510050472.
- [81] D. Orgad, Spectral functions for the tomonaga-luttinger and luther-emery liquids, Philos. Mag. B 81, 377–398 (2001), doi:10.1080/13642810108226410.
- [82] B. Sciolla, A. Tokuno, S. Uchino, P. Barmettler, T. Giamarchi, and C. Kollath, Competition of spin and charge excitations in the one-dimensional Hubbard model, Phys. Rev. A 88, 063629 (2013), doi:10.1103/PhysRevA.88.063629.
- [83] T. Paiva, R. Scalettar, M. Randeria, and N. Trivedi, Fermions in 2D Optical Lattices: Temperature and Entropy Scales for Observing Antiferromagnetism and Superfluidity, Phys. Rev. Lett. 104, 066406 (2010), doi:10.1103/PhysRevLett.104.066406.

[84] E. V. Gorelik, D. Rost, T. Paiva, R. Scalettar, A. Klümper, and N. Blümer, Universal probes for antiferromagnetic correlations and entropy in cold fermions on optical lattices, Phys. Rev. A 85, 061602(R) (2012), doi:10.1103/PhysRevA.85.061602.

- [85] F. Werner, O. Parcollet, A. Georges, and S. R. Hassan, *Interaction-Induced Adiabatic Cooling and Antiferromagnetism of Cold Fermions in Optical Lattices*, Phys. Rev. Lett. **95**, 056401 (2005), doi:10.1103/PhysRevLett.95.056401.
- [86] A.-M. Daré, L. Raymond, G. Albinet, and A.-M. S. Tremblay, Interaction-induced adiabatic cooling for antiferromagnetism in optical lattices, Phys. Rev. B 76, 064402 (2007), doi:10.1103/PhysRevB.76.064402.
- [87] T.Deguchi, F. H. L. Essler, F. Göhmann, A. Klümper, V. E. Korepin and K. Kusakabe, *Thermodynamics and excitations of the one-dimensional Hubbard model*, Phys. Rep. **331**, 197–281 (2000), doi:10.1016/S0370-1573(00)00010-7.
- [88] C. N. Yang and C. P. Yang, Thermodynamics of a One-Dimensional System of Bosons with Repulsive Delta-Function Interaction, J. Math. Phys. 10, 1115 (1969), doi:10.1063/1.1664947.
- [89] A. Klümper and R. Z. Bariev, Exact thermodynamics of the Hubbard chain: free energy and correlation lengths, Nucl. Phys. B 458, 623–639 (1996), doi:10.1016/0550-3213(95)00560-9.
- [90] M. T. Batchelor, X.-W. Guan, N. Oelkers and Z. Tsuboi, Integrable models and quantum spin ladders: comparison between theory and experiment for the strong coupling ladder compounds, Adv. Phys., 56, 465–543 (2007), doi:10.1080/00018730701265383.
- [91] J. Carmelo, P. Horsch, P. A. Bares, and A. A. Ovchinnikov, Renormalized pseudoparticle description of the one-dimensional Hubbard model thermodynamics, Phys. Rev. B 44, 9967 (1991), doi:10.1103/PhysRevB.44.9967.
- [92] F. H. L. Essler and V. E. Korepin, Scattering matrix and excitation spectrum of the Hubbard model, Phys. Rev. Lett. **72**, 908 (1994), doi:10.1103/PhysRevLett.72.908.
- [93] A. E. Feiguin and F. Heidrich-Meisner, *Pairing states of a polarized Fermi gas trapped in a one-dimensional optical lattice*, Phys. Rev. B **76**, 220508(R) (2007), doi:10.1103/PhysRevB.76.220508;
 - A. Lüscher, R. M. Noack and A. M. Läuchli, Fulde-Ferrell-Larkin-Ovchinnikov state in the one-dimensional attractive Hubbard model and its fingerprint in spatial noise correlations, Phys. Rev. A 78, 013637 (2008), doi:10.1103/PhysRevA.78.013637;
 - M. Rizzi, M. Polini, M. A. Cazalilla, M. R. Bakhtiari, M. P. Tosi and R. Fazio, Fulde-Ferrell-Larkin-Ovchinnikov pairing in one-dimensional optical lattices, Phys. Rev. B 77, 245105 (2008), doi:10.1103/PhysRevB.77.245105;
 - M. Tezuka and M. Ueda, *Density-Matrix Renormalization Group Study of Trapped Imbalanced Fermi Condensates*, Phys. Rev. Lett. **100**, 110403 (2008), doi:10.1103/PhysRevLett.100.110403;
 - M. Tezuka and M. Ueda, Ground states and dynamics of population-imbalanced Fermi condensates in one dimension, New J. Phys. **12**, 055029 (2010), doi:10.1088/1367-2630/12/5/055029.
- [94] K. Penc, F. Mila and H. Shiba, Spectral Function of the 1D Hubbard Model in the $U \to +\infty$ Limit, Phys. Rev. Lett. **75**, 894 (1995), doi:10.1103/PhysRevLett.75.894.

[95] V. Ya. Krivnov and A. A. Ovchinnikov, One-dimensional Fermi gas with attraction between electrons, Zh. Eksp. Teor. Fiz. 67, 1568–1581 (1974).

- [96] F. Woynarovich, Low-energy excited states in a Hubbard chain with on-site attraction, J. Phys. C: Solid State Phys. 16, 6593 (1983), doi:10.1088/0022-3719/16/34/009.
- [97] N. M. Bogoliubov and V. E. Korepin, Formation of Cooper pairs in the Hubbard model, Mod. Phys. Lett. B 1, 349 (1988); Correlation functions of the one-dimensional Hubbard model, Theor. Math. Phys., 82, 231-243 (1990), doi:10.1007/BF01029216.
- [98] F. Woynarovich and K. Penc, Novel magnetic properties of the Hubbard chain with an attractive interaction, Z. Physik B - Condensed Matter 85, 269-280 (1991), doi:10.1007/BF01313229.
- [99] F. H. L. Essler and V. E. Korepin, SU (2)× SU (2)-invariant scattering matrix of the Hubbard model, Nucl. Phys. B **426**, 505–533 (1994), doi:10.1016/0550-3213(94)90019-1.
- [100] P. D. Sacramento, Thermodynamics of the attractive Hubbard chain, J. Phys.: Condens. Matter 7, 143 (1995), doi:10.1088/0953-8984/7/1/013.
- [101] S. Cheng, Y.-C. Yu, M. T. Batchelor and X.-W. Guan, Fulde-Ferrell-Larkin-Ovchinnikov correlation and free fluids in the one-dimensional attractive Hubbard model, Phys. Rev. B 97, 121111(R) (2018), doi:10.1103/PhysRevB.97.121111.
- [102] S. Cheng, Y.-Z. Jiang, Y.-C. Yu, M. T. Batchelor and X.-W. Guan, Asymptotic correlation functions and FFLO signature for the one-dimensional attractive Hubbard model, Nucl. Phys. B **929**, 353–376 (2018), doi:10.1016/j.nuclphysb.2018.02.016.
- [103] S. Cheng, Y.-C. Yu, M. T. Batchelor and X.-W. Guan, Universal thermodynamics of the one-dimensional attractive Hubbard model, Phys. Rev. B 97, 125145 (2018), doi:10.1103/PhysRevB.97.125145.
- [104] S. R. White, D. J. Scalapino, R. L. Sugar, E. Y. Loh, J. E. Gubernatis and R. T. Scalettar, Numerical study of the two-dimensional Hubbard model, Phys. Rev. B 40, 506 (1989), doi:10.1103/PhysRevB.40.506.
- [105] M. Caffarel and W. Krauth, Exact diagonalization approach to correlated fermions in infinite dimensions: Mott transition and superconductivity, Phys. Rev. Lett. 72, 1545 (1994), doi:10.1103/PhysRevLett.72.1545.
- [106] Y. Wang, I. Esterlis, T. Shi, J. I. Cirac, and E. Demler, Zero-temperature phases of the two-dimensional Hubbard-Holstein model: A non-Gaussian exact diagonalization study, Phys. Rev. Research 2, 043258 (2020), doi:10.1103/PhysRevResearch.2.043258.
- [107] I. Timrov, N. Marzari, and M. Cococcioni, Self-consistent Hubbard parameters from density-functional perturbation theory in the ultrasoft and projector-augmented wave formulations, Phys. Rev. B 103, 045141 (2021), doi:10.1103/PhysRevB.103.045141.
- [108] D. Sénéchal, D. Perez and M. Pioro-Ladrière, Spectral Weight of the Hubbard Model through Cluster Perturbation Theory, Phys. Rev. Lett. 84, 522 (2000), doi:10.1103/PhysRevLett.84.522.

[109] A. A. Ovchinnikov, Excitation spectrum of an antiferromagnetic Heisenberg chain, Sov. Phys. JETP 29, (1969).

- [110] A. Nocera, N. D. Patel, J. Fernandez-Baca, E. Dagotto, and G. Alvarez, Magnetic excitation spectra of strongly correlated quasi-one-dimensional systems: Heisenberg versus Hubbard-like behavior, Phys. Rev. B 94, 205145 (2016), doi:10.1103/PhysRevB.94.205145.
- [111] J. Mölter, T. Barthel, U Schollwöck and V. Alba, Bound states and entanglement in the excited states of quantum spin chains, J. Stat. Mech. 2014, P10029 (2014), doi:10.1088/1742-5468/2014/10/P10029.
- [112] Z. Wang, J. Wu, W. Yang, A. K. Bera, D. Kamenskyi, A. T. M. N. Islam, S. Xu, J. M. Law, B. Lake, C. Wu and A. Loidl, Experimental observation of Bethe strings Nature 554, 219–223 (2018), doi:10.1038/nature25466.
- [113] N. Kawakami, T. Usuki and A. Okiji, Thermodynamic properties of the one-dimensional Hubbard model, Phys. Lett. A 137, 287–290 (1989), doi:10.1016/0375-9601(89)90247-8.
- [114] T. Usuki, N. Kawakami and A. Okiji, Thermodynamic Quantities of the One-Dimensional Hubbard Model at Finite Temperatures, J. Phys. Soc. Jpn. 59, 1357– 1365 (1990), doi:10.1143/JPSJ.59.1357.
- [115] M. Takahashi, Low-Temperature Specific-Heat of One-Dimensional Hubbard Model, Prog. Theor. Phys. 52, 103–114 (1974), doi:10.1143/PTP.52.103.
- [116] K. G. Wilson, The renormalization group: Critical phenomena and the Kondo problem, Rev. Mod. Phys. 47, 773 (1975), doi:10.1103/RevModPhys.47.773.
- [117] X.-W. Guan, X.-G. Yin, A. Foerster, M. T. Batchelor, C.-H. Lee, and H.-Q. Lin, Wilson Ratio of Fermi Gases in One Dimension, Phys. Rev. Lett. 111, 130401 (2013), doi:10.1103/PhysRevLett.111.130401.
- [118] Y.-C. Yu, Y.-Y. Chen, H.-Q. Lin, R. A. Römer, and X.-W. Guan, *Dimensionless ratios: Characteristics of quantum liquids and their phase transitions*, Phys. Rev. B **94**, 195129 (2016), doi:10.1103/PhysRevB.94.195129.
- [119] R. Boehler and J. Ramakrishnan, Experimental results on the pressure dependence of the Grüneisen parameter: A review, J. Geophys. Res.: Solid Earth 85, 6996–7002 (1980), doi:10.1029/JB085iB12p06996.
- [120] R. Küchler, N. Oeschler, P. Gegenwart, T. Cichorek, K. Neumaier, O. Tegus, C. Geibel, J. A. Mydosh, F. Steglich, L. Zhu, and Q. Si, Divergence of the Grüneisen Ratio at Quantum Critical Points in Heavy Fermion Metals, Phys. Rev. Lett. 91, 066405 (2003), doi:10.1103/PhysRevLett.91.066405.
- [121] E. Grüneisen, Über die thermische Ausdehnung und die spezifische Wärme der Metalle, Ann. Phys., **331**, 211–216 (1908), doi:10.1002/andp.19083310611.
- [122] Y.-C Yu, S. Zhang, and X.-W. Guan, Grüneisen parameters: Origin, identity, and quantum refrigeration, Phys. Rev. Research 2, 043066 (2020), doi:10.1103/PhysRevResearch.2.043066.

[123] X.-W. Guan, M. T. Batchelor, and C. Lee, Fermi gases in one dimension: From Bethe ansatz to experiments, Rev. Mod. Phys. 85, 1633 (2013), doi:10.1103/RevModPhys.85.1633.

- [124] S. Sachdev, Quantum Phase Transitions (Cambridge University Press, 2011).
- [125] K. R. A. Hazzard and E. J. Mueller, *Techniques to measure quantum criticality in cold atoms*, Phys. Rev. A **84**, 013604 (2011), doi:10.1103/PhysRevA.84.013604.
- [126] T. Fukui and N. Kawakami, Haldane's fractional exclusion statistics for multicomponent systems, Phys. Rev. B 51, 5239 (1995), doi:10.1103/PhysRevB.51.5239.
- [127] C. Vitoriano and M. D. Coutinho-Filho, Fractional Statistics and Quantum Scaling Properties of the Hubbard Chain with Bond-Charge Interaction, Phys. Rev. Lett. 102, 146404 (2009), doi:10.1103/PhysRevLett.102.146404.
- [128] X. B. Zhang, Y. Y. Chen, L. X. Liu, Y. J. Deng, X.-W Guan, Interaction-induced particle-hole symmetry breaking and fractional exclusion statistics, Natl. Sci. Rev. (2022), doi:10.1093/nsr/nwac027.
- [129] M. A. Continentino, Quantum scaling in many-body systems, Phys. Rep. 239, 179–213 (1994), doi:10.1016/0370-1573(94)90112-0.
- [130] M. A. Continentino, G. M. Japiassu, and A. Troper, Critical approach to the coherence transition in Kondo lattices, Phys. Rev. B 39, 9734 (1989), doi:10.1103/PhysRevB.39.9734.
- [131] M. A. Continentino, Quantum critical point in heavy fermions, Braz. J. Phys. 35, 197 (2005), doi:10.1590/S0103-97332005000100018.
- [132] J.-J. Luo, H. Pu and X.-W. Guan, Spin-incoherent liquid and interaction-driven criticality in the one-dimensional Hubbard model, Phys. Rev. B 107, L201103 (2023), doi:10.1103/PhysRevB.107.L201103.
- [133] N. Mohankumar, Two new series for the Fermi-Dirac integral, Comput. Phys. Commun. 176, 665–669 (2007), doi:10.1016/j.cpc.2007.03.002.
- [134] V. L. Campo, Jr., K. Capelle, C. Hooley, J. Quintanilla, and V. W. Scarola, Thermal versus quantum fluctuations of optical-lattice fermions, Phys. Rev. A 85, 033644 (2012), doi:10.1103/PhysRevA.85.033644.
- [135] E. G. C. P. van Loon, M. Rösner, G. Schönhoff, M. I. Katsnelson and T. O. Wehling, Competing Coulomb and electron-phonon interactions in NbS₂, npj Quant. Mater. 3, 32 (2018), doi:10.1038/s41535-018-0105-4.
- [136] S. Tan, Energetics of a strongly correlated Fermi gas, Ann. Phys. 323, 2952–2970 (2008), doi:10.1016/j.aop.2008.03.004;
 S. Tan, Generalized virial theorem and pressure relation for a strongly correlated Fermi gas, Ann. Phys. 323, 2987–2990 (2008), doi:10.1016/j.aop.2008.03.003;
 S. Tan, Large momentum part of a strongly correlated Fermi gas, Ann. Phys. 323, 2971–2986 (2008), doi:10.1016/j.aop.2008.03.005.
- [137] S. Zhang and A. J. Leggett, Universal properties of the ultracold Fermi gas, Phys. Rev. A 79, 023601 (2009), doi:10.1103/PhysRevA.79.023601.

[138] E. Braaten and L. Platter, Universal relations for the strongly-interacting Fermi gas, Laser Phys. 19, 550–553 (2009), doi:10.1134/S1054660X09040033.

- [139] J. T. Stewart, J. P. Gaebler, T. E. Drake and D. S. Jin, Verification of Universal Relations in a Strongly Interacting Fermi Gas, Phys. Rev. Lett. 104, 235301 (2010), doi:10.1103/PhysRevLett.104.235301.
- [140] Z. Yu, J. H. Thywissen and S. Zhang, Universal Relations for a Fermi Gas Close to a p-Wave Interaction Resonance, Phys. Rev. Lett. 115, 135304 (2015), doi:10.1103/PhysRevLett.115.135304.
- [141] S. M. Yoshida and M. Ueda, Universal High-Momentum Asymptote and Thermodynamic Relations in a Spinless Fermi Gas with a Resonant p-Wave Interaction, Phys. Rev. Lett. 115, 135303 (2015), doi:10.1103/PhysRevLett.115.135303.
- [142] X. Cui, Universal one-dimensional atomic gases near odd-wave resonance, Phys. Rev. A 94, 043636 (2016), doi:10.1103/PhysRevA.94.043636.
- [143] Y.-Y. Chen, Y.-Z. Jiang, X.-W. Guan and Q. Zhou, Critical behaviours of contact near phase transitions, Nat. Commun. 5, 5140 (2014), doi:10.1038/ncomms6140.
- [144] T. Giamarchi, *Mott transition in one dimension*, Physica B: Condens. Matter **230**, 975–980 (1997), doi:10.1016/S0921-4526(96)00768-5.