Learning to Stabilize High-dimensional Unknown Systems Using Lyapunov-guided Exploration

Songyuan Zhang SZHANG21@MIT.EDU and **Chuchu Fan** CHUCHU@MIT.EDU

Department of Aeronautics and Astronautics, Massachusetts Institute of Technology, Cambridge, MA, USA

Editors: A. Abate, K. Margellos, A. Papachristodoulou

Abstract

Designing stabilizing controllers is a fundamental challenge in autonomous systems, particularly for high-dimensional, nonlinear systems that can hardly be accurately modeled with differential equations. The Lyapunov theory offers a solution for stabilizing control systems, still, current methods relying on Lyapunov functions require access to complete dynamics or samples of system executions throughout the entire state space. Consequently, they are impractical for high-dimensional systems. This paper introduces a novel framework, LYapunov-Guided Exploration (LYGE), for learning stabilizing controllers tailored to high-dimensional, unknown systems. LYGE employs Lyapunov theory to iteratively guide the search for samples during exploration while simultaneously learning the local system dynamics, control policy, and Lyapunov functions. We demonstrate its scalability on highly complex systems, including a high-fidelity F-16 jet model featuring a 16D state space and a 4D input space. Experiments indicate that, compared to prior works in reinforcement learning, imitation learning, and neural certificates, LYGE reduces the distance to the goal by 50% while requiring only 5% to 32% of the samples. Furthermore, we demonstrate that our algorithm can be extended to learn controllers guided by other certificate functions for unknown systems.

Keywords: Lyapunov-guided Exploration, High-dimensional Unknown Systems, Machine Learning

1. Introduction

Designing stabilizing controllers for high-dimensional systems with potentially unknown dynamics is essential in autonomous systems, where Lyapunov-based control design plays a significant role (Parrilo, 2000). In recent years, methods have been proposed to automatically construct Lyapunov functions and control Lyapunov functions (CLFs) for systems of varying complexity, encompassing both optimization and learning-based methods (Giesl and Hafstein, 2015; Dawson et al., 2022a). However, existing methods encounter two major challenges: *scalability*, *i.e.*, applicability to high-dimensional systems, and *model transparency*, *i.e.*, the necessity of knowing the system dynamics.

Traditional optimization-based control design involves finding controllers and Lyapunov functions by solving a sequence of semi-definite programming (SDP) problems (Parrilo, 2000; Majumdar et al., 2013; Ahmadi and Majumdar, 2016). However, scalability to high-dimensional systems is hindered by the exponential growth of the number of decision variables with system dimension (Lofberg, 2009) and numerical problems (Permenter and Parrilo, 2018), including strict feasibility and numerical reliability issues. Although recent advancements have produced scalable SDP solvers (Yurtsever et al., 2021), they depend on assumptions such as the sparsity of the decision matrix. Neural network (NN)-based representations of Lyapunov functions have gained popularity (Chang et al., 2019; Han et al., 2020; Chang and Gao, 2021; Dawson et al., 2022b) and can to some extent alleviate dimensionality limitations when finding a CLF. However, due to their reliance on state-space sampling, learning techniques still face exponential growth in sample complexity for high-dimensional systems.

^{1.} Project website: https://mit-realm.github.io/lyge-website/. The appendix can be found on the project website.

Additionally, most optimization-based and learning-based methods require system dynamics to be known as ordinary differential equations (ODEs), limiting their applicability and practicality for real-world systems. For instance, the F-16 fighter jet model (Heidlauf et al., 2018) investigated in this paper is represented as a combination of look-up tables, block diagrams, and C programs. Accurately describing the complex behavior of the system using an ODE is highly challenging. For systems with unknown dynamics, previous works have attempted to first use system identification, (e.g., learn the ODE model with NNs), then find a controller with a CLF (Dai et al., 2021; Zhou et al., 2022). However, using a single NN to fit the dynamics of the entire state space of a high-dimensional system requires a vast number of training samples to cover the entire state space, and these surrogate NN models can exhibit substantial prediction errors in sparsely sampled regions of the state-action space.

Our work is motivated by the fact that for high-dimensional systems, collecting data across the entire state space is both infeasible and unnecessary, as only a small subset of the state space is reachable for the agent starting from a set of initial conditions. Therefore, obtaining a model for the entire state space is excessive (Kamalapurkar et al., 2016). Instead, we learn a model valid only in the reachable subset of the state space and update the controller according to guidance, e.g., the learned CLF, to continuously expand the subset towards the goal. Constructing such a subset is non-trivial, so we assume access to some imperfect and potentially unstable demonstrations as initial guidance for reachable states. Starting from these demonstrations, our objective is to update the controller, guide exploration of necessary regions in the state space, and ultimately stabilize the system at the goal.

To achieve this, we propose a novel framework, LYapunov-Guided Exploration (LYGE), to jointly learn the system dynamics in the reachable subset, a controller, and a CLF to guide the exploration of the controller in high-dimensional unknown systems. We iteratively learn the dynamics in the reachable states using past experience, update the CLF and the controller, and perform exploration to expand the subset toward the goal. Upon convergence, we obtain a stabilizing controller for the high-dimensional unknown system. The main **contributions** of the paper are:

1) We propose a novel framework, LYGE, to learn stabilizing controllers for high-dimensional unknown systems. Guided by a learned CLF, LYGE explores only the *useful* subset, thus addressing the scalability and model transparency problems; 2) We show that the proposed algorithm learns a stabilizing controller; 3) We conduct experiments on benchmarks including Inverted Pendulum, Cart Pole, Cart II Pole (Brockman et al., 2016), Neural Lander (Shi et al., 2019), and the F-16 model (Heidlauf et al., 2018) with two tasks. Our results show that our learned controller outperforms other reinforcement learning (RL), imitation learning (IL), and neural-certificate-based algorithms in terms of stabilizing the systems while reducing the number of samples by 68% to 95%.

2. Related Work

Control Lyapunov Functions. Our work builds on the widely used Lyapunov theory for designing stabilizing controllers. Classical CLF-based controllers primarily rely on hand-crafted CLFs (Choi et al., 2020; Castaneda et al., 2021) or Sum-of-Squares (SoS)-based SDPs (Parrilo, 2000; Majumdar et al., 2013; Ahmadi and Majumdar, 2016; Long et al., 2023). However, these approaches require known dynamics and struggle to generalize to high-dimensional systems due to the exponential growth of decision variables and numerical issues (Lofberg, 2009; Permenter and Parrilo, 2018). To alleviate these limitations, recent work uses NN to learn Lyapunov functions (Richards et al., 2018; Abate et al., 2020, 2021; Gaby et al., 2021) and stabilizing controllers (Chang et al., 2019; Mehrjou et al., 2021; Dawson et al., 2022b; Farsi et al., 2022; Zhang et al., 2023; Wang et al., 2023; Min et al.,

2023). Most of these works sample states in the entire state space and apply supervised learning to enforce the CLF conditions. They either assume knowledge of the dynamics or attempt to fit the entire state space's dynamics (Dai et al., 2021; Zhou et al., 2022), making it difficult to generalize to high-dimensional real-world scenarios where the number of required samples grows exponentially with the dimensions. In contrast, our algorithm can handle unknown dynamics and does not suffer from the curse of dimensionality caused by randomly sampling states in the entire state space.

Reinforcement Learning (RL) and Optimal Control. RL and optimal control have demonstrated strong capabilities on problems without knowledge of the dynamics, particularly in hybrid systems (Schulman et al., 2015, 2017; Rosolia and Borrelli, 2019; So and Fan, 2023). However, they struggle to provide results of the closed-loop system's stability. Additionally, hand-crafted reward functions and sample inefficiency impede the generalization of RL algorithms to complex environments. Recent works in the learning for control domain aim to solve this problem by incorporating certificate functions into the RL process (Berkenkamp et al., 2017; Chow et al., 2018; Cheng et al., 2019; Han et al., 2020; Chang and Gao, 2021; Zhao et al., 2021; Qin et al., 2021). Nevertheless, they suffer from limitations such as handcrafted certificates (Berkenkamp et al., 2017) and balancing CLF-related losses with RL losses (Han et al., 2020; Chang and Gao, 2021). Unlike these approaches, our algorithm learns the CLF from scratch without prior knowledge of the dynamics or CLF candidates and provides a structured way to design loss functions rather than relying on reward functions. Furthermore, we can demonstrate the stability of the closed-loop system using the learned CLF.

Imitation Learning (IL). IL is another common tool for such problems. However, classical IL algorithms like behavioral cloning (BC) (Pomerleau, 1991; Bain and Sammut, 1995; Schaal, 1999; Ross et al., 2011), inverse reinforcement learning (IRL) (Abbeel and Ng, 2004; Ramachandran and Amir, 2007; Ziebart et al., 2008), and adversarial learning (Ho and Ermon, 2016; Finn et al., 2016; Fu et al., 2018) primarily focus on recovering the exact policy of the demonstrations, which may result in poor performance when given imperfect demonstrations. A recent line of work on learning from suboptimal demonstrations offers a possible route to learn a policy that outperforms the demonstrations. However, they either require various types of manual supervision, such as rankings (Brown et al., 2019; Zhang et al., 2021), weights of demonstrations (Wu et al., 2019; Cao and Sadigh, 2021), or have additional requirements on the environments (Brown et al., 2020; Chen et al., 2021), demonstrations (Tangkaratt et al., 2020, 2021), or the training process (Novoseller et al., 2020). Moreover, none of them can provide results about the stability of the learned policy. Another line of work learns certificates from demonstrations (Ravanbakhsh and Sankaranarayanan, 2019; Robey et al., 2020; Chou et al., 2020; Boffi et al., 2021), but they need additional assumptions such as known dynamics, perfect demonstrations, or the ability to query the demonstrator. In contrast, we leverage the CLF as natural guidance for the exploration process and do not require additional supervision or assumptions about the demonstrations or the environment to learn a stabilizing policy.

3. Problem Setting and Preliminaries

We consider a discrete-time unknown dynamical system

$$x(t+1) = h(x(t), u(t)),$$
 (1)

where $x(t) \in \mathcal{X} \subseteq \mathbb{R}^{n_x}$ represents the state at time step t, $u(t) \in \mathcal{U} \subseteq \mathbb{R}^{n_u}$ denotes the control input at time step t, and $h: \mathcal{X} \times \mathcal{U} \to \mathcal{X}$ is the *unknown* dynamics. We assume the state space \mathcal{X} to be

compact and h is Lipschitz continuous in both (x,u) with constant $L_h>0$ following Berkenkamp et al. (2017). Our objective is to find a control policy $u(\cdot)=\pi(x(\cdot))$, where $\pi:\mathcal{X}\to\mathcal{U}$, such that from initial states $x(0)\in\mathcal{X}_0$, under the policy π , the closed-loop system asymptotically stabilizes at a goal $x_{\mathrm{goal}}\in\mathcal{X}$. In other words, $\forall x(t)$ starting from $x(0)\in\mathcal{X}_0$ and satisfying Equation (1) with $x(t)=\pi(x(t))$, we have $\lim_{t\to\infty}\|x(t)-x_{\mathrm{goal}}\|=0$.

We assume that we are given a set of N_{D^0} demonstration transitions $\mathcal{D}^0 = \{(x_i(t), u_i(t), x_i(t+1))\}_{i=1}^{N_{D^0}}$ generated by a demonstrator policy π_d starting from states $x_i(0) \in \mathcal{X}_0$. In contrast to the assumption of stabilizing demonstrators in classical IL works (Ho and Ermon, 2016), our demonstrations may not be generated by a stabilizing controller.

Lyapunov theory is widely used to prove the stability of control systems, and CLFs offer further guidance for controller synthesis by defining a set of stabilizing control inputs at a given point in the state space. Following Grüne et al. (2017), we provide the definition of CLF for discrete system (1).

Definition 1 Consider the system (1) and a goal point x_{goal} , and let $\mathcal{G} \subseteq \mathcal{X}$ be a subset of the state space such that $x_{goal} \in \mathcal{G}$. A function $V : \mathcal{G} \to \mathbb{R}$ is called a CLF on \mathcal{G} if there exists functions $\underline{\alpha}, \bar{\alpha} \in \mathcal{K}_{\infty}^2$ and a constant $\lambda \in (0,1)$ such that the following hold:

$$\underline{\alpha}(\|x - x_{\text{goal}}\|) \le V(x) \le \bar{\alpha}(\|x - x_{\text{goal}}\|) \tag{2a}$$

$$\inf_{u \in \mathcal{U}} V\left(h(x, u)\right) \le \lambda V(x) \tag{2b}$$

The set of input $\mathcal{K}(x) = \{u \in \mathcal{U} \mid V\left(h(x,u)\right) \leq \lambda V(x)\}$ is called *stablizing control inputs*. It is a standard result that if \mathcal{G} is forward invariant³ and the goal point $x_{\text{goal}} \in \mathcal{G} \subseteq \mathcal{X}$, then starting from initial set $\mathcal{X}_0 \subseteq \mathcal{G}$, any control input $u \in \mathcal{K}$ will make the closed-loop system asymptotically stable at x_{goal} (Grüne et al., 2017). The details are provided at Appendix A.

4. LYGE Algorithm

Notation: Let τ be the current iteration step in our algorithm. A *dataset* \mathcal{D}^{τ} is a set of $N_{D^{\tau}}$ transitions collected by the current iteration step. Recall that \mathcal{D}^0 is the set of given demonstrations. Let $\mathcal{D}^{\tau}_x \subset \mathcal{X}$ be the projection of \mathcal{D}^{τ} on the first state component of \mathcal{D}^{τ} defined as $\mathcal{D}^{\tau}_x = \{x \mid (x, \cdot, \cdot) \in \mathcal{D}^{\tau}\}$. A *trusted tunnel* \mathcal{H}^{τ} is defined as the set of states at most $\gamma > 0$ distance away from the dataset \mathcal{D}^{τ}_x , i.e., $\mathcal{H}^{\tau} = \{x \mid \exists x_i \in \mathcal{D}^{\tau}_x, \|x - x_i\| \leq \gamma\}$.

We first outline our algorithm LYapunov-Guided Exploration (LYGE), which learns to stabilize high-dimensional unknown systems, then provide a step-by-step explanation (see Appendix B for detailed theoretical analysis). Given a dataset of imperfect demonstrations \mathcal{D}^0 (which may not contain x_{goal}), we firstly employ IL to learn an initial controller π_{init} (which may be an unstable controller). Then, during each iteration τ , we learn a CLF V_{θ}^{τ} and the corresponding controller π_{ϕ}^{τ} using samples from \mathcal{D}_{x}^{τ} , and use the learned controller π_{ϕ}^{τ} to generate closed-loop trajectories as additional data added to \mathcal{D}^{τ} to obtain $\mathcal{D}^{\tau+1}$. At each iteration, the learned CLF V_{θ}^{τ} ensures that the newly collected trajectories get closer to x_{goal} , as each V_{θ}^{τ} is designed to reach the global minimum at x_{goal} . In this way, the trusted tunnel \mathcal{H}^{τ} grows and includes states closer and closer to x_{goal} with

^{2.} A function $\alpha:[0,+\infty)\to[0,+\infty)$ is said to be class- \mathcal{K}_∞ if α is continuous, strictly increasing with $\alpha(0)=0$, and $\lim_{s\to +\infty}\alpha(s)=+\infty$.

^{3.} A set \mathcal{G} is forward invariant if $x(0) \in \mathcal{G} \implies x(t) \in \mathcal{G}$ for all t > 0.

more iterations. Upon convergence, LYGE returns a stabilizing controller π^* that can be trusted within the converged trusted tunnel \mathcal{H}^* , where \mathcal{H}^* contains all trajectories starting from \mathcal{X}_0 .

Learning from Demonstrations: At iteration 0, our approach starts with learning an initial policy from imperfect and potentially unstable demonstrations \mathcal{D}^0 . We use existing IL methods (e.g., BC (Bain and Sammut, 1995)) to learn the initial policy $\pi_{\text{init}}(\cdot)$. Since the IL algorithms directly recover the behavior of the demonstrations, the initial policy could lead to unstable behaviors.

Learning Local Dynamics: At iteration τ , we learn a discrete NN approximation of the dynamics $\hat{h}_{\psi}^{\tau}(x,u): \mathcal{X} \times \mathcal{U} \to \mathcal{X}$ parameterized by ψ using the transition dataset \mathcal{D}^{τ} . We train \hat{h}_{ψ}^{τ} by minimizing the mean square error loss from transitions sampled from the dataset \mathcal{D}^{τ} using Adam (Kingma and Ba, 2014). Let $\omega > 0$ be the maximum error of the learned dynamics on the training data: $\|\hat{h}_{\psi}^{\tau}(x_i(t), u_i(t)) - x_i(t+1)\| \leq \omega$ for all $(x_i(t), u_i(t), x_i(t+1)) \in \mathcal{D}^{\tau}$.

Learning CLF and Controller: After learning the local dynamics, we jointly learn the CLF and the control policy. Let the learned CLF in τ -th iteration be $V_{\theta}^{\tau}(x) = x^{\top}S^{\top}Sx + p_{\mathrm{NN}}(x)^{\top}p_{\mathrm{NN}}(x)$, where $S \in \mathbb{R}^{n_x \times n_x}$ is a matrix of parameters, $p_{\mathrm{NN}} : \mathbb{R}^{n_x} \to \mathbb{R}^{n_x}$ denotes an NN, and θ encompasses all parameters including S and the ones in p_{NN} . Clearly, $V_{\theta}^{\tau}(x)$ is positive by construction. The first term in V_{θ}^{τ} models a quadratic function, which is commonly used to construct Lyapunov functions for linear systems. Here we use it to introduce a quadratic prior to the learned CLF. The second term models the CLF's non-quadratic residue. We also parameterize the controller with an NN, i.e., $\pi_{\phi}^{\tau} : \mathcal{X} \to \mathcal{U}$ with parameters ϕ . The learned controller aims to direct system trajectories toward the goal, guided by the learned CLF. Additionally, since the learned dynamics \hat{h}_{ψ}^{τ} may be invalid outside the trusted tunnel \mathcal{H}^{τ} , π_{ϕ}^{τ} should not drive the system too far from \mathcal{H}^{τ} within the simulation horizon. This can be achieved by penalizing the distance of the control inputs in consecutive iterations. Overall, V_{θ}^{τ} and π_{ϕ}^{τ} can be synthesized by solving the following optimization problem:

$$\min_{\phi} \qquad \mathbb{E}_{x \in \mathcal{H}^{\tau}} \| \pi_{\phi}^{\tau}(x) - \pi_{\phi}^{\tau - 1}(x) \| \tag{3a}$$

s.t.
$$V_{\theta}^{\tau}(x_{\text{goal}}) = 0, \quad V_{\theta}^{\tau}(x) > 0, \quad \forall x \in \mathcal{X} \setminus x_{\text{goal}}$$
 (3b)

$$V_{\theta}^{\tau} \left(\hat{h}_{\psi}^{\tau}(x, \pi_{\phi}^{\tau}(x)) \right) \le \lambda V_{\theta}^{\tau}(x), \quad \forall x \in \mathcal{H}^{\tau}$$
 (3c)

where $\lambda \in (0,1)$. We approximate the solution of problem (3) by self-supervised learning with loss $\mathcal{L}^{\tau} = \mathcal{L}_{\text{CLF}}^{\tau} + \eta_{\text{ctrl}} \mathcal{L}_{\text{ctrl}}^{\tau}$, where $\mathcal{L}_{\text{CLF}}^{\tau}$ and $\mathcal{L}_{\text{ctrl}}^{\tau}$ correspond to the constraints and the objective of Problem (3), respectively, $\eta_{\text{ctrl}} > 0$ is a hyper-parameter that balances the weights of two losses, and

$$\mathcal{L}_{\text{CLF}}^{\tau} = V_{\theta}^{\tau}(x_{\text{goal}})^{2} + \frac{1}{N} \sum_{x \in \mathcal{X} \setminus x_{\text{goal}}} \left[\nu - V_{\theta}^{\tau}(x) \right]^{+} + \frac{\eta_{\text{pos}}}{N} \sum_{x \in \mathcal{D}_{x}^{\tau}} \left[\epsilon + V_{\theta}^{\tau} \left(\hat{h}_{\psi}^{\tau}(x, \pi_{\phi}^{\tau}(x)) \right) - \lambda V_{\theta}^{\tau}(x) \right]^{+}$$

$$(4)$$

$$\mathcal{L}_{\text{ctrl}}^{\tau} = \frac{1}{N} \sum_{x \in \mathcal{D}_{\tau}^{\tau}} \| \pi_{\phi}^{\tau}(x) - \pi_{\phi}^{\tau - 1}(x) \|^{2}, \tag{5}$$

where $[\cdot]^+ = \max(\cdot,0)$, $\eta_{\mathrm{pos}} > 0$ is a hyper-parameter that balances each term in the loss, and $\epsilon > 0$ is a hyper-parameter that ensures that the learned CLF V_{θ}^{τ} satisfies condition (2b) even if the learned dynamics \hat{h}_{ψ}^{τ} has errors (Studied in Section 5.4). In practice, it is hard to enforce $V_{\theta}^{\tau}(x_{\mathrm{goal}})$ to be exactly 0 using gradient-based methods. Therefore, in loss (4) and (5), we instead train the NNs to make $V_{\theta}^{\tau}(x_{\mathrm{goal}}) < \nu$, and $V_{\theta}^{\tau}(x) \ge \nu$, for all $x \in \mathcal{X} \setminus x_{\mathrm{goal}}$, where ν is a small positive number.

Exploration: After learning \hat{h}_{ψ}^{τ} , V_{θ}^{τ} , and π_{ϕ}^{τ} in the τ -th iteration, we use the current controller π_{ϕ}^{τ} starting from $x_0 \in \mathcal{H}^{\tau}$ to collect N_D more transitions $\Delta \mathcal{D}^{\tau} = \{(x_i(t), \pi_{\phi}^{\tau}(x_i(t)), x_i(t+1))\}_{i=1}^{N_D}$ and

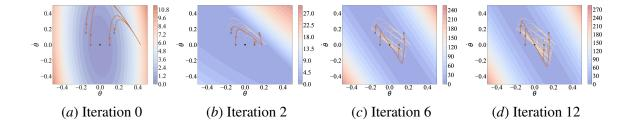


Figure 1: Trajectories generated by LYGE in different iterations in inverted pendulum environment. The counters show the learned CLF. The orange trajectories are generated by the learned controller in the current iteration. The light orange dots are the demonstrations generated in previous iterations, which also indicate the trusted tunnel \mathcal{H} . The black dot is the goal.

augment the dataset $\mathcal{D}^{\tau+1} = \mathcal{D}^{\tau} \cup \Delta \mathcal{D}^{\tau}$. During the exploration, the controller drives the system to states with lower CLF values. Consequently, by collecting more trajectories with the learned policy π_{ϕ}^{τ} , we expand the trusted tunnel \mathcal{H}^{τ} to states with lower CLF values. As the global minimum of the CLF is at x_{goal} , the system trajectories used to construct the trusted tunnel keep getting closer to the goal in each iteration. The detailed algorithm and the convergence result are provided in Appendix B.

We illustrate the LYGE process in an inverted pendulum environment in Figure 1. In Figure 1(a), since the demonstrations are imperfect, our initial controller π_{init} cannot reach the goal. Figure 1(b) and Figure 1(c) demonstrate that after several iterations, the trusted tunnel \mathcal{H}^{τ} (the region around the light orange dots \mathcal{D}_x^{τ}) is expanded towards the goal, and the closed-loop system progressively approaches the goal. Upon convergence (Figure 1(d)), our controller stabilizes the system at the goal.

5. Experiments

We conduct experiments in six environments including Inverted Pendulum, Cart Pole, Cart II Pole, Neural Lander (Shi et al., 2019), and the F-16 jet (Heidlauf et al., 2018) with two tasks: ground collision avoidance (GCA) and tracking. To simulate the imperfect demonstrations, We collect imperfect and potentially unstable demonstrations for each environment using nominal controllers such as LQR (Kwakernaak and Sivan, 1969) for Inverted Pendulum, PID (Bennett, 1996) for Neural Lander and the F-16, and RL controllers for Cart Pole and Cart II Pole. In the first four environments, we collect 20 trajectories as demonstrations, and in the two F-16 environments, we collect 40 trajectories. We aim to answer the following questions in the experiments: 1) How does LYGE compare with other algorithms for the case of stabilizing the system at goal? 2) What is the sampling efficiency of LYGE as compared to other baseline methods? 3) Can LYGE be used for systems with high dimensions? We provide additional implementation details and more results in Appendix C.

5.1. Baselines

We compare LYGE with the most relevant works in our problem setting including RL algorithm PPO (Schulman et al., 2017), standard IL algorithm AIRL (Fu et al., 2018), and algorithms of IL from suboptimal demonstrations D-REX (Brown et al., 2020) and SSRR (Chen et al., 2021). For PPO, we hand-craft reward functions following standard practices in reward function design (Brockman et al.,

2016) for stabilization problems. For AIRL, D-REX, and SSRR, we let them learn directly from the demonstrations. For a fair comparison, we initialize all the algorithms with the BC policy. Compared with these baselines, our algorithm has one additional assumption that we know the desired goal point. However, we believe that the comparison is still fair because we do not need the reward function or optimal demonstrations. While LYGE needs more information than D-REX and SSRR, the performance increment from LYGE is large enough that it is worth the additional information.

We also design two other baselines, namely, CLF-sparse and CLF-dense, to show the efficacy of the Lyapunov-guided exploration compared with learning the dynamics model from random samples (Dai et al., 2021; Zhou et al., 2022). These methods require the stronger assumption of being able to sample from arbitrary states in the state space, which is unrealistic when performing experiments outside of simulations. For both algorithms, we follow the same training process as LYGE, but instead of collecting samples of transitions by applying Lyapunov-guided exploration, we directly sample states and actions from the entire state-action space to obtain the training set of the dynamics. We note that CLF-sparse uses the same number of samples as LYGE, while CLF-dense uses the same number of samples as the RL and IL algorithms, which is much more than LYGE (see Table 1).

5.2. Environments

Inverted Pendulum: Inverted Pendulum (Inv Pendulum) is a standard benchmark for testing control algorithms. To simulate imperfect demonstrations, the demonstration data is collected by an LQR controller with noise that leads to oscillation of the pendulum around a point away from the goal.

Cart Pole and Cart II Pole: Both environments are standard RL benchmarks introduced in Open AI Gym (Brockman et al., 2016)⁴. We collect demonstrations using an RL policy that has not fully converged, which makes the cart pole oscillate at a location away from the goal.

Neural Lander: Neural lander (Shi et al., 2019) is a widely used benchmark for systems with unknown disturbances. The state space has 6 dimensions including the 3-dimensional position and the 3-dimensional velocity, with 3-dimensional linear acceleration as the control input. The goal is to stabilize the neural lander at a user-defined point near the ground. The dynamics are modeled by a neural network trained to approximate the aerodynamics ground effect, which is highly nonlinear and unknown. We use a PID controller to collect demonstrations, which makes the neural lander oscillate and cannot reach the goal point because of the strong ground effect.

F-16: The F-16 model (Heidlauf et al., 2018; Djeumou et al., 2021) is a high-fidelity fixed-wing fighter model, with 16D state space and 4D control inputs. The dynamics are complex and cannot be described as ODEs. Instead, the authors of the F-16 model provide many lookup tables to describe the dynamics. We solve the two tasks discussed in the original papers: ground collision avoidance (GCA) and waypoint tracking. In GCA, the F-16 starts at an initial condition with the head pointing at the ground. The goal is to pull up the aircraft as soon as possible, avoid colliding with the ground, and fly at a height between 800 ft and 1200 ft. In the tracking task, the goal of the aircraft is to reach a user-defined waypoint. The original model provides PID controllers. However, the original PID controller cannot pull up the aircraft early enough or cannot track the waypoint precisely.

5.3. Results and Discussions

We train each algorithm in each environment 5 times with different random seeds and test the converged controllers 20 times each. In Figure 2 we show the distance to the goal w.r.t. the

^{4.} Original names are InvertedPendulum and InvertedDoublePendulum in Mujoco environments

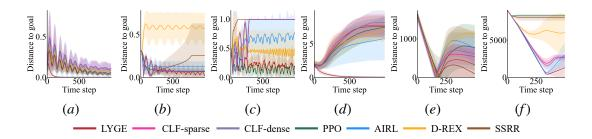


Figure 2: The distance to the goal w.r.t. time step of LYGE and the baselines: (a) Inv Pendulum; (b) Cart Pole; (c) Cart II Pole; (d) Neural Lander; (e) F-16 GCA; (f) F-16 Tracking. The solid lines show the mean distance while the shaded regions show the standard deviation. Note that the curve corresponding to CLF-sparse almost overlaps with the curve corresponding to CLF-dense and so, the curve for CLF-sparse might not be visible in some of the plots.

simulation time steps. Note that we consider the goal height in the F-16 GCA environment and the goal position in the F-16 Tracking environment. We can observe that LYGE achieves comparable or better results in terms of stabilizing the systems in all environments, especially in high-dimensional complex systems like Neural Lander and F-16. In Neural Lander, none of the baselines can reach the goal as they prioritize flying at a higher altitude to avoid collisions. In F-16 environments, the baselines either pull up the aircraft too late or have large tracking errors. LYGE however, can finish these tasks perfectly.

Specifically, compared with PPO, LYGE achieves comparable results in simpler environments like Cart Pole and Cart II Pole, and behaves much better in complex environments like Neural Lander and F-16. This is due to the fact that PPO is a policy gradient method that approximates the solution of the Bellman equation, but getting an accurate approximation is hard for high-dimensional systems. In PPO the reward function can only describe "where the goal is", but our learned CLF can explicitly tell the system "how to reach the goal". Compared with AIRL, which learns the same policy as the demonstrations and cannot make improvements, LYGE learns a policy that is much better than the demonstrations. Compared with ranking-guided algorithms D-REX and SSRR, LYGE behaves better because ranking guidances provide less information than our CLF guidance, and are not designed to explicitly encode the objective of reaching the goal. Compared with CLF-sparse and CLF-dense, LYGE outperforms them because Lyapunov-guided exploration provides a more effective way to sample in the state space to learn the dynamics rather than random sampling. Although CLF-dense uses many more samples than CLF-sparse and LYGE its performance does not significantly improve. This shows that naïvely increasing the number of samples without guidance does little to improve the accuracy of the learned dynamics in high-dimensional spaces.

In Table 1, we show the number of samples used in the training. It is shown that LYGE needs 68% to 95% fewer samples than other algorithms. This indicates that our Lyapunov-guided exploration explores only the necessary regions in the state space and thus improving the sample efficiency.

5.4. Ablation Studies

We first show the influence of the optimality of the demonstrations. We use the Inverted Pendulum environment and collect demonstrations with different levels of optimality by varying the distance

_	rable 1. Trumber of samples (k) used for truming in different environments.						
	Algorithm	Inv Pendulum	Cart Pole	Cart II Pole	Neural Lander	F-16 GCA	F-16 Tracking
	LYGE	160	160	480	240	480	560
	Baselines	2000	500	5000	5000	2000	10000

Table 1: Number of samples (k) used for training in different environments.

2000 G 1500 I 1250 I 1400 1600 1800 Reward of Demonstrations	120000 10000000 100000 100000 100000 100000 100000 100000 100000 1000000 1000000 100000 100000 100000 100000 100000 100000 100000 100000 100000 100000 10	1000 750 250 0 250 0 2 10g(ε)	1000 800 800 200 200 -2 0 2	1000 750 500 250 0 250 10g(η _{ctrl})
(a)	<i>(b)</i>	(c)	(<i>d</i>)	(<i>e</i>)
	LYGE — PPO	AIRL	D-REX —	SSRR

Figure 3: Ablation studies. (a) The converged reward w.r.t. demonstration rewards. (b) The number of samples used before LYGE converges w.r.t. demonstration rewards. (c) The converged reward w.r.t. ϵ . (d) The converged reward w.r.t. λ . (e) The converged reward w.r.t. $\eta_{\rm ctrl}$.

between the actual goal state and the target state of the demonstrator controller. For each optimality level, we train each algorithm 3 times with different random seeds and test each converged controller 20 times. We omit the experiments on CLF-sparse and CLF-dense since their performances are not related to the demonstrations. The results are shown in Figure 3(a). We observe that LYGE outperforms other algorithms with demonstrations at different levels of optimality. In addition, we do not observe a significant performance drop of LYGE as the demonstrations become worse. This is because the quality of the demonstrations only influences the convergence speed of LYGE, instead of the controller. PPO's behavior is also consistent since the reward function remains unchanged, but it consistently performs worse than LYGE. IL algorithms, however, have a significant performance drop as the demonstrations get worse because they all depend on the quality of the demonstrations.

The quality of the demonstrations can also influence the convergence speed of LYGE. In the Inv Pendulum environment, we define the algorithm converges when the reward is larger than 1980. We plot the number of samples used for convergence w.r.t. the reward of demonstrations in Figure 3(b). It is shown that the better the given demonstrations, the fewer samples LYGE needs for convergence.

We also do ablations to investigate the influence of the hyperparameter ϵ . We test LYGE in the Cart Pole environment and change ϵ from 0.01 to 100. The results are shown in Figure 3(c), which demonstrates that LYGE works well when ϵ is large enough to satisfy the condition introduced in Theorem 7 in Appendix B, and small enough that it does not make the training very hard.

The λ in Equation (4) is another hyperparameter that controls the convergence rate of the learned policy. We test LYGE in the Cart Pole environment and change λ from 0.01 to 100. The results are shown in Figure 3(d), demonstrating that LYGE works well with λ in some range. If λ is too small, the convergence rate is too small and the system cannot be stabilized within the simulation time steps. If λ is too large, loss (4) becomes too hard to converge, so the controller cannot stabilize the system.

During training, $\eta_{\rm ctrl}$ controls the expansion of the trusted tunnel. We do ablations for $\eta_{\rm ctrl}$ in the Cart Pole environment and change $\eta_{\rm ctrl}$ from 10 to 10^5 . The results are shown in Figure 3(e), which suggests that LYGE can work well when the value of $\eta_{\rm ctrl}$ is within a certain range. If $\eta_{\rm ctrl}$ is too small, the system leaves the trusted tunnel too early instead of smoothly expanding the trusted tunnel. If $\eta_{\rm ctrl}$ is too large, exploration is strongly discouraged and the trusted tunnel expands too slowly.

6. Extensions

Our framework is general since it can be directly applied to learn controllers guided by other certificates in environments with unknown dynamics. For example, Control Contraction Metrics (CCMs) are differential analogs of Lyapunov functions (proving stability in the tangent state space). A metric is called CCM if it satisfies a list of conditions, and a valid CCM can guarantee the convergence of tracking controllers. The similarity between CCM and CLF suggests that tracking controllers can also be learned with a similar framework. We change the learning CLF part to learning CCM algorithms (Sun et al., 2021; Chou et al., 2021), and use the same framework

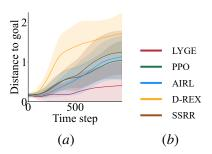


Figure 4: The tracking error w.r.t. time step in Dubins car path tracking environment.

to learn the local dynamics, a tracking controller, and a CCM to guide the exploration of the tracking controller. We test this modification in a Dubins car path tracking environment. As shown in Figure 4, our algorithm outperforms the baselines. We explain the details in Appendix E.

7. Conclusion

We propose a general learning framework, LYGE, for learning stabilizing controllers in high-dimensional environments with unknown dynamics. LYGE iteratively fits the local dynamics to form a trusted tunnel, and learns a control policy with a CLF to guide the exploration and expand the trusted tunnel toward the goal. Upon convergence, the controller stabilizes the closed-loop system at the goal point. We provide experimental results to demonstrate that LYGE performs comparably or better than the baseline RL, IL, and neural certificate methods. We also demonstrate that the same framework can be applied to learn other certificates in environments with unknown dynamics.

Our framework has a few **limitations**: we require a set of demonstrations for initialization in high-dimensional systems, although they can be potentially imperfect. Without them, LYGE may take a long time to expand the trusted tunnel to the goal. In addition, we need Lipschitz assumptions for the dynamics to derive the theoretical results. If the dynamics do not satisfy the Lipschitz assumptions, the learned CLF might be invalid even inside the trusted tunnel. Moreover, although we observe the convergence of the loss terms in training on all our case studies, it is hard to guarantee that the loss always converges on any system. Finally, if we desire a fully validated Lyapunov function, we need to employ formal verification tools, and we provide a detailed discussion in Appendix D.

Acknowledgments

This work was partly supported by the National Science Foundation (NSF) CAREER Award #CCF-2238030 and the MIT-DSTA program. Any opinions, findings, and conclusions or recommendations expressed in this publication are those of the authors and don't necessarily reflect the views of the sponsors.

References

- Alessandro Abate, Daniele Ahmed, Mirco Giacobbe, and Andrea Peruffo. Formal synthesis of lyapunov neural networks. *IEEE Control Systems Letters*, 5(3):773–778, 2020.
- Alessandro Abate, Daniele Ahmed, Alec Edwards, Mirco Giacobbe, and Andrea Peruffo. Fossil: a software tool for the formal synthesis of lyapunov functions and barrier certificates using neural networks. In *Proceedings of the 24th International Conference on Hybrid Systems: Computation and Control*, pages 1–11, 2021.
- Pieter Abbeel and Andrew Y Ng. Apprenticeship learning via inverse reinforcement learning. In *Proceedings of the twenty-first international conference on Machine learning*, page 1, 2004.
- Amir Ali Ahmadi and Anirudha Majumdar. Some applications of polynomial optimization in operations research and real-time decision making. *Optimization Letters*, 10(4):709–729, 2016.
- Michael Bain and Claude Sammut. A framework for behavioural cloning. In *Machine Intelligence* 15, pages 103–129, 1995.
- Stuart Bennett. A brief history of automatic control. *IEEE Control Systems Magazine*, 16(3):17–25, 1996.
- Felix Berkenkamp, Matteo Turchetta, Angela Schoellig, and Andreas Krause. Safe model-based reinforcement learning with stability guarantees. *Advances in neural information processing systems*, 30, 2017.
- Ruxandra Bobiti and Mircea Lazar. Automated-sampling-based stability verification and doa estimation for nonlinear systems. *IEEE Transactions on Automatic Control*, 63(11):3659–3674, 2018.
- Nicholas Boffi, Stephen Tu, Nikolai Matni, Jean-Jacques Slotine, and Vikas Sindhwani. Learning stability certificates from data. In *Conference on Robot Learning*, pages 1341–1350. PMLR, 2021.
- Greg Brockman, Vicki Cheung, Ludwig Pettersson, Jonas Schneider, John Schulman, Jie Tang, and Wojciech Zaremba. Openai gym, 2016.
- Daniel Brown, Wonjoon Goo, Prabhat Nagarajan, and Scott Niekum. Extrapolating beyond suboptimal demonstrations via inverse reinforcement learning from observations. In *International conference on machine learning*, pages 783–792. PMLR, 2019.
- Daniel S Brown, Wonjoon Goo, and Scott Niekum. Better-than-demonstrator imitation learning via automatically-ranked demonstrations. In *Conference on robot learning*, pages 330–359. PMLR, 2020.

- Zhangjie Cao and Dorsa Sadigh. Learning from imperfect demonstrations from agents with varying dynamics. *IEEE Robotics and Automation Letters*, 6(3):5231–5238, 2021.
- Fernando Castaneda, Jason J Choi, Bike Zhang, Claire J Tomlin, and Koushil Sreenath. Gaussian process-based min-norm stabilizing controller for control-affine systems with uncertain input effects and dynamics. In *2021 American Control Conference (ACC)*, pages 3683–3690. IEEE, 2021.
- Ya-Chien Chang and Sicun Gao. Stabilizing neural control using self-learned almost lyapunov critics. In 2021 IEEE International Conference on Robotics and Automation (ICRA), pages 1803–1809. IEEE, 2021.
- Ya-Chien Chang, Nima Roohi, and Sicun Gao. Neural lyapunov control. *Advances in neural information processing systems*, 32, 2019.
- Letian Chen, Rohan Paleja, and Matthew Gombolay. Learning from suboptimal demonstration via self-supervised reward regression. In *Conference on Robot Learning*, pages 1262–1277. PMLR, 2021.
- Richard Cheng, Gábor Orosz, Richard M Murray, and Joel W Burdick. End-to-end safe reinforcement learning through barrier functions for safety-critical continuous control tasks. In *Proceedings of the AAAI Conference on Artificial Intelligence*, volume 33, pages 3387–3395, 2019.
- Jason Choi, Fernando Castañeda, Claire J Tomlin, and Koushil Sreenath. Reinforcement learning for safety-critical control under model uncertainty, using control lyapunov functions and control barrier functions. In *Robotics: Science and Systems (RSS)*, 2020.
- Glen Chou, Necmiye Ozay, and Dmitry Berenson. Uncertainty-aware constraint learning for adaptive safe motion planning from demonstrations. In *Conference on Robot Learning*, 2020.
- Glen Chou, Necmiye Ozay, and Dmitry Berenson. Model error propagation via learned contraction metrics for safe feedback motion planning of unknown systems. *arXiv preprint arXiv:2104.08695*, 2021.
- Yinlam Chow, Ofir Nachum, Edgar Duenez-Guzman, and Mohammad Ghavamzadeh. A lyapunov-based approach to safe reinforcement learning. *Advances in neural information processing systems*, 31, 2018.
- Hongkai Dai, Benoit Landry, Lujie Yang, Marco Pavone, and Russ Tedrake. Lyapunov-stable neural-network control. *arXiv preprint arXiv:2109.14152*, 2021.
- Charles Dawson, Sicun Gao, and Chuchu Fan. Safe control with learned certificates: A survey of neural lyapunov, barrier, and contraction methods. *arXiv preprint arXiv:2202.11762*, 2022a.
- Charles Dawson, Zengyi Qin, Sicun Gao, and Chuchu Fan. Safe nonlinear control using robust neural lyapunov-barrier functions. In *Conference on Robot Learning*, pages 1724–1735. PMLR, 2022b.
- Franck Djeumou, Aditya Zutshi, and Ufuk Topcu. On-the-fly, data-driven reachability analysis and control of unknown systems: an f-16 aircraft case study. In *Proceedings of the 24th International Conference on Hybrid Systems: Computation and Control*, pages 1–2, 2021.

LYAPUNOV-GUIDED EXPLORATION

- Milad Farsi, Yinan Li, Ye Yuan, and Jun Liu. A piecewise learning framework for control of unknown nonlinear systems with stability guarantees. In *Learning for Dynamics and Control Conference*, pages 830–843. PMLR, 2022.
- Chelsea Finn, Paul Christiano, Pieter Abbeel, and Sergey Levine. A connection between generative adversarial networks, inverse reinforcement learning, and energy-based models. *arXiv* preprint *arXiv*:1611.03852, 2016.
- Justin Fu, Katie Luo, and Sergey Levine. Learning robust rewards with adverserial inverse reinforcement learning. In *International Conference on Learning Representations*, 2018.
- Nathan Gaby, Fumin Zhang, and Xiaojing Ye. Lyapunov-net: A deep neural network architecture for lyapunov function approximation. *arXiv preprint arXiv:2109.13359*, 2021.
- Sicun Gao, Jeremy Avigad, and Edmund M Clarke. δ -complete decision procedures for satisfiability over the reals. In *International Joint Conference on Automated Reasoning*, pages 286–300. Springer, 2012.
- Peter Giesl and Sigurdur Hafstein. Review on computational methods for lyapunov functions. *Discrete & Continuous Dynamical Systems-B*, 20(8):2291, 2015.
- Lars Grüne, Jürgen Pannek, Lars Grüne, and Jürgen Pannek. *Nonlinear model predictive control*. Springer, 2017.
- Minghao Han, Lixian Zhang, Jun Wang, and Wei Pan. Actor-critic reinforcement learning for control with stability guarantee. *IEEE Robotics and Automation Letters*, 5(4):6217–6224, 2020.
- Peter Heidlauf, Alexander Collins, Michael Bolender, and Stanley Bak. Verification challenges in f-16 ground collision avoidance and other automated maneuvers. In *ARCH@ ADHS*, pages 208–217, 2018.
- Jonathan Ho and Stefano Ermon. Generative adversarial imitation learning. *Advances in neural information processing systems*, 29, 2016.
- Rushikesh Kamalapurkar, Joel A Rosenfeld, and Warren E Dixon. Efficient model-based reinforcement learning for approximate online optimal control. *Automatica*, 74:247–258, 2016.
- Diederik P Kingma and Jimmy Ba. Adam: A method for stochastic optimization. *arXiv* preprint *arXiv*:1412.6980, 2014.
- Huibert Kwakernaak and Raphael Sivan. *Linear optimal control systems*, volume 1072. Wileyinterscience New York, 1969.
- Shenyu Liu, Daniel Liberzon, and Vadim Zharnitsky. Almost lyapunov functions for nonlinear systems. *Automatica*, 113:108758, 2020.
- Johan Lofberg. Pre-and post-processing sum-of-squares programs in practice. *IEEE transactions on automatic control*, 54(5):1007–1011, 2009.

ZHANG FAN

- Kehan Long, Yinzhuang Yi, Jorge Cortés, and Nikolay Atanasov. Distributionally robust lyapunov function search under uncertainty. In *Learning for Dynamics and Control Conference*, pages 864–877. PMLR, 2023.
- Anirudha Majumdar, Amir Ali Ahmadi, and Russ Tedrake. Control design along trajectories with sums of squares programming. In 2013 IEEE International Conference on Robotics and Automation, pages 4054–4061. IEEE, 2013.
- Ian R Manchester and Jean-Jacques E Slotine. Control contraction metrics: Convex and intrinsic criteria for nonlinear feedback design. *IEEE Transactions on Automatic Control*, 62(6):3046–3053, 2017.
- Arash Mehrjou, Mohammad Ghavamzadeh, and Bernhard Schölkopf. Neural lyapunov redesign. *Proceedings of Machine Learning Research vol*, 144:1–24, 2021.
- Youngjae Min, Spencer M Richards, and Navid Azizan. Data-driven control with inherent lyapunov stability. In 2023 62nd IEEE Conference on Decision and Control (CDC), pages 6032–6037. IEEE, 2023.
- Takeru Miyato, Toshiki Kataoka, Masanori Koyama, and Yuichi Yoshida. Spectral normalization for generative adversarial networks. *arXiv preprint arXiv:1802.05957*, 2018.
- Ellen Novoseller, Yibing Wei, Yanan Sui, Yisong Yue, and Joel Burdick. Dueling posterior sampling for preference-based reinforcement learning. In *Conference on Uncertainty in Artificial Intelligence*, pages 1029–1038. PMLR, 2020.
- Pablo A Parrilo. Structured semidefinite programs and semialgebraic geometry methods in robustness and optimization. California Institute of Technology, 2000.
- Adam Paszke, Sam Gross, Francisco Massa, Adam Lerer, James Bradbury, Gregory Chanan, Trevor Killeen, Zeming Lin, Natalia Gimelshein, Luca Antiga, et al. Pytorch: An imperative style, high-performance deep learning library. *Advances in neural information processing systems*, 32, 2019.
- Frank Permenter and Pablo Parrilo. Partial facial reduction: simplified, equivalent sdps via approximations of the psd cone. *Mathematical Programming*, 171(1):1–54, 2018.
- Dean A Pomerleau. Efficient training of artificial neural networks for autonomous navigation. *Neural computation*, 3(1):88–97, 1991.
- Zengyi Qin, Yuxiao Chen, and Chuchu Fan. Density constrained reinforcement learning. In *International Conference on Machine Learning*, pages 8682–8692. PMLR, 2021.
- Antonin Raffin, Ashley Hill, Adam Gleave, Anssi Kanervisto, Maximilian Ernestus, and Noah Dormann. Stable-baselines3: Reliable reinforcement learning implementations. *Journal of Machine Learning Research*, 22(268):1–8, 2021. URL http://jmlr.org/papers/v22/20-1364.html.
- Deepak Ramachandran and Eyal Amir. Bayesian inverse reinforcement learning. In *Proceedings of the 20th international joint conference on Artifical intelligence*, pages 2586–2591, 2007.

LYAPUNOV-GUIDED EXPLORATION

- Hadi Ravanbakhsh and Sriram Sankaranarayanan. Learning control lyapunov functions from counterexamples and demonstrations. *Autonomous Robots*, 43(2):275–307, 2019.
- Spencer M Richards, Felix Berkenkamp, and Andreas Krause. The lyapunov neural network: Adaptive stability certification for safe learning of dynamical systems. In *Conference on Robot Learning*, pages 466–476. PMLR, 2018.
- Alexander Robey, Haimin Hu, Lars Lindemann, Hanwen Zhang, Dimos V Dimarogonas, Stephen Tu, and Nikolai Matni. Learning control barrier functions from expert demonstrations. In 2020 59th IEEE Conference on Decision and Control (CDC), pages 3717–3724. IEEE, 2020.
- Ugo Rosolia and Francesco Borrelli. Learning how to autonomously race a car: a predictive control approach. *IEEE Transactions on Control Systems Technology*, 28(6):2713–2719, 2019.
- Stéphane Ross, Geoffrey Gordon, and Drew Bagnell. A reduction of imitation learning and structured prediction to no-regret online learning. In *Proceedings of the fourteenth international conference on artificial intelligence and statistics*, pages 627–635. JMLR Workshop and Conference Proceedings, 2011.
- Stefan Schaal. Is imitation learning the route to humanoid robots? *Trends in cognitive sciences*, 3(6): 233–242, 1999.
- John Schulman, Sergey Levine, Pieter Abbeel, Michael Jordan, and Philipp Moritz. Trust region policy optimization. In *International conference on machine learning*, pages 1889–1897. PMLR, 2015.
- John Schulman, Filip Wolski, Prafulla Dhariwal, Alec Radford, and Oleg Klimov. Proximal policy optimization algorithms. *arXiv preprint arXiv:1707.06347*, 2017.
- Guanya Shi, Xichen Shi, Michael O'Connell, Rose Yu, Kamyar Azizzadenesheli, Animashree Anandkumar, Yisong Yue, and Soon-Jo Chung. Neural lander: Stable drone landing control using learned dynamics. In *2019 International Conference on Robotics and Automation (ICRA)*, pages 9784–9790. IEEE, 2019.
- Oswin So and Chuchu Fan. Solving stabilize-avoid optimal control via epigraph form and deep reinforcement learning. In *Proceedings of Robotics: Science and Systems*, 2023.
- Dawei Sun, Susmit Jha, and Chuchu Fan. Learning certified control using contraction metric. In *Conference on Robot Learning*, pages 1519–1539. PMLR, 2021.
- Voot Tangkaratt, Bo Han, Mohammad Emtiyaz Khan, and Masashi Sugiyama. Variational imitation learning with diverse-quality demonstrations. In *International Conference on Machine Learning*, pages 9407–9417. PMLR, 2020.
- Voot Tangkaratt, Nontawat Charoenphakdee, and Masashi Sugiyama. Robust imitation learning from noisy demonstrations. In *AISTATS*, 2021.
- Lizhi Wang, Songyuan Zhang, Yifan Zhou, Chuchu Fan, Peng Zhang, and Yacov A. Shamash. Physics-informed, safety and stability certified neural control for uncertain networked microgrids. *IEEE Transactions on Smart Grid*, pages 1–1, 2023. doi: 10.1109/TSG.2023.3309534.

ZHANG FAN

- Steven Wang, Sam Toyer, Adam Gleave, and Scott Emmons. The imitation library for imitation learning and inverse reinforcement learning. https://github.com/HumanCompatibleAI/imitation, 2020.
- Yueh-Hua Wu, Nontawat Charoenphakdee, Han Bao, Voot Tangkaratt, and Masashi Sugiyama. Imitation learning from imperfect demonstration. In *International Conference on Machine Learning*, pages 6818–6827. PMLR, 2019.
- Alp Yurtsever, Joel A Tropp, Olivier Fercoq, Madeleine Udell, and Volkan Cevher. Scalable semidefinite programming. SIAM Journal on Mathematics of Data Science, 3(1):171–200, 2021.
- Songyuan Zhang, Zhangjie Cao, Dorsa Sadigh, and Yanan Sui. Confidence-aware imitation learning from demonstrations with varying optimality. *Advances in Neural Information Processing Systems*, 34, 2021.
- Songyuan Zhang, Yumeng Xiu, Guannan Qu, and Chuchu Fan. Compositional neural certificates for networked dynamical systems. In *Learning for Dynamics and Control Conference*, pages 272–285. PMLR, 2023.
- Weiye Zhao, Tairan He, and Changliu Liu. Model-free safe control for zero-violation reinforcement learning. In *5th Annual Conference on Robot Learning*, 2021.
- Ruikun Zhou, Thanin Quartz, Hans De Sterck, and Jun Liu. Neural lyapunov control of unknown nonlinear systems with stability guarantees. *arXiv preprint arXiv:2206.01913*, 2022.
- Brian D Ziebart, Andrew Maas, J Andrew Bagnell, and Anind K Dey. Maximum entropy inverse reinforcement learning. In *Proceedings of the 23rd national conference on Artificial intelligence-Volume 3*, pages 1433–1438, 2008.

Appendix A. Control Lyapunov Functions

In this section, we review the stability results using control Lyapunov functions. We provide the definition of CLF and the stability results in Section 3. Here we provide the results formally.

Proposition 2 Given a set $\mathcal{G} \subset \mathcal{X}$ such that $x_{goal} \in \mathcal{G}$. Suppose there exists a CLF V on $\mathcal{G} \subseteq \mathcal{X}$ with a constant $\lambda \in (0,1)$. If \mathcal{G} is forward invariant⁵, then x_{goal} is asymptotically stable for the closed-loop system under $u \in \mathcal{K}(x) = \{u \mid V(h(x,u)) \leq \lambda V(x)\}$ starting from initial set $\mathcal{X}_0 \subseteq \mathcal{G}$.

Proof The proof follows from Definition 2.18 and Theorem 2.19 in Grüne et al. (2017). Condition (2a) is the same as condition (i) in Grüne et al. (2017), and for condition 2, let $u^*(x) = \inf_u V(h(x, u))$, from Condition (2b), we have:

$$V(h(x, u^*(x))) \le \lambda V(x), \quad \forall x \in \mathcal{G}.$$
 (6)

Therefore,

$$V(h(x, u^*(x))) \le V(x) - (1 - \lambda)V(x) \le V(x) - (1 - \lambda)\underline{\alpha}(\|x - x_{\text{goal}}\|), \quad \forall x \in \mathcal{G}, \quad (7)$$

where the second equation follows condition (2a). Define $g(x) = (1 - \lambda)x$. Since $\lambda \in (0, 1)$, it follows that $g(x) \in \mathcal{K}_{\infty}$. Let $\alpha_V(x - x_{\text{goal}}) = g \circ \underline{\alpha}(\|x - x_{\text{goal}}\|)$, we have $\alpha_V \in \mathcal{K}_{\infty}$ and

$$V(h(x, u^*(x))) \le V(x) - \alpha_V(\|x - x_{\text{goal}}\|), \quad \forall x \in \mathcal{G},$$
(8)

which aligns with condition (ii) in Grüne et al. (2017). Note that \mathcal{G} is assumed forward invariant. Therefore, following Theorem 2.19 in Grüne et al. (2017), the system is asymptotically stable starting from $\mathcal{X}_0 \in \mathcal{G}$.

Appendix B. Analysis of LYGE

We first provide the workflow of LYGE in Algorithm 1.

Next, we provide several results to discuss the efficacy of LYGE. We start by reviewing some definitions and results on Lipschitz continuous and Lipschitz smoothness.

Definition 3 A function $f: \mathbb{R}^n \to \mathbb{R}^m$ is Lipschitz-continuous with constant L if

$$||f(x) - f(y)|| \le L||x - y||, \quad \forall x, y \in \mathbb{R}^n.$$
(9)

Definition 4 A continuously differentiable function $f : \mathbb{R}^n \to \mathbb{R}^m$ is Lipschitz-smooth with constant L if

$$||\nabla f(x) - \nabla f(y)|| \le L||x - y||, \quad \forall x, y \in \mathbb{R}^n.$$
(10)

Lemma 5 If a continuously differentiable function $f : \mathbb{R}^n \to \mathbb{R}^m$ is Lipschitz-smooth with constant L, then the following inequality holds for all $x, y \in \mathbb{R}^n$:

$$(\nabla f(x) - \nabla f(y))^{T} (x - y) \le L ||x - y||^{2}.$$
(11)

^{5.} A set \mathcal{G} is forward invariant for (1) if $x(0) \in \mathcal{G} \implies x(t) \in \mathcal{G}$ for all t > 0.

Algorithm 1 LYGE

Input: Demonstrations \mathcal{D}^0 , set of initial states \mathcal{X}_0

Learn initial controller π_{init} using IL

Initialize \hat{h}_{ψ}^{0} with an NN

Initialize V_{θ}^{0} with the structure provided in Section 4

Initialize the controller with $\pi_{\phi}^{0} = \pi_{\text{init}}$

for τ in $0, 1, \dots$ do

Sample states from \mathcal{D}_x^{τ}

Update \hat{h}_{ψ}^{τ} using MSE loss

Update V_{θ}^{τ} and π_{ϕ}^{τ} using (4) and (5)

Collect more trajectories ΔD^{τ} by starting from \mathcal{D}_{x}^{τ} and following π_{ϕ}^{τ}

Construct $\mathcal{D}^{\tau+1} = \mathcal{D}^{\tau} \cup \Delta D^{\tau}$

end for

Proof The proof is straightforward that

$$(\nabla f(x) - \nabla f(y))^{T} (x - y) \le \|\nabla f(x) - \nabla f(y)\| \cdot \|x - y\| \le L\|x - y\|^{2}, \tag{12}$$

where the first equation follows the Cauchy-Schwarz inequality, and the second inequality comes from the definition of Lipschitz-smoothness.

Lemma 6 If function $f: \mathbb{R}^n \to \mathbb{R}^m$ is Lipschitz-smooth with constant L, then the following inequality holds for all $x, y \in \mathbb{R}^n$:

$$f(y) \le f(x) + \nabla f(x)^{T} (y - x) + \frac{L}{2} ||y - x||^{2}.$$
(13)

Proof Define g(t) = f(x + t(y - x)). If f is Lipschitz-smooth with constant L, then from Lemma 5, we have

$$g'(t) - g'(0)$$

$$= (\nabla f(x + t(y - x)) - \nabla f(x))^{T} (y - x)$$

$$= \frac{1}{t} (\nabla f(x + t(y - x)) - \nabla f(x))^{T} ((x + t(y - x)) - x)$$

$$\leq \frac{L}{t} ||t(y - x)||^{2} = tL||y - x||^{2}.$$
(14)

We then integrate this equation from t = 0 to t = 1:

$$f(y) = g(1) = g(0) + \int_{0}^{1} g'(t)dt$$

$$\leq g(0) + \int_{0}^{1} g'(0)dt + \int_{0}^{1} tL\|y - x\|^{2}dt$$

$$= g(0) + g'(0) + \frac{L}{2}\|y - x\|^{2}$$

$$= f(x) + \nabla f(x)^{T}(y - x) + \frac{L}{2}\|y - x\|^{2}.$$
(15)

Now, we provide the following theorem to show the convergence of LYGE. We say that $\mathcal{L}_{\text{CLF}}^{\tau}$ ϵ' -robustly converges if (1) $V_{\theta}^{\tau}(x_{\text{goal}}) < \nu$; (2) $V_{\theta}^{\tau}(x) > \nu$ for all $x \in \mathcal{X} \setminus x_{\text{goal}}$; (3) $\epsilon + V_{\theta}^{\tau}(\hat{h}_{\psi}^{\tau}(x, \pi_{\phi}^{\tau}(x))) - \lambda V_{\theta}^{\tau}(x) \leq \epsilon'$ for all $x \in \mathcal{D}_{x}^{\tau}$. Here, $\epsilon' > 0$ is an arbitrarily small number.

Theorem 7 Let L_{π} , L_{V} be the Lipschitz constants of the learned controller π_{ϕ}^{τ} and the gradient of the learned CLF V_{θ}^{τ} , respectively. Furthermore, let $\sigma \geq \|\nabla V_{\theta}^{\tau}\|$ be the upper bound of the gradient of V_{θ}^{τ} . Choose $\epsilon \geq \omega \sigma + \frac{L_{V}}{2} \omega^{2} + \gamma \lambda (\sigma + \frac{L_{V}}{2} \gamma) + (1 + L_{\pi}) \gamma L_{h} (\sigma + \frac{L_{V}}{2} (1 + L_{\pi}) \gamma L_{h}) + \epsilon'$. If $\mathcal{L}_{\text{CLF}}^{\tau}$ ϵ' -robustly converges in each iteration, then LYGE converges and returns a stabilizing controller π^{*} that can be trusted within the converged trusted tunnel \mathcal{H}^{*} , where \mathcal{H}^{*} contains all closed-loop trajectories starting from \mathcal{X}_{0} .

Theorem 7 shows that with smooth dynamics and smooth NNs, if the margin ϵ is chosen to be large enough and the training loss $\mathcal{L}_{\mathrm{CLF}}^{\tau}$ is small, we can conclude that the algorithm converges and the system is asymptotically stable at x_{goal} . In our implementation, we use spectral normalization to limit the Lipschitz constants of the NNs. We also increase the amount of data collected in the exploration phase and use large NNs to decrease γ and ω . In this way, we can make ϵ a reasonably small value.

Now, we provide the proof of Theorem 7. We start by introducing several lemmas. First, we show that the learned CLF satisfies the CLF conditions (2) within the trusted tunnel \mathcal{H}^{τ} .

Lemma 8 *Under the assumptions of Theorem 7, we have in iteration* τ *,*

$$V_{\theta}^{\tau}(x + h(x, \pi_{\phi}^{\tau}(x))) \le \lambda V_{\theta}^{\tau}(x), \forall x \in \mathcal{H}^{\tau}.$$
(16)

Proof For arbitrary $x \in \mathcal{H}^{\tau}$, let $\bar{x} \in \mathcal{D}_{x}^{\tau}$ be the closest point to x in the dataset \mathcal{D}_{x}^{τ} , i.e., $\bar{x} = \arg\min_{y \in \mathcal{D}_{x}^{\tau}} \|y - x\|$. Using Lemma 6 and the definition of the trusted tunnel, we have:

$$V_{\theta}^{\tau}(\bar{x}) - V_{\theta}^{\tau}(x) = V_{\theta}^{\tau}(x + \bar{x} - x) - V_{\theta}^{\tau}(x) \le (\bar{x} - x)^{\top} \nabla V_{\theta}^{\tau}(x) + \frac{L_{V}}{2} \|\bar{x} - x\|^{2}$$

$$\le \|\bar{x} - x\| \|\nabla V_{\theta}^{\tau}(x)\| + \frac{L_{V}}{2} \|\bar{x} - x\|^{2} \le \gamma \sigma + \frac{L_{V}}{2} \gamma^{2}.$$
(17)

Using the Lipschitz continuity of the dynamics h and the controller π_{ϕ}^{τ} , we have

$$||h(x, \pi_{\phi}^{\tau}(x)) - h(\bar{x}, \pi_{\phi}^{\tau}(\bar{x}))|| \leq L_{h}||(x, \pi_{\phi}^{\tau}(x)) - (\bar{x}, \pi_{\phi}^{\tau}(\bar{x}))|| = L_{h}||(x - \bar{x}, \pi_{\phi}^{\tau}(x) - \pi_{\phi}^{\tau}(\bar{x}))||$$

$$\leq L_{h}(||x - \bar{x}|| + ||\pi_{\phi}^{\tau}(x) - \pi_{\phi}^{\tau}(\bar{x})||) \leq (1 + L_{\pi})\gamma L_{h}.$$
(18)

Using Lemma 6 and the bounded gradient of V, and applying (17) and (18), we obtain that for any $x \in \mathcal{H}^{\tau}$,

$$V_{\theta}^{\tau}\left(h(x,\pi_{\phi}^{\tau}(x))\right) - \lambda V_{\theta}^{\tau}(x)$$

$$=V_{\theta}^{\tau}\left(h(x,\pi_{\phi}^{\tau}(x)) - h(\bar{x},\pi_{\phi}^{\tau}(\bar{x})) + h(\bar{x},\pi_{\phi}^{\tau}(\bar{x}))\right) - \lambda V_{\theta}^{\tau}(x)$$

$$\leq V_{\theta}^{\tau}\left(h(\bar{x},\pi_{\phi}^{\tau}(\bar{x}))\right) + \|h(x,\pi_{\phi}^{\tau}(x)) - h(\bar{x},\pi_{\phi}^{\tau}(\bar{x}))\|\sigma$$

$$+ \frac{L_{V}}{2}\|h(x,\pi_{\phi}^{\tau}(x)) - h(\bar{x},\pi_{\phi}^{\tau}(\bar{x}))\|^{2} - \lambda V_{\theta}^{\tau}(\bar{x}) + \lambda(V_{\theta}^{\tau}(\bar{x}) - V_{\theta}^{\tau}(x))$$

$$\leq V_{\theta}^{\tau}\left(h(\bar{x},\pi_{\phi}^{\tau}(\bar{x}))\right) - \lambda V_{\theta}^{\tau}(\bar{x}) + \gamma \lambda(\sigma + \frac{L_{V}}{2}\gamma) + (1 + L_{\pi})\gamma L_{h}(\sigma + \frac{L_{V}}{2}(1 + L_{\pi})\gamma L_{h}).$$

$$(19)$$

Then, we take the error of the learned dynamics into consideration. Using the error bound of the learned dynamics, we have:

$$V_{\theta}^{\tau}\left(\hat{h}_{\psi}^{\tau}(\bar{x}, \pi_{\phi}^{\tau}(\bar{x}))\right) - \lambda V_{\theta}^{\tau}(\bar{x})$$

$$=V_{\theta}^{\tau}\left(h_{\psi}^{\tau}(\bar{x}, \pi_{\phi}^{\tau}(\bar{x})) - h_{\psi}^{\tau}(\bar{x}, \pi_{\phi}^{\tau}(\bar{x})) + \hat{h}_{\psi}^{\tau}(\bar{x}, \pi_{\phi}^{\tau}(\bar{x}))\right) - \lambda V_{\theta}^{\tau}(\bar{x})$$

$$\geq V_{\theta}^{\tau}\left(h_{\psi}^{\tau}(\bar{x}, \pi_{\phi}^{\tau}(\bar{x})))\right) - \|\hat{h}_{\psi}^{\tau}(\bar{x}, \pi_{\phi}^{\tau}(\bar{x})) - h_{\psi}^{\tau}(\bar{x}, \pi_{\phi}^{\tau}(\bar{x}))\|\sigma$$

$$- \frac{L_{V}}{2}\|\hat{h}_{\psi}^{\tau}(\bar{x}, \pi_{\phi}^{\tau}(\bar{x})) - h_{\psi}^{\tau}(\bar{x}, \pi_{\phi}^{\tau}(\bar{x}))\|^{2} - \lambda V_{\theta}^{\tau}(\bar{x})$$

$$\geq V_{\theta}^{\tau}\left(h_{\psi}^{\tau}(\bar{x}, \pi_{\phi}^{\tau}(\bar{x})))\right) - \lambda V_{\theta}^{\tau}(\bar{x}) - \omega\sigma - \frac{L_{V}}{2}\omega^{2}.$$

$$(20)$$

Using the assumption that

$$V_{\theta}^{\tau}(\hat{h}_{\psi}^{\tau}(\bar{x}, \pi_{\phi}^{\tau}(\bar{x}))) - \lambda V_{\theta}^{\tau}(\bar{x}) + \epsilon \le \epsilon', \quad \forall \bar{x} \in \mathcal{D}_{x}^{\tau}, \tag{21}$$

we have

$$V_{\theta}^{\tau} \left(h_{\psi}^{\tau}(\bar{x}, \pi_{\phi}^{\tau}(\bar{x}))) \right) - \lambda V_{\theta}^{\tau}(\bar{x})$$

$$\leq V_{\theta}^{\tau} \left(\hat{h}_{\psi}^{\tau}(\bar{x}, \pi_{\phi}^{\tau}(\bar{x})) \right) - \lambda V_{\theta}^{\tau}(\bar{x}) + \omega \sigma + \frac{L_{V}}{2} \omega^{2}$$

$$\leq \epsilon' - \epsilon + \omega \sigma + \frac{L_{V}}{2} \omega^{2}.$$
(22)

Therefore,

$$V_{\theta}^{\tau}\left(x+h(x,\pi_{\phi}^{\tau}(x))\right) - \lambda V_{\theta}^{\tau}(x)$$

$$\leq \epsilon' - \epsilon + \omega\sigma + \frac{L_{V}}{2}\omega^{2} + \gamma\lambda(\sigma + \frac{L_{V}}{2}\gamma) + (1+L_{\pi})\gamma L_{h}(\sigma + \frac{L_{V}}{2}(1+L_{\pi})\gamma L_{h})$$

$$\leq 0.$$
(23)

Lemma 8 suggests that under the assumptions of Theorem 7, the learned CLF satisfies the CLF condition (2b) in the trusted tunnel \mathcal{H}^{τ} .

Next, we discuss the *growth* of the trusted tunnel \mathcal{H}^{τ} in each iteration.

Lemma 9 Let T be the simulation horizon, and $x^{\tau} \in \mathcal{H}^{\tau}$ be the state that has the minimum value of the CLF at iteration τ , i.e.,

$$x^{\tau} = \arg\min_{x \in \mathcal{U}^{\tau}} V_{\theta}^{\tau}(x). \tag{24}$$

If $x_{\mathrm{goal}} \not\in \mathcal{H}^{\tau}$ and at least one of the sampled state x_d^{τ} satisfies

$$\|x_d^{\tau} - x^{\tau}\| < \frac{-\sigma + \sqrt{\sigma^2 + 2L_V\left(\frac{1}{\lambda^T} - 1\right)V_{\theta}^{\tau}(x^{\tau})}}{L_V},\tag{25}$$

then during the exploration period, we have $\mathcal{H}^{\tau} \subsetneq \mathcal{H}^{\tau+1}$.

Proof Using the definition of the trusted tunnel \mathcal{H}^{τ} and the fact that $\mathcal{D}^{\tau} \subset \mathcal{D}^{\tau+1}$, we have $\mathcal{H}^{\tau} \subseteq \mathcal{H}^{\tau+1}$. Let $x^{\tau} \in \mathcal{H}^{\tau}$ be the state that has the minimum value of the CLF, *i.e.*,

$$x^{\tau} = \arg\min_{x \in \mathcal{H}^{\tau}} V_{\theta}^{\tau}(x). \tag{26}$$

During the exploration process, let x_d^{τ} be a sampled initial state. Then, it follows from Lemma 8 that

$$V_{\theta}^{\tau}(x_d^{\tau}) \le V_{\theta}^{\tau}(x^{\tau}) + (x_d^{\tau} - x^{\tau})^{\top} \nabla V_{\theta}^{\tau}(x^{\tau}) + \frac{L_V}{2} \|x_d^{\tau} - x^{\tau}\|^2, \tag{27}$$

If the trajectory leaves the trusted tunnel \mathcal{H}^{τ} , then the claim is true. Otherwise, the trajectory stays in \mathcal{H}^{τ} in the simulation horizon T. Then, using Lemma 8, we have

$$V_{\theta}^{\tau}(x_d^{\tau}(T)) \le \lambda V_{\theta}^{\tau}(x_d^{\tau}(T-1)) \le \dots \le \lambda^T V_{\theta}^{\tau}(x_d^{\tau}(0)) = \lambda^T V_{\theta}^{\tau}(x_d^{\tau}). \tag{28}$$

Additionally, since the trajectory stays in \mathcal{H}^{τ} , we have

$$V_{\theta}^{\tau}(x_d^{\tau}(T)) \ge V_{\theta}^{\tau}(x^{\tau}). \tag{29}$$

Using (27), (28), and (29), we obtain

$$\lambda^{T} \left(V_{\theta}^{\tau}(x^{\tau}) + (x_{d}^{\tau} - x^{\tau})^{\top} \nabla V_{\theta}^{\tau}(x^{\tau}) + \frac{L_{V}}{2} \|x_{d}^{\tau} - x^{\tau}\|^{2} \right) \ge V_{\theta}^{\tau}(x^{\tau}). \tag{30}$$

Note that V_{θ}^{τ} has bounded gradients σ . Therefore,

$$\frac{L_V}{2} \|x_d^{\tau} - x^{\tau}\|^2 + \sigma \|x_d^{\tau} - x^{\tau}\| - \left(\frac{1}{\lambda^T} - 1\right) V_{\theta}^{\tau}(x^{\tau}) \ge 0, \tag{31}$$

which implies

$$\|x_d^{\tau} - x^{\tau}\| \ge \frac{-\sigma + \sqrt{\sigma^2 + 2L_V\left(\frac{1}{\lambda^T} - 1\right)V_{\theta}^{\tau}(x^{\tau})}}{L_V}.$$
(32)

This is the necessary condition for the trajectory to stay in \mathcal{H} . Otherwise, we have $V_{\theta}^{\tau}(x_d^{\tau}(T)) < V_{\theta}^{\tau}(x^{\tau})$, which violates the assumption that x^{τ} is the minima of V_{θ}^{τ} in \mathcal{H}^{τ} . Therefore, if we sample an initial state x_d^{τ} with

$$\|x_d^{\tau} - x^{\tau}\| < \frac{-\sigma + \sqrt{\sigma^2 + 2L_V\left(\frac{1}{\lambda^T} - 1\right)V_{\theta}^{\tau}(x^{\tau})}}{L_V},\tag{33}$$

the trajectory will leave \mathcal{H}^{τ} , which implies $\mathcal{H}^{\tau} \subsetneq \mathcal{H}^{\tau+1}$.

Note that the RHS of inequality (25) grows to infinity as T grows. Lemma 9 shows that the trusted tunnel \mathcal{H}^{τ} continues to grow when x_{goal} is not inside. Also, it shows that the trusted tunnel \mathcal{H}^{τ} cannot converge to some \mathcal{H}^* such that $x_{\text{goal}} \notin \mathcal{H}^*$.

Now, we are ready to provide the proof of Theorem 7.

Proof First, using Lemma 9, we know that the size of \mathcal{H}^{τ} increases monotonically. Since the size of \mathcal{H}^{τ} is upper-bounded by the compact state space, using Monotone Convergence Theorem, we know

that \mathcal{H}^{τ} will converge to some set \mathcal{H}^* . Then, using Lemma 8, we know that the CLF conditions (2) are satisfied in \mathcal{H}^{*6} . Using Lemma 9, we know that $x_{\text{goal}} \in \mathcal{H}^*$. In addition, as \mathcal{H}^{τ} converges to \mathcal{H}^* , we know that starting from any initial states in \mathcal{H}^* , the agent cannot leave \mathcal{H}^* . Therefore, using Proposition 2, the system is asymptotically stable at x_{goal} .

Appendix C. Experiments

In this section, we provide additional experimental details and results. We provide the code of our experiments in the file 'lyge.zip' in the supplementary materials.

C.1. Experimental Details

Here we introduce the details of the experiments, including the implementation details of LYGE and the baselines, choice of hyper-parameters, and detailed introductions of environments. The experiments are run on a 64-core AMD 3990X CPU @ 3.60GHz and four NVIDIA RTX A4000 GPUs (one GPU for each training job).

C.1.1. IMPLEMENTATION DETAILS

Implementation of LYGE Our framework contains three models: the dynamics model $\hat{h}_{\psi}^{\tau}(x,u)$, the CLF $V_{\theta}^{\tau}(x) = x^{\top}S^{\top}Sx + p_{\mathrm{NN}}(x)^{\top}p_{\mathrm{NN}}(x)$, and the controller $\pi_{\phi}^{\tau}(x)$. $\hat{h}_{\psi}^{\tau}(x,u)$, $p_{\mathrm{NN}}(x)$, and $\pi_{\phi}^{\tau}(x)$ are all neural networks with two hidden layers with size 128 and Tanh as the activation function. $S \in \mathbb{R}^{n_x \times n_x}$ is a matrix of parameters. To limit the Lipschitz constant of the learned models L_V and L_{π} , we add spectral normalization (Miyato et al., 2018) to each layer in the neural networks. We implement our algorithm in the PyTorch framework (Paszke et al., 2019) based on the rCLBF repository (Dawson et al., 2022b). During training, we use ADAM (Kingma and Ba, 2014) as the optimizer to optimize the parameters of the neural networks. The loss function used in training the controller and the CLF is

$$\mathcal{L}^{\tau} = \eta_{\text{goal}} \mathcal{L}_{\text{goal}}^{\tau} + \eta_{\text{pos}} \mathcal{L}_{\text{pos}}^{\tau} + \eta_{\text{ctrl}} \mathcal{L}_{\text{ctrl}}^{\tau}, \tag{34}$$

where η_{goal} , η_{pos} , η_{ctrl} are hyper-parameters, which we will further introduce in Appendix C.1.2, and

$$\mathcal{L}_{\text{goal}}^{\tau} = V_{\theta}^{\tau}(x_{\text{goal}})^{2},$$

$$\mathcal{L}_{\text{pos}}^{\tau} = \frac{1}{N} \sum_{x \in \mathcal{D}_{x}^{\tau}} \max \left[\epsilon + V_{\theta}^{\tau} \left(\hat{h}_{\psi}^{\tau}(x, \pi_{\phi}^{\tau}(x)) \right) - \lambda V_{\theta}^{\tau}(x), 0 \right],$$

$$\mathcal{L}_{\text{ctrl}}^{\tau} = \frac{1}{N} \sum_{x \in \mathcal{D}_{x}^{\tau}} \left\| \pi_{\phi}^{\tau}(x) - \pi_{\text{init}}(x) \right\|^{2} + \left\| \pi_{\phi}^{\tau}(x) - \pi_{\phi}^{\tau-1}(x) \right\|^{2}.$$
(35)

Note that there is another term in the loss: $\frac{1}{N} \sum_{x \in \mathcal{X} \setminus x_{\text{goal}}} \max \left[\nu - V_{\theta}^{\tau}(x), 0 \right]$. However, this loss term is often 0 in the training so we omit the discussion of this term here. In our implementation, we

^{6.} Note that although $V_{\theta}^{\tau}(x_{\text{goal}})$ is not exactly zero, x_{goal} is still the global minimum of V_{θ}^{τ} , and therefore, the closed-loop system will still converge to x_{goal} .

^{7.} https://github.com/MIT-REALM/neural_clbf (BSD-3-Clause license)

add the term $\|\pi_{\phi}^{\tau}(x) - \pi_{\text{init}}(x)\|^2$ to further limit the exploration of π_{ϕ}^{τ} , and also make the training more stable, as there is a non-changing reference for π_{ϕ}^{τ} .

We provide more details about the exploration here. Starting from some states in the trusted tunnel $x(0) \in \mathcal{H}^{\tau}$, following the newly updated controller in this iteration π_{ϕ}^{τ} , the trajectories collected are $\{x(0), \pi_{\phi}^{\tau}(x(0)), x(1), \pi_{\phi}^{\tau}(x(1)), x(2), \pi_{\phi}^{\tau}(x(2)), \ldots\}$, where $x(t+1) = h(x(t), \pi_{\phi}^{\tau}(x(t)))$. The trajectory ends when the maximum simulation time step T is reached or the states are no longer safe. In each iteration, LYGE sample 8000 environment steps.

Implementation of the baselines We implement PPO based on the open-source python package stablebaselines 3^8 (Raffin et al., 2021), AIRL based on the open-source python package Imitation (Wang et al., 2020), and D-REX and SSRR based on their official implementations 10^{11} , with some adjustments based on the CAIL repository 1^2 (Zhang et al., 2021). All the neural networks in the baselines, including the actor, the critic, the discriminator, and the reward module, have two hidden layers with size 128 and Tanh as the activation function. We use ADAM (Kingma and Ba, 2014) as the optimizer with a learning rate 3×10^{-4} to optimize the parameters of the neural networks. For CLF-sparse and CLF-dense, we use the same NN structures as LYGE, but pre-train the dynamics $\hat{h}_{\psi}^{\tau}(x,u)$ from state-action-state transitions randomly sampled from the state-action space. Other implementation details are the same as LYGE.

C.1.2. CHOICE OF HYPER-PARAMETERS

In our framework, the hyper-parameters include the Lyapunov convergence rate λ , the robust parameter ϵ , the weights of the losses $\eta_{\rm goal}$, $\eta_{\rm pos}$, $\eta_{\rm ctrl}$, and the parameters used in training including the learning rate. λ controls the convergence rate of the learned controller. Larger λ enables the controller to reach the goal faster, but it also makes the training harder. In our implementation, we choose $\lambda = 1 - \delta t$, where δt is the simulation time step. ϵ controls the robustness of the learned CLF w.r.t. the Lipschitz constant of the environment, the radius of the trusted tunnel, and the error of the learned dynamics. It should be large enough to satisfy Theorem 7, but large ϵ also makes the training harder. We choose $\epsilon = 1.0$ for Inverted Pendulum, Cart Pole, Cart Double Pole, and Neural Lander, and $\epsilon = 2.0$ for the F-16 environments. The weights of the losses control the importance of each loss term. Generally, in a simple environment, we tend to use large η_{goal} and η_{pos} with small $\eta_{\rm ctrl}$, so that the radius of the trusted tunnel can be large and the controller can explore more regions in each iteration, which makes the convergence of our algorithm faster. In a complex environment, however, we tend to use small $\eta_{\rm goal}$ and $\eta_{\rm pos}$ with large $\eta_{\rm ctrl}$. This will limit the divergence between the updated controller and the reference controllers (initial controller and the controller learned in the last iteration) so that the radius of the trusted tunnel won't be so large that the learned CLF is no longer valid. We will further introduce the choice of the weights in Appendix C.1.3. The influences of λ , ϵ , and $\eta_{\rm ctrl}$ have been studied in Section 5.4. The learning rate controls the convergence rate of the training. Large learning rates can make the training faster, but it may also make the training unstable and miss the minimum. We let the learning rate be 3×10^{-4} .

^{8.} https://github.com/DLR-RM/stable-baselines3 (MIT license)

^{9.} https://github.com/HumanCompatibleAI/imitation (MIT license)

^{10.} https://github.com/dsbrown1331/CoRL2019-DREX (MIT license)

^{11.} https://github.com/CORE-Robotics-Lab/SSRR

^{12.} https://github.com/Stanford-ILIAD/Confidence-Aware-Imitation-Learning (MIT license)

C.1.3. ENVIRONMENTS

Inverted Pendulum Inverted pendulum is a standard environment for testing control algorithms. The state of the inverted pendulum is $x = [\theta, \dot{\theta}]^{\top}$, where θ is the angle of the pendulum to the straight-up location, and the control input is the torque. The dynamics is given by $\dot{x} = f(x) + g(x)u$, with

$$f(x) = \begin{bmatrix} \dot{\theta} \\ \frac{g\theta}{L} - \frac{b\dot{\theta}}{mL^2} \end{bmatrix}$$

$$g(x) = \begin{bmatrix} \frac{1}{mL^2} \end{bmatrix}$$
(36)

where g=9.80665 is the gravitational acceleration, m=1 is the mass, L=1 is the length, and b=0.01 is the damping. We define the goal point at $x_{\rm goal}=[0,0]^{\rm T}$. We let the discrete-time dynamics be $x(t+1)=x(t)+\dot{x}(t)\delta t$, where the simulating time step $\delta t=0.01$. We use reward function $r(x)=2.0-|\theta|$ to train RL algorithms.

We set the initial state with $\theta \in [-0.2, 0.2]$ and $\dot{\theta} \in [-0.2, 0.2]$. For the demonstrations, we solve the LQR controller with $Q = I_2$ and R = 1, where I_n is the n-dimensional identity matrix, and add standard deviation 0.1 and bias 4.0 to the solution to make it unstable. We collect 20 trajectories for the demonstrations, where each trajectory has 1000 time steps. For hyper-parameters in the loss function (36), we use $\eta_{\rm goal} = 10.0$, $\eta_{\rm pos} = 10.0$, $\eta_{\rm ctrl} = 1.0$.

Cart Pole The Cart Pole environment we use is a modification of the InvertedPendulum environment introduced in OpenAI Gym (Brockman et al., 2016). However, the original reward function is not suitable for the stabilization task because there is only one term: "alive bonus" in the original reward function. Therefore, we change the reward function to be $r = 1 - \|x\|$ where x is the current state.

We collect demonstrations using an RL policy that has not fully converged. We collect 20 trajectories for the demonstrations, where each trajectory has 1000 time steps. For hyper-parameters in the loss function (36), we use $\eta_{\rm goal}=1000.0$, $\eta_{\rm pos}=10.0$, $\eta_{\rm ctrl}=1000.0$. Note that $\eta_{\rm ctrl}$ is large because the control actions in this environment are often tiny.

Cart II Pole The Cart II Pole environment we use is a modification of the InvertedDoublePendulum environment introduced in OpenAI Gym (Brockman et al., 2016). To provide more signal for the stabilization task, we change the reward function to be $r = r_{\text{origin}} - \|q\|$, where r_{origin} is the original reward function and q is the current position of the cart.

We collect demonstrations using an RL policy that has not fully converged. We collect 20 trajectories for the demonstrations, where each trajectory has 1000 time steps. For hyper-parameters in the loss function (36), we use $\eta_{\rm goal}=100000.0$, $\eta_{\rm pos}=5.0$, $\eta_{\rm ctrl}=3000.0$. Note that $\eta_{\rm ctrl}$ is large because the control actions in this environment are often very small.

Neural Lander Neural lander (Shi et al., 2019) is a widely used benchmark for systems with unknown disturbance. The state of the Neural Lander is $x = [p_x, p_y, p_z, v_x, v_y, v_z]^{\top}$, with control input $u = [f_x, f_y, f_z]^{\top}$. p_x, p_y, p_z are the 3D displacements, v_x, v_y, v_z are the 3D velocities, and

 f_x, f_y, f_z are the 3D forces. The dynamics is given by $\dot{x} = f(x) + g(x)u$, with

$$f(x) = \begin{bmatrix} v_x, v_y, v_z, \frac{F_{a1}}{m}, \frac{F_{a2}}{m}, \frac{F_{a3}}{m} - g' \end{bmatrix}^{\top}$$

$$g(x) = \begin{bmatrix} 0 & 0 & 0 \\ 0 & 0 & 0 \\ 0 & 0 & 0 \\ 1/m & 0 & 0 \\ 0 & 1/m & 0 \\ 0 & 0 & 1/m \end{bmatrix}$$
(37)

where g'=9.81 is the gravitational acceleration, m=1.47 is the mass, and F_a is the learned dynamics of the ground effect, represented as a 4-layer neural network. We define the goal point at $x_{\rm goal}=[0,0,0.5,0,0,0]^{\top}$. We let the discrete-time dynamics be $x(t+1)=x(t)+\dot{x}(t)\delta t$, where the simulating time step $\delta t=0.01$. For the reward function, we use $r(x)=10-\|x\|$.

We set the initial state with $p_x, p_y \in [-2, 2], p_z \in [1, 2],$ and $v_x, v_y, v_z = 0$. For the demonstrations, we use a PD controller

$$u = \begin{bmatrix} -8p_x - v_x \\ -8p_y - v_y \\ -8p_z - v_z + mg' \end{bmatrix}$$
 (38)

We collect 20 trajectories for the demonstrations, where each trajectory has 1000 time steps. For hyper-parameters in the loss function (36), we use $\eta_{\rm goal} = 100.0$, $\eta_{\rm pos} = 50.0$, $\eta_{\rm ctrl} = 1.0$.

F-16 Ground Collision Avoidance (GCA) F-16 (Heidlauf et al., 2018)¹³ is a fixed-wing fighter model. Its state space is 16D including air speed v, angle of attack α , angle of sideslip β , roll angle ϕ , pitch angle θ , yaw angle ψ , roll rate P, pitch rate Q, yaw rate R, northward horizontal displacement p_n , eastward horizontal displacement p_e , altitude h, engine thrust dynamics lag pow, and three internal integrator states. The control input is 4D including acceleration at z direction, stability roll rate, side acceleration + raw rate, and the throttle command. The dynamics are complex and cannot be described as ODEs, so the authors of the F-16 model provide look-up tables to describe the aerodynamics. The lookup tables describe an approximation of the Lipschitz real dynamics, and also since we simulate the system in a discrete way in the experiments, the look-up table does not violate our assumptions about the real dynamics. We define the goal point at h=1000. The simulating time step is 0.02.

We set the initial state with $v \in [520, 560]$, $\alpha = 0.037$, $\beta = 0$, $\phi = 0$, $\theta = -1.4\pi$, $\psi = 0.8\pi$, $P \in [-5,5]$, $Q \in [-1,1]$, $R \in [-1,1]$, $p_n = 0$, $p_e = 0$, $h \in [2600, 3000]$, $pow \in [4,5]$. For the demonstrations, we use the controller provided with the model. We collect 40 trajectories for the demonstrations, where each trajectory has 500 time steps. For hyper-parameters in the loss function (36), we use $\eta_{\rm goal} = 100.0$, $\eta_{\rm pos} = 50.0$, $\eta_{\rm ctrl} = 50.0$.

F-16 Tracking The F-16 Tracking environment uses the same model as the F-16 GCA environment. We define the goal point at $[p_n, p_e, h] = [7500, 5000, 1500]$, and $\psi = \arctan \frac{p_n}{p_e}$. The simulating time step is 0.02.

We set the initial state with $v \in [520, 560]$, $\alpha = 0.037$, $\beta = 0$, $\phi \in [-0.1, 0.1]$, $\theta \in [-0.1, 0.1]$, $\psi \in [-0.1, 0.1]$, $P \in [-0.5, 0.5]$, $Q \in [-0.5, 0.5]$,

^{13.} https://github.com/stanleybak/AeroBenchVVPython (GPL-3.0 license)

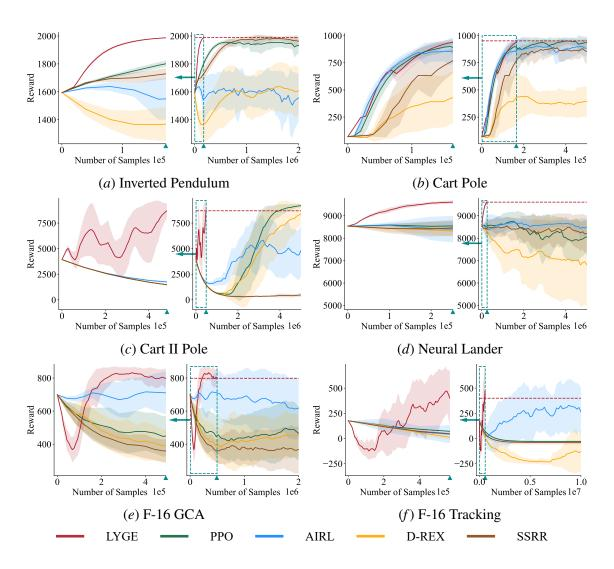


Figure 5: The expected return of LYGE and the baselines with respect to the number of samples. The dashed red line shows the converged reward of LYGE. In the right of each subplot, we show the whole curve of the expected return w.r.t. the number of samples, and since our LYGE converges too fast compared with the baselines, we zoom in the region inside the dashed rectangle and show this region in the left. The triangle on the x-axis shows the number of samples needed by LYGE to converge. The reward at 0 number of samples is the reward of demonstrations.

 $pow \in [4, 5]$. For the demonstrations, we use the controller provided with the model. We collect 40 trajectories for the demonstrations, where each trajectory has 500 time steps. For hyper-parameters in the loss function (36), we use $\eta_{\rm goal} = 100.0$, $\eta_{\rm pos} = 50.0$, $\eta_{\rm ctrl} = 1000.0$.

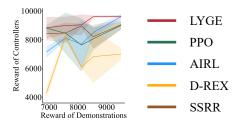


Figure 6: The reward of the learned controllers w.r.t. the reward of the demonstrations in the Neural Lander environment.

C.2. More Results

Training Process Figure 5 shows the expected rewards and standard deviations of different algorithms with respect to the number of samples used in the training process. We do not show the training processes of CLF-sparse and CLF-dense because they use all the samples from the beginning of the training. It is demonstrated that LYGE achieves similar rewards in relatively low dimensional systems Inverted Pendulum, Cart Pole, and Cart II Pole, and significantly higher rewards in relatively high dimensional systems Neural Lander, F-16 GCA, and F-16 Tracking. We can also observe that LYGE converges very fast, using about one order of magnitude fewer samples than the baselines. This supports our argument that the Lyapunov-guided exploration explores only the necessary regions in the state space and thus improving the sample efficiency. Note that the reward of LYGE decreases a bit before rising up again in the F-16 environments. This is because the reward can only measure the cumulative error w.r.t. the goal. For LYGE, before convergence, the goal is not inside the trusted tunnel \mathcal{H}^{τ} . Therefore, during the exploration stage, the learned controller guides the agent to get out of the trusted tunnel \mathcal{H}^{τ} . When this happens, there is no guarantee of the agent's behavior, so the cumulative error can increase. However, after convergence, LYGE is able to stabilize the system. The cumulative error is small and the reward is high.

Additional Ablation We provide an additional ablation to study the influence of the optimality of the demonstrations in the Neural Lander environment, as a supplement to Figure 3(a) in the main pages. The results are shown in Figure 6, which is consistent with the claims we made about this ablation in the main pages.

Numerical Comparison We provide the numerical comparison of the converged rewards of LYGE and the baselines in Table 2, corresponding to Figure 5. We can observe that LYGE performs similarly or outperforms all the baseline methods in all environments. We also provide the numerical results of the ablation studies in Table 3 and Table 4 corresponding to Figure 3 in the main text.

Videos for Learned Controllers We show the videos of the learned policies of the experiments in the file 'experiments.mp4' in the supplementary materials.

Table 2: Converged rewards and standard deviations of LYGE and the baselines in the six environments

Method	Inv Pendulum	Cart Pole	Cart II Pole	Neural Lander	F-16 GCA	F-16 Tracking
LYGE	1987 ± 2	939 ± 27	8700 ± 708	9608 ± 76	798 ± 59	340 ± 272
PPO	1933 ± 59	936 ± 53	9194 ± 149	8058 ± 795	466 ± 162	-29 ± 1
AIRL	1557 ± 173	884 ± 74	4816 ± 2466	8496 ± 355	618 ± 188	264 ± 229
D-REX	1608 ± 172	393 ± 142	8414 ± 944	6815 ± 1847	453 ± 124	-127 ± 214
SSRR	1964 ± 38	856 ± 127	463 ± 168	8205 ± 823	368 ± 143	-39 ± 19
Demo	1594 ± 58	69 ± 64	3929 ± 1056	8537 ± 96	699 ± 40	176 ± 478

Table 3: Converged reward and number of samples used of LYGE and the converged reward of baselines in the Inverted Pendulum environment with demonstrations with different optimality.

Demonstrations	1837	1773	1688	1594
LYGE	1995.63 ± 2.69	1995.38 ± 3.71	1995.00 ± 3.16	1995.52 ± 3.05
PPO	1958.74 ± 2.15	1949.79 ± 8.93	1978.03 ± 1.52	1943.27 ± 5.75
AIRL	1831.78 ± 47.37	1875.50 ± 23.55	1616.20 ± 4.62	1604.92 ± 5.97
D-REX	1888.75 ± 3.61	1772.05 ± 8.98	1831.68 ± 6.50	1646.63 ± 6.56
SSRR	1981.96 ± 0.65	1970.13 ± 0.84	1952.56 ± 1.34	1982.67 ± 0.61
Converged Samples	45333 ± 16653	58667 ± 12220	58667 ± 4619	77333 ± 12220
Demonstrations	1498	1400	1302	
LYGE	1995.28 ± 2.81	1995.41 ± 3.12	1992.91 ± 3.22	
PPO	1962.92 ± 2.80	1952.21 ± 2.34	1916.23 ± 2.95	
AIRL	1399.69 ± 11.65	1578.24 ± 11.39	1154.61 ± 7.45	
D-REX	1620.61 ± 12.01	1649.49 ± 6.22	1053.79 ± 3.22	
SSRR	1952.05 ± 1.73	1756.77 ± 62.98	1944.05 ± 5.48	
Converged Samples	101333 ± 16653	104000 ± 21166	98667 ± 4619	

Appendix D. Discussions

D.1. Verification of the Learned CLFs

The focus of this paper is to use the learned CLF to guide the exploration and synthesize feedback controllers for high-dimensional unknown systems. The experimental results show that the learned controllers are goal-reaching, and we find that the learned CLF satisfies the conditions in the majority of the trusted tunnel, and the learned CLF can successfully guide the controller to explore the useful subset of the state space. However, we do not claim that our learned CLF is formally verified. Although the theories we provide suggest that the learned CLF satisfies the CLF conditions (2) under certain assumptions, these assumptions may not be satisfied in experiments. For example, we cannot theoretically guarantee that the loss always ϵ' -robustly converges on any system. If we want to verify the learned CLF is valid in the whole trusted tunnel, additional verification tools are

ϵ Reward	$0.01 \\ 895 \pm 1$	$0.10 \\ 988 \pm 6$	1.00 969 ± 22	10.00 96 ± 36	100.00 17 ± 1
λ Reward	0.01 147 ± 12	0.10 465 ± 430	$1.00 \\ 969 \pm 22$	$10.00 \\ 896 \pm 1$	$100.00 \\ 895 \pm 1$
$\eta_{ ext{ctrl}}$ Reward	$10 \\ 342 \pm 475$	100 619 ± 500	$1000 \\ 969 \pm 22$	$10000 \\ 984 \pm 4$	$100000 \\ 894 \pm 1$

Table 4: Numerical results of the ablations on ϵ , λ , and η_{ctrl} .

needed, including SMT solvers (Gao et al., 2012; Chang et al., 2019), Lipschitz-informed sampling methods (Bobiti and Lazar, 2018), etc. However, these verification tools are known to have poor scalability and thus generally used in systems with dimensions less than 6 (Chang et al., 2019; Zhou et al., 2022). Scalable verification for the learned CLFs remains an open problem.

D.2. Possible Future Directions

Our algorithm can also benefit from the verification tools. For instance, SMT solvers allow us to find counterexamples to augment the training data to make our learned CLF converge faster. In addition, *almost Lyapunov functions* (Liu et al., 2020) show that the system can still be stable even if the Lyapunov conditions do not hold everywhere. We are excited to explore these possible improvements in our future work.

Appendix E. Details about the Extensions

E.1. Learning Control Contraction Matrices with Unknown Dynamics

In Section 7 in the main text, we introduced that our algorithm can also be directly applied to learn Control Contraction Matrices (CCMs) in environments with unknown dynamics. Here we provide more details.

We consider the control-affine systems

$$\dot{x} = f(x) + g(x)u \tag{39}$$

where $x \in \mathcal{X} \subseteq \mathbb{R}^{n_x}$ is the state, $u \in \mathcal{U} \subseteq \mathbb{R}^{n_u}$ is the control input. The tracking problem we consider is to design a controller $u = \pi(x, x^*, u^*)$, such that the controlled trajectory x(t) can track any target trajectory x(t) generated by some reference control u(t) when u(t) is near u(t).

CCMs are widely used to provide contraction guarantees for tracking controllers. A fundamental theorem in CCM theory (Manchester and Slotine, 2017) says that if there exists a metric M(x) and a constant $\lambda > 0$, such that

$$g_{\perp}^{\top} \left(-\partial_f W(x) + \widehat{\frac{\partial f(x)}{\partial x} W(x)} + 2\lambda W(x) \right) g_{\perp} \prec 0$$
 (40a)

$$g_{\perp}^{\top} \left(\partial_{g_j} W(x) - \frac{\widehat{\partial g_j(x)}}{\partial x} W(x) \right) g_{\perp} = 0, \quad j = 1, ..., n_u$$
 (40b)

where $g_{\perp}(x)$ is an annihilator matrix of g(x) satisfying $g_{\perp}^{\top}(x)g(x) = 0$, $W(x) = M(x)^{-1}$ is the dual metric, g_j is the j-th column of matrix g, and for a matrix P, $\widehat{P} = P + P^{\top}$, then there exists a

controller $u = \pi(x, x^*, u^*)$, such that the controlled trajectory x(t) will converge to the reference trajectory $x^*(t)$ exponentially. Such controller can be find by satisfying the following condition:

$$\dot{M} + \widehat{M(A + gK)} + 2\lambda M \prec 0 \tag{41}$$

where $A = \frac{\partial f}{\partial x} + \sum_{i=1}^{n_u} u^i \frac{\partial g_i}{\partial x}$, u^i is the *i*-th element of the vector u, and $K = \frac{\partial u}{\partial x}$. We use a similar framework as LYGE to learn the CCM in unknown systems. Since CCM theories require the environment dynamics to be control-affine, we change the model of the dynamics to be $\hat{h}_{\alpha,\beta}^{\tau}(x,u) = f_{\alpha}^{\tau}(x) + g_{\beta}^{\tau}(x)u$, where $f_{\alpha}^{\tau}(x) : \mathbb{R}^{n_x} \to \mathbb{R}^{n_x}$ and $g_{\beta}^{\tau}(x) : \mathbb{R}^{n_x} \to \mathbb{R}^{n_x} \times \mathbb{R}^{n_u}$ are neural networks with parameters α and β . Given imperfect demonstrations, we still first use imitation learning to learn an initial controller $\pi_{\text{init}}(x, x^*, u^*)$, and fit the local model $\hat{h}^0_{\alpha,\beta}(x, u)$. In order to find $g_{\perp}(x)$, we need the learned $g_{\beta}^{\tau}(x)$ to be sparse so that we can hand-craft $g_{\perp}(x)$ for it, so we add the Lasso regression term in the loss $\mathcal{L}_{\mathrm{dvn}}$:

$$\mathcal{L}_{\text{dyn}}^{\tau}(\alpha,\beta) = \frac{1}{N} \sum_{x(t),u(t),x(t+1)\in\mathcal{D}_{x}^{\tau}} \left\| x(t+1) - x(t) - \hat{h}_{\alpha,\beta}^{\tau}(x(t),u(t)) \right\|^{2} + \mu_{\text{dyn}}(\|\alpha\|^{2} + \|\beta\|^{2} + \|\beta\|_{1})$$
(42)

where $\|\beta\|_1$ is the 1-norm of β . Then, we jointly learn the controller and the corresponding CCM inside \mathcal{H}^{τ} . We parameterize the controller and the dual metric using neural networks $\pi_{\phi}^{\tau}(x, x^*, u^*)$ and $W_{\theta}^{\tau}(x)$ with parameters ϕ and θ , and train them by replacing the CLF loss $\mathcal{L}_{\text{CLF}}^{\tau}$ in the main text with the following loss:

$$\mathcal{L}_{\text{CCM}}^{\tau} = \frac{1}{N} \sum_{(x, x^*, u^*) \in \mathcal{D}_x^{\tau}} \left[L_{\text{PD}}(-C_1(x; \theta)) + \sum_{j=1}^{n_u} \|C_2^j(x; \theta)\|_F + L_{\text{PD}}(-C_u(x, x^*, u^*; \phi)) \right]$$
(43)

where $C_1(x;\theta)$, $C_2(x;\theta)$, and $C_u(x,x^*,u^*;\phi)$ are the LHS of Equation (40a), Equation (40b), and Equation (41), respectively. $\|\cdot\|_F$ is the Frobenius norm. L_{PD} is the loss function to make its input positive definite. In our implementation, we use $L_{PD}(\cdot) = \frac{1}{N} \sum \text{ReLU}(\lambda(\cdot))$, where $\lambda(\cdot)$ is the eigenvalues. Note that θ is not a parameter of C_u since we only use C_u to find the controller. For more detailed discussions of the loss functions, one can refer to Sun et al. (2021) and Chou et al. (2021). Once we have the learned controller, we apply it in the environment to collect more data and enlarge the trusted tunnel \mathcal{H} , following the same process of LYGE. We repeat this process several times until convergence.

E.2. Experimental Details of CCM

E.2.1. IMPLEMENTATION DETAILS

We implement our algorithm using the PyTorch framework (Paszke et al., 2019) based on the CCM repository ¹⁴ (Sun et al., 2021). The neural networks in the dynamics model $f_{\alpha}^{\tau}(x)$ and $g_{\beta}^{\tau}(x)$ have two hidden layers with size 128 and Tanh as the activation function. We parameterize our controller using

$$\pi_{\phi}^{\tau}(x, x^*, u^*) = \omega_2^{\tau}(x, x^*) \cdot \tanh\left(\omega_1^{\tau}(x, x^*) \cdot (x - x^*)\right) + u^* \tag{44}$$

^{14.} https://github.com/MIT-REALM/ccm

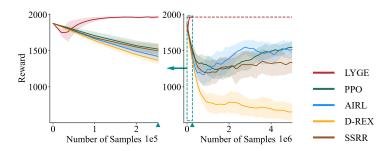


Figure 7: The expected return w.r.t. the number of samples in Dubins car path tracking environment.

Table 5: Converged Reward, Number of Samples, and Tracking Error of our algorithm and baselines in the Dubins car path tracking environment

Method	Converged Reward	Number of Samples (k)	Mean Tracking Error
Ours	1966.91 ± 15.42	252	0.0228 ± 0.0073
PPO	1547.52 ± 74.74	5000	0.597 ± 0.157
AIRL	1517.81 ± 119.11	5000	0.494 ± 0.255
D-REX	653.46 ± 114.71	5000	0.701 ± 0.166
SSRR	1334.08 ± 155.85	5000	0.476 ± 0.214

where $\omega_1^{\tau}(x,x^*)$ and $\omega_2^{\tau}(x,x^*)$ are two neural networks with two hidden layers with size 128 and Tanh as the activation function. Therefore, we have $x=x^*\implies u=u^*$ by construction. We model the dual metric using

$$W_{\theta}^{\tau}(x) = C^{\tau}(x)^{\top} C^{\tau}(x) + \underline{\omega} I \tag{45}$$

where $C(x) \in \mathbb{R}^{n_x \times n_x}$ is a neural networks with two hidden layers with size 128 and 128 and

E.2.2. ENVIRONMENT

We test our algorithm in a Dubins car path tracking environment. The state of the Dubins car is $x = [p_x, p_y, \psi, v]^\top$, where p_x, p_y are the position of the car, ψ is the heading, and v is the velocity. The control input is $u = [\omega, a]^\top$ where ω is the angular acceleration and a is the longitudinal acceleration. The dynamics is given by $\dot{x} = f(x) + g(x)u$, with

$$f(x) = [v\cos\psi, v\sin\psi, 0, 0]^{\top}$$

$$g(x) = \begin{bmatrix} 0 & 0 \\ 0 & 0 \\ 1 & 0 \\ 0 & 1 \end{bmatrix}$$
(46)

We set the initial state with $p_x, p_y \in [-0.2, 0.2]$, $\psi \in [-0.5, 0.5]$, and $v \in [0, 0.2]$. For the demonstrations, we use the LQR controller solved with the error dynamics. We collect 20 trajectories for the demonstrations with randomly generated reference paths, where each trajectory has 1000 time steps. For the reward function, we use $r(x) = 2 - \|(p_x, p_y) - (p_x^*, p_y^*)\|$, where (p_x^*, p_y^*) is the position on the reference path.

E.2.3. More Results

Training Process In Section 6 we compare the tracking error of our algorithm and the baselines. Here in Figure 7 we also provide the expected rewards and standard deviations of our algorithm and the baselines w.r.t. the number of samples used in the training process. We can observe that our algorithm reaches the highest reward and converges much faster than the baselines.

Numerical Results We provide more detailed numerical results here. In Table 5, we show the converged reward, the number of samples used in training, and the mean tracking error of our algorithm and the baselines. We can observe that our algorithm achieves the highest reward and the lowest mean tracking error, with a large gap compared with other algorithms. In addition, the samples we used in training are more than one order of magnitude less than other algorithms.