# arXiv:2305.10804v2 [cond-mat.str-el] 23 Aug 2023

# Ab-initio overestimation of the topological region in Eu-based compounds

Giuseppe Cuono<sup>1</sup>, <sup>1, \*</sup> Raghottam M. Sattigeri<sup>1</sup>, <sup>1, †</sup> Carmine Autieri<sup>1</sup>, <sup>1, ‡</sup> and Tomasz Dietl<sup>1</sup>

<sup>1</sup>International Research Centre MagTop, Institute of Physics,

Polish Academy of Sciences, Aleja Lotników 32/46, PL-02668 Warsaw, Poland

(Dated: August 24, 2023)

An underestimation of the fundamental band gap values by the density functional theory within the local density approximation and associated approaches is a well-known challenge of *ab-initio* electronic structure computations. Motivated by recent optical experiments [D. Santos-Cottin *et al.*, arXiv:2301.08014], we have revisited first-principle results obtained earlier for EuCd<sub>2</sub>As<sub>2</sub> and extended the computational studies to the whole class of systems EuCd<sub>2</sub>X<sub>2</sub> (X = P, As, Sb, Bi), to EuIn<sub>2</sub>X<sub>2</sub> (X = P, As, Sb), and to nonmagnetic AEIn<sub>2</sub>As<sub>2</sub> (AE= Ca, Sr, Ba) employing a hybrid functional method. We find that our approach provides the magnitude of the energy gap for EuCd<sub>2</sub>As<sub>2</sub> in agreement with the experimental value. Actually, our results indicate that EuSn<sub>2</sub>As<sub>2</sub>, BaIn<sub>2</sub>As<sub>2</sub>, EuCd<sub>2</sub>Bi<sub>2</sub> and EuCd<sub>2</sub>SbBi are robust topological insulators, while all other compounds are topologically trivial semiconductors. The trivial band gaps of EuCd<sub>2</sub>P<sub>2</sub>, EuCd<sub>2</sub>As<sub>2</sub> and EuCd<sub>2</sub>Sb<sub>2</sub> are in the range of 1.38-1.48 eV, 0.72-0.79 eV and 0.46-0.49 eV, respectively. The topologically trivial Eu-based systems are antiferromagnetic semiconductors with a strong red shift of the energy gap in a magnetic field caused by the exchange coupling of the band states to spins localized on the 4*f*-shell of Eu ions. Additionally, the EuIn<sub>2</sub>X<sub>2</sub> (X = P, As) compounds show altermagnetic exchange-induced band spin-splitting, particularly noticeable in the case of states derived from 5*d*-Eu orbitals.

# I. INTRODUCTION

Surprising physics of magnetic topological materials and possible applications in sensors, metrology, computing, and catalysis [1] have triggered experimental and computational search for compounds with robust topological functionalities coexisting with or brought about by a magnetic order. In particular, high-throughput first-principles calculations, implementing the density functional theory (DFT) within the generalized gradient approximation (GGA)+Hubbard U, indicated that 130 compounds out of 430 magnetic materials studied have topological phases when scanning U [2]. This outcome is encouraging and makes timely the question to what extent more computationally expensive but more reliable approaches will modify the theory predictions. In particular, it has been established that Hedin's GWapproach [3] or the hybrid functional method [3–5] describe correctly band gaps of semiconductors and insulators, alleviating the deficiency of the conventional DFT implementations predicting too small or even negative fundamental energy gaps for narrow-gap semiconductors.

One of the relevant material families is  $EuCd_2X_2$  (X = P, As, Sb) pnictides that show antiferromagnetic (AFM) ordering below 11 K [6] and crystallize in the CaAl<sub>2</sub>Si<sub>2</sub>-type structure (space group  $P\bar{3}m1$ ), in which Cd<sub>2</sub>As<sub>2</sub> layers are separated by the trigonal Eu layers. According to experimental and theoretical results, the ground state of the considered systems shows an in-plane A-type AFM ordering [7, 8]. Within GGA + U, if the Néel vector is

out-of-plane, we have a Dirac band [7, 9, 10], which becomes gapped for the in-plane spin directions [7–11]. The resulting gap is in a single meV range, and the system can then be classified as an antiferromagnetic crystalline topological insulator characterized by the topological index  $Z_4 = 2$  [10]. Interestingly, if non-zero magnetization appears, the GGA+U computations indicate that the Dirac states evolve into a pair of Weyl bands [10–15].

Experimentally observed colossal negative magnetoresistance, showing a sharp maximum at Néel temperature, was usually linked to that topological phase transition and the chiral anomaly specific to the Weyl systems [14]. The picture implied by the GGA+U computations appeared also consistent with ARPES results, though only the valence band portion of the band structure was visualized in available samples [10, 11, 13, 15]. Furthermore, EuCd<sub>2</sub>As<sub>2</sub> in a form of ferromagnetic quintuple layers was theoretically studied, and the presence of a topological transition between the quantum anomalous Hall insulator and quantum spin Hall insulator under an electric field predicted [16].

Motivated by the recent optical studies on high-purity EuCd<sub>2</sub>As<sub>2</sub> [17], we have carried out *ab-initio* computations for EuCd<sub>2</sub>X<sub>2</sub> (X = P, As, Sb, Bi) employing the Heyd-Scuseria-Ernzerhof (HSE) hybrid functional [18] and compared the results to those obtained within the standard GGA+U approach or with the use of the strongly constrained and appropriately normed (SCAN) functional [19]. Our findings confirm that the system energy is lower for the AFM spin configuration compared to the ferromagnetic spin arrangement in the whole pnictide series. Furthermore, we find that EuCd<sub>2</sub>Bi<sub>2</sub> and EuCd<sub>2</sub>SbBi are antiferromagnetic topological semimetals, whereas the remaining three compounds are magnetic semiconductors with a direct gap  $E_g$  at the Brillouin zone center, and with the 4f-band at least 1.5 eV

<sup>\*</sup> gcuono@magtop.ifpan.edu.pl

 $<sup>^{\</sup>dagger}\ rsattigeri@magtop.ifpan.edu.pl$ 

<sup>&</sup>lt;sup>‡</sup> autieri@magtop.ifpan.edu.pl

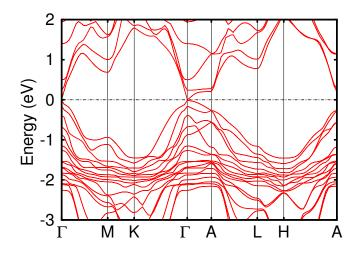


FIG. 1. Band structure in the AFMa configuration of  $EuCd_2As_2$  by using GGA+U with U = 7 eV on the f-orbitals of Eu. The Fermi energy is set to zero. The k-path is described in the Appendix A.

below the top of the valence band. Importantly, the determined range of  $E_q = 0.72 \cdot 0.79 \,\mathrm{eV}$  for EuCd<sub>2</sub>As<sub>2</sub> within HSE+U, is in good agreement with the experimental value  $E_g = 0.77 \,\text{eV}$  [17]. Finally, we show that a change of  $E_q$  on going from AFM to FM spin arrangements is in accord with the observed red-shift of the band gap in a magnetic field [17]. We conclude that DFT results within GGA+U approach tend to overestimate the abundance of topological materials as shown for other material classes [20, 21]. At the same time, however, the material family of  $EuCd_2X_2$  (X = P, As, Sb) pnictides constitutes a worthwhile playground for studying the interplay of localized magnetism and quantum localization in semiconductors, which results in colossal negative magnetoresistance that is not well understood [22], despite that several decades have elapsed since its observation in AFM EuTe [23]. At the same time, encouraging results found here on the topological robustness of  $EuCd_2Bi_2$  in either bulk or 2D form [24], call for experimental verifications.

Furthermore, we have also investigated other materials with similar compositions and magnetism but different space groups. In particular,  $EuIn_2As_2$  (space group  $P6_3/mmc$ ) is known to be one of the few bulk axion insulators not protected by inversion symmetry proposed until now [25, 26]. Non-magnetic  $AEIn_2As_2$  (AE = Ca, Sr, Ba) compounds (also space group  $P6_3/mmc$ ) were found to be topological insulators within GGA [27, 28].  $EuSn_2As_2$  (space group  $R\bar{3}m$ ) was shown experimentally to be an axion insulator [29, 30]. Establishing topological classes of those compounds is certainly relevant for future investigations. If not mentioned otherwise, the calculations presented here include the spin-orbit coupling (SOC). Further details on the computational methodology are given in Appendix A.

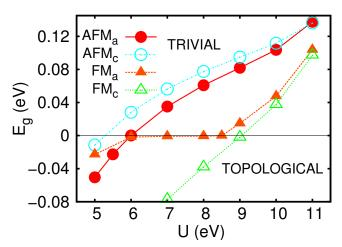


FIG. 2. Energy gap  $E_g$  for EuCd<sub>2</sub>As<sub>2</sub> as a function of the Coulomb repulsion energy U. The solid red line, the dotdashed cyan line, the dashed orange line and the dotted green line are obtained in GGA+U approximation and they are in the AFM phase with the spins oriented in the *a-b* plane and along the *c*-axis and in the FM phases with spins oriented in the *a-b* plane and along the *c*-axis, respectively. For the negative values of  $E_g$  we are in the topological phase, while for positive values we are in the trivial phase.

# II. ELECTRONIC PROPERTIES OF $EuCd_2As_2$ WITHIN GGA+U

Regarding EuCd<sub>2</sub>As<sub>2</sub>, we have used the experimental lattice constants a = b = 4.44 Å and c = 7.33 Å and the atomic positions reported in Ref. 7. We start by investigating the electronic properties of EuCd<sub>2</sub>As<sub>2</sub> in the AFM ground state within the standard GGA+U approach employing, however, a larger U value than in the previous studies, U = 7 eV, which appears more appropriate for open 4f shells, as discussed in Appendix B. As shown in Fig. 1, for this value of U = 7 eV, the f-states of Eu form flat bands located at around 1.5-2.0 eV below the Fermi level. Furthermore, the system is in a trivial phase, though the band gap is rather small,  $E_g = 40 \text{ meV}$ .

Because of the exchange and spin-orbit interactions, the band gap strongly depends on the magnetic configuration of Eu spins. Therefore, we consider four different collinear magnetic configurations: AFM and FM orderings with the Eu spins oriented in the a-b plane (denoted as AFMa and FMa) and along the c-axis (AFMc and FMc). Figure 2 shows the calculated band gap  $E_g(\Gamma) = E_s^{\text{Cd}}(\Gamma) - E_p^{\text{As}}(\Gamma)$  as a function of the Coulomb repulsion energy U for the four magnetic configurations. In the trivial phase, the  $E_g$  value is positive and indicates the trivial band arrangement such that  $E_q = E_e - E_{hh}$ , where  $E_e$  is the energy of the conduction band bottom and  $E_{hh}$  is the heavy-hole energy at the valence band top. If  $E_q$  is negative, we are in the topological phase and  $E_q$ indicates the magnitude of the band inversion. For all the magnetic configurations, the gap increases as a function

of U. For the AFMa ground state, there is a transition from the topological to the trivial phase for U = 6.0 eV, while it occurs around 5.5 eV for the AFMc case. For the FM phases, the transition is around U = 9.0 eV. For all values of U, the FMc phase has a lower gap than the AFM phases, therefore, an applied magnetic field along the caxis will always decrease the band gap. Within GGA+U, the low energy bands are of s-Cd, s-As, and p-As orbitals that are treated within a simple GGA. Therefore, additional effort is required to improve the band gap problem for these wide bands.

# III. ELECTRONIC PROPERTIES OF $EuCd_2As_2$ BEYOND GGA+U

To handle the energy gap problem for wide bands originating from s, p, and d cation and anion orbitals, we use the HSE and SCAN functionals. Within our approach, strong correlations within the f shell are additionally described by the Coulomb repulsion energy U. In Fig. 3(a), we report  $E_q$  magnitudes obtained within different computational methods at the same value of  $U = 7 \,\mathrm{eV}$ . We show the results in both AFMa and FMc spin configurations. Our value of  $E_g$  within the GGA+U approach matches previous computational results. However, the  $E_g$  value within the HSE method is larger by  $0.7 \,\mathrm{eV}$  compared to the GGA+U outcome. Interestingly, in the case of topologically nontrivial quintuple layers of XMnY AFM materials series, the magnitude of the inverted bandgap appears also larger within HSE than that obtained employing the GGA+U method [31, 32].

We also report the energy difference per formula unit  $\Delta E$  between the FM*c* and AFM*a* spin arrangements in Fig. 3(b), where we show that the AFM*a* is always the ground state, as observed experimentally. However, the value of  $\Delta E$  is relatively small allowing to manipulate the magnetic phase from AFM to FM under the applied magnetic field along the *c*-axis. We note that the size of the gap is related to the energetic stability of the magnetic phases. When the difference between the gaps  $E_g$  of the AFM and FM phases becomes larger for a given method, the energy difference  $\Delta E$  configurations becomes larger too, attending 2 meV for the SCAN+U approach.

Assuming U = 7 eV, the band gap of 0.79 eV, obtained within HSE+U, matches the experimental value from optical measurements,  $E_g = 0.77 \text{ eV}$  [17]. The band gap decreases by 125 meV in the magnetic fields of 2 T at which Eu spin magnetization saturates [17]. In our calculations with HSE+U we have a  $\Delta E_g = 102 \text{ meV}$  between the AFMa and FMc phases. In the SCAN+U approach, we have  $\Delta E_g = 186 \text{ meV}$  while in GGA+U we find  $\Delta E_g = 112 \text{ meV}$ . This gap reduction can be entirely attributed to the exchange spin-splittings at the  $\Gamma$  point of the highest valence band and lowest conduction band due to the presence of 4f-Eu in the highest valence band and 6s-Eu in the lowest conduction band (see Appendix C for more information). Regarding the directions of

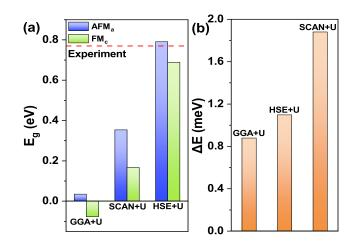


FIG. 3. Electronic properties of EuCd<sub>2</sub>As<sub>2</sub> within different exchange-correlation functionals with the same U = 7 eV. (a)  $E_g$  obtained within GGA+U, SCAN+U, HSE+U for the AFMa and FMc phases. The dashed red horizontal line indicates the experimental band gap [17]. (b) Total energy difference per formula unit  $\Delta E$  between the FMc and AFMa phases for different approximations.

Eu spins, in agreement with experimental observations [7, 14], we find that the Néel vector is rather in-plane than parallel to the c axis, E(AFMa) < E(AFMc), with a tiny magnetocrystalline anisotropy of 0.2 meV per the formula unit.

In Fig. 4(a), we report  $E_q$  for the AFMa configuration as a function of U obtained combining the HSE exchangecorrelation functional with the addition of the Coulomb repulsion energy U for f electrons. For comparison, we also report the results within the SCAN+U approach. We can see that for all the investigated U values we are in the trivial phase. Within SCAN+U approach even a small value of  $U = 3.0 \,\mathrm{eV}$  leads to a sizeable trivial band gap. The use of the SCAN without U produces f-electrons very close to the Fermi level which is an unphysical result, therefore, we do not report the band gap for SCAN only. With the use of the HSE functional, we have a trivial band gap of 0.59 eV. This band gap increases up to  $0.72-0.79 \,\mathrm{eV}$  within the HSE+U approach and the 4f band moves down in energy (see Appendix D). Therefore, we have a sizeable trivial band gap for all values of U which means that  $EuCd_2As_2$  is a robust trivial insulator. The HSE method opens the trivial band gap between s-Cd, s-As, and p-As wide bands, however, it misses the position of the 4f-levels and the band gap becomes slightly underestimated. Thus, we need to use the HSE functional to correctly describe the wide bands and add U for positioning properly the *f*-levels. However, U as small as  $1.5 \,\mathrm{eV}$  is sufficient to reproduce the experimental positions of f levels' within the HSE+Uapproach (see Appendix D).

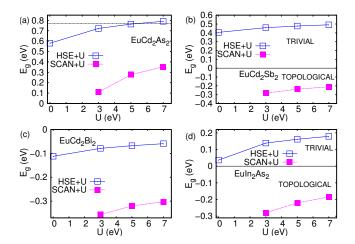


FIG. 4.  $E_g$  for (a) EuCd<sub>2</sub>As<sub>2</sub>, (b) EuCd<sub>2</sub>Sb<sub>2</sub>, (c) EuCd<sub>2</sub>Bi<sub>2</sub> and (d) EuIn<sub>2</sub>As<sub>2</sub> as a function of the Coulomb repulsion in the AFM*a* configuration by considering HSE+*U* (blue solid line) and SCAN+*U* (purple dashed line). The horizontal dashed line for EuCd<sub>2</sub>As<sub>2</sub> represents the experimental value[17].

# IV. OTHER MEMBERS OF THE $EuCd_2As_2$ FAMILY

We performed the calculations also for  $EuCd_2P_2$ ,  $EuCd_2Sb_2$ , and  $EuCd_2Bi_2$  that have the same space group as  $EuCd_2As_2$ , namely  $P\bar{3}m1$ .

Regarding EuCd<sub>2</sub>P<sub>2</sub>, we have used the lattice constants a = b = 4.32 Å and c = 7.18 Å and the atomic positions reported in Ref. 33. For EuCd<sub>2</sub>Sb<sub>2</sub> we have used the lattice constants a = b = 4.69 Å and c = 7.72 Å and the atomic positions reported in Ref. 34, while for EuCd<sub>2</sub>Bi<sub>2</sub> we have relaxed the volume and the atomic positions since the experimental values are not available. We have used a = b = 4.92 Å and c = 7.95 Å with a reasonable ratio of c/a = 1.62 while for the experimental volume of the other compounds we get c/a = 1.64-1.66. In this material class, the theoretical volumes are larger by 1-2% than the experimental volumes and larger volumes produce more topology. Therefore, heavier atoms increase volume, SOC and bandwidth, all properties that increase the band inversion.

In Fig. 4(b), we show  $E_g$  for EuCd<sub>2</sub>Sb<sub>2</sub> as a function of U by considering HSE+U and SCAN+U functionals, EuCd<sub>2</sub>Sb<sub>2</sub> is trivial in the HSE+U case while it is topological in the SCAN+U implementation. Moving to EuCd<sub>2</sub>Bi<sub>2</sub>, we find this material to be topological. The inverted band gap is 0.11 eV within the HSE approach. The ground state is always AFM with  $\Delta E = 2.05 \text{ meV}$ within GGA+U;  $\Delta E = 4.35 \text{ meV}$  within SCAN+U;  $\Delta E = 1.71 \text{ meV}$  within HSE+U, with U = 7 eV, the easy axis is in-plane as for EuCd<sub>2</sub>As<sub>2</sub> with the magnetocrystalline anisotropy of 0.5 meV per formula unit. In Fig. 4(c) we show  $E_g$  for EuCd<sub>2</sub>Bi<sub>2</sub> as a function of U by considering HSE+U and SCAN+U functionals.

To check the structural stability of EuCd<sub>2</sub>Bi<sub>2</sub>, we per-

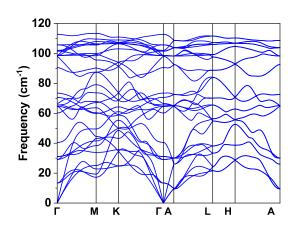


FIG. 5. Phonon dispersion curves of EuCd<sub>2</sub>Bi<sub>2</sub> for the fully relaxed crystal structure within GGA+U with U = 7 eV.

formed phonon calculations within density functional perturbation theory approximation. The phonon dispersion curves are reported in Fig. 5 which indicate the absence of imaginary frequencies in the entire Brillouin zone. This implies that the calculated crystal structure of EuCd<sub>2</sub>Bi<sub>2</sub> is dynamically stable. In the literature, there is also a calculation of the phonons for non-magnetic phase with *f*-levels in the core for the EuCd<sub>2</sub>As<sub>2</sub> [35, 36].

The band structure of  $EuCd_2Bi_2$  for different exchange functionals is plotted in Fig. 6, we can see how there are very few differences between GGA+U and HSE+U.

There is a change in the band order at the  $\Gamma$  point in EuCd<sub>2</sub>Bi<sub>2</sub> compared to EuCd<sub>2</sub>As<sub>2</sub>. The band gap as a function of U band gap increases as a function of Uand suggests a topological behavior. We plot the band structure along  $\Gamma$ -M and  $\Gamma$ -K of the EuCd<sub>2</sub>Bi<sub>2</sub> without and with SOC in Fig. 7. We can observe that the SOC disentangles valence bands from the conduction bands as usual in topological systems creating in this case a topological semimetal. The trivial band gap decreases as the anion becomes heavier until the system becomes topological semimetal for the case of Bi.

Due to the large band inversion in the Bi-compound, the topological band arrangement persists substituting Bi with Sb. Indeed, properties of EuCd<sub>2</sub>SbBi are similar to EuCd<sub>2</sub>Bi<sub>2</sub>, as shown in Appendix F.

Plotting the band structure along particular k-paths, including  $L_1$  and  $L_2$  directions (see the Appendix A), we can look for altermagnetic signatures, i.e., for the exchange-induced spin-splitting of bands in the AFM phase [37, 38]. The compounds with space group  $P\bar{3}m1$ are not altermagnetic as shown in Fig. 8(a), while according to the data presented in Fig. 8(b) the compounds with the space group  $P6_3/mmc$  show altermagnetism.

As a summary, we report in Fig. 9(a) the obtained band gap values for  $EuCd_2X_2$  (X = P, As, Sb, Bi) compounds within the HSE approach. As seen, the trivial

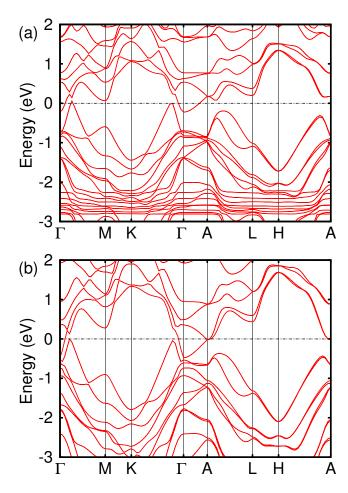


FIG. 6. Band structure of  $EuCd_2Bi_2$  in the AFMa configuration by considering (a) GGA+U and (b) HSE+U with U = 7 eV between -3 and 2 eV. The Fermi level is set at zero energy.

band gap decreases as the X element becomes heavier and relativistic effects, such as spin-orbit splitting and the mass term, larger. The compound with the lightest atom P is the most trivial (see Appendix E).

# V. OTHER SIMILAR FAMILIES OF COMPOUNDS

We move now to EuIn<sub>2</sub>As<sub>2</sub> [25, 39, 40] that crystallizes in a hexagonal Bravais lattice with the space-group P6<sub>3</sub>/mmc [41–43]. We have used the lattice parameters a = b = 4.21 Å and c = 17.89 Å and the atomic positions reported in Ref. 41. In Fig. 4(d), we show  $E_g$ for EuIn<sub>2</sub>As<sub>2</sub> as a function of U. It was proposed that EuIn<sub>2</sub>As<sub>2</sub> could host higher-order topology [29], however, within the HSE approach this material is a trivial insulator. For all the investigated U values, the system is trivial within the HSE+U approach but topological employing the SCAN+U method, so that EuIn<sub>2</sub>As<sub>2</sub> is closer to the topological regime compared to EuCd<sub>2</sub>As<sub>2</sub>. Regard-

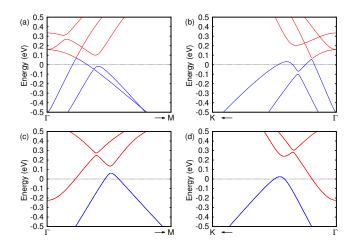


FIG. 7. Band structure of EuCd<sub>2</sub>Bi<sub>2</sub> in the AFM*a* configuration without [panels (a) and (b)] and with spin-orbit coupling [panels (c) and (d)] along the  $\Gamma$ -M [panels (a) and (c)] and  $\Gamma$ -K directions [panels (b) and (d). The valence bands are plotted in blue, while the conduction bands are plotted in red. The Fermi level is set at zero energy.

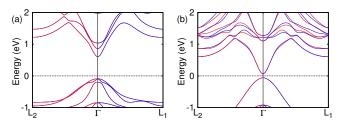


FIG. 8. Band structure of (a)  $EuCd_2As_2$  and (b)  $EuIn_2As_2$ along the path  $L_2$ - $\Gamma$ - $L_1$  in the AFM phase without spin-orbit coupling and with the HSE functional. We plot in blue the spin-up channel and in red the spin-down channel. In panel (a), the red and blue lines perfectly overlap along both kpaths. The Fermi energy is set to zero.

ing the band structure, the P6<sub>3</sub>/mmc symmetry shows altermagnetism [37] on the contrary to  $P\bar{3}m1$ , as depicted in Figs. 8(a,b). Interestingly, the largest altermagnetic spin-splitting, reaching 150 meV in the conduction band, appears for band states derived from 5*d*-orbitals of Eu, which reflects a relatively strong intraatomic *d*-*f* exchange. In general, we note that it is difficult to find magnetic topological insulators showing altermagnetism and this material class appears as a worthwhile candidate.

We have studied also the Eu-based systems in the R $\bar{3}$ m phase. We have found that EuIn<sub>2</sub>Sb<sub>2</sub> is always trivial, while EuSn<sub>2</sub>As<sub>2</sub> is topological within the HSE approach. For EuIn<sub>2</sub>Sb<sub>2</sub>, we have used the lattice constants a = b = 4.58 Å and c = 27.79 Å [44]. For EuSn<sub>2</sub>As<sub>2</sub>, we have used the lattice constants a = b = 4.21 Å and c = 26.46 Å [45]. A more extended discussion is presented in Appendix E.

Regarding nonmagnetic compounds with space group P6<sub>3</sub>/mmc, the lattice constants that we have used are a = b = 4.22 Å and c = 17.97 Å for CaIn<sub>2</sub>As<sub>2</sub>; a = b =

TABLE I. Summary of topology classes for selected materials and computational methods. We divide the compounds into three columns: in the first column there are the compounds trivial within GGA+U, SCAN/SCAN+U and HSE/HSE+U, in the second column there are the compounds that are trivial within HSE/HSE+U, in the last column there are compounds topological within any exchange-correlation functional. Going from left to right in the table, one of the atoms becomes heavier and the systems become more topological.

Space group	Robust Trivial Insulator	Trivial in $HSE/HSE+U$	Topological in $HSE/HSE+U$
		Topological in SCAN/SCAN+ $U$	
$P\bar{3}m1$ (No. 164)	$EuCd_2P_2, EuCd_2As_2$	$EuCd_2Sb_2$	$EuCd_2SbBi^{\dagger}, EuCd_2Bi_2^{\dagger}$
$P6_3/mmc$ (No. 194)	$EuIn_2P_2$	$EuIn_2As_2$	-
$P6_3$ /mmc (No. 194) nonmagnetic	$CaIn_2As_2$	-	$SrIn_2As_2^*, BaIn_2As_2$
$R\bar{3}m$ (No. 166) FM phase	$EuIn_2Sb_2$	-	$EuSn_2As_2$

\*This compound has a tiny topological band gap of 13 meV within HSE, so it is not considered as a robust topological material. <sup>†</sup> These compounds are topological semimetals within both GGA+U and HSE.

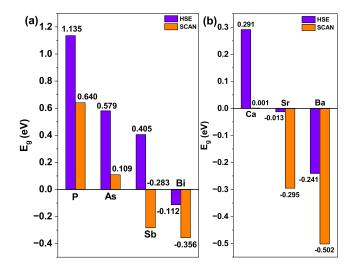


FIG. 9.  $E_g$  for different compounds belonging to the same family by considering HSE and SCAN. (a) Band gap of EuCd<sub>2</sub>X<sub>2</sub> (X = P, As, Sb, Bi) in the AFM*a* phase, since SCAN does not return realistic results we plot SCAN+*U* with U = 3 eV. (b) Band gap of AEIn<sub>2</sub>As<sub>2</sub> (AE=Ca, Sr, Ba).

4.31 Å and c = 18.36 Å for SrIn<sub>2</sub>As<sub>2</sub>; a = b = 4.39 Å and c = 18.83 Å for BaIn<sub>2</sub>As<sub>2</sub> obtained from Ref. 27. As shown in Fig. 9(b) both BaIn<sub>2</sub>As<sub>2</sub> and SrIn<sub>2</sub>As<sub>2</sub> are topological insulators within the HSE and SCAN methods, while CaIn<sub>2</sub>As<sub>2</sub> is topological only employing the GGA [27]. Also in this case, the inverted band gap increases with the atomic weight of the atoms. Thus, GGA overestimates the abundance of topologically non-trivial systems also in nonmagnetic materials but less severely compared to the case of Eu-based compounds.

Topological phases implied by our results are summarized in Table I for the compounds analyzed in this paper. The compounds that future a topological band gap within both SCAN and HSE functionals are considered as robust topological insulators, while the compounds that are topological within SCAN+U and trivial within HSE+U are considered to be either trivial or on the verge of the topological regime. As  $SrIn_2As_2$  has a very small topological gap, the only robust topological systems among the compounds considered in our work are  $EuCd_2Bi_2$ ,  $EuSn_2As_2$ ,  $BaIn_2As_2$ , and the new proposed compound  $EuCd_2SbBi$ . We could expect to find other topological compounds replacing light elements by heavier elements.

### VI. CONCLUSIONS

We have investigated the materials family EuCd<sub>2</sub>X<sub>2</sub> (X = P, As, Sb, Bi) and related compounds with a focus on  $EuCd_2As_2$ . We have shown that the DFT with local functionals, such as GGA+U, overestimates the topological region for the Eu-based compounds while the HSE+Umethod constitutes a more realistic tool for predicting topological classes of particular materials and to determine energies of both wide and narrow bands. Considering  $EuCd_2As_2$  as an example, we obtain a band gap in the range 0.72-0.79 eV within HSE+U versus the experimental value of 0.77 eV [17] and we obtain a gap reduction in the magnetic field  $\Delta E_g = 0.102$  eV to compare with the experimental value of  $\Delta E_g = 0.125$  eV [17]. Within the same approach, the trivial band gaps of  $EuCd_2P_2$  and  $EuCd_2Sb_2$  are 1.38-1.48 eV and 0.46-0.49 eV, respectively. From the calculation of the magnetocrystalline anisotropy, the Néel vector is in-plane for both topologically trivial EuCd<sub>2</sub>As<sub>2</sub> and nontrivial EuCd<sub>2</sub>Bi<sub>2</sub> compounds belonging to the space group 164. While the use of local functionals strongly overestimates the topological region in the case of Eu-based compounds, it only slightly overestimates the topological region in the corresponding nonmagnetic materials  $AEIn_2As_2$  (AE = Ca, Sr, Ba). We conclude that the two robust topological systems among those investigated are EuSn<sub>2</sub>As<sub>2</sub> and BaIn<sub>2</sub>As<sub>2</sub>. Additionally, we propose other two topological systems as  $EuCd_2Bi_2$  and  $EuCd_2SbBi$ , which are antiferromagnetic topological semimetals.

### ACKNOWLEDGMENTS

The authors thank A. Akrap, M. Orlita and J.-M. Zhang for useful discussions. The work is supported by the Foundation for Polish Science through the International Research Agendas program co-financed by the European Union within the Smart Growth Operational Programme (Grant No. MAB/2017/1). We acknowledge the access to the computing facilities of the Poznań Supercomputing and Networking Center Grant No. 609. We acknowledge the access to the computing facilities of the Interdisciplinary Center of Modeling at the University of Warsaw, Grant G84-0, GB84-1 and GB84-7. We acknowledge the CINECA award under the ISCRA initiative IsC85 "TOPMOST" and IsC93 "RATIO" grant, for the availability of high-performance computing resources and support.

### APPENDIX A: COMPUTATIONAL DETAILS

We have performed density functional theory (DFT) first-principles calculations using the VASP package [46–48] based on plane-wave basis set and projector augmented wave method [49]. Except for altermagnetism studies, our calculations take into account SOC. The relevant SOC in EuCd<sub>2</sub>As<sub>2</sub> is one of the *p*-As that is reported to be 164 meV [50].

We mainly focused on EuCd<sub>2</sub>As<sub>2</sub> which grows in a trigonal crystal structure (space group No. 164,  $P\bar{3}m1$ ). This space group has inversion symmetry, some of the inversion symmetry points are on the positions of the Eu atoms. To simulate the A-type AFM configuration with spins in the *a-b* plane, we have doubled the primitive cell along the *c*-axis.

The experimental lattice constants of  $EuCd_2As_2$ , which we used for our calculations, a = b = 4.44 Å and c = 7.33 Å, were quoted in studies of AFM spin ordering by resonant elastic x-ray scattering [7]. To see how the lattice parameters change for different functionals, we fixed a to the experimental value and checked the trend of the energy as a function of  $\Delta c/c$  employing GGA+U and HSE+U approaches in the experimental AFMa spin configuration. In the GGA+U case we fixed the value of  $U = 10 \,\mathrm{eV}$  to be sure that we are in the trivial phase. In HSE+U we used  $U = 7 \,\mathrm{eV}$ , which correctly reproduces the experimental energies. The energy minimum is found for c = 7.49 and 7.43 Å in the GGA+U and HSE+U approach, respectively, to be compared to the experimental value c = 7.33 Å. We have also checked for the case of HSE+U with U = 7 eV that the band gap, for the experimental lattice constants, is 0.79 eV, while for the theoretical value of  $c, E_g = 0.74 \,\mathrm{eV}$ . The other compounds that we have studied belong to the same family and the results are similar. Therefore the results only slightly change if we use the theoretical lattice constants instead of the experimental ones.

We have used a plane-wave energy cutoff of 300 eV and

FIG. 10. Irreducible Brillouin zone of a typical hexagonal primitive cell with the high-symmetry momentum path for electronic structure highlighted in green. Dashed magenta line indicates the high-symmetry momentum path used to show the altermagnetism in space group P6<sub>3</sub>/mmc in which the points  $L_1$  and  $L_2$  have the same eigenvalues but opposite spin.

a  $11 \times 11 \times 3$  k-points grid centered at the  $\Gamma$  point with 363 independent k-points in the first Brillouin zone for the GGA+U and SCAN+U approaches. The k-path of the Brillouin zone is depicted in Fig. 10. Increasing the energy cutoff up to 500 eV just rises the trivial band gap by a very few meV but creates a problem in the convergence when employing the hybrid HSE functional without U. For the HSE method, we have used an  $8 \times 8 \times 3$  k-grid. Increasing the k-grid, the trivial band gap decreases by a few meV. To verify the structural stability of the newly proposed compound EuCd<sub>2</sub>Bi<sub>2</sub>, we have performed investigations of the lattice dynamics using phonon dispersion curves obtained within the density functional perturbation theory (DFPT) approximations using PHONOPY interface to VASP [51, 52]. A  $2 \times 2 \times 1$  supercell of the AFM ground state was generated to compute the force constants within the GGA+U approach with a k-mesh of least  $6 \times 6 \times 2$ .

### APPENDIX B: VALUES OF U FOR 4f-ELECTRONS

We first consider the generalized gradient approximation (GGA) of Perdrew, Burke, and Ernzerhof (PBE) [53] with the Hubbard energy U for the 4f-orbitals of Eu. A number of previous GGA+U studies of EuCd<sub>2</sub>As<sub>2</sub> in the in-plane AFM ground state employed U up to 5 eV [7, 10, 13, 14, 54–56] or 6 eV [57], and found this compound to be topologically nontrivial.

However, according to several works, the value of U for 4f electrons in Eu<sup>+2</sup> is well above 5 eV, e.g.,  $U_f - J_f = 7.1 \text{ eV}$  [58] and  $U_f = 7.397 \text{ eV}$ ,  $J_f = 1.109 \text{ eV}$  [59]. For the topological system EuB<sub>6</sub>, the value of U = 7 eV has

been used [60] while even larger values of U were used in literature for the topological EuCd<sub>2</sub>Sb<sub>2</sub> [61]. Thus, as reported in the main text, to evaluate the energy gap magnitude for EuCd<sub>2</sub>As<sub>2</sub> with various magnetic orders, we have scanned U from 5 to 11 eV assuming  $J_H = 0.15U$ .

The use of U improves the description of correlations within 4f-Eu narrow band but GGA is not effective in describing wide bands. We could add U to all orbitals close to the Fermi level including *s*-Cd, *s*-As, and *p*-As states, as suggested by the linear response [62] and the ABCN0 [63] methods. However, GGA+U approach is not effective if the wide band is close to the Fermi level just in one *k*-point (the  $\Gamma$  point in our case) [20].

As underlined in the main text, the underestimation of the band gap value within DFT with local functionals is a well-known issue in *ab initio* studies of semiconductors. Within the *k*-space topology, the problem of the underestimation of the trivial band gap turns into the overestimation of the topological band gap [20, 21] meaning that we have an overestimation of the topological region in the phase diagram.

To go beyond GGA+U, we have used the strongly constrained and appropriately normed (SCAN) [19] and Heyd-Scuseria-Ernzerhof 2006 (HSE) hybrid functionals [18]. Using SCAN+U and HSE+U, we take into account the Coulomb repulsion energy U acting on 4f electrons and SCAN or HSE functionals acting on electrons in wide bands derived from sp orbitals. Indeed, it was proposed to combine the HSE hybrid functional with the Hubbard U, and, by analyzing a set of II-VI semiconductors, it was shown that HSE+U calculations reproduce the experimental band gap [64]. It was shown that also SCAN functional requires a Hubbard U correction to reproduce the properties of some compounds [65, 66]. Within SCAN+U and HSE+U, we have usually used  $U = 7 \,\mathrm{eV}$  with the Hund coupling  $J_H = 0.15U$ , if not mentioned otherwise. However, our conclusions concerning the topological phase diagram are weakly dependent on the U value.

# APPENDIX C: WAVEFUNCTION AND SPIN-SPLITTINGS IN VALENCE AND CONDUCTION BAND FOR EuCd<sub>2</sub>As<sub>2</sub>

We consider the AFMa configuration within the HSE approach with U = 7 eV and SOC. In this case, the fractional contributions of atomic orbitals at the  $\Gamma$  point are 75% 4p-As, 11% 4d-Cd and 14% 4f-Eu at the valence band top and 12% 6s-Eu, 34% 5s-Cd and 54% 4s-As at the bottom of the conduction band. The Eu-4f states are coupled to 6s-Eu via the intraatomic potential exchange interaction  $\mathcal{J}_{6s-4f}$ . Therefore, the conduction band is sensitive to the position of the 4f-levels. The 5d-electrons of Eu are absent at the  $\Gamma$  point but their weight rises quickly with k in both conduction and valence band band.

In the FMc configuration, the exchange spin-splitting

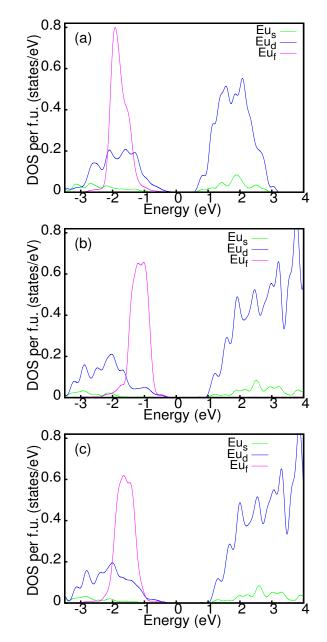


FIG. 11. Local density of states of the Eu atoms in the AFMa configuration by using (a) GGA+U with U = 7 eV on the 4f-orbitals of Eu, (b) HSE hybrid functional and (c) HSE+U with U = 1.5 eV. The s-, d- and f-states are plotted in green, blue and pink, respectively. The DOS of the f-states is divided by 20. The Fermi level is set at zero energy. The band gap seems larger because we are plotting just the Eu-states without Cd- and As-states.

of the valence band at the  $\Gamma$  point with respect to Eu spin direction is antiferromagnetic,  $\Delta E_v = -107 \text{ meV}$ , which points to the exchange energy  $J_v = 2\Delta E_v/S =$ -61 meV for S = 7/2, whereas the interaction is ferromagnetic in the conduction band, where the spinsplitting is  $J_c = \Delta E_c = +114 \text{ meV}$  and  $J_c = +65 \text{ meV}$ . Therefore, the sum of the two spin-splitting is 221 meV, implying the a gap reduction of 110 meV that is com-

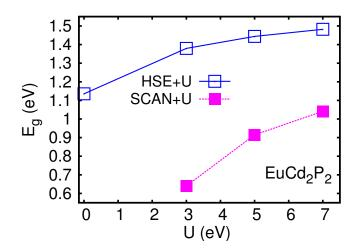


FIG. 12.  $E_g$  for EuCd<sub>2</sub>P<sub>2</sub> with SOC as a function of the Coulomb repulsion in the AFM*a* configuration by considering HSE+*U* (blue solid line) and SCAN+*U* (purple dashed line).

parable with the value of  $\Delta E_g = 102 \text{ meV}$  for HSE+U discussed in the main text.

We have qualitatively similar results within GGA+U. At U = 10 eV with SOC,  $\Delta E_v = -44 \text{ meV}$  and  $\Delta E_c = 104 \text{ meV}$ . Therefore, the exchange spin-splittings have the same signs as in Mn-doped CdTe [67]. Thus, it appears that  $J_v$  is predominantly determined by hybridization of valence band states with 4f orbitals, i.e., by the kinetic exchange, whereas the non-zero  $J_c$  value mainly results from the intra-atomic potential exchange described by  $\mathcal{J}_{6s-4f} = 52 \text{ meV}$  and, possibly,  $\mathcal{J}_{5d-4f} = 215 \text{ meV}$ [68].

# APPENDIX D: ENERGY OF THE 4*f*-ELECTRONS

It was shown that the HSE hybrid functional does not reproduce well the position of the *f*-orbitals [4, 69]. Even when we use HSE, an additional U is required to reproduce the position of the *f*-bands. We report the local density of states (DOS) of the Eu-orbitals in the AFMa phase by using GGA+U, HSE and HSE+U in Fig. 11. Experimentally, the position of the majority 4f-Eu narrow bands is in the range 1.2-1.6 eV [10]. To reproduce the position of the *f*-levels within HSE+U, we need a Coulomb repulsion around 1.5 eV as we can see from the local DOS in Fig. 11. Therefore, we conclude that HSE alone is not able to reproduce the experimental position of the *f*-states.

Using just SCAN, we have a gap opened between Cd and As states at Fermi, however, once the gap is open this is filled by the f-bands and we do not report the results for SCAN without U.

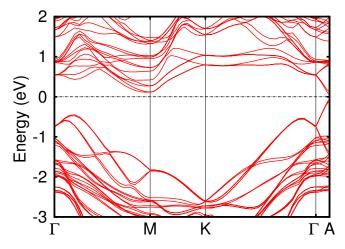


FIG. 13. Band structure of  $\text{EuIn}_2\text{Sb}_2$  in the FM*c* configuration by considering HSE+*U* with U = 7 eV. The Fermi level is set at zero energy.

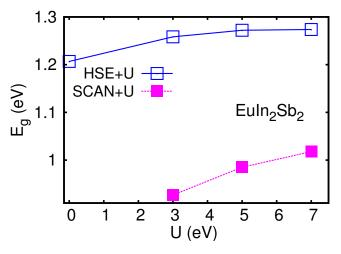


FIG. 14. Band gap  $E_g$  for EuIn<sub>2</sub>Sb<sub>2</sub> as a function of the Coulomb repulsion energy U in the FM*c* configuration by considering HSE+U (blue solid line) and SCAN+U (purple dashed line).

# APPENDIX E: OTHER MEMBERS OF THE EuCd<sub>2</sub>As<sub>2</sub> FAMILY AND OTHER FAMILIES OF COMPOUNDS

We performed the calculations also for  $\text{EuCd}_2\text{P}_2$ , EuCd<sub>2</sub>Sb<sub>2</sub> and EuCd<sub>2</sub>Bi<sub>2</sub> that have the same space group of EuCd<sub>2</sub>As<sub>2</sub>, namely P $\bar{3}$ m1 (No. 164). In Fig. 12, we show  $E_g$  for EuCd<sub>2</sub>P<sub>2</sub> with SOC as a function of the Coulomb repulsion in the A-type AFM ground state configuration with spins in the *a-b* plane by considering HSE+U and SCAN+U functionals. The system is trivial for all the functionals used. Heavier atoms increase volume, SOC and bandwidth, all properties that increase the band inversion.

Going beyond  $EuCd_2X_2$  compounds, we investigated also other similar materials.  $EuIn_2As_2$  is particularly

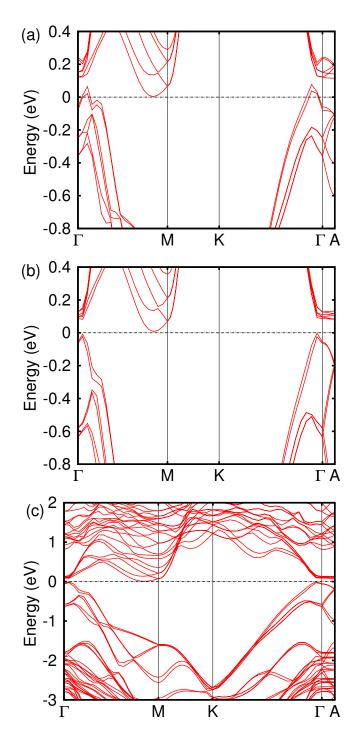


FIG. 15. Band structure of  $\text{EuSn}_2\text{As}_2$  in the FM*c* configuration and with U = 7 eV by considering (a) GGA+*U* and (b) HSE+*U* in the Fermi level vicinity. (c) HSE+*U* in a broader energy range. The Fermi level is set at zero energy.

known to be one of the few bulk axion insulators not protected by inversion symmetry proposed until now. Establishing its topological properties would be relevant for future investigations. EuIn<sub>2</sub>As<sub>2</sub> crystallizes in a hexagonal Bravais lattice with space group P6<sub>3</sub>/mmc (No. 194) [41–43]. It was proposed that EuIn<sub>2</sub>As<sub>2</sub> with space group

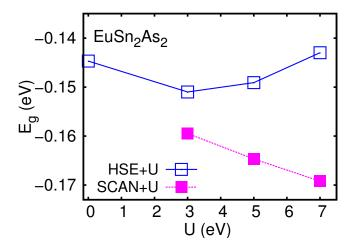


FIG. 16. Band gap  $E_g$  for EuSn<sub>2</sub>As<sub>2</sub> as a function of the Coulomb repulsion energy U in the FMc configuration by considering HSE+U (blue solid line) and SCAN+U (purple dashed line).

 $P6_3$ /mmc could host higher-order topology [29], however, within HSE this is a trivial insulator.

Adding heavier atoms in search of topology, going from  $\text{EuIn}_2\text{As}_2$  to  $\text{EuIn}_2\text{Sb}_2$ , it was predicted a change of the space group to R $\bar{3}$ m [44, 70]. In this structural phase, we are able to study just the FM configuration within HSE due to computational limitations. We find that  $\text{EuIn}_2\text{Sb}_2$  in this structural phase is a robust trivial semimetal as we can see from the plot of the band structure in Fig. 13 and from the direct gap at the  $\Gamma$  point in Fig. 14. An alloy of  $\text{EuIn}_2\text{As}_{2-x}\text{Sb}_x$  that would keep the P6<sub>3</sub>/mmc (No. 194) space group could be topological.

Another compound in the R3mc phase is EuSn<sub>2</sub>As<sub>2</sub>. We report the band structure in Fig. 15. We plot the band gap as a function of U and we obtain that we have an inverted band gap even within HSE. While in GGA+U, EuSn<sub>2</sub>As<sub>2</sub> is a topological semimetal, in the HSE approach the system becomes an insulator. This system is the only one without *s*-electrons in the conduction band bottom. As shown in Fig. 16, the band gap of EuSn<sub>2</sub>As<sub>2</sub> shows a non-monotonic dependence on U, which can be attributed to the increased complexity due to the presence of several different manifolds of orbitals near the Fermi level.

# APPENDIX F: EuCd<sub>2</sub>SbBi PRESERVING INVERSION SYMMETRY

We propose a new compound EuCd<sub>2</sub>SbBi preserving the inversion symmetry with the inversion center on the Eu atoms. The lattice constants that we get are a =4.85 Å and c = 7.85 Å which are close to the average of the lattice parameters of the two pristine compounds. The crystal structure is reported in Fig. 17. This is a new topological semimetal. The band structure shown

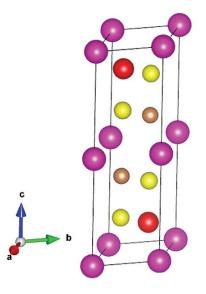


FIG. 17. Crystal structure of EuCd<sub>2</sub>SbBi. Purple, yellow, brown and red balls denote Eu, Cd, Sb, and Bi atoms, respectively. In this crystal structure, the inversion symmetry is preserved.

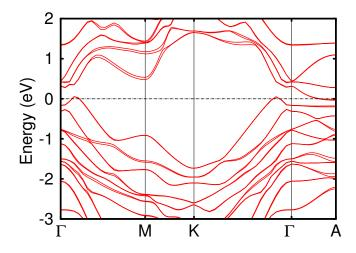


FIG. 18. Band structure of EuCd<sub>2</sub>SbBi in the AFMa configuration by considering HSE+U with U = 7 eV between -3 and 2 eV. The Fermi level is set at zero energy.

- B. A. Bernevig, C. Felser, and H. Beidenkopf, Progress and prospects in magnetic topological materials, Nature 603, 41 (2022).
- [2] Y. Xu, L. Elcoro, Z.-D. Song, B. J. Wiede, M. G. Vergniory, N. Regnault, Y. Chen, C. Felser, and B. A. Bernevig, High-throughput calculations of magnetic topological materials nature research, Nature 586, 702 (2020).
- [3] F. Bechstedt, F. Fuchs, and G. Kresse, Ab-initio theory of semiconductor band structures: New developments and progress, phys. stat. sol. (b) 246, 1877 (2009).
- [4] M. Schlipf, M. Betzinger, M. Ležaić, C. Friedrich, and S. Blügel, Structural, electronic, and magnetic properties of the europium chalcogenides: A hybrid-functional DFT study, Phys. Rev. B 88, 094433 (2013).
- [5] A. J. Garza and G. E. Scuseria, Predicting band gaps with hybrid density functionals, J. Phys. Chem. Lett. 7, 4165 (2016).
- [6] I. Schellenberg, U. Pfannenschmidt, M. Eul, C. Schwickert, and R. Pöttgen, A <sup>121</sup>Sb and <sup>151</sup>Eu Mössbauer spectroscopic investigation of EuCd<sub>2</sub>X<sub>2</sub> (X = P, As, Sb) and YbCd<sub>2</sub>Sb<sub>2</sub>, Z. Anorg. Allg. Chem **637**, 1863 (2011).

in Fig. 18 has the same features of the topological phase of  $\rm EuCd_2Bi_2$  and very likely the same topology within HSE.

- [7] M. C. Rahn, J.-R. Soh, S. Francoual, L. S. I. Veiga, J. Strempfer, J. Mardegan, D. Y. Yan, Y. F. Guo, Y. G. Shi, and A. T. Boothroyd, Coupling of magnetic order and charge transport in the candidate Dirac semimetal EuCd<sub>2</sub>As<sub>2</sub>, Phys. Rev. B **97**, 214422 (2018).
- [8] J. Krishna, T. Nautiyal, and T. Maitra, First-principles study of electronic structure, transport, and optical properties of EuCd<sub>2</sub>As<sub>2</sub>, Phys. Rev. B 98, 125110 (2018).
- [9] G. Hua, S. Nie, Z. Song, R. Yu, G. Xu, and K. Yao, Dirac semimetal in type-IV magnetic space groups, Phys. Rev. B 98, 201116 (2018).
- [10] J. Ma, H. Wang, S. Nie, C. Yi, Y. Xu, H. Li, J. Jandke, W. Wulfhekel, Y. Huang, D. West, P. Richard, A. Chikina, V. N. Strocov, J. Mesot, H. Weng, S. Zhang, Y. Shi, T. Qian, M. Shi, and H. Ding, Emergence of nontrivial low-energy Dirac Fermions in antiferromagnetic EuCd<sub>2</sub>2As<sub>2</sub>, Adv. Mater. **32**, 1907565 (2020).
- [11] X. Cao, J.-X. Yu, P. Leng, C. Yi, X. Chen, Y. Yang, S. Liu, L. Kong, Z. Li, X. Dong, Y. Shi, M. Bibes, R. Peng, J. Zang, and F. Xiu, Giant nonlinear anomalous Hall effect induced by spin-dependent band structure evolution, Phys. Rev. Res. 4, 023100 (2022).
- [12] L.-L. Wang, N. H. Jo, B. Kuthanazhi, Y. Wu, R. J. Mc-Queeney, A. Kaminski, and P. C. Canfield, Single pair of Weyl fermions in the half-metallic semimetal EuCd<sub>2</sub>As<sub>2</sub>, Phys. Rev. B **99**, 245147 (2019).
- [13] J.-Z. Ma, S. M. Nie, C. J. Yi, J. Jandke, T. Shang, M. Y. Yao, M. Naamneh, L. Q. Yan, Y. Sun, A. Chikina, V. N. Strocov, M. Medarde, M. Song, Y.-M. Xiong, G. Xu, W. Wulfhekel, J. Mesot, M. Reticcioli, C. Franchini, C. Mudry, M. Müller, Y. G. Shi, T. Qian, H. Ding, and M. Shi, Spin fluctuation induced Weyl semimetal state in the paramagnetic phase of EuCd<sub>2</sub>As<sub>2</sub>, Sci. Adv. 5, eaaw4718 (2019).
- [14] K. M. Taddei, L. Yin, L. D. Sanjeewa, Y. Li, J. Xing, C. dela Cruz, D. Phelan, A. S. Sefat, and D. S. Parker, Single pair of Weyl nodes in the spin-canted structure of EuCd<sub>2</sub>As<sub>2</sub>, Phys. Rev. B **105**, L140401 (2022).
- [15] Y. Wang, C. Li, T. Miao, S. Zhang, Y. Li, L. Zhou, M. Yang, C. Yin, Y. Cai, C. Song, H. Luo, H. Chen, H. Mao, L. Zhao, H. Deng, Y. Sun, C. Zhu, F. Zhang, F. Yang, Z. Wang, S. Zhang, Q. Peng, S. Pan, Y. Shi, H. Weng, T. Xiang, Z. Xu, and X. J. Zhou, Giant and reversible electronic structure evolution in a magnetic topological material EuCd<sub>2</sub>As<sub>2</sub>, Phys. Rev. B **106**, 085134 (2022).
- [16] C. Niu, N. Mao, X. Hu, B. Huang, and Y. Dai, Quantum anomalous Hall effect and gate-controllable topological phase transition in layered eucd<sub>2</sub>as<sub>2</sub>, Phys. Rev. B 99, 235119 (2019).
- [17] D. Santos-Cottin, I. Mohelský, J. Wyzula, F. L. Mardelé, I. Kapon, S. Nasrallah, N. Barišić, I. Živković, J. R. Soh, F. Guo, M. Puppin, J. H. Dil, B. Gudac, Z. Rukelj, M. Novak, A. B. Kuzmenko, C. C. Homes, T. Dietl, M. Orlita, and A. Akrap, EuCd<sub>2</sub>As<sub>2</sub>: a magnetic semiconductor (2023), arXiv:2301.08014 [cond-mat.mtrl-sci].
- [18] J. Paier, M. Marsman, K. Hummer, G. Kresse, I. C. Gerber, and J. G. Angyan, Screened hybrid density functionals applied to solids, J. Chem. Phys. **124**, 154709 (2006).
- [19] J. Sun, A. Ruzsinszky, and J. P. Perdew, Strongly constrained and appropriately normed semilocal density functional, Phys. Rev. Lett. **115**, 036402 (2015).
- [20] G. Hussain, G. Cuono, R. Islam, A. Trajnerowicz, J. Jurenczyk, C. Autieri, and T. Dietl, Electronic and opti-

cal properties of  $InAs/InAs_{0.625}Sb_{0.375}$  superlattices and their application for far-infrared detectors, J. Phys. D: Appl. Phys. **55**, 495301 (2022).

- [21] S. Yalameha, Z. Nourbakhsh, M. S. Bahramy, and D. Vashaee, New insights into band inversion and topological phase of TiNI monolayer, Phys. Chem. Chem. Phys., (2023).
- [22] T. Dietl, Interplay between carrier localization and magnetism in diluted magnetic and ferromagnetic semiconductors, J. Phys. Soc. Japan 77, 031005 (2008).
- [23] Y. Shapira, S. Foner, N. F. Oliveira, and T. B. Reed, EuTe. II. Resistivity and Hall effect, Phys. Rev. B 5, 2647 (1972).
- [24] H. Wang, N. Mao, X. Hu, Y. Dai, B. Huang, and C. Niu, A magnetic topological insulator in two-dimensional EuCd<sub>2</sub>Bi<sub>2</sub>: giant gap with robust topology against magnetic transitions, Mater. Horiz. 8, 956 (2021).
- [25] S. X. M. Riberolles, T. V. Trevisan, B. Kuthanazhi, T. W. Heitmann, F. Ye, D. C. Johnston, S. L. Bud'ko, D. H. Ryan, P. C. Canfield, A. Kreyssig, A. Vishwanath, R. J. McQueeney, L.-L. Wang, P. P. Orth, and B. G. Ueland, Magnetic crystalline-symmetry-protected axion electrodynamics and field-tunable unpinned Dirac cones in EuIn<sub>2</sub>As<sub>2</sub>, Nature Communications **12**, 999 (2021).
- [26] R. Islam, S. Mardanya, A. Lau, G. Cuono, T.-R. Chang, B. Singh, C. M. Canali, T. Dietl, and C. Autieri, Engineering axion insulator and other topological phases in superlattices without inversion symmetry, Phys. Rev. B 107, 125102 (2023).
- [27] W.-T. Guo, Z. Huang, and J.-M. Zhang, The Zintl phase compounds aein2as2 (ae = ca, sr, ba): topological phase transition under pressure, Phys. Chem. Chem. Phys. 24, 17337 (2022).
- [28] A. B. Sarkar, S. Mardanya, S.-M. Huang, B. Ghosh, C.-Y. Huang, H. Lin, A. Bansil, T.-R. Chang, A. Agarwal, and B. Singh, Magnetically tunable Dirac and Weyl fermions in the Zintl materials family, Phys. Rev. Mater. 6, 044204 (2022).
- [29] Y. Xu, Z. Song, Z. Wang, H. Weng, and X. Dai, Higherorder topology of the axion insulator euin<sub>2</sub>as<sub>2</sub>, Phys. Rev. Lett. **122**, 256402 (2019).
- [30] H. Li, S.-Y. Gao, S.-F. Duan, Y.-F. Xu, K.-J. Zhu, S.-J. Tian, J.-C. Gao, W.-H. Fan, Z.-C. Rao, J.-R. Huang, J.-J. Li, D.-Y. Yan, Z.-T. Liu, W.-L. Liu, Y.-B. Huang, Y.-L. Li, Y. Liu, G.-B. Zhang, P. Zhang, T. Kondo, S. Shin, H.-C. Lei, Y.-G. Shi, W.-T. Zhang, H.-M. Weng, T. Qian, and H. Ding, Dirac Surface States in Intrinsic Magnetic Topological Insulators  $EuSn_2As_2$  and  $MnBi_{2n}Te_{3n+1}$ , Phys. Rev. X **9**, 041039 (2019).
- [31] C. Niu, H. Wang, N. Mao, B. Huang, Y. Mokrousov, and Y. Dai, Antiferromagnetic Topological Insulator with Nonsymmorphic Protection in Two Dimensions, Phys. Rev. Lett. **124**, 066401 (2020).
- [32] N. Mao, H. Wang, X. Hu, C. Niu, B. Huang, and Y. Dai, Antiferromagnetic topological insulator in stable exfoliated two-dimensional materials, Phys. Rev. B 102, 115412 (2020).
- [33] Z.-C. Wang, J. D. Rogers, X. Yao, R. Nichols, K. Atay, B. Xu, J. Franklin, I. Sochnikov, P. J. Ryan, D. Haskel, and F. Tafti, Colossal magnetoresistance without mixed valence in a layered phosphide crystal, Advanced Materials **33**, 2005755 (2021).
- [34] A. Artmann, A. Mewis, M. Roepke, and G. Michels, AM2X2-Verbindungen mit CaAl2Si2-Struktur. XI.

Struktur und Eigenschaften der Verbindungen ACd2X2 (A: Eu, Yb; X: P, As, Sb), Zeitschrift für anorganische und allgemeine Chemie **622**, 679 (1996).

- [35] J. Krishna, M. Sharma, and T. Maitra, Anisotropic thermoelectric properties of EuCd \_{2} As \_{2}: An ab-initio study, arXiv preprint arXiv:1907.13446 (2019).
- [36] Y. Du, J. Chen, W. Wu, Z. Shi, X. Meng, C. Zhang, S. Gong, J. Chu, and X. Yuan, Comparative raman spectroscopy of magnetic topological material EuCd<sub>2</sub>X<sub>2</sub> (X= P, As), J. Phys.: Condensed Matter **34**, 224001 (2022).
- [37] L. Šmejkal, J. Sinova, and T. Jungwirth, Emerging Research Landscape of Altermagnetism, Phys. Rev. X 12, 040501 (2022).
- [38] L. Šmejkal, J. Sinova, and T. Jungwirth, Beyond conventional ferromagnetism and antiferromagnetism: A phase with nonrelativistic spin and crystal rotation symmetry, Phys. Rev. X 12, 031042 (2022).
- [39] M. Gong, D. Sar, J. Friedman, D. Kaczorowski, S. Abdel Razek, W.-C. Lee, and P. Aynajian, Surface state evolution induced by magnetic order in axion insulator candidate EuIn<sub>2</sub>As<sub>2</sub>, Phys. Rev. B **106**, 125156 (2022).
- [40] T. Sato, Z. Wang, D. Takane, S. Souma, C. Cui, Y. Li, K. Nakayama, T. Kawakami, Y. Kubota, C. Cacho, T. K. Kim, A. Arab, V. N. Strocov, Y. Yao, and T. Takahashi, Signature of band inversion in the antiferromagnetic phase of axion insulator candidate euin<sub>2</sub>as<sub>2</sub>, Phys. Rev. Research **2**, 033342 (2020).
- [41] S. Regmi, M. M. Hosen, B. Ghosh, B. Singh, G. Dhakal, C. Sims, B. Wang, F. Kabir, K. Dimitri, Y. Liu, A. Agarwal, H. Lin, D. Kaczorowski, A. Bansil, and M. Neupane, Temperature-dependent electronic structure in a higher-order topological insulator candidate EuIn<sub>2</sub>As<sub>2</sub>, Phys. Rev. B **102**, 165153 (2020).
- [42] A. M. Goforth, P. Klavins, J. C. Fettinger, and S. M. Kauzlarich, Magnetic properties and negative colossal magnetoresistance of the rare earth Zintl phase EuIn<sub>2</sub>As<sub>2</sub>, Inorganic Chemistry **47**, 10.1021/ic801290u (2008).
- [43] P. F. S. Rosa, C. Adriano, T. M. Garitezi, R. A. Ribeiro, Z. Fisk, and P. G. Pagliuso, Electron spin resonance of the intermetallic antiferromagnet EuIn<sub>2</sub>As<sub>2</sub>, Phys. Rev. B 86, 094408 (2012).
- [44] H. Wang, S. Botti, and M. Marques, Predicting stable crystalline compounds using chemical similarity, npj Comput. Mater. 7, 10.1038/s41524-020-00481-6 (2021).
- [45] M. Q. Arguilla, N. D. Cultrara, Z. J. Baum, S. Jiang, R. D. Ross, and J. E. Goldberger, EuSn<sub>2</sub>As<sub>2</sub>: an exfoliatable magnetic layered Zintl-Klemm phase, Inorg. Chem. Front. 4, 378 (2017).
- [46] G. Kresse and J. Hafner, Ab initio molecular dynamics for liquid metals, Phys. Rev. B 47, 558 (1993).
- [47] G. Kresse and J. Furthmuller, Efficiency of ab-initio total energy calculations for metals and semiconductors using a plane-wave basis set, Computational Materials Science 6, 15 (1996).
- [48] G. Kresse and J. Furthmüller, Efficient iterative schemes for ab initio total-energy calculations using a plane-wave basis set, Phys. Rev. B 54, 11169 (1996).
- [49] G. Kresse and D. Joubert, From ultrasoft pseudopotentials to the projector augmented-wave method, Phys. Rev. B 59, 1758 (1999).
- [50] A. S. Wadge, G. Grabecki, C. Autieri, B. J. Kowalski, P. Iwanowski, G. Cuono, M. F. Islam, C. M. Canali, K. Dybko, A. Hruban, A. Lusakowski, T. Wojciechowski,

R. Diduszko, A. Lynnyk, N. Olszowska, M. Rosmus, J. Kołodziej, and A. Wiśniewski, Electronic properties of TaAs2 topological semimetal investigated by transport and ARPES, Journal of Physics: Condensed Matter 34, 125601 (2022).

- [51] A. Togo and I. Tanaka, First principles phonon calculations in materials science, Scr. Mater. 108, 1 (2015).
- [52] A. Togo, First-principles phonon calculations with phonopy and phono3py, J. Phys. Soc. Jpn. 92, 012001 (2023).
- [53] J. P. Perdew, K. Burke, and M. Ernzerhof, Generalized Gradient Approximation Made Simple, Phys. Rev. Lett. 77, 3865 (1996).
- [54] J.-R. Soh, F. de Juan, M. G. Vergniory, N. B. M. Schröter, M. C. Rahn, D. Y. Yan, J. Jiang, M. Bristow, P. Reiss, J. N. Blandy, Y. F. Guo, Y. G. Shi, T. K. Kim, A. McCollam, S. H. Simon, Y. Chen, A. I. Coldea, and A. T. Boothroyd, Ideal Weyl semimetal induced by magnetic exchange, Phys. Rev. B 100, 201102 (2019).
- [55] L.-L. Wang, N. H. Jo, B. Kuthanazhi, Y. Wu, R. J. Mc-Queeney, A. Kaminski, and P. C. Canfield, Single pair of Weyl fermions in the half-metallic semimetal EuCd<sub>2</sub>As<sub>2</sub>, Phys. Rev. B **99**, 245147 (2019).
- [56] E. Gati, S. L. Bud'ko, L.-L. Wang, A. Valadkhani, R. Gupta, B. Kuthanazhi, L. Xiang, J. M. Wilde, A. Sapkota, Z. Guguchia, R. Khasanov, R. Valentí, and P. C. Canfield, Pressure-induced ferromagnetism in the topological semimetal EuCd<sub>2</sub>As<sub>2</sub>, Phys. Rev. B **104**, 155124 (2021).
- [57] F. Du, L. Yang, Z. Nie, N. Wu, Y. Li, S. Luo, Y. Chen, D. Su, M. Smidman, Y. Shi, C. Cao, F. Steglich, Y. Song, and H. Yuan, Consecutive topological phase transitions and colossal magnetoresistance in a magnetic topological semimetal, npj Quantum Mater. 7, 10.1038/s41535-022-00468-0 (2022).
- [58] M. Yu, S. Yang, C. Wu, and N. Marom, Machine learning the Hubbard U parameter in DFT+U using Bayesian optimization, npj Computational Materials 6, 180 (2020).
- [59] P. Larson and W. R. L. Lambrecht, Electronic structure and magnetism of europium chalcogenides in comparison with gadolinium nitride, Journal of Physics: Condensed Matter 18, 11333 (2006).
- [60] W. L. Liu, X. Zhang, S. M. Nie, Z. T. Liu, X. Y. Sun, H. Y. Wang, J. Y. Ding, Q. Jiang, L. Sun, F. H. Xue, Z. Huang, H. Su, Y. C. Yang, Z. C. Jiang, X. L. Lu, J. Yuan, S. Cho, J. S. Liu, Z. H. Liu, M. Ye, S. L. Zhang, H. M. Weng, Z. Liu, Y. F. Guo, Z. J. Wang, and D. W. Shen, Spontaneous ferromagnetism induced topological transition in eub<sub>6</sub>, Phys. Rev. Lett. **129**, 166402 (2022).
- [61] H. Su, B. Gong, W. Shi, H. Yang, H. Wang, W. Xia, Z. Yu, P.-J. Guo, J. Wang, L. Ding, L. Xu, X. Li, X. Wang, Z. Zou, N. Yu, Z. Zhu, Y. Chen, Z. Liu, K. Liu, G. Li, and Y. Guo, Magnetic exchange induced Weyl state in a semimetal EuCd<sub>2</sub>Sb<sub>2</sub>, APL Materials 8, 011109 (2020).
- [62] M. Cococcioni and S. de Gironcoli, Linear response approach to the calculation of the effective interaction parameters in the LDA + U method, Phys. Rev. B 71, 035105 (2005).
- [63] L. A. Agapito, S. Curtarolo, and M. Buongiorno Nardelli, Reformulation of DFT+U as a Pseudohybrid Hubbard Density Functional for Accelerated Materials Discovery, Phys. Rev. X 5, 011006 (2015).

- [64] M. Aras and C. Kilic, Combined hybrid functional and DFT+U calculations for metal chalcogenides, J. Chem. Phys. 141, 044106 (2014).
- [65] G. Sai Gautam and E. A. Carter, Evaluating transition metal oxides within DFT-SCAN and SCAN + U frameworks for solar thermochemical applications, Phys. Rev. Materials **2**, 095401 (2018).
- [66] O. Y. Long, G. Sai Gautam, and E. A. Carter, Evaluating optimal U for 3d transition-metal oxides within the SCAN+U framework, Phys. Rev. Materials 4, 045401 (2020).
- [67] C. Autieri, C. Śliwa, R. Islam, G. Cuono, and T. Dietl, Momentum-resolved spin splitting in Mn-doped trivial CdTe and topological HgTe semiconductors, Phys. Rev.

B 103, 115209 (2021).

- [68] T. Dietl, C. Śliwa, G. Bauer, and H. Pascher, Mechanisms of exchange interactions between carriers and mn or eu spins in lead chalcogenides, Phys. Rev. B 49, 2230 (1994).
- [69] R. Atta-Fynn and A. K. Ray, Does hybrid density functional theory predict a non-magnetic ground state for  $\delta$ -Pu?, Europhys. Lett. **85**, 27008 (2009).
- [70] S. Kirklin, J. E. Saal, B. Meredig, A. Thompson, J. W. Doak, M. Aykol, S. Rühl, and C. Wolverton, The open quantum materials database (OQMD): assessing the accuracy of DFT formation energies, npj Comp. Mater. 1, 15010 (2015).