## AdaTT: Adaptive Task-to-Task Fusion Network for Multitask Learning in Recommendations

Danwei Li lidli@meta.com Meta Platforms, Inc. Menlo Park, California, USA

Mingze Gao gaomingze@meta.com Meta Platforms, Inc. Menlo Park, California, USA Zhengyu Zhang zhengyuzhang@meta.com Meta Platforms, Inc. Menlo Park, California, USA

Weilin Zhang weilinzzz@meta.com Meta Platforms, Inc. Menlo Park, California, USA

Xi Liu xliu1@meta.com Meta Platforms, Inc. Menlo Park, California, USA

### ABSTRACT

Multi-task learning (MTL) aims at enhancing the performance and efficiency of machine learning models by training them on multiple tasks simultaneously. However, MTL research faces two challenges: 1) modeling the relationships between tasks to effectively share knowledge between them, and 2) jointly learning task-specific and shared knowledge. In this paper, we present a novel model Adaptive Task-to-Task Fusion Network (AdaTT) to address both challenges. AdaTT is a deep fusion network built with task specific and optional shared fusion units at multiple levels. By leveraging a residual mechanism and gating mechanism for task-to-task fusion, these units adaptively learn shared knowledge and task specific knowledge. To evaluate the performance of AdaTT, we conduct experiments on a public benchmark and an industrial recommendation dataset using various task groups. Results demonstrate AdaTT can significantly outperform existing state-of-the-art baselines.

#### **CCS CONCEPTS**

• Computing methodologies → Multi-task learning; • Information systems → Recommender systems.

#### **KEYWORDS**

multi-task learning, neural network, recommendation system

#### **1** INTRODUCTION

Online recommendation systems aim to generate personalized highquality recommendations to users. The effectiveness of these systems often depends on their ability to accurately learn user preferences, which typically requires optimizing for multiple objectives simultaneously. For example, a short video recommendation system should consider both the likelihood of users watching a video and the likelihood of them liking it. Multi-task learning (MTL) is a typical solution for such use cases. By jointly training multiple tasks within a single framework, MTL can provide several benefits. Firstly, it increases computational efficiency, which is important Siyang Yuan syyuan@meta.com Meta Platforms, Inc. Menlo Park, California, USA

Chaofei Yang yangcf10@meta.com Meta Platforms, Inc. Menlo Park, California, USA

Jiyan Yang chocjy@meta.com Meta Platforms, Inc. Menlo Park, California, USA

for large-scale online recommendation systems. Additionally, it enhances model performance through cross-task regularization and knowledge sharing among tasks.

However, MTL also poses unique challenges. One of the main challenges is modeling the relationships between tasks. Since each task may have varying degrees of correlation with others, merely modeling general commonalities shared by all tasks is insufficient. The complexity of this problem increases with the number of tasks. Effective task relationship modeling is the key to efficient taskadaptive knowledge sharing. For example, knowledge shared for the task "sharing a video" can be heavily weighted on similar tasks such as "liking a video," while also drawing on different aspects of knowledge from other tasks with abundant examples, such as "watching a video." On the other hand, it would minimize the sharing with tasks that are highly irrelevant. Prior works [2, 19] often resort to static shared representations. Other works like cross-stitch networks [24], shown in Figure 2 (c), learn matrices to model relationships between multiple sub-networks. Yet, the weights remain fixed for all the examples and the sub-networks are only loosely task-specific. Recent approaches like MMoE [22] shown in Figure 2 (b) and PLE [29] shown in Figure 2 (e) use specialized gating networks to dynamically combine shared sub-modules for flexible sharing, but the relationships between tasks modeled by these methods are obscure and indirect.

In addition to shared learning, task-specific learning is an integral part in multi-task learning. Finding the right balance between the two is important for resolving task conflicts and achieving crosstask regularization. On the one hand, MTL can suffer from negative transfer, where the performance on one task is negatively impacted by the optimization for another task. This can occur if the tasks have conflicting objectives. MTL models should adaptively emphasize task-specific learning in these scenarios. On the other hand, excessive task-specific learning and insufficient sharing can lead to overfitting, diminishing the benefits of cross-task regularization. The quantity and distribution of training data for each task also impacts the focus of learning: tasks with more data can rely more on specific learning, while those with less data or highly skewed data can concentrate more on shared learning. Taking example differences into account can make the tradeoff between the two even more dynamic. Therefore, it is important to automatically learn to balance these two types of learning. Many soft-parameter models can accomplish this without the need for tedious manual tuning [2] or learning static structures for all examples with simplified assumptions [23, 28, 30]. However, further research is needed to understand how to model the interaction between shared and task-specific learning to improve the performance.

To jointly tackle these challenges, we propose a novel MTL model Adaptive Task-to-Task Fusion Network (AdaTT)<sup>1</sup>. To improve shared learning and interpretability, we propose to introduce task-specific experts, shared experts and gating modules to explicitly model the task-to-task interaction at both the task-pair and all-task levels. For synergistic task specific learning and shared learning, we distinguish and model the two in separate fusion modules, with different experts and fusion strategy applied in each. The fused results are then combined by a residual mechanism [12]. Furthermore, we employ multiple levels of fusion, each specialized for different functionality, to enhance learning performance.

To evaluate the performance of AdaTT, we run experiments on a real-world short video recommendation system. We vary the experiment groups to examine its adaptability to different task relationships. Additionally, we use a public benchmark to further demonstrate its generalizability. In all these experiments, AdaTT consistently outperforms the baseline models across different datasets and task groups.

In order to evaluate AdaTT's performance at scale, we conduct studies on its hyperparameters, specifically the number of fusion levels and experts. Additionally, we design an ablation study and a visualization analysis to gain insight into AdaTT's internal mechanism. The ablation study validates the effectiveness of the residual design, with separately modeled fusion modules, in achieving complementary task-specific and shared learning. The visualization of expert weights at deep and shallow fusion levels provides a deeper understanding of the distinct and meaningful sharing patterns learnt across different fusion levels, tasks, and task groups.

In summary, the contributions of this paper are as follows:

- We propose a novel MTL model, Adaptive Task-to-Task Fusion Network (AdaTT), that simultaneously achieves adaptive task-to-task knowledge sharing and robust task-specific learning.
- With thorough experimentation on real-world benchmark data and a large-scale video recommendation system, we evaluate the effectiveness of AdaTT compared to various baselines.
- We demonstrate the interpretability of the model by conducting ablation studies on its individual fusion modules and investigating the operation of its fusion units for both shallow and deep knowledge.

#### 2 RELATED WORK

Multitask learning has broad applications in various fields, including computer vision [16, 19, 24, 34], natural language processing

[5, 11], speech recognition [6], robotics [32] and recommendation systems [10, 22, 29, 35]. Many research studies have focused on developing innovative MTL architectures. These models can be divided into two categories: hard-parameter sharing and softparameter sharing. Hard-parameter sharing involves using a predefined model architecture in which certain layers are shared among all tasks, while other layers are specific to individual tasks. The shared-bottom model [2] is one of the most widely used models of the hard-parameter approach, it utilizes shared lower layers for representation learning and has task-specific layers on top of it. Multilinear Relationship Networks [20] improve on this structure by imposing tensor normal priors on parameters of task specific layers. Another example is UberNet [16], which solves diverse low-, mid-, and high-level visual tasks jointly using an image pyramid approach. It processes each resolution in the pyramid with both task-specific layers and shared layers. Hard-parameter sharing models typically have a compact structure, but require significant manual efforts to determine what to share and lack adaptability. Also over-sharing across irrelevant or conflicting tasks can lead to negative transfer, which can negatively impact model performance.

To better address these challenges, many soft parameter sharing MTL models have been proposed. Cross-stitch network [24] and sluice network [26] use trainable parameters to linearly combine the outputs of each layer. However, the linear combination they apply is fixed and hence doesn't fully reflect task relationship distinction on individual examples. Other works have been proposed to use attention or gating modules, conditioned on inputs, to dynamically combine or extract knowledge for each task. For example, MTAN [19] employs attention modules to produce elementwise masks which extract task-specific knowledge from a shared representation. MMoE [22] introduces a mixture of experts and employs gating networks to dynamically fuse them for each task. More recently, PLE [29] is proposed to further enhance the flexibility of knowledge sharing. PLE explicitly introduces task specific experts in conjunction with shared experts. Moreover, PLE proposes progressive separation routing with gating modules to fuse knowledge selectively and dynamically. Among this line of works, PLE is the most relevant to ours. Differently, our work introduces two kinds of complementary fusion modules to separately model task specific learning and shared learning. Also, In addition to explicitly introducing shared modules for learning commonalities across all tasks, we leverage direct task-pair fusion, based on input, to maximize the flexibility of knowledge sharing.

**Neural Architecture Search (NAS)** [8, 17, 18, 25, 36] methods have been applied to Multi-Task Learning (MTL) to automatically learn the structure of the models. Branched Multi-Task Networks [30] generate a tree structure by clustering tasks based on affinity scores and assigning dissimilar tasks to the different branches. [9] utilizes Gumbel-Softmax sampling for the branching operation instead of pre-calculated affinity scores, making the network endto-end trainable. The Soft Layer Ordering technique [23] identifies the limitations of traditional fixed-order sharing approaches in MTL models and proposes learning task-specific scaling parameters to enable a flexible ordering of shared layers for each task. AdaShare [28] learns a task-specific policy to select which layers to execute for every particular task. Sub-Network Routing (SNR) [21] splits shared layers into sub-networks and learns their connections with latent

<sup>&</sup>lt;sup>1</sup>We will release the code upon acceptance of the paper.

AdaTT: Adaptive Task-to-Task Fusion Network for Multitask Learning in Recommendations

Conference'17, July 2017, Washington, DC, USA

variables. NAS methods eliminate a significant amount of manual work and improve the flexibility of the sharing patterns in the MTL model. However, as an exhaustive search of all possible model configurations would be combinatorially complex, these methods often rely on quite simplified assumptions such as branching [9, 30], routing [21], layer ordering [23], layer selecting [28] etc. to limit the search space. Additionally, the generated structures don't adjust to individual examples.

In addition to works focusing on MTL architecture design, another line of works aims to improve MTL optimization. Uncertaintybased weighting [15] learns each task's weight based on task uncertainty. GradNorm [3] controls different tasks' gradient magnitudes to balance their training rates. GradDrop [4] probabilistically selects a sign and removes gradients of the opposite sign. Gradient surgery (PCGrad) [33] projects conflicting task gradients to each other's normal plan. RotoGrad [14] manipulates both the magnitude and direction of task gradients to alleviate conflicts. [27] treats multitask learning as a multi-objective optimization problem with the goal of finding a Pareto optimal solution. [31] introduces self-auxiliary losses with under-parameterized small towers to balance Pareto efficiency and cross-task generalization. While these approaches can bring improvements, relying solely on them without a strong model architecture may limit the upper bound of model performance.

#### 3 **MODEL ARCHITECTURE**

To learn adaptive shared representation and enhance task specific learning jointly, we propose a new model, Adaptive Task-to-Task Fusion Network (AdaTT). AdaTT leverages gating and residual mechanisms to adaptively fuse experts in multiple fusion levels. Consider a multi-task learning scenario with two prediction tasks. We illustrate the architecture of AdaTT in Figure 1 using two fusion levels. AdaTT consists of a multi-level fusion network and task towers. The fusion networks are constructed with task-specific and optional shared fusion units. The task towers are built on top of the fusion network and connected to the task-specific units in the final fusion level. Our framework is generic, supporting flexible choices of expert modules, task tower networks, gating modules and configurable number of experts and fusion levels. In the following sections, we will first introduce a special case of AdaTT, named AdaTT-sp, that uses only task-specific fusion units (as depicted in Figure 1 (a)). Then, we will describe the general AdaTT design, as shown in Figure 1 (b).

#### 3.1 AdaTT-sp

The detailed design of AdaTT-sp is presented as follows. Given input x for T tasks, the prediction for task t (t = 1, 2, ..., T) is formulated as:

$$y_t = h_t(f_t^L(x)),\tag{1}$$

where *L* is the number of fusion levels,  $h_t$  is task *t*'s task tower, and  $f_t^L$  is the function to produce the output of task *t*'s fusion unit at the *L*-th fusion level. Here  $f_t^L(x)$  is computed in a layer-by-layer fashion from bottom to top with the formula:

$$f_t^l(x) = FusionUnit_t^l(f_1^{l-1}(x), f_2^{l-1}(x), \dots, f_T^{l-1}(x)), \qquad (2)$$

where l = 1, 2, ..., L and  $f_1^0(x) = f_2^0(x) = \cdots = f_T^0(x) = x$ , i.e., at the first fusion level, all tasks' fusion units take the same input x. Below we detail the construction of FusionUnit<sup>l</sup> introduced in Equation 2. For task t, after receiving all the outputs from the previous fusion level, we first construct  $m_t$  native experts for this task, denoted by  $E_{t,i}^l$  using a function  $e_{t,i}^l$  and input  $\hat{f}_t^{l-1}(x)$ . That

$$E_{t,i}^{l} = e_{t,i}^{l}(f_{t}^{l-1}(x)),$$
(3)

where  $i = 1, 2, ..., m_t$  and  $E_{t,i}^l \in \mathbb{R}^{1 \times d^l}$ . Each expert network at level l produces a vector of length  $d^l$ . For easier notation, at level *l*, we use  $E_t^l$  and  $E^l$  to denote the vertical concatenation of the experts belonging to task t and all experts across tasks, respectively. Concretely,  $E_t^l$  and  $E^l$  are represented as:

$$E_t^l = [E_{t,1}^l, E_{t,2}^l, \dots, E_{t,m_t}^l],$$
(4)

$$E^{l} = [E_{1}^{l}, E_{2}^{l}, \dots, E_{T}^{l}],$$
(5)

where  $E_t^l \in \mathbb{R}^{m_t \times d^l}$  and  $E^l \in \mathbb{R}^{(m_1+m_2+\ldots+m_T) \times d^l}$ . In the equations, [,] represents operation of vertically stacking vectors or sub-matrices into a larger matrix.

As a task can have different degrees of correlation to other tasks, *FusionUnit* $_{t}^{l}$  directly models task-to-task knowledge sharing with a gating module  $AllExpertGating_t^l$  which combines all tasks' experts,  $E^l$ . In addition, we leverage a lightweight linear combination *NativeExpertLinear*<sup>l</sup> to fuse task t's experts,  $E_t^l$ . Conceptually, the gating module models shared learning and linear combinations of the task's native experts models task specific learning. Concretely, the output of task *t*'s specific unit at layer *l* is formulated as:

$$f_t^l(x) = AllExpertGating_t^l(E^l, G_t^l) + NativeExpertLinear_t^l(E_t^l),$$
(6)

where gate weights  $G_t^l$  is used to combine  $E^l$ . Relative to representations in Equation 2,  $E^{l}$  depends on all  $f_1^{l-1}(x), f_2^{l-1}(x), \dots, f_T^{l-1}(x)$ while  $G_t^l$  and  $E_t^l$  solely depend on  $f_t^{l-1}(x)$ .

Specifically, in Equation 6, the experts are fused as follows:

$$NativeExpertLinear_t^l(E_t^l) = v_t^{l^{-1}}E_t^l,$$
(7)

$$AllExpertGating_{t}^{l}(E^{l},G_{t}^{l}) = G_{t}^{l}{}^{T}E^{l},$$
(8)

where  $E^l$  is multiplied by gates  $G^l_t \in \mathbb{R}^{m_t \times 1}$  generated by a function  $g_t^l$  in AllExpertGating while  $E_t^l$  is combined simply by a learnt vector  $v_t^l \in \mathbb{R}^{m_t \times 1}$  in NativeExpertLinear. When  $m_1 = m_2 = \ldots = m_T$ = 1, i.e. all fusion units only have one expert, NativeExpertLinear $_{t}^{l}(E_{t}^{l})$ falls back to  $E_t^l$ , assigning a unit weight to the native expert for simplicity. There are many design options for  $g_t^l$ . A common one is to use a single-layer MLP activated by softmax:

$$g_t^l(f_t^{l-1}(x)) = softmax(W_t^l f_t^{l-1}(x)).$$
(9)

Here  $W_t^l \in \mathbb{R}^{(m_1+m_2+...+m_T) \times d^{l-1}}$  is a learnt matrix. For implementation efficiency, given Equation 7 and Equation 8, we actually pad  $v_t^{l^T}$  with zeros to match the size of  $G_t^{l^T}$ , add the weights and perform a single multiplication to combine all experts. Thus, Equation 6 can be simplified as:

$$f_t^l(x) = (pad(v_t^{l^T}) + G_t^{l^T})E^l.$$
 (10)

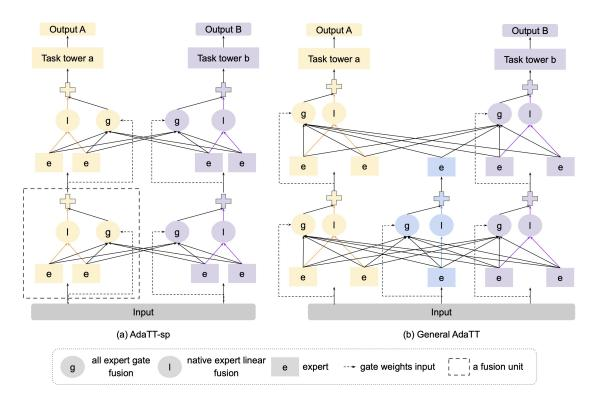


Figure 1: AdaTT-sp and general AdaTT with 2 fusion levels. Task A and B's specific and shared modules are differentiated by color: yellow for A, purple for B, and blue for shared. Without loss of generality, we use 2 experts for each task specific unit. For genral AdaTT, we add shared fusion units which have single experts as an example.

As we can see, the inclusion of the linear fusion module leads to a minimal increase in computation.

#### 3.2 General AdaTT

In its general form, as shown in Figure 1 (b), AdaTT employs shared fusion units. Conceptually, the fusion between task-specific module pairs models fine-grained sharing, while the fusion of task-specific and shared modules transfers broad knowledge that applies to all tasks. This leads to efficient and flexible task-to-task knowledge sharing. The computation of general AdaTT is similar to AdaTT-sp, except for the final fusion level, where the shared fusion units don't perform any fusion operations and only produce expert outputs for task-specific fusion units to process.

In summary, AdaTT explicitly learns task specific knowledge and adaptively fuses it with shared knowledge. The fusion is taskadaptive as: 1. The gating modules learn the residual with respect to the tasks' native experts. 2. Each task-specific unit fuses experts using a specialized gating module conditioned on input (which is unique starting from the second fusion level). By allowing each task to directly and flexibly learn shared knowledge from other tasks, AdaTT offers greater flexibility compared to PLE which only relies on shared expert(s) as the media. Additionally, AdaTT can opt to use task-specific experts only. Unlike PLE, which processes all selected experts in a single gating module, AdaTT separately fuses native experts in a different linear fusion module within each fusion unit. This design enhances the robustness of task-specific learning after each level of fusion. Despite its simplicity, our experiments reveal that it outperforms PLE, which applies selection to experts in different fusion units and uses different routing paths to differentiate these experts.

#### **4** EXPERIMENTS

In this section, we present comprehensive experimental results to highlight the effectiveness of our proposed AdaTT model and provide a better understanding of it.

This section is divided into four parts. We first briefly describe baseline models in Section 4.1. Secondly, we evaluate the effectiveness of AdaTT against state-of-the-art multi-task learning models through experiments on real-world industrial and public datasets. For the industrial dataset, we use three different groups of prediction tasks to examine the performance of these multi-task learning models in various scenarios. Results are shared in Section 4.2 and Section 4.3. Next, we present individual component studies in Section 4.4 and Section 4.5. We ablate the *NativeExpertLinear* module to validate the importance of AdaTT's residual design which incorporates separate modules to fuse different experts. We also visualize the expert weights learned in each task-specific unit to demonstrate how AdaTT learns proper interactions between tasks, which is essential for effective knowledge sharing. Finally, in Section 4.6, we conduct studies on AdaTT's hyperparameters to understand the

Li, et al.

AdaTT: Adaptive Task-to-Task Fusion Network for Multitask Learning in Recommendations

relationship between the number of fusion levels and experts, and the performance of AdaTT.

#### 4.1 Baseline Models

We employ Shared-bottom, MMoE, Multi-level MMoE (an extension of the original single-level MMoE), PLE, and Cross-stitch Networks as our baselines. Of these models, MMoE, PLE, and Cross-stitch Networks all utilize the soft-parameter sharing technique.

• **MMoE** [22]: This model learns a specialized gating module for each task to fuse multiple shared experts. Given *n* expert modules *e*<sub>1</sub>, *e*<sub>2</sub>, ..., *e*<sub>n</sub>, task *t*'s task tower module *h*<sub>t</sub> and gating module *g*<sub>t</sub>, the prediction of task *t* is computed as:

$$y_t = h_t(f_t(x)),\tag{11}$$

where

$$f_t(x) = g_t(x)[e_1(x), e_2(x), ..., e_n(x)].$$
(12)

Here, [,] represents vertically stacking vectors into a matrix.

- Multi-level MMoE (ML-MMoE): This model extends the original single-level MMoE by incorporating multiple levels of fusion. In ML-MMoE, higher level experts use the lower level experts that are fused by different gating modules as inputs. Similar to the original MMoE, all gating modules are conditioned on the same raw input.
- **Cross-Stitch** [24]: This model introduces cross-stitch units to linearly combine different tasks' hidden layers with learnt weights.
- **PLE** [29]: This model explicitly introduces both task specific and shared experts with a progressive separation routing strategy. Gating modules are used to fuse selected experts in both task-specific and shared units. In PLE, shared units can fuse all experts at the same level, whereas task-specific units only fuse their native experts and shared experts. This model is the closest to AdaTT.

All the models discussed above are shown in Figure 2 for comparison.

## 4.2 Evaluation on Large-scale Short Video Recommendation

In this section, we present experimental results on a short video recommendation system. The system displays a list of recommended videos that are ranked based on scores from various tasks. These tasks can broadly be classified into two categories: engagement tasks, which take into account users' explicit feedback, such as commenting on a video, and consumption tasks, which reflect users' implicit feedback, such as video views.

*4.2.1 Task groups.* We create three groups of tasks to thoroughly assess these models' performance in different task relations.

- The first group includes one engagement task and one consumption task, which are expected to have a relatively low correlation.
- Group two is made up of two consumption tasks that are more correlated. The first task is the same as the consumption task in group one. The second task is chosen to have a comparable positive event rate to the engagement task in

group one. Both group 1 and group 2 are composed of binary classification tasks only.

• In the third group, we increase the number of tasks to five and select highly diverse tasks. Out of these, three are consumption tasks, and two are engagement tasks. One of the consumption tasks is a regression task, and the remaining four tasks are binary classification tasks. In terms of user sentiments, we include one task reflecting users' dislike and four tasks for positive events. One of the engagement tasks with extremely sparse positive events is used as an auxiliary task.

When reporting results for all task groups, we present the regression task (if present) first, followed by the classification tasks in the order of decreasing rate of positive examples.

4.2.2 Experiment setup. We collect a dataset of approximately 70 billion examples for training the models and test their performance on a test set of approximately 10 billion examples. In feature processing, we convert all sparse features to dense embeddings and concatenate them with dense features. All tasks use the same input. All models are trained and tested using the same framework, with the same optimization settings such as the optimizer, learning rate, and batch size. For training, we use Cross Entropy loss for binary classification tasks and MSE loss for the regression task. The losses for all tasks are summed and optimized with equal weights. For testing, we use Normalized Entropy (NE) [13] for binary classification tasks and MSE for the regression task.

4.2.3 Model Hyperparameters. In our experiments, all models have 3 hidden layers activated by ReLU. For each group of experiments, we conduct two comparisons. First, we compare MMoE, PLE, and AdaTT to the shared-bottom model. For fair comparison, PLE, ML-MMoE, and AdaTT all have 2 levels of fusion. We use single-layer MLP experts with hidden dimensions of 256 and 128 for these 2 levels of fusion respectively. MMoE is constructed with 2-layer MLP experts with hidden dimensions of [256, 128]. We also set a limit on the total number of experts per level of fusion. All gating modules in these models use a 1-layer MLP with softmax activation. The task towers of all models have a single hidden layer of 64 units. With this setup, all models have comparable computation as the task towers and expert modules dominate the computation. For PLE and AdaTT, we tune the number of task-specific and shared experts. For MMoE, we tune the total number of experts.

In a separate experiment, we compare the performance of AdaTT and the cross-stitch model with the shared-bottom model. AdaTT use similar hyperparameters as in the previous experiment but with 1 expert per task and no shared expert for compatibility with the cross-stitch model. The cross-stitch model has 2 cross-stitch units and the same hidden layers as AdaTT.

4.2.4 Experiment on the task group of engagement and consumption tasks. For this group of tasks, we present the results of the NE diff for each model relative to the shared-bottom model, after training on 10 billion, 30 billion, and 70 billion examples. The test results are also provided. Table 1 and 2 show the results for the consumption and engagement tasks respectively. The results indicate that AdaTT outperforms all other models in both tasks, achieving not only faster convergence but also higher quality. After training on

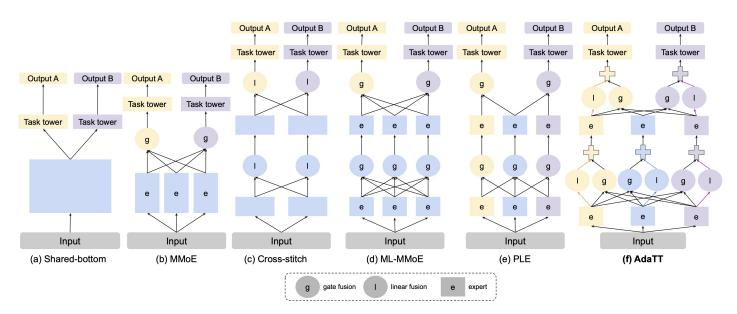


Figure 2: MTL models used in our experiments. In multi-level MTL models, two fusion levels are used to illustrate their design. Modules are represented using different colors: shared modules are in blue, task A's specific modules are in yellow, and task B's specific modules are in purple.

Models	NE diff @10B examples	NE diff @30B examples	NE diff @70B examples	Test NE diff
Shared-bottom	-	-	-	-
MMoE	-0.334%	-0.421%	-0.498%	-0.481%
ML-MMoE	-0.307%	-0.400%	-0.480%	-0.463%
PLE	-0.162%	-0.385%	-0.482%	-0.448%
AdaTT	-0.391%	-0.464%	-0.526%	-0.508%
Cross-stitch AdaTT (single task expert)	-0.024% - <b>0.259%</b>	-0.133% - <b>0.261%</b>	-0.166% - <b>0.277%</b>	-0.140% <b>-0.231%</b>

#### Table 1: Performance on the consumption task in consumption + engagement task group

Table 2: Performance on the engagement task in consumption + engagement task group

Models	NE diff @10B examples	NE diff @30B examples	NE diff @70B examples	Test NE diff
Shared-bottom	-	-	-	-
MMoE	-0.370%	-0.436%	-0.542%	-0.532%
ML-MMoE	-0.260%	-0.386%	-0.496%	-0.494%
PLE	-0.360%	-0.627%	-0.698%	-0.691%
AdaTT	-0.677%	-0.795%	-0.845%	-0.863%
Cross-stitch AdaTT (single task expert)	-0.046% - <b>0.393</b> %	-0.197% - <b>0.367%</b>	-0.232% - <b>0.397</b> %	-0.225% <b>-0.362%</b>

10 billion examples, the two AdaTT models already demonstrate a significant NE improvement for both tasks. As for the baseline models, PLE takes much longer to converge on the consumption task. The cross-stitch model, on the other hand, is outperformed by AdaTT by a large margin, demonstrating the vital importance of adaptive fusion in task relationship modeling. Notably, PLE and AdaTT show greater improvement on the engagement task, which has fewer positive events, compared to the consumption task. However, this trend is not evident in MMoE and ML-MMoE, which highlights the importance of task-specific learning. Interestingly, despite having more flexibility through additional fusion operations, ML-MMoE performs worse than MMoE in both tasks, indicating

Li, et al.

AdaTT: Adaptive Task-to-Task Fusion Network for Multitask Learning in Recommendations

Table 3: Performance on the consumption task group

Models	task 1 NE diff	task 2 NE diff
Shared-bottom	-	-
MMoE	-0.343%	-0.372%
ML-MMoE	-0.415%	-0.372%
PLE	-0.446%	-0.368%
AdaTT	<b>-0.487</b> %	<b>-0.443</b> %
Cross-stitch	-0.170%	-0.136%
AdaTT (single task expert)	-0.233%	-0.194%

its inferior performance in expert fusion. This is likely due to the lack of distinction and imposed prior knowledge in ML-MMoE's design. The shared experts are highly symmetric, which are all used by each gating module, and there are no explicitly modeled task specific experts. Additionally, all the gating modules receive the same raw input. The increase in fusion levels results in more routes, making it more challenging for ML-MMoE to learn different weight combinations for predicting each particular task.

4.2.5 Experiment on the task group of two consumption tasks. As MTL models' performance can be sensitive to task correlations, we design an experiment group to evaluate their performance on two related consumption tasks in contrast to task group 1, where the correlation between tasks is lower. The results, as shown in Table 3, reveal that all models in this group have more similar improvements on both tasks compared to the baseline. This is unsurprising, as when tasks are more closely related, negative transfer is less severe, and both tasks benefit from a higher level of shared knowledge. Even MTL models with simpler sharing mechanisms can achieve good performance, resulting in less prominent differences in NE. However, AdaTT still shows the best results among all the MTL models.

4.2.6 *Experiment on five diverse tasks.* In this group of tasks, we evaluate the models' abilities to handle complex cross-task relationships by utilizing 5 highly diverse tasks. We tune the models for the 4 main tasks and present the results in Table 4. We do not include the auxiliary task with sparse positive events due to its high level of noise and inconsistent performance. The results demonstrate that AdaTT outperforms all comparison models by a significant amount in all main tasks, indicating its superiority in handling complex task relationships.

#### 4.3 Evaluation on a public Dataset

4.3.1 Dataset description. We use the Census Income dataset [7] extracted from the 1994 and 1995 current population surveys. The dataset has 40 features and 299,285 instances, including 199,523 training examples and 99,762 test examples. We randomly split the test examples into validation and test sets in equal ratio. The tasks are: 1) predicting whether the income exceeds 50K; 2) predicting whether the marital status is never married; 3) predicting whether the education is at least college.

*4.3.2 Model hyperparameters.* This experiment employs a framework, adapted from [1], to train and test ML-MMOE, PLE and AdaTT.

Model structures are similar to those in Section 4.2.3, but the hidden dimensions and number of experts are changed. The experiments are conducted in two groups with 6 and 9 experts per fusion level, respectively.  $m_s$ , the number of shared experts for PLE and AdaTT, is tuned. The number of task-specific experts is calculated as  $6 - m_s$  and  $9 - m_s$ . To ensure fairness, all other hyperparameters are kept equal across the models. After tuning  $m_s$ , each model is trained 100 times with different initializations, and the mean AUC in the test set is reported.

*4.3.3 results.* Results are presented in Table 5. AdaTT outperforms the baseline models in all tasks.

## 4.4 Ablation study of the *NativeExpertLinear* module

In this section, we examine the effect of the residual mechanism with the *NativeExpertLinear* module in fusion units. We ablate the *NativeExpertLinear* module and only utilize the *AllExpertGating* module to combine the outputs of all experts at each fusion unit. We adopt a model structure similar to that of Section 4.2.3, and use a fixed number of three experts per task and no shared expert. Both models are trained on 70 billion examples and tested on 10 billion examples. The results are displayed in Table 6.

While the *AllExpertGating* module can theoretically learn flexible expert combinations, our experiment nevertheless shows it is important to separately combine native experts and add the output of *AllExpertGating* as a residual. Specifically, ablating the *NativeExpertLinear* term would incur a loss on all tasks, with a 0.107%-0.222% increase in NE for classification tasks and a 0.158% increase in MSE for the regression task.

# 4.5 Visualization of gating module expert weight distribution

In Figure 3, we visualize the distribution of expert weights after adding weights from both *NativeExpertLinear* and *AllExpertGating* modules to investigate AdaTT's internal fusion mechanisms. To evaluate the expert utilization, we select three tasks: two consumption tasks and one engagement task. Specifically, we choose one regression task among consumption tasks and two classification tasks with the highest positive event rate among engagement and consumption tasks. We implement two levels of fusion, each with one expert per task and no shared expert. The experts are singlelayer MLPs with hidden dimensions of 256 and 128 in the two fusion levels, respectively. After training the model, we apply it to the test dataset, calculate the mean weights across all test examples, and visualize a 3x3 weight matrix for each fusion layer. There are some noteworthy observations:

First, at the lower level of fusion (level 0), our model is able to discern relationships between tasks. There is a clear distinction between the consumption and engagement task groups. Additionally, there is an asymmetric sharing pattern among the two consumption tasks: the classification consumption task mostly uses expert 2 and the classification regression task roughly uses expert 1 and 2 equally.

At the higher level of fusion (level 1), where supervision is closer and rich semantic information is captured, our model demonstrates

Models	Consumption task 1 MSE diff	Consumption task 2 NE diff	Consumption task 3 NE diff	Engagement task 1 NE diff
Shared-bottom	-	-	-	-
MMoE	-0.770%	-0.632%	-0.708%	-1.182%
ML-MMoE	-0.697%	-0.608%	-0.685%	-1.013%
PLE	-0.697%	-0.599%	-0.698%	-1.221%
AdaTT	-0.873%	-0.738%	-0.815%	-1.346%
Cross-stitch	-0.520%	-0.454%	-0.486%	-0.818%
AdaTT (single task expert)	-0.613%	-0.543%	-0.589%	-0.930%

Table 4: Model performance on the group of 5 tasks

Table 5: Performance on 3 tasks of UCI Census income dataset. We compare PLE, ML-MMoE and AdaTT using 2-level fusion. Expert and task tower networks are single-layer MLPs and their hidden dimensions are listed.

Models	total experts	expert hidden dimensions	task tower hidden dimension	task 1 AUC	task 2 AUC	task 3 AUC
ML-MMoE	6	128, 64	32	0.8729	0.9178	0.9731
PLE	6	128, 64	32	0.8683	0.9164	0.9697
AdaTT	6	128, 64	32	0.8755	0.9187	0.9803
ML-MMoE	9	96, 48	32	0.8688	0.9139	0.9730
PLE	9	96, 48	32	0.8645	0.9134	0.9680
AdaTT	9	96, 48	32	0.8755	0.9186	0.9800

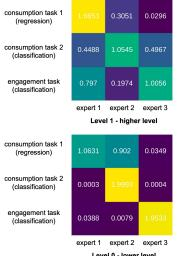
the advantage of soft-parameter sharing through a shared pattern across tasks. While native experts play a significant role for taskspecific learning, all experts are utilized flexibly, contributing to shared learning. At this level, the consumption classification task aims to diversify learning by utilizing experts specific to engagement classification and consumption regression tasks. Meanwhile, the engagement task which has fewer positive signals benefits from knowledge transfer from both consumption tasks. In contrast, the consumption regression task primarily relies on its native expert 1 and the expert specific to the other consumption task. Among all experts, expert 1, with the most diverse learning from a mixture of experts 1 and 2 from level 0, is heavily weighted across all tasks.

In general, we can see clear specialization, where distinct weight distribution patterns are learned at each task, task grouping, and level of fusion.

#### 4.6 Hyperparameter studies

We conduct hyperparameter studies to investigate the impact of the number of experts and the number of fusion levels. Both studies use 5 prediction tasks similar to Section 4.2.6, with 70 billion examples for training and 10 billion examples for testing. In both studies, we employ AdaTT-sp as the model.

4.6.1 Effect of number of task-specific experts. In order to examine the effect of the number of task-specific experts, we keep the number of task-specific experts consistent across all tasks for simplicity and vary it between 1 and 3. These experts are constructed using one-layer MLPs with hidden dimensions of 256 and 128 across two fusion levels. The results of this analysis can be found in Table 7. We can observe that all tasks have improved performance, as the



Level 0 - lower level

Figure 3: Visualization of the distribution of expert weights learned at each fusion level in a two-level AdaTT-sp. Tasks and experts are arranged in the order of consumption regression task, consumption classification task and engagement task. Note this figure shows the sum of weights from NativeExpertLinear and AllExpertGating modules. As we have only a single native expert per task, NativeExpertLinear module adds unit weights for them (mapped to diagonal grids in the figure).

#### Table 6: Ablation study on the *NativeExpertLinear* module. The performance degration on every task demonstrates the importance of residual mechanism with separate fusion.

Models	Consumption task 1 MSE diff	Consumption task 2 NE diff	Consumption task 3 NE diff	Engagement task1 NE diff
AdaTT	-	-	-	-
AdaTT (ablated)	+0.158%	+0.107%	+0.107%	+0.222%

#### Table 7: AdaTT's performance with different number of experts per task.

Number of expert per task	Consumption task 1 MSE diff	Consumption task 2 NE diff	Consumption task 3 NE diff	Engagement task 1 NE diff
1	-	-	-	-
2	-0.171%	-0.150%	-0.159%	-0.075%
3	-0.248%	-0.203%	-0.239%	-0.296%
4	-0.260%	-0.230%	-0.273%	-0.398%

## Table 8: Results of AdaTT's performance as the fusion level increases. We denote each fusion level's expert hidden dimensions in the first column.

expert hidden dimensions	Consumption task 1 MSE diff	Consumption task 2 NE diff	Consumption task 3 NE diff	Engagement task 1 NE diff
256, 128	-	-	-	-
512, 256, 128	-0.171%	-0.150%	-0.159%	-0.075%
1024, 512, 256, 128	-0.248%	-0.203%	-0.239%	-0.296%
2048, 1024, 512, 256, 128	-0.664%	-0.587%	-0.655%	-0.766%

number of experts increases. However, the improvements may not always be even.

4.6.2 *Effect of fusion levels.* We also examine various configurations of fusion levels by utilizing a single expert per task. We incrementally increase the number of fusion levels and use single-layer MLPs for each level. We train four models with hidden dimensions of [256, 128], [512, 256, 128], [1024, 512, 256, 128], and [2048, 1024, 512, 256, 128] for each MLP expert at different fusion levels. For task towers, each model utilizes single-layer MLPs with a hidden dimension of 64. The results are presented in Table 8. As expected, adding more fusion levels results in greater performance gains. Even when increasing the fusion levels to five, significant improvements are still observed.

#### 5 CONCLUSION

We propose a new MTL model called Adaptive Task-to-Task Fusion Network (AdaTT) that adaptively combines knowledge from each task. We conducte extensive evaluations on both a real-world industrial dataset with various task groups and on a public dataset. Our results show that AdaTT significantly outperforms state-of-the-art multi-task learning models. We hope to see our work benefits a broader range of applications beyond multitask learning, where different relevant specialized modules can learn synergically.

#### REFERENCES

 Raquel Aoki, Frederick Tung, and Gabriel L. Oliveira. 2021. Heterogeneous Multi-task Learning with Expert Diversity. In *BIOKDD*.

- [2] Rich Caruana. 1997. Multitask learning. Machine learning 28, 1 (1997), 41-75.
- [3] Zhao Chen, Vijay Badrinarayanan, Chen-Yu Lee, and Andrew Rabinovich. 2018. Gradnorm: Gradient normalization for adaptive loss balancing in deep multitask networks. In *International conference on machine learning*. PMLR, 794–803.
- [4] Zhao Chen, Jiquan Ngiam, Yanping Huang, Thang Luong, Henrik Kretzschmar, Yuning Chai, and Dragomir Anguelov. 2020. Just pick a sign: Optimizing deep multitask models with gradient sign dropout. Advances in Neural Information Processing Systems 33 (2020), 2039–2050.
- [5] Ronan Collobert and Jason Weston. 2008. A unified architecture for natural language processing: Deep neural networks with multitask learning. In Proceedings of the 25th international conference on Machine learning. 160–167.
- [6] Li Deng, Geoffrey Hinton, and Brian Kingsbury. 2013. New types of deep neural network learning for speech recognition and related applications: An overview. In 2013 IEEE international conference on acoustics, speech and signal processing. IEEE, 8599–8603.
- [7] Dheeru Dua and Casey Graff. 2017. UCI Machine Learning Repository. http://archive.ics.uci.edu/ml
- [8] Thomas Elsken, Jan-Hendrik Metzen, and Frank Hutter. 2017. Simple and efficient architecture search for convolutional neural networks. arXiv preprint arXiv:1711.04528 (2017).
- [9] Pengsheng Guo, Chen-Yu Lee, and Daniel Ulbricht. 2020. Learning to branch for multi-task learning. In *International Conference on Machine Learning*. PMLR, 3854–3863.
- [10] Guy Hadash, Oren Sar Shalom, and Rita Osadchy. 2018. Rank and rate: multi-task learning for recommender systems. In Proceedings of the 12th ACM Conference on Recommender Systems. 451–454.
- [11] Kazuma Hashimoto, Caiming Xiong, Yoshimasa Tsuruoka, and Richard Socher. 2016. A joint many-task model: Growing a neural network for multiple nlp tasks. arXiv preprint arXiv:1611.01587 (2016).
- [12] Kaiming He, Xiangyu Zhang, Shaoqing Ren, and Jian Sun. 2016. Deep residual learning for image recognition. In Proceedings of the IEEE conference on computer vision and pattern recognition. 770–778.
- [13] Xinran He, Junfeng Pan, Ou Jin, Tianbing Xu, Bo Liu, Tao Xu, Yanxin Shi, Antoine Atallah, Ralf Herbrich, Stuart Bowers, et al. 2014. Practical lessons from predicting clicks on ads at facebook. In Proceedings of the eighth international workshop on data mining for online advertising. 1–9.

- [14] Adrián Javaloy and Isabel Valera. 2021. RotoGrad: Gradient Homogenization in Multitask Learning. arXiv preprint arXiv:2103.02631 (2021).
- [15] Alex Kendall, Yarin Gal, and Roberto Cipolla. 2018. Multi-task learning using uncertainty to weigh losses for scene geometry and semantics. In Proceedings of the IEEE conference on computer vision and pattern recognition. 7482–7491.
- [16] Iasonas Kokkinos. 2017. Übernet: Training a universal convolutional neural network for low-, mid-, and high-level vision using diverse datasets and limited memory. In Proceedings of the IEEE conference on computer vision and pattern recognition. 6129–6138.
- [17] Chenxi Liu, Barret Zoph, Maxim Neumann, Jonathon Shlens, Wei Hua, Li-Jia Li, Li Fei-Fei, Alan Yuille, Jonathan Huang, and Kevin Murphy. 2018. Progressive neural architecture search. In Proceedings of the European conference on computer vision (ECCV). 19–34.
- [18] Hanxiao Liu, Karen Simonyan, and Yiming Yang. 2018. Darts: Differentiable architecture search. arXiv preprint arXiv:1806.09055 (2018).
- [19] Shikun Liu, Edward Johns, and Andrew J Davison. 2019. End-to-end multi-task learning with attention. In Proceedings of the IEEE/CVF conference on computer vision and pattern recognition. 1871–1880.
- [20] Mingsheng Long, Zhangjie Cao, Jianmin Wang, and Philip S Yu. 2017. Learning multiple tasks with multilinear relationship networks. Advances in neural information processing systems 30 (2017).
- [21] Jiaqi Ma, Zhe Zhao, Jilin Chen, Ang Li, Lichan Hong, and Ed H Chi. 2019. Snr: Sub-network routing for flexible parameter sharing in multi-task learning. In Proceedings of the AAAI Conference on Artificial Intelligence, Vol. 33. 216–223.
- [22] Jiaqi Ma, Zhe Zhao, Xinyang Yi, Jilin Chen, Lichan Hong, and Ed H Chi. 2018. Modeling task relationships in multi-task learning with multi-gate mixture-ofexperts. In Proceedings of the 24th ACM SIGKDD international conference on knowledge discovery & data mining. 1930–1939.
- [23] Elliot Meyerson and Risto Miikkulainen. 2017. Beyond shared hierarchies: Deep multitask learning through soft layer ordering. arXiv preprint arXiv:1711.00108 (2017).
- [24] Ishan Misra, Abhinav Shrivastava, Abhinav Gupta, and Martial Hebert. 2016. Cross-stitch networks for multi-task learning. In Proceedings of the IEEE conference on computer vision and pattern recognition. 3994–4003.
- [25] Esteban Real, Alok Aggarwal, Yanping Huang, and Quoc V Le. 2019. Regularized evolution for image classifier architecture search. In Proceedings of the aaai

conference on artificial intelligence, Vol. 33. 4780-4789.

- [26] Sebastian Ruder, Joachim Bingel, Isabelle Augenstein, and Anders Søgaard. 2019. Latent multi-task architecture learning. In Proceedings of the AAAI Conference on Artificial Intelligence, Vol. 33. 4822–4829.
- [27] Ozan Sener and Vladlen Koltun. 2018. Multi-task learning as multi-objective optimization. Advances in neural information processing systems 31 (2018).
- [28] Ximeng Sun, Rameswar Panda, Rogerio Feris, and Kate Saenko. 2020. Adashare: Learning what to share for efficient deep multi-task learning. Advances in Neural Information Processing Systems 33 (2020), 8728–8740.
- [29] Hongyan Tang, Junning Liu, Ming Zhao, and Xudong Gong. 2020. Progressive layered extraction (ple): A novel multi-task learning (mtl) model for personalized recommendations. In Fourteenth ACM Conference on Recommender Systems. 269– 278.
- [30] Simon Vandenhende, Stamatios Georgoulis, Bert De Brabandere, and Luc Van Gool. 2019. Branched multi-task networks: deciding what layers to share. arXiv preprint arXiv:1904.02920 (2019).
- [31] Yuyan Wang, Zhe Zhao, Bo Dai, Christopher Fifty, Dong Lin, Lichan Hong, Li Wei, and Ed H Chi. 2022. Can Small Heads Help? Understanding and Improving Multi-Task Generalization. In Proceedings of the ACM Web Conference 2022. 3009– 3019.
- [32] Christopher Williams, Stefan Klanke, Sethu Vijayakumar, and Kian Chai. 2008. Multi-task gaussian process learning of robot inverse dynamics. Advances in neural information processing systems 21 (2008).
- [33] Tianhe Yu, Saurabh Kumar, Abhishek Gupta, Sergey Levine, Karol Hausman, and Chelsea Finn. 2020. Gradient surgery for multi-task learning. Advances in Neural Information Processing Systems 33 (2020), 5824–5836.
- [34] Zhanpeng Zhang, Ping Luo, Chen Change Loy, and Xiaoou Tang. 2014. Facial landmark detection by deep multi-task learning. In European conference on computer vision. Springer, 94–108.
- [35] Zhe Zhao, Lichan Hong, Li Wei, Jilin Chen, Aniruddh Nath, Shawn Andrews, Aditee Kumthekar, Maheswaran Sathiamoorthy, Xinyang Yi, and Ed Chi. 2019. Recommending what video to watch next: a multitask ranking system. In Proceedings of the 13th ACM Conference on Recommender Systems. 43–51.
- [36] Barret Zoph and Quoc V Le. 2016. Neural architecture search with reinforcement learning. arXiv preprint arXiv:1611.01578 (2016).