## The newly observed $\Omega_c(3327)$ : A good candidate for a *D*-wave charmed baryon

Si-Qiang Luo<sup>1,2,3,4,5</sup>\* and Xiang Liu<sup>1,3,4,5</sup>†

<sup>1</sup>School of Physical Science and Technology, Lanzhou University, Lanzhou 730000, China
<sup>2</sup>School of mathematics and statistics, Lanzhou University, Lanzhou 730000, China
<sup>3</sup>Research Center for Hadron and CSR Physics, Lanzhou University and Institute of Modern Physics of CAS, Lanzhou 730000, China
<sup>4</sup>Lanzhou Center for Theoretical Physics, Key Laboratory of Theoretical Physics of Gansu Province,
and Frontiers Science Center for Rare Isotopes, Lanzhou University, Lanzhou 730000, China
<sup>5</sup>Key Laboratory of Quantum Theory and Applications of MoE, Lanzhou University, Lanzhou 730000, China

The newly observed  $\Omega_c(3327)$  gives us a good chance to construct the  $\Omega_c$  charmed baryon family. In this work, we carry out the mass spectrum analysis by a non-relativistic potential model using Gaussian Expansion Method, and the study of its two-body Okubo-Zweig-Iizuka allowed strong decay behavior. Our results imply that the  $\Omega_c(3327)$  is good candidate of  $\Omega_c(1D)$  state with  $J^P = 5/2^+$ . We also predict the spectroscopy behavior of other  $\Omega_c(1D)$  states, which may provide further clues to their search.

Very recently, the LHCb Collaboration observed two new hadronic states,  $\Omega_c(3185)$  and  $\Omega_c(3327)$ , in the  $\Xi_c^+K^-$  invarant spectrum [1]. Their resonance parameters are given by

$$\begin{split} M_{\Omega_c(3185)} = &3185.1 \pm 1.7^{+7.4}_{-0.9} \pm 0.2 \,\text{MeV}, \\ \Gamma_{\Omega_c(3185)} = &50 \pm 7^{+10}_{-20} \,\text{MeV}, \\ M_{\Omega_c(3327)} = &3327.1 \pm 1.2^{+0.1}_{-1.3} \pm 0.2 \,\text{MeV}, \\ \Gamma_{\Omega_c(3327)} = &20 \pm 5^{+13}_{-1} \,\text{MeV}. \end{split} \tag{1}$$

In this experimental analysis [1], LHCb also confirmed the existence of the five narrow  $\Omega_c$  states including the  $\Omega_c(3000)$ ,  $\Omega_c(3050)$ ,  $\Omega_c(3065)$ ,  $\Omega_c(3090)$ , and  $\Omega_c(3119)$ , which were first reported in 2017 [2]. Also, the  $\Omega_c(3000)$ ,  $\Omega_c(3050)$ ,  $\Omega_c(3065)$ , and  $\Omega_c(3090)$  was also confirmed by the Belle Collaboration via the  $e^+e^-$  collision [3], and by LHCb in the  $\Omega_b^- \to \Omega_c^0(X)\pi^- \to \Xi_c^+K^-\pi^-$  process [4]. Obviously, associated with these excited states with the two 1S states  $\Omega_c(2695)$  and  $\Omega_c(2700)$ , these new observations of the  $\Omega_c$  states give us a good chance to construct the  $\Omega_c$  charmed baryon family.

There have been some theoretical studies focusing on the  $\Omega_c(3000)$ ,  $\Omega_c(3050)$ ,  $\Omega_c(3065)$ ,  $\Omega_c(3090)$ , and  $\Omega_c(3119)$ , which suggest that these five  $\Omega_c$  states are good candidates of  $\Omega_c(1P)$  or  $\Omega_c(2S)$  [5–18]. For the newly observed  $\Omega_c(3185)$ , its resonance parameter is close to that of the  $\Omega_c(3188)$  discovered by LHCb and Belle [2, 3]. In principle, we can treat the  $\Omega_c(3185)$  and the  $\Omega_c(3188)$  in the same procedures. These efforts have made great progress in constructing the  $\Omega_c$  charmed baryon family, where there are suitable candidates for the 1S, 1P, and 2S states of  $\Omega_c$  (see review articles [19–22]). However, our knowledge of higher states in the  $\Omega_c$  family is still lacking. Further efforts should therefore be made.

Against this research background, the newly observed  $\Omega_c(3327)$  is timely, since deciphering the nature of the  $\Omega_c(3327)$  may provide useful clues to establish the 1D states of the  $\Omega_c$  family, which will be a major task of this work.

To achieve this goal, we perform the mass spectrum analysis and the study of its two-body Okubo-Zweig-Iizuka

\*Electronic address: luosq15@lzu.edu.cn †Electronic address: xiangliu@lzu.edu.cn (OZI)-allowed strong decay behavior. When performing the mass spectrum analysis, we adopt a non-relativistic potential model [23, 24] with the help of the Gaussian expansion method (GEM) [25], which can promote the accuracy of the calculation. Obtaining the mass spectrum of the  $\Omega_c$ family is only one aspect of deciphering the property of the  $\Omega_c(3327)$ . In the following, we should focus on its two-body OZI-allowed strong decay behavior. The numerical spatial wave function obtained by the mass spectrum analysis can be used as input, by which we can avoid the uncertainty of simply applying the Simple Harmonic Oscillator (SHO) wave function to deal with the spatial wave function. In the concrete calculation of its strong decay behavior, the quark pair creation model [26] is adopted, which is an effective approach to estimate the partial widths of the strong decay of baryon. Later, we will briefly present some details of the QPC model. In general, we can finally suggest that the newly observed  $\Omega_c(3327)$  is a 1D state of  $\Omega_c$  with spin parity quantum number  $J^P = 5/2^+$ . Taking this opportunity, we also give some further predictions of its strong decay mode, which can be used to test this assignment. In fact, there are six 1D states of  $\Omega_c$ . In this work, their masses and two-body OZI-allowed decay behaviors are predicted, which is useful for future searches for them.

TABLE I: The parameters involved in the adopted potential model.

system	$\alpha_s$	b (GeV <sup>2</sup> )	σ (GeV)	C (GeV)		
$\Xi_c/\Xi_c'$	0.548	0.144	1.732	-0.711		
$\Omega_c$	0.578	0.144	1.732	-0.688		
meson	0.578	0.144	1.020	-0.685		
$m_{u/d} = 0.370 \text{ GeV } m_s = 0.600 \text{ GeV } m_c = 1.880 \text{ GeV}$						

As a first step, we need the mass spectrum of the singly heavy baryons. Here, a non-relativistic potential model has been adopted. The corresponding Hamiltonian is [23, 24, 27]

$$\hat{H} = \sum_{i} \left( m_i + \frac{p_i^2}{2m_i} \right) + \sum_{i < j} V_{ij}, \tag{2}$$

where  $m_i$  and  $p_i$  are the mass and momentum of the *i*-th constituent quark, respectively. The last term  $V_{ij}$  in Eq. (2) de-

notes the quark-quark interaction, which is expressed by

$$V_{ij} = H_{ij}^{\text{conf}} + H_{ij}^{\text{hyp}} + H_{ij}^{\text{so(cm)}} + H_{ij}^{\text{so(tp)}}.$$
 (3)

In Eq. (3), the first term is spin-independent, i.e.,

$$H_{ij}^{\text{conf}} = -\frac{2}{3} \frac{\alpha_s}{r_{ij}} + \frac{b}{2} r_{ij} + \frac{1}{2} C. \tag{4}$$

Here, the  $\alpha_s$ , b, and C are the coupling constant of the one-gluon-exchange (OGE), the strength of the linear confinement, and the renormalized mass constant, respectively. The remaining parts of Eq. (3) are spin-dependent potentials, including the hyperfine interaction  $H_{ij}^{\rm hyp}$ , the color-magnetic term  $H_{ij}^{\rm so(cm)}$ , and the Thomas-precession piece  $H_{ij}^{\rm so(tp)}$ , which are written as

$$H_{ij}^{\text{hyp}} = \frac{2\alpha_s}{3m_i m_j} \left[ \frac{8\pi}{3} \tilde{\delta}(r_{ij}) \mathbf{s}_i \cdot \mathbf{s}_j + \frac{1}{r_{ij}^3} S(\mathbf{r}, \mathbf{s}_i, \mathbf{s}_j) \right], \quad (5)$$

$$H_{ij}^{\text{so(cm)}} = \frac{2\alpha_s}{3r_{ij}^3} \left( \frac{\mathbf{r}_{ij} \times \mathbf{p}_i \cdot \mathbf{s}_i}{m_i^2} - \frac{\mathbf{r}_{ij} \times \mathbf{p}_j \cdot \mathbf{s}_j}{m_j^2} - \frac{\mathbf{r}_{ij} \times \mathbf{p}_j \cdot \mathbf{s}_j}{m_j^2} - \frac{\mathbf{r}_{ij} \times \mathbf{p}_j \cdot \mathbf{s}_j}{m_i m_j} \right),$$
(6)

and

$$H_{ij}^{\text{so(tp)}} = -\frac{1}{2r_{ij}} \frac{\partial H_{ij}^{\text{conf}}}{\partial r_{ij}} \left( \frac{\mathbf{r}_{ij} \times \mathbf{p}_i \cdot \mathbf{s}_i}{m_i^2} - \frac{\mathbf{r}_{ij} \times \mathbf{p}_j \cdot \mathbf{s}_j}{m_j^2} \right). \tag{7}$$

The Gaussian smearing function  $\tilde{\delta}(r_{ij})$  and tensor operator  $S(\mathbf{r}, \mathbf{s}_i, \mathbf{s}_j)$  in Eq. (5) are defined as

$$\tilde{\delta}(r) = \frac{\sigma^3}{\pi^{3/2}} e^{-\sigma^2 r^2}, \quad S(\mathbf{r}, \mathbf{s}_i, \mathbf{s}_j) = \frac{3\mathbf{s}_i \cdot \mathbf{r}_{ij} \mathbf{s}_j \cdot \mathbf{r}_{ij}}{r_{ii}^2} - \mathbf{s}_i \cdot \mathbf{s}_j, \quad (8)$$

respectively. For the quark-antiquark potential  $V_{ij}^{q\bar{q}}$  in the meson system, we simply take  $V_{ij}^{q\bar{q}}=2V_{ij}^{qq}$ , since the color factor of the quark-(anti)quark within a meson is exactly twice that of the baryon system.

It is convenient to use the  $\rho$ -mode and  $\lambda$ -mode to distinguish the different excited modes of singly charmed baryon<sup>1</sup>. The following basis

$$|JM\rangle = |[[s_{q_1}s_{q_2}]_{s_{\ell}}[n_{\rho}n_{\lambda}l_{\rho}l_{\lambda}]_L]_{i_{\ell}}s_O]_{JM}\rangle, \tag{9}$$

is used to calculate the masses of singly charmed baryons. Here,  $s_{q_1}$  and  $s_{q_2}$  are the spins of the light flavor quarks, while  $s_Q$  is the spin of the heavy flavor quark. The  $s_\ell$  in Eq. (9) denotes the total spin of the two light flavor quarks.  $n_{\rho/\lambda}$  and

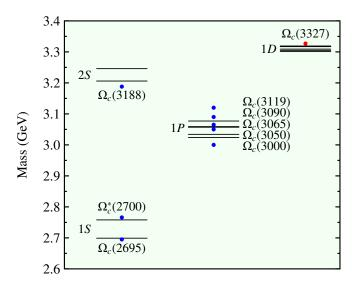


FIG. 1: (Color online.) The calculated mass spectrum of the  $\Omega_c$  and the comparison with the experimental data. The short lines represent the calculated results, while the blue points are obtained from the experimental data taken from the Particle Data Group (PDG) [30]. The newly observed  $\Omega_c(3327)$  [1] is marked by the red point.

TABLE II: The comparisons of our calculated mass spectrum of  $\Omega_c$  charmed baryon with the results from other theoretical groups.

States	PDG [30]	This Work	Ref. [31]	Ref. [32]	Ref. [27]
$\Omega_c(1S, 1/2^+)$	2695	2699	2698	2699	2731
$\Omega_c(2S,1/2^+)$		3206	3088	3150	3227
$\Omega_c(1S,3/2^+)$	2766	2758	2768	2762	2779
$\Omega_c(2S,3/2^+)$		3246	3123	3197	3257
$\Omega_{c0}(1P, 1/2^{-})$		3034	2966	3057	3030
$\Omega_{c1}(1P,1/2^-)$		3024	3055	3045	3048
$\Omega_{c1}(1P,3/2^-)$		3059	3029	3062	3033
$\Omega_{c2}(1P,3/2^-)$		3057	3054	3039	3056
$\Omega_{c2}(1P,5/2^-)$		3077	3051	3067	3057
$\Omega_{c1}(1D,1/2^+)$		3301	3287	3304	3292
$\Omega_{c1}(1D,3/2^+)$		3305	3282	3313	3285
$\Omega_{c2}(1D,3/2^+)$		3318	3298	3304	
$\Omega_{c2}(1D,5/2^+)$		3319	3286	3314	3288
$\Omega_{c3}(1D,5/2^+)$		3309	3297	3304	3299
$\Omega_{c3}(1D,7/2^+)$		3317	3283	3315	• • •

 $l_{\rho/\lambda}$  are the radial and orbital quantum numbers, respectively. L is the total orbital angular momentum of the system. And  $j_\ell$  stands for the total angular momentum of the light degree-of-freedom.

In this work, we employ the GEM [25] to solve the Schrödinger equations of the mesons and singly charmed baryons. In our calculation, the values of the  $\alpha_s$ , b,  $\sigma$ , C, and the consistent quark masses in the quark potential model were constrained by the well-established mesons and charm baryons. The concrete values of the parameters are listed in

<sup>&</sup>lt;sup>1</sup> The  $\rho$ -mode denote the excitation between two light quarks ( $q_1$  and  $q_2$ ), while the  $\lambda$ -mode represents the excitation between the light quark cluster and heavy quark (Q).

Table I.

The numerical results of the mass spectrum of singly charmed baryon are shown in Fig. 1. So far, all observed singly charmed baryons belong to  $\lambda$ -mode excited state [28, 29], which is the reason why in this work we mainly focus on the assignment of the  $\lambda$ -mode exited state to the  $\Omega_c(3327)$ . Thus, six  $\lambda$ -mode 1D  $\Omega_c$  states are  $\Omega_{c1}(1D, 1/2^+)$ ,  $\Omega_{c1}(1D, 3/2^+), \Omega_{c2}(1D, 3/2^+), \Omega_{c2}(1D, 5/2^+), \Omega_{c3}(1D, 5/2^+)$ and  $\Omega_{c3}(1D, 7/2^+)$ , where the subscripts 1, 2, 3, denote the  $i_{\ell}$ quantum number of the corresponding states. The same notation is also applied to denote other  $\Omega_c$  states in Table II. Here, most of the calculated results are in good agreement with the experimental data. In this way, we test the feasibility of the adopted potential model used to represent the mass spectrum of singly charmed baryon. Furthermore, in order to refer to the details of the  $\Omega_c$  mass spectrum, we also collect our results and make comparison with those of different theoretical groups in Table II. And similar results have also been obtained in Refs. [27, 31-37]. We find that the mass of the newly observed  $\Omega_c(3327)$  is close to the calculated mass range of the  $\Omega_c(1D)$  states, suggesting that the  $\Omega_c(3327)$  can be as a good  $\Omega_c(1D)$  candidate. However, since the mass splits of the six  $\Omega_c(1D)$  are too small, it is difficult to determine the spin-parity quantum number of the  $\Omega_c(3327)$  directly from this mass spectrum analysis. We need to further unravel its nature by investigating its two-body OZI-allowed strong decay behaviors.

TABLE III: The  $\beta$  values (in units of GeV) of these involved mesons and singly charmed baryons.

States	$eta_ ho$	$eta_{\lambda}$	States	$eta_ ho$	$oldsymbol{eta}_{\lambda}$	States	$eta_{ ho}$	$oldsymbol{eta_{\lambda}}$
$\Xi_c(1S)$	0.304	0.384	$\Xi_c'(1S)$	0.252	0.384	$\Omega_c(1S)$	0.288	0.420
			$\Xi_c^*(1S)$	0.243	0.358	$\Omega_c^*(1S)$	0.275	0.389
$\Xi_c(2S)$	0.262	0.207	$\Xi_c'(2S)$	0.214	0.210	$\Omega_c(2S)$	0.230	0.231
			$\Xi_c^*(2S)$	0.217	0.201	$\Omega_c^*(2S)$	0.236	0.218
$\Xi_c(1P)$	0.278	0.258	$\Xi_c'(1P)$	0.229	0.258	$\Omega_c(1P)$	0.257	0.279
$\Xi_c(1D)$	0.267	0.201	$\Xi_c'(1D)$	0.219	0.199	$\Omega_c(1D)$	0.244	0.212
Ξ	0.287	0.317	$\beta_{\pi} = 0$	).409 <i>f</i>	$S_{s\bar{s}(1^1S_0)}$	= 0.402	$\beta_K = 0$	.385
Ξ*	0.258	0.265		$\beta_D =$	0.357	$\beta_{D^*}=0.$	307	

In this work, the quark pair creation (QPC) model [26, 38–41] is employed to calculate the strong decays of the  $\Omega_c(1D)$  states. The QPC model has been widely used to study the strong decays of the singly charmed baryons [13, 14, 28, 42–58]. The transition operator of the QPC model is

$$\hat{\mathcal{T}} = -3\gamma \sum_{m} \langle 1, m; 1, -m | 0, 0 \rangle \int d^{3}\mathbf{p}_{i} d^{3}\mathbf{p}_{j} \delta(\mathbf{p}_{i} + \mathbf{p}_{j})$$

$$\times \mathcal{Y}_{1}^{m} \left( \frac{\mathbf{p}_{i} - \mathbf{p}_{j}}{2} \right) \omega_{0}^{(i,j)} \phi_{0}^{(i,j)} \chi_{1,-m}^{(i,j)} b_{i}^{\dagger}(\mathbf{p}_{i}) d_{j}^{\dagger}(\mathbf{p}_{j}),$$

$$(10)$$

where  $\omega$ ,  $\phi$ ,  $\chi$  and  $\mathcal{Y}$  are the color, flavour, spin, and spatial functions of the quark pair, respectively. The  $b_i^{\dagger}$  and  $d_j^{\dagger}$  are the quark and anti-quark creation operators, respectively. The dimensionless parameter  $\gamma$  describes the strength of a quark-antiquark pair created from the vacuum, which is fixed as  $\gamma =$ 

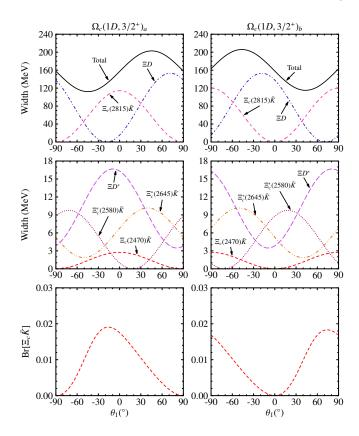


FIG. 2: (Color online.) The decay widths and branch ratios dependence on the mixing angles for  $\Omega_c(1D,3/2^+)_a$  and  $\Omega_c(1D,3/2^+)_b$ . The masses are taken from measured mass of  $\Omega_c(3327)$  [1]. Some small widths are not showing here but counted into the total widths.

9.58 by fitting the experimental width of the  $\Sigma_c^*(2520)$  state [30]. The partial wave amplitude for a decay process  $A \to BC$  with relative spin  $S_{BC}$  and orbital angular momentum  $L_{BC}$  between BC could be expressed by

$$\mathcal{M}_{A\to BC}^{L_{BC}S_{BC}}(p) = \langle BC, L_{BC}, S_{BC}, p|\hat{\mathcal{T}}|A\rangle, \tag{11}$$

where p is the momentum of the final state B. The partial width could be calculated by

$$\Gamma_{A \to BC}^{L_{BC}S_{BC}} = 2\pi \frac{\sqrt{M_B^2 + p^2} \sqrt{M_C^2 + p^2}}{M_A} p |\mathcal{M}_{A \to BC}^{L_{BC}S_{BC}}(p)|^2.$$
 (12)

In the calculations of meson decays [40, 41, 59, 60], it is convenient to employ the simple harmonic oscillator (SHO) wave functions to depict the spatial structures of hadrons, i.e.,

$$R_{nlm}^{p}(\beta, \mathbf{P}) = \frac{(-1)^{n}(-i)^{l}}{\beta^{\frac{3}{2}+l}} \sqrt{\frac{2n!}{\Gamma(n+l+\frac{3}{2})}} L_{n}^{l+\frac{1}{2}}(P^{2}/\beta^{2}) \times e^{-\frac{P^{2}}{2\beta^{2}}} P^{l} Y_{lm}(\Omega_{\mathbf{P}}),$$
(13)

where n, l, and m represent the radial, orbital, and magnetic quantum numbers, respectively. The  $\beta$  value in Eq. (13) is a parameter for scaling the SHO wave function, which could be

TABLE IV: The partial and total decay widths of the  $\lambda$ -mode excited  $\Omega_c(1D)$  in units of MeV. The forbidden couplings are denoted by the symbol "×". The number "0.0" implies that the partial decay width is less than 0.1 MeV. Here, We do not consider the mixture between  $\Omega_{c1}(1D, 3/2^+)$  and  $\Omega_{c3}(1D, 3/2^+)$  and the mixture between  $\Omega_{c2}(1D, 5/2^+)$  and  $\Omega_{c3}(1D, 5/2^+)$ . When presenting these decay behaviors, the masses of these six 1D states of  $\Omega_c$  are from the experimental mass of  $\Omega_c(3327)$ .

Decay channels	$\Omega_{c1}(1D, 1/2^+)$	$\Omega_{c1}(1D, 3/2^+)$	$\Omega_{c2}(1D, 3/2^+)$	$\Omega_{c2}(1D, 5/2^+)$	$\Omega_{c3}(1D, 5/2^+)$	$\Omega_{c3}(1D,7/2^+)$
$\Xi_c(2470)\bar{K}$	2.7	2.7	×	×	13.4	13.4
$\Xi_c(2790)\bar{K}$	125.0	0.5	1.1	0.4	3.6	0.0
$\Xi_c(2815)\bar{K}$	0.0	114.1	0.0	0.1	0.0	0.3
$\Xi_c'(2580)\bar{K}$	3.9	0.9	8.7	2.6	3.0	1.7
$\Xi_c^*(2645)\bar{K}$	2.7	6.7	5.2	15.8	2.2	3.0
$\Omega_c(2695)\eta$	0.4	0.1	1.0	0.0	0.0	0.0
$\Omega_c(2765)\eta$	0.0	0.0	0.0	0.1	0.0	0.0
$\Xi D$	244.9	15.3	137.8	31.3	2.2	80.6
$\Xi D^*$	5.6	16.3	3.8	10.2	0.0	0.0
Total	385.2	156.6	157.6	60.5	24.4	99.0
Exp.					$20 \pm 5^{+13}_{-1}$ [1]	

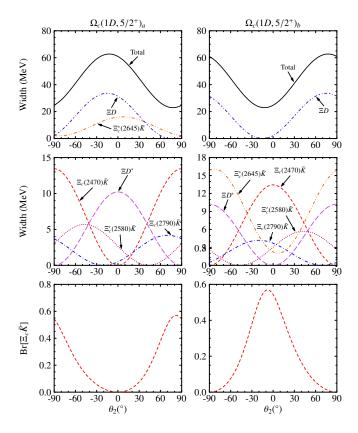


FIG. 3: (Color online.) The decay widths and branch ratios dependence on the mixing angles for  $\Omega_c(1D, 5/2^+)_a$  and  $\Omega_c(1D, 5/2^+)_b$ . The conventions are the consistent with the Table 2.

calculated from the GEM. By solving the Schrödinger equations with the GEM, one could obtain the spatial wave function  $\phi^r_{n_\rho n_\lambda l_\rho l_\lambda m_\rho m_\lambda}(\rho, \lambda)$ , which is the summation of a series of Gaussian wave functions. Since a singly charmed baryon contains two spatial degrees-of-freedom, two  $\beta$  values ( $\beta_\rho$  and  $\beta_\lambda$ ) are introduced in the SHO wave functions to reduce

 $\phi_{n_0n_1l_0l_1m_0m_1}^r(\boldsymbol{\rho},\boldsymbol{\lambda})$ , which can be extracted with

$$\frac{1}{\beta_{\rho}^{2}} = \int |\phi_{n_{\rho}n_{\lambda}l_{\rho}l_{\lambda}m_{\rho}m_{\lambda}}^{r}(\boldsymbol{\rho}, \boldsymbol{\lambda})|\boldsymbol{\rho}^{2} d^{3} \boldsymbol{\rho} d^{3} \boldsymbol{\lambda}, 
\frac{1}{\beta_{\lambda}^{2}} = \int |\phi_{n_{\rho}n_{\lambda}l_{\rho}l_{\lambda}m_{\rho}m_{\lambda}}^{r}(\boldsymbol{\rho}, \boldsymbol{\lambda})|\boldsymbol{\lambda}^{2} d^{3} \boldsymbol{\rho} d^{3} \boldsymbol{\lambda}.$$
(14)

Here, the formula for calculating the  $\beta$  value is slightly different from the Refs. [59, 60], but the calculations for the decay widths of singly heavy baryons [14, 28, 43–45, 58] suggest that this scheme is also an effective approach. Then the spatial wave functions could be written by the following approximation

$$\phi_{n_o n_\lambda l_o l_\lambda m_o m_\lambda}^r(\boldsymbol{\rho}, \boldsymbol{\lambda}) \approx R_{n_o l_o m_o}^r(\boldsymbol{\beta}_\rho, \boldsymbol{\rho}) R_{n_\lambda l_\lambda m_\lambda}^r(\boldsymbol{\beta}_\lambda, \boldsymbol{\lambda}). \tag{15}$$

Since it is convenient to calculated decay widths in the momentum space with the QPC model, we transform the wave function into the momentum representation, i.e.,

$$\phi_{n_{\rho}n_{\lambda}l_{\rho}l_{\lambda}m_{\rho}m_{\lambda}}^{p}(\mathbf{p}_{\rho},\mathbf{p}_{\lambda}) \approx R_{n_{\rho}l_{\rho}m_{\rho}}^{p}(\beta_{\rho},\mathbf{p}_{\rho})R_{n_{\lambda}l_{\lambda}m_{\lambda}}^{p}(\beta_{\lambda},\mathbf{p}_{\lambda}).$$
(16)

There are six 1D states of  $\Omega_c$  charmed baryon as shown in Fig. 1. The mass spectrum analysis only shows that the newly discovered  $\Omega_c(3327)$  have relation to the 1D states of  $\Omega_c$ . The information of the total and partial decay widths of six  $\Omega_c(1D)$  charmed baryons is crucial to decode the nature of the  $\Omega_c(3327)$ . In this subsection, we focus on the study of the partial decay widths of these discussed  $\Omega_c(1D)$  charmed baryons.

In Table IV, we list the calculated partial and total decay widths of six 1D states of  $\Omega_c$ , and make a comparison with the experimental data of the  $\Omega_c(3327)$  [1]. We should note that the masses of the six 1D states of  $\Omega_c$  are taken to be the mass of the  $\Omega_c(3327)$  for ease to make comparison. We find that the measured width of the  $\Omega_c(3327)$  is very close to the obtained total decay width of the  $\Omega_{c3}(1D, 5/2^+)$  state. In addition, the  $\Xi_c(2470)\bar{K}$  channel has largest contribution to the total decay

width, which can be reflected by the corresponding branching ratio

BR[
$$\Omega_{c3}(1D, 5/2^+) \to \Xi_c(2470)\bar{K}$$
]  $\approx 55\%$ , (17)

which also explains why the  $\Omega_c(3327)$  was first observed in its  $\Xi_c^+(2470)K^-$  channel. Thus, according to this study, we may conclude that assigning the  $\Omega_c(3327)$  as the  $\Omega_{c3}(1D,5/2^+)$  state is suitable. If the  $\Omega_c(3327)$  is the  $\Omega_{c3}(1D,5/2^+)$  state, the partial widths of the  $\Omega_c(3327)$  decays into  $\Xi_c'(2580)\bar{K}$ ,  $\Xi D$ ,  $\Xi_c^*(2645)\bar{K}$  and  $\Xi_c(2790)\bar{K}$  are sizable.

We should introduce the decay behaviors of the other two 1D states of  $\Omega_c$ .  $\Omega_{c1}(1D,1/2^+)$  is a very broad state, where  $\Xi D$  and  $\Xi_c(2790)\bar{K}$  have dominant contribution to the width of  $\Omega_{c1}(1D,1/2^+)$ . Although the total decay width of  $\Omega_{c1}(1D,3/2^+)$  is close to that of  $\Omega_{c2}(1D,3/2^+)$ , their decay behaviors are different. Here,  $\Xi_c(2815)\bar{K}$  and  $\Xi D$  are the dominant decay modes of  $\Omega_{c1}(1D,3/2^+)$  and  $\Omega_{c2}(1D,3/2^+)$ , respectively. The  $\Omega_{c2}(1D,5/2^+)$  have a total width of 61.9 MeV, coming mainly from the  $\Xi D$ ,  $\Xi_c^*(2645)\bar{K}$  and  $\Xi D^*$  channels. There exists  $\Omega_{c3}(1D,7/2^+)$ , where  $\Xi D$  is the dominant contributor to the total decay width and  $\Xi_c(2470)\bar{K}$  is sizable. This obtained decay information is valuable for further experimental searches.

In reality, the mixing between  $\Omega_{c2}(1D, 3/2^+)$  and  $\Omega_{c3}(1D, 3/2^+)$  can happen, i.e.,

$$\begin{pmatrix} |\Omega_c(1D, 3/2^+)_a\rangle \\ |\Omega_c(1D, 3/2^+)_b\rangle \end{pmatrix} = \begin{pmatrix} \cos\theta_1 & \sin\theta_1 \\ -\sin\theta_1 & \cos\theta_1 \end{pmatrix} \begin{pmatrix} |\Omega_{c2}(1D, 3/2^+)\rangle \\ |\Omega_{c3}(1D, 3/2^+)\rangle \end{pmatrix}.$$
(18)

Here,  $\Omega_c(1D,3/2^+)_a$  and  $\Omega_c(1D,3/2^+)_b$  are two physical states, where the subscripts 'a' and 'b' are applied to distinguish the physical states with lower and higher masses, respectively.  $\theta_1$  is mixing angle, which can be estimated to be zero in the limit of the heavy quark mass  $m_Q \to \infty$  [9, 45]. Note, however, that the charm quark mass is not heavy enough. Thus, the mixing angle  $\theta_1$  is not zero in a realistic situation. We take a range of mixing angle  $-90^\circ \le \theta_1 \le 90^\circ$  to discuss the dependence of their total and partial decay widths on the mixing angle, which is shown in Fig. 2.

There is also a mixture between  $\Omega_{c2}(1D, 5/2^+)$  and  $\Omega_{c3}(1D, 5/2^+)$ , which is written as

$$\begin{pmatrix} |\Omega_c(1D, 5/2^+)_a\rangle \\ |\Omega_c(1D, 5/2^+)_b\rangle \end{pmatrix} = \begin{pmatrix} \cos\theta_2 & \sin\theta_2 \\ -\sin\theta_2 & \cos\theta_2 \end{pmatrix} \begin{pmatrix} |\Omega_{c2}(1D, 5/2^+)\rangle \\ |\Omega_{c3}(1D, 5/2^+)\rangle \end{pmatrix}.$$
(19)

In this paper, we also show the dependence of their decay behavior on the mixing angle  $\theta_2$  as given in Fig. 3. Since this mixing angle cannot be fixed by experimental data or theoret-

ical input, we have to stop the discussion on the strong decay behaviors of these four mixing states.

In summary, stimulated by the observation of the  $\Omega_c(3327)$  from LHCb [1], in this work we decipher its nature by carrying out the analysis of the mass spectrum analysis and the calculation of the two-body OZI-allowed strong decay. Our result shows the possibility of assigning the  $\Omega_c(3327)$  as a 1D state of  $\Omega_c$ , which has the spin parity quantum number  $J^P = 5/2^+$ . We also notice a detail of its partial decay widths under this assignment, where  $\Xi_c(2470)\bar{K}$  is its main decay channel in our calculation, which can naturally explain why the  $\Omega_c(3327)$  was first observed in this decay channel. As byproduct, we also predict the decay behavior of the other five 1D states of  $\Omega_c$ , which are still missing in the experiment. Obviously, the present study can provide some clues for their future exploration.

The study of this work opens a window for the construction of the 1D states of charmed baryon. With the accumulation of experimental data in LHCb and Belle II, we have a reason to believe that further experimental progress will be made. For the discussed  $\Omega_c(3327)$ , the measurement of its spin parity quantum number and the observation of its other decay modes are a crucial step to establish the  $\Omega_c(3327)$  as the 1D states of charmed baryon, which will be a new task for experimentalists

**Note added:** When preparing the present manuscript, we noticed a recent paper on the the  $\Omega_c(3327)$  in arXiv [61], where the authors tried to explain the  $\Omega_c(3327)$  as a 1D state of the  $\Omega_c$  with  $J^P=3/2^+$ , which is different from our assignment to the  $\Omega_c(3327)$ . We also note an earlier paper [62]. The decay widths of  $\Omega(1D)$  was predicted by the chiral quark model, which supports to the  $\Omega_c(3327)$  as a  $\Omega(1D)$  state, which is consistent with our conclusion.

## **ACKNOWLEDGMENTS**

We would like to thank Bing Chen and Hai-Yang Cheng for useful discussions. This work is supported by the China National Funds for Distinguished Young Scientists under Grant No. 11825503, the National Key Research and Development Program of China under Contract No. 2020YFA0406400, the 111 Project under Grant No. B20063, the National Natural Science Foundation of China under Grant No. 12247101, the fundamental Research Funds for the Central Universities under Grant No. lzujbky-2022-sp02, and the project for topnotch innovative talents of Gansu province.

<sup>[1] [</sup>LHCb], Observation of new  $\Omega_c^0$  states decaying to the  $\Xi_c^+ K^-$  final state, [arXiv:2302.04733 [hep-ex]].

<sup>[2]</sup> R. Aaij *et al.* [LHCb], Observation of five new narrow  $\Omega_c^0$  states decaying to  $\Xi_c^+ K^-$ , Phys. Rev. Lett. **118**, 182001 (2017).

<sup>[3]</sup> J. Yelton *et al.* [Belle], Observation of Excited  $\Omega_c$  Charmed Baryons in  $e^+e^-$  Collisions, Phys. Rev. D **97**, 051102 (2018).

<sup>[4]</sup> R. Aaij *et al.* [LHCb], Observation of excited  $\Omega_c^0$  baryons in  $\Omega_b^- \to \Xi_c^+ K^- \pi^-$  decays, Phys. Rev. D **104**, L091102 (2021).

<sup>[5]</sup> S. S. Agaev, K. Azizi and H. Sundu, On the nature of the newly discovered  $\Omega_c$  states, EPL **118**, 61001 (2017).

<sup>[6]</sup> H. X. Chen, Q. Mao, W. Chen, A. Hosaka, X. Liu and S. L. Zhu, Decay properties of P-wave charmed baryons from light-cone

- QCD sum rules, Phys. Rev. D 95, 094008 (2017).
- [7] M. Karliner and J. L. Rosner, Very narrow excited  $\Omega_c$  baryons, Phys. Rev. D **95**, 114012 (2017).
- [8] K. L. Wang, L. Y. Xiao, X. H. Zhong and Q. Zhao, Understanding the newly observed  $\Omega_c$  states through their decays, Phys. Rev. D **95**, 116010 (2017).
- [9] W. Wang and R. L. Zhu, Interpretation of the newly observed  $\Omega_0^0$  resonances, Phys. Rev. D **96**, 014024 (2017).
- [10] M. Padmanath and N. Mathur, Quantum Numbers of Recently Discovered  $\Omega_c^0$  Baryons from Lattice QCD, Phys. Rev. Lett. **119**, 042001 (2017).
- [11] H. Y. Cheng and C. W. Chiang, Quantum numbers of  $\Omega_c$  states and other charmed baryons, Phys. Rev. D **95**, 094018 (2017).
- [12] Z. G. Wang, Analysis of  $\Omega_c(3000)$ ,  $\Omega_c(3050)$ ,  $\Omega_c(3066)$ ,  $\Omega_c(3090)$  and  $\Omega_c(3119)$  with QCD sum rules, Eur. Phys. J. C 77, 325 (2017).
- [13] Z. Zhao, D. D. Ye and A. Zhang, Hadronic decay properties of newly observed Ω<sub>c</sub> baryons, Phys. Rev. D 95, 114024 (2017).
- [14] B. Chen and X. Liu, New  $\Omega_c^0$  baryons discovered by LHCb as the members of 1*P* and 2*S* states, Phys. Rev. D **96**, 094015 (2017).
- [15] S. S. Agaev, K. Azizi and H. Sundu, Interpretation of the new  $\Omega_c^0$  states via their mass and width, Eur. Phys. J. C 77, no.6, 395 (2017).
- [16] H. M. Yang and H. X. Chen, *P*-wave bottom baryons of the SU(3) flavor  $\mathbf{6}_F$ , Phys. Rev. D **101**, no.11, 114013 (2020) [erratum: Phys. Rev. D **102**, no.7, 079901 (2020)].
- [17] G. Yang, J. Ping and J. Segovia, The *S* and *P*-Wave Low-Lying Baryons in the Chiral Quark Model, Few Body Syst. **59**, no.6, 113 (2018).
- [18] A. Ali, L. Maiani, A. V. Borisov, I. Ahmed, M. Jamil Aslam, A. Y. Parkhomenko, A. D. Polosa and A. Rehman, A new look at the Y tetraquarks and  $\Omega_c$  baryons in the diquark model, Eur. Phys. J. C **78** (2018) no.1, 29.
- [19] H. Y. Cheng, Charmed baryons circa 2015, Front. Phys. (Beijing) 10, no.6, 101406 (2015).
- [20] H. X. Chen, W. Chen, X. Liu, Y. R. Liu and S. L. Zhu, A review of the open charm and open bottom systems, Rept. Prog. Phys. 80, 076201 (2017).
- [21] H. Y. Cheng, Charmed baryon physics circa 2021, Chin. J. Phys. 78, 324-362 (2022).
- [22] H. X. Chen, W. Chen, X. Liu, Y. R. Liu and S. L. Zhu, An updated review of the new hadron states, Rept. Prog. Phys. 86, no.2, 026201 (2023).
- [23] S. Q. Luo, B. Chen, X. Liu and T. Matsuki, Predicting a new resonance as charmed-strange baryonic analog of D<sub>s0</sub><sup>\*</sup>(2317), Phys. Rev. D 103, no.7, 074027 (2021).
- [24] S. Q. Luo, B. Chen, Z. W. Liu and X. Liu, Resolving the low mass puzzle of  $\Lambda_c(2940)^+$ , Eur. Phys. J. C **80**, 301 (2020).
- [25] E. Hiyama, Y. Kino and M. Kamimura, Gaussian expansion method for few-body systems, Prog. Part. Nucl. Phys. 51, 223-307 (2003).
- [26] L. Micu, Decay rates of meson resonances in a quark model, Nucl. Phys. B 10, 521-526 (1969).
- [27] T. Yoshida, E. Hiyama, A. Hosaka, M. Oka and K. Sadato, Spectrum of heavy baryons in the quark model, Phys. Rev. D 92, 114029 (2015).
- [28] B. Chen, K. W. Wei, X. Liu and T. Matsuki, Low-lying charmed and charmed-strange baryon states, Eur. Phys. J. C 77, 154 (2017).
- [29] B. Chen, S. Q. Luo and X. Liu, Universal behavior of mass gaps existing in the single heavy baryon family, Eur. Phys. J. C 81, 474 (2021).
- [30] P. A. Zyla et al. [Particle Data Group], Review of Particle

- Physics, PTEP 2020, 083C01 (2020).
- [31] D. Ebert, R. N. Faustov and V. O. Galkin, Spectroscopy and Regge trajectories of heavy baryons in the relativistic quarkdiquark picture, Phys. Rev. D 84, 014025 (2011).
- [32] G. L. Yu, Z. Y. Li, Z. G. Wang, J. Lu and M. Yan, Systematic analysis of single heavy baryons  $\Lambda_Q$ ,  $\Sigma_Q$  and  $\Omega_Q$ , [arXiv:2206.08128 [hep-ph]].
- [33] W. Roberts and M. Pervin, Heavy baryons in a quark model, Int. J. Mod. Phys. A 23, 2817-2860 (2008).
- [34] Z. Shah, K. Thakkar, A. K. Rai and P. C. Vinodkumar, Mass spectra and Regge trajectories of  $\Lambda_c^+$ ,  $\Sigma_c^0$ ,  $\Xi_c^0$  and  $\Omega_c^0$  baryons, Chin. Phys. C **40**, no.12, 123102 (2016).
- [35] Y. Yamaguchi, S. Ohkoda, A. Hosaka, T. Hyodo and S. Yasui, Heavy quark symmetry in multihadron systems, Phys. Rev. D 91, 034034 (2015).
- [36] H. Garcia-Tecocoatzi, A. Giachino, J. Li, A. Ramirez-Morales and E. Santopinto, Strong decay widths and mass spectra of charmed baryons, arXiv:2205.07049 [hep-ph].
- [37] Q. Mao, H. X. Chen, A. Hosaka, X. Liu and S. L. Zhu, D-wave heavy baryons of the SU(3) flavor  $\mathbf{6}_F$ , Phys. Rev. D  $\mathbf{96}$  (2017) no.7, 074021.
- [38] A. Le Yaouanc, L. Oliver, O. Pene and J. C. Raynal, Naive quark pair creation model of strong interaction vertices, Phys. Rev. D 8, 2223-2234 (1973).
- [39] A. Le Yaouanc, L. Oliver, O. Pene and J. C. Raynal, Naive quark pair creation model and baryon decays, Phys. Rev. D 9, 1415-1419 (1974).
- [40] T. Barnes and E. S. Swanson, Hadron loops: General theorems and application to charmonium, Phys. Rev. C 77, 055206 (2008).
- [41] E. S. Ackleh, T. Barnes and E. S. Swanson, On the mechanism of open flavor strong decays, Phys. Rev. D 54, 6811-6829 (1996).
- [42] C. Chen, X. L. Chen, X. Liu, W. Z. Deng and S. L. Zhu, Strong decays of charmed baryons, Phys. Rev. D 75, 094017 (2007).
- [43] B. Chen, K. W. Wei, X. Liu and A. Zhang, Role of newly discovered  $\Xi_b(6227)^-$  for constructing excited bottom baryon family, Phys. Rev. D **98**, 031502 (2018).
- [44] B. Chen and X. Liu, Assigning the newly reported  $\Sigma_b$  (6097) as a *P*-wave excited state and predicting its partners, Phys. Rev. D **98**, 074032 (2018).
- [45] B. Chen, S. Q. Luo, X. Liu and T. Matsuki, Interpretation of the observed  $\Lambda_b(6146)^0$  and  $\Lambda_b(6152)^0$  states as 1*D* bottom baryons, Phys. Rev. D **100**, 094032 (2019).
- [46] Q. F. Lü, L. Y. Xiao, Z. Y. Wang and X. H. Zhong, Strong decay of  $\Lambda_c$  (2940) as a 2*P* state in the  $\Lambda_c$  family, Eur. Phys. J. C 78, 599 (2018).
- [47] W. Liang, Q. F. Lü and X. H. Zhong, Canonical interpretation of the newly observed  $\Lambda_b(6146)^0$  and  $\Lambda_b(6152)^0$  via strong decay behaviors, Phys. Rev. D **100**, 054013 (2019).
- [48] Q. F. Lü and X. H. Zhong, Strong decays of the higher excited  $\Lambda_Q$  and  $\Sigma_Q$  baryons, Phys. Rev. D **101**, 014017 (2020).
- [49] Q. F. Lü, Canonical interpretations of the newly observed  $\Xi_c(2923)^0$ ,  $\Xi_c(2939)^0$ , and  $\Xi_c(2965)^0$  resonances, Eur. Phys. J. C **80**. 921 (2020).
- [50] W. Liang and Q. F. Lü, The newly observed  $\Lambda_b(6072)^0$  structure and its  $\rho$ -mode nonstrange partners, Eur. Phys. J. C **80**, 690 (2020).
- [51] L. Y. Xiao, Q. F. Lü and S. L. Zhu, Strong decays of the 1P and 2D doubly charmed states, Phys. Rev. D 97, 074005 (2018).
- [52] Z. Zhao, D. D. Ye and A. Zhang, Nature of charmed strange baryons  $\Xi_c(3055)$  and  $\Xi_c(3080)$ , Phys. Rev. D **94**, 114020 (2016).
- [53] D. D. Ye, Z. Zhao and A. Zhang, Study of P-wave excitations

- of observed charmed strange baryons, Phys. Rev. D **96**, 114009 (2017).
- [54] D. D. Ye, Z. Zhao and A. Zhang, Study of 2S- and 1D- excitations of observed charmed strange baryons, Phys. Rev. D 96, 114003 (2017).
- [55] Z. Zhao, Theoretical interpretation of  $\Xi_c(2970)$ , Phys. Rev. D **102**, 096021 (2020).
- [56] J. J. Guo, P. Yang and A. Zhang, Strong decays of observed  $\Lambda_c$  baryons in the  $^3P_0$  model, Phys. Rev. D **100**, 014001 (2019).
- [57] P. Yang, J. J. Guo and A. Zhang, Identification of the newly observed  $\Sigma_b(6097)^{\pm}$  baryons from their strong decays, Phys. Rev. D **99**, 034018 (2019).
- [58] B. Chen, X. Liu and A. Zhang, Newly observed  $\Lambda_c(2860)^+$  at LHCb and its *D*-wave partners  $\Lambda_c(2880)^+$ ,  $\Xi_c(3055)^+$  and

- $\Xi_c(3080)^+$ , Phys. Rev. D **95**, 074022 (2017).
- [59] F. E. Close and E. S. Swanson, Dynamics and decay of heavy-light hadrons, Phys. Rev. D **72**, 094004 (2005).
- [60] Q. T. Song, D. Y. Chen, X. Liu and T. Matsuki, Charmed-strange mesons revisited: mass spectra and strong decays, Phys. Rev. D 91, 054031 (2015).
- [61] G. L. Yu, Y. Meng, Z. Y. Li, Z. G. Wang and L. Jie, Strong decay properties of single heavy baryons  $\Lambda_Q$ ,  $\Sigma_Q$  and  $\Omega_Q$ , [arXiv:2302.11758 [hep-ph]].
- [62] Y. X. Yao, K. L. Wang and X. H. Zhong, Strong and radiative decays of the low-lying *D*-wave singly heavy baryons, Phys. Rev. D 98 (2018) no.7, 076015.