

Generation of Pseudo-Random Quantum States on Actual Quantum Processors

Gabriele Cenedese ^{1,2} , Maria Bondani ³ , Dario Rosa ^{4,5}  and Giuliano Benenti ^{1,2,6,*} 

- ¹ Center for Nonlinear and Complex Systems, Dipartimento di Scienza e Alta Tecnologia, Università degli Studi dell'Insubria, via Valleggio 11, 22100 Como, Italy
² Istituto Nazionale di Fisica Nucleare, Sezione di Milano, via Celoria 16, 20133 Milano, Italy
³ Istituto di Fotonica e Nanotecnologie, Consiglio Nazionale delle Ricerche, via Valleggio 11, 22100 Como, Italy
⁴ Center for Theoretical Physics of Complex Systems, Institute for Basic Science (IBS), Daejeon - 34126, Korea
⁵ Basic Science Program, Korea University of Science and Technology (UST), Daejeon - 34113, Korea
⁶ NEST, Istituto Nanoscienze-CNR, I-56126 Pisa, Italy
* Correspondence: giuliano.benenti@uninsubria.it

Abstract: The generation of a large amount of entanglement is a necessary condition for a quantum computer to achieve quantum advantage. In this paper, we propose a method to efficiently generate pseudo-random quantum states, for which the degree of multipartite entanglement is nearly maximal. We argue that the method is optimal, and use it to benchmark actual superconducting (IBM's *ibm_lagos*) and ion trap (IonQ's *Harmony*) quantum processors. Despite the fact that *ibm_lagos* has lower single- and two-qubit error rates, the overall performance of *Harmony* is better thanks to low error rate in state preparation and measurement and to the all-to-all connectivity of qubits. Our result highlights the relevance of the qubits network architecture to generate highly entangled states.

Keywords: Quantum computing; NISQ devices; random quantum circuits

1. Introduction

Quantum computers working with about 50-100 qubits could perform certain tasks beyond the capabilities of current classical supercomputers [1,2], and quantum advantage for particular problems has been recently claimed [3–5], although later simulations on classical supercomputers [6,7] have almost closed the quantum advantage gap. As a general remark, quantum advantage can only be achieved if the precision of the quantum gates is sufficiently high and the executed quantum algorithm generates a sufficiently large amount of entanglement that can overcome classical tensor network methods [8]. Therefore, for quantum algorithms, multipartite (many-qubit) entanglement is the key resource to achieve an exponential speed-up over classical computation. Unfortunately, existing Noisy Intermediate-Scale Quantum (NISQ) devices suffer from various noise sources such as noisy gates, coherent errors, and interactions with an uncontrolled environment. Noise limits the size of quantum circuits that can be reliably executed, so achieving quantum advantage in complex and practically relevant problems is still a formidable challenge. It is therefore important to benchmark the progress of currently available quantum computers [9,10].

Quantifying entanglement is a demanding task [11,12]. In particular, the characterization of multipartite entanglement is not a simple matter, since, as the number of subsystems increases, we should consider all possible non local correlations among parties in order to obtain a complete description of entanglement. Moreover, tomographic state reconstruction requires a number of measures that grows exponentially with the number of qubits [13]. Finally, there is no unique way to characterize multipartite entanglement [12].

On the other hand, bipartite entanglement can be probed by means of entanglement entropies. In particular, we can consider the *second order Rényi entropy* of the reduced density matrix for any of the subsystems. If it is larger than the entropy of the entire system, we can



Citation: Cenedese, G.; Bondani, M.; Rosa, D.; Benenti, G. Generation of Pseudo-Random Quantum States on Actual Quantum Processors. *Preprints* 2022, 1, 0. <https://doi.org/>

Publisher's Note: MDPI stays neutral with regard to jurisdictional claims in published maps and institutional affiliations.



Copyright: © 2022 by the authors. Licensee MDPI, Basel, Switzerland. This article is an open access article distributed under the terms and conditions of the Creative Commons Attribution (CC BY) license (<https://creativecommons.org/licenses/by/4.0/>).

conclude that bipartite entanglement exists between the two subsystems. If the overall state is pure, the second order Rényi entropy is directly a measure of bipartite entanglement. In that case, in order to quantify the amount of multipartite entanglement one can look at the distribution of the Rényi entropy of a subsystem over all possible bipartitions of the total system. For example Facchi et al. proposed [14] a method based on the probability density of bipartite entanglement between two parts of the total system; one expects that multipartite entanglement will be large when bipartite entanglement is large and does not depend on the bipartition, namely when its probability density is a narrow function centered at a large value.

Computing entanglement entropies requires the knowledge of the density matrix of the system. Unfortunately, probing the density matrix is also a challenging problem, especially as the dimension of the system increases. For this reason it is necessary to indirectly estimate the entropy, for instance using the method proposed by Brydges et al. [15] via randomized measurements.

For random pure quantum states the entanglement content is almost maximal and the purity (and so the second order Rényi entropy) probability distributions is well known. Unlike simpler states like W and GHZ, for which the entanglement content is essentially independent of the dimension of the system, for random states the average multipartite entanglement is an extensive quantity. Moreover, random states are relevant in the study of the complexity of quantum circuits [16] and black holes [17] and for benchmarking quantum hardware [9,18].

The purpose of this paper is to investigate strategies to efficiently generate highly entangled states and then find a way to quantify the actual amount of entanglement achieved in state-of-the-art quantum hardware. In particular, we propose a method (hereafter nicknamed *Direct method*) to efficiently generate pseudo-random quantum states for n qubits, approximating true random states to the desired accuracy, by means of layers where a random permutation of the qubits is followed by two-qubit random state generation. We show that this method converges to true n -qubit random states by increasing the number of layers as fast as the circuit implementing two-qubit random unitary gates using the KAK parametrization of $SU(4)$ (*KAK method*) [19], but with a reduced cost in terms of number of CNOT gates. We also argue that the proposed method is optimal for pseudo-random quantum state generation. Finally, we implement the method to benchmark actual quantum processors. In particular, two different realizations of quantum hardware are compared: IBM's superconducting based devices and IonQ's trapped ions based devices. We show that, despite the fact that superconducting devices have smaller error rates than IonQ for one- and two-qubit gates, the overall performance is better in trapped ion devices. This is mainly due to the complete connectivity of these machines, which allows avoiding noisy SWAP gates to implement qubit permutations. Our results highlight the importance of quantum hardware architecture in the implementation of quantum algorithms.

The paper is organized as follows. In Sec. 2 we discuss and compare methods for the generation of pseudo-random states. In Sec. 3 we apply the direct method in real quantum hardware, and compare the results for IBMQ and IonQ devices, with the second order Rényi entropy estimated via the method of Ref. [15]. Finally, our conclusions are drawn in Sec. 4.

2. Generation of pseudo-random quantum states

In this section we briefly discuss methods of generating pseudo-random states, starting with the exact strategy and ending with our proposal, which will be verified numerically by comparison with the standard KAK method.

Let $|\psi\rangle$ be a pure state that belongs to the Hilbert space $\mathcal{H} = \mathcal{H}_A \otimes \mathcal{H}_B$, where \mathcal{H}_A and \mathcal{H}_B are spanned respectively by $\{|i_A\rangle\}_{1 \leq i_A \leq N_A}$ and $\{|i_B\rangle\}_{1 \leq i_B \leq N_B}$. A and B are two bipartitions of

the entire system. Assuming, without loss of generality, $N_A \leq N_B$, the state admits a Schmidt decomposition [1]:

$$|\psi\rangle = \sum_{i=1}^{N_A} \sqrt{x_i} |a_i\rangle \otimes |b_i\rangle, \quad (1)$$

where $\{|a_i\rangle\}$ and $\{|b_i\rangle\}$ are a suitable basis sets for \mathcal{H}_A and \mathcal{H}_B , which depend on the particular state $|\psi\rangle$, and the scalars x_i , known as the Schmidt coefficients for $|\psi\rangle$, are real, non-negative, and unique up to reordering. These coefficients can be used to quantify the bipartite entanglement via the second order Rényi entropy

$$S^{(2)}(\rho_A) = -\log_2[R(\psi)], \quad (2)$$

with the reduced purity $R(\psi)$ of the state given by

$$R(\psi) = \text{Tr}(\rho_A^2) = \sum_{i=1}^{N_A} x_i^2, \quad (3)$$

where ρ_A is the reduced density matrix (with respect to \mathcal{H}_B) of the overall state ρ :

$$\rho_A = \text{Tr}_B(\rho) = \text{Tr}_B(|\psi\rangle\langle\psi|). \quad (4)$$

Hereafter we shall focus on the purity, which is trivially related to the second order Rényi entropy.

In the case of a random state, the cumulants of the purities' probability distributions can be calculated exactly [20,21], see for more details App. A. In particular, the first cumulants are given by

$$\mu_{N_A N_B} \equiv \langle R \rangle = \frac{N_A + N_B}{1 + N_A N_B}, \quad (5)$$

$$\sigma_{N_A N_B}^2 \equiv \langle (R - \langle R \rangle)^2 \rangle = \frac{2(N_A^2 - 1)(N_B^2 - 1)}{(1 + N_A N_B)^2 (2 + N_A N_B) (3 + N_A N_B)}, \quad (6)$$

and they will be used later to verify the quality of random state generation.

In order to generate a true n -qubit random state, the ideal (and only) rigorous way would be to apply a random unitary operator, with respect to the Haar measure of the unitary group $SU(N = 2^n)$ (neglecting the global phase of no physical significance). Unfortunately, the implementation of such operator acting on the n -qubit Hilbert space requires a number of elementary quantum gates that is exponential in the number of qubits [1].

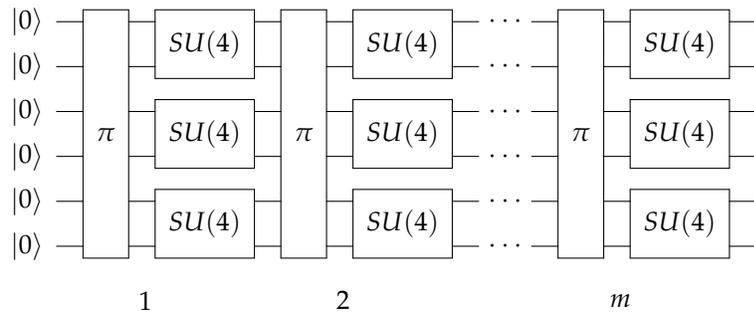


Figure 1. The pseudo-random state generator circuit consists of m layers of random permutations of the qubit labels, followed by random two-qubit gates. When the circuit width n is odd, one of the qubits is idle in each layer. In this figure a circuit with $n = 6$ qubits width is shown for illustration purposes.

On the other hand, it has been proved that sequences of random single qubit gates followed by a two-qubit local interaction (that can be an $SU(4)$ random unitary operator, or more simply a single CNOT gate) generate pseudo-random unitary operators which approximate, to the desired accuracy, the entanglement properties of true n -qubit random states [22–26]. However, the random $SU(4)$ strategy depicted in Figure 1, used for example in [27], performs better than a single CNOT in terms of convergence rate [28], with the cost of using 3 CNOTs instead of just one, as we will see below.

Hence, the problem now turns to find an efficient way (in sense that will be clarified later) to generate random $SU(4)$ operators.

To this end, one possible strategy would be to use the Hurwitz’s parametrization of the unitary group, $SU(N)$, for the specific case of $N = 4$ [24,29]. However, this approach has the disadvantage of requiring a large number of CNOTs — 16 for the particular case of $SU(4)$ — which are usually the main source of errors in NISQ devices [30].

2.1. Cartan’s KAK decomposition of the unitary group

Alternative approach consists in using the Cartan’s KAK decomposition of a semi-simple Lie group \mathbf{G} (in this case $SU(2^n)$) which parametrizes the group in terms of subgroups’ elements [31]. The case of $SU(4)$ of interest here is described in App. B, and it is the optimal construction [19] to implement a generic two-qubit gate, using at most 3 CNOT and 15 single-qubit gates.

2.2. Direct generation of two-qubit random quantum states

Is the Cartan decomposition the most efficient way to generate a two-qubit random state? Let us think in terms of free parameters. The Cartan’s KAK decomposition is the optimal (in terms of number of CNOT and single-qubit rotations) way to construct random $SU(4)$ operators via quantum circuits. It requires 15 single-qubit rotations and so 15 independent real parameters (as one expects, since $\dim(SU(4)) = 15$). On the other hand, a normalized random two-qubit state $|\psi\rangle$ depends, up to a global phase, on 6 independent real parameters. This suggests that in some ways it could be possible to build any two-qubit state (starting from some fiducial state) with at most 6 independent rotations and 1 CNOT (needed to entangle the system).

This expectation is confirmed [20] by the quantum circuit depicted in Fig. 2, producing $|\psi\rangle$ from an initial state $|00\rangle$. How can this circuit be achieved? Starting from a state $|\psi\rangle$, and transforming it by the inverse of the circuit of Fig. 2 one can end up with $|00\rangle$, specifying how the angles θ are obtained. Any two-qubit state in fact can be written, using the Schmidt decomposition, as a sum of two product terms:

$$|\psi\rangle = \sqrt{x_1}|a\rangle|b\rangle + \sqrt{x_2}|a\rangle^\perp|b\rangle^\perp, \quad (7)$$

where $|a\rangle$ and $|b\rangle$ are single-qubit states (of the first and second qubit, respectively), $|a\rangle^\perp$ and $|b\rangle^\perp$ are single-qubit states orthogonal to $|a\rangle$ and $|b\rangle$ (i.e. $\{|a\rangle, |a\rangle^\perp\}$ and $\{|b\rangle, |b\rangle^\perp\}$ are the Schmidt bases of the Hilbert spaces of the two qubits). The idea is, starting from this decomposition, to get the state $|00\rangle$ using unitary operations, and then, taking the inverse transformation, one can get the desired result. The angle θ_4 is chosen such that the R_z rotation of angle $-\theta_4$ eliminates a relative phase between the coefficients of the expansion of $|a\rangle$ into $|0\rangle$ and $|1\rangle$ (note that because the circuit is considered in the reverse direction, the angles of rotations have opposite signs). A subsequent R_y rotation with angle $-\theta_3$ results in the transformation $|a\rangle \rightarrow |0\rangle$ (up to a global phase). Similarly, rotations of angles $-\theta_6$ and $-\theta_5$

rotate $|b\rangle$ into $|0\rangle$. After applying rotations of angles $-\theta_3$, $-\theta_4$, $-\theta_5$ and $-\theta_6$ the state has become, up to a global phase, of the form:

$$|\psi\rangle = \cos \theta_1 |00\rangle + e^{i\theta_2} \sin \theta_1 |11\rangle. \quad (8)$$

Finally the R_z rotation of $-\theta_2$ eliminates the relative phase between $|00\rangle$ and $|11\rangle$. The CNOT brings the second qubit to $|0\rangle$, and the last rotation of angle θ_1 on the first qubit yields the final state $|00\rangle$.

In order to obtain a random state it is necessary to know how to randomly sample the various angles θ_i , that is, it is necessary to know their probability distributions with respect to some measure of the state, associated with the parametrization provided by Fig. 2. Formally, a quantum state $|\psi\rangle$ can be considered as an element of the complex projective space $\mathbb{C}\mathbb{P}^{N-1}$, with $N = 2^n$ the Hilbert space dimension for n qubits [?]. The natural Riemannian metric on $\mathbb{C}\mathbb{P}^{N-1}$ is the Fubini-Study metric, induced by the unitarily invariant Haar measure on $U(N)$. Thus is the only metric invariant under unitary transformations. Thus, the unnormalized joint probability distribution is simply obtained by calculating the determinant of the metric tensor with the parametrization [33]. The idea is to use these more efficient "operators" D to construct the n -qubit pseudo-random states, although formally they do not map the entire Bloch sphere if the initial state is not $|00\rangle$. Consider, for example, a dimensionally simpler case: from the north pole of a sphere it is possible to reach any other point by making only two rotations. Thus, carefully choosing the distribution of the rotation angles it is possible to uniformly map every point of the sphere, but this is no longer valid if the starting point is changed, where the worst case scenario is a point on the equator.

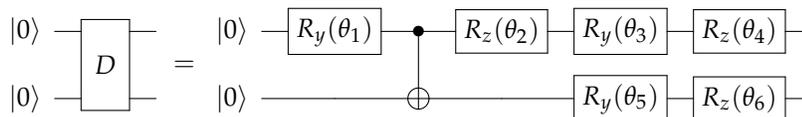


Figure 2. A circuit for two-qubit random state generation. Rotations R_k are obtained by exponentiating the corresponding Pauli matrices σ_k .

In general one expects that the error committed in sampling the Bloch space is small and everything converges to a random state anyway (see below). In Fig. 3 it is shown the circuit used to generate the random state (in a similar way to Fig. 1) with this method, which will be referred to from now on as the Direct method.

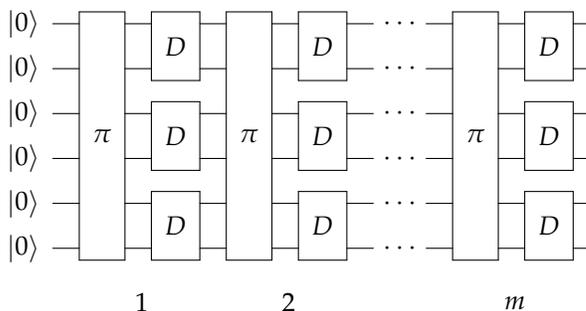


Figure 3. The pseudo-random state generator circuit consists of m layers of random permutations of the qubit labels, followed by random D gates. In this figure a circuit with $n = 6$ qubit's width is shown for illustrative purposes.

2.3. Comparison of KAK and Direct method

In general, for a n -qubit state there are $\binom{n}{n_a}$ ways to construct a bipartition in n_a and $n_b = n - n_a$ qubits ($N_A = 2^{n_a}, N_B = 2^{n_b}$). Clearly n_a can be any natural number from 1 to n . For the sake of clarity let's consider for example a 4-qubit state, the qubits are labeled as $\{0, 1, 2, 3\}$. The $n_a = 2$ bipartition can be obtained in $\binom{4}{2} = 6$ different ways tracing out the pair of qubits $\{0, 1\}, \{0, 2\}, \{0, 3\}, \{1, 2\}, \{1, 3\}$ or $\{2, 3\}$. In the case of a random state, these partitions are equivalent, i.e., the value of purity is independent of the choice of the subset of qubits traced out.

Given a quantum state generated as shown in Fig. 1 (KAK method) and Fig. 3 (Direct method), and taking an ensemble of N_e states, we numerically estimate the mean value $(\mu_{2^{n_a} 2^{n-n_a}})_e$ and the variance $(\sigma_{2^{n_a} 2^{n-n_a}}^2)_e$ of the purities of the generated pseudo-random quantum state. Simulations are performed using the Python library *Qiskit*, in particular the system density matrix is computed using the built-in state-vector simulator. In order to evaluate how well the states are generated, the idea is to calculate the relative error of the mean value Δ_μ and the variance Δ_{σ^2} , which are averaged over each possible bipartition of the number of qubits:

$$\overline{\Delta_\mu} = \frac{1}{n-1} \sum_{n_a=1}^{n-1} \frac{|(\mu_{2^{n_a} 2^{n-n_a}})_e - \mu_{2^{n_a} 2^{n-n_a}}|}{\mu_{2^{n_a} 2^{n-n_a}}}, \quad (9)$$

$$\overline{\Delta_{\sigma^2}} = \frac{1}{n-1} \sum_{n_a=1}^{n-1} \frac{|(\sigma_{2^{n_a} 2^{n-n_a}}^2)_e - \sigma_{2^{n_a} 2^{n-n_a}}^2|}{\sigma_{2^{n_a} 2^{n-n_a}}^2}. \quad (10)$$

The sum on n_a is up to $n - 1$, since $n_a = n$ means tracing out the whole system, i.e. calculating the purity of the whole state, which, being pure, has unit mean and zero variance. In the previous formulas, the quantities $\mu_{2^{n_a} 2^{n-n_a}}$ and $\sigma_{2^{n_a} 2^{n-n_a}}^2$ are the expected values for a true random state, Eqs. (5) and (6), respectively.

The averaged relative error for the mean and variance is plotted as a function of the number of steps (i.e., of layers) of the generating circuit and the size of the statistical ensemble, for the cases of $n = 4, 6$, and 8 qubits. As it can be seen from Fig. 4 the Direct and the KAK methods are basically equivalent. Notice that the number of steps required for convergence grows as $\sim n$, since at least $n(n-1)/2$ two-qubit gates are required in order to tangle all qubit pairs, and for each step $n/2$ two-qubit gates are applied.

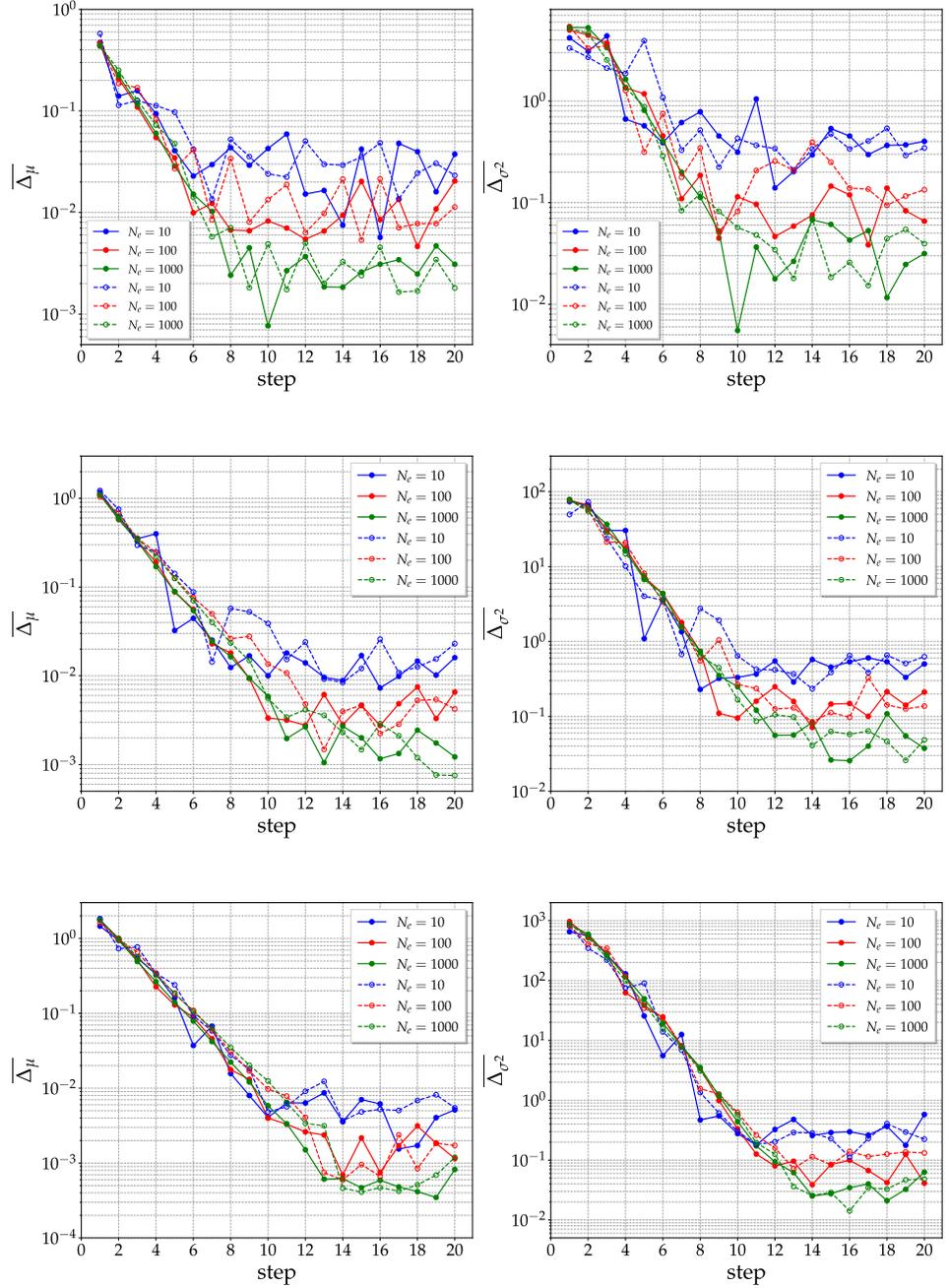


Figure 4. Average mean value relative error (left) and average variance relative error (right) for purities as a function of the number of steps (i.e., layers in the quantum circuit) and the ensemble size for 4-qubit (top), 6-qubit (middle) and 8-qubit (bottom) pseudo-random quantum state. The solid lines represent the Direct method while the dashed lines represent the KAK method.

In Fig. 5 the mean value and the variance of the purities are shown as a function of the number of qubits in a partition n_a , for systems with different size n . The moments are estimated considering an ensemble of $N_e = 100$ pseudo-random states generated using the Direct method with 20 steps. The convergence to the true random state expected values improve as the

dimension of the system increases. Indeed, for higher dimensions, the entanglement content is highly typical, i.e. it is possible to show that the entanglement distribution for a random state becomes strongly peaked in the limit of a large number of qubits. This concentration of the measure explains the better convergence for higher dimensional case [34].

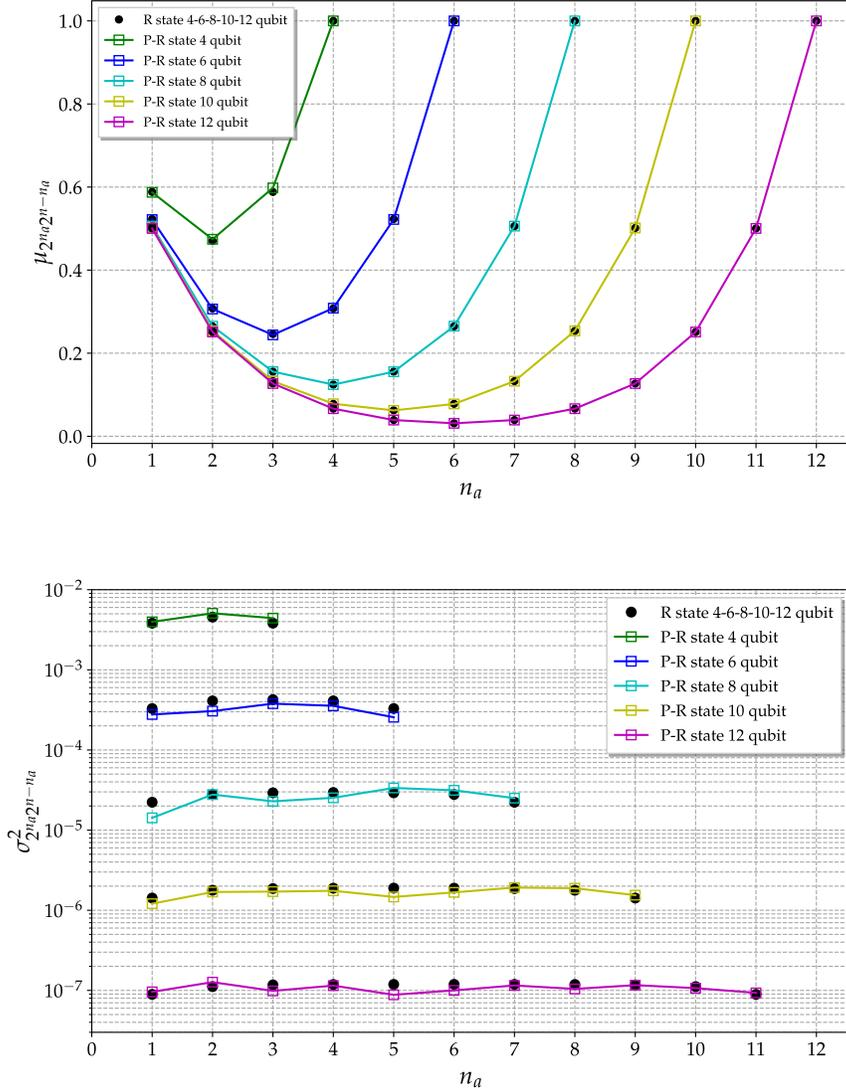


Figure 5. Purity mean value (top) and variance (bottom) of a pseudo-random quantum state plotted as a function of partition size. The various colors represent systems of different dimensions (number of qubits). The black dots are the expected values for a true random state. Here is shown the Direct method with 20 steps and $N_e = 100$.

3. Results on actual quantum hardware

The circuits we have implemented on real quantum hardware (IBM’s *ibm_lagos* and IonQ’s *Harmony*, see for a visualization Fig. 6) are slightly different from that shown in Fig. 3. First of all, given the available resources, only circuits with 4 and 6 qubits have been considered. In order to limit circuit depth, the random permutation gates are avoided, and instead, since all

the qubits must be tangled with each others, the D (or $SU(4)$) gates are applied to qubit pairs labeled as $\{(0,1), (2,3), (0,2), (1,3)\}$ (for the 4 qubits case) and $\{(0,1), (2,3), (4,5), (1,2), (3,4), (0,5), (0,3), (1,4), (5,2)\}$ (for the 6 qubits case). The purities of a random state are estimated using measurements along randomly rotated axes, following the method proposed by Brydges et al. [15].

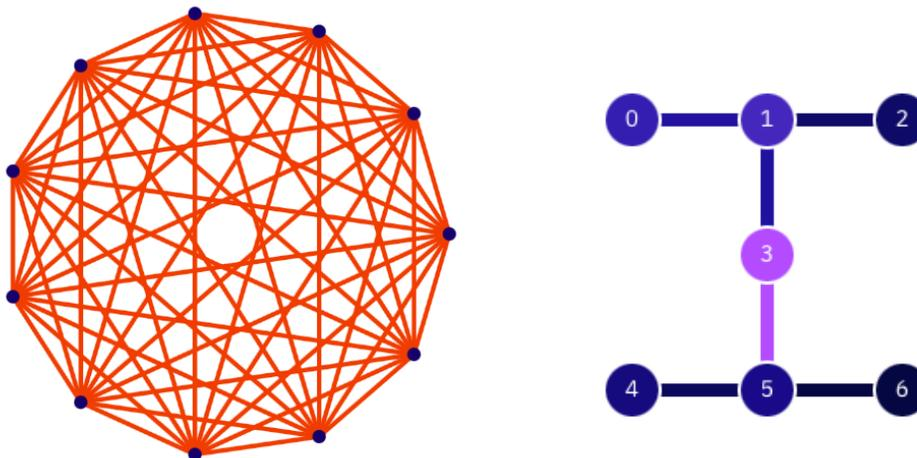


Figure 6. Architectures of the quantum processors used in this work. The circles represent the qubits while the lines represent the physical connection between them. On the left the architecture of IonQ's *Harmony*, where is clear the complete connectivity of ion based devices. On the right we have *ibm_lagos*. Here the color scheme (blue for min, violet for max) refers to the single-qubit (color of the circles) and two-qubit (color of the lines) error rates. These are purely indicative since the rates change upon every calibration of the devices.

The ensemble of random states is $N_e = 10$ wide, and for each state $N_m = 20$ random measurement axes are taken in order to estimate the purities. Each of these 200 circuits is followed by a measurement in the standard computational basis, and each circuit is repeated $N_s = 1000$ times (number of shots, limited by the available budget for IonQ), in order to estimate the outcome probabilities of each element of the computational basis for each circuit.

Note that IBM's quantum computers are nominally calibrated once over a 24-hour period, and the system properties update once this calibration sequence is complete. Calibration plays a critical role in quantum circuit execution, since the properties of the systems are utilized for noise-aware circuit mapping and optimization (transpilation). Due to the daily calibration it is difficult to compare results obtained in different days on the same hardware. For this reason here all comparative results with the same quantum computer were taken with the same calibration data (i.e., the same day).

3.1. Comparison between hardware platforms

From extensive tests performed in the literature [30] (see Table 1) we know that IBM's *ibm_lagos* has a better performance than IonQ's *Harmony* as far as mean fidelities for one- and two-qubit gates are considered. On the other hand, IonQ's *Harmony* is preferable when State Preparation and Measurement (SPAM) fidelities are considered. More importantly, IonQ's *Harmony* has the advantage of an all-to-all connectivity. This latter point is very relevant, because IBM's quantum processors need SWAP gates to implement D (or $SU(4)$) gates between qubits not connected. Moreover, a SWAP gate is not a native gate on the IBMQ devices, and

must be decomposed into three CNOT gates. Being the product of three CNOT gates, SWAP gates are expensive operations to perform on a noisy quantum device.

Vendor	Backend	QV	QPU			Fidelity		
			# Qubit	Topology	# Edges	2Q gate	1Q gate	SPAM
IBM Q	<i>ibm_lagos</i>	32	7	Falcon r5.11H	6	0.9924	0.9998	0.9862
IonQ	<i>Harmony</i>	8*	11	All-to-All	55	0.96541	0.9972	0.99709

Table 1. Table of Quantum Processing Units (QPUs) evaluated in [30] using the Quantum Volume (QV) protocol. Values of QV, as well as single-qubit (1Q) gate, two-qubit (2Q) gate and State Preparation and Measurement (SPAM) fidelities are all vendor provided metrics. The mean gate and SPAM fidelities are computed in [30] across all operations of the same type available on the device during the whole QV circuit execution duration. The number of edges for each backend was counted simply as the number of connections between qubits.

* The QV value for IonQ's *Harmony* is the one measured in [30], since IonQ does not provide it.

The results obtained using the Direct method are shown in Fig. 7, both for IBMQ and IonQ. As it can be seen from the figure, particularly in IonQ case, the purity of the whole state is greater than the bipartitions reduced purities, with the exception of the $n_a = 1$ case for the IBMQ. This is equivalent to say that the entropies of the parts are greater than the entropy of the whole state, which is a signature of bipartite entanglement in the system. Despite the fact that superconductor devices have lower error rates than IonQ for single-qubit and two-qubit gates, the overall purity is higher in trapped ion devices. This is mainly due to the complete connectivity of these machines, which allows avoiding noisy SWAP gates, in addition to the better SPAM fidelities of the ion based device.

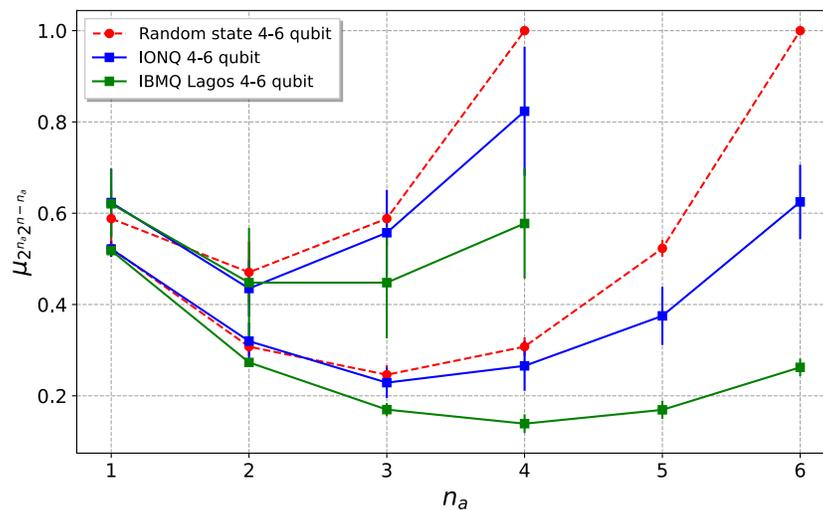


Figure 7. Comparison between the purities of a 4 and 6 qubits pseudo-random quantum state, generated in the two different realizations of a quantum computer investigated, with the Direct method. In green superconductors IBM's *ibm_lagos* while in blue IonQ's *Harmony*. Red curves give the results for ideal random states. Data were obtained on September 10th, 2022, for *ibm_lagos* and on July 24th, 2022, for *Harmony*.

3.2. Entanglement evolution

To investigate the survival of entanglement in an operating quantum computer, we iterate the above circuit for the generation of pseudo-random quantum states for a number of steps. In Fig. 8 we consider *ibm_lagos* and $n = 4$ qubits, and show the purities as a function of the number of steps, for subgroups of n_a qubits. We can see that the purity of the overall system (ideally pure) is clearly higher than the purities of subsystems with $n_a = 2$ and $n_a = 3$ qubits up to 4 steps. For longer evolution times, the purity of the overall system drops below those of subsystems, and there is evidence, at least for $n_a = 1, 2$, of convergence to the purity for a maximally mixed state, equal to $1/2^{n_a}$. These values are smaller than those for pseudo-random states, reported in Eq. (5). Overall the above remarks point to a vanishing entanglement content in the quantum hardware after 4 – 5 steps.

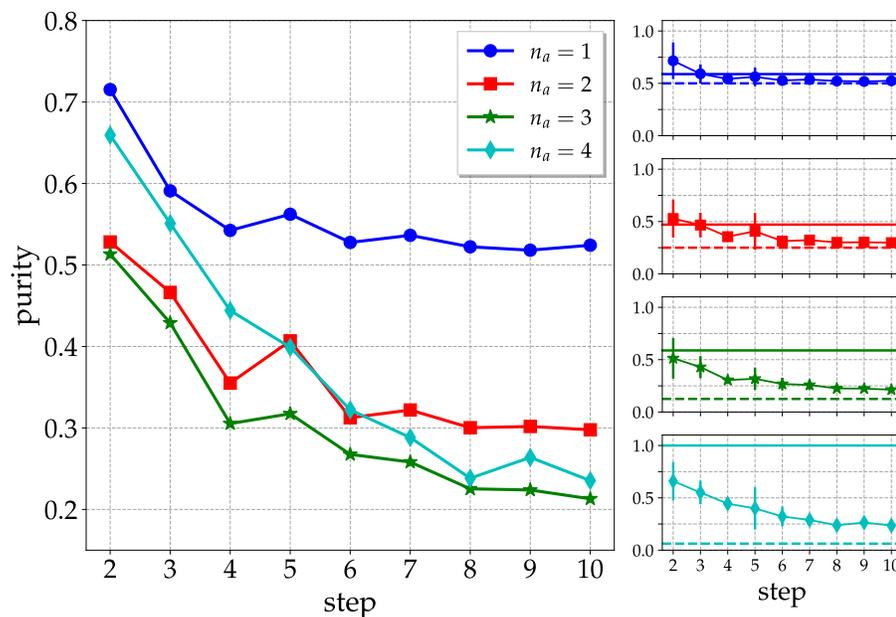


Figure 8. Evolution of the entanglement content of a pseudo-random quantum state generated by the circuit described in Fig. 3 as a function of the number of layers (steps). The panels on the right show the individual curves, with the horizontal solid lines highlighting the purity expectation values for a true random state. The horizontal dashed lines refer to the purity of a maximally mixed state. Data taken from *ibm_lagos* on January 29, 2023.

4. Conclusions

We have investigated the generation of random states, for which the entanglement content is almost maximal, on a quantum computer. We have proposed a method in which the obtained pseudo-random states converge to true random states by concatenating layers in which random permutations of the qubit labels are followed by the generation of random states for pairs of qubits. We have argued that our method is optimal, and the number of CNOT gates is greatly reduced with respect to circuits implementing two-qubit random unitary gates. The effectiveness of our method has been tested in current implementations of quantum hardware, both for superconducting and ion trap quantum processors. In the latest implementation, we have highlighted the advantages of the all-to-all connectivity of qubits.

With regard to the attainment of maximal entanglement of quantum states, it would be interesting to study the class of maximally multipartite n -qubit states proposed by Facchi et al. [35]. More generally, multipartite entanglement optimization is a difficult task, which could at the same time be an ideal testbed for investigating the complexity of quantum correlations in many-body systems and for developing variational hybrid quantum-classical algorithms [36–38].

Author Contributions: G. C. performed quantum simulations by coding actual IBM quantum processors. G. B. supervised the work with inputs from M. B. and D. R.. All authors discussed the results and contributed to writing and revising the manuscript.

Funding: G. C. and G. B. acknowledges the financial support of the INFN through the project QUANTUM. D. R. acknowledges the support by the Institute for Basic Science in Korea (IBS-R024-D1).

Institutional Review Board Statement: Not applicable.

Informed Consent Statement: Not applicable.

Data Availability Statement: The dataset used and analyzed in the current study are available from the corresponding author on reasonable request.

Acknowledgments: We acknowledge use of the IBM Quantum Experience and the access to IonQ machines supported by Amazon Web Service. The views expressed in this work are those of the authors and do not reflect the official policy or position of IBM and IonQ companies.

Conflicts of Interest: The authors declare no conflict of interest. The funders had no role in the design of the study; in the collection, analyses, or interpretation of data; in the writing of the manuscript, or in the decision to publish the results.

Appendix A. Random state purities moments

Recalling that $|\psi\rangle$ is a pure state that belongs to the Hilbert space $\mathcal{H} = \mathcal{H}_A \otimes \mathcal{H}_B$, where \mathcal{H}_A and \mathcal{H}_B are spanned respectively by $\{|i_A\rangle\}_{1 \leq i_A \leq N_A}$ and $\{|i_B\rangle\}_{1 \leq i_B \leq N_B}$, A and B are two bipartitions of the entire system. The state, assuming $N_A \leq N_B$, admits a Schmidt decomposition [1]:

$$|\psi\rangle = \sum_{i=1}^{N_A} \sqrt{x_i} |a_i\rangle \otimes |b_i\rangle, \quad (\text{A1})$$

where $\{|a_i\rangle\}$ and $\{|b_i\rangle\}$ are a suitable basis sets for \mathcal{H}_A and \mathcal{H}_B .

For a pure random state the Schmidt coefficients x_i are distributed according to the density [21]:

$$P(x_1, \dots, x_{N_A}) = \mathcal{N} \prod_{1 \leq i < j \leq N_A} (x_i - x_j)^2 \prod_{1 \leq k \leq N_A} x_k^{N_B - N_A} \delta\left(1 - \sum_{i=1}^{N_A} x_i\right), \quad (\text{A2})$$

for $x_i \in [0, 1]$ and some normalization factor \mathcal{N} . From this distribution it is possible to calculate the n -th moment of the purities, defined as [20]:

$$\begin{aligned} \langle R^n \rangle &= \mathcal{N} \int_0^1 dx_1 \dots dx_{N_A} (x_1^2 + x_2^2 + \dots + x_{N_A}^2)^n P(x_1, \dots, x_{N_A}) = \\ &= \frac{(N_A N_B - 1)!}{(N_A N_B + 2n - 1)!} \sum_{n_1 + n_2 + \dots + n_{N_A} = n} \frac{n!}{n_1! n_2! \dots n_{N_A}!} \times \\ &\times \prod_{n_i \neq 0} \left[\frac{(N_B + 2n_i - i)! (N_A + 2n_i - i)!}{(N_B - i)! (N_A - i)! (2n_i)!} \prod_{j=1}^{i-1} \left(1 - \frac{2n_j}{2n_i + j - i}\right) \right]. \end{aligned} \quad (\text{A3})$$

Out of this last formula it is easy to calculate the cumulants shown in Eqs. 5 and 6.

Appendix B. Cartan's KAK decomposition of the unitary group

The Cartan's KAK decomposition can be used for constructing an optimal quantum circuit for achieving a general two-qubit quantum gate, up to a global phase, which requires at most 3 CNOT and 15 elementary one-qubit gates from the family $\{R_y, R_z\}$, i.e. single-qubit rotations obtained by exponentiating the corresponding Pauli matrices. It can be proved that this construction is optimal, in the sense that there is no smaller circuit, using the same family of gates, that achieves this operation [19].

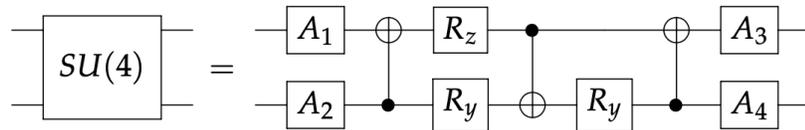


Figure B1. A quantum circuit implementing a two qubits unitary gate using the KAK parametrization of $SU(4)$.

Following the general prescription [39,40] one can decompose every $SU(4)$ element as depicted in Figure B1, where $A_j \in SU(2)$ are single qubit unitaries decomposable into elementary one-qubit gates according to the well-known Euler decomposition. Note that in order to randomly extract one of these operators the angles of the single qubit rotations must be extracted uniformly with respect to the Haar measure of the unitary group.

References

1. Benenti, G.; Casati, G.; Rossini, D.; Strini, G. *Principles of Quantum Computation and Information (A Comprehensive Textbook)*; World Scientific Singapore, 2019.
2. Preskill, J. Quantum Computing in the NISQ era and beyond. *Quantum* **2018**, *2*, 79. <https://doi.org/10.22331/q-2018-08-06-79>.
3. Arute, F.; Arya, K.; Babbush, R.; Bacon, D.; Bardin, J.C.; Barends, R.; Biswas, R.; Boixo, S.; Brandao, F.G.S.L.; Buell, D.A.; et al. Quantum supremacy using a programmable superconducting processor. *Nature* **2019**, *574*, 505–510. <https://doi.org/10.1038/s41586-019-1666-5>.
4. Zhong, H.S.; Wang, H.; Deng, Y.H.; Chen, M.C.; Peng, L.C.; Luo, Y.H.; Qin, J.; Wu, D.; Ding, X.; Hu, Y.; et al. Quantum computational advantage using photons. *Science* **2020**, *370*, 1460–1463. <https://doi.org/10.1126/science.abe8770>.
5. Daley, A.J.; Bloch, I.; Kokail, C.; Flannigan, S.; Pearson, N.; Troyer, M.; Zoller, P. Practical quantum advantage in quantum simulation. *Nature* **2022**, *607*, 667–676. <https://doi.org/10.1038/s41586-022-04940-6>.
6. Liu, Y.A.; Liu, X.L.; Li, F.N.; Fu, H.; Yang, Y.; Song, J.; Zhao, P.; Wang, Z.; Peng, D.; Chen, H.; et al. Closing the "Quantum Supremacy" Gap: Achieving Real-Time Simulation of a Random Quantum Circuit Using a New Sunway Supercomputer. In Proceedings of the Proceedings of the International Conference for High Performance Computing, Networking, Storage and Analysis; Association for Computing Machinery: New York, NY, USA, 2021; SC '21. <https://doi.org/10.1145/3458817.3487399>.
7. Bulmer, J.F.F.; Bell, B.A.; Chadwick, R.S.; Jones, A.E.; Moise, D.; Rigazzi, A.; Thorbecke, J.; Haus, U.U.; Vaerenbergh, T.V.; Patel, R.B.; et al. The boundary for quantum advantage in Gaussian boson sampling. *Science Advances* **2022**, *8*, eabl9236, <https://www.science.org/doi/pdf/10.1126/sciadv.abl9236>. <https://doi.org/10.1126/sciadv.abl9236>.
8. Zhou, Y.; Stoudenmire, E.M.; Waintal, X. What Limits the Simulation of Quantum Computers? *Phys. Rev. X* **2020**, *10*, 041038. <https://doi.org/10.1103/PhysRevX.10.041038>.
9. Cross, A.W.; Bishop, L.S.; Sheldon, S.; Nation, P.D.; Gambetta, J.M. Validating quantum computers using randomized model circuits. *Phys. Rev. A* **2019**, *100*, 032328. <https://doi.org/10.1103/PhysRevA.100.032328>.
10. Pizzamiglio, A.; Chang, S.Y.; Bondani, M.; Montangero, S.; Gerace, D.; Benenti, G. Dynamical Localization Simulated on Actual Quantum Hardware. *Entropy* **2021**, *23*. <https://doi.org/10.3390/e23060654>.
11. Plenio, M.B.; Virmani, S. An Introduction to Entanglement Measures. *Quantum Info. Comput.* **2007**, *7*, 1–51.
12. Horodecki, R.; Horodecki, P.; Horodecki, M.; Horodecki, K. Quantum entanglement. *Rev. Mod. Phys.* **2009**, *81*, 865–942. <https://doi.org/10.1103/RevModPhys.81.865>.
13. Nielsen, M.A.; Chuang, I.L. *Quantum Computation and Quantum Information*; Cambridge University Press, 2000.
14. Facchi, P.; Florio, G.; Pascazio, S. Probability-density-function characterization of multipartite entanglement. *Phys. Rev. A* **2006**, *74*, 042331. <https://doi.org/10.1103/PhysRevA.74.042331>.
15. Brydges, T.; Elben, A.; Jurcevic, P.; Vermersch, B.; Maier, C.; Lanyon, B.P.; Zoller, P.; Blatt, R.; Roos, C.F. Probing Rényi entanglement entropy via randomized measurements. *Science* **2019**, *364*, 260–263. <https://doi.org/10.1126/science.aau4963>.

16. Brandão, F.G.; Chemsyany, W.; Hunter-Jones, N.; Kueng, R.; Preskill, J. Models of Quantum Complexity Growth. *PRX Quantum* **2021**, *2*, 030316. <https://doi.org/10.1103/PRXQuantum.2.030316>.
17. Hayden, P.; Preskill, J. Black holes as mirrors: quantum information in random subsystems. *Journal of High Energy Physics* **2007**, *2007*, 120. <https://doi.org/10.1088/1126-6708/2007/09/120>.
18. Choi, J.; Shaw, A.L.; Madjarov, I.S.; Xie, X.; Finkelstein, R.; Covey, J.P.; Cotler, J.S.; Mark, D.K.; Huang, H.Y.; Kale, A.; et al. Preparing random states and benchmarking with many-body quantum chaos. *Nature* **2023**, *613*, 468–473. <https://doi.org/10.1038/s41586-022-05442-1>.
19. Vatan, F.; Williams, C. Optimal quantum circuits for general two-qubit gates. *Phys. Rev. A* **2004**, *69*, 032315. <https://doi.org/10.1103/PhysRevA.69.032315>.
20. Giraud, O. Distribution of bipartite entanglement for random pure states. *Journal of Physics A: Mathematical and Theoretical* **2007**, *40*, 2793. <https://doi.org/10.1088/1751-8113/40/11/014>.
21. Lloyd, S.; Pagels, H. Complexity as thermodynamic depth. *Annals of Physics* **1988**, *188*, 186–213. [https://doi.org/10.1016/0003-4916\(88\)90094-2](https://doi.org/10.1016/0003-4916(88)90094-2).
22. Emerson, J.; Weinstein, Y.S.; Saraceno, M.; Lloyd, S.; Cory, D.G. Pseudo-Random Unitary Operators for Quantum Information Processing. *Science* **2003**, *302*, 2098–2100, [<https://www.science.org/doi/pdf/10.1126/science.1090790>]. <https://doi.org/10.1126/science.1090790>.
23. Emerson, J.; Livine, E.; Lloyd, S. Convergence conditions for random quantum circuits. *Phys. Rev. A* **2005**, *72*, 060302. <https://doi.org/10.1103/PhysRevA.72.060302>.
24. Weinstein, Y.S.; Hellberg, C.S. Entanglement Generation of Nearly Random Operators. *Phys. Rev. Lett.* **2005**, *95*, 030501. <https://doi.org/10.1103/PhysRevLett.95.030501>.
25. Dahlsten, O.C.O.; Oliveira, R.; Plenio, M.B. The emergence of typical entanglement in two-party random processes. *Journal of Physics A: Mathematical and Theoretical* **2007**, *40*, 8081. <https://doi.org/10.1088/1751-8113/40/28/S16>.
26. Oliveira, R.; Dahlsten, O.C.O.; Plenio, M.B. Generic Entanglement Can Be Generated Efficiently. *Phys. Rev. Lett.* **2007**, *98*, 130502. <https://doi.org/10.1103/PhysRevLett.98.130502>.
27. Cross, A.W.; Bishop, L.S.; Sheldon, S.; Nation, P.D.; Gambetta, J.M. Validating quantum computers using randomized model circuits. *Phys. Rev. A* **2019**, *100*, 032328. <https://doi.org/10.1103/PhysRevA.100.032328>.
28. Žnidarič, M. Optimal two-qubit gate for generation of random bipartite entanglement. *Phys. Rev. A* **2007**, *76*, 012318. <https://doi.org/10.1103/PhysRevA.76.012318>.
29. Pozniak, M.; Życzkowski, K.; Kus, M. Composed ensembles of random unitary matrices. *Journal of Physics A: Mathematical and General* **1998**, *31*, 1059. <https://doi.org/10.1088/0305-4470/31/3/016>.
30. Pelofske, E.; Bärttschi, A.; Eidenbenz, S. Quantum Volume in Practice: What Users Can Expect From NISQ Devices. *IEEE Transactions on Quantum Engineering* **2022**, *3*, 1–19. <https://doi.org/10.1109/TQE.2022.3184764>.
31. Humphreys, J.E. *Introduction to Lie algebras and representation theory*; Vol. 9, Springer Science & Business Media, 2012.
32. Bengtsson, I.; Życzkowski, K. *Geometry of Quantum States: An Introduction to Quantum Entanglement*, 2 ed.; Cambridge University Press, 2017. <https://doi.org/10.1017/9781139207010>.
33. Giraud, O.; Žnidarič, M.; Georgeot, B. Quantum circuit for three-qubit random states. *Phys. Rev. A* **2009**, *80*, 042309. <https://doi.org/10.1103/PhysRevA.80.042309>.
34. Dahlsten, O.C.O.; Lupo, C.; Mancini, S.; Serafini, A. Entanglement typicality. *Journal of Physics A: Mathematical and Theoretical* **2014**, *47*, 363001. <https://doi.org/10.1088/1751-8113/47/36/363001>.
35. Facchi, P.; Florio, G.; Parisi, G.; Pascazio, S. Maximally multipartite entangled states. *Phys. Rev. A* **2008**, *77*, 060304. <https://doi.org/10.1103/PhysRevA.77.060304>.
36. McClean, J.R.; Romero, J.; Babbush, R.; Aspuru-Guzik, A. The theory of variational hybrid quantum-classical algorithms. *New Journal of Physics* **2016**, *18*, 023023. <https://doi.org/10.1088/1367-2630/18/2/023023>.
37. Moll, N.; Barkoutsos, P.; Bishop, L.S.; Chow, J.M.; Cross, A.; Egger, D.J.; Filipp, S.; Fuhrer, A.; Gambetta, J.M.; Ganzhorn, M.; et al. Quantum optimization using variational algorithms on near-term quantum devices. *Quantum Science and Technology* **2018**, *3*, 030503. <https://doi.org/10.1088/2058-9565/aab822>.
38. Cerezo, M.; Arrasmith, A.; Babbush, R.; Benjamin, S.C.; Endo, S.; Fujii, K.; McClean, J.R.; Mitarai, K.; Yuan, X.; Cincio, L.; et al. Variational quantum algorithms. *Nature Reviews Physics* **2021**, *3*, 625–644. <https://doi.org/10.1038/s42254-021-00348-9>.
39. Khaneja, N.; Glaser, S.J. Cartan decomposition of SU(2n) and control of spin systems. *Chemical Physics* **2001**, *267*, 11–23. [https://doi.org/10.1016/S0301-0104\(01\)00318-4](https://doi.org/10.1016/S0301-0104(01)00318-4).
40. Khaneja, N.; Brockett, R.; Glaser, S.J. Time optimal control in spin systems. *Phys. Rev. A* **2001**, *63*, 032308. <https://doi.org/10.1103/PhysRevA.63.032308>.