Applications and resource reductions in measurement-based variational quantum eigensolvers

Frederik Kofoed Marqversen^{1,2,*} and Nikolaj Thomas Zinner^{1,2,†}

¹Department of Astronomy and Physics, Aarhus University, Denmark ²Kvantify Aps, DK-2300 Copenhagen S, Denmark ^{*}marqversen@phys.au.dk

[†]zinner@phys.au.dk

(Dated: February 3, 2023)

We discuss the procedure for obtaining measurement-based implementations of quantum algorithms given by quantum circuit diagrams and how to reduce the required resources needed for a given measurement-based computation. This forms the foundation for quantum computing on photonic systems in the near term. To demonstrate that these ideas are well grounded we present three different problems which are solved by employing a measurement-based implementation of the variational quantum eigensolver algorithm (MBVQE). We show that by utilising native measurement-based gates rather than standard gates, such as the standard CNOT, MBQCs may be obtained that are both shallow and have simple connectivity while simultaneously exhibiting a large expressibility. We conclude that MBVQE has promising prospects for resource states that are not far from what is already available today.

Introduction

Photonic systems have over recent years been proving to be a useful platform for demonstrating quantum advantage [1, 2]. However, current hardware structures are still limited in that they are restricted to Gaussian boson sampling [3] which is not a universal computational procedure. To open up the full potential of quantum computation, fully universal structures must be developed. One possible angle of attack is to consider measurementbased quantum computational (MBQC) methods like that first introduced by R. Raussendorf, D. E. Browne, and H. J. Briegel [4, 5].

Hybrid quantum-classical algorithms such as the variational quantum eigensolver (VQE), are of major interest as they show very promising results with a relatively small demand of resources and are more likely to be realisable for NISQ era devices [6–9]. The idea to implement such hybrid quantum algorithms as MBQCs was first investigated by R. R.

Ferguson et al. [10]. They suggested that the VQE algorithms developed in the circuit picture may directly be compiled into MBQCs. In MBQC, one may enact the Gottesman-Knill theorem through graph manipulations and thus reduce the size of such an implementation. However, we show that the reduced graphs from such a procedure might have undesirable geometry for practical use. Since the number of qubits scales with the depth of the algorithm such an approach will almost certainly grow out of what is feasibly realisable in experiment. This is particularly important for continuous variable MBQC, since finite squeezing limits the number of possible measurements [11, 12]. For these reasons, it is imperative to tailor the VQE algorithm to MBQC.

In this article, section I is an introduction to the theory behind MBQC. The discussion gives a general overview of the main ideas and issues concerning measurement-based algorithms. All of the ideas are further distilled into section II in which we discuss how these are put together to obtain a full quantum circuit to MBQC compiler. To investigate specific MBQC gates we use a tensor network structure to simulate the given MBQCs. The question of how this is done is the contents of section III. In section IV we present a specifically measurementbased implementation of a layered VQE, as well as the numerical results from simulating the computation as applied to three distinct and relevant problems: Finding molecular ground states, determining the ground state of two-dimensional Heisenberg models, and solving the vehicle routing problem.

I Theoretical background

Measurement-based computations. inshort MBQCs, are performed on some initially highly entangled states from which qubits are measured one by one. Measuring a single qubit unentangles that qubit from any other qubit it may have been entangled to. The qubit is effectively removed from the system, thus reducing the initial quantum state. In this way, the initial state is a resource that is being used up. Furthermore, quantum teleportation shows us that the action of measurement may have a non-trivial effect on the left-over qubits [13]. Hence, measurements constitutes an operation, and a number of consecutive measurements a computation, an MBQC. In this section we discuss how the action of a given measurement-based gate is determined, how one deals with the non-deterministic nature of quantum measurements, how to reduce the size of the required resource state for a given computation, and finally we discuss the equivalence that exists between resource states that have the same computational potential.

The resource states used for MBQC are so-called graph states [4, 5, 14]. Graph states are a particular type of quantum state that are represented by a mathematical graph. Vertices represent individual qubits and edges represent two-qubit entanglement between qubits. Specifically, for a given graph G = (V, E) the corresponding graph state is

$$|G\rangle = \prod_{(a,b)\in E} \operatorname{CZ}_{(a,b)} |+\rangle^{\otimes V}, \qquad (1)$$

where CZ is the controlled phase gate and $|+\rangle = (|0\rangle + |1\rangle)/\sqrt{2}$. Graph states are also *stabiliser*

states, described by the stabiliser generated by the operators

$$K_a = X_a \prod_{b \in \mathcal{N}_a} Z_b \qquad \forall a \in V, \tag{2}$$

where \mathcal{N}_a is the set of neighbours to *a* within the graph. MBQC is thus quite naturally described by the stabiliser formalism [15–17].

R. Raussendorf, D. E. Browne, and H. J. Briegel [4] show how, given a particular graph G and a set of predetermined measurement axes thereon, the implemented unitary operation U can be deduced up to local Pauli rotations U_{Σ} called the byproduct. In an application of this method, one can show that the non-trivial gate $R_{Z^{\otimes n}}(\theta) = \exp\left[-i\frac{\theta}{2}Z^{\otimes n}\right]$ is very naturally implementable as an MBQC [18] by a single one-qubit measurement.

Due to the non-deterministic nature of quantum measurements, the action of an MBQC inevitably depends on the outcomes the applied measurements. However, the dependence is completely encompassed by the byproduct U_{Σ} . A crucial part of MBQC as a computational model is to handle this byproduct. This is thoroughly discussed in ref. [4]. The basic idea is to propagate the byproduct through the gate in one of two ways

$$UU_{\Sigma} = (UU_{\Sigma}U^{\dagger})U = U_{\Sigma}'U, \quad \text{for } U \in C_n \quad (3)$$

$$UU_{\Sigma} = U_{\Sigma}(U_{\Sigma}^{\dagger}UU_{\Sigma}) = U_{\Sigma}U', \quad \text{for } U \notin C_n \quad (4)$$

where C_n is the Clifford group on n qubits [15].

The gate U' above will in general depend on the measurement outcomes. However, due to the local nature of the byproduct, this effect can be cancelled by allowing for some of the single qubit measurements in our computation to be what is called *adaptive*. Adaptive measurements are simply measurements that depend on previous measurement results. Having propagated the byproduct through to the left it may be handled by yet another set of adaptive measurements. If \mathcal{M} are the final outmeasurements one wishes to apply to the output of the MBQC, then $\mathcal{M}' = U_{\Sigma} \mathcal{M} U_{\Sigma}^{\dagger}$ are the measurements one must perform to cancel the effect of the byproduct.

The difficulty in performing quantum computation on a circuit lies in the hardness of successfully applying multi-qubit gates. In MBQC there are no multi-qubit operations. Here, the difficulty

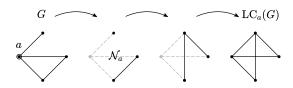


Figure 1: Illustrative example of local complementation of a simple four-vertex graph. The circled vertex a is the vertex at which the local complementation is applied.

lies entirely in the preparation of the graph state. Preparing high-quality entangled states, however, is no easy task either. Some groups have successfully obtained some smaller graph states [12, 19– 21], although more work needs to be done in order to obtain high fidelity graphs of appreciable size. For that reason, it is important to investigate possible routines for reducing the graph state needed to implement a specific computation. It turns out that significant reduction is possible due to the Gottesman-Knill theorem [16]. The theorem states that computations consisting of Clifford operations can be efficiently simulated classically, and since computations in MBQC are performed by measurements, such a simulation will take care of a large portion of the measure-qubits hence reducing the required graph.

One way of realising the Gottesman-Knill theorem w.r.t. MBQC is by simulation of local (singlequbit) Pauli measurements through a graph manipulation called *local complementation* which is illustrated in fig. 1. The local complement of a graph G = (V, E) at a vertex $a \in V$ is obtained by complementing only the subgraph induced by the neighbourhood \mathcal{N}_a of the vertex a. In ref. [14] it is shown that the graph state obtained from the local complement of G is related to the graph state of Gitself by

$$\left| \mathrm{LC}_{a}(G) \right\rangle = U_{a}^{\mathrm{LC}} \left| G \right\rangle, \tag{5}$$

with
$$U_a^{\rm LC} = \sqrt{+iX_a} \prod_{b \in \mathcal{N}_a} \sqrt{-iZ_b}.$$
 (6)

This result is called the LC-rule.

The rule can be used to transform measurements in the Pauli X and Y bases into measurements in the Pauli Z basis on an LC-equivalent graph. The term *LC-equivalence* refer to the fact that the state that results from a measurement is not a proper

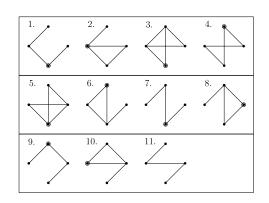


Figure 2: [14] The full equivalence class of graph 1. The encircled vertices are those at which to apply local complementation to obtain the next.

graph state, but is still equivalent to one under the equivalence of multiplication of a local Clifford operator $\in (C_1)^{\otimes n}$. Notice that graphs that are related through the LC-rule are in fact LCequivalent. On top of that, one may show [14] that Pauli Z measurements may be simulated by simply deleting the measured vertex from the graph. These rules constitute an efficient simulation of local Pauli measurements, thus reducing the size of the required graph state. Since all Clifford gates are implementable by Pauli measurements [4], these simulations realise the Gottesman-Knill theorem on MBQCs.

The advantage of the LC-equivalence relation is that any two graphs that are LC-equivalent also can be considered equivalent for MBQC. Two such graph states contain the same entanglement properties and thus may implement the same MBQCs simply by transforming the applied measurement pattern. Figure 2 depicts a cycle of 11 LCequivalent graphs obtainable by sequentially applying local complementation [14]. If an experiment can realise a single one of those, then an MBQC implemented on any of the others can also be implemented on that one. This relaxes the restrictions put on hardware and opens up a range of possible computations given a specific graph state.

II Implementation overview

An MBQC can be represented by an object which contains a graph. Each vertex contain the measurement basis it is to be measured in. The MBQC object will also contain two ordered lists of vertices that are labelled input and output qubits respectively. Finally, the object store information about the byproduct of the specific computation. The byproduct itself can be represented as two subsets of the vertices for each output qubit by the following mappings

$$U_{\Sigma} = \bigotimes_{i \in V_{I}} \left(Z^{\sum S_{z,i}} X^{\sum S_{x,i}} \right) \mapsto [U_{0}, U_{1}, \dots], \quad (7)$$
$$U_{i} = Z^{\sum S_{z,i}} X^{\sum S_{x,i}} \mapsto [S_{z,i}, S_{x,i}], \quad (8)$$

where $S_{x,i}$ is a subset of the measurement results which is mapped to the corresponding set of vertices. MBQC objects further will have a method that may propagate a byproduct through itself. The method differs depending on whether the gate is Clifford or not. All in all the method computes

$$UU_{\Sigma} \mapsto U'_{\Sigma}U'.$$
 (9)

If the gate is not Clifford, this introduces adaptive measurements. The information on which qubits the measurement depends is stored together with the measurement bases at each vertex in the graph.

A factory for obtaining MBQC objects for several relevant gates must be built. MBQC implementations of a universal gate set and a few additional gates can be found in ref. [4].

A circuit consists of a series of applied gates. To translate a circuit the MBQC class will thus need a method for concatenating two MBQC instances. This method must compute the series composition of the two graphs and then propagate the byproduct of the first through the second MBQC as follows:

$$U'_{\Sigma_2}U'_2U'_{\Sigma_1}U'_1 = U'_{\Sigma_2}(U''_{\Sigma_1}U''_2)U'_1 = U_{\Sigma_{tot}}U''_2U'_1.$$
(10)

With this propagation method, the MBQC objects must be able to handle *any* byproduct and not just their own. An alternative method is to handle the byproduct of gate 1 by adapting the measurement bases of its output qubits, which are the same as the inputs for gate 2. With this alternative, there is no need for a generalised propagation scheme. This comes with the cost of adding additional adaptive measurements that might not be possible to simulate in the reduction process.

To include the reduction scheme with the compiler, the LC-rule must be implemented as a method. The LC-rule comprises two steps. First: Take the local complement of the graph stored in the MBQC

$$G \mapsto \mathrm{LC}_a(G).$$
 (11)

second: Transform the measurement bases of the MBQC according to the applied local Clifford operator

$$\mathcal{M} \mapsto \mathcal{M}' = U_a^{\mathrm{LC}} \mathcal{M} (U_a^{\mathrm{LC}})^{\dagger}.$$
 (12)

This transform applies to any output X, Y, Z measurements as well.

Simulating the measuring of a qubit along a Pauli axis then simply amounts to applying the LC-rule as dictated by the results stated earlier. After simulating a measurement the measured vertex is left isolated and can be deleted. Since this constitutes a proper simulation, the measurement outcomes can be chosen arbitrarily. Fully Clifford reducing a given MBQC is performed by simulating all Pauli measurements within that MBQC.

One should address the order in which the Pauli measurements are simulated. The order turns out to have appreciable implications on the resulting graph. The graphs produced for different orderings will be LC-equivalent. However, in most nontrivial cases, a random ordering will produce graphs with edges that have no apparent structure. The problem of finding a simulation order that produces a simple graph is analogous to searching for a sequence of LC-rule applications for traversing the LC-equivalent graphs. The problem of finding routines for this purpose can, however, be circumvented by choosing gates that are naturally simple in MBQC. The problem, however, is still of academic interest and important for algorithms that are less flexible than VQE.

III Simulation of MBQC

The size of the resource needed for a certain measurement-based computation is much larger than the input and output, and thus, classically storing the full state vector of the resource is exceedingly costly. Even with the Gottesman-Knill theorem, any interesting quantum computation will include a number of non-Clifford operations. This implies that even when simulating out the Clifford parts, the computation still require more qubits

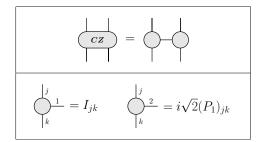


Figure 3: Symmetric tensor decomposition of the CZ operator. The two tensors in the decomposition are equal and defined as depicted in the bottom half of the figure. I is the identity and $P_1 = |1\rangle \langle 1|$ the projection onto state 1

than that needed to simply store the output. For that reason, it is not preferable to simulate MBQCs as measurements on a state vector. The problem is remedied by the use of tensor networks as a simulation tool

It is well known that graph states can be represented as a projected entangled pair state (PEPS) and that PEPS' are very naturally represented as tensor networks [22]. The simplest way of obtaining a tensor network representation of a graph state is as follows: Construct the vector nodes corresponding to the initial state of all vertices. Then construct the edges one by one by applying the CZ operator between each neighbouring pair of vertices. To obtain the PEPS representation of the graph state one can use the tensor decomposition of the CZ operator shown in fig. 3. The decomposition follows from the observation $CZ = I \otimes I - 2P_1 \otimes P_1$ where I is the identity and $P_1 = |1\rangle \langle 1|$ the projection onto state 1.

The scaling of a tensor network (TN) is (number of parameters)

$$m(\mathrm{TN}) = \sum_{T \in \mathrm{TN}} m(T) = \sum_{T \in \mathrm{TN}} \prod_{e \in T} \dim(e), \qquad (13)$$

where $e \in T$ represents all edges e of the tensornode T. The tensor network representation of a graph state is said to be efficient in that the memory required scales only polynomially in the number of qubits. Measurement of singular qubits is performed by projection onto the outcome eigenvector. In a tensor network, one-qubit state vectors are tensors with a single two-dimensional edge. Thus not only are graph states efficiently represented by tensor networks but so is an MBQC including the measurements.

When contracting an edge of a vector node, the tensor node it was connected to is relieved of two dimensions and its size reduced by a factor of two. Also, the vector node itself is deleted relieving the network of a further two parameters. The advantage of using tensor networks is that the order in which edges are contracted is arbitrary. Thus, measurements may be performed (by contracting the vector-node edges) without having to compute the graph state state-vector. An MBQC can be simulated in this way by always contracting those edges that result in a minimally costly network, significantly reducing the memory cost of the simulation. Unfortunately, the optimal way of contracting a tensor network is hard to determine, and thus clever methods of contracting a network must be employed.

The result of contracting a tensor network is a single node that represents the output state of the MBQC. This node still scales exponentially with the number of output qubits. However, the use of a tensor network reduces the simulation of an MBQC to be exponential in the output qubits, rather than in the total number of qubits in the MBQC. Computing the result of a quantum algorithm by simulating the MBQC with a tensor network is comparable to, sometimes faster than, computing the same algorithm by matrix multiplication onto the input state.

Simulating MBQCs using tensor networks is very natural and supplies the immediate optimisation discussed above. However, using tensor networks has further advantages, one of which is in computing expectation values of Hamiltonians, especially when approximations are allowed [22].

Our simulations have been performed using the Python Library *TensorNetwork* [23].

IV Measurement-based VQE (MBVQE)

In ref. [10], R. R. Ferguson et al. discuss measurement-based variational methods. In this section, we argue that in order to obtain interesting results from small and simple resource states one must tailor algorithms from blocks that are natively measurement-based. In particular we show how this may be done with the VQE algorithm. Although the result has only relatively light requirements on resources it performs at least as well as standard VQE instances.

For a layered VQE, one starts by arbitrarily rotating the initial qubits, after which, a sequence of alike layers is applied [24]. However, the dependencies for both angles and byproduct are independent of the numerical value of the parameters. We thus compute the MBQC that implements a layer of the ansatz and may then compute the total VQE by concatenation of layers depending on how many are needed for a specific task. The circuit that we have chosen for the layers of the VQE is shown in the topmost half of fig. 4. A layer thus consists of an entangling step followed by a general Euler rotation of each qubit. As the entangling gate we chose the diagonal $R_{Z^{\otimes n}}$ since it naturally implements as an MBQC, reducing the resources. Also, there is evidence that parametrising the entangling step of a VOE reduces required depths further reducing the resources [25]. The bottom half of fig. 4 shows the reduced MBQC that implements the single layer circuit. The number of qubits in the MBQC equals the number of parameters in the VQE plus an additional n for storing the result plus 3n needed for initial rotations. That is a total of n(3d+5) + dwhere d is the number of layers, also called the depth, of the ansatz, and n the problem size.

The authors of ref. [10] suggest that measurement-based implementations of wellstudied algorithms can be obtained by compiling the circuit-based quantum algorithm into an MBQC and then be realised as such. This is true only if resources are not limited. In the NISQ era, however, where reduction is a necessity, more care must be taken in order to construct simple and realisable MBQCs.

Composite entangling gates can be reduced by using the previously discussed procedure just as any other MBQC. In the case of the standard controlled not CX, which is Clifford, the whole thing may be reduced out of the computation. The reduction procedure involves local complementation which introduces edges in a highly non-trivial fashion, and the result of the reduction procedure often results in graphs with a lot of edges between far apart qubits, and may not even exhibit any apparent symmetry reminiscent of the original MBQC, see fig. 5. These kinds of graphs are unattrac-

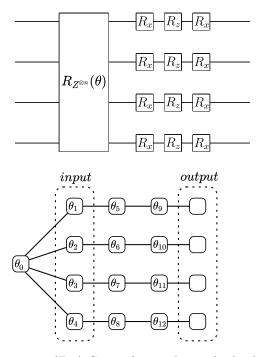


Figure 4: (Top) Circuit for one layer of a hardware efficient VQE ansatz. It consists of a parametrised entangling step followed by a general Euler rotation of each qubit. The entangling step consist of a single application of the n-fold Z-rotation gate $R_{Z^{\otimes n}}(\theta) =$ $\exp\left[-i\frac{\theta}{2}Z^{\otimes n}\right]$. (Bottom) The reduced MBQC that implements the circuit. Each box represents a physical qubit and the angles represent the rotated bases they are to be measured in.

tive since they are likely to be too hard to realistically realise in experiment. Although possibly LC-equivalent to a simple graph, determining the simpler one is intractable for large graphs. Using $R_{Z^{\otimes 4}}$ has none of these problems. On top of that, since the input and output qubits are the same for these gates, this is true even for entangling gates that are concatenations of several $R_{Z^{\otimes 4}}$ -type gates. This is the main reason for studying this particular type of gate.

For all instances in the following sections, we have employed the COBYLA algorithm for minimising the energy function within the VQE algorithm. This choice has been taken as it is a constrained parameter and gradient free method.

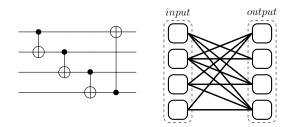


Figure 5: (Left) Quantum circuit with cylindrical nearest neighbour interaction through CX gates. (Right) A reduced MBQC implementation of the circuit from the left half of the figure. The graph presented here may be further simplified through LC-equivalence, although finding such a transformation is far from trivial.

Molecular ground states

One of the chemical problems that has been used extensively as a standard benchmark for VQE is determining the ground state of the H_2 molecule [7]. The qubit Hamiltonian for the molecule is obtained by applying the Bravyi-Kitaev encoding to the STO-3G minimal basis representation of the H_2 Hamiltonian. Figure 6 contain the results of simulating the MBVQE algorithm on the H₂ Hamiltonian at 10 different inter-atomic distances. For the H_2 molecule it has already been illustrated that when using simple and static entangling steps in the VQE, a single layer results in so-called kinks in the results [26]. This is what is shown in the top half of fig. 6 where the entangling gate is a standard CNOT between nearest neighbours as shown in fig. 5. The problem can be taken care of by increasing the depth to 2 layers [26]. However, as is evident from the bottom half of fig. 6, a single layer is enough when the entangling step is $R_{Z^{\otimes 4}}$. This shows that MBQC has the possibility of decreasing necessary depth by using the already present high entangling in MBQC-natural gates. Importantly this implies that the graph state can be kept fairly small and still produce interesting results.

Two-dimensional Heisenberg model

Another interesting benchmark problem is the twodimensional Heisenberg model. The problem is interesting because ground states are known to have a range of different degrees of entanglement for different regimes [7]. To test our methods and the

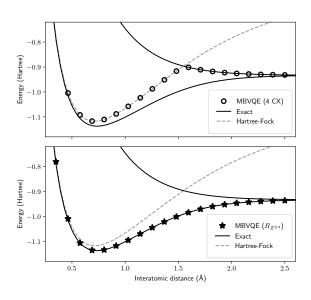


Figure 6: MBVQE results to the ground state energy of the H_2 molecule Hamiltonian in the STO-3G basis. The top figure contains the results using a static entangling gate consisting of 4 CX gates in a cylindrical pattern and the bottom figure the results using the parametrised entangling gate $R_{Z\otimes n}(\theta)$ which is native to MBQC. The VQE algorithm was run for 20 equidistant interatomic distances in both cases.

MBVQE, we investigate the 2×2 lattice with nearest neighbour interactions. The qubit Hamiltonian representing the system is obtained by direct encoding, one qubit for each vertex in the lattice

$$H_{spin} = B \cdot \sum_{i} Z_i + J \cdot \sum_{\langle i,j \rangle} \left(X_i X_j + Y_i Y_j + Z_i Z_j \right),$$
(14)

where $\langle i, j \rangle$ runs over all nearest neighbours. The plot of fig. 7 is the results of 1020 independent MB-VQE simulations for each of 15 different values of J/B. In the case of the Heisenberg model, we have opted for a depth-2 MBVQE, as a single layer has proven inadequate at producing enough entanglement in the weak field regime.

In the strong magnetic field approximation $J/B \leq 0.2$, it is clear that the algorithm finds the minimum with certainty. The reason is that the ground state in this regime is perfectly separable and thus is exactly obtainable from singlequbit rotations. The MBVQE accordingly finds that the parametrised entanglement is optimal for $R_{Z^{\otimes n}}(\theta = 0/\pi)$. For decreasing magnetic field the

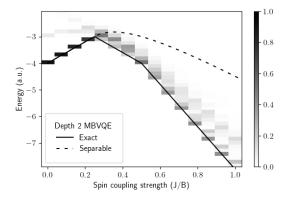


Figure 7: *MBVQE* results for the ground state of the 2×2 spin-lattice in an external homogeneous magnetic field woth nearest neighbour interactions. A total of 1020 simulations have been done for each of 15 different magnetic field strengths.

ground state is increasingly entangled, and the optimal parameters are less trivial. This is also apparent from the vertical spread of the probability distributions in the MBVQE results for intermediate and weak magnetic fields $J/B \ge 0.2$. Notice, however, that the ground state energy is obtainable in all cases. We have observed that increasing the maximally allowed iteration count significantly reduces the vertical spread of the probability distributions and that the probability of obtaining the true ground state energy is almost exclusively a function of this parameter. This seems to suggest that the quantum part of the MBVQE is indeed highly effective at traversing the full Hilbert space.

Vehicle routing (Ising model)

Finally, it has been demonstrated that solutions to NP-complete problems can be mapped onto ground states of Ising-type Hamiltonians [27]. One extremely useful problem to which this applies is the Vehicle Routing problem [28].

The problem Hamiltonian is given in terms of decision operators $x_{i,t}$ which is = 1 if vertex *i* is visited at time *t*, as well as the costs/weights w_e associated with travelling along edge *e*. The Hamiltonian is then given by

$$H = H_C + A \cdot H_P \tag{15}$$

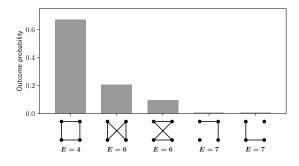


Figure 8: Simulated MBVQE results for the vehicle routing problem on the complete 4-vertex graph. For the penalty scale factor, A = 2.5 was chosen. The algorithm was simulated a total of 100 times with random initial parameters. The bars in the figure show the total probability for measuring the corresponding bit strings averaged over all simulations. Only the five most probable outcomes are included. Each path is also presented together with the corresponding energy.

where the cost of a path is determined by

$$H_C = \sum_{u,v \in V} w_{u,v} \sum_{t=1}^n x_{u,t} x_{v,t+1}$$
(16)

and the penalty term

$$H_P = \sum_{v \in V} \left(1 - \sum_{t=1}^n x_{v,t} \right)^2 + \sum_{t=1}^n \left(1 - \sum_{v \in V} x_{v,t} \right)^2.$$
(17)

makes sure that that path is indeed a Hamiltonian cycle. The scale factor A applied to the penalty term must be chosen such that $A > \max_{e \in E} w_e$ for that to be the case.

The results of 100 independent MBVQEs applied to the vehicle routing Hamiltonian are presented in fig. 8. The graph that we consider is the complete 4-vertex lattice with squared euclidean distance. That is, the cost of diagonal edges is 2 whereas the cost of the outer edges is 1. Also, we have chosen A = 2.5. Each bar in the histogram is the average state probability determined over all runs. Only the five most probable outcomes are given.

From the figure, it can be concluded that with a probability of about 2/3 the true minimal solution is obtained. However, since we are seeking the minimal energy solution this doesn't have to be 100%, as long as only a small number of samples are needed for that particular solution to appear.

These results suggest that, on average, this will this will happen within two runs.

It is peculiar that the two Hamiltonian cycles with energy E = 6 do not appear to be equally probable. This is unexpected since the paths appear entirely symmetric to the Hamiltonian. This reason is most probably due to the small sample size. However, another possible explanation is that parameters might be optimised in the order they are stored in computer memory which introduces a slight asymmetry in the explored Hilbert space. Also, the results were found to be highly dependent on the specific choice of the penalty factor A. But all in all, we can conclude that the MBVQE algorithm almost always results in a valid solution and that the minimal solution can be determined in only a small number of samples.

V Conclusion and outlook

We have presented the generic structure of our MBQC compiler that computes the measurementbased implementation of circuit model quantum algorithms. On top of direct translation, the compiler includes a module for reducing the MBQC by simulating all Clifford parts of the computation classically. We considered how a VQE ansatz can be prepared by the means of an MBQC, and in particular how to implement the algorithm onto a small resource state. Using tensor networks for simulating the MBVQE we have considered three types of Hamiltonians, namely molecular, Heisenberg models, and Ising type.

We have concluded, that problems of a practical matter can be solved within MBQC using only reasonably small resource states. These are promising prospects for developing measurement-based platforms for quantum computing that can solve problems outside the scope of boson sampling.

We also note that developing methods for efficiently traversing the graph LC-equivalence classes will be important in order to determine optimal resource states for use with MBQC. Such methods will allow for engineering MBQCs tailored to the resource states one has available, and will thus significantly increase the range of realisable algorithms. This will be subject to future work.

Acknowledgements

We would like to thank the PhotoQ consortium funded by the Innovation Fund Denmark for numerous discussions, including Mark N. Jones and Kaur Kristjuhan at MQS, and Jonas Neergaard-Nielsen, Jens A. H. Nielsen, Emil Østergaard, and Abhinav Verma at DTU.

Stig E. Rasmussen of Aarhus University for being a great source of information on all things conserning variational quantum algorithms as well as invaluable feedback on the manuscript.

Magnus L. Madsen of Aarhus University for discussions on the vehicle routing problem

We also acknowledge discussions with Peter Lodahl, Stefano Paesani, and Anders Sørensen at the Center for Hybrid Quantum Networks (Hy-Q) at the Niels Bohr Institute during the early stages of this work.

The bulk of the simulations done for this article was performed on the UCloud interactive HPC system, which is managed by the eScience Center at the University of Southern Denmark.

References

- H.-S. Zhong et al. "Quantum computational advantage using photons". In: *Science* 370.6523 (Dec. 18, 2020), pp. 1460–1463. ISSN: 0036-8075, 1095-9203. DOI: 10.1126/ science.abe8770.
- [2] L. S. Madsen et al. "Quantum computational advantage with a programmable photonic processor". In: *Nature* 606.7912 (June 2, 2022), pp. 75–81. ISSN: 0028-0836, 1476-4687. DOI: 10.1038/s41586-022-04725-x.
- [3] R. Kruse et al. "Detailed study of Gaussian boson sampling". In: *Physical Review A* 100.3 (Sept. 18, 2019), p. 032326. ISSN: 2469-9926, 2469-9934. DOI: 10.1103/PhysRevA.100. 032326.

- [4] R. Raussendorf, D. E. Browne, and H. J. Briegel. "Measurement-based quantum computation on cluster states". In: *Physical Review A* 68.2 (Aug. 25, 2003), p. 022312. ISSN: 1050-2947, 1094-1622. DOI: 10.1103/ PhysRevA.68.022312.
- [5] R. Raussendorf and H. J. Briegel. "A One-Way Quantum Computer". In: *Physical Review Letters* 86.22 (May 28, 2001), pp. 5188–5191. ISSN: 0031-9007, 1079-7114. DOI: 10.1103/PhysRevLett.86.5188.
- [6] A. Peruzzo et al. "A variational eigenvalue solver on a photonic quantum processor". In: *Nature Communications* 5.1 (Sept. 2014), p. 4213. ISSN: 2041-1723. DOI: 10.1038 / ncomms5213.
- [7] A. Kandala et al. "Hardware-efficient variational quantum eigensolver for small molecules and quantum magnets". In: *Nature* 549.7671 (Sept. 2017), pp. 242– 246. ISSN: 0028-0836, 1476-4687. DOI: 10.1038/nature23879.
- [8] E. Farhi, J. Goldstone, and S. Gutmann. A Quantum Approximate Optimization Algorithm. Nov. 14, 2014. arXiv: 1411. 4028[quant-ph].
- J. Tilly et al. The Variational Quantum Eigensolver: a review of methods and best practices. Aug. 25, 2022. arXiv: 2111.
 05176[quant-ph].
- [10] R. R. Ferguson et al. "Measurement-Based Variational Quantum Eigensolver". In: *Physical Review Letters* 126.22 (June 1, 2021), p. 220501. ISSN: 0031-9007, 1079-7114. DOI: 10.1103/PhysRevLett.126.220501.
- [11] R. N. Alexander et al. "Noise analysis of single-mode Gaussian operations using continuous-variable cluster states". In: *Physi*cal Review A 90.6 (Dec. 15, 2014). Publisher: American Physical Society, p. 062324. DOI: 10.1103/PhysRevA.90.062324.
- M. V. Larsen et al. "Fault-Tolerant Continuous-Variable Measurement-based Quantum Computation Architecture". In: *PRX Quantum* 2.3 (Aug. 11, 2021), p. 030325. ISSN: 2691-3399. DOI: 10.1103/ PRXQuantum.2.030325.

- [13] D. Gottesman and I. L. Chuang. "Demonstrating the viability of universal quantum computation using teleportation and singlequbit operations". In: *Nature* 402.6760 (Nov. 1999), pp. 390–393. ISSN: 0028-0836, 1476-4687. DOI: 10.1038/46503.
- M. Hein, J. Eisert, and H. J. Briegel. "Multiparty entanglement in graph states". In: *Physical Review A* 69.6 (June 9, 2004), p. 062311. ISSN: 1050-2947, 1094-1622. DOI: 10.1103/PhysRevA.69.062311.
- M. A. Nielsen and I. L. Chuang. Quantum Computation and Quantum Information: 10th Anniversary Edition. 1st ed. Cambridge University Press, June 5, 2012.
 ISBN: 978-1-107-00217-3. DOI: 10.1017 / CB09780511976667.
- [16] D. Gottesman. The Heisenberg Representation of Quantum Computers. July 1, 1998. arXiv: quant-ph/9807006.
- [17] D. Gottesman. Stabilizer Codes and Quantum Error Correction. May 28, 1997. arXiv: quant-ph/9705052.
- [18] D. E. Browne and H. J. Briegel. One-way Quantum Computation - a tutorial introduction. Oct. 3, 2006. arXiv: quant-ph/0603226.
- M. V. Larsen et al. "Deterministic multimode gates on a scalable photonic quantum computing platform". In: *Nature Physics* 17.9 (Sept. 2021), pp. 1018–1023. ISSN: 1745-2473, 1745-2481. DOI: 10.1038 / s41567 - 021 -01296-y.
- [20] C. Vigliar et al. "Error-protected qubits in a silicon photonic chip". In: *Nature Physics* 17.10 (Oct. 2021), pp. 1137–1143. ISSN: 1745-2473, 1745-2481. DOI: 10.1038/s41567-021-01333-w.
- [21] P. Thomas et al. "Efficient generation of entangled multiphoton graph states from a single atom". In: *Nature* 608.7924 (Aug. 25, 2022), pp. 677–681. ISSN: 0028-0836, 1476–4687. DOI: 10.1038/s41586-022-04987-5.

- [22] R. Orús. "A practical introduction to tensor networks: Matrix product states and projected entangled pair states". In: Annals of Physics 349 (Oct. 2014), pp. 117–158. ISSN: 00034916. DOI: 10.1016/j.aop.2014.06.013.
- [23] C. Roberts et al. TensorNetwork: A Library for Physics and Machine Learning. May 3, 2019. arXiv: 1905.01330[cond-mat, physics:hep-th,physics:physics,stat].
- [24] X. Liu et al. "Layer VQE: A Variational Approach for Combinatorial Optimization on Noisy Quantum Computers". In: *IEEE Transactions on Quantum Engineering* 3 (2022), pp. 1–20. ISSN: 2689-1808. DOI: 10. 1109 / TQE. 2021. 3140190. arXiv: 2102. 05566 [quant-ph].
- [25] S. E. Rasmussen and N. T. Zinner. Parameterized Two-Qubit Gates for Enhanced Variational Quantum Eigensolver. Mar. 9, 2022. arXiv: 2203.04978[quant-ph].
- [26] I. G. Ryabinkin, S. N. Genin, and A. F. Izmaylov. Constrained variational quantum eigensolver: Quantum computer search engine in the Fock space. June 1, 2018. arXiv: 1806.00461 [physics.chem-ph].
- [27] A. Lucas. "Ising formulations of many NP problems". In: Frontiers in Physics 2 (2014).
 ISSN: 2296-424X. DOI: 10.3389/fphy.2014.
 00005.
- [28] S. Feld et al. "A Hybrid Solution Method for the Capacitated Vehicle Routing Problem Using a Quantum Annealer". In: Frontiers in ICT 6 (June 25, 2019), p. 13. ISSN: 2297-198X. DOI: 10.3389/fict.2019.00013.