# HPCDF: Optimal Service Provisioning in IoT Fog-based Environment for QoS-aware Delay-sensitive Application

Soroush Hashemifar, <sup>a</sup> Amir Rajabzadeh<sup>b\*</sup>

<sup>a, b</sup> Department of Electrical and Computer Engineering, Razi University, Kermanshah, Iran

#### Abstract

Due to the explosive growth of smart devices, 5G, and the Internet of Things (IoT) applications in recent years, the volume and velocity of generated data, and consequently, delay-sensitive applications are increasing endlessly. This paper aims to improve the service delay and Quality of Service (QoS) by introducing HPCDF (Hybrid PSO-CRO Delay-improved for FogPlan) – an offline QoS-aware framework to deploy and release fog services dynamically. The proposed method provisions, i.e., deploy and release fog services to reduce service delay, based on the aggregated incoming traffic to each fog node. We formulate a cost function as an Integer Non-Linear Programming (INLP) problem by considering each service attributes, including required resources and associated traffic. This problem integrates storage, processing, deployment, communication costs, delay violation, high fog utilization reward, high traffic nodes cost, and service delay penalty. A hybrid binary PSO-CRO (Particle Swarm and Chemical Reaction Optimization) algorithm is proposed to achieve the lowest service delay and QoS loss to address this problem. The evaluation is performed on real-world traffic traces, provided by MAWI Working Group, under three different experiments to study the impact of various parameters of the hybrid binary PSO-CRO algorithm and the proposed framework on service delay. The evaluation results reveal that our proposed algorithm reduces service delay by 29.34%, service cost by 66.02%, and violates the delay 50.15% less in comparison to FogPlan framework.

Keywords: Service Provisioning; Quality of Service; Service Delay; Fog Computing; Internet of Things (IoT)

#### 1 Introduction

In recent years, the Internet of Things (IoT) has emerged to facilitate various applications, such as smart homes, wearable devices, smart vehicles, and connected healthcare. Consequently, the amount of data generated by IoT devices is increasing massively. By looking to the future, a new forecast from International Data Corporation (IDC) estimates that there will be 41.6 billion connected IoT devices generating 79.4 zettabytes (ZB) of data in 2025 [1]. Organizations and businesses are intensely investing in IoT solutions to capture and store massive amounts of data to help them get insights. These insights would help them develop new products, accelerate decision-making processes, improve processes, reduce costs, and detect anomalies before they happen. The challenge lies in their ability to use data streams and react immediately to critical.

Knowing that edge devices usually do not have the computational and storage capabilities for local processing of generated data, the traditional approach is to transfer data to the cloud, which has massive storage and processing resources. This approach seems to be costly concerning latency, network bandwidth, storage, and energy use. The cloud seems not to satisfy delay and Quality of Service (QoS) requirements of delay-sensitive IoT applications due to its long distance from different terminal devices and even privacy issues [2].

Taking compute, storage, and networking resources closer to data sources, i.e., IoT devices, not only addresses the problems mentioned earlier [3] but also enhances user-experience [4]. Fog computing [5], as a geo-distributed computing paradigm, can put this idea into practice and results in a tangible reduction in delay, bandwidth usage, energy consumption, and improves service quality. Notice that it is not replacing cloud systems; it is just a complementary computing paradigm. These fog services are provided as virtual machines and containers. While there are many challenges associated with a fog computing environment, we will only focus on two of these challenges. More specifically, in the following sections, we will study the service provisioning problem for better fog resource management, improving service delay, and QoS.

Service provisioning is a fundamental problem in fog computing due to fog nodes' limited computing capacity and rapid development of delay-sensitive applications. On the other hand, fog can increase service delay and energy consumption if the service provisioning on cloud servers or fog nodes is not well-balanced, wildly when each service's resource usage varies over

<sup>\*</sup> Corresponding author. Tel. +98 833 434 34 10; URL: https://razi.ac.ir/en/~rajabzadeh (A. Rajabzadeh), Email: rajabzadeh@razi.ac.ir

time. Thus, a dynamic service provisioning mechanism is crucial to deploy services to computing resources efficiently. There exist two families of application services [6]:

- Delay-sensitive: A service with a strict delay requirement and must be deployed closer to IoT devices, i.e., the edge of the fog network.
- Availability-sensitive: A delay-tolerant service that can be deployed further from IoT devices, i.e., other fog nodes or on the cloud (to reduce resource cost).

However, if the fog service is deployed too far from IoT devices, QoS degradation results in increased transmission delay [7]. The provisioning task can be performed statically. In this case, it is essential to choose a fair number of services to deploy, which results in resource cost reduction, and prevents delay from surpassing the threshold. On the other hand, incoming traffic to fog nodes changes over time, which causes changes in services' resource usage [6], so the provisioning strategy is unable to adapt itself to these changes. A dynamic fog service placement to deploy and release fog services dynamically can address the mentioned problem.

This paper formulated the fog service placement process as an optimization problem using Integer Non-Linear Programming (INLP). Since dynamic fog service placement is an NP-hard problem, a meta-heuristic algorithm is proposed based on hybrid binary particle swarm optimization (BPSO) [8] and chemical reaction optimization (CRO) [9]. The algorithm aims to minimize the average service delay and reduce the overall QoS loss concerning resources' computing and storage capacities. We defined a cost function as integrating storage, processing, deployment, communication costs, and delay violation and wrong provisions penalty to achieve this objective. Since meta-heuristic algorithms are slow, we run the algorithm offline, which allows us to determine the optimal placement for a while. During this period, the Fog Service Controller (FSC) provisions services according to the last placement until the algorithm determines a new placement. To make this approach online, one can predict the request and provision them before running the algorithm in FSC. We have left this as future work and described it in detail in the last section of the paper.

To evaluate the HPCDF (Hybrid PSO-CRO Delay-improved for FogPlan), three different experiments are performed to investigate the impact of hyper-parameters of the framework and the hybrid binary PSO-CRO<sup>1</sup> (HBPCRO) algorithm. An additional experiment is performed to compare the proposed framework's optimality against the FogPlan framework methods [6]. All the experiments are performed on real-world traffic traces, provided by MAWI<sup>2</sup> Working Group, which contains 2 hours of traffic split into chunks of 15 minutes intervals.

The main contributions of this paper are summarized as follows:

- QoS-aware framework: We have included QoS violation as a part of the cost function, and a penalty is assigned to it.
   The meta-heuristic algorithm tries to keep QoS violation less than the customer expected threshold for a certain fraction of the time.
- Optimal service provisioning: We have proposed a hybrid binary PSO-CRO algorithm for fog service provisioning. This hybrid meta-heuristic algorithm has been proved to find the optimal optimization solution.
- *Minimum service information is required*: Thus, we consider only the aggregated incoming service traffic to fog nodes; no additional service information is required for the provisioning task.
- Offline approach: Unlike the state-of-the-art approaches, HPCDF performs in an offline manner. Hence it has enough time to explore the search space. It also adapts itself to changes that occur on incoming traffic to fog nodes.

The rest of this paper is organized as follows. Section 2 presents a brief of state-of-the-art methods that have been proposed for fog service provisioning. The service provisioning problem is formulated in Section 3. Then, the proposed approach is described in Section 4. Section 5 provides the evaluation settings and results with numerical simulations. Finally, Section 6 and 7 give the conclusion and discussion and also state the future work.

# 2 Related work

As fog computing has emerged as a relatively new paradigm, many open problems exist in it. One of these open problems is optimizing the placement of tasks on available resources, i.e., service provisioning problems. Many studies have been done on solving task scheduling in heterogeneous environments.

Authors in Yousefpour et al. [6] have proposed an application-independent framework for provisioning stateless service in a hybrid cloud-fog environment, named FogPlan. It has also proposed two greedy online approaches. MinViol deploys services with high traffic and releases them if their traffic decreases. On the other hand, MinCost deploys services in order to reduce costs and increase revenue. Each of these algorithms is invoked periodically to update the placement of services. FogPlan does not need any information about the mobility of users or spec of IoT devices. The experiments show that MinCost performs faster than MinViol, but MinViol has lower service delay and delay violation. Authors in Lera et al. [10] proposed a Graph-Partition-based strategy for deployment of applications and services. Their proposed method maximizes service availability and QoS levels by minimizing network latency between unrelated services. First, they map the application to the fog community using a greedy first-fit decreasing approach to increase service availability. Deployed application services are then assigned to fog nodes

<sup>&</sup>lt;sup>1</sup> Particle Swarm- Chemical Reaction Optimization

<sup>&</sup>lt;sup>2</sup> Measurement and Analysis on the WIDE Internet

within that community to prevent deadline violations. If no resources are available on any service, the application will be deployed to the cloud. Donassolo et al. [11] proposed a service provisioning mechanism based on a divide-and-conquer approach in foggy environments. The goal is to minimize deployment costs. First, decompose the problem into multiple solution components. Each solution component then determines its placement using a greedy strategy with respect to requirements.

Huang et al. [12] formulates the general multi-replica service placement and data flow management problem and models it as a multi-objective scheduling problem. This method was developed based on Pareto-ACO (P-ACO). The fog service placement problem was introduced by Natesha et al. [13] who applied a genetic algorithm based on the elite approach to solve it. Although they optimized energy consumption, service time, and cost, the proposed scheme did not consider the fog layer's resource usage. Jafari et al. [14] used a meta-heuristic approach to simultaneously optimize latency and power consumption in the Cloud-Fog-IoT ecosystem. The authors present two meta-heuristic approaches, including Bees Algorithm (BA) and Non-Dominant Genetic Reordering Algorithm (NSGA-II), to solve the service placement problem (SPP) in the form of a multi-objective problem. BA and NSGA-II are combined with a robust differential evolution method called Minimax Differential Evolution (MMDE) to improve convergence. Simulations show that NSGA-II performs better in terms of latency and power compared to BA. Partial Offloading to Multiple Helper (POMH) is a task offloading technique that provides parallel computation of tasks and improves task latency. Tasks are split into subtasks and transferred to different fog nodes in parallel, thus reducing the total computation time [15]. The authors of [15] performed POMH task offloading using both horizontal task offloading to adjacent fog nodes and vertical offloading to the cloud. They proposed a broad framework for minimizing service delivery delays through adaptive task offload mechanisms.

Wu et al. [16] deals with SPP, meeting different QoS requirements in terms of cost and deadlines. SPP is formulated as a multi-objective optimization problem with tradeoffs between different objectives while maintaining a set of Pareto optimizations. They developed a genetic algorithm as a meta-heuristic approach based on a common parallel architecture and multiple elite operators to improve the SPP solution. To overcome the limitations of fog computing, the proposed scheme is equipped with a two-way trust management mechanism to guarantee QoS and reliability simultaneously.

The state-of-the-art works proposed in this section are summarized in Table. 1. By the way, to the best of our knowledge, none of the previous research works has taken service delay, deadline violation, and financial cost along with utilization into account for a more efficient service provisioning in the cloud-fog environment.

Paper	Year	Objectives				E	Malad	
		Delay	Deadline violation	Service cost	Utilization	Environment	Method	
Yousefpour et al. [6]	2019	✓	✓	✓		cloud-fog	Greedy	
Lera et al. [10]	2019	✓	✓			cloud-fog	Greedy	
Donassolo et al. [11]	2019			✓		fog	Greedy	
Huang et al. [12]	2020	✓		✓		cloud-fog	Ant Colony	
Natesha et al. [13]	2021	✓		✓		fog	Genetic Algorithm	
Jafari et al. [14]	2021	✓				cloud-fog	Bees Algorithm and NSGA-II	
Tran-Dang et al. [15]	2021	✓				cloud-fog	Greedy	
Wu et al. [16]	2022	✓	✓	✓	<b>√</b>	fog	Genetic Algorithm	
Our method	2022	✓	✓	✓	✓	cloud-fog	НВРСКО	

Table 1. Summary of various related work

#### 3 System Model and Objective Statement

#### 3.1 System Model

In this section, we first define the proposed algorithm system model. Then the queuing delay, service delay, and constraints' expressions are defined. Finally, the optimization problem is defined through INLP.

FSC, as part of Fog Service Provider (FSP), is responsible for allocating resources to users' applications. This decision is made in terms of the number of users' requests as well as fog and cloud available resources. It is worth mentioning that an IoT application is composed of several interconnected components, named micro-service. This service is mostly implemented as a container or virtual machine, which has limited required resources. The purpose is to place a set of services on heterogeneous fog

nodes and cloud servers to minimize a cost function under the constraints discussed further in this section and increase number of satisfied requests according to the QoS level prescribed in the service-level agreement (SLA). FSC considers the services' response delay to decide whether migrate service or not. As the service traffic increases, the service delay grows. At this moment, FSP sends a container deployment request to a fog node, which forwards the service traffic to the newly deployed service. Fig. 1 reveals an example of interactions inside the assumed hybrid fog-cloud environment.

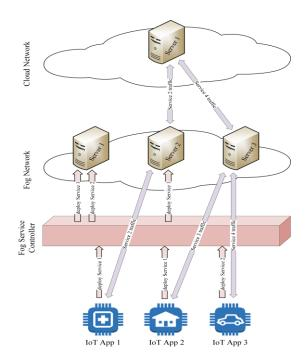


Figure 1. Service deployment in a hybrid fog-cloud environment

In Fig. 1, we assumed that each fog node could only process two services at once. In this scenario, the third fog node cannot process the fourth service, so leads to deploying it on the cloud server. On the other hand, the first service's arrived requests are forwarded to newly deployed instances of the first service.

#### 3.1.1 Assumptions and decision variables

F and C denote fog nodes and cloud servers throughout this paper, respectively, and S denotes the services. Moreover,  $q_s$  and  $th_s$  are used to show the QoS level and service delay threshold, respectively. FSP has to guarantee that delay will be lower than  $th_s$  for  $q_s$  percentage of the time.

We determine the placement of services on fog nodes and cloud servers at any moment through both fog placement (P) and cloud placement (Q) matrices as follows,

$$P(s, f, t) = \begin{cases} 1 & \text{if service s is deployed on node f} \\ 0 & \text{otherwise} \end{cases}$$
 (1)

$$P(s, f, t) = \begin{cases} 1 & \text{if service s is deployed on node f} \\ 0 & \text{otherwise} \end{cases}$$

$$Q(s, k, t) = \begin{cases} 1 & \text{if service s is deployed on server k} \\ 0 & \text{otherwise} \end{cases}$$

$$(2)$$

Each row of matrices P and Q shows the service number. Each column of matrix P indicates the fog node number and each column of matrix Q indicates the cloud server number. All notations are shown in Table 2.

Table 2. Summary of Notations

Symbol	Definition	Unit Symbol		Definition	Unit
τ	Period between two consecutive runs of algorithm	s	$M_{proc}^{cloud}(k)$	Processing capacity of cloud server k	MIPS
F	Set of all fog nodes		$M_{mem}^{cloud}(k)$	Memory capacity of cloud server $k$	Byte
С	Set of all cloud servers		$M_{stor}^{cloud}(k)$	Storage capacity of cloud server $k$	Byte
$th_{\scriptscriptstyle S}$	Max. delay threshold of service s	ms	$R_{proc}(s)$	Required processing capacity for service s	MI <sup>3</sup> /request
P(s,f,t)	Placement of service $s$ on fog node $f$ at time t		$R_{mem}(s)$	Required memory capacity for service s	Byte
Q(s,k,t)	Placement of service $s$ on cloud server $k$ at time t		$R_{stor}(s)$	Required storage capacity for service s	Byte
$d_{service}(s, f, t)$	Service delay for service $s$ on fog node $f$ at time t	ms	X	Particle position vector	
$\psi^{fog}(s,f,t)$	Arrival instructions of service $s$ to fog node $f$	MIPS	V	Particle velocity vector	
$T^{fog}(s,f,t)$	Incoming requests rate of service $s$ to fog node $f$	request/s	$p_{best}$	Local best particle position vector	
$\Gamma^{fog}(s,f,t)$	Processing capacity that $f$ dedicates to service $s$	MIPS	Gbest	Global best particle position vector	
$\psi^{cloud}(s,k,t)$	Arrival instructions of service $s$ to cloud server $k$	MIPS	ω	Inertia coefficient	
$\Gamma^{cloud}(s,k,t)$	Processing capacity that $k$ dedicates to service $s$	MIPS	α	Cognitive coefficient	
$h_s(f)$	Target cloud server for offloaded service $s$ from $f$		β	Social coefficient	
ξ(f)	Transmission rate between FSC and fog node $f$	Byte/s	γ	Maximum times of local search in PSO	
$M_{proc}^{fog}(f)$	Processing capacity of fog node f	MIPS <sup>4</sup>	$V_{min}$	Minimum velocity value	
$M_{mem}^{fog}(f)$	Memory capacity of fog node $f$	Byte	$V_{max}$	Maximum velocity value	
$M_{stor}^{fog}(f)$	Storage capacity of fog node f	Byte			

<sup>\*</sup> Memory capacity denotes the amount of RAM and storage capacity denotes the amount of Hard/SSD drive available to each node.

#### 3.1.2 Required processing resources

The number of instructions that arrives at a fog node per second is defined by the amount of processing capacity which the service has occupied, i.e.,  $R_{proc}(s)$ , as well as on the amount of incoming traffic to the fog node due to service residency, i.e.,  $T^{fog}(s,f,t)$ .  $R_{proc}(s)$  and  $T^{fog}(s,f,t)$  are measured and provided by the FSP monitoring system. In fact, FSP's traffic monitor module monitors the total incoming traffic rate of IoT requests to fog nodes by traffic monitoring agents such as Software Defined Networking (SDN) controller. Commercial SDN controllers such as OpenDayLight and ONOS have comprehensive traffic-monitoring APIs to monitor application-level traffic. Thus, we have formulated the incoming traffic rate of service s to fog node f as follows,

$$\psi^{fog}(s,f,t) = R_{proc}(s) T^{fog}(s,f,t)$$
(3)

If service s is not deployed on fog node f, i.e.,  $\psi^{fog}(s, f, t) = 0$ , it should be deployed on cloud. In this case, the incoming traffic to fog node f, i.e.,  $T^{fog}(s, f, t)$ , is rejected by the fog node and is forward from the fog node directly to cloud servers, which is equal to  $\psi^{fog}(s, f, t)$ . We have defined the amount of incoming traffic to the cloud server, due to offloading the service on a cloud server, by the sum of incoming rejected traffic to the cloud server, as shown in (4).

$$\psi^{cloud}(s,k,t) = \sum_{f \in \{f' \mid h_s(f') = k\}} \left( \psi^{fog}(s,f,t) \right) \tag{4}$$

where,  $h_s(f)$  returns the index of a cloud server which fog node f is transmitting the traffic of service s to. The sum operator in (4) is used to aggregate the outgoing traffic from all fog nodes coming to the cloud server, which form the total incoming traffic to cloud server.

#### 3.1.3 Dedicated processing resources

The amount of processing capacity a server is dedicated to service s, i.e.  $\Gamma^{fog}(s, f, t)$  and  $\Gamma^{cloud}(s, k, t)$ , are defined as (5) and (6) for fog and cloud, respectively. These two quantities measure number of instructions being processed on the server associated

<sup>&</sup>lt;sup>3</sup> Million instruction

<sup>&</sup>lt;sup>4</sup> Million instruction per second

with the service s.

$$\Gamma^{fog}(s,f,t) = \frac{R_{proc}(s)}{\sum_{sl} P(s',f,t) R_{proc}(s')} M_{proc}^{fog}(f)$$
 (5)

$$\Gamma^{cloud}(s,k,t) = \frac{R_{proc}(s)}{\sum_{s'} Q(s',k,t) R_{proc}(s')} M_{proc}^{cloud}(k)$$
 (6)

where,  $M_{proc}^{fog}(f)$  and  $M_{proc}^{cloud}(k)$  denote the processing capacity of the fog and cloud servers, respectively.

# 3.1.4 Service delay

Service delay defines the period between sending the service request and receiving the response by the IoT node. This delay includes propagation delay, the delay associated with waiting in the queue of fog and cloud servers, processing delay, and round-trip transmission delay between IoT and fog nodes. The service delay,  $d_{service}(s, f, t)$ , is formulated as described in [6].

#### 3.2 Constraints

### 3.2.1 Processing, memory and storage capacities

Each fog node can serve a limited number of services due to limited resources. The number of incoming instructions to a server for service *s* should not exceed the number of instructions dedicated to this service. This constraint encourages the algorithm to choose a placement that does not violate the capacity limitations formulated in (7) and (8).

$$\psi^{fog}(s,f,t) < \Gamma^{fog}(s,f,t) \tag{7}$$

$$\psi^{cloud}(s,k,t) < \Gamma^{cloud}(s,k,t) \tag{8}$$

In addition to processing resources, memory and storage resources must be constrained to prevent further resource overload. Therefore, we expect the resource utilization of fog nodes and cloud servers not to exceed the available resources. This condition can be defined as equations 9–12.

$$\sum_{s} P(s, f, t) R_{stor}(s) < M_{stor}^{fog}(f)$$
 (9)

$$\sum_{s} P(s, f, t) R_{mem}(s) < M_{mem}^{fog}(f)$$
(10)

$$\sum_{s} Q(s,k,t) R_{stor}(s) < M_{stor}^{cloud}(k)$$
 (11)

$$\sum_{s} Q(s, k, t) R_{mem}(s) < M_{mem}^{cloud}(k)$$
 (12)

where,  $M_{stor}^{fog}(f)$  and  $M_{stor}^{cloud}(k)$  denote the storage capacity of the fog and cloud servers, respectively. The memory capacity of the fog and cloud servers are also denoted by  $M_{mem}^{fog}(f)$  and  $M_{mem}^{cloud}(k)$ , respectively. Besides,  $R_{stor}(s)$ , and  $R_{mem}(s)$  show the storage and memory capacities of service, respectively. In the latest equations, aggregated amount of required memory and storage capacities of services must not exceed the available memory and storage capacities on fog nodes and cloud servers.

# 3.2.2 Release constraints

If there exists at least a single fog node forwarding traffic to cloud servers, i.e.  $\sum_{f} \sum_{k \in \{kr \mid h_S(f) = kt, \forall kt \in C\}} T^{fog}(s, f, t) > 0$ , the controller is not able to release the service from the cloud. This can be formulated as (13).

$$Q(s,k,t) = \begin{cases} 1 & \sum_{f \in \{f' | h_s(f') = k\}} \left( T^{fog}(s,f,t) \right) > 0 \\ 0 & otherwise \end{cases}$$
 (13)

This means service s can be released from the cloud only if there is no incoming request to the cloud for it. This constraint ensures that release from cloud servers occurs safely.

It is worth mentioning that the equations 3–13 are defined as discussed in [6].

# 3.3 Objective statement

In this subsection, the total cost function is formulated w.r.t constraints and various parts of cost function are proposed. We have used the term loss for most parts of cost, from the machine learning convention, where cost means the average of losses.

#### 3.3.1 Cost function

Our objective is focused on maximizing the QoS, in other words, with service delay and delay violation, as well as utilizations of servers. We have formulated the total cost function as follows,

P1: 
$$minimize \left(\frac{1}{|F| \times |S|}\right)$$

$$\times \left[\sum_{f \in F} \sum_{s \in S} \begin{pmatrix} L_{proc}^{fog} + L_{stor}^{fog} + L_{violation}^{fog} \\ + L_{comm}^{FC}(s, f, h_s(f), t) \\ + L_{dep}^{fog} + L_{wrong}^{fog} + L_{delay}^{fog} \end{pmatrix}\right]$$

$$+ \left(\frac{1}{(|F|)^2 \times |S|}\right) \times \left[\sum_{f \in F} \sum_{f' \in F - \{f\}} \sum_{s \in S} L_{comm}^{FF}(s, f, f', t)\right]$$

$$+ \left(\frac{1}{|F| \times |S|}\right) \times \sum_{f \in F} \sum_{s \in S} L_{utilization}^{fog}(s, f, t)$$

$$+ \left(\frac{1}{|C| \times |S|}\right) \times \left[\sum_{k \in F} \sum_{s \in S} \left(L_{proc}^{cloud} + L_{stor}^{cloud}\right)\right]$$
(14)

where, |F|, |S|, and |C| show the size of fog nodes, services, and cloud servers sets. The first three terms denote losses related to fog nodes, and the rest of the terms denote the losses of cloud servers. In (14),  $L_{proc}^{fog}$ ,  $L_{stor}^{fog}$ ,  $L_{proc}^{cloud}$ , and  $L_{stor}^{cloud}$  denote the processing and storage losses in fog and cloud, respectively.  $L_{comm}^{FC}$  measures the loss of communication between fog and cloud servers, and  $L_{violation}^{fog}$ , and  $L_{delay}^{fog}$  denote delay violation, deployment, and service delay losses in fog, respectively.  $L_{utilization}^{fog}$  measures the loss of low resource utilization of fog nodes, and  $L_{comm}^{FF}$  denotes the communication loss between fog nodes because of offloading a service on another fog node. All losses are described in [6], except for  $L_{utilization}^{fog}$ , and  $L_{delay}^{fog}$ .

# 3.3.2 High fog utilization reward

We encourage the service provisioning method to find the best matching resource for each service in order to achieve the optimal placement, i.e., least service delay as well as improved resource utilization and QoS. So we consider the improvement of fog utilization as a reward for the meta-heuristic algorithm [22]. We have considered this reward to encourage the algorithm to utilize fog nodes as much as possible. The utilization of a fog node f is calculated as stated in [23], proposed in (15).

$$L_{utilization}^{fog}(s,f,t) = -\alpha \times \frac{\sum_{s} P\left(s,f,t\right) \times R_{mem}(s)}{M_{mem}^{fog}(f)} - (1-\alpha) \times \frac{\sum_{s} P\left(s,f,t\right) \times R_{stor}(s)}{M_{stor}^{fog}(f)}$$
(15)

where,  $\alpha$  adjusts the balance between resources which is called "impact coefficient". Impact coefficient is a real number in the range [0, 1]. In the above equation,  $R_{mem}$  returns the required memory capacity for a specific service. Each fraction in (15) denote what portion of each resource is used by the service and as the resource utilization increase, (15) returns a bigger value.

# 3.3.3 Service delay and deploy delay losses

The last loss we have taken into consideration is the loss of service delay. This delay penalizes FSP for each millisecond, and hence, forces the algorithm to find the placement with the lowest service delay. This delay consists of both service delay and deploy delay, as formulated as follows,

$$L_{delay}(s, f, t) = C_{delay}(f) d_{service}(s, f, t) \tau + C_{denloy} (1 - P(s, f, t - 1)) \times P(s, f, t) d_{denloy}(s, f, t) \tau$$
(16)

where  $C_{delay}$  and  $C_{deploy}$  denote costs of service and deploy delays per millisecond, respectively. The service delay also has impacts on delay violation. So the latest loss can lower the delay violation and improve the QoS level of the service as well. In (16), the term  $d_{deploy}(s, f, t)$  refers to deploy delay, including download delay of the container from FSC and container startup time. We have defined  $d_{deploy}(s, f, t)$  as follows,

$$d_{deploy}(s, f, t) = \frac{R_{stor}(s)}{\xi(f)} + Container startup delay$$
 (17)

where  $\xi(f)$  is used to denote the transmission rate between FSP's image storage and fog node f, which is measured in bytes per second. The first term in (17) calculates the download delay of the container from FSP onto the server.

Due to dynamic incoming traffic, which changes over time, FSC has to update placement to satisfy the user's expected QoS level all the time. On the other hand, P1 is an NP-hard problem, which can be solved periodically in a reasonable time. Since INLP problems are not scalable in time, we face a significant time issue. Hence, we have solved this time issue by running the algorithm in an offline manner.

#### 4 Proposed Methodology

In this section, the proposed approach, HPCDF, is discussed in more detail to address the formulated problem in the previous section. Because the fog service provisioning is an NP-hard problem, we have used a meta-heuristic approach, which aims to find the best placement by investigating the problem's search space with a limited number of iterations. To achieve this goal, HPCDF operates, as stated in Fig. 2. First, all services are randomly placed on fog nodes. Then, the services' placement is optimized through executing hybrid binary PSO-CRO, and the best placement is obtained. Finally, the obtained placement is translated back to the fog placement matrix, P.

The rest of this section is organized as follows: We have first described the particle swarm and chemical reaction optimization algorithms and stated the motivation behind the hybrid meta-heuristic approach. Then, the details of the optimization algorithm are discussed. Finally, the time complexity of the proposed method has been analyzed.

# 4.1 General description of PSO and CRO algorithms

Particle Swarm Optimization, proposed by Kennedy and Eberhart [17], is considered a robust meta-heuristic algorithm that possesses fewer parameters to adjust and high convergence speed and uni-modal performance problems, i.e., problems without local minima. This algorithm is inspired by the social behavior of a swarm of animals such as birds, fishes, and ants.

Chemical Reaction Optimization, proposed by Lam and Li [9], is a recently proposed evolutionary meta-heuristic with historical footprints in quantum and statistical mechanics. This algorithm simulates the interactions of molecules in a chemical reaction. CRO is efficient and able to handle local minima problems through its computational operators.

#### 4.2 Motivation of hybrid approach

The PSO algorithm can perform well at exploration, i.e., global search, and the CRO algorithm functions well at exploitation, i.e., local search. On the other hand, PSO would be stuck in local minima when utilized in multi-modal problems. However, an excellent optimization algorithm establishes a balance between exploration and exploitation. The mentioned issues motivated researchers to merge these two algorithms, which result in HBPCRO, proposed by Li et al. [18]. Our motivation to utilize HBPCRO is to exploiting both algorithms' benefits. HBPCRO must perform periodically to address the optimization problem formulated in the previous section. The way we adapted this algorithm is discussed below.

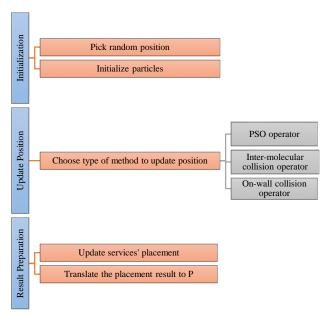


Figure 2. General overview of the proposed approach workflow

#### **4.2.1** Particle, position, and velocity representation

Each member of swarm, a particle<sup>5</sup>, investigates in the multi-dimensional search space. The Position of the particle denotes a unique placement, i.e. a possible solution. Assume the binary position vector, X, is a vector of size  $|F| \times |S|$ , where

$$X(i,t) = P\left(\left|\frac{i}{|F|}\right|, i - |F| \times \left|\frac{i}{|F|}\right|, t\right)$$
(18)

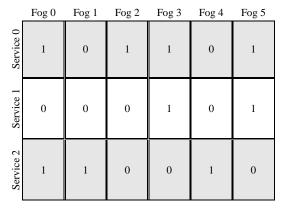
In (18), i, which is equal to  $s \times |F| + f$ , denotes dimension index, where s and f denote the service index and fog node index, respectively.  $X(i,t) \in \{0,1\}$ , which denotes the i-th element of particle position, reveals that whether service with the index of  $\left|\frac{i}{|F|}\right|$  is deployed on fog node with the index of  $i - |F| \times \left|\frac{i}{|F|}\right|$  or not.

The position vector and its equivalent matrix are shown in Fig. 3. The placement matrix (P), drawn in Fig. 3 (a), defines each service's placement on each fog node. Fig. 3 (b) shows the flat form of the placement matrix where the whole rows are arranged one after another. The HPCDF approach chooses random values as the initial position, i.e., placement, for all particles.

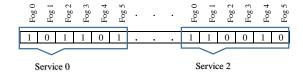
The velocity of a particle, which determines the speed of a particle in search space, is a vector of  $|F| \times |S|$  real numbers, i.e.,  $V(i,t) \in \mathbb{R}$ . In other words, velocity V(i,t) determines how probable is the placement of service indexed as  $\left\lfloor \frac{i}{|F|} \right\rfloor$  on fog node with the index of  $i - |F| \times \left| \frac{i}{|F|} \right|$ .

It is worth mentioning that, in Fig. 3 (a), fog placement matrix is a sparse binary matrix, where each row denotes a service and each column denotes a fog node. A value of 1 means the service should be deployed on the corresponding fog node. On the other hand, in Fig. 3 (b), a flattened vector of placement matrix is denoted. Values of this flattened vector are updated by the proposed method.

<sup>&</sup>lt;sup>5</sup>We have assumed a "particle" in PSO, as equal to a "molecule" in CRO, and the word "particle" is used in the rest of this paper.



a) Fog placement matrix



b) An example of position vector

Figure 3. Services placement matrix and position vector

#### **4.2.2** Particle's movement

Each particle updates its position according to two values, local best  $(p_{best})$  and global best  $(g_{best})$  in each iteration of PSO.  $p_{best}$  is the position with the least cost inside each particle. On the other hand,  $g_{best}$  is the least cost position among all particles inside the swarm. We have to update  $p_{best}$ ,  $g_{best}$ , velocity, and position periodically. The way we update velocity and position is discussed below.

In the original version of PSO [17], V(i, t + 1) is calculated using (20).

$$V(i,t+1) = \omega V(i,t) + \alpha U(0,1) (p_{best} - X(i,t)) + \beta U(0,1) (g_{best} - X(i,t))$$
(19)

In the latest equation,  $\omega$ ,  $\alpha$ , and  $\beta$  are inertia, cognitive and social coefficients, respectively. On the other hand,  $\alpha$  and  $\beta$  are called acceleration coefficients as well. U(0,1) is a sample of a uniform random number in the range [0, 1], which diversifies the particle's motion in various directions. In (19),  $\omega$ ,  $\alpha$ , and  $\beta$  are problem-dependent and should be adjusted for the particular problem. It is proved that changing the hyper-parameters of PSO results in better solutions.

On the other hand, to accelerate the algorithm, one can achieve fast convergence version of PSO by changing the hyper-parameters according to the distribution of particles. For this reason, a *spread* factor is utilized, as stated in [8], to modify the value of inertia weight continuously. The *spread* is defined as follows,

$$spread = \frac{(precision + deviation)}{2} \tag{20}$$

where, *precision*, refers to the maximum difference between particles w.r.t fitness value, and *deviation*, refers to the Euclidean distance between global best particle's position and the average position of all particles. To calculate inertia weight according to the *spread* factor, the following equation is used.

$$\omega = \exp(\frac{-iteration\_num}{spread \times MaxIter}) \tag{21}$$

where iteration\_num denotes the current iteration and MaxIter shows the maximum iteration of the algorithm.

On account of changes in number of fog nodes and services over time in fog service provisioning problem, the mentioned hyper-parameters must be adjusted dynamically. For this reason, to update velocity, we have adopted the approach discussed in [19]. The way we update these hyper-parameters are formulated as (22) and (23).

$$\alpha = (\alpha_f - \alpha_i) \times \left(\frac{iteration\_num}{MaxIter}\right) + \alpha_i$$
 (22)

$$\beta = \left(\beta_f - \beta_i\right) \times \left(\frac{iteration\_num}{MaxIter}\right) + \beta_i \tag{23}$$

where,  $\alpha_i$  and  $\beta_i$  are initial values, and  $\alpha_f$  and  $\beta_f$  are final values of hyper-parameters  $\alpha$  and  $\beta$ , respectively.  $\alpha$  and  $\beta$  are updated according to iterations. To prevent particle fluctuations and sudden jumps of particles from one region in search space to the other regions, we have used the technique velocity clipping. This technique controls the values of velocity vector according to (24).

$$V(i,t) = \begin{cases} V_{min} & V(i,t) < V_{min} \\ V(i,t) & V_{min} < V(i,t) < V_{max} \\ V_{max} & V(i,t) > V_{max} \end{cases}$$
(24)

where  $V_{min}$  and  $V_{max}$  are the minimum and maximum values of velocity, respectively.

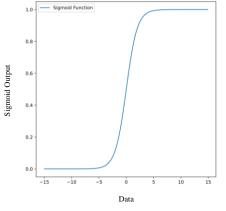
Apart from this, the original version of PSO is defined for continuous problems. While, service provisioning, and in general task scheduling, is a discrete problem. For this purpose, we have substituted the original version of PSO with a binary version, proposed by Kennedy and Eberhart [17], where they differ in how the position is updated. Hence, we have used the sigmoid function to translate velocity to probability, in the range [0, 1], which determines to deploy, i.e., 1, or to release, i.e., 0, the service on fog nodes. The sigmoid function is defined as follows,

$$\sigma(z) = \frac{1}{(1 + e^{-z})} \tag{25}$$

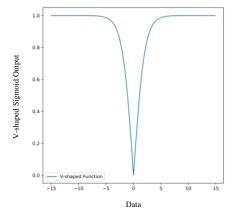
The way we interpret a particle's velocity is discussed in [30] and is as follows. The more positive the velocity becomes, the more likelihood of deploying the service to decide whether to deploy or to release the service. On the other hand, the more negative the velocity becomes, the more likely it is to release the service. This condition forces the transfer function to become a V-shaped function [20]. Equation (26) shows how to convert the sigmoid function to a V-shaped function and update the position vector elements.

$$X(i,t) = \begin{cases} 1 & (V(i,t) > 0) \text{ and } (|2 \times (\sigma(V(i,t)) - 0.5)| \ge randu) \\ 0 & (V(i,t) \le 0) \text{ and } (|2 \times (\sigma(V(i,t)) - 0.5)| \ge randu) \\ X(i,t-1) & |2 \times (\sigma(V(i,t)) - 0.5)| < randu \end{cases}$$
(26)

where *randu* denotes a uniform random number that is sampled per dimension. Fig. 4 shows the sigmoid function's behavior according to input values and denotes how we have modified the sigmoid function using (26), which ignores the sign and only considers the magnitude of the input value.



a) Behavior of Sigmoid function on range [-15, 15]



b) Sigmoid Modified Sigmoid function to generate V-shaped function

Figure 4. Comparison between Sigmoid and Modified Sigmoid functions

It is worth mentioning that, in Fig. 4 (a), the original sigmoid function is denoted. This function is an S-shaped function, where its domain lies between 0 and 1 and can be interpreted as probability. In Fig. 4 (b), sigmoid is reformed to denote a V-shaped function, where very positive or very negative input value results in deployment or release the service, respectively.

Algorithm 1 shows how the operator *updatePosition* is executed in the HBPCRO to update the position of a particle.

```
Algorithm 1 updatePosition
1: Input: S, F, C, Velocity vector V
2: Output: Updated placement matrices P and Q
3: for each service s do
      for each fog node f do
        randNum \leftarrow U(0,1)
5:
         V_{S_f} \leftarrow V(s \times |F| + f, t)
6:
7:
         if V_{S_f} > 0 and |2 \times (\sigma(V_{S_f}) - 0.5))| >= randNum then
8:
           if f has free resources then
9.
              deploy service s on fog node f
10:
               recalculate violation
11:
        else
12:
           if V_{S_f} \le 0 and |2 \times (\sigma(V_{S_f}) - 0.5))| >= randNum then
13:
             release service s from fog node f
14:
             recalculate violation
15:
      for each cloud server k do
16:
         if traffic of service s is forwarded to cloud server k then
17:
           deploy service s on cloud server k
18:
           recalculate violation
19:
         else
20:
           release service s from cloud server k
21:
           recalculate violation
```

In Alg. 1, we first try to provision services on fog nodes. To achieve this, we check if the velocity lies on the right side of the V-shaped function, as shown in Fig. 4, so it means we can deploy the service on the corresponding fog node. The same rule can be applied to the left-hand side of the V-shaped function, which means it is more probable to release the service from the fog node (Lines 7–14). Then, we deploy the released services on the cloud servers and release the deployed services from cloud servers (Lines 15–21). After each decision, we have to recalculate the service delay violation of the new placement.

The CRO operators are executed based on probability. From the CRO perspective, a particle has two kinds of energies, potential and kinetic. The potential energy reveals the amount of fitness function, i.e., cost function, in the current position. The kinetic energy allows a particle to move to a position with higher potential energy, denoting the ability of a particle to escape the local minimum position. Operator *onWallCollision* denotes the case the particle has met the wall, so the particle structure, i.e., position and potential energy, are changed a bit. This operator is proposed in Alg. 2.

```
Algorithm 2 on Wall Collision Operator
1: Input: S, F, selected particle, localThresh,
                                                         constraints,
 MinKeLossPer, energy
2: Copy the selected particle into a new particle
3: for limited number of steps do
     pick random numbers i and j in range [0, |F| \times |S| - 1]
     swap i-th and j-th elements of new particle
     if constraints are violated then bestFit(.) is invoked
7: Calculate potential energy of new particle based on cost value
8: if potential energy is decreased through collision then
     pick random number q in range [MinKeLossPer, 1]
     keep q% of lost energy as new kinetic energy
10:
11:
     update personal best position and cost
     old particle ← new particle
12:
13:
     localThresh += 1
     update global best position
```

First, two random indices are selected from the position vector, and the values inside these two selected indices are swapped (Lines 4–5). The swapping process is performed, as stated in [21]. If intent on deploying a service, then the constraints are checked (Line 6). If it violates the constraints, the best-fit algorithm is invoked to find the best destination machine. If that placement fails too, then the changes are reverted, and two other elements are selected randomly, and the same process is performed again until all the changes satisfy the constraints. Afterward, the potential energy is recalculated for the new particle

(Line 7). If the potential energy is cut down, the kinetic energy is updated, and the old particle is replaced with the new one (Lines 8–12). Finally, the new particle's *localThresh* attribute is incremented by one to denote one more step of local search in the neighborhood (Line 13).

On the other hand, the *interactMolecularCollision* operator denotes the case in which two particles hit each other. In this case, the previous molecules will become new molecules with different positions and potential energies. This operator is stated in Alg. 3. In Alg. 3, the same process of Alg. 2 is executed, but between two different particles. We first pick two random elements from the position vectors of two particles and swap the values inside these two selected indices crosswise (Lines 3–12). Then we check the constraints, and if they violate the constraints, then the best-fit algorithm is executed. After that, the accumulated potential energy of both particles is calculated (Line 13), and if it is cut down, the kinetic energies of both particles are updated according to the amount of energy loss, and the old particles are replaced with the new ones (Lines 14–20). Finally, the *localThresh* attribute of the new particles are incremented by (Line 21–22).

The last two mentioned operators can rescue the algorithm from getting stuck in the local minimum position because of sudden changes in position.

#### **Algorithm 3** interMolecularCollisionOperator

- 1: Input: S, F, selected particles, localThresh of both selected particles, constraints, energies of both selected particles
- 2: Copy the selected particles into two new particles
- 3: **for** *limited number of steps* **do**
- 4: pick random numbers i and j in range  $[0, |F| \times |S| 1]$
- 5: swap i-th elements of first new particle and first old particle
- 6: swap j-th elements of first new particle and second old particle
- 7: **if** constraints are violated **then** revert changes
- 8: **for** *limited number of steps* **do**
- 9: pick random numbers i and j in range  $[0, |F| \times |S| 1]$
- 10: swap i-th elements of second new particle and first old particle
- 11: swap j-th elements of second new particle and second old particle
- 12: **if** constraints are violated **then** revert changes
- 13: Calculate potential energy of new particles based on cost value
- 14: **if** potential energy is decreased through collision **then**
- 15: pick random uniform number q
- 16: keep q% of lost energy as first new particle's kinetic energy
- 17: keep (1-q)% of lost energy as second new particle's kinetic energy
- 18: update personal best positions and costs
- 19: first old particle ← first new particle
- 20: second old particle ← second new particle
- 21: first new particle's localThresh += 1
- 22: second new particle's localThresh += 1
- 23: update global best position

# 4.2.3 Initial population

The initial position of particles is populated with binary random values and velocity values are sampled from random uniform distribution. It is worth mentioning that the initial position is considered as initial  $p_{best}$  and the cost associated with it, is equal to positive infinity.

## **4.2.4** The manipulated hybrid PSO-CRO algorithm

We have proposed the hybrid binary PSO-CRO algorithm in Alg. 4 to provision services in the hybrid fog-cloud environment to minimize the service delay and QoS violation.

We first initialize the swarm of particles (Lines 3–5), and the initial  $p_{best}$  of all particles and global  $g_{best}$  are determined. Then, the attribute localThresh, which denotes the number of times that CRO operators are executed inside a random particle, is compared with hyper-parameter  $\gamma$  (Line 8).  $\gamma$  determines the maximum times that particle can investigate in the neighborhood, and the comparison reveals it is time to execute a global search through performing PSO. Afterward, particles'  $p_{best}$  and global  $g_{best}$  are updated in style of PSO, and then, reset the attribute localThresh to perform the local search again in  $\gamma$  future iterations (Lines 9–12).  $X_{opt}$  in Alg. 4 is used to denote the global best particle which carries the global optimal position and

cost. Afterward, hyper-parameter *interProb* is compared with a random uniform number (Line 14), which randomly chooses each CRO operators in each iteration.

```
Algorithm 4 hybridBinaryPsoCro (HBPCRO)
1: Input: Set of particles, iterations, interProb, y
2: Output: Updated placement matrix P
3: initialize particles set
4: for each particle do
      update personal best position, cost, and X<sub>opt</sub>
6: for a limited number of iterations do
      pick random particle p
      if p.localThresh > y then
         for each particle do
10:
            update velocity V and positions X through updatePosition(.) operator
11:
            update personal best position, cost, and X<sub>opt</sub>
         p.localThresh = 0
12:
13:
      else
14:
         if interProb < U(0, 1) then
15:
             select another random particle p'
             perform interMolecularCollisionOperator(.)
16:
17:
18:
            perform on Wall Collision Operator(.)
19:
          confirm position consistency
20:
      update X_{opt} among the swarm
21:
      if violation and delay thresholds are satisfied then
22:
         break the iterations loop
23: translate position vector of X<sub>opt</sub> back to placement matrix P
```

Whether the *onWallCollision* operator or the *interMolecularCollision* operator is executed, the position values in various dimensions are changed randomly. So we have to confirm that the resulting position values are consistent and the constraints are satisfied (Line 19).

# 4.3 Time complexity

The time complexity of the hybrid binary PSO-CRO enormously depends on how PSO and CRO operators are implemented. We first describe the time complexity of each step, and then, the overall complexity is proposed.

The initialization step's complexity is  $O(|F| \times |S| \times N)$ , where N denotes the number of particles. The initializer function has to iterate through the position and velocity vectors to initialize them for N times. The time complexity of executing PSO is  $O(|F| \times |S| \times N)$ . If CRO operators are executed, the complexity becomes  $O(|F| \times |S|)$  because it has to iterate through the position vector and update its values. Finally, the time complexity of the proposed approach is  $O(|F| \times |S| \times N)$ , which can be approximated to  $O(N^3)$ .

# 5 Experimental Result

In this section, we discuss the experimental setup, analyze the results of the experiments, and assess the optimality of the proposed approach. The FogPlan framework is used in order to simulate the Fog-Cloud Datacenter, which is implemented in Java. Experiments are conducted on an Intel® Core<sup>TM</sup> i5-2430M CPU @ 2.40GHz ×4.

To study the impact of hyper-parameters of HPCDF on placement optimality, we have performed three different experiments. The first experiment investigates how hyper-parameters of hybrid binary PSO-CRO, i.e., number of particles and amount of gamma, impress the optimality of delay and QoS, and the optimal values for both of these parameters are determined. In the second experiment, we have compared the proposed method against greedy baselines w.r.t service delay, amount of violation, and cost of placement. In the third experiment, we have examined different values for the delay and studied the impact of the delay threshold on placement optimality. The following subsections provide experiments' configurations and results analysis, respectively.

# 5.1 Experiment setup

# 5.1.1 Network topology

Fog nodes are initially randomly connected to cloud servers, and these connections are changed over time w.r.t services' placement. As stated before, we take the aggregated incoming traffic of all services from all IoT nodes. Accordingly, there is no need to have information about the number of IoT nodes. Table 3 shows the number of machines and services used in all experiments.

# 5.1.2 Mobile Augmented Reality (MAR) application services

We have considered MAR services in our experiments. MAR refers to a category of ARs which you can have everywhere. The size of request and response messages in this application is in the range of 10 KB to 26 KB and 10 Bytes to 20 Bytes, respectively [22]. We have sampled the required processing capacity of these services from  $U(50, 200)^6$  MI per request [23].

Experiment	Num. of fog nodes	Num. of cloud servers	Num. of services
1	10	3	40
2	10	5	50
3	10	5	20

Table 3. Number of fog nodes, cloud servers, and services for all experiments

# 5.1.3 Parameters and delays

We have sampled the QoS level of each service from U(0.8, 0.99), where 0.99 denotes a strict QoS level. The delay threshold of each service is sampled from U(10, 15) ms [24]. The propagation delay between IoT nodes and fog nodes is sampled from U(1, 2) ms, and between fog nodes and cloud servers is sampled from U(15, 35) ms [25]. We have assumed between 6 to 10 hops distance between fog nodes to cloud servers, with a maximum of two 100 Gbps links, and other links would be 10 Gbps. The transmission rate between IoT nodes to FSC is assumed to be 10 Gbps.

As mentioned before, the deploy and release delays are less than 50 ms [26] and may be ignored. However, we have considered it in the objective in Section 3. Delay of deployment includes the time needed to download containers from FSC onto the machine, and the time needed for container startup is considered equal to 50 ms. It worth mentioning that we have set the impact coefficient,  $\alpha$ , equal to 0.5.

The hyper-parameters of hybrid binary PSO-CRO are shown in Table 4. These values for parameters are determined using experiment 1, which is investigated in the next subsection.

Hyper-parameter Value Number of particles 35 Iterations 700 3 Gamma (y) Initial KE 100000 Velocity range [-0.5, 5.0]minKElossPer 0.1 0.8 interProb Linearly decrease from 0.9 to 0.5 α Linearly increase from 0.5 to 5.5 β

Table 4. Experiments' configuration for HPCDF

#### 5.1.4 Services and machines' capacities

In our experiments, we have considered heterogeneous machines to show their impact on the placement. The processing capacity of each fog node is sampled from U(800, 1300) MIPS, and the processing capacity of each cloud server is sampled

<sup>&</sup>lt;sup>6</sup> U(i, j) denotes a normal random number from the range of [i, j]

from *U*(16000, 26000) MIPS. Storage capacity for each fog node and the cloud server is considered between 10 GB to 25 GB and 100 GB to 250 GB, respectively. Memory capacity for each fog node and the cloud server is considered between 4 GB to 16 GB and 8 GB to 32 GB, respectively. Some instance types of Amazon EC2 machines<sup>7</sup> are listed in Table 5, suitable for fog nodes and cloud servers.

Table 5. Amazon EC2 instance types

	Fog node		Cloud server			
Instance	Num. of cores	RAM (GB)	Instance type	Num. of cores	RAM (GB)	
A1 XL	4	8	A1 XXL	8	16	
T3 XL	4	16	T3 XXL	8	32	
T2 XL	4	16	T2 XXL	8	32	
M5 XL	4	16	M5 XXL	8	32	
M5d XL	4	16	M5d XXL	8	32	
M5a XL	4	16	M5a XXL	8	32	
M5ad XL	4	16	M5ad XXL	8	32	
M4 XL	4	16	M4 XXL	8	32	

#### 5.1.5 *Costs*

The processing cost in a fog node or a cloud server is equal to  $2 \times 10^{-3}$  per million instructions. The storage cost in a fog node or a cloud server is equal to  $4 \times 10^{-3}$  per B/s and 4 per B/s, respectively. The communications between fog nodes and cloud servers and between fog nodes and FSC cost 0.2 per Gb and 0.5 per Gb, respectively. The cost of 1% violation is considered in between 100 to 200 per second. Also, the cost of requests released from high traffic nodes is considered as 2 per request per second, and the cost of service delay is equal to  $4 \times 10^{-3}$  per millisecond.

#### 5.1.6 Dataset

To experiment with the proposed approach in a reasonably realistic environment, we have used real-world traffic traces provided by the MAWI working group [27]. This dataset is collected from project WIDE, where researches are performed on computer networks. MAWI data sets consist of PCAP files which uses topdump format but it does not include the payload. Traffic traces are made by topdump, and then, IP addresses in the traces are scrambled by a modified version of topdpriv. Traces of five samplepoints are available. The intended traffic data are selected from SamplePoint-F, of 12th April 2017 from 12:00 PM to 2:00 PM, as incoming traffic to fog nodes. We have extracted information from traced TCP flows and aggregated these statistics by geographical location and network prefix. The traffic in this dataset changes every minute. We have used 10 different subnets of the largest traffic machines as fog nodes.

#### 5.2 Numerical Results

In this subsection, we study the effect of the delay threshold on the optimality of the proposed. The proposed algorithm is compared with baselines, like All-Cloud, Min-Viol, Min-Cost, and BPSO. In All-Cloud, all services are provisioned on cloud servers. Min-Cost and Min-Viol, as greedy methods, provision services to decrease delay violation and service cost, respectively. BPSO improves the services' placement by using pure binary PSO. All experiments are discussed below.

# 5.2.1 Experiment 1

In the first experiment, we investigate the effect of the number of particles and the amount of hyper-parameter gamma, i.e.  $\gamma$ , on the amount of service delay, delay violation, and service cost of the proposed approach.

<sup>&</sup>lt;sup>7</sup> https://aws.amazon.com/ec2/instance-types

In this experiment, various numbers of particles and values for gamma are tested using a random search for 637 iterations, and the result is depicted in Fig. 5. We have considered the ranges [2, 10] and [5, 50] for gamma and several particles, respectively.

As shown in Fig. 5, the x-axis denotes the amount of delay violation. The y-axis denotes the number of particles, and the z-axis denotes the amount of hyper-parameter  $\gamma$ . The amount of service delay and service cost are denoted by the size and color of the points, respectively.

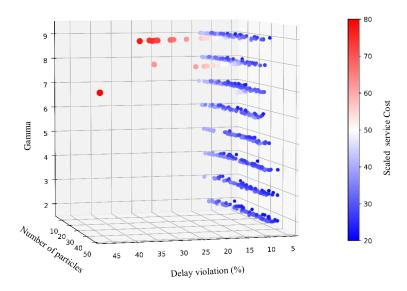


Figure 5. Impact of hyper-parameters gamma and number of particles on service delay, delay violation, and service cost

It is worth mentioning that amount of service delay and service cost are scaled to the range [20, 80], to better reveal the difference between colors and sizes of the points in Fig. 5. As Fig. 5 reveals, an increasing number of particles and decreasing  $\gamma$ , results in less service cost, service delay, and delay violation. We have set the number of particles and the value of gamma according to Fig. 5, as shown in Table 4.

### 5.2.2 Experiment 2

In the second experiment, we investigate the optimality of HPCDF compared to All-Cloud, Min-Cost, and Min-Viol. The result of this experiment is an average of 10 consecutive runs of the experiment. In this experiment, traffic is changed every 60 seconds, and we have set  $\tau$  equal to 120 seconds. Fig. 6 (a) reveals the normalized traffic from 12:00 PM to 2:00 PM.

Fig. 6 (b) shows the average service delay. The proposed method improves service cost by 66.02% in comparison to Min-Viol. In the rest of this paper, we have compared HPCDF with Min-Viol, as a reference. All-Cloud has the highest service cost; Because through this method, strict QoS level services are also deployed on cloud servers, which increases delay violation, and consequently, average service cost. On the other hand, HPCDF proves to be more stable in terms of service cost in comparison to other baselines. As can be inferred from the experiment, HPCDF is way better than binary PSO in terms of service cost.

Average service delay is depicted in Fig. 6 (c). All-Cloud has the highest service delay due to the deployment of strict QoS level services on cloud servers. HPCDF improves average service delay by 29.34% in comparison to Min-Viol. BPSO does not improve service delay significantly due to getting stuck in local minima issue. HPCDF has solved this issue with the help of the CRO algorithm to explore global and local regions by an appropriate proportion.

Fig. 6 (d) denotes the average delay violation. All-Cloud, as mentioned before, has the highest delay violation. As shown in Fig. 6 (d), Min-Cost is more unstable than other methods and has many variations in service delay and delay violation. Because it does not consider violation into account directly and only cares about improving service cost, where this improvement can occur in other parameters than delay violation. It is worth mentioning that HPCDF improves the average delay violation by 50.15%.

Fig. 6 (e) and Fig. 6 (f) show the number of deployed services on cloud and fog servers, respectively. It can be seen that HPCDF deploys more number of services on fog nodes than cloud servers, which causes service delay, service cost, and delay violation improvements. Due to the limited resources of fog nodes, it is not practical to deploy the whole services on fog nodes to minimize service delay, service cost, and delay violation.

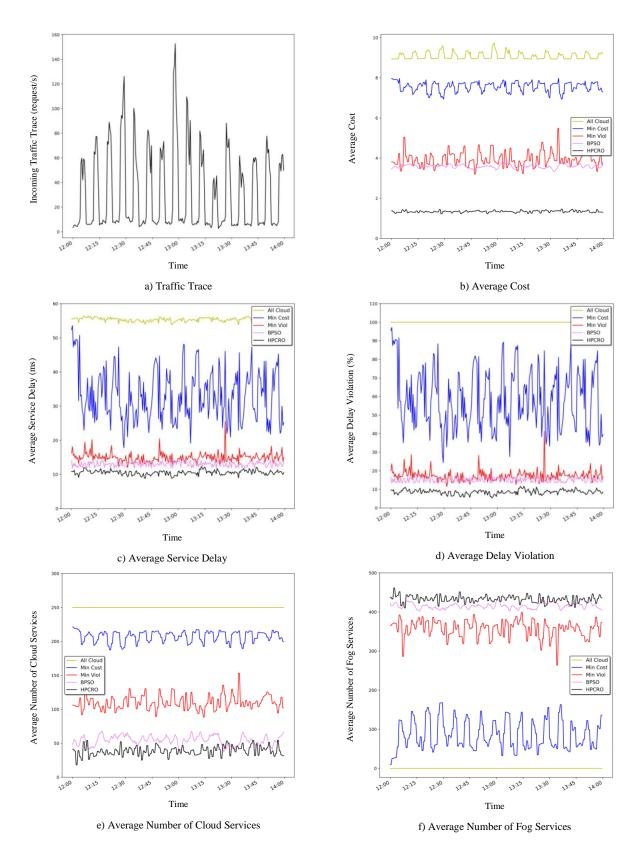


Figure 6. Simulation result of second experiment

#### 5.2.3 Experiment 3

In the third experiment, we study the effect of delay threshold on service delay, service cost, delay violation, and the number of deployed services on fog and cloud servers. The result of this experiment is also an average of 10 consecutive runs of the experiment. In this experiment, traffic is changed every 10 seconds, and we have set  $\tau$  equal to 10 seconds. Delay threshold changes from 1 millisecond to 100 milliseconds, and the results are depicted in Fig. 7.

As shown in Fig. 7 (a), using HPCDF, as the delay threshold increases, service cost decreases until the delay threshold equal to 11 milliseconds. For delay thresholds bigger than 11 milliseconds, service cost smoothly increases. For delay thresholds between 66 milliseconds and 76 milliseconds, service cost explosively increases and then becomes stable. As we know, the more delay threshold becomes, the more services are deployed on cloud servers, and hence, the service cost gets bigger. For delay thresholds bigger than 81 milliseconds, a fixed number of services are deployed on the fog and cloud servers because fog nodes also try to serve services because of the cost of utilization and delay. This is the reason service cost becomes stable for delay thresholds bigger than 81 milliseconds. Service cost for HPCDF increases later than Min-Viol, because of, cost of deploying services on fog nodes and low utilization of fog nodes, as mentioned before. In general, as the delay threshold increases, more services will be deployed on cloud servers, so the service cost increases.

As shown in Fig. 7 (b), service delay increases smoothly for delay thresholds lower than 66 milliseconds. For the delay threshold between 66 milliseconds and 81 milliseconds, service delay explosively increases because more services are deployed on cloud servers.

Fig. 7 (c) denotes the effect of delay threshold on delay violation. For delay thresholds lower than 11 milliseconds, delay violation decreases, and after that, get vanished. As the delay threshold increases, QoS level sensitivity decreases, and delay violation gets lower.

Fig. 7 (d) and Fig. 7 (e) show the effect of delay threshold on the number of services deployed on cloud and fog servers, respectively. As expected, the more delay threshold becomes, the lower QoS level sensitivity becomes, and more services are deployed on cloud servers rather than on fog nodes. As the number of services on cloud servers increases, because of increasing the delay violation, less number of services are deployed on fog nodes, and for delay thresholds above 81 milliseconds, a fixed number of services are deployed on fog nodes. This leads to serving services with enough resources and stability in the usage of fog and cloud resources.

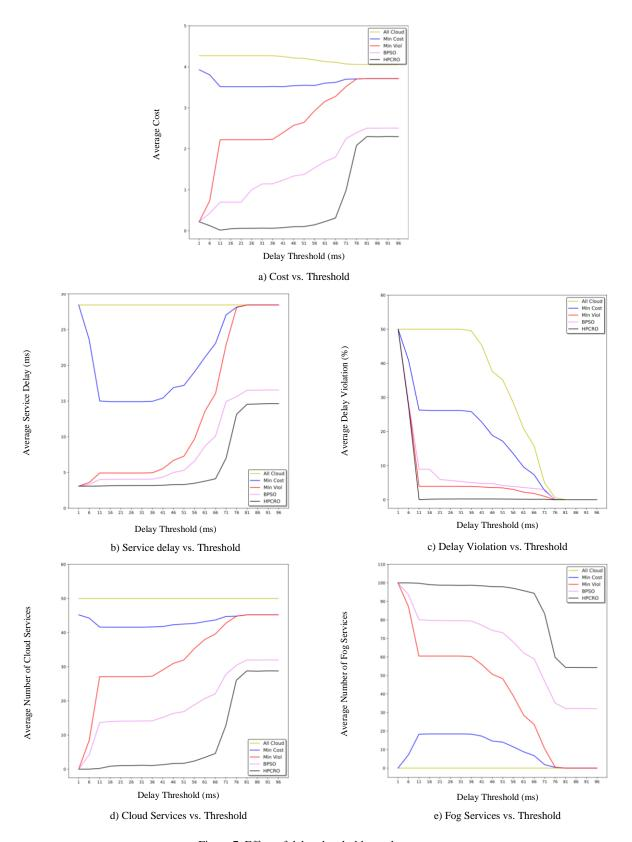


Figure 7. Effect of delay threshold on other parameters

#### 6 Discussion

The results of experiments indicate that hybrid binary PSO-CRO can achieve a more optimal solution than greedy approaches, but the proposed approach is slower than greedy ones. As can be seen in experiments, the proposed meta-heuristic approach achieves lower service, service delay, and delay violation than greedy strategies. It is evident from experiments that reducing reconfiguration interval decreases intended parameters slightly. One can estimate the reconfiguration interval using a learning algorithm to further reduce service delay and delay violation.

A limitation of HPCDF is its slowness. One way to address this issue is to improve the performance of hybrid binary PSO-CRO by enhancing the convergence speed of PSO and CRO algorithms for high dimensional search spaces, as discussed in [28-30].

Another drawback of the proposed algorithm is that the same set of hyper-parameters of the algorithm is used for incoming traffic. One can utilize a learning strategy to estimate a unique set of hyper-parameters for every incoming traffic in a specific moment, hence obtaining an algorithm that is more customized to the current incoming traffic.

#### 7 Conclusion

Fog computing is emerged as a geo-distributed computing paradigm to improve delay, bandwidth usage, energy consumption, and QoS for delay-sensitive applications. We have discussed how some of these parameters can be formulated as an optimization problem and proposed a hybrid meta-heuristic approach, named HBPCRO, to address the optimization problem. We have then proposed the results of our experiments on real-world data and analyzed the impact of different hyper-parameters on the proposed algorithm's output solution. HBPCRO achieved the least service delay, delay violation, and service cost, which guarantees a more reliable solution than greedy methods. We have shown that reducing reconfiguration interval decreases service delay and delay violation slightly, and increasing delay threshold, increases all intended parameters.

As future works, these two ideas seems interesting:

- One can modify the proposed algorithm to provision stateful services, which is involved with migrating states of CPU, Memory, Hard Disk, and Network configuration
- One can use flexible resources, such as Docker containers. With this idea, the algorithm would prefer to instantly change the required resources of a pre-deployed service rather than deploying more instances of that service. This idea significantly reduces the cost and delay of migrations.
- One can consider availability for each server and optimize the placement to find the most available and delay-improved placement. This helps the proposed method to become more realistic and industry acceptable.
- One can pre-schedule the services to make the proposed approach sort of online and real-time method. Precisely, predict, and schedule all of the more reasonable requests according to the resources' capacities. Then, store the predicted requests and corresponding placements in a database. When it comes to deploying in production, the placement associated with each request is retrieved and applied in the FSC.

#### 8 References

- [1] IDC: Analyze the future. "The Growth in Connected IoT Devices Is Expected to Generate 79.4ZB of Data in 2025, According to a New IDC Forecast," https://www.idc.com/getdoc.jsp?containerId=prUS45213219 (accessed Oct. 2019)
- [2] A. Yousefpour, C. Fung, T. Nguyen, K. Kadiyala, F. Jalali, A. Niakanlahiji, J. Kong, and J. P. Jue, "All One Needs to Know about Fog Computing and Related Edge Computing Paradigms: A Complete Survey," *Journal of Systems Architecture*, vol. 98, pp. 289-330, 2019.
- [3] Z. Zhu, P. Lu, J. J. P. C. Rodrigues, and Y. Wen, "Energy-efficient wideband cable access networks in future smart cities," *IEEE Communications Mag.*, vol. 51, no. 6, pp. 94–100, 2013.
- [4] H. Shah-Mansouri and V. W. S. Wong, "Hierarchical fog-cloud computing for IoT systems: A computation offloading game," *IEEE Internet Things Journal*, vol. 5, no. 4, pp. 3246–3257, 2018.
- [5] C. Mouradian, D. Naboulsi, S. Yangui, R. H. Glitho, M. J. Morrow, and P. A. Polakos, "A comprehensive survey on fog computing: State-of-the-art and research challenges," *IEEE Communications Surveys & Tutorials*, vol. 20, no. 1, pp. 416–464, 2018.
- [6] A. Yousefpour, A. Patil, G. Ishigaki, I. Kim, X. Wang, H. C. Cankaya, Q. Zhang, W. Xie, and J. P. Jue, "FOGPLAN: A Lightweight QoS-Aware Dynamic Fog Service Provisioning Framework," *IEEE Internet of Things Journal*, vol. 6, no. 3, pp. 5080-5096, 2019.
- [7] J. Yao and N. Ansari, "QoS-aware fog resource provisioning and mobile device power control in IoT networks," *IEEE Trans. on Network and Service Management*, vol. 16, no. 1, pp. 167–175, 2019.
- [8] J. Kennedy and R. Eberhart, "A discrete binary version of the particle swarm algorithm," in *IEEE International Conference on Systems*, *Man, and Cybernetics*, pp. 4104-4108, 1997.
- [9] A. Y. S. Lam and V. O. K. Li, "Chemical-Reaction-Inspired Metaheuristic for Optimization," *IEEE Trans. on Evolutionary Computation*, vol. 14, issue 3, pp. 381-399, 2010.
- [10] I. Lera, C. Guerrero, and C. Juiz, "Availability-Aware Service Placement Policy in Fog Computing Based on Graph Partitions," IEEE Internet of Things Journal, vol. 6, no. 2, pp. 3641-3651, 2019.

- [11] B. Donassolo, I. Fajjari, A. Legrand, and P. Mertikopoulos, "Fog Based Framework for IoT Service Provisioning," 16th IEEE Annual Consumer Communications & Networking Conference (CCNC), Las Vegas, NV, USA, pp. 1-6, 2019.
- [12] T. Huang, W. Lin, C. Xiong, R. Pan, and J. Huang, "An ant colony optimization-based multiobjective service replicas placement strategy for fog computing," *IEEE Transactions on Cybernetics*, pp. 1–14, 2020.
- [13] B. V. Natesha and R. Guddeti, "Adopting elitism-based Genetic Algorithm for minimizing multi-objective problems of IoT service placement in fog computing environment," *Journal of Network and Computer Applications*, Volume 178, 2021.
- [14] V. Jafari and M. H. Rezvani, "Joint optimization of energy consumption and time delay in IoT-fog-cloud computing environments using NSGA-II Metaheuristic algorithm," *Journal of Ambient Intelligence and Humanized Computing*, 2021.
- [15] H. Tran-Dang and D. Kim, "FRATO: Fog Resource Based Adaptive Task Offloading for Delay-Minimizing IoT Service Provisioning," *IEEE Transactions on Parallel and Distributed Systems*, Volume 32, 2021.
- [16] B. Wu, X. Lv, W. D. Shamsi, E. G. Dizicheh, "Optimal deploying IoT services on the fog computing: A metaheuristic-based multi-objective approach," *Journal of King Saud University*, 2022.
- [17] J. Kennedy and R. Eberhart, "Particle Swarm Optimization," IEEE International Conference on Neural Networks, pp. 1942-1948, 1995.
- [18] T. Nguyen, Z. Li, S. Zhang, and T. K. Truong, "A hybrid algorithm based on particle swarm and chemical reaction optimization," *Expert Systems with Applications*, Elsevier, vol. 41, issue 5, pp. 2134-2143, 2014.
- [19] I. Abd Latiff and M. O. Tokhi, "Fast convergence strategy for Particle Swarm Optimization using spread factor," *IEEE Congress on Evolutionary Computation*, Trondheim, pp. 2693-2700, 2009.
- [20] S. Mirjalili and A. Lewis, "S-shaped versus V-shaped transfer functions for binary particle swarm optimization," *Swarm Evol. Comput.*, vol. 9, pp. 1–14, 2013.
- [21] Z. Li, Y. Li, T. Yuan, S. Chen, and S. Jiang, "Chemical reaction optimization for virtual machine placement in cloud computing," *Applied Intelligence*, vol 49, no. 1, pp. 220–232, 2019.
- [22] K. Ha, P. Pillai, G. Lewis, S. Simanta, S. Clinch, N. Davies, and M. Satyanarayanan, "The impact of mobile multimedia applications on data center consolidation," *IEEE International Conference on Cloud Engineering (IC2E)*, pp. 166–176, 2013.
- [23] O. Skarlat, M Nardelli, S. Schulte, M. Borkowski, P. Leitner, "Optimized IoT service placement in the fog," *Journal of Service Oriented Computing and Applications (SOCA)*, Springer, pp. 427–443, 2017.
- [24] C. C. Byers, "Architectural imperatives for fog computing: Use cases, requirements, and architectural techniques for fog-enabled iot networks," *IEEE Communications Magazine*, vol. 55, no. 8, pp. 14–20, 2017.
- [25] A. Yousefpour, G. Ishigaki, R. Gour, and J. P. Jue, "On reducing iot service delay via fog offloading," *IEEE Internet of Things Journal*, vol. 5, pp. 998–1010, 2018.
- [26] K. Kaur, T. Dhand, N. Kumar, and S. Zeadally, "Container-as-a-service at the edge: Trade-off between energy efficiency and service availability at fog nano data centers," *IEEE Wireless Communications*, vol. 24, no. 3, pp. 48–56, 2017.
- [27] WIDE MAWI Working Group, "Wide mawi working group traffic archive," http://mawi.wide.ad.jp (accessed Aug. 2019)
- [28] J. J. Jamian, M. N. Abdullah, H. Mokhlis, M. W. Mustafa, and A. H. A. Bakar, "Global particle swarm optimization for high dimension numerical functions analysis," *Journal of Applied Mathematics*, vol. 2014, 2014.
- [29] G. Xu, Q. Cui, X. Shi, H. Ge, Z. H. Zhan, H. P. Lee, Y. Liang, R. Tai, and C. Wu, "Particle swarm optimization based on dimensional learning strategy," *Elsevier, Swarm and Evolutionary Computation*, vol. 45, pp. 33-51, 2019.
- [30] R. Ngambusabongsopa, Z. Li, and E. Eldesouky, "A Hybrid Mutation Chemical Reaction Optimization Algorithm for Global Numerical Optimization," *Mathemiatical Problems in Engineering*, vol. 2015, 2015.



**Soroush Hashemifar** received his B.Sc. Degree in computer engineering from Razi University of Kermanshah, in 2020. He is now studying software engineering as a M.Sc. student at Iran University of Science and Technology. His research interests include Deep Learning, Computer Vision, and Cloud Computing.



Amir Rajabzadeh received a B.S. degree in telecommunication engineering from Tehran University, Iran, in 1990 and M.S. and Ph.D. degrees in computer engineering from Sharif University of Technology, Iran, in 1999 and 2005, respectively. He was a visiting researcher in the Embedded Systems Laboratory, University of Leicester, UK in summer 2005. He also was a visiting professor in the Computer Architecture Research Group (CARG) at the University of Ottawa, Canada from 2012 for 2 years. He has been working as an assistant professor of Computer Engineering at Razi University, Kermanshah, Iran since 2005. He was the Head of the Computer Engineering Department (2005–2008) and the Education and Research Director of the Engineering Faculty (2008-2010) at Razi University. He is Dean of

innovation science and technology faculty since 2018. He has authored 13 journal papers and other 35 refereed publications. His main areas of interests are computer architecture, IoT, and fault-tolerant systems design. Dr. Rajabzadeh has earned one world, six international, and five national awards in robotic competition, and one national award in mobile computing.