Localization properties in disordered quantum many-body dynamics under continuous measurement

Kazuki Yamamoto^{1,2,*} and Ryusuke Hamazaki³

¹Department of Physics, Tokyo Institute of Technology, Meguro, Tokyo 152-8551, Japan

²Department of Physics, Kyoto University, Kyoto 606-8502, Japan

³Nonequilibrium Quantum Statistical Mechanics RIKEN Hakubi Research Team,
RIKEN Cluster for Pioneering Research (CPR), RIKEN iTHEMS, Wako, Saitama 351-0198, Japan

(Dated: May 29, 2023)

We study localization properties of continuously monitored dynamics and associated measurement-induced phase transitions in disordered quantum many-body systems on the basis of the quantum trajectory approach. By calculating the fidelity between random quantum trajectories, we demonstrate that the disorder and the measurement can lead to dynamical properties distinct from each other, although both have a power to suppress the entanglement spreading. In particular, in the large-disorder regime with weak measurement, we elucidate that the fidelity exhibits an anomalous power-law decay before saturating to the steady-state value. Furthermore, we propose a general method to access physical quantities for quantum trajectories in continuously monitored dynamics without resorting to postselection. It is demonstrated that this scheme drastically reduces the cost of experiments. Our results can be tested in ultracold atoms subject to continuous measurement and open the avenue to study dynamical properties of localization, which cannot be understood from the stationary properties of the entanglement entropy.

Introduction.—Localization is an exotic phenomenon where a quantum state fails to spread over the entire Hilbert space. One notable mechanism of localization is the disorder, which prohibits the system from undergoing chaotic dynamics. For example, arbitrary weak disorder in noninteracting 1D or 2D systems leads to Anderson localization [1, 2], and many-body localization (MBL) transitions occur when the disorder strength exceeds a critical value in interacting systems [3–17]. Recently, MBL has broadened its research arena to open quantum systems [18–25], where it has been demonstrated that unique nonequilibrium phenomena emerge, such as anomalous logarithmic growth of the von Neumann entropy with the scaling collapse normalized by the dissipation rate [18].

Measurement is yet another mechanism that has recently attracted great interest to localize a quantum state in nonunitary quantum circuits [26–52] and continuously monitored systems [53–66]. Remarkably, novel quantum phenomena that have no counterpart in a closed system have been observed: A notable example is the measurement-induced phase transitions (MIPTs) [26–29, 67, 68], which are typically characterized by phase transitions from a volume law to an area law in the entanglement scaling of the stationary state. Interestingly, a continuously monitored MBL system can be conveyed to the area-law entanglement phase with an infinitesimal measurement strength [69–73]. However, while both the disorder and the measurement localize the wave function and suppress the entanglement spreading, it is still not clear whether they exhibit the same localization properties [74].

In this Letter, we demonstrate that *dynamical* properties of localization induced by the disorder and the measurement are distinct from each other in disordered quantum manybody systems under continuous monitoring. We first elucidate the whole entanglement phase diagram and associated MIPTs with respect to the disorder and the measurement strength.

Then, by analyzing the fidelity between random quantum trajectories, we find that two dynamically distinct regimes in the area-law phase appear: The disorder-dominant measurement-induced area-law (DMAL) regime and the measurement-dominant measurement-induced area-law (MMAL) regime (see Fig. 1). We show that the DMAL regime is characterized by an anomalous power-law decay of the fidelity. This distinction is further supported by the long-time dynamics of autocorrelation functions that relax to a disorder-independent value in the MMAL regime, while the DMAL regime exhibits slow dynamics reflecting the initial-state information.

Furthermore, to verify our result in an experimentally accessible way, we propose a general method to obtain physical quantities in the continuously monitored dynamics without postselection. We elucidate that, once jump processes are observed for a single trajectory, we can reproduce the dynamics by repeating the processes of Hamiltonian evolutions and ap-

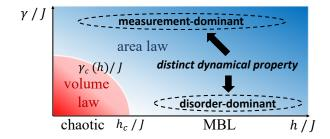


FIG. 1. Entanglement phase diagram with respect to the measurement rate γ/J and the disorder strength h/J in the steady state of the continuously monitored dynamics. Chaotic and MBL phases are separated at the critical disorder strength h_c/J for $\gamma=0$, and MIPTs at the critical measurement rate $\gamma_c(h)/J$ only occur for $h< h_c$. Though two regimes surrounded by dashed black lines show the arealaw entanglement, their dynamical properties of localization are distinct from each other, leading to the MMAL and the DMAL regimes.

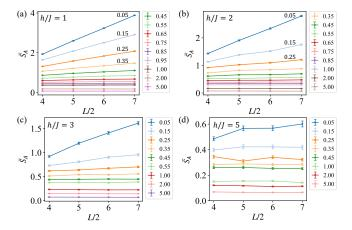


FIG. 2. Half-chain entanglement entropy \bar{S}_A ($A=\{j|1\leq j\leq L/2\}$) in the steady state with respect to L/2 for (a) h/J=1, (b) h/J=2, (c) h/J=3, and (d) h/J=5. The legend shows γ/J . The entanglement exhibits MIPTs for $h< h_c$, while it immediately undergoes area-law transitions for $h>h_c$. Steady state is reached at $\gamma t=1000$ in (a), (b), and (c), and $\gamma t=2000$ in (d) with the average over 300×100 realizations. Hereafter, we use the notation " $n\times m$ realizations" to represent that m-trajectory samplings are performed for each of n-disorder samplings.

propriate unitary operations in a closed quantum system. This scheme significantly reduces the experimental cost compared to the postselection of the continuously monitored dynamics.

Measurement-induced phase transitions.—We consider disordered interacting hard-core bosons on a one-dimensional lattice subject to open boundary conditions:

$$H = \sum_{j=1}^{L-1} \frac{J}{2} (b_{j+1}^{\dagger} b_j + b_{j+1} b_j^{\dagger}) + \sum_{j=1}^{L-1} V n_{j+1} n_j + \sum_{j=1}^{L} h_j n_j.$$
(1)

Here, b_j (b_j^{\dagger}) is the bosonic annihilation (creation) operator satisfying the hard-core constraint $b_j^2=0$, $n_j=b_j^{\dagger}b_j$ is the particle number operator, and disorder h_j is randomly chosen from the uniform distribution $h_j \in [-h,h]$. Throughout this Letter, we set V=J. Since our aim is to study the measurement-induced trajectory dynamics in open quantum systems, we employ the stochastic Schrödinger equation obeying the marked point process [58, 75], which is given in the time interval [t,t+dt] by

$$d|\psi(t)\rangle = \left(-iH_{\text{eff}} + \frac{\gamma}{2} \sum_{j=1}^{L} \langle L_j^{\dagger} L_j \rangle\right) |\psi(t)\rangle dt + \sum_{j=1}^{L} \left(\frac{L_j |\psi(t)\rangle}{\sqrt{\langle L_j^{\dagger} L_j \rangle}} - |\psi(t)\rangle\right) dW_j.$$
 (2)

Here, $\langle \cdots \rangle$ denotes an expectation value with respect to the quantum state $|\psi(t)\rangle,$ and $H_{\rm eff}=H-\frac{i\gamma}{2}\sum_j L_j^\dagger L_j$ is the non-Hermitian Hamiltonian with the jump operator $L_j=n_j,$

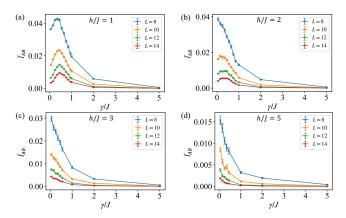


FIG. 3. Mutual information \bar{I}_{AB} $(A=\{1\},B=\{L/2+1\})$ with respect to γ/J in the steady state for (a) h/J=1, (b) h/J=2, (c) h/J=3, and (d) h/J=5. Critical points of MIPTs are evaluated from the peak of \bar{I}_{AB} . Steady state is reached at $\gamma t=1000$ in (a), (b), and (c), and $\gamma t=2000$ in (d) with the average over 300×100 realizations.

which describes continuous measurements of the local particle number. We note that a discrete random variable dW_j satisfies $dW_jdW_k=\delta_{jk}dW_j$ and $E[dW_j]=\gamma\langle L_j^\dagger L_j\rangle dt,$ where $E[\cdot]$ represents an ensemble average over the stochastic process. Importantly, as the total particle number is a conserved quantity, the nonunitary dynamics under $H_{\rm eff}$ is replaced by the unitary evolution under H upon the normalization of the state $|\psi(t)\rangle$ [58]. In the following, we calculate the exact time evolution assuming that the initial state $|\psi_0\rangle$ is prepared in the Néel state $|1010\cdots\rangle$ at half filling.

Under the quantum trajectory dynamics, the entanglement is built due to the Hamiltonian evolution, while it is erased by the measurement. To obtain entanglement properties and associated MIPTs in the steady state, we start by calculating the von-Neumann entropy for a subsystem A, which is defined by

$$S_A = -\text{Tr}_A[\rho_A \ln \rho_A]. \tag{3}$$

Here, $\rho = |\psi\rangle\langle\psi|$ is the density matrix of the system, and the reduced density matrix ρ for a subsystem A is obtained by tracing out over the complement A^c as $\rho_A = \operatorname{Tr}_{A^c} \rho$. Figure 2 shows the half-chain entanglement entropy \bar{S}_A in the steady state with respect to subsystem sizes. Here, $\bar{X} = E_{\mathrm{dis}}[E[X]]$ with $E_{\rm dis}$ denoting the disorder average. We note that the entanglement entropy shows sufficient convergence with respect to time, and all physical quantities in the steady state obtained in this paper converge with respect to time, trajectory realizations, and disorder realizations with sufficient accuracy. From Figs. 2(a), (b), and (c), we see that the entanglement exhibits volume-law to area-law MIPTs as the measurement strength is increased in the chaotic phase with weak disorder. On the other hand, in the MBL phase with strong disorder, which is expected to emerge above the critical value $h_c/J \simeq 3.6$ [5, 7, 76], it has been discussed that any finite measurements force the system to undergo area-law entanglement transitions

[69]. We indeed see that the results in Fig. 2(d) show the arealaw entanglement scaling qualitatively well. We note that, in Ref. [69], area-law transitions of entanglement entropy were obtained only in the deep MBL phase, which is far above the critical point given by h_c .

To further quantify MIPTs, we calculate the bipartite mutual information I_{AB} between two subregions A and B given by

$$I_{AB} = S_A + S_B - S_{A \cup B}. \tag{4}$$

Previous studies have found that the mutual information (4) exhibits a peak at the critical point of MIPTs with respect to the measurement rate [29]. Figure 3 shows the mutual information in the steady state. We note that the choice of the distance between A and B does not affect the qualitative argument if they are located at a distance of the order of L; here, we take $A=\{1\}$ and $B=\{L/2+1\}$. As clearly seen from Figs. 3(a) to (d), the peak of \bar{I}_{AB} gradually shifts towards lower γ/J as the disorder strength h/J is increased, and in the MBL phase, the critical value of MIPTs $\gamma_c(h)/J$ becomes zero irrespective of the disorder strength. From these results, we have elucidated the phase diagram shown in Fig. 1 (see Supplemental Material [77] for the quantitative diagram). We note that previous works on MIPTs in MBL systems have not obtained the entire phase diagram in Fig. 1 [69–73].

Dynamical properties of localization.— Although the stationary state displays the area-law entanglement in the greater part of the phase diagram, it is not clear whether the regime near the unitary MBL phase (DMAL regime) and the one far from the unitary phase (MMAL regime) dynamically show the same property (see Fig. 1). In order to clarify this problem, we analyze the fidelity that describes the overlap between independent random quantum trajectories $|\psi(t)\rangle$ and $|\psi'(t)\rangle$ for each disorder given by

$$F(t) = |\langle \psi(t) | \psi'(t) \rangle|, \tag{5}$$

and study its average over disorder and trajectories [78]. We note that, as the (normalized) states $|\psi(t)\rangle$ and $|\psi'(t)\rangle$ in Eq. (5) are prepared for the same disorder distribution, the fidelity stays at F(t)=1 for $\gamma=0$ if the dynamics starts from an identical initial state. Remarkably, we find that the fidelity in the DMAL regime $\bar{F}_{\mathrm{MBL}}(t)$ reveals an anomalous power-law behavior for times $\gamma t\gg 1$ before saturating to the steady-state value as

$$\bar{F}_{\mathrm{MBL}}(t) \propto \left(\frac{1}{\gamma t}\right)^{\alpha}.$$
 (6)

In Fig. 4, we have calculated the dynamics of the fidelity in the DMAL regime, where we have set h/J=10 and $\gamma/J=0.05$. We have obtained the exponent α from the power-law fitting of the data (taken in the time interval $200 \le \gamma t \le 2000$) as $\alpha=0.55, 0.74, 0.93, 1.07~(\pm 0.01)$ for L=8, 10, 12, 14, respectively. As shown in Fig. S5 in the Supplemental Material, the exponent α seems to be proportional to L for small

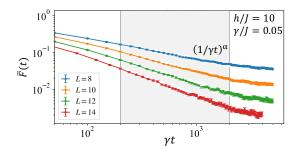


FIG. 4. Log-log plot of the dynamics of the fidelity $\bar{F}(t)$ with respect to γt in the DMAL regime. Shaded region, which is a guide to the eye, shows the power-law behavior of the fidelity. The parameters are set to h/J=10 and $\gamma/J=0.05$, and the disorder average is taken over 300 realizations. For each fixed disorder, we take 50 pairs of trajectories with respect to $|\psi(t)\rangle$ and $|\psi'(t)\rangle$.

system sizes. On the other hand, as we depart from the DMAL regime, the numerical results demonstrate that this power-law dependence of the fidelity is smeared and finally vanishes in the MMAL regime [77]. This is because the time that the power-law decay should end becomes shorter than the typical timescale of the system such as 1/J.

Thus, we demonstrate that, though both the disorder and the measurement localize the wave function in the steady state, the speed of relaxation dynamics in the DMAL regime is slow enough to exhibit the power-law behavior of the fidelity. We also find that the overlap between random quantum trajectories in the steady state is suppressed by the disorder and the measurement, while the fidelity is made to be zero in the limit $L \to \infty$ in the entire phase diagram [77]. These results conclude that the dynamical property in the DMAL regime is distinct from that in the MMAL regime.

We note that Eq. (6) is reminiscent of the logarithmic growth of the von Neumann entropy in the MBL system following the Lindblad master equation [18]. In Ref. [18], it is pointed out that the von Neumann entropy of the whole system $S_{\mathrm{MBL}}^{\mathrm{Lind}}(t)$ exhibits the logarithmic growth for times $\gamma t \gg 1$ before saturation as $E_{\rm dis}[S_{\rm MBL}^{\rm Lind}(t)] \propto \beta \log(\gamma t)$. As the density matrix in the Lindblad equation $\rho_{\text{Lind}}(t)$ is related to that in the trajectory dynamics $\rho(t)$ as $\rho_{\text{Lind}}(t) = E[\rho(t)]$, we find that the trajectory average of the squared fidelity in Eq. (5) is given by $E[F(t)^2] = \text{Tr}[\rho_{\text{Lind}}(t)^2]$. Assuming that the second Rényi entropy $S_2(t) = -\log \text{Tr}[\rho(t)^2]$ behaves similarly as the von Neumann entropy, we obtain $E_{\text{dis}}[\log E[F_{\text{MBL}}(t)^2]] = -E_{\text{dis}}[S_{2\text{MBL}}^{\text{Lind}}(t)] \propto \log(1/\gamma t)^{\beta}.$ If $E_{\rm dis}$ commutes with log and the squared fidelity displays similar behavior as the fidelity, we arrive at Eq. (6). We note that $\beta \propto L\sqrt{J/h}$ is reported in Ref. [18], and this value is consistent with the fitting data of the exponent α in Eq. (6), which seems to increase as we increase the system size L. However, we stress that $E[F_{MBL}(t)]$ cannot exactly reduce to the quantity calculated from the averaged dynamics of $\rho_{\text{Lind}}(t)$.

Furthermore, we study the dynamics of the following auto-

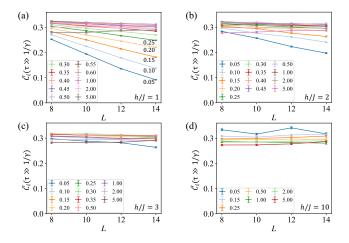


FIG. 5. System-size dependence of the autocorrelation function $\bar{C}_i(\tau)$ (i=L/2+1) in the long-time regime $\tau\gg 1/\gamma$, which takes a disorder-independent value in the MMAL regime and shows slow relaxation reflecting the initial-state information in the DMAL regime. The legend shows γ/J . The starting point of the autocorrelation is taken at $\gamma t=667$ in (a), (b), and (c), and $\gamma t=2000$ in (d). We set $\gamma \tau=333$ in (a), (b), and (c), and $\gamma \tau=1000$ in (d), and take an average over 300×100 realizations for (a) h/J=1, (b) h/J=2, and (c) h/J=3, and 300×50 realizations for (d) h/J=10.

correlation function:

$$C_i(\tau) = \left| \lim_{t \to \infty} \langle \psi(t+\tau) | n_i | \psi^{n_i}(t+\tau) \rangle \right|, \tag{7}$$

where $|\psi^{n_i}(t+\tau)\rangle$ stands for a quantum state that gives the same realization of quantum jump processes as $|\psi(t+\tau)\rangle$, while the particle number operator n_i is inserted into the dynamics at some time t [77]. Here, we note that the normalization condition of $|\psi^{n_i}(t+\tau)\rangle$ is given by $||\psi^{n_i}(t+\tau)\rangle|| =$ $||n_i|\psi(t)\rangle||$. The autocorrelation function (7) describes how the particle number operator overlaps with itself under the dynamics from the steady state. Figure 5 shows the autocorrelation function in the long-time regime for the weak disorder case [Figs. 5(a), (b), and (c)] and the strong disorder case [Fig. 5(d)]. Importantly, we find a characteristic phenomenon that the long-time autocorrelation takes the disorderindependent value around $\bar{C}_i(\tau \gg 1/\gamma) \simeq 0.3$ in the MMAL regime for the large measurement rate γ/J . On the other hand, as shown in Fig. 5(d), we see that the autocorrelation function in the DMAL regime with weak measurement shows a slow relaxation reflecting the information about the initial Néel state (see the plot for $\gamma/J=0.05$). Here, we note that, as we take the site i in $C_i(\tau)$ to be i = L/2 + 1, the dynamics from t = 0 starts from an up spin for L = 8, 12, and from a down spin for L = 10, 14. The difference between the relaxation dynamics means that the initial-state information in the dynamical overlap of the particle number operator is smeared faster in the MMAL regime, where the localization effect caused by the measurement exceeds the one caused by the disorder. Since the dynamics in the DMAL regime is slow enough as shown in the power-law

decay of the fidelity in Eq. (6), the slow relaxation of the autocorrelation function agrees with it. In addition, in the volume-law phase [see Figs. 5(a), (b), and (c)], we find that $\bar{C}_i(\tau \gg 1/\gamma)$ seems to become zero in the limit $L \to \infty$. Since the eigenstate thermalization hypothesis [79] guarantees $E_{\rm dis}[C_i(\tau\to\infty)]\to 0.25$ under the unitary dynamics with $\gamma=0$ in the chaotic phase, it is surprising that any finite measurement immediately changes the value of $\bar{C}_i(\tau \gg 1/\gamma)$ to zero. To analyze the phenomena in detail, we have further calculated $C_i'(\tau) = |\lim_{t\to\infty} \langle \psi(t+\tau)|\psi^{n_i}(t+\tau)\rangle|$ and found that the behavior of $\bar{C}'_i(\tau \gg 1/\gamma)$ is qualitatively similar to that of $C_i(\tau \gg 1/\gamma)$ (see Supplemental Material [77] for detailed results). Thus, we conclude that the behavior shown in Fig. 5 stems from that of the overlap between the trajectories $|\psi^{n_i}(t+\tau)\rangle$ and $|\psi(t+\tau)\rangle$, though the detailed analysis is left for future work.

Accessing physical quantities without postselection.—Generally, to experimentally realize the trajectory dynamics, we need to postselect special measurement outcomes so as to collect the trajectories that reproduce the same jump processes (see below). However, under continuously monitored dynamics, such experiments require an extremely large number of trials including the factor $(1/(\gamma L \Delta t))^N \times L^N$ for a single quantum trajectory, where $\gamma L \Delta t =: \epsilon \ll 1$ represents the accuracy of reproducing the same jump timing and N is the number of quantum jumps. To eliminate this factor, we focus on the fact that $\sum_i L_i^\dagger L_i = \sum_i n_i$ is a conserved quantity under the measurement $L_i = n_i$ and propose a general way to realize the trajectory dynamics without postselection [67, 80–86] (see Supplemental Material [77] for details).

The stochastic dynamics (2) is constructed from the unitary time evolution described by the Hermitian Hamiltonian (1) and the measurement process given by the particle number operator $L_i=n_i$. Then, the evolved state for a single quantum trajectory is written as $|\psi(t)\rangle \propto e^{-iH(t-t_N)}n_{i_N}e^{-iH(t_N-t_{N-1})}n_{i_{N-1}}\cdots e^{-iHt_1}|\psi_0\rangle$, where $\{t_j,i_j\}$ $(j=1,\cdots,N)$ is a set of the time and the site of quantum jump processes. Importantly, by using this fact and that the particle number operator is given by $n_i=\sigma_i^z/2+1/2$, where σ_i^z is the Pauli matrix, we can decompose the physical quantities into a set of terms including a finite number of σ_i^z operators as follows. For example, the fidelity (5) is constructed from terms such as

$$\langle \psi_0 | e^{iHt_1} \sigma_{i_1}^z e^{iH(t_2 - t_1)} \cdots e^{-iH(t_2' - t_1')} \sigma_{i_1'}^z e^{-iHt_1'} | \psi_0 \rangle$$
, (8)

where $\{t'_j,i'_j\}$ $(j=1,\cdots,N')$ is a set of jump processes corresponding to $|\psi'(t)\rangle$ and at most N+N' number of σ^z_i operators appear. Then, once the jump processes $\{t_j,i_j\}$ and $\{t'_j,i'_j\}$ are obtained, we can reproduce the expectation value (8) by evolving the state under the Hermitian Hamiltonian H and applying a σ^z unitary operation in a closed system. We note that, as the Rényi entropy has been experimentally observed by using the swap operation [87–90], the above method is readily applicable to obtain the entanglement entropy that determines MIPTs. Thus, we can obtain the physical quantities discussed in this Letter without postselection [67, 80–86]

and can significantly reduce the cost stemming from the factor $(1/\epsilon)^N \times L^N$.

Conclusion.— We have elucidated that dynamical properties of localization induced by the measurement and the disorder are distinct from each other. In particular, in the largedisorder regime with weak measurement, the dynamics of the fidelity is highlighted by the anomalous power-law decay. Our results are readily observed in ultracold atoms, by first combining the off-resonant probe light and the quantum-gas microscopy to realize the continuously monitored dynamics [91], and then applying our postselection-free probe method without dissipation. It should be noted that there has been a heuristic argument regarding the existence of the MBL phase in the thermodynamic limit [76]. However, we emphasize that mesoscopic systems such as ultracold atoms in an optical lattice have experimentally demonstrated the existence of chaotic-MBL transitions [17]. Thus, our results are still relevant to experiments regardless of the existence of the MBL phase in the thermodynamic limit. Regarding the finite-size effect, although our calculation is restricted to small system sizes due to numerical limitation, it is important to study the precise system-size dependence of the power-law exponent of the fidelity. Though it is numerically difficult to find critical points in the dynamics of autocorrelation functions, it deserves to study how MIPTs of entanglement are related to them. Moreover, as a similar phase diagram has been obtained in MBL of Liouvillian eigenstates [23], it is of interest to investigate its relation to MIPTs. Last but not least, since localization properties of monitored free fermions that exhibit Anderson localization have been recently studied [74, 92, 93], it is also interesting how dynamical properties in monitored MBL systems are related to those in monitored Anderson localized systems.

We are grateful to Norio Kawakami for encouraging our research. K.Y. also thanks Masaya Nakagawa for fruitful discussions. The numerical calculations were partly carried out with the help of QuSpin [94]. K.Y. was supported by WISE Program, MEXT and JSPS KAKENHI Grant-in-Aid for JSPS fellows Grant No. JP20J21318. We also thank MACS program in Kyoto University for stimulating our collaborations.

- * yamamoto@phys.titech.ac.jp
- P. W. Anderson, Absence of diffusion in certain random lattices, Phys. Rev. 109, 1492 (1958).
- [2] E. Abrahams, P. W. Anderson, D. C. Licciardello, and T. V. Ramakrishnan, Scaling Theory of Localization: Absence of Quantum Diffusion in Two Dimensions, Phys. Rev. Lett. 42, 673 (1979).
- [3] D. M. Basko, I. L. Aleiner, and B. L. Altshuler, Metal-insulator transition in a weakly interacting many-electron system with localized single-particle states, Ann. Phys. 321, 1126 (2006).
- [4] M. Žnidarič, T. Prosen, and P. Prelovšek, Many-body localization in the Heisenberg XXZ magnet in a random field, Phys. Rev. B 77, 064426 (2008).
- [5] A. Pal and D. A. Huse, Many-body localization phase transi-

- tion, Phys. Rev. B 82, 174411 (2010).
- [6] J. H. Bardarson, F. Pollmann, and J. E. Moore, Unbounded Growth of Entanglement in Models of Many-Body Localization, Phys. Rev. Lett. 109, 017202 (2012).
- [7] D. J. Luitz, N. Laflorencie, and F. Alet, Many-body localization edge in the random-field Heisenberg chain, Phys. Rev. B 91, 081103(R) (2015).
- [8] M. Serbyn, Z. Papić, and D. A. Abanin, Criterion for manybody localization-delocalization phase transition, Phys. Rev. X 5, 041047 (2015).
- [9] J. Z. Imbrie, Diagonalization and Many-Body Localization for a Disordered Quantum Spin Chain, Phys. Rev. Lett. 117, 027201 (2016).
- [10] J. Z. Imbrie, On many-body localization for quantum spin chains, J. Stat. Phys. 163, 998 (2016).
- [11] S. D. Geraedts, R. Nandkishore, and N. Regnault, Many-body localization and thermalization: Insights from the entanglement spectrum, Phys. Rev. B 93, 174202 (2016).
- [12] D. J. Luitz and Y. B. Lev, The ergodic side of the many-body localization transition, Ann. Phys. 529, 1600350 (2017).
- [13] R. Nandkishore and D. A. Huse, Many-body localization and thermalization in quantum statistical mechanics, Annu. Rev. Condens. Matter Phys. 6, 15 (2015).
- [14] E. Altman and R. Vosk, Universal dynamics and renormalization in many-body-localized systems, Annu. Rev. Condens. Matter Phys. 6, 383 (2015).
- [15] D. A. Abanin, E. Altman, I. Bloch, and M. Serbyn, Colloquium: Many-body localization, thermalization, and entanglement, Rev. Mod. Phys. 91, 021001 (2019).
- [16] J. Smith, A. Lee, P. Richerme, B. Neyenhuis, P. W. Hess, P. Hauke, M. Heyl, D. A. Huse, and C. Monroe, Many-body localization in a quantum simulator with programmable random disorder, Nat. Phys. 12, 907 (2016).
- [17] J.-y. Choi, S. Hild, J. Zeiher, P. Schauß, A. Rubio-Abadal, T. Yefsah, V. Khemani, D. A. Huse, I. Bloch, and C. Gross, Exploring the many-body localization transition in two dimensions, Science 352, 1547 (2016).
- [18] E. Levi, M. Heyl, I. Lesanovsky, and J. P. Garrahan, Robustness of Many-Body Localization in the Presence of Dissipation, Phys. Rev. Lett. 116, 237203 (2016).
- [19] M. H. Fischer, M. Maksymenko, and E. Altman, Dynamics of a Many-Body-Localized System Coupled to a Bath, Phys. Rev. Lett. 116, 160401 (2016).
- [20] M. V. Medvedyeva, T. Prosen, and M. Žnidarič, Influence of dephasing on many-body localization, Phys. Rev. B 93, 094205 (2016).
- [21] H. P. Lüschen, P. Bordia, S. S. Hodgman, M. Schreiber, S. Sarkar, A. J. Daley, M. H. Fischer, E. Altman, I. Bloch, and U. Schneider, Signatures of many-body localization in a controlled open quantum system, Phys. Rev. X 7, 011034 (2017).
- [22] R. Hamazaki, K. Kawabata, and M. Ueda, Non-Hermitian Many-Body Localization, Phys. Rev. Lett. 123, 090603 (2019).
- [23] R. Hamazaki, M. Nakagawa, T. Haga, and M. Ueda, Lindbladian many-body localization, arXiv:2206.02984.
- [24] E. P. van Nieuwenburg, J. Y. Malo, A. J. Daley, and M. H. Fischer, Dynamics of many-body localization in the presence of particle loss, Quantum Sci. Technol. 3, 01LT02 (2017).
- [25] J. Ren, Q. Li, W. Li, Z. Cai, and X. Wang, Noise-Driven Universal Dynamics towards an Infinite Temperature State, Phys. Rev. Lett. 124, 130602 (2020).
- [26] Y. Li, X. Chen, and M. P. A. Fisher, Quantum Zeno effect and the many-body entanglement transition, Phys. Rev. B 98, 205136 (2018).
- [27] A. Chan, R. M. Nandkishore, M. Pretko, and G. Smith, Unitary-

- projective entanglement dynamics, Phys. Rev. B **99**, 224307 (2019).
- [28] B. Skinner, J. Ruhman, and A. Nahum, Measurement-Induced Phase Transitions in the Dynamics of Entanglement, Phys. Rev. X 9, 031009 (2019).
- [29] Y. Li, X. Chen, and M. P. A. Fisher, Measurement-driven entanglement transition in hybrid quantum circuits, Phys. Rev. B 100, 134306 (2019).
- [30] C.-M. Jian, Y.-Z. You, R. Vasseur, and A. W. W. Ludwig, Measurement-induced criticality in random quantum circuits, Phys. Rev. B 101, 104302 (2020).
- [31] M. P. Fisher, V. Khemani, A. Nahum, and S. Vijay, Random quantum circuits, Annu. Rev. Condens. Matter Phys. 14, 335 (2023).
- [32] Q. Tang and W. Zhu, Measurement-induced phase transition: A case study in the nonintegrable model by density-matrix renormalization group calculations, Phys. Rev. Research 2, 013022 (2020).
- [33] S. Choi, Y. Bao, X.-L. Qi, and E. Altman, Quantum Error Correction in Scrambling Dynamics and Measurement-Induced Phase Transition, Phys. Rev. Lett. 125, 030505 (2020).
- [34] Y. Bao, S. Choi, and E. Altman, Theory of the phase transition in random unitary circuits with measurements, Phys. Rev. B 101, 104301 (2020).
- [35] M. J. Gullans and D. A. Huse, Dynamical Purification Phase Transition Induced by Quantum Measurements, Phys. Rev. X 10, 041020 (2020).
- [36] M. J. Gullans and D. A. Huse, Scalable probes of measurementinduced criticality, Phys. Rev. Lett. 125, 070606 (2020).
- [37] S. Vijay, Measurement-driven phase transition within a volumelaw entangled phase, arXiv:2005.03052.
- [38] M. Szyniszewski, A. Romito, and H. Schomerus, Entanglement transition from variable-strength weak measurements, Phys. Rev. B 100, 064204 (2019).
- [39] X. Turkeshi, R. Fazio, and M. Dalmonte, Measurement-induced criticality in (2+1)-dimensional hybrid quantum circuits, Phys. Rev. B 102, 014315 (2020).
- [40] A. Zabalo, M. J. Gullans, J. H. Wilson, S. Gopalakrishnan, D. A. Huse, and J. H. Pixley, Critical properties of the measurement-induced transition in random quantum circuits, Phys. Rev. B 101, 060301(R) (2020).
- [41] R. Fan, S. Vijay, A. Vishwanath, and Y.-Z. You, Self-organized error correction in random unitary circuits with measurement, Phys. Rev. B 103, 174309 (2021).
- [42] Y. Li, X. Chen, A. W. W. Ludwig, and M. P. A. Fisher, Conformal invariance and quantum nonlocality in critical hybrid circuits, Phys. Rev. B 104, 104305 (2021).
- [43] O. Lunt, M. Szyniszewski, and A. Pal, Measurement-induced criticality and entanglement clusters: A study of onedimensional and two-dimensional clifford circuits, Phys. Rev. B 104, 155111 (2021).
- [44] S. Sang and T. H. Hsieh, Measurement-protected quantum phases, Phys. Rev. Research 3, 023200 (2021).
- [45] M. Block, Y. Bao, S. Choi, E. Altman, and N. Y. Yao, Measurement-Induced Transition in Long-Range Interacting Quantum Circuits, Phys. Rev. Lett. 128, 010604 (2022).
- [46] J. Côté and S. Kourtis, Entanglement phase transition with spin glass criticality, Phys. Rev. Lett. 128, 240601 (2022).
- [47] P. Sierant and X. Turkeshi, Universal Behavior beyond Multifractality of Wave Functions at Measurement-Induced Phase Transitions, Phys. Rev. Lett. 128, 130605 (2022).
- [48] A. Zabalo, M. J. Gullans, J. H. Wilson, R. Vasseur, A. W. W. Ludwig, S. Gopalakrishnan, D. A. Huse, and J. H. Pixley, Operator Scaling Dimensions and Multifractality at Measurement-

- Induced Transitions, Phys. Rev. Lett. 128, 050602 (2022).
- [49] H. Oshima and Y. Fuji, Charge fluctuation and charge-resolved entanglement in a monitored quantum circuit with U(1) symmetry, Phys. Rev. B **107**, 014308 (2023).
- [50] S. Wu and Z. Cai, Feedback-induced interactive dynamics: unitary but dissipative evolution, arXiv:2211.09291.
- [51] Z. Weinstein, S. P. Kelly, J. Marino, and E. Altman, Scrambling transition in a radiative random unitary circuit, arXiv:2210.14242.
- [52] S. P. Kelly, U. Poschinger, F. Schmidt-Kaler, M. Fisher, and J. Marino, Coherence requirements for quantum communication from hybrid circuit dynamics, arXiv:2210.11547.
- [53] X. Cao, A. Tilloy, and A. De Luca, Entanglement in a fermion chain under continuous monitoring, SciPost Phys. 7, 024 (2019).
- [54] O. Alberton, M. Buchhold, and S. Diehl, Entanglement Transition in a Monitored Free-Fermion Chain: From Extended Criticality to Area Law, Phys. Rev. Lett. 126, 170602 (2021).
- [55] X. Turkeshi, A. Biella, R. Fazio, M. Dalmonte, and M. Schiró, Measurement-induced entanglement transitions in the quantum Ising chain: From infinite to zero clicks, Phys. Rev. B 103, 224210 (2021).
- [56] X. Turkeshi, M. Dalmonte, R. Fazio, and M. Schirò, Entanglement transitions from stochastic resetting of non-Hermitian quasiparticles, Phys. Rev. B 105, L241114 (2022).
- [57] G. Piccitto, A. Russomanno, and D. Rossini, Entanglement transitions in the quantum Ising chain: A comparison between different unravelings of the same Lindbladian, Phys. Rev. B 105, 064305 (2022).
- [58] Y. Fuji and Y. Ashida, Measurement-induced quantum criticality under continuous monitoring, Phys. Rev. B 102, 054302 (2020).
- [59] S. Goto and I. Danshita, Measurement-induced transitions of the entanglement scaling law in ultracold gases with controllable dissipation, Phys. Rev. A 102, 033316 (2020).
- [60] M. Szyniszewski, A. Romito, and H. Schomerus, Universality of Entanglement Transitions from Stroboscopic to Continuous Measurements, Phys. Rev. Lett. 125, 210602 (2020).
- [61] S.-K. Jian, C. Liu, X. Chen, B. Swingle, and P. Zhang, Measurement-Induced Phase Transition in the Monitored Sachdev-Ye-Kitaev Model, Phys. Rev. Lett. 127, 140601 (2021).
- [62] M. Van Regemortel, Z.-P. Cian, A. Seif, H. Dehghani, and M. Hafezi, Entanglement Entropy Scaling Transition under Competing Monitoring Protocols, Phys. Rev. Lett. 126, 123604 (2021).
- [63] E. V. H. Doggen, Y. Gefen, I. V. Gornyi, A. D. Mirlin, and D. G. Polyakov, Generalized quantum measurements with matrix product states: Entanglement phase transition and clusterization, Phys. Rev. Research 4, 023146 (2022).
- [64] T. Minato, K. Sugimoto, T. Kuwahara, and K. Saito, Fate of Measurement-Induced Phase Transition in Long-Range Interactions, Phys. Rev. Lett. 128, 010603 (2022).
- [65] T. Müller, S. Diehl, and M. Buchhold, Measurement-Induced Dark State Phase Transitions in Long-Ranged Fermion Systems, Phys. Rev. Lett. 128, 010605 (2022).
- [66] M. Buchhold, Y. Minoguchi, A. Altland, and S. Diehl, Effective Theory for the Measurement-Induced Phase Transition of Dirac Fermions, Phys. Rev. X 11, 041004 (2021).
- [67] C. Noel, P. Niroula, D. Ahu, A. Risinger, L. Egan, D. Biswas, M. Cetina, A. V. Gorshkov, M. Gullans, D. A. Huse, and C. Monroe, Measurement-induced quantum phases realized in a trapped-ion quantum computer, Nat. Phys. 18, 760 (2022).
- [68] J. M. Koh, S.-N. Sun, M. Motta, and A. J. Minnich, Ex-

- perimental realization of a measurement-induced entanglement phase transition on a superconducting quantum processor, arXiv:2203.04338.
- [69] O. Lunt and A. Pal, Measurement-induced entanglement transitions in many-body localized systems, Phys. Rev. Research 2, 043072 (2020).
- [70] M. Ippoliti, M. J. Gullans, S. Gopalakrishnan, D. A. Huse, and V. Khemani, Entanglement Phase Transitions in Measurement-Only Dynamics, Phys. Rev. X 11, 011030 (2021).
- [71] T. Boorman, M. Szyniszewski, H. Schomerus, and A. Romito, Diagnostics of entanglement dynamics in noisy and disordered spin chains via the measurement-induced steady-state entanglement transition, Phys. Rev. B 105, 144202 (2022).
- [72] T.-C. Lu and T. Grover, Spacetime duality between localization transitions and measurement-induced transitions, PRX Quantum 2, 040319 (2021).
- [73] A. Zabalo, J. H. Wilson, M. J. Gullans, R. Vasseur, S. Gopalakrishnan, D. A. Huse, and J. Pixley, Infinite-randomness criticality in monitored quantum dynamics with static disorder, arXiv:2205.14002.
- [74] M. Szyniszewski, O. Lunt, and A. Pal, Disordered monitored free fermions, arXiv:2211.02534.
- [75] A. J. Daley, Quantum trajectories and open many-body quantum systems, Adv. Phys. 63, 77 (2014).
- [76] There has been an argument regarding the critical point of MBL transitions. For example, in Refs. [95, 96], a possibility of a shift of the transition point to a much larger value than the one found in numerics is pointed out on the basis of the analysis of the avalanche instability [97].
- [77] See Supplemental Material for the numerical algorithm for the marked point process, the steady-state properties in the MBL phase, the phase diagram for L=14, the dynamics and the stationary value of the fidelity in the whole phase diagram, further explanations and results on the autocorrelation function, and estimation the cost of postselection under continuous measurement.
- [78] K. Życzkowski and H.-J. Sommers, Average fidelity between random quantum states, Phys. Rev. A 71, 032313 (2005).
- [79] M. Rigol, V. Dunjko, and M. Olshanii, Thermalization and its mechanism for generic isolated quantum systems, Nature (London) 452, 854 (2008).
- [80] M. Ippoliti and V. Khemani, Postselection-Free Entanglement Dynamics via Spacetime Duality, Phys. Rev. Lett. 126, 060501 (2021).
- [81] M. Ippoliti, T. Rakovszky, and V. Khemani, Fractal, logarithmic, and volume-law entangled nonthermal steady states via spacetime duality, Phys. Rev. X 12, 011045 (2022).
- [82] Y. Li, Y. Zou, P. Glorioso, E. Altman, and M. Fisher, Cross entropy benchmark for measurement-induced phase transitions, arXiv:2209.00609.
- [83] X. Feng, B. Skinner, and A. Nahum, Measurementinduced phase transitions on dynamical quantum trees, arXiv:2210.07264.
- [84] H. Dehghani, A. Lavasani, M. Hafezi, and M. J. Gullans, Neural-network decoders for measurement induced phase transitions, arXiv:2204.10904.
- [85] S. J. Garratt, Z. Weinstein, and E. Altman, Measurements conspire nonlocally to restructure critical quantum states, arXiv:2207.09476.
- [86] M. Buchhold, T. Mueller, and S. Diehl, Revealing measurement-induced phase transitions by pre-selection, arXiv:2208.10506.
- [87] M. B. Hastings, I. González, A. B. Kallin, and R. G. Melko, Measuring Renyi Entanglement Entropy in Quantum Monte

- Carlo Simulations, Phys. Rev. Lett. 104, 157201 (2010).
- [88] D. A. Abanin and E. Demler, Measuring Entanglement Entropy of a Generic Many-Body System with a Quantum Switch, Phys. Rev. Lett. 109, 020504 (2012).
- [89] A. J. Daley, H. Pichler, J. Schachenmayer, and P. Zoller, Measuring Entanglement Growth in Quench Dynamics of Bosons in an Optical Lattice, Phys. Rev. Lett. 109, 020505 (2012).
- [90] R. Islam, R. Ma, P. M. Preiss, M. Eric Tai, A. Lukin, M. Rispoli, and M. Greiner, Measuring entanglement entropy in a quantum many-body system, Nature (London) 528, 77 (2015).
- [91] Y. Ashida, S. Furukawa, and M. Ueda, Quantum critical behavior influenced by measurement backaction in ultracold gases, Phys. Rev. A 94, 053615 (2016).
- [92] P. Pöpperl, I. V. Gornyi, and Y. Gefen, Measurements on an anderson chain, arXiv:2211.06350.
- [93] In Ref. [74], difference of localization properties between Anderson localized unitary phase and the measurement-induced area-law regime at weak measurement strength has been studied.
- [94] P. Weinberg and M. Bukov, QuSpin: a Python package for dynamics and exact diagonalisation of quantum many body systems part I: spin chains, SciPost Phys. 2, 003 (2017).
- [95] A. Morningstar, L. Colmenarez, V. Khemani, D. J. Luitz, and D. A. Huse, Avalanches and many-body resonances in manybody localized systems, Phys. Rev. B 105, 174205 (2022).
- [96] D. Sels, Bath-induced delocalization in interacting disordered spin chains, Phys. Rev. B 106, L020202 (2022).
- [97] W. De Roeck and F. Huveneers, Stability and instability towards delocalization in many-body localization systems, Phys. Rev. B 95, 155129 (2017).

Supplemental Material for

"Localization properties in disordered quantum many-body dynamics under continuous measurement"

Numerical algorithm for the marked point process

For practical calculations, we here explain the numerical algorithm for the stochastic Schrödinger equation obeying the marked point process (2) in the main text. The details are summarized in Table I. We note that taking an ensemble average over all possible trajectories reduces to the Lindblad master equation [75]. In our study, the non-Hermitian effective Hamiltonian is rewritten as $H_{\rm eff} = H - i\gamma L/4$, and a quantum jump takes place in a time interval $t = -2\log R_1/(\gamma L)$ depending on a random number R_1 (see Table I). This is because the trajectory dynamics under the jump operator $L_i = n_i$ conserves the total particle number of the system. Consequently, the non-Hermitian effective Hamiltonian $H_{\rm eff}$ in Table I is replaced by the Hermitian Hamiltonian except for the normalization factor.

TABLE I. Practical algorithm for the quantum trajectory dynamics following the marked point process.

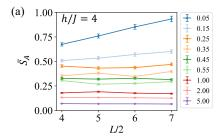
- 1. Choose a random number from a uniform distribution $0 \le R_1 \le 1$.
- 2. Evolve the (initially normalized) state $|\psi(t)\rangle$ until $\langle \psi(t_1)|\psi(t_1)\rangle=R_1$ according to the nonunitary Schrödinger equation $i\partial_t |\psi(t)\rangle=H_{\rm eff}|\psi(t)\rangle$.
- 3. Make the state $|\psi(t_1)\rangle$ jump with the Lindblad (jump) operator and normalize the state as $|\psi(t_1+0)\rangle = L_j |\psi(t_1-0)\rangle / \sqrt{\langle \psi(t_1-0)|L_j^\dagger L_j|\psi(t_1-0)\rangle}$. The site j where the jump process occurs is chosen according to the probability $\langle \psi(t_1-0)|L_j^\dagger L_j|\psi(t_1-0)\rangle / \sum_j \langle \psi(t_1-0)|L_j^\dagger L_j|\psi(t_1-0)\rangle$.
- 4. Choose another random number $0 \le R_2 \le 1$ and repeat the processes 2 and 3.

Steady-state properties in the MBL phase

In Ref. [69], it was argued that when measurement is introduced to an MBL system with an infinitesimal measurement strength, it leads to an area law of the stationary entanglement. To confirm this, we have calculated the von-Neumann entropy and the mutual information in the steady state in the MBL phase. In Fig. S1, we have obtained the results for h/J=4, which is expected to be just above the critical point of chaotic to MBL transitions in the unitary limit. As the finite-size scaling of \bar{S}_A shown in Fig. S1(a) or the peak estimation of \bar{I}_{AB} shown in Fig. S1(b) is difficult due to numerical limitation, we have obtained the critical point of MIPTs in the following way. From the results for h/J=1, 2, 2.5 for L=14, we have found that the mutual information \bar{I}_{AB} seems to have a peak when the entanglement entropy \bar{S}_A at L=14 takes a value around 20% of the maximal entropy $S_{\max}=\frac{L}{2}\log 2$. Thus, we use this value as the threshold to determine the transition point of MIPTs for h/J=3, 3.5, 4 (for these values, the peak estimation of \bar{I}_{AB} is difficult) and estimate that the system already undergoes an area-law transition for h/J=4. To further confirm this behavior, we have calculated \bar{S}_A and \bar{I}_{AB} in the steady state for h/J=10 in Fig. S2. In Fig. S2(a), we find that the half-chain entanglement entropy in the steady state almost stays constant with respect to L/2 within the error bars for any measurement strength. Moreover, we see in Fig. S2(b) that the mutual information in the steady state is suppressed to a small value, and there is no peak with respect to the measurement strength γ . According to these results, we conclude that the MBL phase under continuous measurement immediately undergoes an area-law entanglement transition for any finite measurement strength.

Phase diagram for L=14

In Fig. S3, we have depicted the mutual information \bar{I}_{AB} and the phase diagram for L=14. From Fig. S3(a), we clearly see that the peak of \bar{I}_{AB} gradually shifts towards lower γ/J as we increase the disorder strength, and there is no peak in the MBL phase. From the peak of \bar{I}_{AB} shown in Fig.S3(a), we have obtained the phase boundary between the volume-law phase and the area-law phase and have depicted the entanglement phase diagram for L=14 as shown in Fig. S3(b). Though it is difficult to obtain the exact transition point due to numerical limitation, we estimate that the peak of \bar{I}_{AB} vanishes around $3 \le h/J \le 4$. We note that, as we cannot determine the peak of \bar{I}_{AB} only from Fig. S3(a) for h/J=3,3.5,4, we have calculated the entanglement



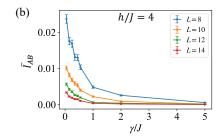
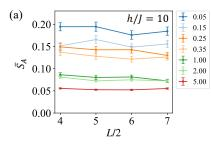


FIG. S1. (a) Half-chain entanglement entropy \bar{S}_A ($A=\{j|1\leq j\leq L/2\}$) with respect to the subsystem size L/2 and (b) mutual information \bar{I}_{AB} ($A=\{1\}, B=\{L/2+1\}$) with respect to the measurement rate γ/J in the steady state for h/J=4. Steady state is reached at $\gamma t=2000$ with the average over 300×100 realizations. The legend in (a) shows measurement rates γ/J .



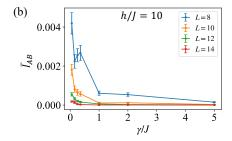
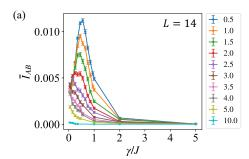


FIG. S2. (a) Half-chain entanglement entropy \bar{S}_A ($A=\{j|1\leq j\leq L/2\}$) with respect to the subsystem size L/2 and (b) mutual information \bar{I}_{AB} ($A=\{1\}, B=\{L/2+1\}$) with respect to the measurement rate γ/J in the steady state for h/J=10. Steady state is reached at $\gamma t=3000$ with the average over 300×100 realizations for L=8,10,12, and 300×50 realizations for L=14. The legend in (a) shows measurement rates γ/J .

entropy with respect to subsystem sizes and have estimated the phase boundary in Fig. S3(b) as detailed in the previous section, i.e., we have estimated the transition point of MIPTs when the entanglement entropy \bar{S}_A at L=14 takes a value around 20% of the maximal entropy $S_{\max}=\frac{L}{2}\log 2$. It is also noted that the critical measurement rate $\gamma_c(h)/J$ shown in Fig. S3(b) monotonically decreases as we increase the disorder strength. From these results, we have obtained the phase diagram Fig. 1 in the main text.



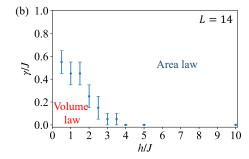


FIG. S3. (a) Mutual information \bar{I}_{AB} ($A=\{1\}$, $B=\{L/2+1\}$) in the steady state with respect to the measurement rate γ/J and (b) phase diagram, where the phase boundary is obtained from the peak of \bar{I}_{AB} . The legend in (a) shows the disorder strength h/J, and the system size is set to L=14. Steady state is reached at $\gamma t=1000$ for $0.5 \le h/J \le 3$, $\gamma t=1500$ for h/J=3.5, $\gamma t=2000$ for h/J=4, 5, and $\gamma t=3000$ for h/J=10. We take the average over 300×100 realizations for $0.5 \le h/J \le 5$ and 300×50 realizations for h/J=10.

Dynamics of the fidelity in the whole phase diagram

Figure S4 shows the dynamics of the fidelity given in Eq. (5) in the main text. We change the measurement and the disorder strength and take the average over random disorder and trajectory realizations. First, as seen in Fig. S4(e) for h/J=10 and $\gamma/J=0.05$, we see that $\bar{F}_{\rm MBL}(t)$ exhibits the power-law behavior for about $200 \le \gamma t \le 2000$ before saturation. In Fig. S5,

we plot the system-size dependence of the power-law exponent α and see that α seems to be proportional to L up to the system size L=14. Then, from Figs. S4(a) to (e), we find that this power-law behavior is gradually smeared and vanishes as the measurement strength is increased or the disorder strength is decreased. Moreover, when we enter the volume-law entanglement phase with weak disorder and weak measurement strength, the decay of the fidelity is faster than the power-law and seems to be an exponential decay to the steady state value [see Figs. S4(a), (b), and (c)]. Thus, the power-law decay of the fidelity is unique to the DMAL regime (see Fig. 1 in the main text), and thus demonstrates that the localization phenomena caused by the disorder and the measurement are dynamically distinct from each other.

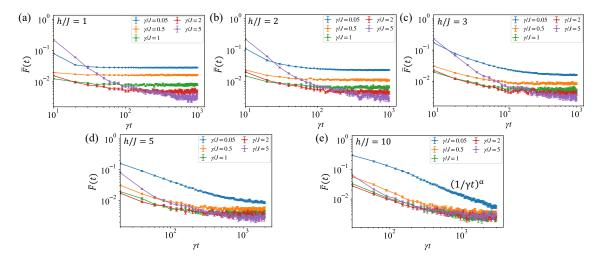


FIG. S4. Measurement-induced dynamics of the fidelity $\bar{F}(t) = E_{\rm dis}[E[\ |\langle \psi(t)|\psi'(t)\rangle|\]]$ with respect to γt averaged over 100 disorder realizations for (a) h/J=1, (b) h/J=2, (c) h/J=3, (d) h/J=5, and (e) h/J=10. For each fixed disorder, we take 100 pairs of trajectories with respect to $|\psi(t)\rangle$ and $|\psi'(t)\rangle$ for the same initial state. The system size is set to L=12.

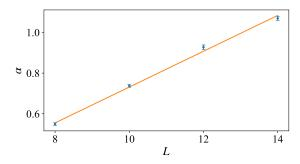


FIG. S5. Linear fitting of the power-law exponent α of the fidelity in the DMAL regime with respect to the system sizes. We see that α seems to be proportional to L up to the system size L=14.

Fidelity in the steady state in the whole phase diagram

Figure S6 shows the system-size dependence of the fidelity in the steady state. We change the measurement strength and the disorder strength and take the average over random disorder and trajectory realizations. In the entire regime, we see that the fidelity in the steady state approaches to zero in the limit $L \to \infty$. For comparison, in Figs. S6(a) to (e), we plot $\bar{F} = 1/\sqrt{d} = 1/\sqrt{L!/((L/2)!)^2}$, which is the fidelity calculated from the completely random states at half filling. We find that, as the disorder strength is decreased from Figs. S6(e) to (a), the fidelity at weak measurement rate $\gamma/J = 0.05$ (blue line) gradually approaches to $\bar{F} = 1/\sqrt{d}$. This result is consistent because the regime with weak disorder and weak measurement corresponds to the volume-law entanglement phase as seen in Fig. 1 in the main text, while such a volume law of entanglement entropy also occurs for random states. In the regime with weak disorder [see Figs. S6(a) to (c)], we clearly see that the fidelity is suppressed as the

measurement strength is increased. This means that the measurement localizes the wave function and suppresses the overlap between random quantum trajectories. This result also supports the phase diagram for MIPTs given in Fig. 1 in the main text.

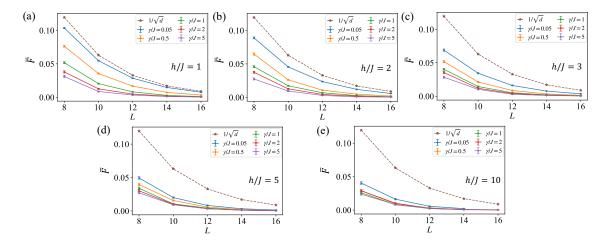


FIG. S6. System-size dependence of the fidelity $\bar{F}=E_{\rm dis}[E[\ |\langle\psi|\psi'\rangle|\]]$ in the steady state averaged over 100 disorder realizations for (a) h/J=1, (b) h/J=2, (c) h/J=3, (d) h/J=5, and (e) h/J=10. For each fixed disorder, we take 100 pairs of trajectories with respect to $|\psi\rangle$ and $|\psi'\rangle$ for the same initial state. The steady state is reached at $\gamma t=1000$ in (a), (b), and (c), $\gamma t=2000$ in (d), and $\gamma t=3000$ in (e). In all figures, we plot $1/\sqrt{d}$, where $d=L!/((L/2)!)^2$ is the dimension of the Hilbert space for half-filling.

Detailed algorithm for calculating the autocorrelation function

We explain the detailed algorithm for practical calculations of the autocorrelation function given in Eq. (7) in the main text, which is explicitly written down for a single quantum trajectory as

$$C_{i}(\tau) = \left| \lim_{t \to \infty} \langle \psi(t+\tau) | n_{i} | \psi^{n_{i}}(t+\tau) \rangle \right|$$

$$= \left| \lim_{t \to \infty} \frac{\langle \psi(t) | e^{iH\tau_{1}} \cdots n_{i_{N}} e^{iH(\tau-\tau_{N})} n_{i} e^{-iH(\tau-\tau_{N})} n_{i_{N}} \cdots e^{-iH\tau_{1}} n_{i} | \psi(t) \rangle \cdot ||n_{i} | \psi(t) \rangle||}{||e^{-iH(\tau-\tau_{N})} n_{i_{N}} \cdots e^{-iH\tau_{1}} | \psi(t) \rangle|| \cdot ||e^{-iH(\tau-\tau_{N})} n_{i_{N}} \cdots e^{-iH\tau_{1}} n_{i} | \psi(t) \rangle||} \right|,$$
(S1)

where

$$|\psi(t)\rangle = \frac{e^{-iH(t-t_{N'})}n_{i'_{N'}}e^{-iH(t_{N'}-t_{N'-1})}n_{i'_{N'-1}}\cdots e^{-iHt_1}|\psi_0\rangle}{||e^{-iH(t-t_{N'})}n_{i'_{N'}}e^{-iH(t_{N'}-t_{N'-1})}n_{i'_{N'-1}}\cdots e^{-iHt_1}|\psi_0\rangle||}.$$
(S2)

Here, we have introduced $\{\tau_j,i_j\}$ $(j=1,\cdots,N)$ and $\{t_j,i_j'\}$ $(j=1,\cdots,N')$, which are sets of the time and the site of quantum jump processes for time duration τ and t, respectively. We remark that, as $n_i^2=n_i$ for hard-core bosons, $C_i(\tau=0)$ is equal to the expectation value of the particle number by definition. Then, the normalization condition of $|\psi^{n_i}(t+\tau)\rangle$ should be $||\psi^{n_i}(t+\tau)\rangle||=||n_i|\psi(t)\rangle||$. Finally, we give the numerical algorithm to calculate the autocorrelation function (S1) in Talble II.

TABLE II. Practical algorithm for calculating the autocorrelation function.

- 1. Evolve the initial state $|\psi_0\rangle$ by the marked point process and obtain the normalized state $|\psi(t+\tau)\rangle$. Save the state $|\psi(t)\rangle$ at $\tau=0$ (Here, we set $t\gg 1/\gamma$).
- 2. Multiply the state $|\psi(t)\rangle$ by n_i and evolve $n_i|\psi(t)\rangle$ according to the same jump realization as $|\psi(t+\tau)\rangle$ (We define the evolved state as $|\psi^{n_i}(t+\tau)\rangle$). We note that the normalization condition of $|\psi^{n_i}(t+\tau)\rangle$ is given by $||\psi^{n_i}(t+\tau)\rangle|| = ||n_i|\psi(t)\rangle||$.
- 3. Calculate the autocorrelation function as $C_i(\tau) = |\langle \psi(t+\tau)|n_i|\psi^{n_i}(t+\tau)\rangle|$.

Dynamics of the autocorrelation function in the whole phase diagram

In Fig. S7, we plot the dynamics of the autocorrelation function in the entire range of the disorder and the measurement. We take the average over random disorder and trajectory realizations. In the entire range of the disorder, we find that the autocorrelation function approaches almost the same value around $\bar{C}_i(\tau\gg 1/\gamma)\simeq 0.3$ under strong measurement. On the other hand, from Figs. S7(a), (b), and (c), we find that $\bar{C}_i(\tau)$ with weak measurement and disorder falls below $\bar{C}_i(\tau\gg 1/\gamma)\simeq 0.3$. These phenomena may be related to MIPTs obtained in the entanglement phase diagram (see Fig. 1 in the main text).

In contrast, from Figs. S7(a) to (e), we see that $\bar{C}_i(\tau=0)\simeq 0.5$ regardless of the disorder strength. As $C_i(\tau=0)$ is equal to the expectation value of the particle number, $\bar{C}_i(\tau=0)\simeq 0.5$ means that the averaged particle number should saturate to that of a thermal state. This is easily understood from the correspondence of the expectation value between the trajectory dynamics and the Lindblad dynamics as follows. The trajectory average $E[\cdot]$ of the particle number is calculated as

$$E[Tr[\rho(t)n_i]] = Tr[\rho_{Lind}(t)n_i], \tag{S3}$$

where $\rho(t)$ is the density matrix under the trajectory dynamics, $\rho_{\text{Lind}}(t)$ is that under the Lindblad dynamics, and we have used the relation $E[\rho(t)] = \rho_{\text{Lind}}(t)$. As the steady state following the Lindblad equation with the jump operator $L_i = n_i$ is given by a maximally mixed state, we obtain

$$\bar{C}_i(\tau = 0) = E_{\text{dis}}[E[\text{Tr}[\rho(t \to \infty)n_i]]] = E_{\text{dis}}[\text{Tr}[\rho_{\text{Lind}}(t \to \infty)n_i]] = 0.5, \tag{S4}$$

which is consistent with the results shown in Fig. S7.

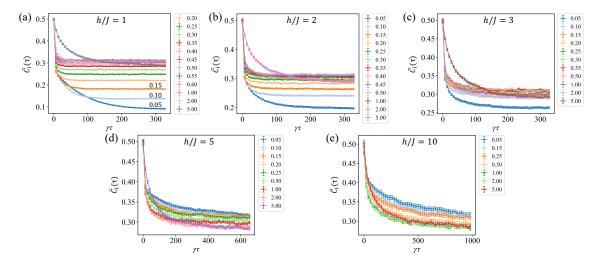


FIG. S7. Measurement-induced dynamics of the autocorrelation function $\bar{C}_i(\tau)$ (i=L/2+1) with respect to $\gamma\tau$ averaged over 300×100 realizations for (a) h/J=1, (b) h/J=2, (c) h/J=3, and (d) h/J=5, and averaged over 300×50 realizations for (e) h/J=10. The parameters are set to L=14, and the starting point of the autocorrelation $t\gg 1/\gamma$ is set at $\gamma t=667$ in (a), (b), and (c), $\gamma t=1333$ in (d), and $\gamma t=2000$ in (e). The legend shows measurement rates γ/J .

Further results on the autocorrelation function

To further investigate the behavior of the autocorrelation function (7) in the main text, we calculate the overlap between the states $|\psi^{n_i}(t+\tau)\rangle$ and $|\psi(t+\tau)\rangle$, which is given by

$$C_i'(\tau) = |\lim_{t \to \infty} \langle \psi(t+\tau) | \psi^{n_i}(t+\tau) \rangle|. \tag{S5}$$

We note that $\bar{C}_i'(\tau=0)=0.5$ directly from Eq. (S4). We also remark that $C_i'(\tau)$ reduces to the mean particle number in a closed system because the Hermitian system is described by the unitary time evolution. In Fig. S8, we plot the system-size dependence of $\bar{C}_i'(\tau)$ in the long-time regime $\tau\gg 1/\gamma$ averaged over random disorder and trajectory realizations. In the entire regime of the disorder and the measurement, we find that the behavior of $\bar{C}_i'(\tau\gg 1/\gamma)$ is qualitatively similar to that of the autocorrelation function $\bar{C}_i(\tau\gg 1/\gamma)$ (see Fig. 5 in the main text). Moreover, from Figs. S8 and 5 in the main text, we see that the value of

 $\bar{C}_i'(\tau)$ exceeds that of the autocorrelation function $\bar{C}_i(\tau)$ in the long-time regime $\tau\gg 1/\gamma$. Thus, we find that the behavior of the autocorrelation function $\bar{C}_i(\tau\gg 1/\gamma)$ is stemming from the overlap between the trajectories $|\psi^{n_i}(t+\tau)\rangle$ and $|\psi(t+\tau)\rangle$ shown in Fig. S8, though the quantitative behavior is different from $\bar{C}_i'(\tau\gg 1/\gamma)$.

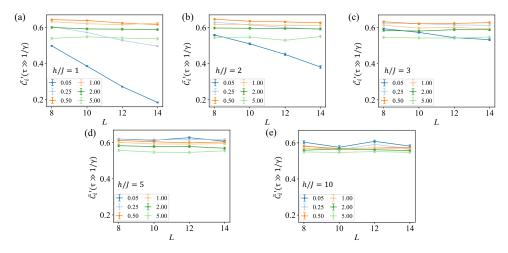


FIG. S8. System-size dependence of $\bar{C}_i'(\tau)$ (i=L/2+1) in the long-time regime $\tau\gg 1/\gamma$ averaged over 100×100 realizations for (a) h/J=1, (b) h/J=2, (c) h/J=3, (d) h/J=5, and (e) h/J=10. The starting point of the dynamics is set to the same value as $\bar{C}_i(\tau)$ (see Fig. 5 in the main text) at $\gamma t=667$ in (a), (b), and (c), $\gamma t=1333$ in (d), and $\gamma t=2000$ in (e). We set $\gamma \tau=333$ in (a), (b), and (c), $\gamma \tau=667$ in (d), and $\gamma \tau=1000$ in (e), which are also set to the same value as $\bar{C}_i(\tau)$ in Fig. 5 in the main text. The legend shows measurement rates γ/J .

Estimation the cost of postselection under continuous measurement

We here study the cost of postselection to reproduce the continuously monitored dynamics. Figure S9 shows the schematic illustration of the continuously monitored dynamics for a single quantum trajectory, where jump processes occur at times t_1, t_2, \cdots, t_N . To reproduce this dynamics, we have to postselect special outcomes that give the same jump timing. In order to realize such dynamics, we assume that quantum jumps are located in the Δt -neighborhood of t_i in the reproduced dynamics. Here, $\gamma L \Delta t =: \epsilon \ll 1$ represents the accuracy of reproducing the same jump timing. In our system, as quantum jumps take place in a time interval $-2 \log R/(\gamma L)$ depending on a random number R in a uniform distribution $R \in [0,1]$ (see Table I), the probability P_{t_1} that gives the first quantum jump in the Δt -neighborhood of t_1 is calculated as

$$P_{t_1} = e^{-\frac{\gamma L(t_1 - \Delta t)}{2}} - e^{-\frac{\gamma L(t_1 + \Delta t)}{2}} \simeq \gamma L \Delta t \cdot e^{-\frac{\gamma L t_1}{2}}.$$
 (S6)

By repeating a similar process for times $t_2-t_1,t_3-t_2,\cdots,t_N-t_{N-1}$, we obtain the probability P_{t_N} that gives N quantum jumps in the Δt -neighborhood of t_1,t_2,\cdots,t_N as

$$P_{t_N} = (\gamma L \Delta t)^N e^{-\frac{\gamma L t_N}{2}}.$$
(S7)

Then, we multiply P_{t_N} by the probability that quantum jumps do not occur in a time interval $[t_N, t]$, and obtain the probability P_t that reproduces the same quantum trajectory as

$$P_t = P_{t_N} \cdot e^{-\frac{\gamma L(t - t_N)}{2}} = (\gamma L \Delta t)^N e^{-\frac{\gamma L t}{2}}.$$
 (S8)

Moreover, the sites where quantum jumps occur should be reproduced at times $t_1, t_2, \dots t_N$, and such a probability P_L is estimated as

$$P_L \simeq \left(\frac{1}{L}\right)^N,$$
 (S9)

where we have assumed that the jumps occur randomly at each site with a N equal probability. Thus, to reproduce a single quantum trajectory dynamics, we have to conduct $M_{\text{post}}^{(N)}$ number of trials, where $M_{\text{post}}^{(N)}$ is given by

$$M_{\text{post}}^{(N)} = \frac{1}{P_t P_L} = \left(\frac{1}{\epsilon}\right)^N L^N e^{\frac{\gamma L t}{2}},\tag{S10}$$

where N is the order of γLt . We note that, to obtain a physical quantity constructed from $|\psi\rangle$ and $|\psi'\rangle$ (corresponding to N and N' quantum jumps, respectively), we need to conduct $M_{\rm post}^{(N)}+M_{\rm post}^{(N')}$ number of trials. To remove the factor $(1/\epsilon)^N\times L^N$, which extremely enhances the cost of experiments, we have proposed a general method to escape postselection in the main text. The cost of this postselection-free probe method is calculated from the number of terms such as Eq. (8) in the main text. The number of such terms is estimated as $2^N\times 2^{N'}$, which is directly the experimental cost to reproduce a physical quantity constructed from single quantum trajectories. Thus, we find that the cost stemming from the factor $(1/\epsilon)^N\times L^N$ is removed, and the experimental cost is significantly reduced by our method. We note that, in the DMAL regime where the measurement strength γ is small, we can observe the power-law decay of the fidelity for rather small N. This is because, though the time taken to reach the steady state becomes long as we decrease γ , the timescale that the fidelity shows power-law behavior also becomes large, and we can extract the power-law decay for small γt .

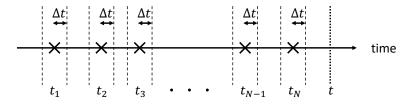


FIG. S9. Schematic figure of a quantum trajectory dynamics under continuous monitoring, where the positions of quantum jumps are displayed by N cross marks at t_1, t_2, \cdots, t_N along the time axis. We finish the dynamics at time t. To postselect the dynamics which reproduces the same jump timing, the positions of quantum jumps should be in the Δt -neighborhood of t_i .