Anomalous spin Josephson effect in spin superconductors

W. Zeng^{a,b,*}, R. Shen^{c,d}

^aSchool of Physics and Electronic Engineering, Jiangsu University, Zhenjiang 212013, China ^b Jiangsu Engineering Research Center on Quantum Perception and Intelligent, Detection of Agricultural Information, Zhenjiang 212013, China [©]National Laboratory of Solid State Microstructures and School of Physics, Nanjing University, Nanjing 210093, China ^d Collaborative Innovation Center of Advanced Microstructures, Nanjing University, Nanjing, 210093, China

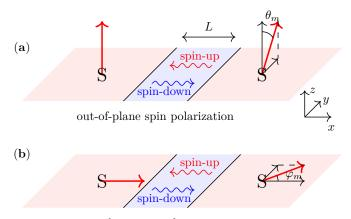
jected into the spin superconductor. This spin-flipped Andreevlike reflection leads to the spin current when a spin voltage is applied across the junction.

Introduction Introduction Interoduction Introduction Interoduction Interod of the anomalous spin Josephson current is possible when the combined symmetry of the spin rotation and the time reversal is broken.

> The remainder of the paper is organized as follows. The model Hamiltonian and the scattering approach are explained in detail in Sec. 2. The numerical results and discussions are presented in Sec. 3. Finally, we conclude in Sec. 4.

^{*}Corresponding authors.

E-mail address: zeng@ujs.edu.cn



in-plane spin polarization

Figure 1: Schematic of the spin Josephson junctions with the length of the normal region being *L*. The red arrows denote the directions of the spin polarization of the triplet exciton condensates. The red and blue wavy lines denote the left-propagating spin-up electron and the right-propagating spin-down electron, respectively. (a) The spin Josephson junction with out-of-plane spin polarization. The spin polarization of the triplet exciton condensate in the left spin superconductor is along the *z* axis and the spin polarization of the triplet exciton condensate in the right spin superconductor lies in the *y* – *z* plane with the polar angle θ_m . (b) The spin Josephson junction with in-plane spin polarization. The spin polarization of the triplet exciton condensate in the left spin superconductor is along the *x* axis and the spin polarization of the triplet exciton condensate in the right spin superconductor lies in the *x* – *y* plane with the azimuthal angle φ_m .

2. Model and formulation

2.1. Model Hamiltonian

The model Hamiltonian for the spin superconductor with the spin polarization along z axis is given by [9, 17]

$$\mathcal{H}_{S} = \begin{pmatrix} \mathcal{H}_{0} + M & \Delta_{s}\tau_{z} \\ \Delta_{s}^{*}\tau_{z} & \mathcal{H}_{0} - M \end{pmatrix}, \tag{1}$$

where *M* is the exchange split energy induced by the proximity to an insulating ferromagnetic layer [18, 19], and Δ_s is the spin superconducting pair potential induced by the electronhole Coulomb attraction interaction [9]. The single-particle Hamiltonian \mathcal{H}_0 reads [20, 21]

$$\mathcal{H}_0 = \hbar v_F (k_x \tau_x + \eta k_y \tau_y) - \mu, \qquad (2)$$

where $\eta = + (-)$ for **K** (**K**') valley, v_F is the Fermi velocity, μ is the Fermi energy, $k_x (k_y)$ is the wave vector in the x (y) direction, and $\tau_{x,y,z}$ is the Pauli matrices in the pseudospin space. For the spin superconductor with the spin polarization

$$\mathbf{n} = (\sin \theta_m \cos \varphi_m, \sin \theta_m \sin \varphi_m, \cos \theta_m), \tag{3}$$

the Hamiltonian is given by

$$\mathcal{H}_{S}(\mathbf{n}) = \mathcal{R}_{\mathbf{n}} \mathcal{H}_{S} \mathcal{R}_{\mathbf{n}}^{\dagger}, \qquad (4)$$

where the spin rotation matrix is given by

$$\mathcal{R}_{\mathbf{n}} = \begin{pmatrix} \cos\left(\frac{\theta_m}{2}\right)\tau_0 & e^{-i\varphi_m}\sin\left(\frac{\theta_m}{2}\right)\tau_0\\ e^{i\varphi_m}\sin\left(\frac{\theta_m}{2}\right)\tau_0 & \cos\left(\frac{\theta_m}{2}\right)\tau_0 \end{pmatrix},\tag{5}$$

with τ_0 being the identity matrix in the pseudospin space, θ_m and φ_m being the polar angle and the azimuthal angle, respectively.

We consider the spin superconductor/normal metal/spin superconductor junctions in the x - y plane, where the spin polarizations of the two spin superconducting regions are noncollinear, as schematically shown in Fig. 1. The junction is described by the Bogoliubov-de Gennes (BdG) Hamiltonian [22], which is given by

$$\mathcal{H}_{BdG} = \mathcal{H}_L + \mathcal{H}_N + \mathcal{H}_R,\tag{6}$$

where $\mathcal{H}_L = \mathcal{H}_S(\mathbf{n}_L)\Theta(-x)$, $\mathcal{H}_R = \mathcal{H}_S(\mathbf{n}_R)\Theta(x-L)$ and $\mathcal{H}_N = \mathcal{H}_S|_{\Delta\to 0}\Theta(x)\Theta(L-x)$ with $\mathbf{n}_{L,(R)}$ being the spin polarization for the left (right) spin superconductor and $\Theta(x)$ being the Heaviside step function. The superconducting pair potential is $\Delta_s = \Delta e^{-i\phi_s/2}$ for x < 0 and $\Delta_s = \Delta e^{i\phi_s/2}$ for x > L, where ϕ_s is the phase difference across the junction.

2.2. Transfer matrix

The scattering states of the spin superconductor with spin polarization \mathbf{n} can be obtained by

$$\psi_{\varsigma\varrho}^{(\mathbf{n})} = \mathcal{R}_{n} \begin{pmatrix} e^{i\frac{\phi_{s}}{2}} e^{-i\frac{\varsigma\psi_{s}}{2}} e^{i\frac{\varphi_{s}}{2}} \\ \varsigma\varrho e^{i\frac{\phi_{s}}{2}} e^{i\frac{\varsigma\omega_{s}}{2}} e^{i\frac{\varphi_{s}}{2}} e^{i\frac{\varphi_{s}}{2}} \\ e^{-i\frac{\phi_{s}}{2}} e^{-i\frac{\varsigma\omega_{s}}{2}} e^{-i\frac{\varphi_{s}}{2}} e^{-i\frac{\varphi_{s}}{2}} \\ \varsigma\varrho e^{-i\frac{\phi_{s}}{2}} e^{i\frac{\varsigma\omega_{s}}{2}} e^{-i\frac{\varphi_{s}}{2}} e^{-i\frac{\varphi_{s}}{2}} \end{pmatrix} \times e^{i\varsigma\varrho k_{\varrho}x + ik_{y}y}, \tag{7}$$

where $\varsigma = + (-)$ for the right (left) propagating states, $\varrho = + (-)$ for the electron-like (hole-like) quasiparticles, the longitudinal wave vector is $k_{\varrho} = \sqrt{(-M + i\varrho \sqrt{\Delta^2 - E^2})^2/\hbar^2 v_F^2 - k_y^2}$ with k_y and *E* being the conserved transverse wave vector and the incident energy, respectively, $\beta_{\varrho} = \arctan(k_y/k_{\varrho})$, $\gamma = \arccos(E/\Delta)$ for $E < \Delta$ and $\gamma = -i \operatorname{arccosh}(E/\Delta)$ for $E > \Delta$.

Due to the spin-flipped Andreev-like reflection at the NS interface [17], the incident and reflected states are connected by $\psi_{\bar{\sigma}} = S\psi_{\sigma}$ with S being the transfer matrix, $\psi_{\sigma} (\psi_{\bar{\sigma}})$ being the spin- σ (spin- $\bar{\sigma}$) component in Eq. (7) ($\bar{\sigma} \equiv -\sigma$). The transfer matrices at the left and right interfaces can be directly obtained by matching the left and right propagating states in Eq. (7), respectively, which are given by

$$S_{\nu} = \frac{e^{i\varphi_{\nu}}\sin\left(\frac{\theta_{\nu}}{2}\right) + \cos\left(\frac{\theta_{\nu}}{2}\right)S_{\nu}^{(0)}}{\cos\left(\frac{\theta_{\nu}}{2}\right) + e^{-i\varphi_{\nu}}\sin\left(\frac{\theta_{\nu}}{2}\right)S_{\nu}^{(0)}},\tag{8}$$

with v = + (-) for the left (right) interface. $S_v^{(0)}$ is the Andreevlike transfer matrix for $\theta_m = 0$, which is given by

$$S_{\nu}^{(0)} = e^{-i\phi_{\nu}} \begin{pmatrix} \cos\gamma & -i\nu\sin\gamma\\ i\nu\sin\gamma & -\cos\gamma \end{pmatrix}.$$
 (9)

In the normal region, the electron transfer matrix is readily obtained by [23]

$$\mathcal{M} = \Lambda e^{ikL\tau_z}\Lambda,\tag{10}$$

$$\Lambda = \frac{1}{\sqrt{2\cos\alpha}} \begin{pmatrix} e^{-i\alpha/2} & e^{i\alpha/2} \\ e^{i\alpha/2} & -e^{-i\alpha/2} \end{pmatrix},\tag{11}$$

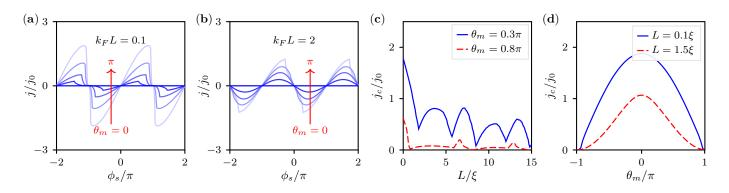


Figure 2: (a, b) The current-phase relation for the Josephson junctions with the out-of-plane spin polarization. The red arrows indicate the curves with the increasing deviation of the relative angles θ_m , which change from 0 to π with a step of $\pi/4$. (c) The critical spin Josephson current density j_c as a function of L for $\theta_m = 0.3\pi$ (solid) and $\theta_m = 0.8\pi$ (dashed). The Fermi level is $\mu = 0.5\Delta$. (d) The critical spin Josephson current density j_c as a function of θ_m for $L = 0.1\xi$ (solid) and $L = 1.5\xi$ (dashed). Both j and j_c are renormalized by $j_0 = \mu \Delta W/2\pi \hbar v_F$.

where $k = k_F \cos \alpha$ is the longitudinal wave vector in the normal region with $k_F = \mu/\hbar v_F$ being the Fermi wave vector and $\alpha = \arcsin(\hbar v_F k_v/\mu) \in [-\pi/2, \pi/2]$ is the incident angle.

The total spin Josephson current density can be obtained by [24, 25]

$$j = -k_B T \sum_{n,k_y} \frac{d}{d\phi_s} \ln \det \left(\mathbb{1} - \mathcal{M}^{-1} \mathcal{S}_+^{-1} \mathcal{M} \mathcal{S}_- \right), \qquad (12)$$

where k_B is the Boltzmann constant, T is the temperature, and the energy variable in the determinant is replaced by $i\omega_n$ with $\omega_n = (2n + 1)\pi k_B T$ ($n \in \mathbb{Z}$).

3. Results

In the following calculations, we set $\Delta = 1 \text{ meV}$ as the energy unit. The superconducting coherence length is $\xi = \hbar v_F / \Delta \approx 360 \text{ nm}$, which is set as the length unit.

3.1. Josephson junction with out-of-plane spin polarization

The Josephson junction with the out-of-plane spin polarization is schematically shown in Fig. 1(a), where the spin polarization in the left superconducting region is along the *z* axis and the spin polarization in the right superconducting region lies in the y - z plane with the polar angle θ_m . The Andreev-like transfer matrices at the NS interfaces are given by

$$S_{\nu} = \frac{1}{\cos \theta_{\nu} \cos \phi_{\nu} + i \sin \phi_{\nu}} \times \begin{pmatrix} \sin \theta_{\nu} \cos \phi_{\nu} + \cos \gamma & -i \sin \gamma \\ i \sin \gamma & \sin \theta_{\nu} \cos \phi_{\nu} - \cos \gamma \end{pmatrix}, \quad (13)$$

where v = + (-) for the right (left) interface, $\theta_+ = \theta_m$, $\theta_- = 0$, and $\phi_{\pm} = \pm \phi_s/2$. The Andreev-like bound states can be found from the same determinant in Eq. (12), which are given by

$$\det\left(\mathbb{1} - \mathcal{M}^{-1}\mathcal{S}_{+}^{-1}\mathcal{M}\mathcal{S}_{-}\right) = 0, \qquad (14)$$

leading to the Andreev-like levels

$$\left|\frac{E_{\pm}}{\Delta}\right| = \sqrt{\frac{Y^2 - 2XZ \pm \sqrt{Y^2 - 4Y^2Z(X+Z)}}{2(X^2 + Y^2)}}, \quad (15)$$

$$X = 2\sin^2 \alpha - (3 + \cos 2\alpha)\cos(2kL),$$

$$Y = -4\cos\alpha\sin(2kL),$$

$$Z = \cos^2 \alpha(\cos\phi_s + \cos\theta_m\cos\phi_s + \cos\theta_m\cos\phi_s + \cos\theta_m + 2\cos(2kL) - 1).$$

With the help of Eq. (12), the spin Josephson current density at T = 0 K can be obtained by the ϕ_s -dependent Andreev-like levels

$$j(\phi_s) = -\sum_{\ell=\pm} \int \frac{\mu W}{2\pi\hbar\nu_F} \frac{dE_\ell}{d\phi_s} \cos\alpha d\alpha, \qquad (16)$$

where E_{ℓ} is the positive root of Eq. (15) and W is the width of the junction.

The supercurrent-phase relations at different θ_m are shown in Fig. 2(a) for $k_F L = 0.1$. The spin Josephson current decreases with the increasing of θ_m , and drops to zero when the spin polarizations in the left and right superconducting regions are antiparallel, *i.e.*, $\theta_m = \pi$. In this antiparallel configuration, the spin polarizations of the spin-triplet electron-hole condensations in the left and right spin superconductors are opposite, the Andreev-like process between two NS interfaces can not form a closed loop. Consequently, the ϕ_s -dependent Andreev-like levels are abesnt, leading to the zero supercurrent.

For $k_F L = 2$, the supercurrent is reversed and the π -state Josephson junction appears, as shown in Fig. 2(b). This $0 - \pi$ phase transition is attributed to the Fermi-momentum splitting Andreev-like reflections at the NS interfaces. At the Fermi surface, the right-propagating spin-up electron with the wave vector k_F is converted into a left-propagating spin-down electron with the wave vector $-k_F$ due to the Andreev-like reflection, leading to the wave vector difference $\Delta k = 2k_F$. An additional phase shift $2k_F L$ is accumulated in a closed Andreev loop. The total scattering phase acquired by the electrons in this closed Andreev loop is $2k_F L \pm \phi_s - 2 \arccos(E/\Delta)$ [26], which should

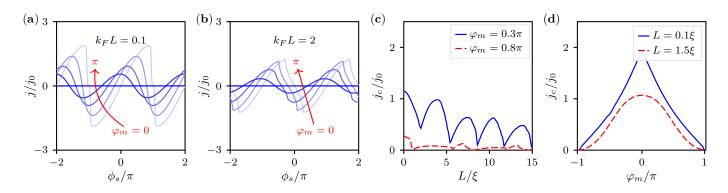


Figure 3: (a, b) The current-phase relation for the Josephson junctions with the in-plane spin polarization. The red arrows indicate the curves with the increasing deviation of the relative angles φ_m , which change from 0 to π with a step of $\pi/4$. (c) The critical spin Josephson current density j_c as a function of L for $\varphi_m = 0.3\pi$ (solid) and $\varphi_m = 0.8\pi$ (dashed). The Fermi level is $\mu = 0.5\Delta$. (d) The critical spin Josephson current density j_c as a function of θ_m for $L = 0.1\xi$ (solid) and $L = 1.5\xi$ (dashed). Both j and j_c are renormalized by $j_0 = \mu \Delta W/2\pi \hbar v_F$.

be quantized according to the quasiclassical Bohr-Sommerfeld quantization condition [27, 28], *i.e.*, $2k_F L \pm \phi_s - 2 \arccos(E/\Delta) = 2\pi n$ ($n \in \mathbb{Z}$). Consequently, the state of the junction can be controlled by the phase factor $\cos(k_F L)$. The spin supercurrent can be expressed as $j \propto \cos(k_F L) \sin \phi_s$. For $2n\pi + \pi/2 < k_F L < 2n\pi + 3\pi/2$, the spin supercurrent is reversed.

The critical current defined by $j_c = \max |j(\phi_s)|$ as a function of the junction length *L* is shown in Fig. 2(c). Due to the additional phase $k_F L$, the critical current is proportional to $\cos(k_F L)$, which exhibits an oscillation behavior as the the junction length increases. For $\mu = 0.5\Delta$ in Fig. 2(c), the oscillation period can be estimated as $T_L = \pi/k_F = 2\pi\xi$. The critical current as a function of the polar angle θ_m is shown in Fig. 2(d). The θ_m dependent critical current is symmetric due to the rotation symmetry, *i.e.*, $j_c(\theta_m) = j_c(-\theta_m)$. The critical current reaches its maximum value at $\theta_m = 0$ and becomes zero at $\theta_m = \pm \pi$.

3.2. Josephson junction with in-plane spin polarization

The Josephson junction with in-plane spin polarization is schematically shown in Fig. 1(b), where the spin polarization in the left superconducting region is along the *x* axis and the spin polarization in the right superconducting region lies in the x - yplane with the azimuthal angle φ_m . The Andreev-like transfer matrices are given by

$$S_{\nu} = \frac{-ie^{i\varphi_{\nu}}}{\sin(\varphi_{\nu} + \phi_{\nu})} \times \begin{pmatrix} \cos(\varphi_{\nu} + \phi_{\nu}) + \cos\gamma & -i\sin\gamma \\ i\sin\gamma & \cos(\varphi_{\nu} + \phi_{\nu}) - \cos\gamma \end{pmatrix}, \quad (17)$$

where v = + (-) for the right (left) interface, $\varphi_+ = \varphi_m$, $\varphi_- = 0$, and $\phi_{\pm} = \pm \phi_s/2$. The Andreev-like levels are given by

$$\left|\frac{E_{\pm}}{\Delta}\right| = \sqrt{\frac{\bar{Y}^2 - 2\bar{X}\bar{Z} \pm \sqrt{\bar{Y}^2 - 4\bar{Y}^2\bar{Z}\left(\bar{X} + \bar{Z}\right)}}{2\left(\bar{X}^2 + \bar{Y}^2\right)}},$$
(18)
$$\bar{X} = 8(3\cos(2kL) + 2\cos 2\alpha\cos^2(kL) - 1),$$
$$\bar{Y} = 32\cos\alpha\sin(2kL),$$
$$\bar{Z} = -4\cos^2\alpha(2\cos\varphi_m - \cos 2\varphi_m + \cos\phi_s)$$
$$2\cos(\varphi_m + \phi_s) + \cos(2\varphi_m + \phi_s) + 4\cos(2kL) - 1).$$

The zero-temperature Josephson current obtained by Eq. (16) is shown in Fig. 3(a) at $k_F L = 0.1$. Due to the spin rotation symmetry, the supercurrent for the Josephson junctions with parallel in-plane spin polarization ($\varphi_m = 0$) is the same as that for the Josephson junctions with parallel out-of-plane spin polarization ($\theta_m = 0$). For the antiparallel in-plane polarization ($\varphi_m = \pi$), the Josephson current is absent due to the absence of the ϕ_s -dependent Andreev-like levels.

For $\varphi_m \neq 0$ and $\varphi_m \neq \pi$, the anomalous Josephson current $j|_{\phi_s=0}$ appears, as shown in Fig. 3(a). For simplicity, we present the spin Josephson current for the one-dimensional (1D) case with $k_y = 0$:

$$j_{1D} \propto \cos\left(k_F L\right) \cos^2\left(\frac{\varphi_m}{2}\right) \sin\left(\phi_s + \varphi_m\right),$$
 (19)

which can imply the qualitative properties of the two-dimensional Josephson junctions. Eq. (19) shows that the anomalous Josephson current at $\phi_s = 0$ is proportional to $\cos(k_F L) \cos^2(\varphi_m/2) \sin \varphi_m$. The Josephson current can be reversed by the additional phase factor $\cos(k_F L)$. For $k_F L = 2$, the reversed Josephson current obtained from Eq. (16) is shown in Fig. 3(b).

The critical currents j_c as a function of the junction length L and the azimuthal angle φ_m are shown in Figs. 3(c) and 3(d), respectively. The *L*-dependent oscillation is determined by the additional phase factor $\cos(k_F L)$ due to the Fermi-moment splitting. For a fixed *L*, the φ_m -resolved j_c is symmetric, as shown in Fig. 3(d).

The anomalous Josephson current $j|_{\phi_s=0}$ as a function of *L* is shown in Fig. 4(a). For $\varphi_m = 0$ and $\varphi_m = \pi$, the anomalous Josephson effect is absent. For $\varphi_m \neq 0$ and $\varphi_m \neq \pi$, $j|_{\phi_s=0}$ oscillates with the increasing of *L* and has the same oscillation period as j_c . For $\mu = \Delta$ in Fig. 4(a), the oscillation period is about $\pi\xi$. $j|_{\phi_s=0}$ as a function of φ_m is shown in Fig. 4(b). The φ_m -resolved anomalous Josephson current is asymmetric and satisfies the relation

$$j|_{\phi_s=0}(\varphi_m) = -j|_{\phi_s=0}(-\varphi_m),$$
 (20)

due to the symmetry of the BdG Hamiltonian, which is explained in detail in Sec. 3.3.

3.3. Symmetry analysis

The Hamiltonian of the spin superconductor with out-ofplane spin polarization can be written as

$$\mathcal{H}_{s}^{\eta} = h_{\eta}(k) + \mathcal{H}'(\phi_{s}, \theta_{m}), \qquad (21)$$

where $\eta = \pm$ is the valley index, the *k*-dependent term $h_{\eta}(k) = \hbar v_F (k_x \tau_x + \eta k_y \tau_y)$ is the Hamiltonian of the pristine graphene for the η valley and the *k*-independent term is given by

$$\mathcal{H}'(\phi_s, \theta_m) = M \cos \theta_m \sigma_z \tau_0 + M \sin \theta_m \sigma_x \tau_0 + \Delta \cos \theta_m \cos \phi_s \sigma_x \tau_z + \Delta \sin \theta_m \cos \phi_s \sigma_z \tau_z - \Delta \sin \phi_s \sigma_y \tau_z.$$
(22)

Under the time-reversal transformation, the Hamiltonian of the pristine graphene remains unchanged

$$h_{\eta}(k) \to \mathcal{T}h_{\bar{\eta}}(-k)\mathcal{T}^{-1}$$

= $\hbar v_F(k_x \tau_x + \eta k_y \tau_y)$
= $h_{\eta}(k),$ (23)

where $\bar{\eta} = -\eta$, $\mathcal{T} = i\sigma_y \tau_z C$ is the time-reversal operator with *C* being the complex conjugation. For the *k*-independent Hamiltonian $\mathcal{H}'(\phi_s, \theta_m)$, considering the combined symmetry $\mathcal{P} = \sigma_y \mathcal{T}$ with σ_y being the spin rotation symmetry and \mathcal{T} being the time-reversal symmetry, one finds that

$$\mathcal{PH}'(\phi_s, \theta_m)\mathcal{P}^{-1} = \mathcal{H}'(-\phi_s, \theta_m).$$
(24)

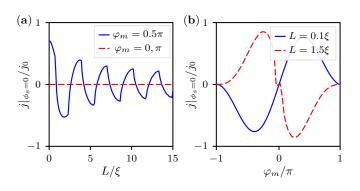


Figure 4: (a) The anomalous spin Josephson current density $j|_{\phi_s=0}$ as a function of *L* for $\varphi_m = 0.5\pi$ (solid) and $\varphi_m = 0, \pi$ (dashed). The Fermi level is $\mu = \Delta$. (b) The anomalous spin Josephson current $j|_{\phi_s=0}$ as a function of φ_m for $L_m = 0.1\xi$ (solid) and $L = 1.5\xi$ (dashed). $j|_{\phi_s=0}$ is renormalized by $j_0 = \mu \Delta W/2\pi \hbar v_F$.

Due to the spin degeneracy in pristine graphene, $h_{\eta}(k)$ remains unchanged under \mathcal{P} . Consequently, with the help of Eq. (6), the BdG Hamiltonian for the Josephson junctions with the out-ofplane spin polarization holds the relation

$$\mathcal{PH}_{BdG}(\phi_s, \theta_m)\mathcal{P}^{-1} = \mathcal{H}_{BdG}(-\phi_s, \theta_m).$$
(25)

The spin Josephson current density can be obtained via the thermodynamic relation [29, 30]

$$j(\phi_s) = -k_B T \partial_{\phi_s} \ln \operatorname{Tr}[e^{-\mathcal{H}_{BdG}(\phi_s)/k_B T}].$$
 (26)

By substituting Eq. (25) into Eq. (26), one finds that the spin Josephson current holds the relation

$$j(\phi_s, \theta_m) = -j(-\phi_s, \theta_m). \tag{27}$$

leading to the absence of the anomalous spin Josephson current, *i.e.*, $j|_{\phi_s=0} = 0$.

For the spin superconductor with in-plane spin polarization, the Hamiltonian can be written as

$$\mathcal{H}_{S}^{\eta} = h_{\eta}(k) + \mathcal{H}^{\prime\prime}(\phi_{s}, \varphi_{m}), \qquad (28)$$

with

$$\mathcal{H}''(\phi_s, \varphi_m) = M \cos \varphi_m \sigma_x \tau_0 + M \sin \varphi_m \sigma_y \tau_0 - \Delta \sin(\varphi_m + \phi_s) \cos \varphi_m \sigma_y \tau_z + \Delta \sin(\varphi_m + \phi_s) \sin \varphi_m \sigma_x \tau_z - \Delta \cos(\varphi_m + \phi_s) \sigma_z \tau_z.$$
(29)

The symmetry \mathcal{P} is broken and the BdG Hamiltonian holds the relation

$$\mathcal{PH}_{BdG}(\phi_s,\varphi_m)\mathcal{P}^{-1} = \mathcal{H}_{BdG}(-\phi_s,-\varphi_m). \tag{30}$$

With the help of Eq. (26), one finds that the spin Josephson current holds the relation

$$j(\phi_s, \varphi_m) = -j(-\phi_s, -\varphi_m), \tag{31}$$

leading to the presence of the anomalous spin Josephson current. The anomalous Josephson current is an odd function of φ_m satisfying $j|_{\phi_s=0}(\varphi_m) = -j|_{\phi_s=0}(-\varphi_m)$, as shown in Fig. (4)(b).

In fact, the anomalous Josephson effect is possible when the symmetries \mathcal{T} , \mathcal{D} and \mathcal{P} are all broken [31, 32], where $\mathcal{D} = \sigma_y R_{xz} \mathcal{T}$ is another combined symmetry with R_{xz} being the mirror reflection about the x - z plane. We note that the symmetries \mathcal{T} and \mathcal{D} are always broken in our model for both the out-of-plane spin polarization and the in-plane spin polarization. The combined symmetry \mathcal{P} plays a key role in our model: For the Josephson junction with out-of-plane spin polarization, the absence of the anomalous Josephson current $(j|_{\phi_y=0} = 0)$ is protected by \mathcal{P} . For the Josephson junction with in-plane spin polarization, the breaking of \mathcal{P} leads to the presence of the anomalous spin Josephson current.

4. Conclusions

To conclude, we theoretically investigate the spin Josephson effect in the spin superconductor/normal metal/spin superconductor junctions, where the spin polarizations of the left and right spin superconducting regions are noncollinear. For the Josephson junctions with out-of-plane spin polarization, the possible π -state spin supercurrent can be generated due to the Fermi momentum-splitting Andreev-like reflection at the normal metal/spin superconductor interface. For the Josephson junctions with in-plane spin polarization, the anomalous spin supercurrent appears and is driven by the misorientation angle of the in-plane spin polarization. The symmetry analysis shows that the appearance of the anomalous spin Josephson current is possible when the combined symmetry of the spin rotation and the time reversal is broken.

Acknowledgements

This work is supported by the National Key R&D Program of China (Grant No. 2022YFA1403601).

References

- [1] Z. Jiang, W. Lou, Y. Liu, Y. Li, H. Song, K. Chang, W. Duan, S. Zhang, Spin-triplet excitonic insulator: The case of semihydrogenated graphene, Phys. Rev. Lett. 124 (2020) 166401. doi:10.1103/PhysRevLett.124.166401. URL https://link.aps.org/doi/10.1103/PhysRevLett.124. 166401
- [2] C. Zhang, W. Zhang, Y. Jia, Z. Zhang, Sustaining charge-neutral or charged supercurrents in excitonic josephson junctions based on graphene heterostructures, Phys. Rev. B 104 (2021) 195309. doi:10.1103/PhysRevB.104.195309. URL https://link.aps.org/doi/10.1103/PhysRevB.104. 195309
- [3] M. Tachiya, K. Seki, Theory of bulk electron-hole recombination in a medium with energetic disorder, Physical Review B 82 (8) (2010) 085201.
- [4] P. Blom, M. De Jong, S. Breedijk, Temperature dependent electron-hole recombination in polymer light-emitting diodes, Applied Physics Letters 71 (7) (1997) 930-932.
- [5] Y. Lozovik, V. Yudson, Superconductivity at dielectric pairing of spatially separated quasiparticles, Solid State Communications 19 (4) (1976) 391-393. doi:https://doi.org/10.1016/0038-1098(76)91360-0. URL https://www.sciencedirect.com/science/article/pii/ 0038109876913600
- [6] C.-H. Zhang, Y. N. Joglekar, Excitonic condensation of massless fermions in graphene bilayers, Phys. Rev. B 77 (2008) 233405. doi:10.1103/PhysRevB.77.233405. URL https://link.aps.org/doi/10.1103/PhysRevB.77. 233405
- [7] B. Seradjeh, H. Weber, M. Franz, Vortices, zero modes, and fractionalization in the bilayer-graphene exciton condensate, Phys. Rev. Lett. 101 (2008) 246404. doi:10.1103/PhysRevLett.101.246404. URL https://link.aps.org/doi/10.1103/PhysRevLett.101. 246404
- [8] M. P. Mink, H. T. C. Stoof, R. A. Duine, A. H. MacDonald, Influence of remote bands on exciton condensation in double-layer graphene, Phys. Rev. B 84 (2011) 155409. doi:10.1103/PhysRevB.84.155409. URL https://link.aps.org/doi/10.1103/PhysRevB.84. 155409
- [9] Q.-f. Sun, Z.-t. Jiang, Y. Yu, X. C. Xie, Spin superconductor in ferromagnetic graphene, Phys. Rev. B 84 (2011) 214501. doi:10.1103/PhysRevB.84.214501.

URL https://link.aps.org/doi/10.1103/PhysRevB.84. 214501

- [10] Q.-f. Sun, X. C. Xie, Spin-polarized v = 0 state of graphene: A spin superconductor, Phys. Rev. B 87 (2013) 245427. doi:10.1103/PhysRevB.87.245427. URL https://link.aps.org/doi/10.1103/PhysRevB.87. 245427
- [11] B. Pannetier, H. Courtois, Andreev reflection and proximity effect, Journal of low temperature physics 118 (5) (2000) 599-615. URL https://link.springer.com/article/10.1023/A: 1004635226825 [12] S. K. Upadhyay, A. Palanisami, R. N. Louie, R. A. Buhrman, Probing
- ferromagnets with andreev reflection, Phys. Rev. Lett. 81 (1998) 3247-3250. doi:10.1103/PhysRevLett.81.3247. URL https://link.aps.org/doi/10.1103/PhysRevLett.81. 3247
- [13] M. J. M. de Jong, C. W. J. Beenakker, Andreev reflection in ferromagnetsuperconductor junctions, Phys. Rev. Lett. 74 (1995) 1657-1660. doi:10.1103/PhysRevLett.74.1657. URL https://link.aps.org/doi/10.1103/PhysRevLett.74. 1657
- [14] K. T. Law, P. A. Lee, T. K. Ng, Majorana fermion induced resonant andreev reflection, Phys. Rev. Lett. 103 (2009) 237001. doi:10.1103/PhysRevLett.103.237001. URL https://link.aps.org/doi/10.1103/PhysRevLett.103. 237001
- [15] S. Russo, M. Kroug, T. M. Klapwijk, A. F. Morpurgo, Experimental observation of bias-dependent nonlocal andreev reflection, Phys. Rev. Lett. 95 (2005) 027002. doi:10.1103/PhysRevLett.95.027002. URL https://link.aps.org/doi/10.1103/PhysRevLett.95. 027002
- [16] W. Zeng, R. Shen, Pure crossed andreev reflection assisted transverse valley currents in $\alpha - \sqcup_3$ lattices, Phys. Rev. B 106 (2022) 094503. doi:10.1103/PhysRevB.106.094503. URL https://link.aps.org/doi/10.1103/PhysRevB.106. 094503
- [17] P. Lv, A.-M. Guo, H. Li, C. Liu, X. C. Xie, Q.-F. Sun, Spin-flip reflection at the normal metal-spin superconductor interface, Phys. Rev. B 95 (2017) 104516. doi:10.1103/PhysRevB.95.104516. URL. https://link.aps.org/doi/10.1103/PhysRevB.95. 104516
- [18] M. Uchida, T. Koretsune, S. Sato, M. Kriener, Y. Nakazawa, S. Nishihaya, Y. Taguchi, R. Arita, M. Kawasaki, Ferromagnetic state above room temperature in a proximitized topological dirac semimetal, Phys. Rev. B 100 (2019) 245148. doi:10.1103/PhysRevB.100.245148. URL https://link.aps.org/doi/10.1103/PhysRevB.100. 245148
- [19] F. Bouhadida, L. Mandhour, S. Charfi-Kaddour, Magnetic fabry-pérot interferometer for valley filtering in a honeycomb-dice model, Phys. Rev. B 102 (2020) 075443. doi:10.1103/PhysRevB.102.075443. URL https://link.aps.org/doi/10.1103/PhysRevB.102. 075443
- [20] C. W. J. Beenakker, Colloquium: Andreev reflection and klein tunneling in graphene, Rev. Mod. Phys. 80 (2008) 1337-1354. doi:10.1103/RevModPhys.80.1337. URL https://link.aps.org/doi/10.1103/RevModPhys.80. 1337
- [21] C. W. J. Beenakker, Specular andreev reflection in graphene, Phys. Rev. Lett. 97 (2006) 067007. doi:10.1103/PhysRevLett.97.067007. URL https://link.aps.org/doi/10.1103/PhysRevLett.97. 067007
- [22] P.-G. De Gennes, Superconductivity of metals and alloys, CRC Press, Boca Raton, FL, 2018.
- M. Titov, C. W. J. Beenakker, Josephson effect in ballistic graphene, [23] Phys. Rev. B 74 (2006) 041401. doi:10.1103/PhysRevB.74.041401. URL https://link.aps.org/doi/10.1103/PhysRevB.74. 041401
- [24] I. Hagymási, A. Kormányos, J. Cserti, Josephson current in ballistic superconductor-graphene systems, Phys. Rev. B 82 (2010) 134516. doi:10.1103/PhysRevB.82.134516. URL
 - https://link.aps.org/doi/10.1103/PhysRevB.82.

134516

[25] P. Brouwer, C. Beenakker, Anomalous temperature dependence of the supercurrent through a chaotic josephson junction, Chaos, Solitons & Fractals 8 (7-8) (1997) 1249–1260. URL https://www.sciencedirect.com/science/article/abs/

pii/S0960077997000180?via%3Dihub
[26] S. Kashiwaya, Y. Tanaka, Tunnelling effects on surface bound states in unconventional superconductors, Reports on Progress in Physics 63 (10) (2000) 1641. doi:10.1088/0034-4885/63/10/202.

URL https://dx.doi.org/10.1088/0034-4885/63/10/202
[27] E. R. Floyd, Bohr-sommerfeld quantization with the effective action variable, Phys. Rev. D 25 (1982) 1547–1551. doi:10.1103/PhysRevD. 25.1547.

URL https://link.aps.org/doi/10.1103/PhysRevD.25.1547

- [28] V. V. Konotop, P. G. Kevrekidis, Bohr-sommerfeld quantization condition for the gross-pitaevskii equation, Phys. Rev. Lett. 91 (2003) 230402. doi:10.1103/PhysRevLett.91.230402. URL https://link.aps.org/doi/10.1103/PhysRevLett.91. 230402
- [29] J. Bardeen, R. Kümmel, A. E. Jacobs, L. Tewordt, Structure of vortex lines in pure superconductors, Phys. Rev. 187 (1969) 556–569. doi: 10.1103/PhysRev.187.556.

URL https://link.aps.org/doi/10.1103/PhysRev.187.556

- [30] C. W. J. Beenakker, Universal limit of critical-current fluctuations in mesoscopic josephson junctions, Phys. Rev. Lett. 67 (1991) 3836-3839. doi:10.1103/PhysRevLett.67.3836.
 URL https://link.aps.org/doi/10.1103/PhysRevLett.67. 3836
- J.-F. Liu, K. S. Chan, Relation between symmetry breaking and the anomalous josephson effect, Phys. Rev. B 82 (2010) 125305. doi:10.1103/PhysRevB.82.125305. URL https://link.aps.org/doi/10.1103/PhysRevB.82. 125305
- [32] A. Rasmussen, J. Danon, H. Suominen, F. Nichele, M. Kjaergaard, K. Flensberg, Effects of spin-orbit coupling and spatial symmetries on the josephson current in sns junctions, Phys. Rev. B 93 (2016) 155406. doi:10.1103/PhysRevB.93.155406. URL https://link.aps.org/doi/10.1103/PhysRevB.93.

URL https://link.aps.org/doi/10.1103/PhysRevB.93. 155406