Likelihood-based Spacings Goodness-of-Fit Statistics for Univariate Shape-constrained Densities

Kwun Chuen Gary Chan¹, Hok Kan Ling², Chuan-Fa Tang³, and Sheung Chi Phillip Yam⁴

¹Department of Biostatistics, University of Washington ²Department of Mathematics and Statistics, Queen's University ³Mathematical Sciences, The University of Texas at Dalla ⁴Department of Statistics, The Chinese University of Hong Kong

Abstract

A variety of statistics based on sample spacings has been studied in the literature for testing goodness-of-fit to parametric distributions. To test the goodness-of-fit to a nonparametric class of univariate shape-constrained densities, including widely studied classes such as k-monotone and log-concave densities, a likelihood ratio test with a working alternative density estimate based on the spacings of the observations is considered, and is shown to be asymptotically normal and distribution-free under the null, consistent under fixed alternatives, and admits bootstrap calibration. The distribution-freeness under the null comes from the fact that the asymptotic dominant term depends only on a function of the spacings of transformed outcomes that are uniformly distributed. Applications and extensions of theoretical results in the literature of shape-constrained estimation are required to show that the average log-density ratio converges to zero at a faster rate than the sample spacing term under the null, and diverges under the alternatives. Numerical studies are conducted to demonstrate that the test is applicable to various classes of shape-constrained densities and has a good balance between type-I error control under the null and power under alternative distributions.

1 Introduction

Scientific knowledge and theoretical understanding of a problem can often provide hypotheses about the underlying data-generating mechanism, which could be in the form of a completely known parametric distribution, a parametric family of distributions with unknown finite-dimensional parameters, or flexible nonparametric constraints on the shape of the density, *e.g.* monotonicity or log-concavity, which motivated many recent theoretical and methodological development.

Goodness-of-fit tests of parametric distributions using sums of functions of sample spacings, which are the lengths of the intervals between adjacent order statistics from a sample, have been studied since the 1940s. Early developments include [1, 2, 3, 4]. Since one can use the distribution function to transform data with a known distribution to the uniform distribution on the unit interval, it suffices to study the theoretical properties of testing the goodness-of-fit to the uniform distribution. Asymptotic power of tests based on sample spacing was studied in [5, 6], who showed a theoretical limitation but motivated subsequent developments of goodness-of-fit tests based on higher-order spacings, or ν -spacings ($\nu > 1$), which are the lengths of the intervals between two order statistics for which the order differs by ν [7, 8], and have a power advantage over sample spacings ($\nu = 1$). [9, 10] studied the power of ν -spacings goodness-of-fit statistics when the order ν diverges with the sample size n.

To test whether the data-generating mechanism fits a parametric model with unknown parameters, which is typically a composite null hypothesis, [11, 12, 13] studied functions of sample spacings using an estimated distribution function transformed with a plug-in estimator of the unknown parameters, whose null distribution was shown to be asymptotically equivalent to the case where the parameters are indeed known. However, it is unclear whether similar procedures can be used for testing the goodness-of-fit to a nonparametric class with an estimated density.

Nonparametric density estimation under shape constraints has been receiving increasing attention in recent years. See, e.g., [14] for various examples. A particularly valuable feature of estimation under shape constraints is that nonparametric maximum likelihood estimators are often fully automatic, requiring no tuning parameters, in comparison to kernel smoothing methods.

For univariate distributions, two general classes, k-monotonicity and log-concavity, have recently been studied in detail. A density function f on \mathbb{R}^+ is 1-monotone if it is nonincreasing. [15] first showed that the nonparametric maximum likelihood estimator (NPMLE) under the nonincreasing (1-monotone) density assumption can be characterized as the left derivative of the least concave majorant of the empirical distribution function. As a result, the NPMLE in this case is often referred to as the Grenander estimator. Its asymptotic distribution at a fixed interior point at which the derivative is strictly negative was obtained by [16] and [17].

A density function is 2-monotone if it is nonincreasing and convex. The corresponding NPMLE was studied in [18]. Furthermore, a density function is k-monotone for $k \geq 3$ if $(-1)^j f^{(j)}$ is non-negative, nonincreasing and convex for $j = 0, \ldots, k-2$, with NPMLE being studied in [19] and [20]. A density on \mathbb{R}^+ is called completely monotone if $(-1)^j f^{(j)}(t) \geq 0$ for all non-negative integers j and all t > 0, which can be seen as the limit of a k-monotone density as k goes to infinity and can be represented as a scale mixture of exponential distributions. [21] established the unique existence of the NPMLE for a completely monotone density and the consistency of the mixing distribution function. To the best of our knowledge, there is no pointwise limit distribution theory or global rates of convergence for continuous completely monotone densities.

A density function on \mathbb{R} is log-concave if its logarithm is concave. This class is a subset of unimodal densities and contains many of the commonly used parametric distributions and can be regarded as an infinite-dimensional generalization of the class of Gaussian densities. Estimation and theoretical properties have been extensively studied in recent years; see, for example, [22, 23, 24, 25, 26, 27].

Apart from estimation, various hypothesis testing problems related to shape restrictions

on monotone functions have been considered in the literature. Many of these tests make use of distances between two estimators, where one is only valid under the null hypothesis and the other is valid in general. For example, [28] tests the null hypothesis of a constant hazard rate against the alternative of an increasing hazard rate; [29] tests the null hypothesis that a hazard rate is monotone nondecreasing; [30] tests for local monotonicity of a hazard function; [31] tests a parametric null hypothesis that respects a monotonicity constraint; and [32] tests for monotone density. These tests typically have complicated null distributions, and additional regularity conditions on the true underlying distribution are often imposed. For testing multivariate log-concave densities, see [33] and [34].

In this article, we study a unified nonparametric likelihood ratio test (NPLRT) for testing whether the underlying univariate density belongs to a particular hypothesis class of functions, focusing on k-monotone, completely monotone and log-concave densities. An attractive feature of our test is that the limiting null distribution remains the same across different hypothesis classes and does not depend on the unknown density or its derivatives. In a conventional likelihood ratio test, we have to maximize the likelihood over the union of the null and alternative hypotheses. In such cases, the union is the collection of all densities on \mathbb{R} , where it is well-known that the corresponding maximum likelihood is infinite and resulting in an ill-posed likelihood ratio statistic. Instead, we use a histogram-type estimator that depends on the ν -spacings.

Our proposed likelihood ratio test statistic depends only on the NPMLE under the corresponding shape constraint and the spacings of the observations, and can be computed easily. Moreover, the asymptotic null distribution of the test statistic is distribution-free, which follows from the convergence of a sum of functions of uniform ν -spacings. An average loglikelihood ratio is required to converge at a faster rate than the spacings term under the null, and to diverge under fixed alternatives. We verify these properties for k-monotone, completely monotone, and log-concave hypotheses classes, by applying and extending existing results in the shape-constrained estimation literature.

We also consider bootstrapping for both theoretical and practical reasons. Although it is known that the nonparametric bootstrap and bootstrapping from the NPMLE for 1monotone densities do not work for finding the pointwise limiting distribution of the NPMLE at an interior point [35, 36], we show that bootstrapping from the NPMLE is valid for approximating the distribution of the NPLRT. The main reason bootstrapping from the NPMLE works in this context is that the statistic is a global measure instead of a local one, and the bootstrap distribution only needs to be continuous without further requirements on differentiability. However, the nonparametric bootstrap remains inapplicable because the lack of continuity of the bootstrap distribution. For practical reasons, given the relatively slow rate of convergence of the log-likelihood ratio and the remainder term, bootstrap calibration of the critical value can provide better control of the type-I error and improve the power under alternatives.

The following sections are organized as follows. In Section 2, we introduce our NPLRT and establish the asymptotic distribution of the NPLRT statistic under the null hypothesis, as well as the consistency of the test under the alternative hypothesis, given general conditions. In Section 3, we specifically discuss the average log-likelihood ratio for k-monotone (including 1-monotone and completely monotone) and log-concave densities under the null and alternative hypotheses, where we also establish a rate of convergence of the maximum likelihood estimator for the k-monotone densities under relaxed conditions. Section 4 discusses a valid bootstrap procedure. In Section 5, simulation studies are performed to evaluate the performance of the test in various situations. Section 6 presents several real data applications of our tests. Conclusion and additional remarks are discussed in Section 7. All the proofs for the theoretical results are given in the Supplementary Material.

2 Nonparametric Goodness-of-Fit Test and Main Results

2.1 Definition and Main Results

Let X_1, \ldots, X_n be a random sample from a univariate distribution F_0 with density f_0 . The likelihood function is

$$L_n(f) := \prod_{i=1}^n f(X_i).$$

Our aim is to propose a nonparametric likelihood ratio test (NPLRT) for testing the null hypothesis $H_0: f_0 \in \mathcal{F}$, where \mathcal{F} is a nonparametric class of densities for which the NPMLE, $\hat{f}_n := \operatorname{argmax}_{f \in \mathcal{F}} L_n(f)$, exists, versus $H_1: f_0 \notin \mathcal{F}$. In particular, we focus on the hypothesis classes of shape-constrained densities, including the classes of (i) decreasing densities, (ii) k-monotone densities ($k \geq 2$), (iii) completely monotone densities, and (iv) log-concave densities, where all the NPMLEs exist and are unique.

To define a likelihood ratio test, we need an estimator that works under both the null and alternative hypotheses. To this end, we consider a histogram-type estimator, which leads to the desirable properties that the test statistic is asymptotically distribution-free under the null hypothesis. Additionally, it does not require strong assumptions such as bounded support or upper-boundedness of the underlying density to establish the asymptotic null distribution and the consistency of the test. Let $Z_1 < \ldots < Z_n$ be the order statistics of X_1, \ldots, X_n , and let $\nu \in \mathbb{N}$.

Without loss of generality, and for simplicity of presentation, we assume throughout the article that $\frac{n-1}{\nu}$ is an integer, and we denote by n_{ν} . We define a piecewise constant density function with n_{ν} steps as follows: for $j = 0, \ldots, n_{\nu} - 1, x \in (Z_{j\nu+1}, Z_{(j+1)\nu+1}]$, let

$$f_{n,\nu}^H(x) := \frac{1}{n_\nu(Z_{(j+1)\nu+1} - Z_{j\nu+1})}$$

Define $f_{n,\nu}^H(Z_1) := f_{n,\nu}^H(Z_1+)$ and $f_{n,\nu}^H(x) = 0$ if $x \notin [Z_1, Z_n]$. Thus, $f_{n,\nu}^H$ is a function of ν -spacings. Modifications can be made accordingly when n_{ν} is not an integer by dividing the data into $\lfloor n_{\nu} \rfloor$ groups as evenly as possible, where for $x \in \mathbb{R}_+$, $\lfloor x \rfloor$ denotes the smallest integer less than or equal to x.

Our proposed likelihood ratio test statistic is

$$T_n := -\frac{1}{n} \log \frac{\prod_{i=1}^n \hat{f}_n(X_i)}{\prod_{i=1}^n f_{n,\nu}^H(X_i)}$$

To study its asymptotic properties, we can write

$$T_n = -\frac{1}{n} \sum_{i=1}^n \log \frac{\hat{f}_n(X_i)}{f_0(X_i)} - \frac{1}{n} \sum_{i=1}^n \log \frac{f_0(X_i)}{f_{n,\nu}^H(X_i)}.$$
 (1)

Denote

$$S_n := -\frac{1}{n} \sum_{i=1}^n \log \frac{\hat{f}_n(X_i)}{f_0(X_i)}$$

which is the first term in the right-hand-side of (1). We further decompose the second term into two terms,

$$-\frac{1}{n}\sum_{i=1}^{n}\log\frac{f_0(X_i)}{f_{n,\nu}^H(X_i)} = M_n + R_n,$$
(2)

where

$$M_{n} := -\frac{\nu}{n} \sum_{j=0}^{n_{\nu}-1} \log \frac{F_{0}(Z_{(j+1)\nu+1}) - F_{0}(Z_{j\nu+1})}{\nu/(n-1)},$$

$$R_{n} := -\frac{1}{n} \sum_{j=0}^{n_{\nu}-1} \sum_{l=1}^{\nu} \log \frac{f_{0}(Z_{j\nu+l+1})(Z_{(j+1)\nu+1} - Z_{j\nu+1})}{F_{0}(Z_{(j+1)\nu+1}) - F_{0}(Z_{j\nu+1})}$$

$$-\frac{1}{n} \log \frac{f_{0}(Z_{1})}{f_{n,\nu}^{H}(Z_{1})}.$$

We first provide a high-level description of how the decomposition $T_n = S_n + M_n + R_n$ will be used in the theoretical development. The term S_n is an average log-likelihood ratio between the NPMLE and the true density, M_n is an average log-spacings of transformed data, and R_n is an asymptotically negligible remainder term under both the null and the alternative hypotheses. The NPMLE under a specific hypothesis class appears only in the first, S_n , but not in the other two terms. The key observation is that the terms, S_n and M_n , contribute differently to the behavior of the test statistic under the null and the alternative hypotheses. Under the null, M_n asymptotically dominates S_n , leading to an asymptotic normal and pivotal null distribution. Under fixed alternatives, S_n diverges, ensuring the test is consistent.

However, the NPMLE for each hypothesis class, and therefore S_n , differs substantially. Thus, the above argument needs to be established on a case-by-case basis, as discussed in Section 3. The convergence of M_n is discussed in in Section 2.2. Sufficient conditions for R_n being asymptotically negligible are provided in Section 2.3.

Let $\Gamma(\cdot), \psi(\cdot)$ and $\psi_1(\cdot)$ denote the gamma, digamma and trigamma functions, respectively. Specifically, $\Gamma(y) = \int_0^\infty t^{y-1} e^{-t} dt$ for y > 0, $\psi(y) = \frac{d}{dy} \log \Gamma(y)$, and $\psi_1(y) = \frac{d}{dy} \psi(y)$. The following result provides the asymptotic null distribution of our goodness-of-fit test statistics.

Theorem 2.1 (Asymptotic Null Distribution). Suppose that $\nu = O(n^{1/3}(\log n)^{-1}), \sqrt{n\nu}S_n = o_p(1)$ and $R_n = O_p(\frac{\nu \log n}{n})$. Then,

$$\sqrt{\frac{n\nu}{\nu^2\psi_1(\nu)-\nu}} \left(T_n - \log\nu + \psi(\nu)\right) \xrightarrow{d} N(0,1).$$
(3)

The following theorem states the consistency of our test under fixed alternatives, where the key condition is the existence of some sequence $L_n \uparrow \infty$ such that $\sqrt{n\nu}S_n > L_n$ with probability approaching 1. In Section 3, we show this will be satisfied when the minimum Hellinger distance between the true underlying density and any densities in the hypothesis class is strictly greater than 0, where the Hellinger distance between two densities f and gis defined as

$$h(f,g) = \frac{1}{\sqrt{2}} \left[\int_0^\infty \left\{ \sqrt{f(t)} - \sqrt{g(t)} \right\}^2 \, dt \right]^{1/2}$$

Theorem 2.2 (Consistency). Suppose that

 $\nu = O(n^{1/3}(\log n)^{-1})$. Under H_1 , suppose that there exists some sequence $L_n \uparrow \infty$ such that $\lim_{n\to\infty} \mathbb{P}(\sqrt{nv}S_n > L_n) = 1$ and $R_n = O_p(\frac{\nu \log n}{n})$. Then, the NPLRT is consistent. That is, for any $0 \le c < \infty$,

$$\lim_{n \to \infty} \mathbb{P}\left(\sqrt{\frac{n\nu}{\nu^2 \psi_1(\nu) - \nu}} \left(T_n - \log \nu + \psi(\nu)\right) > c\right) = 1.$$

Note that Theorems 2.1 and 2.2 holds for both fixed ν and when ν diverges to infinity. When $\nu = 1$, $\psi(1) = -\gamma$, where $\gamma = 0.57721...$ is the Euler-Mascheroni constant, and $\psi_1(1) = \pi^2/6$. As $\nu \to \infty$,

$$\psi_1(\nu) = \frac{1}{\nu} + \frac{1}{2\nu^2} + O(\nu^{-3}) ,$$

therefore $\nu^2 \psi_1(\nu) - \nu \to 1/2$ as $\nu \to \infty$. Thus, in Theorems 2.1 and 2.2, $\nu^2 \psi_1(\nu) - \nu$ may be replaced by 1/2 for diverging ν .

2.2 Asymptotic distribution of M_n

Since F_0 is assumed to be continuous, $(F_0(Z_1), \ldots, F_0(Z_n))$ and $(U_{(1)}, \ldots, U_{(n)})$ have the same distribution, where $0 < U_{(1)} < \cdots < U_{(n)} < 1$ are the order statistics from a random sample of size n from a Uniform(0, 1) distribution. Therefore, M_n , as a function of $(F_0(Z_1), \ldots, F_0(Z_n))$, is distribution-free for any finite sample size n.

It is well known that

$$(U_{(1)}, U_{(2)} - U_{(1)}, \dots, U_{(n)} - U_{(n-1)})$$

$$\stackrel{d}{=} \left(\frac{E_1}{\sum_{h=1}^{n+1} E_h}, \dots, \frac{E_n}{\sum_{h=1}^{n+1} E_h} \right),$$

where $E_h, h = 1, ..., n + 1$, are independent random variables, each following the standard exponential distribution with mean 1; see, for example, Theorem 2.2 in [37]. Therefore,

$$(U_{(\nu+1)} - U_{(1)}, U_{(2\nu+1)} - U_{(\nu+1)}, \dots, U_{(n)} - U_{(n-\nu)}) \stackrel{d}{=} \left(\frac{\sum_{l=2}^{\nu+1} E_l}{\sum_{h=1}^{n+1} E_h}, \frac{\sum_{l=\nu+2}^{2\nu+1} E_l}{\sum_{h=1}^{n+1} E_h}, \dots, \frac{\sum_{l=n-\nu+1}^{n} E_l}{\sum_{h=1}^{n+1} E_h} \right).$$

The numerators are sum of ν independent standard exponential random variables, each of which follows a gamma distribution with shape parameter ν and scale parameter 1. Let \tilde{E}_j , $j = 0, \ldots, n_{\nu} - 1$ be independent and identically distributed gamma random variables with shape parameter ν and scale parameter 1. We will show in the supplementary materials that if $\nu = o(n), M_n - \log \nu + \psi(\nu)$ is asymptotically equivalent to

$$\frac{1}{n} \sum_{j=0}^{n_{\nu}-1} (\tilde{E}_j - \nu \log(\tilde{E}_j) - \nu + \nu \psi(\nu)) .$$

An interesting fact is that $Var(\tilde{E}_1) = O(\nu)$ and $Var(\nu \log(\tilde{E}_1)) = O(\nu)$, but $Var(\tilde{E}_1 - \nu \log(\tilde{E}_1)) = O(1)$. We have the following result.

Theorem 2.3. If $\nu = o(n)$, then

$$\sqrt{\frac{n\nu}{\nu^2\psi_1(\nu)-\nu}} \left(M_n - \log\nu + \psi(\nu)\right) \stackrel{d}{\to} N(0,1).$$

Theorem 2.3 holds for both fixed ν and diverging ν . For fixed ν , the result (in a slightly different form) was given in [38]. For diverging ν , the result is given in [10], with $\nu^2 \psi_1(\nu) - \nu$ replaced by its limit 1/2, but that result does not hold for fixed ν .

2.3 Sufficient Conditions for R_n to be asymptotically negligible

In this subsection, we provide some sufficient conditions for $R_n = O_p(\frac{\nu \log n}{n})$ in Theorem 2.4. Here, f_0 can belong to either H_0 or H_1 . These conditions relate only to the true underlying density and not to the NPMLE. Intuitively, it is expected that $\log\{f_0(Z_{j\nu+l+1})(Z_{(j+1)\nu+1} - Z_{j\nu+1})\} \approx \log\{F_0(Z_{(j+1)\nu+1}) - F_0(Z_{j\nu+1})\}$, so that R_n approaches 0 at a certain rate. Given a density f, let τ_f and σ_f denote its left endpoint and right endpoint of the support, respectively.

Conditions:

- (A) There exists $x_0 > 0$ such that for all $|x| \ge x_0$, $f_0(x) \le |x|^{-\gamma}$ for some $\gamma > 1$.
- (B) For a such that $f(a+) = \infty$ or $f(a-) = \infty$, there exists $\delta > 0$ such that for x with $|x-a| < \delta$, $f(x) \le (x-a)^{\gamma_2-1}$ for some $\gamma_2 \in (0,1)$.
- (C) (i) f_0 is monotone (decreasing or increasing); or;
 - (ii) There exist $K_1 > \tau_{f_0}$ and $K_2 < \sigma_{f_0}$, such that f_0 is monotone on $(\tau_{f_0}, K_1]$ and $[K_2, \sigma_{f_0})$, and log f_0 is Lipschitz continuous on $[K_1, K_2]$ with a Lipschitz constant L.

Condition (A) essentially requires the tail of f_0 to decay at a rate that is not too slow if its support is unbounded. In particular, a regularly varying random variable with any tail index $\alpha > 0^1$ whose density is ultimately monotone² satisfies Condition (A) by the

¹A random variable is regularly varying with tail index $\alpha > 0$ if its survival function $\mathbb{P}(X > x) = x^{-\alpha} l(x)$ for some slowly varying function l.

²A function f is said to be ultimately monotone if f is monotone on (x, ∞) for some x > 0. Thus, f_0 satisfying (C)(i) or (C)(ii) is ultimately monotone.

monotone density theorem (see Theorem 1.2.9 in [39]). When $\alpha \in (0, 1)$, such a regularly varying random variable has an infinite mean.

Condition (B) essentially requires that f_0 does not grow to infinity too quickly if it is unbounded. We also allow for the possibility that the density grows to infinity at multiple points.

Theorem 2.4. Suppose that Conditions (A), (B), and one of Conditions (C) hold. Then, we have

$$R_n = O_p\left(\frac{\nu \log n}{n}\right)$$

For log-concave densities, we have the following corollary of Theorem 2.4 as they satisfy Conditions (A), (B) and (C) (ii).

Corollary 2.5. For any univariate log-concave densities, $R_n = O_p\left(\frac{\nu \log n}{n}\right)$.

3 Average log density ratio for Shape-Constrained Densities

In this section, we study the behavior of the average log density ratio S_n under both the null and alternative hypotheses. Specifically, Section 3.1 will focus on k-monotone densities; Section 3.2 on completely monotone densities; and Section 3.3 on log-concave densities. In each subsection, we will develop the rate of convergence of S_n under the null, which in general is faster than that of M_n . To show the divergence of the log-likelihood ratio under alternatives, one approach is to study the behavior of the NPMLE under misspecification. However, this problem has only been studied for 1-monotone densities [40] and log-concave densities [25]. By using a probability inequality for the likelihood ratio from [41], we are able to show the consistency of the test under the alternative without first investigating the limit of the NPMLE under misspecification of the hypothesis classes under general regularity conditions.

3.1 *k*-monotone densities

In this subsection, we study the behavior of the average log density ratio for the class of k-monotone densities. Denote \mathcal{F}_k as the class of all k-monotone densities with support being $[0, \infty)$ or its subsets, for any $k \in \mathbb{N}$. Let $\hat{f}_{n,k}$ be the NPMLE over the whole class \mathcal{F}_k . Define

$$S_{n,k} := -\frac{1}{n} \sum_{i=1}^{n} \log \frac{\hat{f}_{n,k}(X_i)}{f_0(X_i)}.$$
(4)

The main result in this section is to establish the rate of convergence of $S_{n,k}$ to 0 under H_0 , and the divergence of $S_{n,k}$ under H_1 , when f_0 is allowed to be unbounded at 0 and may have an unbounded support $[0, \infty)$.

We first review existing results for bounded density with bounded support. Denote $\mathcal{F}_k([0, A])$ as the class of k-monotone densities with support contained in [0, A], and $\mathcal{F}_k^B([0, A])$

as the subclass of densities in $\mathcal{F}_k([0, A])$ that are all bounded above by B. When $f_0 \in \mathcal{F}_k^B([0, A])$, [42] obtained an upper bound on the bracketing entropy of the class $\mathcal{F}_k^B([0, A])$ under the Hellinger distance h:

$$\log N_{[\cdot]}(\varepsilon, \mathcal{F}_k^B([0, A]), h) \le C |\log AB|^{\frac{1}{2k}} \varepsilon^{-\frac{1}{k}},$$
(5)

where C is a constant that depends only on k, and $N_{[\cdot]}(\varepsilon, \mathcal{G}, \rho)$ is the bracketing number, which is the minimum number of ε -brackets, defined using the distance metric ρ , needed to cover a function class \mathcal{G} . Note that [42] considered $\mathcal{F}_k^B([0, A])$ instead of \mathcal{F}_k because the latter is not totally bounded. Using (5), for $f_0 \in \mathcal{F}_k^B([0, A])$, one can derive, for example, by following the argument in Corollary 7.5 in [43], that

$$S_{n,k} = O_p\left(n^{-\frac{2k}{2k+1}}\right);\tag{6}$$

see also Theorem 3.4 (i).

For the case where the density is unbounded and/or has an unbounded support, to the best of our knowledge, the corresponding literature on the rate of convergence of $S_{n,k}$ is lacking, since this class does not have a finite bracketing entropy in terms of Hellinger distance [42]. Novel extensions are needed to address this problem. The approach we use here relies on the following facts at the NPMLE: (i) it is bounded by k times the inverse of the minimum order statistic, and (ii) the right endpoint of its support is bounded by k times the maximum order statistic; see Lemma 3.1 and Lemma 3.3, respectively.

Lemma 3.1. If $f_0 \in \mathcal{F}_k$, then $\hat{f}_{n,k}(0+) \leq kZ_1^{-1}$. If f_0 is also bounded from above, then $\hat{f}_{n,k}(0+) = O_p(1)$.

Remark 3.2. In [44], the authors studied the asymptotic behavior of the Grenander estimator for a 1-monotone density near zero. Specifically, they considered the situation when the true density is unbounded at zero and established the rate at which $\hat{f}_n(0+)$ diverges to infinity under certain regularity conditions. For example, if $f_0(x) = \gamma x^{\gamma-1}I(0 < x \leq 1)$ with $0 < \gamma < 1$, then Theorem 1.1 in [44] implies that $\hat{f}_{n,k}(0+) = O_p(n^{1/\gamma-1})$. On the other hand, the bound $\hat{f}_{n,k}(0+) \leq kZ_1^{-1}$ implies that $\hat{f}_{n,k}(0+) = O_p(n^{1/\gamma})$. While our bound is weaker, it does not require any additional assumptions made in [44] and is sufficient for establishing that $\sqrt{n\nu}S_{n,k} = o_p(1)$; see Theorem 3.4 and Corollary 3.6. Furthermore, to the best of our knowledge, there is no known limit theory of the NPMLE of a k-monotone density near zero when k > 1.

Lemma 3.3. If $f_0 \in \mathcal{F}_k$, then $\sigma_{\hat{f}_{n,k}} \leq kZ_n$.

In general, to obtain a rate of convergence of the NPMLE, it suffices to consider a subspace where the NPMLE lies with probability approaching 1. In view of Lemmas 3.1 and 3.3, we know that $\hat{f}_{n,k} \in \mathcal{F}_k^{kZ_1^{-1}}([0, kZ_n])$. Thus, while f_0 may not be bounded from above or may not have a bounded support, its NPMLE is bounded from above and has a bounded support. Then, the rate of convergence of $S_{n,k}$ to 0 depends on how fast Z_1 approaches 0 and/or how fast Z_n approaches ∞ . In the following theorem, we establish that as long as f_0

satisfies Conditions (A) and (B), there is only a difference in logarithm order compared to the case where $f_0 \in \mathcal{F}_k^B([0, A])$.³

Theorem 3.4. Suppose that $f_0 \in \mathcal{F}_k$.

- (i) If $f_0 \in \mathcal{F}_k^B([0, A])$, then $S_{n,k} = O_p\left(n^{-\frac{2k}{2k+1}}\right)$, as stated in (6).
- (i) If f_0 has an unbounded support but satisfies Condition (A) and/or f_0 is not bounded from above but satisfies Condition (B), then

$$S_{n,k} = O_p\left(n^{-\frac{2k}{2k+1}}(\log(n))^{\frac{1}{2k+1}}\right).$$

Remark 3.5. Similar to Theorem 3.4, if $f_0 \in \mathcal{F}_k$ satisfies Conditions (A) and (B), we can also obtain

$$h(\hat{f}_{n,k}, f_0) = O_p\left(n^{-\frac{k}{2k+1}}(\log(n))^{\frac{1}{2(2k+1)}}\right).$$

Following Corollary 2.1, Theorems 2.4 and 3.4, we obtain the following Corollary 3.6 establishing the asymptotic null distribution of the NPLRT for the class of k-monotone densities.

Corollary 3.6. Under Conditions in Theorem 3.4 and suppose that $\nu = O(n^{1/3}(\log n)^{-1})$, then (3) holds.

Now, we turn to the study of the NPLRT under H_1 . Theorem 3.7, where we make use of a large deviation inequality for likelihood ratios studied in [41] in its proof.

Theorem 3.7. If $\inf_{f \in \mathcal{F}_k} h(f, f_0) > 0$ and f_0 satisfies Conditions (A) and (B), then there exists some constant c > 0 such that

$$\lim_{n \to \infty} \mathbb{P}(S_{n,k} > c) = 1.$$

Corollary 3.8 (Consistency of the NPLRT for k-monotone Densities). Consider $H_0 : f_0 \in \mathcal{F}_k$ and $H_1 : f_0 \notin \mathcal{F}_k$. Let $\nu = O(n^{1/3}(\log n)^{-1})$. Under H_1 , suppose that $\inf_{f \in \mathcal{F}_k} h(f, f_0) > 0$, f_0 satisfies Conditions (A), (B), and either (C)(i) or (C)(ii). Then, the NPLRT is consistent.

3.2 Completely Monotone Densities

For completely monotone densities, where global rates of convergence have not been developed, we obtain a rough rate of convergence that is sufficient for the application of the proposed test.

³For simplicity, we state the results that cover most of the common practical cases of interest. A more general statement is given in the supplementary material, where f_0 satisfying Conditions (A) and (B) is a special case.

Denote \mathcal{F}_{∞} as the class of all completely monotone densities on $(0, \infty)$. By the Bernstein's theorem [45],

$$\mathcal{F}_{\infty} = \left\{ f : (0,\infty) \to (0,\infty) : f(t) = \int_{0}^{\infty} \lambda e^{-\lambda t} dM(\lambda) \right\}$$

where *M* is a distribution function $\left\}$.

Note that a completely monotone density can be unbounded at 0. For example, the gamma distribution with shape parameter in (0, 1) is unbounded at 0 and completely monotone. A completely monotone density can also have a heavy tail. For example, the density $f(t) = \beta(1+t)^{-(\beta+1)}$ for $\beta > 0$ has tail that decays polynomially and is completely monotone.

Similar to the class of k-monotone densities with unbounded support, we know \mathcal{F}_{∞} is not totally bounded from [42]. Moreover, the NPMLE $\hat{f}_{n,\infty}$ for a completely monotone density always has an unbounded support, as $\hat{f}_{n,\infty}(t) = \int_0^\infty \lambda e^{-\lambda t} d\hat{M}_n(\lambda)$ for t > 0, where \hat{M}_n is the NPMLE of the corresponding mixing distribution. Although completely monotone densities are often viewed as k-monotone with $k \in \infty$, the approach in Subsection 3.1 is not applicable and we will derive a rate of convergence of the log-likelihood ratio using a different method.

Here, we do not aim to derive a tight bound for the convergence rate of the log-likelihood ratio in the completely monotone case, as this is not the primary focus of this paper. Instead, we provide a loose bound in Lemma 3.9, which is sufficient for showing that $\sqrt{n\nu}S_{n,\infty} = o_p(1)$ for our NPLRT under the null. The slow rate is merely a consequence of our method of proof.

The key idea is that we can still obtain an upper bound of the NPMLE. Then, we view the NPMLE as a sum of two decreasing functions with supports of the form $[0, c_{2n}]$ and (c_{2n}, ∞) for some increasing sequence c_{2n} . Similar to the 1-monotone case, we can obtain a finite bracketing entropy for the class of decreasing functions that are bounded from above and have the bounded support $[0, c_{2n}]$. The sequence c_{2n} is chosen such that the tail of the NPMLE is bounded by $1/t^2$. Using the method in Lemma 7.10 in [43], we can then obtain a finite bracketing entropy for the class of the decreasing functions with unbounded support that are bounded by $1/t^2$.

Lemma 3.9. Suppose that $f_0 \in \mathcal{F}_{\infty}$ and satisfies Conditions (A) and (B). Then,

$$S_{n,\infty} = O_p\left(n^{-\frac{2}{3}} |\log n|^{\frac{1}{3}}\right).$$
(7)

Corollary 3.10. Under the conditions in Lemma 3.9. Suppose that $\nu = O(n^{1/3}(\log n)^{-1})$, then (3) holds.

Under H_1 , Theorem 3.11 and Corollary 3.12 are similar to the corresponding results for k-monotone densities.

Theorem 3.11. If $\inf_{f \in \mathcal{F}_{\infty}} h(f, f_0) > 0$, f_0 satisfies Conditions (A) and (B), then there exists some constant c > 0 such that

$$\lim_{n \to \infty} \mathbb{P}(S_{n,\infty} > c) = 1.$$

Corollary 3.12 (Consistency of the NPLRT for Complete Monotone Densities). Consider $H_0 : f_0 \in \mathcal{F}_{\infty}$ and $H_1 : f_0 \notin \mathcal{F}_{\infty}$. Let $\nu = O(n^{1/3}(\log n)^{-1})$. Under H_1 , suppose that $\inf_{f \in \mathcal{F}_{\infty}} h(f, f_0) > 0$, f_0 satisfies Conditions (A), (B), and either (C)(i) or (C)(ii). Then, the NPLRT is consistent.

3.3 Log-concave Densities

In this subsection, let \mathcal{F}_{lc} denote the class of log-concave densities on \mathbb{R} , and let $\hat{f}_{n,lc}$ be the NPMLE over \mathcal{F}_{lc} . Define

$$S_{n,lc} := -\frac{1}{n} \sum_{i=1}^{n} \log \frac{\hat{f}_{n,lc}(X_i)}{f_0(X_i)}$$

Corollary 3.2 in [46] shows that $S_{n,lc} = O_p(n^{-4/5})$. Additionally, $R_n = O_p\left(\frac{\nu \log n}{n}\right)$, as stated in Corollary 2.5. Therefore, we can establish the asymptotic null distribution for the class of log-concave densities in the absence of any additional regularity conditions in Corollary 3.13, following Corollary 2.1.

Corollary 3.13. Suppose that f_0 is a log-concave density on \mathbb{R} and $\nu = O(n^{1/3}(\log n)^{-1})$, then (3) holds.

In [46], a bracketing entropy bound is derived for the following subset of \mathcal{F}_{lc} :

$$\mathcal{F}_{lc}^{M} := \left\{ f \in \mathcal{F}_{lc} : \sup_{x \in \mathbb{R}} f(x) \le M, \frac{1}{M} \le \inf_{x \in [-1,1]} f(x) \right\},\tag{8}$$

where $0 < M < \infty$. Using this result, along with the deviation inequality in Theorem 1 in [41], we establish the following theorem.

Theorem 3.14. If $\inf_{f \in \mathcal{F}_{lc}} h(f, f_0) > 0$ and $\int_{\mathbb{R}} |x| f_0(x) dx < \infty$, then there exists some finite constant c > 0 such that

$$\lim_{n \to \infty} \mathbb{P}(S_{n,lc} > c) = 1.$$

Corollary 3.15 (Consistency of NPLRT for Log-concave Densities). Consider $H_0: f_0 \in \mathcal{F}_{lc}$ and $H_1: f_0 \notin \mathcal{F}_{lc}$. Let $\nu = O(n^{1/3}(\log n)^{-1})$. Under H_1 , suppose that $\inf_{f \in \mathcal{F}_{lc}} h(f, f_0) > 0$, f_0 satisfies Conditions (A), (B), and either (C)(i) or (C)(ii). Then, the NPLRT is consistent.

4 Bootstrap Calibration of the Test

While the asymptotic distribution under the null hypothesis is distribution-free, and thus can be used to determine the critical value of the test, the smaller order terms, particularly $\sqrt{n\nu}S_n$, may converge to 0 slowly. This can make the asymptotic approximation inaccurate in finite samples. One possible way to improve the approximation is to analyze the leading term in S_n and debias accordingly. We will first explore this idea for 1-monotonicity which shows its limitations, and discuss a bootstrap method which can be broadly applied.

With additional regularity conditions, we obtain the following Theorem 4.1 for 1-monotonicity and $\nu = 1$. Its proof makes use of a generalization of Theorem 1.1 in [47] and Theorem 2.1 in [48]. The former establishes the asymptotic normality of a weighted L_2 -error between \hat{f}_n and f_0 , while the latter establishes the asymptotic normality of a weighted L_1 -norm between $\hat{\mathbb{F}}_n$ and \mathbb{F}_n , where \mathbb{F}_n is the empirical distribution function and $\hat{\mathbb{F}}_n$ is the distribution function corresponding to the MLE, which is the least concave majorant of \mathbb{F}_n in this case. **Theorem 4.1.** Suppose that f_0 is a twice continuously differentiable and strictly decreasing density function with support contained in [0, 1] and that it satisfies the following conditions:

(i)
$$0 < f_0(1) \le f_0(0) < \infty$$
;

(*ii*)
$$0 < \inf_{t \in (0,1)} |f'_0(x)|.$$

Then,

$$\sqrt{n}S_{n,1} = -(\mu_{2,f_0}^2 + \kappa_{f_0})n^{-1/6} + O_p(n^{-\frac{1}{3}+\delta}),$$

for any $\delta > 0$, where

$$\mu_{2,f_0} := \left[\mathbb{E}[V(0)]^2 \int_0^1 \{2|f_0'(t)|^2 f_0(t)^{-1}\}^{\frac{1}{3}} dt \right]^{1/2},$$

$$\kappa_{f_0} := \mathbb{E}[\zeta(0)] \int_0^1 \{2|f_0'(t)|^2 f_0(t)^{-1}\}^{\frac{1}{3}} dt,$$

with $V(c) = \arg \max_{t \in \mathbb{R}} \{ \mathbb{W}(t) - (t - c)^2 \},\$ $\zeta(c) = [CM_{\mathbb{R}}\mathcal{Z}](c) - \mathcal{Z}(c) \text{ and } \mathcal{Z}(c) = \mathbb{W}(c) - c^2, \text{ for } c \in \mathbb{R}. \text{ Here, } \mathbb{W} \text{ is a standard two-sided}$ Brownian motion with $\mathbb{W}(0) = 0$ and $CM_{\mathbb{R}}\mathcal{Z}$ denotes the least concave majorant of \mathcal{Z} on \mathbb{R} .

However, the result in Theorem 4.1 cannot be readily applied to improve the accuracy of the test, as μ_{2,f_0} and κ_{f_0} are unknown, and their estimation is not straightforward as they depend on the derivative of f_0 .

A more practical and generally applicable way to improve the test accuracy is to use a bootstrap procedure to determine appropriate critical values. Let $\{\tilde{f}_n\}$ be a sequence of estimated densities, which may be k-monotone, completely monotone, or log-concave, where \tilde{f}_n depends on X_1, \ldots, X_n , and let \tilde{F}_n be the corresponding distribution function. Let $X_{n1}^*, \ldots, X_{nn}^*$ be independent random variables simulated from the density \tilde{f}_n , and denote $Z_{n1}^* < \ldots < Z_{nn}^*$ as their order statistics. Let \hat{f}_n^* be the NPMLE based on $X_{n1}^*, \ldots, X_{nn}^*$ under the relevant hypothesis class (either k-monotonicity, complete monotonicity, or logconcavity) and let $f_{n,\nu}^{H,*}$ be the corresponding histogram-type estimator. Define

$$T_n^* := -\frac{1}{n} \log \prod_{i=1}^n \frac{\hat{f}_n^*(X_{ni}^*)}{\hat{f}_{n,\nu}^{H,*}(X_{ni}^*)}$$

Let Ω denote the sample space, and let \mathbb{P}^* represent the conditional probability given the entire sequence (X_1, X_2, \ldots) . In this section, we also emphasize the probability measure in

the o_p notation by using $o_{\mathbb{P}^*_{\omega}}$ for $\omega \in \Omega$ when applicable. Let

$$S_n^* := -\frac{1}{n} \sum_{i=1}^n \log \frac{\hat{f}_n^*(X_{ni}^*)}{\tilde{f}_n(X_{ni}^*)},$$

$$M_n^* := -\frac{\nu}{n} \sum_{j=0}^{n_\nu - 1} \log \frac{\tilde{F}_n(Z_{n,(j+1)\nu+1}^*) - \tilde{F}_n(Z_{n,j\nu+1}^*)}{\nu/(n-1)},$$

$$R_n^* := -\frac{1}{n} \sum_{j=0}^{n_\nu - 1} \sum_{l=1}^{\nu} \left[\log \tilde{f}_n(Z_{n,j\nu+l+1}^*) + \log \frac{Z_{n,(j+1)\nu+1}^* - Z_{n,j\nu+1}^*}{\tilde{F}_n(Z_{n,(j+1)\nu+1}^*) - \tilde{F}_n(Z_{n,j\nu+1}^*)} \right]$$

$$-\frac{1}{n} \log \frac{\tilde{f}_n(Z_{n1})}{f_{n,\nu}^{H,*}(Z_{n1})}.$$

Theorem 4.2. Suppose that conditional on X_1, X_2, \ldots , every subsequence $\{n_k\}$ of $\{n\}$ has a further subsequence $\{n_{k_l}\}$ along which for almost all $\omega \in \Omega$,

(i) $\sqrt{n_{k_l}\nu}S^*_{n_{k_l}} = o_{\mathbb{P}^*_{\omega}}(1); and$ (ii) $\sqrt{n_{k_l}\nu}R^*_{n_{k_l}} = o_{\mathbb{P}^*_{\omega}}(1).$

Then,

$$\sup_{x \in \mathbb{R}} \left| \mathbb{P}^* \left(\sqrt{\frac{n\nu}{\nu^2 \psi_1(\nu) - \nu}} \left(T_n^* - \log \nu + \psi(\nu) \right) \le x \right) - \mathbb{P} \left(Z \le x \right) \right| \stackrel{\mathbb{P}_{f_0}}{\to} 0,$$
(9)

where $Z \sim N(0, 1)$.

In the supplementary materials, we give details on the conditions in Theorem 4.2 are satisfied for k-monotone, completely monotone, and log-concave densities. Specifically, for testing k-monotonicity and complete monotonicity, these conditions hold if the true underlying density satisfies Conditions (A) and (B); for testing log-concavity, the true density having a finite first absolute moment is a sufficient condition. As a result of Theorem 4.2, we have the following bootstrap procedure for finding the critical value of the test.

Bootstrap Procedure.

- 1. Simulate $X_{n1}^{(b)}, \ldots, X_{nn}^{(b)}$ as independent random variables from the NPMLE \hat{f}_n of X_1, \ldots, X_n .
- 2. Compute the NPMLE $\hat{f}_n^{(b)}$ and the histogram-type estimator $\hat{f}_{n,\nu}^{H,(b)}$ from $X_{n1}^{(b)}, \ldots, X_{nn}^{(b)}$.
- 3. Set

$$T_n^{(b)} := -\frac{1}{n} \log \prod_{i=1}^n \frac{\hat{f}_n^{(b)}(X_{ni}^{(b)})}{\hat{f}_{n,\nu}^{H,(b)}(X_{ni}^{(b)})}$$

4. Repeat Steps 1 to 3 B times and use the quantiles of $T_n^{(1)}, \ldots, T_n^{(B)}$ as the critical values of the test.

In the simulation studies, we observe that this procedure controls the size of the test well and provides good power for the tests across various settings.

Remark 4.3. Recall that an important fact used in establishing the asymptotic null distribution is that $(F_0(Z_1), \ldots, F_0(Z_n)) \stackrel{d}{=} (U_{(1)}, \ldots, U_{(n)})$. If we bootstrap from the distribution function $\hat{\mathbb{F}}_n$ corresponding to the NPMLE \hat{f}_n , then we still have $(\hat{\mathbb{F}}_n(Z_{n1}^*), \ldots, \hat{\mathbb{F}}_n(Z_{nn}^*)) \stackrel{d}{=} (U_{(1)}, \ldots, U_{(n)})$ because $\hat{\mathbb{F}}_n$ is continuous. However, if we bootstrap from the empirical distribution, this property is lost because the empirical distribution is not continuous. Therefore, to find the null distribution of the NPLRT, we cannot bootstrap from the empirical distribution.

Remark 4.4. Although it is known that for 1-monotone densities, bootstrapping from the empirical distribution or the NPMLE does not provide a consistent estimator of the distribution of $n^{\frac{1}{3}}{\{\hat{f}_{n,1}(t_0) - f_0(t_0)\}}$, where $t_0 \in (0, \infty)$ is an interior point; see [35] and [36]; our result does not contradict the above literature because the nature of the statistics of interest is different. Our statistic is a global measure between the NPMLE and the true density, whereas the statistic considered in the above two papers concerns a local property of the NPMLE.

On a more technical level, bootstrapping from the NPMLE fails to capture the pointwise limiting distribution of the NPMLE at an interior point because of the lack of smoothness in the Grenander estimator, from which the bootstrap samples are generated, while the true underlying distribution function is assumed to have a differentiable density with a nonzero derivative at that interior point. In contrast, we only require the true underlying distribution function to be continuous, and we do not need to assume the true underlying density has a nonzero derivative at any point when deriving the null asymptotic distribution.

Remark 4.5. Regardless of whether f_0 belongs to the hypothesis class, the NPMLE of the density is always within the class, Therefore, bootstrap simulations from the NPMLE would always approximate the null distribution.

5 Simulation Studies

In this section, we conduct simulation studies to evaluate the finite-sample performance of the proposed tests and compare them with some other tests. For our proposed NPLRT, we have to determine the value of ν in the histogram-type estimator. Following the standard way of choosing a tuning parameter in density estimation problems; see [49], we choose ν by minimizing the cross-validation error, defined as

$$CV(\nu) := \int f_{n,\nu}^H(x) dx - \frac{2}{n} \sum_{i=1}^n f_{n-1,\nu}^{H,-i}(X_i).$$

Here $f_{n-1,\nu}^{H,-i}$ denotes the histogram-type estimator without the *i*th observation. The critical values are determined using the bootstrap procedure as discussed in Section 4. Specifically, after generating the samples from the NPMLE, we use the same value of ν to compute the

bootstrapped test statistic. To estimate the sizes and empirical powers, we conduct 1,000 independent repetitions. All significance levels are set to be 0.05.

The Grenander estimator, the MLE for the 1-monotone case, can be computed by posing it as an isotonic regression problem. See, for instance, [50] for the pool adjacent violators algorithm for isotonic regression. Here, we make use of the R package fdrtool [51]. Using the nonparametric mixture representation, the computation of k-monotone and completely monotone MLE is done using the R package nspmix; see [52]. For the computation of the log-concave MLE, we use the R package logcondens; see [53].

5.1 Decreasing Densities

We first consider testing whether a density is decreasing. The distributions considered are given in Table 1. Under H_0 , we consider decreasing densities with an unbounded support, with a bounded support, and densities that are not bounded from above. Specifically, Exp(1) denotes the exponential distribution with density $f(x) = e^{-x}I(x > 0)$, which has an unbounded support. Beta(a, b) denotes the beta distribution with density $f(x) = \frac{\Gamma(a+b)}{\Gamma(a)\Gamma(b)}x^{a-1}(1-x)^{b-1}I(0 < x < 1)$, which has a bounded support. In particular, Beta(1, 4) has a decreasing density. "Unbounded" refers to the decreasing density $f(x) = \frac{1}{2x^{0.5}}I(0 < x < 1)$, which is not bounded from above. Under H_1 , we consider different scenarios where a density deviates from a decreasing shape. Let $f_1(d, M)$ denote the density

$$f_1(x; d, M) \propto x^{-0.1} I(x < d) + M x I(d \le x \le 1)$$

for $d \in (0, 1)$ and M > 0. The density $f_1(x; d, M)$ is decreasing on (0, d) and increasing on (d, 1). Smaller d and/or larger M leads to more deviation from a decreasing density. The densities of Beta(1.2, 1.5) and Beta(1.5, 3) are both initially increasing and then decreasing. "Mixture" refers to the density $0.7\frac{2e^{-2x}}{1-e^4} + 0.3I(x \in [1, 2])$, which is a mixture of truncated exponential and uniform distribution on [1, 2], having two distinct decreasing regions. Lastly, $f_2(c)$, for c > 0, denotes the density

$$f_2(x;c) \propto xI(0 < x < c) + e^{-x}I(x \ge c),$$

where $f_2(x; c)$ is increasing on (0, c) and decreasing on (c, ∞) . Larger values of c result in greater deviation from a decreasing density. Figure 1 shows the plots of these densities.

Other natural test statistics for testing monotonicity are to based on some distance measures between the empirical distribution function \mathbb{F}_n and its least concave majorant $\hat{\mathbb{F}}_n$. In particular, [32] studied the L_k -distance between \mathbb{F}_n and $\hat{\mathbb{F}}_n$ and derived the asymptotic distribution of the corresponding test statistic. However, their establishment of the asymptotic distribution requires additional assumptions about the underlying f. Specifically, they assumed f is twice continuous differentiable, bounded away from 0 and bounded from above, and that its negative derivative is also bounded away from 0. In addition, their method also requires the estimation of the derivative f', for example, by using kernel estimators.

The simulation reported in [32] shows that using the critical value determined by their asymptotic distribution has inflated type I errors, making power comparison not meaningful. Because of these issues, we consider the L_2 -test when the critical value is determined by a

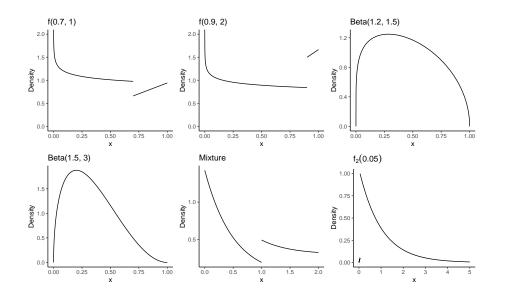


Figure 1: The density functions considered under H_1 . The density of $f_2(0.2)$ is not shown as it is similar to that of $f_2(0.05)$.

bootstrap procedure where we draw samples from the Grenander estimator. Specifically, the L_2 test statistics is

$$L_2 := \int (\hat{\mathbb{F}}_n(t) - \mathbb{F}_n(t))^2 dt.$$

In [32], two other test statistics were compared:

$$L'_{2} := \int (\hat{\mathbb{F}}_{n}(t) - \mathbb{F}_{n}(t))^{2} d\mathbb{F}_{n}(t),$$
$$L_{\infty} := \sup_{t} (\hat{\mathbb{F}}_{n}(t) - \mathbb{F}_{n}(t)).$$

They showed that the uniform distribution is least favorable among all decreasing densities on [0, 1], ensuring that the type I error can be bounded by α . In our comparison, the critical values of these two tests are also determined using the same bootstrap procedure as in the L_2 -test.

The results are given in Table 1. We observe that our LRT with bootstrap-calibrated critical values, controls the sizes of the test reasonably well, with the other 3 tests tends to be over conservative using the same type of bootstrapping procedure. Under the alternative hypothesis, the proposed LRT has higher power than the rest of the three tests in most of the settings considered.

5.2 2-monotone

In this subsection, we consider testing whether a density is 2-monotone using the proposed NPLRT. Table 2 lists the distributions considered under H_0 and H_1 . The definitions of "Unbounded", f_1 , "Mixture" and f_2 are the same as in Subsection 5.1. In Table 2, we observe

			n =	100		n = 250				
	Method	LRT	L_2	L'_2	L_{∞}	LRT	L_2	L'_2	L_{∞}	
H_0	$\operatorname{Exp}(1)$	0.031	0.018	0.018	0.016	0.028	0.003	0.010	0.018	
	Beta(1,4)	0.056	0.013	0.013	0.021	0.066	0.008	0.006	0.013	
	Unbound	0.021	0.019	0.010	0.017	0.036	0.011	0.011	0.019	
H_1	$f_1(0.7,1)$	0.146	0.041	0.047	0.041	0.225	0.042	0.041	0.044	
	$f_1(0.9,2)$	0.408	0.252	0.233	0.222	0.756	0.485	0.478	0.475	
	Beta(1.2, 1.5)	0.220	0.084	0.090	0.069	0.358	0.110	0.147	0.127	
	Beta(1.5,3)	0.265	0.151	0.187	0.157	0.494	0.370	0.392	0.353	
	Mixture	0.170	0.125	0.088	0.132	0.363	0.222	0.168	0.281	
	$f_2(0.05)$	0.304	0.021	0.045	0.039	0.614	0.056	0.118	0.152	
	$f_2(0.2)$	0.586	0.429	0.505	0.685	0.896	0.967	0.966	0.999	
			n =	500		n = 1000				
	Method	LRT	L_2	L'_2	L_{∞}	LRT	L_2	L'_2	L_{∞}	
H_0	$\operatorname{Exp}(1)$	0.036	0.005	0.008	0.011	0.021	0.004	0.009	0.018	
	Beta(1,4)	0.052	0.000	0.015	0.019	0.042	0.006	0.009	0.013	
	Unbound	0.035	0.011	0.007	0.011	0.047	0.005	0.006	0.010	
H_1	$f_1(0.7,1)$	0.295	0.062	0.055	0.051	0.313	0.113	0.074	0.090	
	$f_1(0.9,2)$	0.935	0.790	0.763	0.827	0.999	0.984	0.977	0.992	
	Beta(1.2, 1.5)	0.450	0.190	0.208	0.172	0.521	0.401	0.369	0.342	
	Beta(1.5,3)	0.698	0.737	0.745	0.701	0.885	0.971	0.974	0.966	
	Mixture	0.612	0.381	0.351	0.576	0.816	0.680	0.640	0.894	
	$f_2(0.05)$	0.733	0.210	0.393	0.726	0.999	0.999	0.878	0.999	
	$f_2(0.2)$	0.991	1.000	1.000	1.000	1.000	1.000	1.000	1.000	

Table 1: Test for 1-monotonicity: Comparison of the proposed LRT with tests based on some distance measures between the empirical distribution function and its least concave majorant at sample sizes n = 100, 250, 500, 1000 under H_0 and H_1 .

		n = 100	n = 250	n = 500	n = 1000
H_0	$\operatorname{Exp}(1)$	0.033	0.023	0.037	0.042
	Beta(1, 2)	0.062	0.051	0.064	0.049
	Beta(1, 3)	0.057	0.038	0.046	0.042
H_1	$f_1(0.7, 1)$	0.724	0.980	1.000	1.000
	$f_1(0.9, 2)$	0.992	1.000	1.000	1.000
	Beta(1.2, 1.5)	0.654	0.914	0.997	1.000
	Beta(1.2, 3)	0.347	0.596	0.876	0.992
	Mixture	0.637	0.935	1.000	1.000
	$f_2(0.05)$	0.305	0.630	0.830	0.985
	$f_2(0.2)$	0.692	0.986	1.000	1.000

Table 2: Test for 2-monotonicity at sample sizes n = 100, 250, 500, and 1000 under H_0 and H_1 .

		n = 100	n = 250	n = 500	n = 1000
H_0	Exp	0.063	0.047	0.058	0.063
	MixExp1	0.057	0.046	0.061	0.063
	MixExp2	0.056	0.043	0.070	0.053
H_1	Gamma(2, 1)	0.902	0.998	1.000	1.000
	HalfNormal(1)	0.436	0.768	0.961	0.998
	$\operatorname{Halft}(5)$	0.147	0.160	0.285	0.479
	$\operatorname{Halft}(20)$	0.325	0.556	0.861	0.988

Table 3: Test for complete monotonicity at sample sizes n = 100, 250, 500, and 1000 under H_0 and H_1 .

that the empirical rejection proportions are close to 0.05 under H_0 , and the power increases as the sample size grows. Compared to table 1, the power under the null hypothesis of 2monotone is higher than that of 1-monotone when the density is neither 1 nor 2-monotone.

5.3 Completely Monotone Densities

Next, we consider testing whether a density is completely monotone using the proposed NPLRT. Table 3 lists the distributions considered under H_0 and H_1 . Consider the mixture density $\sum_{k=1}^{K} p_k \lambda_k e^{-\lambda_k x}$, x > 0. "MixExp1" corresponds to the case when K = 2, $p = (0.3, 0.7), \lambda = (1, 5)$, while "MixExp2" corresponds to the case when K = 3, $p = (0.3, 0.3, 0.4), \lambda = (1, 5, 10)$. The results are also presented in Table 3, where we observe that the empirical rejection proportions are close to 0.05 under H_0 , and the power increases as the sample size grows.

5.4 Log-concave Densities

Next, we consider testing log-concave densities. The distributions considered are shown in Table 4. Figure 2 shows the log-density plots of the alternatives considered for the log-

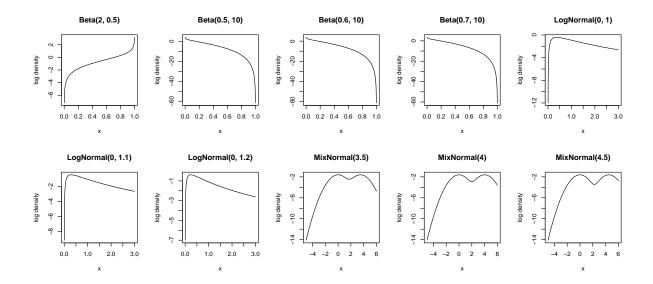


Figure 2: Log density of the distributions considered in the alternative for log-concave case.

concave case. The density of $\text{Beta}(\alpha,\beta)$ is $\frac{x^{\alpha-1}(1-x)^{\beta-1}}{B(\alpha,\beta)}I(x \in (0,1))$, where $B(\cdot,\cdot)$ is the beta function. LogNormal (μ,σ) denotes the distribution when the logarithm of the random variable is normally distributed with mean μ and standard deviation σ . Let $\phi(\cdot)$ denote the density of the standard normal distribution. MixNormal (μ) denotes the mixture of two normal distributions with density $\frac{1}{2}\phi(x) + \frac{1}{2}\phi(x-\mu)$, which is log-concave only when $\mu \leq 2$.

We compare our test with the trace test proposed in [33] and the split LRT proposed in [34]. The specification of the split LRT requires an additional density estimator and we follow [34] to use a kernel density estimator (KDE). In particular, we follow [34] to use the kde1d function from the kde1d package in R, which allows user to restrict the support of the KDE. We consider three cases for specifying the support in kde1d: (i) the true support; (ii) without any restriction; and (iii) $[\min_i X_i, \max_i X_i]$, an estimated support. The resulting tests are labelled Split1, Split2, Split3, respectively, in Tables 4. Note that for the mixtures of normal distributions, the support is the entire real line, so Split1 and Split2 are identical in that case.

The results are given in Tables 4. We found that the trace test can have inflated type I errors ranging from 0.2 to 0.3 for exponential and Laplace distributions, when it should be close to 0.05. This may explain why it has high powers under the alternatives. On the other hand, while the split LRT controls the type I error level in finite samples through sample splitting, it tends to be overly conservative. Additionally, the performance of the split LRT with KDE relies on a good specification of the support. When the support is not provided in kde1d, the powers drop significantly, possibly because of the well-known boundary issue of the KDE. Our proposed test is more powerful than the split LRT in most of the settings considered and does not suffer from boundary problems as in KDE, as its uses a histogram-type estimator for the alternatives. It also controls the type-I error around 0.05.

		n = 100					n = 250				
	Method	LRT	Trace	Split1	Split2	Split3	LRT	Trace	Split1	Split2	Split3
H_0	$\operatorname{Exp}(1)$	0.071	0.223	0.000	0.000	0.000	0.065	0.155	0.000	0.000	0.000
	Laplace(1)	0.053	0.361	0.000	0.000	0.000	0.045	0.313	0.000	0.000	0.000
	Normal(0, 1)	0.023	0.015	0.000	0.000	0.000	0.018	0.011	0.000	0.000	0.000
	MixNormal(2)	0.023	0.010	0.000	0.000	0.000	0.023	0.013	0.000	0.000	0.000
H_1	Beta(2, 0.5)	0.869	0.870	0.678	0.000	0.514	0.996	0.992	0.999	0.000	0.996
	Beta(0.5, 10)	0.945	0.973	0.784	0.000	0.867	0.996	0.999	0.999	0.000	0.999
	Beta(0.6, 10)	0.719	0.791	0.277	0.000	0.365	0.959	0.971	0.862	0.000	0.938
	Beta(0.7, 10)	0.389	0.551	0.036	0.000	0.043	0.631	0.712	0.279	0.000	0.401
	LogNormal(0, 1)	0.212	0.865	0.001	0.000	0.000	0.371	0.984	0.090	0.000	0.025
	LogNormal(0, 1.1)	0.344	0.951	0.029	0.002	0.010	0.591	0.997	0.403	0.002	0.223
	LogNormal(0, 1.2)	0.485	0.981	0.125	0.002	0.072	0.792	1.000	0.754	0.007	0.607
	MixNormal(3.5)	0.211	0.406	0.000	0.000	0.000	0.433	0.864	0.001	0.001	0.000
	MixNormal(4)	0.453	0.723	0.000	0.000	0.000	0.863	0.995	0.085	0.085	0.000
	MixNormal(4.5)	0.756	0.905	0.002	0.002	0.000	0.991	1.000	0.688	0.688	0.055
			n =					1000			
	Method	LRT	Trace	Split1	Split2	Split3	LRT	Trace	Split1	Split2	Split3
H_0	$\operatorname{Exp}(1)$	0.054	0.129	0.000	0.000	0.000	0.036	0.115	0.000	0.000	0.000
	Laplace(1)	0.000	0.001	0 000	0 000		0.025	0.941	0 000		0 000
	,	0.029	0.264	0.000	0.000	0.000		0.241	0.000	0.000	0.000
	Normal(0, 1)	0.018	0.011	0.000	0.000	0.000	0.007	0.005	0.000	0.000	0.000
	Normal(0, 1) MixNormal(2)	$\begin{array}{c} 0.018\\ 0.014\end{array}$	$\begin{array}{c} 0.011 \\ 0.015 \end{array}$	$0.000 \\ 0.000$	$0.000 \\ 0.000$	$0.000 \\ 0.000$	$0.007 \\ 0.009$	$\begin{array}{c} 0.005 \\ 0.010 \end{array}$	$0.000 \\ 0.000$	$0.000 \\ 0.000$	$0.000 \\ 0.000$
H_1	$ Normal(0, 1) \\ MixNormal(2) \\ Beta(2, 0.5) $	0.018 0.014 1.000	0.011 0.015 1.000	0.000 0.000 1.000	0.000 0.000 0.000	0.000 0.000 1.000	0.007 0.009 1.000	$\begin{array}{c} 0.005 \\ 0.010 \\ 1.000 \end{array}$	0.000 0.000 1.000	0.000 0.000 0.000	0.000 0.000 1.000
H_1		0.018 0.014 1.000 1.000	0.011 0.015 1.000 1.000	0.000 0.000 1.000 1.000	0.000 0.000 0.000 0.000	0.000 0.000 1.000 1.000	0.007 0.009 1.000 1.000	0.005 0.010 1.000 1.000	0.000 0.000 1.000 1.000	0.000 0.000 0.000 0.000	0.000 0.000 1.000 1.000
H_1		$\begin{array}{c} 0.018 \\ 0.014 \\ 1.000 \\ 1.000 \\ 0.997 \end{array}$	$\begin{array}{c} 0.011 \\ 0.015 \\ 1.000 \\ 1.000 \\ 0.998 \end{array}$	$\begin{array}{c} 0.000\\ 0.000\\ 1.000\\ 1.000\\ 0.996\end{array}$	0.000 0.000 0.000 0.000 0.000	$\begin{array}{c} 0.000\\ 0.000\\ 1.000\\ 1.000\\ 1.000\\ \end{array}$	$\begin{array}{c} 0.007 \\ 0.009 \\ 1.000 \\ 1.000 \\ 1.000 \end{array}$	$\begin{array}{c} 0.005 \\ 0.010 \\ 1.000 \\ 1.000 \\ 1.000 \end{array}$	$\begin{array}{c} 0.000\\ 0.000\\ 1.000\\ 1.000\\ 1.000\\ \end{array}$	0.000 0.000 0.000 0.000 0.000	$\begin{array}{c} 0.000\\ 0.000\\ \hline 1.000\\ 1.000\\ 1.000\\ \end{array}$
H_1	$\begin{array}{c} \text{Normal}(0, 1) \\ \text{MixNormal}(2) \\ \hline \text{Beta}(2, 0.5) \\ \text{Beta}(0.5, 10) \\ \text{Beta}(0.6, 10) \\ \text{Beta}(0.7, 10) \\ \end{array}$	$\begin{array}{c} 0.018 \\ 0.014 \\ \hline 1.000 \\ 0.997 \\ 0.845 \end{array}$	$\begin{array}{c} 0.011 \\ 0.015 \\ \hline 1.000 \\ 0.998 \\ 0.915 \end{array}$	$\begin{array}{c} 0.000\\ 0.000\\ \hline 1.000\\ 0.996\\ 0.744 \end{array}$	0.000 0.000 0.000 0.000 0.000 0.000	$\begin{array}{c} 0.000\\ 0.000\\ \hline 1.000\\ 1.000\\ 1.000\\ 0.877 \end{array}$	0.007 0.009 1.000 1.000 1.000 0.985	$\begin{array}{c} 0.005\\ 0.010\\ \hline 1.000\\ 1.000\\ 1.000\\ 0.995 \end{array}$	$\begin{array}{c} 0.000\\ 0.000\\ \hline 1.000\\ 1.000\\ 1.000\\ 0.992 \end{array}$	0.000 0.000 0.000 0.000 0.000 0.000	$\begin{array}{c} 0.000\\ 0.000\\ \hline 1.000\\ 1.000\\ 1.000\\ 0.999\end{array}$
H_1	$\begin{array}{c} \text{Normal}(0, 1) \\ \text{MixNormal}(2) \\ \hline \text{Beta}(2, 0.5) \\ \text{Beta}(0.5, 10) \\ \text{Beta}(0.6, 10) \\ \text{Beta}(0.7, 10) \\ \text{LogNormal}(0, 1) \end{array}$	$\begin{array}{c} 0.018\\ 0.014\\ \hline 1.000\\ 1.000\\ 0.997\\ 0.845\\ 0.579\\ \end{array}$	$\begin{array}{c} 0.011\\ 0.015\\ \hline 1.000\\ 1.000\\ 0.998\\ 0.915\\ 0.999\\ \end{array}$	$\begin{array}{c} 0.000\\ 0.000\\ \hline 1.000\\ 1.000\\ 0.996\\ 0.744\\ 0.524 \end{array}$	$\begin{array}{c} 0.000\\ 0.000\\ 0.000\\ 0.000\\ 0.000\\ 0.000\\ 0.010\\ \end{array}$	$\begin{array}{c} 0.000\\ 0.000\\ \hline 1.000\\ 1.000\\ 1.000\\ 0.877\\ 0.270\\ \end{array}$	$\begin{array}{c} 0.007 \\ 0.009 \\ \hline 1.000 \\ 1.000 \\ 1.000 \\ 0.985 \\ 0.829 \end{array}$	$\begin{array}{c} 0.005\\ 0.010\\ \hline 1.000\\ 1.000\\ 1.000\\ 0.995\\ 1.000\\ \end{array}$	$\begin{array}{c} 0.000\\ 0.000\\ \hline 1.000\\ 1.000\\ 1.000\\ 0.992\\ 0.968 \end{array}$	0.000 0.000 0.000 0.000 0.000 0.000 0.014	$\begin{array}{c} 0.000\\ 0.000\\ \hline 1.000\\ 1.000\\ 0.999\\ 0.845 \end{array}$
H_1	$\begin{array}{c} \text{Normal}(0, 1) \\ \text{MixNormal}(2) \\ \hline \text{Beta}(2, 0.5) \\ \text{Beta}(0.5, 10) \\ \text{Beta}(0.6, 10) \\ \text{Beta}(0.7, 10) \\ \text{LogNormal}(0, 1) \\ \text{LogNormal}(0, 1.1) \end{array}$	$\begin{array}{c} 0.018\\ 0.014\\ \hline 1.000\\ 0.997\\ 0.845\\ 0.579\\ 0.794\\ \end{array}$	$\begin{array}{c} 0.011\\ 0.015\\ \hline 1.000\\ 0.998\\ 0.915\\ 0.999\\ 1.000\\ \end{array}$	$\begin{array}{c} 0.000\\ 0.000\\ \hline 1.000\\ 1.000\\ 0.996\\ 0.744\\ 0.524\\ 0.899\\ \end{array}$	$\begin{array}{c} 0.000\\ 0.000\\ 0.000\\ 0.000\\ 0.000\\ 0.000\\ 0.010\\ 0.011\\ \end{array}$	0.000 0.000 1.000 1.000 0.877 0.270 0.766	$\begin{array}{c} 0.007\\ 0.009\\ 1.000\\ 1.000\\ 1.000\\ 0.985\\ 0.829\\ 0.973\\ \end{array}$	$\begin{array}{c} 0.005\\ 0.010\\ \hline 1.000\\ 1.000\\ 0.995\\ 1.000\\ 1.000\\ 1.000\\ \end{array}$	$\begin{array}{c} 0.000\\ 0.000\\ \hline 1.000\\ 1.000\\ 0.992\\ 0.968\\ 0.999\end{array}$	$\begin{array}{c} 0.000\\ 0.000\\ 0.000\\ 0.000\\ 0.000\\ 0.000\\ 0.014\\ 0.047\\ \end{array}$	$\begin{array}{c} 0.000\\ 0.000\\ \hline 1.000\\ 1.000\\ 0.999\\ 0.845\\ 0.997\\ \end{array}$
H_1	$\begin{array}{c} \text{Normal}(0, 1) \\ \text{MixNormal}(2) \\ \hline \text{Beta}(2, 0.5) \\ \text{Beta}(0.5, 10) \\ \text{Beta}(0.6, 10) \\ \text{Beta}(0.7, 10) \\ \text{LogNormal}(0, 1) \\ \text{LogNormal}(0, 1.1) \\ \text{LogNormal}(0, 1.2) \end{array}$	$\begin{array}{c} 0.018\\ 0.014\\ \hline 1.000\\ 0.997\\ 0.845\\ 0.579\\ 0.794\\ 0.943\\ \end{array}$	$\begin{array}{c} 0.011\\ 0.015\\ \hline 1.000\\ 0.998\\ 0.915\\ 0.999\\ 1.000\\ 1.000\\ \hline \end{array}$	$\begin{array}{c} 0.000\\ 0.000\\ \hline 1.000\\ 0.996\\ 0.744\\ 0.524\\ 0.899\\ 0.997\\ \end{array}$	$\begin{array}{c} 0.000\\ 0.000\\ 0.000\\ 0.000\\ 0.000\\ 0.000\\ 0.010\\ 0.011\\ 0.019\\ \end{array}$	$\begin{array}{c} 0.000\\ 0.000\\ \hline 1.000\\ 1.000\\ 1.000\\ 0.877\\ 0.270\\ 0.766\\ 0.986\end{array}$	$\begin{array}{c} 0.007\\ 0.009\\ 1.000\\ 1.000\\ 1.000\\ 0.985\\ 0.829\\ 0.973\\ 0.998\\ \end{array}$	$\begin{array}{c} 0.005\\ 0.010\\ \hline 1.000\\ 1.000\\ 0.995\\ \hline 1.000\\ 1.000\\ 1.000\\ 1.000\\ \end{array}$	$\begin{array}{c} 0.000\\ 0.000\\ \hline 1.000\\ 1.000\\ 0.992\\ 0.968\\ 0.999\\ 1.000\\ \end{array}$	$\begin{array}{c} 0.000\\ 0.000\\ 0.000\\ 0.000\\ 0.000\\ 0.000\\ 0.014\\ 0.047\\ 0.054\\ \end{array}$	$\begin{array}{c} 0.000\\ 0.000\\ \hline 1.000\\ 1.000\\ 1.000\\ 0.999\\ 0.845\\ 0.997\\ 1.000\\ \end{array}$
<u> </u>	$\begin{array}{c} \text{Normal}(0, 1) \\ \text{MixNormal}(2) \\ \hline \text{Beta}(2, 0.5) \\ \text{Beta}(0.5, 10) \\ \text{Beta}(0.6, 10) \\ \text{Beta}(0.7, 10) \\ \text{LogNormal}(0, 1) \\ \text{LogNormal}(0, 1.1) \\ \text{LogNormal}(0, 1.2) \\ \text{MixNormal}(3.5) \end{array}$	$\begin{array}{c} 0.018\\ 0.014\\ \hline 1.000\\ 0.997\\ 0.845\\ 0.579\\ 0.794\\ 0.943\\ 0.644\\ \end{array}$	$\begin{array}{c} 0.011\\ 0.015\\ \hline 1.000\\ 0.998\\ 0.915\\ 0.999\\ 1.000\\ 1.000\\ 0.997\\ \end{array}$	$\begin{array}{c} 0.000\\ 0.000\\ \hline 1.000\\ 0.996\\ 0.744\\ 0.524\\ 0.899\\ 0.997\\ 0.059\end{array}$	$\begin{array}{c} 0.000\\ 0.000\\ 0.000\\ 0.000\\ 0.000\\ 0.000\\ 0.010\\ 0.011\\ 0.019\\ 0.059\\ \end{array}$	$\begin{array}{c} 0.000\\ 0.000\\ \hline 1.000\\ 1.000\\ 0.877\\ 0.270\\ 0.766\\ 0.986\\ 0.000\\ \end{array}$	$\begin{array}{c} 0.007\\ 0.009\\ 1.000\\ 1.000\\ 1.000\\ 0.985\\ 0.829\\ 0.973\\ 0.998\\ 0.851\\ \end{array}$	$\begin{array}{c} 0.005\\ 0.010\\ \hline 1.000\\ 1.000\\ 0.995\\ 1.000\\ 1.000\\ 1.000\\ 1.000\\ 1.000\\ \end{array}$	$\begin{array}{c} 0.000\\ 0.000\\ \hline 1.000\\ 1.000\\ 0.992\\ 0.968\\ 0.999\\ 1.000\\ 0.713\\ \end{array}$	$\begin{array}{c} 0.000\\ 0.000\\ 0.000\\ 0.000\\ 0.000\\ 0.000\\ 0.014\\ 0.047\\ 0.054\\ 0.713\\ \end{array}$	$\begin{array}{c} 0.000\\ 0.000\\ \hline 1.000\\ 1.000\\ 0.999\\ 0.845\\ 0.997\\ 1.000\\ 0.100\\ \end{array}$
H_1	$\begin{array}{c} \text{Normal}(0, 1) \\ \text{MixNormal}(2) \\ \hline \text{Beta}(2, 0.5) \\ \text{Beta}(0.5, 10) \\ \text{Beta}(0.6, 10) \\ \text{Beta}(0.7, 10) \\ \text{LogNormal}(0, 1) \\ \text{LogNormal}(0, 1.1) \\ \text{LogNormal}(0, 1.2) \\ \text{MixNormal}(3.5) \\ \text{MixNormal}(4) \end{array}$	$\begin{array}{c} 0.018\\ 0.014\\ \hline 1.000\\ 0.997\\ 0.845\\ 0.579\\ 0.794\\ 0.943\\ 0.644\\ 0.984\\ \end{array}$	$\begin{array}{c} 0.011\\ 0.015\\ \hline 1.000\\ 0.998\\ 0.915\\ 0.999\\ 1.000\\ 1.000\\ 0.997\\ 1.000\\ \end{array}$	$\begin{array}{c} 0.000\\ 0.000\\ \hline 1.000\\ 0.996\\ 0.744\\ 0.524\\ 0.899\\ 0.997\\ 0.059\\ 0.860\\ \end{array}$	$\begin{array}{c} 0.000\\ 0.000\\ 0.000\\ 0.000\\ 0.000\\ 0.000\\ 0.010\\ 0.011\\ 0.019\\ 0.059\\ 0.860\\ \end{array}$	$\begin{array}{c} 0.000\\ 0.000\\ \hline 1.000\\ 1.000\\ 0.877\\ 0.270\\ 0.766\\ 0.986\\ 0.000\\ 0.141\\ \end{array}$	$\begin{array}{c} 0.007\\ 0.009\\ \hline 1.000\\ 1.000\\ 0.985\\ 0.829\\ 0.973\\ 0.998\\ 0.851\\ 0.999\end{array}$	$\begin{array}{c} 0.005\\ 0.010\\ \hline 1.000\\ 1.000\\ 0.995\\ 1.000\\ 1.000\\ 1.000\\ 1.000\\ 1.000\\ 1.000\\ 1.000\\ \end{array}$	$\begin{array}{c} 0.000\\ 0.000\\ \hline 1.000\\ 1.000\\ 0.992\\ 0.968\\ 0.999\\ 1.000\\ 0.713\\ 1.000\\ \end{array}$	$\begin{array}{c} 0.000\\ 0.000\\ 0.000\\ 0.000\\ 0.000\\ 0.000\\ 0.014\\ 0.047\\ 0.054\\ 0.713\\ 1.000\\ \end{array}$	$\begin{array}{c} 0.000\\ 0.000\\ \hline 1.000\\ 1.000\\ 0.999\\ 0.845\\ 0.997\\ 1.000\\ 0.100\\ 0.824\\ \end{array}$
H ₁	$\begin{array}{c} \text{Normal}(0, 1) \\ \text{MixNormal}(2) \\ \hline \text{Beta}(2, 0.5) \\ \text{Beta}(0.5, 10) \\ \text{Beta}(0.6, 10) \\ \text{Beta}(0.7, 10) \\ \text{LogNormal}(0, 1) \\ \text{LogNormal}(0, 1.1) \\ \text{LogNormal}(0, 1.2) \\ \text{MixNormal}(3.5) \end{array}$	$\begin{array}{c} 0.018\\ 0.014\\ \hline 1.000\\ 0.997\\ 0.845\\ 0.579\\ 0.794\\ 0.943\\ 0.644\\ \end{array}$	$\begin{array}{c} 0.011\\ 0.015\\ \hline 1.000\\ 0.998\\ 0.915\\ 0.999\\ 1.000\\ 1.000\\ 0.997\\ \end{array}$	$\begin{array}{c} 0.000\\ 0.000\\ \hline 1.000\\ 0.996\\ 0.744\\ 0.524\\ 0.899\\ 0.997\\ 0.059\end{array}$	$\begin{array}{c} 0.000\\ 0.000\\ 0.000\\ 0.000\\ 0.000\\ 0.000\\ 0.010\\ 0.011\\ 0.019\\ 0.059\\ \end{array}$	$\begin{array}{c} 0.000\\ 0.000\\ \hline 1.000\\ 1.000\\ 0.877\\ 0.270\\ 0.766\\ 0.986\\ 0.000\\ \end{array}$	$\begin{array}{c} 0.007\\ 0.009\\ 1.000\\ 1.000\\ 1.000\\ 0.985\\ 0.829\\ 0.973\\ 0.998\\ 0.851\\ \end{array}$	$\begin{array}{c} 0.005\\ 0.010\\ \hline 1.000\\ 1.000\\ 0.995\\ 1.000\\ 1.000\\ 1.000\\ 1.000\\ 1.000\\ \end{array}$	$\begin{array}{c} 0.000\\ 0.000\\ \hline 1.000\\ 1.000\\ 0.992\\ 0.968\\ 0.999\\ 1.000\\ 0.713\\ \end{array}$	$\begin{array}{c} 0.000\\ 0.000\\ 0.000\\ 0.000\\ 0.000\\ 0.000\\ 0.014\\ 0.047\\ 0.054\\ 0.713\\ \end{array}$	$\begin{array}{c} 0.000\\ 0.000\\ \hline 1.000\\ 1.000\\ 0.999\\ 0.845\\ 0.997\\ 1.000\\ 0.100\\ \end{array}$

Table 4: Comparison of the proposed NPLRT testing for log-concavity with the trace test and split LRT at sample sizes n = 100, 250, 500, 1000 under both H_0 and H_1 .

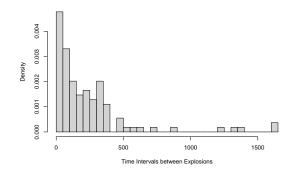


Figure 3: Histogram of the coal-mining accidents data (n = 109)

6 Real Data Examples

6.1 Coal-mining accidents

[54] considered the time intervals between explosions in British mines that resulted in the loss of ten lives or more from 1875 to 1951. The dataset, comprising 109 observations, is also presented in the same paper. A histogram of the data suggests the density should be decreasing; see Figure 3. In particular, [54] fitted an exponential distribution to the data. More recently, [55] proposed a method called the α -power transformation to introduce an extra parameter to a family of parametric distributions and applied their proposed method to this coal-mining accidents data.

We tested whether the underlying density is decreasing by applying our proposed LRT along with L_2, L'_2, L_∞ tests for comparisons. The resulting *p*-values were 0.16, 0.64, 0.61, and 0.70, respectively. Since these *p*-values are not small, a model with decreasing density is considered plausible. Thus, if a nonparametric method without any tuning parameter is desired, the Grenander estimator may be used. If one wishes to obtain a smoother nonparametric estimate and/or needs to account for the inconsistency of the Grenander estimator at 0, a smoothed Grenander estimator can be utilized; see [14].

6.2 Hospital length of stay

Understanding and modeling hospital length of stay, which refers to the number of days that a patient will remain in hospital, is important as it is a useful indicator of resource utilization and cost-efficiency. [56] empirically found that the length of stay of patients in departments of geriatric medicine fits extremely well with a mixture of two exponential distributions and proposed a compartmental model to explain this observation. This implies that the density is completely monotone. More generally, the length of stay depends on patient diagnoses and characteristics [57, 58].

Here, we consider the hospital length of stay data from Microsoft Machine Learning Server⁴. We consider the two subgroups of patients that were flagged for renal disease and

 $^{^{4}}$ https://github.com/Microsoft/ML-Server

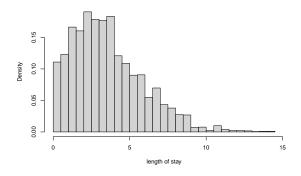


Figure 4: Histogram of the LoS for renal group (n=3642)

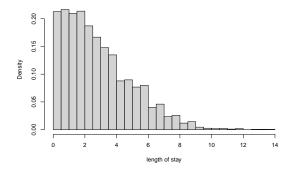


Figure 5: Histogram of the LoS for the substance dependence group (n=6306)

substance dependence during encounter. Since there are a large number of tied data, we break the ties by assuming the length of stay is uniformly distributed within the day so that a standard uniform random variable is added to each data. Histograms for these two subgroups are shown in Figures 4 and 5, respectively.

From Figure 4, the density of the LoS for the renal group is unlikely to be decreasing. The p-values of the NPLRT test and the other 3 tests for decreasing density, as discussed in Section 5, are all 0. Based on the figure, one might suspect a log-concave density may fit. However, the p-value of our NPLRT test for log-concavity is 0.026, suggesting a log-concave density may not fit well.

For the substance dependence group, the *p*-value for testing whether the density is decreasing is 0.170, and the *p*-values of the other 3 tests are also greater than 0.05. Thus, we do not reject the null hypothesis that it is decreasing. From Figure 5, the density does not appear to be convex, and our NPLRT confirms this (*p*-value is 0).

6.3 Reliability

[22] considered modeling the reliability of a certain device. The data, available in the R package logcondens, exhibited a skewed and non-Gaussian distribution. A kernel density

estimator with a small bandwidth revealed a multimodal distribution curve, while a large bandwidth tended to overestimate the variance and place excessive emphasis on the tails. [22] employed a slightly smoothed version of the log-concave MLE, which is also log-concave. We applied our LRT to this data to test for log-concavity. The resulting p-value is 0.995, indicating that a log-concave density provides a good fit to the data, consistent with the findings in [22].

7 Discussion

In this paper, we studied a nonparametric likelihood ratio test for univariate shape-constrained densities, focusing on the classes of k-monotonicity, complete monotonicity, and log-concavity. A universal asymptotic null distribution is derived, and a bootstrap simulation procedure for determining the critical values of the null distribution is shown to be valid. Consistency of the test is also established. Our empirical findings suggest that the proposed test is competitive when compared to other methods. One of the key advantages of our method is that it does not require strong assumptions about the underlying density in order to establish the asymptotic null distribution, the consistency of test, and the validity of a bootstrap procedure. In contrast, L_p -distance-based tests often require additional assumptions on the underlying density in order to establish, for example, the asymptotic null distribution. In the following, we discuss some additional remarks and related problems.

First, the NPLRT proposed in this article is not restricted to testing the classes of k-monotone, completely monotone, and log-concave densities. It is also valid for testing parametric classes of densities where we usually have $\frac{1}{n}\sum_{i=1}^{n}\log\frac{\hat{f}_n(X_i)}{f_0(X_i)} = O_p(n^{-1})$. It can also be applied to other nonparametric class of densities that may not be shape-constrained, for instance, the class of α -Holder densities:

$$\mathcal{P}_{\alpha} := \{ f : [0,1] \to \mathbb{R}, |f(x) - f(y)| \le M |x - y|^{\alpha}, \\ x, y \in [0,1] \},$$

where M > 0 and $\alpha > 0$. If f_0 is bounded away from 0 and $\alpha > 1/2$, one can obtain the rate $h(\hat{f}_n, f_0) = O_p(n^{-\alpha/(2\alpha+1)})$ and $\frac{1}{n} \sum_{i=1}^n \log \frac{\hat{f}_n(X_i)}{f_0(X_i)} = O_p(n^{-2\alpha/(2\alpha+1)})$; see Example 7.4.6 in [43]. Thus, $\sqrt{n\nu}S_n = o_p(1)$ under the null hypothesis when ν does not grow too fast, and the asymptotic null distribution would be valid. On the other hand, when $\alpha < 1/2$, [59] showed that the rate of convergence of MLE in Hellinger distance is not better than $(n(\log n))^{-\alpha/2}$. In this case, Theorem 2.1 does not apply because S_n becomes the dominating term under H_0 .

While our proposed likelihood ratio test makes use of a histogram-type estimator because the MLE for the class of all densities do not exist, such a modification is not necessary when a smaller class of alternatives is used in which the MLE exists. For instance, suppose we want to test the hypothesis that $H_0: f_0$ is 2-monotone versus $H_1: f_0$ is 1-monotone but not 2-monotone. Denote $\hat{f}_{n,k}$ as the k-monotone MLE. Then, the log-likelihood ratio

$$\Lambda_n := -\frac{1}{n} \log \frac{\prod_{i=1}^n \hat{f}_{n,2}(X_i)}{\prod_{i=1}^n \hat{f}_{n,1}(X_i)}$$

is well-defined. We can expand Λ_n as

$$\Lambda_n = \frac{1}{n} \sum_{i=1}^n \log \frac{\hat{f}_{n,1}(X_i)}{f_0(X_i)} - \frac{1}{n} \sum_{i=1}^n \log \frac{\hat{f}_{n,2}(X_i)}{f_0(X_i)}$$

In Theorem 3.4, we already know $\frac{1}{n}\sum_{i=1}^{n}\log\frac{\hat{f}_{n,1}(X_i)}{f_0(X_i)} = O_p(n^{-2/3})$ and $\frac{1}{n}\sum_{i=1}^{n}\log\frac{\hat{f}_{n,2}(X_i)}{f_0(X_i)} = O_p(n^{-4/5})$ under some mild regularity conditions. Therefore, to determine the asymptotic distribution of Λ_n , it suffices to study that of $\frac{1}{n}\sum_{i=1}^{n}\log\frac{\hat{f}_{n,1}(X_i)}{f_0(X_i)}$. In Theorem 4.1, we have shown that

$$\frac{1}{\sqrt{n}}\sum_{i=1}^{n}\log\frac{\hat{f}_{n,1}(X_i)}{f_0(X_i)} = (\mu_{2,f_0}^2 + \kappa_{f_0})n^{-1/6} + O_p(n^{-1/3+\delta}).$$

A more detailed analysis is needed to establish its asymptotic distribution and to investigate whether bootstrap procedure is valid.

Some multivariate extensions of spacings has been considered in the literature, see for example [60, 61, 62]. Goodness-of-fit test for parametric multivariate distribution using multivariate spacings is an under-explored area, and extensions to multivariate shape-constraint distributions remain to be studied in the future.

Acknowledgments

Phillip Yam thanks Columbia University for the kind invitation to be a visiting faculty member in the Department of Statistics during his sabbatical leave.

Funding

Kwun Chuen Gary Chan acknowledges the financial supports from US National Institutes of Health grant R01 HL 122212 and US National Science Foundation grant DMS 1711952. Hok Kan Ling acknowledges the financial supports from RGPIN-2021-03124. Chuan-Fa Tang acknowledges the financial supports from US National Institutes of Health grant R01 HL 122212 and The Chinese University of Hong Kong for the kind invitation for visits in the Department of Statistics. Phillip Yam acknowledges the financial supports from HKGRF-14300717 with the project title "New kinds of Forward-backward Stochastic Systems with Applications", HKGRF-14300319 with the project title "Shape-constrained Inference: Testing for Monotonicity", and Direct Grant for Research 2014/15 (Project No. 4053141 offered by CUHK.

8 Proofs for Section 2

8.1 Proofs for Sections 2.1 and 2.2

Proof of (2). Using the definition of $f_{n,\nu}^H$,

$$\begin{split} &-\frac{1}{n}\sum_{i=1}^{n}\log\frac{f_{0}(X_{i})}{f_{n,\nu}^{H}(X_{i})} \\ &=-\frac{1}{n}\sum_{j=0,\dots,\frac{n-1}{\nu}-1}\left(\sum_{l=1}^{\nu}\log\frac{f_{0}(Z_{j\nu+l+1})}{f_{n,\nu}^{H}(Z_{j\nu+l+1})}\right) - \frac{1}{n}\log\frac{f_{0}(Z_{1})}{f_{n,\nu}^{H}(Z_{1})} \\ &=-\frac{1}{n}\sum_{j=0,\dots,\frac{n-1}{\nu}-1}\left(\sum_{l=1}^{\nu}\log\frac{f_{0}(Z_{j\nu+l+1})(Z_{(j+1)\nu+1}-Z_{j\nu+1})}{\nu/(n-1)}\right) - \frac{1}{n}\log\frac{f_{0}(Z_{1})}{f_{n,\nu}^{H}(Z_{1})} \\ &=-\frac{1}{n}\sum_{j=0,\dots,\frac{n-1}{\nu}-1}\left(\sum_{l=1}^{\nu}\log\frac{f_{0}(Z_{j\nu+l+1})(Z_{(j+1)\nu+1}-Z_{j\nu+1})}{F_{0}(Z_{(j+1)\nu+1})-F_{0}(Z_{j\nu+1})} + \nu\log\frac{F_{0}(Z_{(j+1)\nu+1})-F_{0}(Z_{j\nu+1})}{\nu/(n-1)}\right) \\ &-\frac{1}{n}\log\frac{f_{0}(Z_{1})}{f_{n,\nu}^{H}(Z_{1})} \\ &=M_{n}+R_{n}, \end{split}$$

where the last equality follows from the definitions of M_n and R_n .

Before we prove Theorems 2.1, 2.2, and 2.3, we first define some additional notations and establish several lemmas.

Let E_1, \ldots, E_{n+1} be i.i.d. standard exponential random variables. Denote $\tilde{E}_j := \sum_{l=j\nu+2}^{(j+1)\nu+1} E_l$ for $j = 0, \ldots, \frac{n-1}{\nu} - 1$. Then, \tilde{E}_j 's are i.i.d. random variables following the Gamma distribution with shape parameter ν and scale parameter 1. Define

$$Y_n := \frac{1}{n} \sum_{\substack{j=0,\dots,\frac{n-1}{\nu}-1}} (\tilde{E}_j - \nu) + \frac{1}{n-1} (E_1 + E_{n+1}).$$

The following Lemma 8.1 decomposes M_n into a deterministic part, a term involving independent and identically distributed random variables (M_{1n} below), and a remainder term, which is shown to be asymptotically negligible in Lemma 8.2. With the help of Lemma 8.3, the asymptotic distribution of M_{1n} is established in Lemma 8.4.

Lemma 8.1. We have

$$M_n - \frac{n-1}{n}\log\nu \stackrel{d}{=} M_{1n} + M_{2n}$$

where

$$M_{1n} := \frac{1}{n} \sum_{j=0,\dots,\frac{n-1}{\nu}-1} \left(\tilde{E}_j - \nu - \nu \log \tilde{E}_j \right),$$
$$M_{2n} := \frac{1}{n-1} (E_1 + E_{n+1}) - \frac{Y_n}{n} - (1 - n^{-1}) \frac{Y_n Y_n^*}{1 + Y_n^*},$$

and Y_n^* lies between 0 and Y_n .

Proof of Lemma 8.1. Note that $(F_0(Z_1), \ldots, F_0(Z_n))$ and $(U_{(1)}, \ldots, U_{(n)})$ have the same distribution, where $U_{(i)}$'s are the order statistics from a random sample from Uniform(0, 1) with sample size n. Also,

$$(U_{(1)}, U_{(2)} - U_{(1)}, \dots, U_{(n)} - U_{(n-1)}) \stackrel{d}{=} \left(\frac{E_1}{\sum_{h=1}^{n+1} E_h}, \dots, \frac{E_n}{\sum_{h=1}^{n+1} E_h}\right),$$

where E_h 's are independent random variables each following the standard exponential distribution with mean 1; see, for example, Theorem 2.2 in [37]. Therefore,

$$(F_0(Z_{\nu+1}) - F_0(Z_1), F_0(Z_{2\nu+1}) - F_0(Z_{\nu+1}), \dots, F_0(Z_n) - F_0(Z_{n-\nu})) \stackrel{d}{=} (U_{(\nu+1)} - U_{(1)}, U_{(2\nu+1)} - U_{(\nu+1)}, \dots, U_{(n)} - U_{(n-\nu)}) \stackrel{d}{=} \left(\frac{\sum_{l=2}^{\nu+1} E_l}{\sum_{h=1}^{n+1} E_h}, \frac{\sum_{l=\nu+2}^{2\nu+1} E_l}{\sum_{h=1}^{n+1} E_h}, \dots, \frac{\sum_{l=n-\nu+1}^{n} E_l}{\sum_{h=1}^{n+1} E_h} \right).$$

Then, by the definition of \tilde{E}_j ,

$$M_{n} \stackrel{d}{=} -\frac{\nu}{n} \sum_{j=0,\dots,\frac{n-1}{\nu}-1} \log \left(\frac{\sum_{l=j\nu+2}^{(j+1)\nu+1} E_{l}}{\frac{\nu}{n-1} \sum_{h=1}^{n+1} E_{h}} \right)$$
$$= -\frac{\nu}{n} \sum_{j=0,\dots,\frac{n-1}{\nu}-1} \log \left(\sum_{l=j\nu+2}^{(j+1)\nu+1} E_{l} \right) + \frac{n-1}{n} \log \left(\frac{\nu}{n-1} \sum_{h=1}^{n+1} E_{h} \right)$$
$$= -\frac{\nu}{n} \sum_{j=0,\dots,\frac{n-1}{\nu}-1} \log \tilde{E}_{j} + \frac{n-1}{n} \log \left(\frac{\nu}{n-1} \sum_{j=0,\dots,\frac{n-1}{\nu}-1} \tilde{E}_{j} + \frac{\nu}{n-1} (E_{1} + E_{n+1}) \right).$$

As $\mathbb{E}(\tilde{E}_j) = \nu$, we write

$$\begin{split} M_n &\stackrel{d}{=} -\frac{\nu}{n} \sum_{\substack{j=0,\dots,\frac{n-1}{\nu}-1}} \log \tilde{E}_j + \frac{n-1}{n} \log \left(\nu + \frac{\nu}{n-1} \sum_{\substack{j=0,\dots,\frac{n-1}{\nu}-1}} (\tilde{E}_j - \nu) + \frac{\nu}{n-1} (E_1 + E_{n+1}) \right) \\ &= -\frac{\nu}{n} \sum_{\substack{j=0,\dots,\frac{n-1}{\nu}-1}} \log \tilde{E}_j + \frac{n-1}{n} \log \nu + \frac{n-1}{n} \log (1+Y_n) \,, \end{split}$$

where the last equality follows from the definition of Y_n . By Taylor's theorem,

$$\log(1+Y_n) = \frac{Y_n}{1+Y_n^*} = Y_n - \frac{Y_n Y_n^*}{1+Y_n^*}$$

where Y_n^* lies between 0 and Y_n . Thus,

$$M_n \stackrel{d}{=} -\frac{\nu}{n} \sum_{\substack{j=0,\dots,\frac{n-1}{\nu}-1}} \log \tilde{E}_j + \frac{n-1}{n} \log \nu + Y_n - \frac{Y_n}{n} - (1-n^{-1}) \frac{Y_n Y_n^*}{1+Y_n^*}.$$

The claim in the lemma follows from the definitions of Y_n, M_{1n} and M_{2n} .

Lemma 8.2. Suppose that $\nu = o(n)$. Then, $\sqrt{n}Y_n \xrightarrow{d} N(0,1)$ and $M_{2n} = O_p(n^{-1})$. Proof of Lemma 8.2. First, note that E_1 and E_{n+1} are $O_p(1)$. Thus,

$$Y_n = \frac{1}{n} \sum_{j=0,\dots,\frac{n-1}{\nu}-1} (\tilde{E}_j - \nu) + O_p(n^{-1}).$$

Note that

$$\sum_{i=0,\dots,\frac{n-1}{\nu}-1} \operatorname{Var}(\tilde{E}_j) = \frac{n-1}{\nu} \cdot \nu = n-1.$$

By the Lindeberg's central limit theorem, if for all $\varepsilon > 0$, we have

j

$$\lim_{n \to \infty} \frac{1}{n-1} \sum_{j=0,\dots,\frac{n-1}{\nu}-1} \mathbb{E}((\tilde{E}_j - \nu)^2 \mathbb{1}(|\tilde{E}_j - \nu| > \varepsilon \sqrt{n-1})) = 0,$$
(10)

then

$$\frac{1}{\sqrt{n-1}} \sum_{j=0,\dots,\frac{n-1}{\nu}-1} (\tilde{E}_j - \nu) \stackrel{d}{\to} N(0,1)$$

so that $\sqrt{n}Y_n \xrightarrow{d} N(0,1)$ by Slutsky's theorem. Now, we verify the Lindeberg's condition (10). Fix $\varepsilon > 0$. Since \tilde{E}_j 's have the same distribution,

$$\frac{1}{n-1} \sum_{j=0,\dots,\frac{n-1}{\nu}-1} \mathbb{E}((\tilde{E}_j - \nu)^2 \mathbb{1}(|\tilde{E}_j - \nu| > \varepsilon \sqrt{n-1})) = \frac{1}{\nu} \mathbb{E}((\tilde{E}_1 - \nu)^2 \mathbb{1}(|\tilde{E}_1 - \nu| > \varepsilon \sqrt{n-1})).$$

Note that

$$\mathbb{E}\left(\frac{\tilde{E}_1 - \nu}{\sqrt{n-1}}\right)^2 = \frac{\nu}{n-1} \to 0$$

as $n \to \infty$ since $\nu = o(n)$. Thus, $|\tilde{E}_1 - \nu| / \sqrt{n-1} \xrightarrow{\mathbb{P}} 0$. For any $\varepsilon' > 0$,

$$\mathbb{P}((\tilde{E}_j - \nu)^2 \mathbb{1}(|\tilde{E}_j - \nu| > \varepsilon \sqrt{n-1})) > \varepsilon') \le \mathbb{P}(|\tilde{E}_1 - \nu| / \sqrt{n-1} > \varepsilon) \to 0,$$

as $n \to \infty$. Thus, $(\tilde{E}_j - \nu)^2 \mathbb{1}(|\tilde{E}_j - \nu| > \varepsilon \sqrt{n-1}) \xrightarrow{\mathbb{P}} 0$. As

$$\frac{1}{\nu}(\tilde{E}_j - \nu)^2 \mathbb{1}(|\tilde{E}_j - \nu| > \varepsilon \sqrt{n-1}) \le \frac{(\tilde{E}_j - \nu)^2}{\nu}$$

and

$$\mathbb{E}\left(\frac{(\tilde{E}_j-\nu)^2}{\nu}\right) = 1,$$

we have, by the dominated convergence theorem,

$$\frac{1}{\nu}\mathbb{E}((\tilde{E}_1 - \nu)^2 \mathbb{1}(|\tilde{E}_1 - \nu| > \varepsilon\sqrt{n-1})) \to 0$$

as $n \to \infty$, verifying (10). For the claim that $M_{2n} = O_p(n^{-1})$, observe that $|Y_n^*| \le |Y_n| = O_p(n^{-1/2})$. Therefore,

$$M_{2n} = \frac{O_p(1)}{n} + \frac{O_p(n^{-1/2})}{n} + \frac{O_p(n^{-1/2})O_p(n^{-1/2})}{1 + O_p(n^{-1/2})} = O_p(n^{-1}).$$

Recall that $\Gamma(\cdot), \psi(\cdot)$ and $\psi_1(\cdot)$ denote the gamma, diagamma, and trigamma functions, respectively. It is well known that the log-Gamma random variable log \tilde{E}_j has an expected value of $\psi(\nu)$ and variance of $\psi_1(\nu)$. For completeness, these results are provided in Lemma 8.3 (a) and (b).

Lemma 8.3. Let $Y \sim Gamma(\nu, 1)$. We have

- (a) For $m \in \mathbb{N}$, $\mathbb{E}((\log(Y))^m) = \Gamma^{(m)}(\nu)/\Gamma(\nu)$, where $\Gamma^{(m)}$ is the mth derivative of Γ . In particular, $\mathbb{E}(\log(Y)) = \psi(\nu)$;
- (b) $\operatorname{Var}(\log(Y)) = \psi_1(\nu);$
- (c) $\operatorname{Cov}(Y, \log(Y)) = 1.$

Proof of Lemma 8.3. (a) First, the density of $\log Y$ is given by

$$f_{\log Y}(y) = \frac{1}{\Gamma(\nu)} e^{y\nu} e^{-e^y}, \quad y \in \mathbb{R}.$$

Thus, for any $y \in \mathbb{R}$ and $m \in \mathbb{N}$,

$$\frac{d^m}{d\nu^m} e^{y\nu} e^{-e^y} = y^m e^{y\nu} e^{-e^y} = \Gamma(\nu) y^m f_{\log Y}(y).$$

Integrating both sides of the above equation with respect to y,

$$\Gamma(\nu)\mathbb{E}((\log Y)^m) = \int_{-\infty}^{\infty} \frac{d^m}{d\nu^m} e^{y\nu} e^{-e^y} dy = \frac{d^m}{d\nu^m} \int_{-\infty}^{\infty} e^{y\nu} e^{-e^y} dy = \Gamma^{(m)}(\nu).$$

In particular, $\mathbb{E}(\log(Y)) = \Gamma'(\nu) / \Gamma(\nu) = \frac{d}{d\nu} \log \Gamma(\nu) = \psi(\nu).$

(b)
$$\operatorname{Var}(\log(Y)) = \frac{\Gamma''(\nu)}{\Gamma(\nu)} - \psi^2(\nu) = \frac{d}{d\nu}\psi(\nu) = \psi_1(\nu).$$

(c) First,

$$\mathbb{E}(Y\log(Y)) = \int_{-\infty}^{\infty} \frac{1}{\Gamma(\nu)} e^y y e^{y\nu} e^{-e^y} dy = \frac{1}{\Gamma(\nu)} \int_{-\infty}^{\infty} \frac{d}{d\nu} e^{y(\nu+1)} e^{-e^y} dy$$
$$= \frac{1}{\Gamma(\nu)} \frac{d}{d\nu} \int_{-\infty}^{\infty} e^{y(\nu+1)} e^{-e^y} dy = \frac{\Gamma'(\nu+1)}{\Gamma(\nu)} = \frac{\Gamma(\nu+1)}{\Gamma(\nu)} \cdot \frac{\Gamma'(\nu+1)}{\Gamma(\nu+1)}$$
$$= \nu \psi(\nu+1).$$

Using the recurrence relation $\psi(\nu + 1) = \psi(\nu) + 1/\nu$, we obtain

$$Cov(Y, log(Y)) = \nu\psi(\nu+1) - \nu\psi(\nu) = \nu(\psi(\nu+1) - \psi(\nu)) = \nu \cdot \frac{1}{\nu} = 1.$$

Lemma 8.4. If $\nu = o(n)$, then

$$\frac{1}{\sqrt{\frac{n-1}{\nu}(\nu^2\psi_1(\nu)-\nu)}}\sum_{j=0,\dots,\frac{n-1}{\nu}-1} (\tilde{E}_j - \nu - \nu\log\tilde{E}_j + \nu\psi(\nu)) \stackrel{d}{\to} N(0,1).$$
(11)

Proof of Lemma 8.4. We shall apply the Lindeberg's central limit theorem. By Lemma 8.3 (a),

$$\mathbb{E}(\tilde{E}_j - \nu - \nu \log \tilde{E}_j + \nu \psi(\nu))) = 0.$$

In addition, by Lemma 8.3 (b) and (c),

$$\operatorname{Var}(\tilde{E}_j - \nu - \nu \log \tilde{E}_j) = \operatorname{Var}(\tilde{E}_j) + \nu^2 \operatorname{Var}(\log \tilde{E}_j) - 2\nu \operatorname{Cov}(\tilde{E}_j, \log \tilde{E}_j)$$
$$= \nu + \nu^2 \psi_1(\nu) - 2\nu = \nu^2 \psi_1(\nu) - \nu.$$

If the Lindeberg's condition holds, we have (11). Thus, it remains to verify the Lindeberg's condition that for all $\varepsilon > 0$,

$$\lim_{n \to \infty} \frac{1}{\frac{n-1}{\nu} (\nu^2 \psi_1(\nu) - \nu)} \sum_{j=0,\dots,\frac{n-1}{\nu} - 1} \mathbb{E} \left\{ (\tilde{E}_j - \nu - \nu \log \tilde{E}_j + \nu \psi(\nu))^2 \\ \cdot \mathbb{1} \left((\tilde{E}_j - \nu - \nu \log \tilde{E}_j + \nu \psi(\nu)) > \varepsilon \sqrt{\frac{n-1}{\nu} (\nu^2 \psi_1(\nu) - \nu)} \right) \right\} = 0.$$

Denote $F_{\nu} := \tilde{E}_1 - \nu - \nu \log \tilde{E}_1 + \nu \psi(\nu)$. The above condition is equivalent to

$$\lim_{n \to \infty} \frac{1}{\nu^2 \psi_1(\nu) - \nu} \mathbb{E}\left(F_{\nu}^2 \cdot \mathbb{1}\left(|F_{\nu}| > \varepsilon \sqrt{\frac{n-1}{\nu}(\nu^2 \psi_1(\nu) - \nu)}\right)\right) = 0.$$
(12)

As $\nu = o(n)$, we have

$$\mathbb{E}\left(\frac{\nu}{n-1}\cdot\frac{F_{\nu}^2}{\nu^2\psi_1(\nu)-\nu}\right) = \frac{\nu}{n-1} \to 0$$

as $n \to \infty$. This implies that $\sqrt{\frac{\nu}{n-1}} |F_{\nu}| / \sqrt{\nu^2 \psi_1(\nu) - \nu} \xrightarrow{\mathbb{P}} 0$ which in turn implies that

$$F_{\nu}^{2} \cdot \mathbb{1}\left(|F_{\nu}| > \varepsilon \sqrt{\frac{n-1}{\nu}(\nu^{2}\psi_{1}(\nu)-\nu)}\right) \xrightarrow{\mathbb{P}} 0.$$

As

$$F_{\nu}^{2} \cdot \mathbb{1}\left(|F_{\nu}| > \varepsilon \sqrt{\frac{n-1}{\nu}(\nu^{2}\psi_{1}(\nu)-\nu)}\right) \leq F_{\nu}^{2},$$

 $\mathbb{E}(F_{\nu}^2) = \nu^2 \psi_1(\nu) - \nu$ and $\lim_{n \to \infty} (\nu^2 \psi_1(\nu) - \nu) = 1/2$ if $\nu \to \infty$, (12) holds by the dominated convergence theorem.

Proof of Theorem 2.3. By Lemma 8.1,

$$M_n - \frac{n-1}{n} \log \nu \stackrel{d}{=} M_{1n} + M_{2n}.$$
 (13)

As $\nu = o(n)$, by Lemma 8.2,

$$M_{2n} = O_p(n^{-1}). (14)$$

Note that

$$\frac{n\sqrt{\nu}}{\sqrt{(n-1)(\nu^{2}\psi_{1}(\nu)-\nu)}} \left(M_{1n} + \frac{n-1}{n}\psi(\nu)\right) \\
= \frac{1}{\sqrt{\frac{n-1}{\nu}(\nu^{2}\psi_{1}(\nu)-\nu)}} \sum_{j=0,\dots,\frac{n-1}{\nu}-1} (\tilde{E}_{j} - \nu - \nu\log\tilde{E}_{j} + \nu\psi(\nu)) \stackrel{d}{\to} N(0,1), \quad (15)$$

where the last convergence follows from Lemma 8.4 as $\nu = o(n)$. In view of (13), (14), (15) and Slutsky's theorem, the proof is completed.

Proof of Theorem 2.1. By the decomposition of T_n , Theorem 2.3, the conditions on ν, S_n , and R_n , and the Slutsky's theorem, we have

$$\begin{split} &\sqrt{\frac{n\nu}{\nu^{2}\psi_{1}(\nu)-\nu}}\left(T_{n}-\log\nu+\psi(\nu)\right) \\ &=\sqrt{\frac{n\nu}{\nu^{2}\psi_{1}(\nu)-\nu}}\left(M_{n}-\log\nu+\psi(\nu)\right)+\sqrt{\frac{n\nu}{\nu^{2}\psi_{1}(\nu)-\nu}}(S_{n}+R_{n}) \\ &=\sqrt{\frac{n\nu}{\nu^{2}\psi_{1}(\nu)-\nu}}\left(M_{n}-\log\nu+\psi(\nu)\right)+o_{p}(1)+O(n^{2/3}(\log n)^{-1/2})O_{p}(n^{1/3}/n) \\ &\stackrel{d}{\to}N(0,1). \end{split}$$

Proof of Theorem 2.2. Fix $c \ge 0, \varepsilon > 0$ and $\delta > 0$. From the condition $\nu = O(n^{1/3}/\log n)$ and $R_n = O_p\left(\frac{\nu \log n}{n}\right)$, we have as in the proof of Theorem 2.1 that $\sqrt{n\nu}R_n = o_p(1)$. For all sufficiently large n, we have

$$\mathbb{P}_{H_1}(|\sqrt{n\nu}R_n| < \delta) > 1 - \frac{\varepsilon}{3}.$$
(16)

From $\lim_{n\to\infty} \mathbb{P}(\sqrt{n\nu}S_n > L_n) = 1$, we have for all sufficiently large n that

$$\mathbb{P}_{H_1}(\sqrt{n\nu} > L_n) > 1 - \frac{\varepsilon}{3}.$$
(17)

By Theorem 2.3, there exists K > 0 such that for all sufficiently large n,

$$\mathbb{P}_{H_1}\left(\left|\sqrt{\frac{n\nu}{\nu^2\psi_1(\nu)-\nu}}\left(M_n-\log\nu+\psi(\nu)\right)\right|< K\right)>1-\frac{\varepsilon}{3}.$$
(18)

Hence, in view of (16)-(18) and the fact that $L_n \uparrow \infty$, for all sufficiently large n,

$$\mathbb{P}_{H_1}\left(\sqrt{\frac{n\nu}{\nu^2\psi_1(\nu)-\nu}}\left(T_n-\log\nu+\psi(\nu)\right)>c\right)$$

$$\geq \mathbb{P}_{H_1}\left(\sqrt{\frac{n\nu}{\nu^2\psi_1(\nu)-\nu}}\left(T_n-\log\nu+\psi(\nu)\right)>-K-\delta+L_n\right)>1-\varepsilon,$$

and the claim follows as desired.

8.2 Proofs for Section 2.3

In this subsection, we will prove Theorem 2.4 and Corollary 2.5. We will first establish a few lemmas.

Lemma 8.5. Suppose one of Conditions (C) (i) or (ii) holds. Then, we have

$$|R_n| \preceq \frac{\nu}{n} (C + |\log f_0(Z_1)| + |\log f_0(Z_n)|) + O_p\left(\frac{\log n}{n}\right),$$

for some constant C that depends on K_1, K_2, L if Condition (ii) holds and is a universal constant if Condition (i) holds.

Proof of Lemma 8.5. Write

$$R_n = R_{1n} + R_{2n},$$

where

$$R_{1n} := -\frac{1}{n} \sum_{j=0,\dots,\frac{n-1}{\nu}-1} \sum_{l=1}^{\nu} \log \frac{f_0(Z_{j\nu+l+1})(Z_{(j+1)\nu+1} - Z_{j\nu+1})}{F_0(Z_{(j+1)\nu+1}) - F_0(Z_{j\nu+1})},$$
$$R_{2n} := -\frac{1}{n} \log \frac{f_0(Z_1)}{f_{n,\nu}^H(Z_1)}.$$

For R_{1n} , by the mean value theorem, there exists Z_j^* lying between $Z_{j\nu+1}$ and $Z_{(j+1)\nu+1}$ such that $F_0(Z_{(j+1)\nu+1}) - F_0(Z_{j\nu+1}) = f_0(Z_j^*)(Z_{(j+1)\nu+1} - Z_{j\nu+1})$ and so

$$R_{1n} = -\frac{1}{n} \sum_{\substack{j=0,\dots,\frac{n-1}{\nu}-1}} \sum_{l=1}^{\nu} \log \frac{f_0(Z_{j\nu+l+1})}{f_0(Z_j^*)}.$$

If Condition (i) holds and f_0 is monotone increasing, then

$$|nR_{1n}| \le \left| \sum_{j=0,\dots,\frac{n-1}{\nu}-1} \sum_{l=1}^{\nu} \log \frac{f_0(Z_{j\nu+1})}{f_0(Z_{(j+1)\nu+1})} \right| = \nu \left| \log f_0(Z_1) - \log f_0(Z_n) \right|$$

$$\le \nu(|\log f_0(Z_1)| + |\log f_0(Z_n)|).$$
(19)

We have the same inequality when f_0 is monotone decreasing. If Condition (ii) holds, let

$$R_{1n}^{(m)} := \sum_{j=0,\dots,\frac{n-1}{\nu}-1} \sum_{l=1}^{\nu} I_{n,jl}^{(m)} \log \frac{f_0(Z_{j\nu+l+1})}{f_0(Z_j^*)},$$

where

$$I_{n,jl}^{(1)} := \mathbb{1}(Z_{j\nu+l+1}, Z_j^* \in [K_1, K_2]), \quad I_{n,jl}^{(2)} := \mathbb{1}(Z_j^* < K_2 < Z_{j\nu+l+1}),$$

$$I_{n,jl}^{(3)} := \mathbb{1}(Z_{j\nu+l+1} < K_2 < Z_j^*), \quad I_{n,jl}^{(4)} := \mathbb{1}(Z_j^* < K_1 < Z_{j\nu+l+1}),$$

$$I_{n,jl}^{(5)} := \mathbb{1}(Z_{j\nu+l+1} < K_1 < Z_j^*), \quad I_{n,jl}^{(6)} := \mathbb{1}(Z_{j\nu+l+1}, Z_j^* > K_2),$$

$$I_{n,jl}^{(7)} := \mathbb{1}(Z_{j\nu+l+1}, Z_j^* < K_1).$$

Then,

$$|nR_{1n}| \le \sum_{m=1}^{7} |R_{1n}^{(m)}|.$$

For $R_{1n}^{(1)}$, by the Lipschitz continuity of log f_0 on $[K_1, K_2]$,

$$|R_{1n}^{(1)}| \leq \sum_{j=0,\dots,\frac{n-1}{\nu}-1} \sum_{l=1}^{\nu} I_{n,jl}^{(1)} L \left| Z_{j\nu+l+1} - Z_j^* \right|$$

$$\leq \sum_{j=0,\dots,\frac{n-1}{\nu}-1} \sum_{l=1}^{\nu} I_{n,jl}^{(1)} L (Z_{(j+1)\nu+1} - Z_j^*)$$

$$\leq \nu L (K_2 - K_1),$$

where the second and third inequalities follow from the fact that Z_j^* is between $Z_{j\nu+1}$ and $Z_{(j+1)\nu+1}$.

For $R_{1n}^{(2)}$, note that there will be at most one j, say, \tilde{j} , such that $\mathbb{1}(Z_{\tilde{j}}^* < K_2 < Z_{\tilde{j}\nu+l+1})$ for some l. If $Z_{\tilde{j}}^* > K_1$, by telescoping and the triangle inequality,

$$R_{1n}^{(2)}| \le \sum_{l=1}^{\nu} \left(|\log f_0(Z_{\tilde{j}\nu+l+1}) - \log f_0(K_2)| + |\log f_0(K_2) - \log f_0(Z_j^*)| \right) \\ \le \nu(|\log f_0(Z_n)| + |\log f_0(K_2)| + L(K_2 - K_1)),$$

where the last inequality follows from the monotonicity of f_0 beyond K_2 and the Lipschitz continuity of log f_0 on $[K_1, K_2]$. If $Z^*_{\tilde{j}} < K_1$, we have

$$\begin{aligned} |R_{1n}^{(2)}| &\leq \sum_{l=1}^{\nu} \left(|\log f_0(Z_{\tilde{j}k+l+1}) - \log f_0(K_2)| + |\log f_0(K_2) - \log f_0(K_1)| \right. \\ &+ |\log f_0(K_1) - \log f_0(Z_j^*)| \right) \\ &\leq \nu \left(|\log f_0(Z_n)| + |\log f_0(K_2)| + L(K_2 - K_1) + |\log f_0(K_1)| + |\log f_0(Z_1)| \right). \end{aligned}$$

Thus, we always have

$$|R_{1n}^{(2)}| \le \nu(C + |\log f_0(Z_1)| + |\log f_0(Z_n)|),$$

where $C := L(K_2 - K_1) + |\log f_0(K_2)| + |\log f_0(K_1)|$. It is straightforward to see We have the same bound $|R_{1n}^{(3)}|, |R_{1n}^{(4)}|, |R_{1n}^{(5)}|$. The derivation of these bounds are similar to that for $|R_{1n}^{(2)}|$ and is therefore omitted.

Now, we consider $R_n^{(6)}$. Let j^* be the first j such that $Z_j^* > K_2$. If f_0 is decreasing after K_2 ,

$$\begin{aligned} |R_{1n}^{(6)}| &\leq \sum_{l=1}^{\nu} (\log f_0(K_2) - \log f_0(Z_{(j^*+1)\nu+1})) + \sum_{j=j^*+1,\dots,\frac{n-1}{\nu}-1} \sum_{l=1}^{\nu} (\log f_0(Z_{j\nu+1}) - \log f_0(Z_{(j+1)\nu+1})) \\ &\leq \nu (\log f_0(K_2) - \log f_0(Z_n)). \end{aligned}$$

If f_0 is increasing after K_2 , the bound becomes $\nu(\log f_0(Z_n) - \log f_0(K_2))$. In general, we have

$$R_{1n}^{(6)} \le \nu \left(\left| \log f_0(K_2) \right| + \left| \log f_0(Z_n) \right| \right).$$

Similarly, we also have

$$R_{1n}^{(7)} \leq \nu \left(\left| \log f_0(K_1) \right| + \left| \log f_0(Z_1) \right| \right).$$

Combining the bounds for $|R_{1n}^{(1)}|, \ldots, |R_{1n}^{(7)}|$, we have

$$|nR_{1n}| \le \nu(C_1 + 5|\log f_0(Z_1)| + 5|\log f_0(Z_n)|),$$
(20)

where $C_1 := 5L(K_2 - K_1) + 5|\log f_0(K_1)| + 5|\log f_0(K_2)|$. In view of (55) and (20), we have

$$|R_{1n}| \preceq \frac{v}{n} (C + |\log f_0(Z_1)| + |\log f_0(Z_n)|).$$
(21)

For R_{2n} . Note that

$$R_{2n} = -\frac{1}{n} \log \frac{f_0(Z_1)(Z_{\nu+1} - Z_1)}{F_0(Z_{\nu+1}) - F_0(Z_1)} - \frac{1}{n} \log \frac{F_0(Z_{\nu+1}) - F_0(Z_1)}{\nu/(n-1)}.$$

By the mean value theorem, there exists Z_1^* lying between $Z_{\nu+1}$ and Z_1 such that $F_0(Z_{\nu+1}) - F_0(Z_1) = f_0(Z_1^*)(Z_{\nu+1} - Z_1)$. Thus, using $(F_0(Z_1), F_0(Z_{\nu+1})) \stackrel{d}{=} (U_{(1)}, U_{(\nu+1)})$ as in the proof of Lemma 8.1, we have

$$R_{2n} \stackrel{d}{=} -\frac{1}{n} \log \frac{f_0(Z_1)}{f_0(Z_1^*)} - \frac{1}{n} \log(U_{(\nu+1)} - U_{(1)}) + \frac{1}{n} \log \frac{n-1}{\nu}.$$
 (22)

Now, if Condition (i) holds, then

$$\left|\log\frac{f_0(Z_1)}{f_0(Z_1^*)}\right| \le \left|\log\frac{f_0(Z_1)}{f_0(Z_n)}\right| \le \left|\log f_0(Z_1)\right| + \left|\log f_0(Z_n)\right|.$$
(23)

If Condition (ii) holds, we have

$$\begin{aligned} |\log f_0(Z_1^*)| \\ &= |(\log f_0(Z_1^*))\mathbb{1}(Z_1^* < K_1) + (\log f_0(Z_1^*))\mathbb{1}(K_1 < Z_1^* < K_2) + (\log f_0(Z_1^*))\mathbb{1}(Z_1^* > K_2)| \\ &\leq (|\log f_0(Z_1)| + |\log f_0(K_1)|) + (L(K_2 - K_1) + |\log f_0(K_1)|) \\ &+ (|\log f_0(K_2)| + |\log f_0(Z_n)|) \\ &= C_2 + |\log f_0(Z_1)| + |\log f_0(Z_n)|, \end{aligned}$$

$$(24)$$

where

$$C_2 := 2|\log f_0(K_1)| + L(K_2 - K_1) + |\log f_0(K_2)|$$

Let E_h 's be i.i.d. standard exponential random variables the proof of Lemma 8.1, then

$$\left|\log(U_{(\nu+1)} - U_{(1)})\right| \le \left|\log(U_{(2)} - U_{(1)})\right| \le \left|\log E_2\right| + \left|\log\left(\sum_{h=1}^{n+1} E_h\right)\right| \le \left|\log E_2\right| + \left|\log\left(\frac{1}{n+1}\sum_{h=1}^{n+1} E_h\right)\right| + \log(n+1) = O_p(\log n).$$
(25)

In view of (22)-(25), we have

$$|R_{2n}| \le \frac{2}{n} |\log f_0(Z_1)| + \frac{1}{n} |\log f_0(Z_n)| + O_p\left(\frac{\log n}{n}\right).$$
(26)

The claim in the lemma follows in view of (21) and (26).

The following lemma provides sufficient conditions for deriving the orders of log $f_0(Z_1)$ and log $f_0(Z_n)$.

Lemma 8.6. Let X_1, X_2, \ldots be a sequence of random variables that are identically distributed with a common density f but not necessarily independent of each other.

(i) Suppose that $\int_{\mathbb{R}} f(x)^{1-\alpha} dx < \infty$ for some $\alpha > 0$. Then

$$\mathbb{P}\left(\limsup_{n \to \infty} \max_{i=1,\dots,n} \left[-\{\log f(X_i)\}(\log n)^{-1}\right] \le \frac{2}{\alpha}\right) = 1.$$
(27)

(ii) Suppose that $\int_{\mathbb{R}} f(x)^{1+\alpha} dx < \infty$ for some $\alpha > 0$. Then

$$\mathbb{P}\left(\limsup_{n \to \infty} \max_{i=1,\dots,n} \left[\{\log f(X_i)\} (\log n)^{-1} \right] \le \frac{2}{\alpha} \right) = 1.$$
(28)

Proof of Lemma 8.6. We only prove (27) while (28) could be proven similarly and we omit it. First, observe that

$$\mathbb{E}[f(X_1)^{-\alpha}] = \int_{\mathbb{R}} f(x)^{1-\alpha} \, dx < \infty.$$

By Markov's inequality, for any m > 1,

$$\mathbb{P}(f(X_n)^{-\alpha} > n^m) \le \frac{\mathbb{E}(f(X_n)^{-\alpha})}{n^m} = \frac{\mathbb{E}(f(X_1)^{-\alpha})}{n^m}.$$

Hence,

$$\sum_{n=1}^{\infty} \mathbb{P}(f(X_n)^{-\alpha} > n^m) \le \mathbb{E}(f(X_1)^{-\alpha}) \sum_{n=1}^{\infty} \frac{1}{n^m} < \infty.$$

By the first Borel-Cantelli lemma, with probability one, there exists an integer N_1 such that for all $n \ge N_1$,

 $f(X_n)^{-\alpha} \le n^m.$

There also exists another integer $N_2 \ge N_1$ such that for all $i = 1, ..., N_2$, $f(X_i)^{-\alpha} \le N_2^m$. In other words, for all $n \ge N_2$ and $i \le n$, $f(X_i)^{-\alpha} \le n^m$. Hence, with probability one,

$$\limsup_{n \to \infty} \max_{i=1,\dots,n} \left[-\{\log f(X_i)\} (\log n)^{-1} \right] \le \frac{m}{\alpha}$$

and (27) follows by taking m = 2.

Lemma 8.7. (a) Suppose that Condition (A) holds, we have $\int_{\mathbb{R}} f_0(x)^{1-\alpha} dx < \infty$ for some $\alpha \in (0, 1)$.

(b) Suppose that Condition (B) holds, we have $\int_{\mathbb{R}} f_0(x)^{1+\alpha} dx < \infty$ for some $\alpha \in (0,1)$.

Proof of Lemma 8.7. (a) Since $\gamma > 1$, there exists $\alpha \in (0,1)$ such that $\gamma(1-\alpha) > 1$. Then,

$$\int_{\mathbb{R}} f_0(x)^{1-\alpha} dx \le \int_{|x| \le x_0} f_0(x)^{1-\alpha} dx + \int_{|x| > x_0} |x|^{-\gamma(1-\alpha)} dx.$$
(29)

Since $\gamma(1-\alpha) > 1$, $\int_{|x|>x_0} |x|^{-\gamma(1-\alpha)} dx < \infty$. For the first term on the RHS of (29), we have

$$\int_{|x| \le x_0} f_0(x)^{1-\alpha} dx = \int_{|x| \le x_0, f_0(x) \le 1} f_0(x)^{1-\alpha} dx + \int_{|x| \le x_0, f_0(x) > 1} f_0(x)^{1-\alpha} dx$$
$$\leq \int_{|x| \le x_0} 1 dx + \int_{|x| \le x_0} f_0(x) dx < \infty.$$

(b) Since $\gamma_2 > 0$, there exists $\alpha \in (0, 1)$ such that $(1 + \alpha)(\gamma_2 - 1) > -1$. Then

$$\int_{|x-a|<\delta} f_0(x)^{1+\alpha} dx \le \int_{|x-a|<\delta} |x-a|^{(1+\alpha)(\gamma_2-1)} dx < \infty.$$

Now, $\sup_{|x-a| \ge \delta, f_0(x) \ge 1} f_0(x) < \infty$ and as f_0 is a density, the set such that $f_0(x) \ge 1$ must have finite Lebesgue measure. Thus,

$$\int_{|x-a| \ge \delta} f_0(x)^{1+\alpha} dx = \int_{|x-a| \ge \delta, f_0(x) \ge 1} f_0(x)^{1+\alpha} dx + \int_{|x-a| \ge \delta, f_0(x) < 1} f_0(x)^{1+\alpha} dx$$
$$\leq \sup_{|x-a| \ge \delta, f_0(x) \ge 1} f_0(x)^{1+\alpha} \int_{f_0(x) \ge 1} dx + \int_{|x-a| \ge \delta, f_0(x) < 1} f_0(x) dx < \infty.$$

Proof of Theorem 2.4. Since one of Conditions (C) (i) or (ii) holds, by Lemma 8.5, we have

$$|R_n| \preceq \frac{\nu}{n} (C + |\log f_0(Z_1)| + |\log f_0(Z_n)|) + O_p\left(\frac{\log n}{n}\right).$$

It remains to show that $\log f_0(Z_1) = O_p(\log n)$ and $\log f_0(Z_n) = O_p(\log n)$. Note that

$$\log f_0(Z_1) \le \max_{i=1,\dots,n} f_0(X_i)$$
 and $-\log f_0(Z_1) \le \max_{i=1,\dots,n} \{-\log f_0(X_i)\}.$

By Lemma 8.7, since Conditions (A) and (B) hold, we have $\int f_0^{1\pm\alpha} < \infty$ for some $\alpha > 0$. Then, by Lemma 8.6, we have with probability one,

$$\limsup_{n \to \infty} \left| \log f_0(Z_1) \right| (\log n)^{-1} \le \frac{2}{\alpha}.$$

This implies that $\log f_0(Z_1) = O_p(\log n)$. The same argument also leads to $\log f_0(Z_n) = O_p(\log n)$.

Proof of Corollary 2.5. We shall show that the conditions in Theorem 2.4 are satisfied so that the result follows. First, a log-concave density must be unimodal. It is either monotone over the support, or there exists $K_1 > \tau_f$ and $K_2 < \sigma_f$ such that f_0 is monotone on $(\tau_f, K_1]$ and $[K_2, \sigma_f)$. Furthermore, because log f_0 is concave, log f_0 is Lipschitz continuous on $[K_1, K_2]$.

Note that any log-concave density has an exponential tail (see Lemma 1 in [25]), that is, there exist a > 0 and $b \in \mathbb{R}$ such that $f_0(x) \leq e^{-a|x|+b}$ for all x. Thus, Conditions (A) and (B) are satisfied.

9 Appendix for Section 3.1: k-monotone Densities

9.1 Upper bound and support of k-monotone MLE

To prove Lemmas 3.1 and 3.3, we first recall that the MLE $\hat{f}_{n,k}$ is of the form:

$$\hat{f}_{n,k}(x) = \sum_{j=1}^{m} \hat{w}_j \frac{k(\hat{a}_j - x)_+^{k-1}}{\hat{a}_j^k},\tag{30}$$

where $m \in \mathbb{Z}^+$, and $\{\hat{w}_1, \ldots, \hat{w}_m\}$ and $\{\hat{a}_1, \ldots, \hat{a}_m\}$ are respectively the family of weights and support points of the maximizing mixing distribution corresponding to $\hat{f}_{n,k}$. Here, a_+ denotes $\max(a, 0)$ for any $a \in \mathbb{R}$; see Lemma 2 in [20]. Without loss of generality, we can assume that $\hat{a}_1 \leq \ldots \leq \hat{a}_m$. The likelihood function at $\hat{f}_{n,k}$ is:

$$L_n(\hat{f}_{n,k}) = \prod_{i=1}^n \bigg\{ \sum_{j=1}^m \hat{w}_j \frac{k(\hat{a}_j - X_i)_+^{k-1}}{\hat{a}_j^k} \bigg\}.$$

Proof of Lemma 3.1. We first show that $\hat{f}_{n,k}(0+) = O_p(1)$ if f_0 is bounded from above. Proposition 6 in [42] demonstrates that when $f_0 \in \mathcal{F}_k^B([0,A])$, we have $\hat{f}_{n,k}(0+) = O_p(1)$. A closer inspection of their proof reveals that the main step is to make use of the characterization of the NPMLE, which does not depend on the boundedness of the support of f_0 . Therefore, the same proof remains valid in this case.

Now, we shall show that, in general, $\hat{f}_{n,k}(0+) \leq kZ_1^{-1}$. For k = 1, $\hat{f}_{n,1}(0)Z_1 = \int_0^{Z_1} \hat{f}_{n,k}(x) dx \leq \int_0^\infty \hat{f}_n(x) dx = 1$. Therefore, $\hat{f}_n(0) \leq Z_1^{-1}$. For $k \geq 2$, we use the form in (30) and claim that $\hat{a}_1 > Z_1$. To see that, fix the values of $\hat{a}_2, \ldots, \hat{a}_m$ and $\hat{w}_1, \ldots, \hat{w}_m$. If $\hat{a}_1 \leq Z_1$, then $(\hat{a}_1 - X_i)_+^{k-1} = 0$ for all *i* while if $\hat{a}_1 > Z_1$, $(\hat{a} - X_i)_+^{k-1} > 0$ for some *i*. Hence, the maximum value of L_n must be obtained when $\hat{a}_1 > Z_1$. Finally, from the proof of Proposition 6 in [42], we have:

$$\hat{f}_{n,k}(0) \le \frac{k\mathbb{F}_n(\hat{a}_1)}{\hat{a}_1} \le \frac{k}{Z_1}.$$

Proof of Lemma 3.3. For k = 1, it is well-known that $\sigma_{\hat{f}_{n,1}} = Z_n$. In the rest of this proof, we assume that $k \ge 2$. In view of (30), $\hat{a}_m = \sigma_{\hat{f}_{n,k}}$. For fixed $\hat{a}_1, \ldots, \hat{a}_{m-1}$ and $\hat{w}_1, \ldots, \hat{w}_m$, we investigate how the change of \hat{a}_m affects the value of the likelihood. By the definition of the MLE, we know that $\hat{a}_m > Z_n$, since $k \ge 2$ (see also Remark 2 in [20]). Therefore, for each *i*, we shall consider the term

$$\hat{w}_m \frac{k(\hat{a}_m - X_i)_+^{k-1}}{\hat{a}_m^k}.$$
(31)

Consider the function $g_i(y) = \frac{(y-X_i)^{k-1}}{y^k}$ for $y > X_i$. Then,

$$g'_i(y) = \frac{(y - X_i)^{k-2}}{y^{k+1}} (kX_i - y)$$
 for $y > X_i$,

with which we can see that g_i increases and then decreases in y, and attains its maximum at kX_i . Therefore, if $\hat{a}_m > kZ_n$, the term in (31) becomes smaller for all $i = 1, \ldots, n$ if \hat{a}_m is set at a larger value. This shows that the optimality can be ensured only if $\hat{a}_m \leq kZ_n$. \Box

9.2 General Results on $S_{n,k}$ under H_0 and H_1

In this subsection, we consider a more general version of Theorems 3.4 and 3.7; see Theorems 9.1 and 9.2, respectively.

Now, suppose that $\{a_n\}$ and $\{b_n\}$ are two sequences of real numbers such that $\log(a_n b_n) = o(n^{2k})$,

$$\lim_{n \to \infty} \mathbb{P}(kZ_1^{-1} > a_n) = 0 \text{ and } \lim_{n \to \infty} \mathbb{P}(kZ_n > b_n) = 0.$$
(32)

Then, with a probability approaching 1, we have $\hat{f}_n \in \mathcal{F}_k^{a_n}([0, b_n])$, which has a finite bracketing entropy for each n (recall that [42] showed that $N_{[\cdot]}(\varepsilon, \mathcal{F}_k^B([0, A]), h) < \infty$ for each small enough ε and any A, B > 0). The price of this relaxation is an extra factor, up to a difference in logarithm order, to be shown in Theorem 9.1, that appears in the rate of convergence. If f_0 has a bounded support, we can simply take b_n as $k\sigma_{f_0}$, which is finite; otherwise, given a sequence d_n that converges to 0, b_n can be chosen to be $b_n = kF_0^{-1}((1-d_n)^{1/n})$. If f_0 is bounded from above, the condition $\lim_{n\to\infty} \mathbb{P}(kZ_1^{-1} > a_n) = 0$ is not needed as we in that case have $\hat{f}_{n,k}(0+) = O_p(1)$; otherwise a_n can be chosen to be $k/F_0^{-1}(d_n^{1/n})$. **Theorem 9.1.** Suppose that $f_0 \in \mathcal{F}_k$. Let $\{a_n\}$ and $\{b_n\}$ be two sequences that satisfy (32).

(i) If f_0 is unbounded at 0 and has an unbounded support,

$$S_{n,k} = O_p\left(n^{-\frac{2k}{2k+1}} |\log(a_n b_n)|^{\frac{1}{2k+1}}\right)$$

(ii) If f_0 is bounded from above and has an unbounded support,

$$S_{n,k} = O_p\left(n^{-\frac{2k}{2k+1}} |\log b_n|^{\frac{1}{2k+1}}\right).$$

(iii) If f_0 is unbounded at 0 and has a bounded support,

$$S_{n,k} = O_p\left(n^{-\frac{2k}{2k+1}} |\log a_n|^{\frac{1}{2k+1}}\right).$$

(iv) If f_0 is bounded from above and has a bounded support, then $S_{n,k} = O_p\left(n^{-\frac{2k}{2k+1}}\right)$, as stated in (6).

Now, we turn to the study of the NPLRT under H_1 . Theorem 9.2 below provides mild sufficient conditions for the existence of $L_n \uparrow \infty$ such that $\lim_{n\to\infty} \mathbb{P}(\sqrt{n\nu}S_{n,k} > L_n) = 1$ for the k-monotone density case, where we make use of a large deviation inequality for likelihood ratios studied in [41] in its proof.

Theorem 9.2. If $\inf_{f \in \mathcal{F}_k} h(f, f_0) > 0$ and $\log(a_n b_n) = o(n^{2k})$, then there exists some constant c > 0 such that

$$\lim_{n \to \infty} \mathbb{P}(S_{n,k} > c) = 1.$$

9.3 Proofs for Subsection 9.2

First, we shall introduce some notations. Given two functions l and u, the bracket $\llbracket l, u \rrbracket$ is the set of all functions g with $l \leq g \leq u$. Given a distance ρ , an ε -bracket is a bracket $\llbracket l, u \rrbracket$ for some l and u so that $\rho(l, u) < \varepsilon$. For a class of functions \mathcal{G} , the bracketing number $N_{[\cdot]}(\varepsilon, \mathcal{G}, \rho)$ is the minimum number of ε -brackets needed to cover \mathcal{G} . The entropy with bracketing is the logarithm of the bracketing number $N_{[\cdot]}(\varepsilon, \mathcal{G}, \rho)$. The Hellinger distance between two densities f and g is defined as:

$$h(f,g) = \frac{1}{\sqrt{2}} \left[\int_0^\infty \left\{ \sqrt{f(t)} - \sqrt{g(t)} \right\}^2 dt \right]^{1/2}$$

Let $\tilde{J}_{[\cdot]}(\delta, \mathcal{G}, h) := \int_0^{\delta} \sqrt{1 + \log N_{[\cdot]}(\varepsilon, \mathcal{G}, h)} d\varepsilon$. For more details of these definitions, see [63]. The notation \lesssim is used to indicate the left side is bounded by the right side but up to a (universal) constant. Finally, denote \mathbb{F}_n to be the empirical distribution function induced by the random sample X_1, \ldots, X_n , and denote the empirical process by $\mathbb{G}_n(f) := \sqrt{n} \int f d(\mathbb{F}_n - F_0)$.

The method of proof of Theorem 9.1 follows the empirical process theory as described in, for example, [43]. Proof of Theorem 9.1. We shall only prove (i). The other cases can be proven similarly. Fix $k \in \mathbb{N}$. For simplicity, we write \hat{f}_n instead of $\hat{f}_{n,k}$. From the proof of Lemma 4.1 and Lemma 4.2 in [43], we have

$$0 \leq -\frac{1}{4}S_{n,k} \leq \frac{1}{2}\int \log \frac{\hat{f}_n + f_0}{2f_0} d(\mathbb{F}_n - F_0) - h^2\left(\frac{\hat{f}_n + f_0}{2}, f_0\right)$$
$$\leq \frac{1}{2}\int \log \frac{\hat{f}_n + f_0}{2f_0} d(\mathbb{F}_n - F_0) - \frac{1}{16}h^2\left(\hat{f}_n, f_0\right).$$

Let $m_f(t) := \log \frac{f(t) + f_0(t)}{2}$. Fix M > 0. Let $\delta_n := n^{-\frac{k}{2k+1}} |\log(a_n b_n)|^{\frac{1}{2(2k+1)}}$. Then, we have

$$\mathbb{P}\left(-\frac{\sqrt{n}}{2}S_{n,k} \ge \sqrt{n}2^{2M}\delta_n^2\right) \le \mathbb{P}\left(\mathbb{G}_n(m_{\hat{f}_n}) - \frac{\sqrt{n}}{8}h^2(\hat{f}_n, f_0) \ge \sqrt{n}2^{2M}\delta_n^2, kZ_1^{-1} \le a_n, kZ_n \le b_n\right) + \mathbb{P}(kZ_1^{-1} > a_n) + \mathbb{P}(kZ_n > b_n),$$

where the last two terms in the last display go to 0 as n goes to infinity by assumptions on a_n and b_n . Denote

$$A_n := \mathbb{P}\left(\mathbb{G}_n(m_{\hat{f}_n}) - \frac{\sqrt{n}}{8}h^2(\hat{f}_n, f_0) \ge \sqrt{n}2^{2M}\delta_n^2, kZ_1^{-1} \le a_n, kZ_n \le b_n\right).$$

Using the peeling device, we obtain

$$\begin{split} A_{n} &\leq \sum_{s=0}^{S_{n}} \mathbb{P}\left(\sup_{f \in \mathcal{F}_{k}^{a_{n}}([0,b_{n}]):2^{M+s}\delta_{n} \leq h(f,f_{0}) < 2^{M+s+1}\delta_{n}} \left(\mathbb{G}_{n}(m_{f}) - \frac{\sqrt{n}}{8}h^{2}(f,f_{0})\right) \geq \sqrt{n}2^{2M}\delta_{n}^{2}\right) \\ &+ \mathbb{P}\left(\sup_{f \in \mathcal{F}_{k}^{a_{n}}([0,b_{n}]):h(f,f_{0}) < 2^{M}\delta_{n}} \left(\mathbb{G}_{n}(m_{f}) - \frac{\sqrt{n}}{8}h^{2}(f,f_{0})\right) \geq \sqrt{n}2^{2M}\delta_{n}^{2}\right) \\ &\leq \sum_{s=0}^{S_{n}} \mathbb{P}\left(\sup_{f \in \mathcal{F}_{k}^{a_{n}}([0,b_{n}]):2^{M+s}\delta_{n} \leq h(f,f_{0}) < 2^{M+s+1}\delta_{n}} \mathbb{G}_{n}(m_{f}) \geq \sqrt{n}2^{2M}(2^{2s}+1)\delta_{n}^{2}\right) \\ &+ \mathbb{P}\left(\sup_{f \in \mathcal{F}_{k}^{a_{n}}([0,b_{n}]):h(f,f_{0}) < 2^{M}\delta_{n}} \mathbb{G}_{n}(m_{f}) \geq \sqrt{n}2^{2M}\delta_{n}^{2}\right) \\ &\leq \sum_{s=0}^{S_{n}} \mathbb{P}\left(\sup_{f \in \mathcal{F}_{k}^{a_{n}}([0,b_{n}]):h(f,f_{0}) < 2^{M+s+1}\delta_{n}} \mathbb{G}_{n}(m_{f}) \geq \sqrt{n}2^{2M}\delta_{n}^{2}\right) \\ &+ \mathbb{P}\left(\sup_{f \in \mathcal{F}_{k}^{a_{n}}([0,b_{n}]):h(f,f_{0}) < 2^{M+s+1}\delta_{n}} \mathbb{G}_{n}(m_{f}) \geq \sqrt{n}2^{2M}\delta_{n}^{2}\right) \end{split}$$

where $S_n := \min\{s : 2^{M+s+1}\delta_n \ge 1\}$. Define

$$\mathcal{M}_{n,\delta} := \{ m_f : f \in \mathcal{F}_k^{a_n}([0, b_n]), h(f, f_0) < \delta \}$$

By Markov's inequality,

$$A_n \leq \sum_{s=0}^{S_n} \frac{\mathbb{E}||\mathbb{G}_n||_{\mathcal{M}_{n,2M+s+1}\delta_n}}{\sqrt{n}2^{2M}2^{2s}\delta_n^2} + \frac{\mathbb{E}||\mathbb{G}_n||_{\mathcal{M}_{n,2M}\delta_n}}{\sqrt{n}2^{2M}\delta_n^2},$$

where $\mathbb{E}||\mathbb{G}_n||_{\mathcal{M}_{n,\delta}} := \sup_{f \in \mathcal{M}_{n,\delta}} \mathbb{E}|\mathbb{G}_n(f)|$. By Theorem 3.4.4 in [63],

$$\mathbb{E}||\mathbb{G}_n||_{\mathcal{M}_{n,\delta}} \lesssim \tilde{J}_{[\cdot]}(\delta, \mathcal{F}_k^{a_n}([0, b_n]), h)\left(1 + \frac{\tilde{J}_{[\cdot]}(\delta, \mathcal{F}_k^{a_n}([0, b_n]), h)}{\delta^2 \sqrt{n}}\right).$$

From (5), we have

$$\log N_{[\cdot]}(\delta, \mathcal{F}_k^{a_n}([0, b_n]), h) \le C_k |\log(a_n b_n)|^{\frac{1}{2k}} \delta^{-\frac{1}{k}}.$$

A direct calculation gives

$$\tilde{J}_{[\cdot]}(\delta, \mathcal{F}_{k}^{a_{n}}([0, b_{n}]), h) \lesssim C_{k}^{1/2} |\log(a_{n}b_{n})|^{\frac{1}{4k}} \frac{\delta^{1-\frac{1}{2k}}}{1-\frac{1}{2k}} \lesssim |\log(a_{n}b_{n})|^{\frac{1}{4k}} \delta^{1-\frac{1}{2k}}$$
(33)

for all large enough n as C_k only depends on k. Define

$$\xi_n(\delta) := |\log(a_n b_n)|^{\frac{1}{4k}} \delta^{1 - \frac{1}{2k}} \left(1 + \frac{|\log(a_n b_n)|^{\frac{1}{4k}} \delta^{1 - \frac{1}{2k}}}{\delta^2 \sqrt{n}} \right)$$

Note that $\xi_n(\delta)/\delta$ is decreasing in δ for any fixed n. Thus, for any j > 0,

$$\frac{\xi_n(2^j\delta_n)}{\delta_n^2} \le \frac{2^j\xi_n(\delta_n)}{\delta_n^2} = 2^{j+1}\sqrt{n}.$$

Hence,

$$A_n \lesssim \sum_{s=0}^{S_n} \frac{\xi_n(2^{M+s+1}\delta_n)}{\sqrt{n2^{2M}2^{2s}\delta_n^2}} + \frac{\xi_n(2^M\delta_n)}{\sqrt{n2^{2M}\delta_n^2}} \le \sum_{s=0}^{\infty} \frac{2^{M+s+2}\sqrt{n}}{\sqrt{n2^{2M}2^{2s}}} + \frac{2^{M+1}\sqrt{n}}{\sqrt{n2^{2M}}} = \frac{10}{2^M}$$

which goes to 0 as M goes to ∞ . This implies that

$$S_{n,k} = O_p\left(n^{-\frac{2k}{2k+1}} |\log(a_n b_n)|^{\frac{1}{2k+1}}\right).$$

Proof of Theorem 9.2. Let $\varepsilon := \inf_{f \in \mathcal{F}_k} h(f, f_0) > 0$. Also let $c_j, j = 1, \ldots, 4$, be the positive constants in Theorem 1 in [41]. First, note that

$$\mathbb{P}\left(\prod_{i=1}^{n} \frac{\hat{f}_{n,k}(X_i)}{f_0(X_i)} \ge e^{-c_1 n \varepsilon^2}\right)$$

$$\leq \mathbb{P}\left(\prod_{i=1}^{n} \frac{\hat{f}_{n,k}(X_i)}{f_0(X_i)} \ge e^{-c_1 n \varepsilon^2}, \hat{f}_{n,k} \in \mathcal{F}_k^{a_n}[0, b_n]\right) + \mathbb{P}(\hat{f}_{n,k} \notin \mathcal{F}_k^{a_n}[0, b_n])$$

$$\leq \mathbb{P}\left(\sup_{f \in \mathcal{F}_k^{a_n}[0, b_n]} \prod_{i=1}^{n} \frac{f(X_i)}{f_0(X_i)} \ge e^{-c_1 n \varepsilon^2}\right) + \mathbb{P}(\hat{f}_{n,k} \notin \mathcal{F}_k^{a_n}[0, b_n]).$$

To verify (3.1) in [41], we have, using Theorem 3 in [42],

$$\int_{\frac{\varepsilon^2}{2^8}}^{\sqrt{2\varepsilon}} \sqrt{\log N_{[\cdot]} \left(\frac{u}{c_3}, \mathcal{F}_k^{a_n}([0, b_n]), h\right)} du \leq \int_0^{\sqrt{2\varepsilon}} C_k^{\frac{1}{2}} |\log(a_n b_n)|^{\frac{1}{4k}} \left(\frac{u}{c_3}\right)^{-\frac{1}{2k}} du$$

$$\leq C_k^{\frac{1}{2}} c_3^{\frac{1}{2k}} 2^{\frac{1}{2} - \frac{1}{4k}} \varepsilon^{1 - \frac{1}{2k}} |\log(a_n b_n)|^{\frac{1}{4k}}.$$

As $\log(a_n b_n) = o(n^{2k})$, the right hand side of the last inequality is smaller than $c_4 n^{1/2} \varepsilon^2$ for all large enough n. Therefore, by Theorem 1 in [41], for all large enough n,

$$\mathbb{P}\left(\sup_{f\in\mathcal{F}_k^{a_n}[0,b_n]}\prod_{i=1}^n\frac{f(X_i)}{f_0(X_i)}\geq e^{-c_1n\varepsilon^2}\right)\leq 4\exp(-c_2n\varepsilon^2)$$

Hence,

$$\limsup_{n \to \infty} \mathbb{P}\left(\prod_{i=1}^{n} \frac{\hat{f}_{n,k}(X_i)}{f_0(X_i)} \ge e^{-c_1 n \varepsilon^2}\right) \le \limsup_{n \to \infty} 4 \exp(-c_2 n \varepsilon^2) + \limsup_{n \to \infty} \mathbb{P}(\hat{f}_{n,k} \notin \mathcal{F}_k^{a_n}([0, b_n])) = 0,$$
$$= \limsup_{n \to \infty} \mathbb{P}(\hat{f}_{n,k} \notin \mathcal{F}_k^{a_n}([0, b_n])) = 0,$$

as $\hat{f}_{n,k} \in \mathcal{F}_k^{a_n}([0, b_n])$ with a probability going to 1. Finally, this implies that

$$\lim_{n \to \infty} \mathbb{P}\left(\frac{1}{n} \sum_{i=1}^n \log \frac{f_0(X_i)}{\hat{f}_{n,k}(X_i)} > c_1 \varepsilon^2\right) = \lim_{n \to \infty} \mathbb{P}\left(\prod_{i=1}^n \frac{\hat{f}_{n,k}(X_i)}{f_0(X_i)} < e^{-c_1 n \varepsilon^2}\right) = 1.$$

9.4 Proofs of Theorems 3.4, 3.7, Corollaries 3.6, 3.8

Lemma 9.3. Under Conditions (A) and (B), there exist $\{a_n\}$ and $\{b_n\}$ satisfying (32) and $\log(a_nb_n) = O(\log n)$.

Proof of Lemma 9.3. Under Condition (A), for some $\gamma > 1, x_0 > 0$, we have for all $x \ge x_0$,

$$\mathbb{P}(X > x) \le \frac{x^{-\gamma+1}}{\gamma-1}.$$

Let $b_n = n^{2/(\gamma-1)}$. Then for any $\varepsilon > 0$,

$$n\mathbb{P}(X > \varepsilon b_n) \le \frac{n\varepsilon^{-\gamma+1}}{n^2(\gamma-1)} \to 0$$

as $n \to \infty$. By Theorem 3 in [64], we have $Z_n/b_n \xrightarrow{p} 0$. This implies that

$$\lim_{n \to \infty} \mathbb{P}(kZ_n > b_n) = 0.$$

Under Condition (B), for some $\delta > 0$, for all $x < \delta$, $F_0(x) \le x^{\gamma_2}$ for some $\gamma_2 > 0$. Let $a_n = n^{2/\gamma_2}$.

$$n\mathbb{P}(X^{-1} > \varepsilon a_n) = n\mathbb{P}(X < (\varepsilon a_n)^{-1}) \le \frac{n}{\varepsilon^{\gamma_2} n^2} \to 0.$$

Note that Z_1 is the maximum of $X_1^{-1}, \ldots, X_n^{-1}$. By Theorem 3 in [64], we have $Z_1/a_n \xrightarrow{p} 0$. This implies that

$$\lim_{n \to \infty} \mathbb{P}(kZ_1^{-1} > a_n) = 0.$$

Finally, we clearly have $\log(a_n b_n) = O(\log n)$.

Proof of Theorem 3.4. This is a consequence of Lemma 9.3 and Theorem 9.1.

Proof of Theorem 3.7. This is a consequence of Lemma 9.3 and Theorem 9.2.

Proof of Corollary 3.6. We shall apply Theorem 2.1 by verifying $\sqrt{n\nu}S_{n,k} = o_p(1)$ and $R_n = O_p(\frac{\nu \log n}{n})$. First, as $\nu = O(n^{1/3}/\log n)$, by Theorem 3.4, for any $k \in \mathbb{N}$,

$$\sqrt{n\nu}S_{n,k} = O\left(n^{\frac{2}{3}}(\log n)^{-\frac{1}{2}}\right)O_p\left(n^{-\frac{2k}{2k+1}}(\log n)^{\frac{1}{2k+1}}\right) = o_p(1).$$

As f_0 is decreasing, by Theorem 2.4, $R_n = O_p(\frac{\nu \log n}{n})$.

Proof of Corollary 3.8. By Theorem 3.7, $\lim_{n\to\infty} \mathbb{P}(\sqrt{n\nu}S_n > \sqrt{n\nu}c) = 1$ for some c > 0. By Theorem 2.4, $R_n = O_p(\frac{\nu \log n}{n})$. The result then follows from Theorem 2.2.

10 Appendix for Section 3.2: Completely Monotone Densities

10.1 General Results on $S_{n,\infty}$ under H_0 and H_1

In this subsection, we consider a more general version of Lemma 3.9 and Theorem 3.11; see Lemma 10.1 and Theorem 10.2, respectively.

Let $\{c_{1n}\}$ and $\{c_{2n}\}$ be sequences such that $\log(c_{1n}c_{2n}) = o(n^2)$,

$$\lim_{n \to \infty} \mathbb{P}(Z_1^{-1} > c_{1n}) = 0 \text{ and } \lim_{n \to \infty} \mathbb{P}(Z_n^{1+\beta} > c_{2n}) = 0,$$
(34)

for some $\beta > 0$. Denote

$$S_{n,\infty} := -\frac{1}{n} \sum_{i=1}^{n} \log \frac{\hat{f}_{n,\infty}(X_i)}{f_0(X_i)}.$$
(35)

Lemma 10.1. Suppose that $f_0 \in \mathcal{F}_{\infty}$, $\{c_{1n}\}$ and $\{c_{2n}\}$ satisfy (34). Then,

$$S_{n,\infty} = O_p\left(n^{-\frac{2}{3}} |\log(c_{1n}c_{2n})|^{\frac{1}{3}}\right).$$
(36)

The slow rate in Lemma 10.1 is a consequence of our method of proof but is sufficient for the application of the NPLRT under mild conditions on c_{n1} and c_{n2} .

Theorem 10.2. If $\inf_{f \in \mathcal{F}_{\infty}} h(f, f_0) > 0$ and $\log(c_{1n}c_{2n}) = o(n^2)$, then there exists some constant c > 0 such that

$$\lim_{n \to \infty} \mathbb{P}(S_{n,\infty} > c) = 1.$$

10.2 Proofs for Subsection 10.1

Proof of Lemma 10.1. For simplicity, we write \hat{f}_n instead of $\hat{f}_{n,\infty}$. First, from [21], we know that the MLE is of the form

$$\hat{f}_n(t) = \sum_{i=1}^{r_n} \hat{\lambda}_i \hat{p}_i e^{-\hat{\lambda}_i t},$$

for some $r_n \leq n$, with $\sum_{i=1}^{r_n} \hat{p}_i = 1$ and $\hat{\lambda}_i \in [Z_n^{-1}, Z_1^{-1}]$ for each $i = 1, \ldots, r_n$. Without loss of generality, we assume that $\hat{\lambda}_1 \leq \ldots \leq \hat{\lambda}_{r_n}$. We shall first obtain an upper bound for \hat{f}_n for a large t. Note that

$$\hat{f}_n(t) \le \sum_{i=1}^{r_n} \hat{p}_i \max_{j=1,\dots,r_n} \hat{\lambda}_j e^{-\hat{\lambda}_j t} = \max_{j=1,\dots,r_n} \hat{\lambda}_j e^{-\hat{\lambda}_j t},$$

since $\sum_{i=1}^{r_n} \hat{p}_i = 1$. For any fixed t, the function $\lambda \mapsto \lambda e^{-\lambda t}$ is unimodal and achieves its maximum when $\lambda = 1/t$. Thus, if $t > Z_n$ so that $1/t < 1/Z_n \leq \hat{\lambda}_1$, we have

$$\hat{f}_n(t) \le \hat{\lambda}_1 e^{-\hat{\lambda}_1 t} \le \frac{1}{Z_n} e^{-\frac{t}{Z_n}}.$$

Since f_0 has an unbounded support, $Z_n \xrightarrow{a.s.} \infty$. Thus, with a probability approaching 1, we have $c_{2n} \geq Z_n^{1+\beta} > Z_n$ and for all $t > c_{2n}$,

$$\hat{f}_n(t) \le \frac{1}{Z_n} e^{-\frac{t}{Z_n}} \le \frac{1}{t^2} \quad \text{as } n \to \infty.$$
(37)

We shall also obtain a rough upper bound for $\hat{f}_n(0)$. Observe that

$$\hat{f}_n(0) = \sum_{i=1}^{r_n} \hat{\lambda}_i \hat{p}_i \le \sum_{i=1}^{r_n} \hat{p}_i \max_{j=1,\dots,r_n} \hat{\lambda}_j \le \max_{j=1,\dots,r_n} \hat{\lambda}_j \le Z_1^{-1}.$$

To obtain a rate of convergence of \hat{f}_n , we shall find an upper bound for the bracketing entropy of a class of functions where the MLE will be in with a probability approaching 1. To this end, write

$$\hat{f}_n(t) = \hat{f}_n(t)I(t \le c_{2n}) + \hat{f}_n(t)I(t > c_{2n}).$$

Define

$$\tilde{\mathcal{F}}_n := \tilde{\mathcal{F}}_1^{c_{1n}}([0, c_{2n}]) + \mathcal{G}_n,$$

where

$$\tilde{\mathcal{F}}_{1}^{c_{1n}}([0,c_{2n}]) := \left\{ f : [0,c_{2n}] \to \mathbb{R}^{+} : f \text{ is decreasing}, \int_{0}^{c_{2n}} f(x) \, dx \le 1, f(0) \le c_{1n} \right\}$$

and

$$\mathcal{G}_n := \left\{ f : (c_{2n}, \infty) \to [0, 1] : f \text{ is decreasing, } f(t) \le 1/t^2 \right\}.$$

Because of (34), $\lim_{n\to\infty} \mathbb{P}(\hat{f}_n(t)I(t \leq c_{2n}) \in \tilde{\mathcal{F}}_1^{c_{1n}}([0,c_{2n}]) = 1$. In view of (37), we have $\lim_{n\to\infty} \mathbb{P}(\hat{f}_n(t)I(t > c_{2n}) \in \mathcal{G}_n) = 1$. Therefore,

$$\lim_{n \to \infty} \mathbb{P}(\hat{f}_n \in \tilde{\mathcal{F}}_n) = 1.$$
(38)

We shall now show that $\tilde{\mathcal{F}}_n$ has a finite bracketing entropy with respect to the Hellinger distance. First, from the proof of Theorem 3 in [42], we know the result of that theorem is also valid for $\tilde{\mathcal{F}}_1^{c_{1n}}([0, c_{2n}])$, where for any function f in this class such that $\int_0^{c_{2n}} f(x) dx \leq 1$ rather than just $\int_0^{c_{2n}} f(x) dx = 1$. Thus,

$$\log N_{[\cdot]}(\varepsilon, \tilde{\mathcal{F}}_{1}^{c_{1n}}([0, c_{2n}]), h) \le C |\log(c_{1n}c_{2n})|^{1/2} \varepsilon^{-1},$$
(39)

where C is a universal constant. Then, note that if $f \in \mathcal{G}_n$, then $f^{1/2} \in \mathcal{G}_n^{1/2}$, where

$$\mathcal{G}_n^{1/2} := \{ f : (c_{2n}, \infty) \to [0, 1] : f \text{ is decreasing, } f(t) \le 1/t \}.$$

As $\int_{c_{2n}}^{\infty} 1/x^{2(1-\gamma)} dx < \infty$ for some $\gamma \in (0,1)$, we can apply the idea of Lemma 7.10 in [43] to obtain that

$$\log N_{[\cdot]}(\varepsilon, \mathcal{G}_n^{1/2}, ||\cdot||_2) \le A\varepsilon^{-1}, \tag{40}$$

where A is a universal constant and $|| \cdot ||_2$ is the L²-norm with respect to the Lebesgue measure on $[0, \infty)$. Now, simply note that

$$\log N_{[\cdot]}(\varepsilon, \mathcal{G}_n^{1/2}, ||\cdot||_2) = \log N_{[\cdot]}(\varepsilon, \mathcal{G}_n, h).$$
(41)

Combining (39) to (41), we obtain that

$$\log N_{[\cdot]}(\varepsilon, \tilde{\mathcal{F}}_n, h) \le \{C | \log(c_{1n}c_{2n})|^{1/2} + A\} \varepsilon^{-1} \lesssim |\log(c_{1n}c_{2n})|^{1/2} \varepsilon^{-1},$$
(42)

for all large n. With (38) and (42), we can obtain (36) as in the proof of Theorem 9.1 and we omit the details. \Box

The proof of Theorem 10.2 is similar to that of Theorem 9.2, and is therefore omitted.

10.3 Proofs for Subsection 3.2

The proof of the following lemma is essentially the same as that of Lemma 9.3 and is therefore omitted.

Lemma 10.3. Under Conditions (A) and (B), there exist $\{c_{n1}\}$ and $\{c_{n2}\}$ satisfying (34) and $\log(c_{n1}c_{n2}) = O(\log n)$.

With Lemma 10.3, we can establish Lemma 3.9 in view of Lemma 10.1. The proof of Corollary 3.10 is similar to that of Corollary 3.6 for k-monotone densities and is therefore omitted. The proofs of Theorem 3.11 and Corollary 3.12 are similar to those of Theorem 3.7 and Corollary 3.8 for k-monotone densities and are therefore omitted.

11 Appendix for Section 3.3: Log-concave Densities

Note that the derivation of Corollary 3.13 is explained in the paragraph preceding it.

Proof of Theorem 3.14. The proof is similar to the one in Theorem 9.2, where we apply the large deviation inequality in Theorem 1 in [41]. To this end, it suffices to verify (3.1) in [41] and our claim then follows as a result. Without loss of generality, assume that the interval [-1, 1] is strictly contained in the support of f_0 . Because $\int_{\mathbb{R}} |x| f_0(x) dx < \infty$, by Lemma 3 in [65], $\hat{f}_{n,lc} \in \mathcal{F}_{lc}^M$ for some M > 0 with a probability approaching 1 as $n \to \infty$. By Theorem 3.1 in [46], $\log N_{[\cdot]}(u/c_3, \mathcal{F}_{lc}^M, h) \preceq u^{-1/2}$. Hence,

$$\int_{\frac{\varepsilon^2}{2^8}}^{\sqrt{2\varepsilon}} \sqrt{\log N_{[\cdot]}\left(\frac{u}{c_3}, \mathcal{F}_{lc}^M, h\right)} du \precsim \int_0^{\sqrt{2\varepsilon}} u^{-1/4} du \precsim \varepsilon^{3/4}.$$

Thus, the right hand side of the last inequality is smaller than $c_4 n^{1/2} \varepsilon^2$ for all large enough n, and so (3.1) in [41] is satisfied.

Proof of Corollary 3.15. By Theorem 3.14, there exists c > 0 such that $\mathbb{P}(\sqrt{n\nu}S_{n,lc} > \sqrt{n\nu}c) = 1$. Under Conditions (A), (B), and either (C)(i) or (C)(ii), $R_n = O_p(\frac{\nu \log n}{n})$ by Theorem 2.4. The result then follows from Corollary 2.2.

12 Proofs for Section 4

12.1 Proof of Theorem 4.1

For simplicity, we write \hat{f}_n for $\hat{f}_{n,1}$ in this section. Recall that $\hat{\mathbb{F}}_n$ denotes the least concave majorant of the empirical distribution function \mathbb{F}_n . To prove Theorem 4.1, we write

$$\frac{1}{\sqrt{n}} \sum_{i=1}^{n} \log \frac{\hat{f}_n(X_i)}{f_0(X_i)} = \sqrt{n} \int_0^1 \log \frac{\hat{f}_n(t)}{f_0(t)} d\hat{\mathbb{F}}_n(t) + \sqrt{n} \int_0^1 \log \frac{\hat{f}_n(t)}{f_0(t)} d\{\mathbb{F}_n(t) - \hat{\mathbb{F}}_n(t)\}$$

=: $A_n + B_n$.

Here, A_n can be viewed as the Kullback-Leibler divergence of f_0 from \hat{f}_n , and thus A_n is nonnegative by a simple application of Jensen's inequality. The following Lemma 12.1 will demonstrate that A_n is asymptotically equivalent to a weighted L_2 -error between \hat{f}_n and f_0 , which is asymptotically normally distributed by a generalization of Theorem 1.1 in [47]; see Lemma 12.1. Lemma 12.2 will show that B_n is also nonnegative and asymptotically equivalent to a weighted L_1 -norm between $\hat{\mathbb{F}}_n$ and \mathbb{F}_n , which is also asymptotically normally distributed by Theorem 2.1 in [48].

Lemma 12.1. Under the conditions in Theorem 4.1, we have

$$\sqrt{n} \int_0^1 \log \frac{\hat{f}_n(t)}{f_0(t)} d\hat{\mathbb{F}}_n(t) = \sqrt{n} \int_0^1 \frac{|\hat{f}_n(t) - f_0(t)|^2}{2f_0(t)} dt + O_p(n^{-1/3+\delta}),$$

for any $\delta > 0$.

Lemma 12.2. Under the conditions in Theorem 4.1, we have

$$\sqrt{n} \int_0^1 \log \frac{\hat{f}_n(t)}{f_0(t)} d\{\mathbb{F}_n(t) - \hat{\mathbb{F}}_n(t)\} = \sqrt{n} \int_0^1 \{\hat{\mathbb{F}}_n(t) - \mathbb{F}_n(t)\} \frac{|f_0'(t)|}{f_0(t)} dt$$

In addition,

$$\sqrt{n} \int_0^1 \{\hat{\mathbb{F}}_n(t) - \mathbb{F}_n(t)\} \frac{|f_0'(t)|}{f_0(t)} dt = \kappa_{f_0} n^{-1/6} + O_p(n^{-1/3}).$$

Remark 12.3. Since $\hat{\mathbb{F}}_n$ is the least concave majorant of \mathbb{F}_n , $\hat{\mathbb{F}}_n \geq \mathbb{F}_n$. Thus, $\hat{\mathbb{F}}_n(t) - \mathbb{F}_n(t) = |\hat{\mathbb{F}}_n(t) - \mathbb{F}_n(t)|$ and so the term $\int_0^1 \{\hat{\mathbb{F}}_n(t) - \mathbb{F}_n(t)\} |f'_0(t)| / f_0(t) dt$ is a weighted L_1 -norm of the difference between $\hat{\mathbb{F}}_n$ and \mathbb{F}_n .

We first provide Lemmas 12.4 - 12.6 that are used in the proof of Lemma 12.1.

Lemma 12.4. Suppose that f_0 is a decreasing density with support on [0,1] and $0 < f_0(1) \le f_0(0) < \infty$. Then, $1/\hat{f}_n(\hat{Z}_n) = O_p(1)$. In other words, for any $\epsilon > 0$, there exists $\delta > 0$ such that for all sufficiently large n,

$$\mathbb{P}(\hat{f}_n(Z_n) > \delta) > 1 - \epsilon.$$

Proof of Lemma 12.4. From page 326-328 of [50], we know that

$$\hat{f}_n(Z_n) = \min_{0 \le i \le n-1} \frac{n-i}{n(Z_n - Z_i)}$$

Then

$$1/\hat{f}_n(Z_n) = \max_{0 \le i \le n-1} \frac{n(Z_n - Z_i)}{n-i} = \max_{h=1,\dots,n} \frac{n(Z_n - Z_{n-h})}{h} = O_p(1),$$

by Corollary 5.2 (i) in [66].

Lemma 12.5. Under the conditions in Theorem 4.1, we have

$$\sqrt{n} \int_0^1 |\hat{f}_n(t) - f_0(t)|^3 dt = O_p(n^{-1/3+\delta})$$

for any $\delta > 0$.

Proof of Lemma 12.5. For any $0 < \delta' < 2.5$, we can bound this third-degree moment term by

$$\int_{0}^{1} |\hat{f}_{n}(t) - f_{0}(t)|^{3} dt = \int_{0}^{1} \left| \hat{f}_{n}(t) - f_{0}(t) \right|^{2.5-\delta'} \left| \hat{f}_{n}(t) - f_{0}(t) \right|^{0.5+\delta'} dt$$
$$\leq \left[2 \max\{ f_{0}(0), \hat{f}_{n}(0+) \} \right]^{0.5+\delta'} \int_{0}^{1} \left| \hat{f}_{n}(t) - f_{0}(t) \right|^{2.5-\delta'} dt$$

where $[2 \max\{f_0(0), \hat{f}_n(0+)\}]^{0.5+\delta'} = O_p(1)$. Theorem 1.1 in [47] with $k = 2.5 - \delta'$ implies that

$$n^{1/6} \left[n^{1/3} \left\{ \int_0^1 \left| \hat{f}_n(t) - f_0(t) \right|^{2.5 - \delta'} dt \right\}^{1/(2.5 - \delta')} - \mu_{2.5 - \delta'} \right] = O_p(1),$$

r	-	-	-	-
I				
I				

for some finite constant $\mu_{2.5-\delta'}$. By straightforward algebra, we have

$$\left\{\int_{0}^{1} \left| \hat{f}_{n}(t) - f_{0}(t) \right|^{2.5-\delta'} dt \right\}^{1/(2.5-\delta')} = O_{p}(n^{-1/2}) + \mu_{2.5-\delta'}n^{-1/3} = O_{p}(n^{-1/3})$$

and so

$$\int_0^1 \left| \hat{f}_n(t) - f_0(t) \right|^{2.5 - \delta'} = O_p(n^{-5/6 + \delta}),$$

where $\delta = \delta'/3$ and the result in the lemma follows.

It is indicated in Remark 1.1 in [47] that one may obtain the asymptotic normality of the following weighted version of the L_k -error of \hat{f}_n :

$$n^{1/6} \left\{ n^{k/3} \int_0^1 \frac{|\hat{f}_n(t) - f_0(t)|^k}{2f_0(t)} \, dt - \mu_{k,f_0}^k \right\},\,$$

for some $\mu_{k,f_0} > 0$. We state such claim formally in Lemma 12.6 and omit the proof.

Lemma 12.6 (Modified version of Theorem 1.1 in [47]). Under the conditions in Theorem 4.1, we have, for $1 \le k < 2.5$,

$$n^{1/6} \left\{ n^{k/3} \int_0^1 \frac{|\hat{f}_n(t) - f_0(t)|^k}{2f_0(t)} \, dt - \mu_{k,f_0}^k \right\}$$

converges in distribution to a zero-mean normal random variable with a finite variance as $n \to \infty$, where

$$\mu_{k,f_0} := \left\{ \mathbb{E} |V(0)|^k \int_0^1 2^{\frac{2k}{3}-1} f_0(t)^{\frac{k}{3}-1} |f_0'(t)|^{\frac{k}{3}} dt \right\}^{\frac{1}{k}},$$

with $V(\cdot)$ defined in Theorem 4.1.

Proof of Lemma 12.1. Using Taylor's expansion, for some $f_n^*(t)$ lying between $f_0(t)$ and $\hat{f}_n(t)$, we have

$$\begin{split} \sqrt{n} \int_{0}^{1} \log \frac{\hat{f}_{n}(t)}{f_{0}(t)} \hat{f}_{n}(t) \, dt &= \sqrt{n} \int_{0}^{1} \frac{\hat{f}_{n}(t) - f_{0}(t)}{f_{0}(t)} \hat{f}_{n}(t) \, dt - \sqrt{n} \int_{0}^{1} \frac{\{\hat{f}_{n}(t) - f_{0}(t)\}^{2}}{2f_{0}^{2}(t)} \hat{f}_{n}(t) \, dt \\ &+ \sqrt{n} \int_{0}^{1} \frac{\{\hat{f}_{n}(t) - f_{0}(t)\}^{3}}{3\{f_{n}^{*}(t)\}^{3}} \hat{f}_{n}(t) \, dt, \\ &=: A_{n1} + A_{n2} + A_{n3}. \end{split}$$

Interestingly, at the first glance, A_{n1} and A_{n2} do not share the same rate of convergence. However, they are equally important for the Kullback–Leibler divergence from \hat{f}_n to f_0 . In the following, we shall show that both A_{n1} and A_{n2} are related to a weighted L_2 -error between \hat{f}_n and f_0 asymptotically. For A_{n3} , it is relatively small and comparatively negligible. (i) For A_{n1} , because \hat{f}_n and f_0 are both densities, we have $\int_0^1 \{\hat{f}_n(t) - f_0(t)\} dt = 0$. Thus,

$$A_{n1} = \sqrt{n} \int_0^1 \frac{\hat{f}_n(t) - f_0(t)}{f_0(t)} \hat{f}_n(t) dt - \sqrt{n} \int_0^1 \{\hat{f}_n(t) - f_0(t)\} \frac{f_0(t)}{f_0(t)} dt$$
$$= \sqrt{n} \int_0^1 \frac{\{\hat{f}_n(t) - f_0(t)\}^2}{f_0(t)} dt.$$

(ii) For A_{n2} , we have

$$A_{n2} = -\sqrt{n} \int_{0}^{1} \frac{\{\hat{f}_{n}(t) - f_{0}(t)\}^{2}}{2f_{0}(t)} \frac{\hat{f}_{n}(t)}{f_{0}(t)} dt$$

$$= -\sqrt{n} \int_{0}^{1} \frac{\{\hat{f}_{n}(t) - f_{0}(t)\}^{2}}{2f_{0}(t)} \left\{ \frac{f_{0}(t)}{f_{0}(t)} + \frac{\hat{f}_{n}(t) - f_{0}(t)}{f_{0}(t)} \right\} dt$$

$$= -\sqrt{n} \int_{0}^{1} \frac{\{\hat{f}_{n}(t) - f_{0}(t)\}^{2}}{2f_{0}(t)} dt - \sqrt{n} \int_{0}^{1} \frac{\{\hat{f}_{n}(t) - f_{0}(t)\}^{3}}{2\{f_{0}(t)\}^{2}} dt.$$

Under the conditions in Theorem 4.1, we can apply Lemma 12.5 to obtain that the second term in the last displayed equation is of the order $O_p(n^{-1/3+\delta})$ because $f_0(1) > 0$.

(iii) We aim to show that $A_{n3} = O_p(n^{-1/3+\delta})$. Because $\hat{f}_n(t) = 0$ when $t > Z_n$ and, for all $t, \hat{f}_n(t) \leq \hat{f}_n(0+) = O_p(1)$, the absolute value of A_{n3} is bounded above by

$$\sqrt{n} \int_0^{Z_n} \frac{|\hat{f}_n(t) - f_0(t)|^3}{3\{f_n^*(t)\}^3} \hat{f}_n(t) \, dt \le O_p(1)\sqrt{n} \int_0^{Z_n} \frac{|\hat{f}_n(t) - f_0(t)|^3}{3\{f_n^*(t)\}^3} \, dt$$

Although $f_n^*(t)$ is lying between and \hat{f}_n and f_0 , where for all $t, f_0(t) \ge f_0(1) > 0$, it is not guaranteed that \hat{f}_n is bounded away from zero as well. By Lemma 12.4, we show that $1/\hat{f}_n(1) = O_p(1)$. As a result, we have

$$\begin{split} \sqrt{n} \int_{0}^{Z_{n}} \frac{|\hat{f}_{n}(t) - f_{0}(t)|^{3}}{3\{f_{n}^{*}(t)\}^{3}} \, dt &\leq \sqrt{n} \int_{0}^{Z_{n}} \frac{|\hat{f}_{n}(t) - f_{0}(t)|^{3}}{3\min\{\hat{f}_{n}(Z_{n})^{3}, f_{0}(1)^{3}\}} dt \\ &\leq O_{p}(1)\sqrt{n} \int_{0}^{1} |\hat{f}_{n}(t) - f_{0}(t)|^{3} dt = O_{p}(n^{-1/3+\delta}), \end{split}$$

by Lemma 12.5.

Combining (i)-(iii), the claim in the lemma follows.

Proof of Lemma 12.2. First, from the proof of Lemma 4.2 in [67], we know

$$\int_0^1 \log \hat{f}_n(t) \, d\mathbb{F}_n(t) = \int_0^1 \log \hat{f}_n(t) \, \hat{\mathbb{F}}_n(t)$$

Therefore,

$$\int_{0}^{1} \log \frac{\hat{f}_{n}(t)}{f_{0}(t)} d\{\mathbb{F}_{n}(t) - \hat{\mathbb{F}}_{n}(t)\} = -\int_{0}^{1} \log f_{0}(t) d\{\mathbb{F}_{n}(t) - \hat{\mathbb{F}}_{n}(t)\}.$$
(43)

Also, because \mathbb{F}_n and $\hat{\mathbb{F}}_n$ are both distribution functions over [0, 1], we have

$$\sqrt{n} \int_0^1 \log f_0(0) d\{\mathbb{F}_n(t) - \hat{\mathbb{F}}_n(t)\} = 0.$$

Thus,

$$-\int_{0}^{1} \log f_{0}(t) d\{\mathbb{F}_{n}(t) - \hat{\mathbb{F}}_{n}(t)\} = -\int_{0}^{1} \{\log f_{0}(t) - \log f_{0}(0)\} d\{\mathbb{F}_{n}(t) - \hat{\mathbb{F}}_{n}(t)\}$$
$$= \int_{0}^{1} \int_{0}^{t} \frac{|f_{0}'(w)|}{f_{0}(w)} dw d\{\mathbb{F}_{n}(t) - \hat{\mathbb{F}}_{n}(t)\}$$
$$= \int_{0}^{1} \left[\int_{w}^{1} d\{\mathbb{F}_{n}(t) - \hat{\mathbb{F}}_{n}(t)\}\right] \frac{|f_{0}'(w)|}{f_{0}(w)} dw$$
$$= \int_{0}^{1} \{\hat{\mathbb{F}}_{n}(w) - \mathbb{F}_{n}(w)\} \frac{|f_{0}'(w)|}{f_{0}(w)} dw, \qquad (44)$$

where the third equality holds by Fubini's theorem. Under the conditions in Theorem 4.1, we can apply Theorem 2.1 in [48] to obtain that

$$n^{1/6} \left[n^{2/3} \int_0^1 \{ \hat{\mathbb{F}}_n(w) - \mathbb{F}_n(w) \} \frac{|f_0'(w)|}{f_0(w)} dw - \kappa_{f_0} \right]$$

converges to a normal distribution with zero mean and a finite variance. The above convergence implies that

$$\int_{0}^{1} \{\hat{\mathbb{F}}_{n}(w) - \mathbb{F}_{n}(w)\} \frac{|f_{0}'(w)|}{f_{0}(w)} dw = \kappa_{f_{0}} n^{-1/6} + O_{p}(n^{-1/3}),$$
(45)

where κ_{f_0} is defined in Theorem 4.1. The claim in the lemma follows in view of (43), (44) and (45).

Proof of Theorem 4.1. By Lemmas 12.1 and 12.2,

$$\frac{1}{\sqrt{n}}\sum_{i=1}^{n}\log\frac{\hat{f}_n(X_i)}{f_0(X_i)} = -\sqrt{n}\int_0^1\frac{|\hat{f}_n(t) - f_0(t)|^2}{2f_0(t)}\,dt - \kappa_{f_0}n^{-1/6} + O_p(n^{-1/3+\delta}).$$

It remains to show that

$$\sqrt{n} \int_0^1 \frac{|\hat{f}_n(t) - f_0(t)|^2}{2f_0(t)} dt = n^{-1/6} \mu_{2,f_0}^2 + O_p(n^{-1/3+\delta}),$$

which is implied by Lemma 12.6.

12.2 Proof of Theorem 4.2

Proof of Theorem 4.2. Let $\mathcal{X}_n = \{X_1, \ldots, X_n\}$. As before, we suppress the dependence of n in ν in the notation. To prove (9) is equivalent to show that every subsequence $\{n_k\}$ of $\{n\}$ has a further subsequence $\{n_{k_l}\}$ along which (9) holds almost surely instead of in probability. Similar to T_n , we can write T_n^* as

$$T_n^* = S_n^* + M_n^* + R_n^*.$$

Clearly, M_n^* is distribution-free because $(\tilde{F}_n(Z_{n1}^*), \ldots, \tilde{F}_n(Z_{nl}^*)) \stackrel{d}{=} (U_{(n1)}, \ldots, U_{(nn)})$, where U_{ni} 's are a random sample from the standard uniform distribution. Thus, for the entire sequence $\{n\}$, for almost all $\omega \in \Omega$, $\sqrt{\frac{n\nu}{\nu^2\psi_1(\nu)-\nu}} (M_n^* - \log\nu + \psi(\nu)) \stackrel{d}{\to} N(0,1)$ conditional on $\mathcal{X}_n(\omega)$ as in the proof of Theorem 2.3

By conditions (i) and (ii), every subsequence $\{n_k\}$ of $\{n\}$ has a further subsequence $\{n_{k_l}\}$ along which $\sqrt{n_{k_l}\nu}S_{n_{k_l}} = o_{\tilde{\mathbb{P}}^*(\omega)}(1)$ and $\sqrt{n_{k_l}\nu}R_{n_{k_l}}^* = o_{\tilde{\mathbb{P}}^*(\omega)}(1)$ for almost all $\omega \in \Omega$. Hence, along that subsequence $\{n_{k_l}\}$, for almost all $\omega \in \Omega$, we have $\sqrt{\frac{n_{k_l}\nu}{\nu^2\psi_1(\nu)-\nu}}(T_n^* - \log\nu + \psi(\nu)) \xrightarrow{d} N(0,1)$ conditional on $\mathcal{X}_{n_{k_l}}(\omega)$. The result then follows as N(0,1) is a continuous distribution.

13 Bootstrap consistency for particular classes

13.1 Convergence under a sequence of underlying distributions

To establish bootstrap consistency in Section 4, we have to consider the MLE under the setting that the samples are generated from a sequence of underlying distributions defined on a probability space $(\Omega, \mathcal{G}, \mathbb{P})$. To this end, let X_{n1}, \ldots, X_{nn} be a random sample from f_n , a deterministic sequence of densities. Let F_n be the distribution function of f_n and \mathbb{F}_{nn} the empirical distribution from X_{ni} 's. Denote the corresponding order statistics of X_{ni} 's by $Z_{n1} \leq \ldots \leq Z_{nn}$. The k-monotone MLE, completely monotone MLE, and log-concave MLE for f_n from the sample X_{ni} 's are denoted by $\hat{f}_{nn,k}$, $\hat{f}_{nn,\infty}$ and $\hat{f}_{nn,lc}$, respectively. To prepare for the proofs of the bootstrap consistency in Theorems 13.5 - 13.7, we first provide upper bounds for $-\log f_n(Z_{n1})$ and $-\log f_n(Z_{nn})$ in the following Lemma 13.1, and establish the rates of convergence to 0 of the respective $\hat{f}_{nn,k}$, $\hat{f}_{nn,\infty}$ and $\hat{f}_{nn,lc}$ in terms of the log-likelihood ratio to f_n in Lemmas 13.2 to 13.4 when f_n is k-monotone, completely monotone and log-concave, respectively. To indicate the dependence of a sample point ω in the sample space Ω in different functions, notations such as $Z_{nn}(\omega)$ and $\hat{f}_{nn,k}(\cdot; \omega)$ will also be used.

Lemma 13.1. (a) Let f_n be a sequence of decreasing densities satisfying $\int_{-\infty}^{\infty} f_n^{1\pm\alpha}(x) dx \leq n^{m_0}$ for some $\alpha, m_0 > 0$ for all sufficiently large n. Then,

$$|\log f_n(Z_{n1})| + |\log f_n(Z_{nn})| = O_p(\log n)$$

(b) Let f_n be a sequence of log-concave densities satisfying $\int_{-\infty}^{\infty} f_n^{1-\alpha}(x) dx \leq n^{m_0}$ for some $\alpha, m_0 > 0$ and $f_n \leq C$ for all sufficiently large n. Then,

$$|\log f_n(Z_{n1})| + |\log f_n(Z_{nn})| = O_p(\log n).$$

Proof of Lemma 13.1. (a) Let $m > m_0 + 1$. Since f_n is decreasing,

$$\mathbb{P}((f_n(Z_{nn}))^{-\alpha} > n^m) = 1 - \mathbb{P}((f_n(Z_{nn}))^{-\alpha} \le n^m)$$

= 1 - [\mathbb{P}(f_n(X_{n1})^{-\alpha} \le n^m]^n
= 1 - [1 - \mathbb{P}(f_n(X_{n1})^{-\alpha} > n^m]^n
= 1 - \left[1 - \frac{\mathbb{E}(f_n(X_{n1})^{-\alpha}}{n^m}\right]^n
\le 1 - \left(1 - \frac{n^{m_0}}{n^m}\right)^n \le \frac{1}{n^2}.

Hence, $\sum_{n=1}^{\infty} \mathbb{P}((f_n(Z_{nn}))^{-\alpha} > n^m) < \infty$. By the first Borel-Cantelli Lemma, with probability one, for all sufficiently large n, $f_n(Z_{nn})^{-\alpha} \leq n^m$ and thus $-\log f_n(Z_{nn}) \leq \frac{m}{\alpha} \log n$. Similar calculation gives

$$\mathbb{P}((f_n(Z_{nn}))^{\alpha} > n^m) \le \frac{1}{n^2}.$$

The same argument gives with probability one, $\log f_n(Z_{nn}) \leq \frac{m}{\alpha} \log n$ for all sufficiently large *n*. Therefore, $\log f_n(Z_{nn}) = O_p(\log n)$. For $f_n(Z_{n1})$, we have

$$\mathbb{P}((f_n(Z_{n1}))^{-\alpha} > n^m) = \mathbb{P}((f_n(X_{n1}))^{-\alpha} > n^m)^n \le \left[\frac{\mathbb{E}(f_n(X_{n1})^{-\alpha})}{n^m}\right]^n$$
$$\le \left(\frac{n^{m_0}}{n^m}\right)^n \le \frac{1}{n^2}.$$

Similarly,

$$\mathbb{P}((f_n(Z_{n1}))^{\alpha} > n^m) \le \frac{1}{n^2}$$

Using the same argument as above, we obtain $\log f_n(Z_{n1}) = O_p(\log n)$.

(b) Since $f_n \leq C$ for all sufficiently large n,

$$\log f_n(Z_{n1})| + |\log f_n(Z_{nn})| \le 2 \max\{|\log C|, -\log \min(f_n(Z_{n1}), f_n(Z_{nn}))\}.$$
(46)

Fix $m > m_0 + 1$. Then

$$\mathbb{P}(\min\{f_n(Z_{n1}), f_n(Z_{nn})\}^{-\alpha} > n^m) = 1 - \mathbb{P}(\min\{f_n(Z_{n1}), f_n(Z_{nn})\}^{-\alpha} \le n^m) \\
= 1 - \{\mathbb{P}(f_n^{-\alpha}(X_{n1}) \le n^m)\}^n \\
= 1 - \{1 - \mathbb{P}(f_n^{-\alpha}(X_{n1}) > n^m))\}^n \\
\le 1 - \left(1 - \frac{\mathbb{E}(f_n^{-\alpha}(X_{n1}))}{n^m}\right)^n \\
\le 1 - \left(1 - \frac{n^{m_0}}{n^m}\right)^n \\
\le \frac{1}{n^2},$$

where the second equality follows because f_n , being log-concave, is unimodal, and the first inequality follows from Markov's inequality. Hence, $\sum_{n=1}^{\infty} \mathbb{P}(\min\{f_n(Z_{n1}), f_n(Z_{nn})\} > n^m) < \infty$. By the first Borel-Cantelli Lemma, with probability one, for all sufficiently large n, $\min\{f_n(Z_{n1}), f_n(Z_{nn})\}^{-\alpha} \leq n^m$ and thus $-\log\min\{f_n(Z_{n1}), f_n(Z_{nn})\} \leq \frac{m}{\alpha}\log n$. Together with 46, the claim of the lemma follows.

Lemma 13.2 (for k-monotone densities). Let $\{M_n\}$ and $\{\tilde{b}_n\}$ be sequences that can possibly go to ∞ . Suppose that $f_n \in \mathcal{F}_k^{M_n}([0, \tilde{b}_n])$ for all sufficiently large n. Then,

$$\frac{1}{n}\sum_{i=1}^{n}\log\frac{\hat{f}_{nn,k}(X_{ni})}{f_n(X_{ni})} = O_p\left(n^{-\frac{2k}{2k+1}}|\log(\widetilde{M}_n\tilde{b}_n)|^{\frac{1}{2k+1}}\right),$$

where \widetilde{M}_n satisfies $\widetilde{M}_n/M_n \to \infty$.

Proof of Theorem 13.2. First, note that if $f_n \in \mathcal{F}_k^{M_n}([0, \tilde{b}_n])$, then $\hat{f}_{nn,k}(0+) = O_p(M_n)$. To see this, following the proof of Proposition 6 in [42], we know that

$$\hat{f}_{nn,k}(0+) \le k \sup_{t>0} \frac{\mathbb{F}_{nn}(t)}{F_n(t)} f_n(0+) = O_p(M_n),$$

since

$$\sup_{t>0} \frac{\mathbb{F}_{nn}(t)}{F_n(t)} = \sup_{0 < t \le 1} \frac{\mathbb{G}_{nn}(t)}{t} = O_p(1)$$

by Daniels' theorem (see Theorem 2 on p. 345 in [68]), where

$$\mathbb{G}_{nn}(t) := \frac{1}{n} \sum_{i=1}^{n} I(F_n(X_{ni}) \le t).$$

Since $f_n \in \mathcal{F}_k^{M_n}([0, \tilde{b}_n])$, it follows that $Z_{nn} \leq \tilde{b}_n$. By Lemma 3.3, we also know $\sigma_{\hat{f}_{nn}} \leq kZ_{nn}$. Hence, $\sigma_{\hat{f}_{nn}} \leq k\tilde{b}_n$. Since $\widetilde{M}_n/M_n \to \infty$ by assumption, we then have

$$\lim_{n \to \infty} \mathbb{P}(\hat{f}_{nn,k} \notin \mathcal{F}_k^{\widetilde{M}_n}([0, k\tilde{b}_n])) = \lim_{n \to \infty} \mathbb{P}(\hat{f}_{nn,k}(0+) > \widetilde{M}_n) = 0.$$
(47)

Denote

$$K_{nn,k} := -\frac{1}{n} \sum_{i=1}^{n} \log \frac{\hat{f}_{nn,k}(X_{ni})}{f_n(X_{ni})}.$$

Let $\delta_n := n^{-\frac{k}{2k+1}} |\log(\tilde{M}_n \tilde{b}_n)|^{\frac{1}{2(2k+1)}}$ and $m_{f,n}(t) := \log \frac{f(t)+f_n(t)}{2}$. Similar to the proof of Theorem 9.1, we have

$$\mathbb{P}\left(-\frac{\sqrt{n}}{2}K_{nn,k} \geq \sqrt{n}2^{2M}\delta_n^2\right) \\
\leq \mathbb{P}\left(\mathbb{G}_n(m_{\hat{f}_{nn}}, n) - \frac{\sqrt{n}}{8}h^2(\hat{f}_{nn}, f_n) \geq \sqrt{n}2^{2M}\delta_n^2, \hat{f}_{nn,k} \in \mathcal{F}_k^{\widetilde{M}_n}([0, k\tilde{b}_n])\right) \\
+ \mathbb{P}(\hat{f}_{nn,k} \notin \mathcal{F}_k^{\widetilde{M}_n}([0, k\tilde{b}_n])),$$

where the last term on the above display goes to 0 as n goes to ∞ by (47). The rest of the proof is similar to that of Theorem 9.1, and is therefore omitted.

Lemma 13.3 (for completely monotone densities). Let $f_n \in \mathcal{F}_{\infty}$ such that $\lim_{n\to\infty} \mathbb{P}(Z_{n1}^{-1} > \tilde{c}_{1n}) = 0$ and $\lim_{n\to\infty} \mathbb{P}(Z_{nn}^{1+\beta} > \tilde{c}_{2n}) = 0$ for some $\beta > 0$. Then

$$\frac{1}{n}\sum_{i=1}^{n}\log\frac{\hat{f}_{nn,\infty}(X_{ni})}{f_n(X_{ni})} = O_p\left(n^{-\frac{2}{3}}|\log(\tilde{c}_{1n}\tilde{c}_{2n})|^{\frac{1}{3}}\right),$$

Proof of Lemma 13.3. The proof is essentially the same as that of Lemma 10.1 and is therefore omitted. \Box

Lemma 13.4 (for log-concave densities). Let $f_n \in \mathcal{F}_{lc}$ with support $[l_n, u_n]$, where l_n and u_n are sequences of real numbers that are decreasing and increasing, respectively. Suppose that there exists M > 0 such that $\sup_n \sup_{x \in \mathbb{R}} f_n(x) \leq M$ and for any compact set $S_1 \subset (\lim_n l_n, \lim_n u_n)$, there exists $m = m(S_1) > 0$ such that $\liminf_n \inf_{x \in S_1} f_n(x) \geq m$. Furthermore, suppose that there exists $f^* \in \mathcal{F}_{lc}$ such that $f^*(x) \leq e^{-a_0|x|+b_0}$, for some $a_0 > 0$ and $b_0 \in \mathbb{R}$, and for any $a \in (0, a_0)$,

$$\lim_{n \to \infty} \int_{\mathbb{R}} e^{a|x|} |f_n(x) - f^*(x)| \, dx = 0.$$
(48)

Then:

(a) There exists a constant C > 0 such that

$$\mathbb{P}\left(\limsup_{n \to \infty} \sup_{x \in \mathbb{R}} \hat{f}_{nn,lc}(x) \le C\right) = 1.$$

(b) For any compact set $S_2 \subset (\lim_n l_n, \lim_n u_n)$, there exists a constant $c = c(S_2) > 0$ such that

$$\mathbb{P}\left(\liminf_{n \to \infty} \inf_{x \in S_2} \hat{f}_{nn,lc}(x) \ge c\right) = 1.$$

(c)

$$\frac{1}{n}\sum_{i=1}^{n}\log\frac{\hat{f}_{nn,lc}(X_{ni})}{f_n(X_{ni})} = O_p(n^{-4/5}),$$

which is the same as the rate when $f_n = f_0$ for all n, where f_0 is a fixed log-concave density.

The main idea of the proof of Lemma 13.4 follows from the proof for Lemma 3 in [25]. In our case, we need to consider the lower and upper bounds of the log-concave MLE from a random sample from a sequence of log-concave densities instead from a fixed density.

Proof of Lemma 13.4. (a) Let $g(x) = \exp(-|x|+b)$ for $x \in \mathbb{R}$, where b is the normalization constant such that g is a density. First, note that for any a > 0, $\lim_{x\to\infty} |x|/e^{a|x|} = 0$.

Therefore, $\{x : |x| > e^{a|x|}\}$ is a bounded subset of \mathbb{R} and $\sup\{|x| : |x| > e^{a|x|}\} < \infty$. Now, for some $a \in (0, a_0)$, we have

$$\int_{\mathbb{R}} |x| f_n(x) dx = \int_{\{x:|x| < e^{a|x|}\}} |x| f_n(x) dx + \int_{\{x:|x| > e^{a|x|}\}} |x| f_n(x) dx
\leq \int_{\mathbb{R}} e^{a|x|} f_n(x) dx + \int_{\{x:|x| > e^{a|x|}\}} |x| f_n(x) dx
\leq \int_{\mathbb{R}} e^{a|x|} f_n(x) dx + C_1,$$
(49)

where $C_1 := M \sup\{|x| : (\log |x|)/|x| > a\}\lambda(\{x : (\log |x|)/|x| > a\})$ and λ is the Lebesgue measure. Thus,

$$\int_{\mathbb{R}} f_n(x) \log g(x) \, dx = -\int_{\mathbb{R}} |x| f_n(x) \, dx + b$$

$$\geq -\int_{\mathbb{R}} e^{a|x|} f_n(x) \, dx - C_1 + b.$$

As a consequence of (48), we have

$$\liminf_{n \to \infty} \int_{\mathbb{R}} f_n \log g \ge -\int_{\mathbb{R}} e^{a|x|} f^*(x) \, dx - C_1 + b =: q+1, \tag{50}$$

say, with f^* as specified in the statement of the lemma and $\int_{\mathbb{R}} e^{a|x|} f^*(x) dx < \infty$ because $a \in (0, a_0)$. Now, let $\widetilde{M} := e^{M_2}$ where M_2 is large enough such that $M_2 > q + 1$ and such that $\int_D f_n \leq \frac{1}{4}$ whenever $D \subset \mathbb{R}$ such that $\lambda(D) \leq 2^4(M_2 - q)e^{-M_2}$. This is possible because $f_n \leq M$ for all n. Let f be any log-concave density with $\sup_{x \in \mathbb{R}} f(x) = \widetilde{M}$. We claim that, for all sufficiently large n, the log-concave density g has larger in value of the log-likelihood. Equivalently, we shall show that

$$\mathbb{P}\left(\frac{1}{n}\sum_{i=1}^{n}\log f(X_{ni}) > \frac{1}{n}\sum_{i=1}^{n}\log g(X_{ni}) \text{ i.o.}\right) = 0,$$
(51)

where i.o. stands for infinitely often. Observe that

$$\mathbb{P}\left(\frac{1}{n}\sum_{i=1}^{n}\log f(X_{ni}) > \frac{1}{n}\sum_{i=1}^{n}\log g(X_{ni}) \text{ i.o.}\right) \\
\leq \mathbb{P}\left(\frac{1}{n}\sum_{i=1}^{n}\log g(X_{ni}) < q \text{ i.o.}\right) + \mathbb{P}\left(\frac{1}{n}\sum_{i=1}^{n}\log f(X_{ni}) > q \text{ i.o.}\right). \quad (52)$$

Because of (50),

$$\mathbb{P}\left(\frac{1}{n}\sum_{i=1}^{n}\log g(X_{ni}) < q \text{ i.o.}\right) \le \mathbb{P}\left(\frac{1}{n}\sum_{i=1}^{n}\log g(X_{ni}) - \int_{\mathbb{R}}f_{n}\log g < -1 \text{ i.o.}\right)$$
(53)

We now claim that the right-hand side of (53) is 0. First, using similar bounds as in (49), it is easy to see that $\sup_{n,i} \mathbb{E}\{\log g(X_{ni}) - \int f_n \log g\}^4 < \infty$. For example, to show that $\mathbb{E}[\{\log g(X_{ni})\}^4] < \infty$, we have for some $a \in (0, a_0)$,

$$\mathbb{E}[\{\log g(X_{ni})\}^4] \le 4 \int_{\mathbb{R}} |x|^4 f_n(x) \, dx + 4|b|^4$$

$$\le 4 \int_{\mathbb{R}} e^{a|x|} f_n(x) \, dx + 4M \sup\{|x| : |x|^4 > e^{a|x|}\} \lambda(\{x : |x|^4 > e^{a|x|}\}) + 4|b|^4$$

To see the bound of the last inequality is finite, simply note that by (48), $\lim_{n} \int_{\mathbb{R}} e^{a|x|} f_n(x) dx = \int_{\mathbb{R}} e^{a|x|} f^*(x) dx < \infty$ for $a \in (0, a_0)$. Let $\{Y_{ni}\}_{i=1,\dots,n,n\in\mathbb{N}}$ be a triangular array of scalar random variables $Y_{ni} := \log g(X_{ni}) - \int_{\mathbb{R}} f_n \log g$. Then, the row Y_{n1}, \dots, Y_{nn} is a collection of independent random variables with the mean 0 and $\sup_{i=1,\dots,n,n} \mathbb{E}(Y_{ni}^4) < \infty$. Hence, by a strong law of large numbers for triangular arrays,

$$\frac{1}{n}\sum_{i=1}^{n}\log g(X_{ni}) - \int_{\mathbb{R}}f_n\log g = \frac{1}{n}\sum_{i=1}^{n}Y_{ni} \xrightarrow{a.s.} 0$$

and so the right-hand side of (53) is 0. The proof that shows the second term on the right-hand side of (52) equals 0 is similar to the corresponding proof in Lemma 3(a) in [65] (p.262) with X_i replaced by X_{ni} , f_0 replaced by f_n and the fact that Hoeffding's inequality is valid for each n, and is therefore omitted.

(b) Let S be a compact subset of the interval $(\lim_n l_n, \lim_n u_n)$ and $\delta > 0$ be small enough that $S^{\delta} := \{x \in \mathbb{R} : \operatorname{dist}(x, S) \leq \delta\} \subset (\lim_n l_n, \lim_n u_n)$. Let f be any log-concave density on \mathbb{R} . We claim that if $c := 2 \inf_{x \in S} f(x)$ is sufficiently small but positive, then f cannot be the NPMLE for any large n with probability one, that is, (51) holds. Indeed, by Lemma 13.4 (a), we can assume that $\sup_{x \in \mathbb{R}} f(x) \leq C$. If $B \subset \mathbb{R}$ contains a ball of radius $\delta/2$ centered at a point in $S^{\delta/2}$, say $B_{\delta/2}(x_0)$, where $B_{\delta/2}(x_0)$ is the closed ball of radius δ centered at x_0 , for some $x_0 \in S^{\delta/2}$, then

$$\liminf_{n} \int_{B} f_{n} \geq \liminf_{n} \int_{B_{\delta/2}(x_{0})} f_{n} \geq \liminf_{n} \inf_{x \in S^{\delta/2}} \int_{B_{\delta/2}(x)} f_{n}$$
$$\geq \delta \liminf_{n} \inf_{x \in S^{\delta}} f_{n} =: p > 0.$$

Recall the density g defined in (a) and the constant q defined in (50); suppose that $c \in (0, C]$ is small enough such that

$$\frac{p}{2}\log c + \left(1 - \frac{p}{2}\right)\log C \le q.$$
(54)

Denote $B := \{x \in S^{\delta} : f(x) \leq c\}$. Then, B contains a ball of radius $\delta/2$ centered at a point in $S^{\delta/2}$, so $\liminf_n \int_B f_n \geq p$. Then

$$\mathbb{P}\left(\frac{1}{n}\sum_{i=1}^{n}\log f(X_{ni}) > q\right) \le \mathbb{P}\left(\frac{1}{n}\sum_{i=1}^{n}I\{X_{ni} \in B\} \le \frac{p}{2}\right) \le e^{-np^{2}/2},$$

by (54) and Hoeffding's inequality. By the first Borel-Cantelli lemma,

$$\mathbb{P}\left(\frac{1}{n}\sum_{i=1}^{n}\log f(X_{ni}) > q \text{ i.o.}\right) = 0.$$

Finally, arguing as in the proof of Lemma 13.4 (a) above (see (52) and (53)), we have (51).

(c) Without loss of generality, we can assume that [-1, 1] is strictly inside $(\lim l_n, \lim u_n)$. By parts (a) and (b) in this lemma, we have, with a probability going to 1 that $\hat{f}_{nn,lc} \in \mathcal{F}_{lc}^M$ for some finite M > 0, where \mathcal{F}_{lc}^M is defined in (8). With the above result and the result from Theorem 3.1 in [46] that $\log N_{[\cdot]}(\varepsilon, \mathcal{F}_{lc}^M, h) \preceq \varepsilon^{-1/2}$, the proof of the claim regarding the rate of convergence to 0 in this part is similar to that for the k-monotone case and is therefore omitted.

13.2 Bootstrap Consistency

In this subsection, we establish the bootstrap consistency of the NPLRT for k-monotone densities, completely monotone densities, and log-concave densities under mild regularity conditions.

Theorem 13.5 (Bootstrap Consistency for k-monotone Densities). Fix $k \in \mathbb{N}$. Suppose that f_0 is a density that may not be bounded from above or have a bounded support. Without loss of generality, assume that $\tau_{f_0} = 0$. Suppose that f_0 satisfies Conditions (A) and (B). Let $\nu = O(n^{1/3}(\log n)^{-1})$. Regardless of whether f_0 is k-monotone or not,

$$\sup_{x \in \mathbb{R}} \left| \mathbb{P}^* \left(\sqrt{\frac{n\nu}{\nu^2 \psi_1(\nu) - \nu}} \left(T_n^* - \log \nu + \psi(\nu) \right) \le x \right) - \mathbb{P}(Z \le x) \right| \xrightarrow{\mathbb{P}} 0,$$

where $Z \sim N(0,1)$ and \tilde{f}_n in the bootstrap procedure is the k-monotone MLE $\hat{f}_{n,k}$.

Proof of Theorem 13.5. First, from the proof of Lemma 9.3, we have $Z_1^{-1} = o_p(n^{m_0})$ and $Z_n = o_p(n^{m_0})$ for some $m_0 > 0$.

In view of Theorem 4.2, it suffices to verify Conditions (i) and (ii) in Theorem 4.2. Let $M_n = n^{m_0}$, $\tilde{b}_n = n^{m_0}$, and $\widetilde{M}_n = n^{2m_0}$. Recall that by Lemma 3.1 and 3.3, we have $\hat{f}_{n,k}(0+) \leq kZ_1^{-1}$ and $\sigma_{\hat{f}_n} \leq kZ_n$. Thus,

$$\mathbb{P}(\hat{f}_{n,k} \notin \mathcal{F}_k^{M_n}([0,\tilde{b}_n])) \leq \mathbb{P}(\hat{f}_{n,k}(0+) > M_n) + \mathbb{P}(\hat{f}_n(\tilde{b}_n) > 0) \\ \leq \mathbb{P}(kZ_1^{-1} > M_n) + \mathbb{P}(kZ_n > \tilde{b}_n) \to 0,$$

as n goes to ∞ by assumptions. This implies that $I(\hat{f}_{n,k} \notin \mathcal{F}_k^{M_n}([0, \tilde{b}_n])) \xrightarrow{\mathbb{P}} 0$. The last result together with the assumption that $Z_n = o_p(n^{m_0})$ imply that for any subsequence $\{n_k\}$ of $\{n\}$, there exists a further subsequence $\{n_{k_l}\}$ and Ω_0 such that $\mathbb{P}(\Omega_0) = 1$ and for all $\omega \in \Omega_0$, $\hat{f}_{n_{k_l},k}(\cdot;\omega) \in \mathcal{F}_k^{M_{n_{k_l}}}([0, \tilde{b}_{n_{k_l}}])$ and $Z_{n_{k_l}}(\omega)/n_{k_l}^{m_0} \leq 1$ for all large enough l. Therefore, Lemma 13.2 implies that Condition (i) is satisfied as

$$\sqrt{n\nu}n^{-\frac{2k}{2k+1}}|\log(\widetilde{M}_n\widetilde{b}_n)|^{\frac{1}{2k+1}} = o(1),$$

for all $k \in \mathbb{N}$ under $\nu = O(\nu = O(n^{1/3}/\log n))$.

In the following, the dependence on ω is not always written explicitly for the sake of notational simplicity. We now verify Condition (ii) in Theorem 4.2. Write

$$R_{n_{k_l}}^* = R_{1n_{k_l}}^* + R_{2n_{k_l}}^*$$

where

$$\begin{split} R^*_{1n_{k_l}} &:= -\frac{1}{n_{k_l}} \sum_{j=0,\dots,\frac{n_{k_l}-1}{\nu}-1} \sum_{l=1}^{\nu} \log \frac{\hat{f}_{n_{k_l},k}(Z^*_{j\nu+l+1})(Z^*_{(j+1)\nu+1}-Z^*_{j\nu+1})}{\hat{F}_{n_{k_l},k}(Z^*_{(j+1)\nu+1}) - \hat{F}_{n_{k_l},k}(Z^*_{j\nu+1})},\\ R^*_{2n} &:= -\frac{1}{n} \log \frac{\hat{f}_{n,k}(Z_1)}{f^{H,*}_{n,\nu}(Z_1)}. \end{split}$$

For $R_{1n_{k_l}}^*$, by the mean value theorem, there exists \tilde{Z}_j^* lying between $Z_{j\nu+1}^*$ and $Z_{(j+1)\nu+1}^*$ such that $\hat{F}_{n_{k_l},k}(Z_{(j+1)\nu+1}^*) - \hat{F}_{n_{k_l},k}(Z_{j\nu+1}^*) = \hat{f}_{n_{k_l},k}(\tilde{Z}_j^*)(Z_{(j+1)\nu+1}^* - Z_{j\nu+1}^*)$ and so

$$R_{1n_{k_{l}}}^{*} = -\frac{1}{n_{k_{l}}} \sum_{j=0,\dots,\frac{n_{k_{l}}-1}{\nu}-1} \sum_{l=1}^{\nu} \log \frac{\hat{f}_{n_{k_{l}},k}(Z_{j\nu+l+1}^{*})}{\hat{f}_{n_{k_{l}},k}(Z_{j}^{*})}$$

By the monotonicity of $\hat{f}_{n_{k_l},k}$,

$$|n_{k_{l}}R_{1n_{k_{l}}}^{*}| \leq \left|\sum_{j=0,\dots,\frac{n_{k_{l}}-1}{\nu}-1}\sum_{l=1}^{\nu}\log\frac{\hat{f}_{n_{k_{l}},k}(Z_{j\nu+1}^{*})}{\hat{f}_{n_{k_{l}},k}(Z_{(j+1)\nu+1}^{*})}\right| = \nu \left|\log\hat{f}_{n_{k_{l}},k}(Z_{1}^{*}) - \log\hat{f}_{n_{k_{l}},k}(Z_{n_{k_{l}}}^{*})\right|$$
$$\leq \nu(|\log\hat{f}_{n_{k_{l}},k}(Z_{1}^{*})| + |\log\hat{f}_{n_{k_{l}},k}(Z_{n_{k_{l}}}^{*})|).$$
(55)

We now apply Lemma 13.1 (a) with $f_{n_{k_l}} = \hat{f}_{n_{k_l},k}$. To verify the condition in that lemma, note that $\int_0^\infty \hat{f}_{n_{k_l},k}^{1\pm\alpha}(x) \, dx \leq k \hat{f}_{n_{k_l}}^{1\pm\alpha}(0) Z_{n_{k_l}} \leq k M_{n_{k_l}}^{1\pm\alpha} \tilde{b}_{n_{k_l}} = k n_{k_l}^{m_0(1\pm\alpha)+m_0} \leq n_{k_l}^{m_0(1\pm\alpha)+m_0+1}$ for some $\alpha \in (0,1)$ and for all large l. By Lemma 13.1 (a), we have $|\log \hat{f}_{n_{k_l},k}(Z_1^*)| + |\log \hat{f}_{n_{k_l},k}(Z_n^*)| = O_{\mathbb{P}^*_{\omega}}(\log n_{k_l})$. Therefore,

$$|\sqrt{n_{k_l}\nu}R_{1n_{k_l}}^*| \le \frac{\nu^{3/2}}{\sqrt{n_{k_l}}}O_{\mathbb{P}^*_{\omega}}(\log n_{k_l}) = o_{\mathbb{P}^*_{\omega}}(1)$$

when $v = O(n^{1/3}/\log n)$. Following the proof of Lemma 8.5, we have

$$|n_{k_l}R^*_{2n_{k_l}}| \le |\log \hat{f}_{n_{k_l},k}(Z^*_1)| + |\log \hat{f}_{n_{k_l},k}(Z^*_{n_{k_l}})| + |\log(\hat{F}_{n_{k_l},k}(Z^*_{\nu+1}) - \hat{F}_{n_{k_l},k}(Z^*_1))| + \log \frac{n_{k_l} - 1}{\nu},$$

which is $O_{\mathbb{P}^*_{\omega}}(\log n_{k_l})$ as in (25). Thus, Condition (ii) in Theorem 4.2 is satisfied.

Theorem 13.6 (Bootstrap Consistency for Completely Monotone Densities). Suppose that f_0 is a density that may not be bounded from above or have a bounded support. Without loss of generality, assume that $\tau_{f_0} = 0$. Suppose that f_0 satisfies Conditions (A) and (B). Let $\nu = O(n^{1/3}(\log n)^{-1})$. Regardless of whether f_0 is completely monotone or not,

$$\sup_{x \in \mathbb{R}} \left| \mathbb{P}^* \left(\sqrt{\frac{n\nu}{\nu^2 \psi_1(\nu) - \nu}} \left(T_n^* - \log \nu + \psi(\nu) \right) \le x \right) - \mathbb{P}(Z \le x) \right| \xrightarrow{\mathbb{P}} 0,$$

where $Z \sim N(0,1)$ and \tilde{f}_n in the bootstrap procedure is the completely monotone MLE $\hat{f}_{n,\infty}$.

Proof of Theorem 13.6. First, from the proof of Lemma 9.3, we have $Z_1^{-1} = o_p(n^{m_0})$ and $Z_n = o_p(n^{m_0})$ for some $m_0 > 0$.

Since $Z_1^{-1} = o_p(n^{m_0})$ and $Z_n = o_p(n^{m_0})$, for any subsequence $\{n_k\}$ of $\{n\}$, there exists a further subsequence $\{n_{k_l}\}$ and Ω_0 such that $\mathbb{P}(\Omega_0) = 1$ and for all $\omega \in \Omega_0$, $Z_1^{-1}(\omega)/n_{k_l}^{m_0} \to 0$ and $Z_{n_{k_l}}(\omega)/n_{k_l}^{m_0} \to 0$. Now, note that the distribution function of the completely monotone MLE $\hat{F}_{n,\infty}(t)$ is given by $= 1 - \sum_{i=1}^{r_n} \hat{p}_i e^{-\hat{\lambda}_i t}$. Thus,

$$1 - e^{-\frac{t}{Z_n}} \le 1 - \max_{i=1,\dots,r_n} e^{-\hat{\lambda}_i t} \le \hat{F}_n(t) \le 1 - \min_{i=1,\dots,r_n} e^{-\hat{\lambda}_i t} \le 1 - e^{-\frac{t}{Z_1}}$$

Hence, we have

$$\mathbb{P}^*_{\omega}(\{Z^*_{n_{k_l},1}\}^{-1} > t) = 1 - \mathbb{P}^*_{\omega}(\{Z^*_{n_{k_l},1}\}^{-1} \le t) \\
= 1 - \{\mathbb{P}^*_{\omega}(\{X^*_{n_{k_l},1}\}^{-1} \le t)\}^{n_{k_l}} \\
= 1 - \left\{\mathbb{P}^*_{\omega}\left(X^*_{n_{k_l},1} > \frac{1}{t}\right)\right\}^{n_{k_l}} \\
= 1 - \{1 - \hat{F}_{n_{k_l}}(1/t;\omega)\}^{n_{k_l}} \\
\le 1 - e^{-\frac{n_{k_l}}{Z_1(\omega)t}}$$

and

$$\mathbb{P}^*_{\omega}\left(Z^*_{n_{k_l},n_{k_l}} > t\right) = 1 - \{\mathbb{P}^*_{\omega}(X^*_{n_{k_l},1} \le t)\}^{n_{k_l}} \le 1 - \left(1 - e^{-\frac{t}{Z_{n_{k_l}}(\omega)}}\right)^{n_{k_l}}$$

Therefore, as l goes to infinity,

$$\mathbb{P}^*_{\omega}(\{Z^*_{n_{k_l},1}\}^{-1} > n_{k_l}^{m_0+1}) \le 1 - e^{-\frac{Z_1^{-1}(\omega)}{n_{k_l}}} \to 0$$

and

$$\mathbb{P}^*_{\omega}(Z^*_{n_{k_l},n_{k_l}} > n^{m_0+1}_{k_l}) \le 1 - \left(1 - \exp\left\{-\frac{n^{m_0}_{k_l}}{Z_{n_{k_l}}(\omega)}n_{k_l}\right\}\right)^{n_{k_l}} \to 1 - e^0 = 0.$$

We now apply Lemma 13.3 with $f_{n_{k_l}} = \hat{f}_{n_{k_l},\infty}(\cdot;\omega)$, $\tilde{c}_{1n_{k_l}} = n_{k_l}^{m_0+1}$ and $\tilde{c}_{2n_{k_l}} = n_{k_l}^{\frac{m_0+1}{1+\beta}}$. Therefore, Condition (i) in Theorem 4.2 is satisfied.

To verify Condition (ii) in Theorem 4.2, similar to the k-monotone case, it suffices to show that

$$|\log \hat{f}_{n_{k_l},\infty}(Z_1^*)| + |\log \hat{f}_{n_{k_l},\infty}(Z_{n_{k_l},n_{k_l}}^*)| = O_{\mathbb{P}^*_{\omega}}(\log n).$$
(56)

To apply Lemma 13.1 (a), note that $\hat{f}_{n_{k_l},\infty}(0) \leq Z_1^{-1}$ and for all large l, $\hat{f}_{n_{k_l},\infty}(x) \leq 1/x^2$ for all $x \geq Z_{n_{k_l}}^{1+\beta}(\omega)$ (see the proof of Lemma 10.1). Hence, for all large l,

$$\begin{split} \int_{0}^{\infty} \hat{f}_{n_{k_{l}},\infty}^{1\pm\alpha}(x;\omega) \, dx &= \int_{0}^{Z_{n_{k_{l}}}^{1+\beta}(\omega)} \hat{f}_{n_{k_{l}},\infty}^{1\pm\alpha}(x;\omega) \, dx + \int_{Z_{n_{k_{l}}}^{1+\beta}(\omega)}^{\infty} \hat{f}_{n_{k_{l}},\infty}^{1\pm\alpha}(x;\omega) \, dx \\ &\leq Z_{1}^{-(1\pm\alpha)}(\omega) Z_{n_{k_{l}}}^{1+\beta}(\omega) + \int_{Z_{n_{k_{l}}}^{1+\beta}(\omega)}^{\infty} \frac{1}{x^{2(1\pm\alpha)}} \, dx \\ &\leq n_{k_{l}}^{m_{0}(1\pm\alpha)+m_{0}(1+\beta)} + \frac{1}{Z_{n_{k_{l}}}^{(1+\beta)(1\pm2\alpha)}(\omega)} \\ &\leq n_{k_{l}}^{m_{0}(1\pm\alpha)+m_{0}(1+\beta)+1}, \end{split}$$

as $Z_1^{(1+\beta)(1\pm 2\alpha)}(\omega) > 1$ for all large *l*. Therefore, we can apply Lemma 13.1 (a) and (56) is satisfied.

Theorem 13.7 (Bootstrap Consistency for Log-concave Densities). Regardless of whether f_0 is log-concave or not, suppose that $\int_{\mathbb{R}} |x| f_0(x) dx < \infty$ and $\nu = O(n^{1/3} (\log n)^{-1})$. We have

$$\sup_{x \in \mathbb{R}} \left| \mathbb{P}^* \left(\sqrt{\frac{n\nu}{\nu^2 \psi_1(\nu) - \nu}} \left(T_n^* - \log \nu + \psi(\nu) \right) \le x \right) - \mathbb{P}(Z \le x) \right| \xrightarrow{\mathbb{P}} 0,$$

where $Z \sim N(0,1)$ and f_n in the bootstrap procedure is the log-concave MLE f_n .

Proof of Theorem 13.7. In view of Theorem 4.2, it suffices to verify Conditions (i) and (ii) in Theorem 4.2. First, note that the support of $\hat{f}_{n,lc}$ is $[Z_1, Z_n]$. We now claim that $Z_n - Z_1 = o_p(n^2)$. Indeed, note that $|Z_n - Z_1| \le |Z_n| + |Z_1| \le 2 \max_{i=1,\dots,n} |X_i|$ and for any $\delta > 0$,

$$\mathbb{P}\left(\max_{i=1,\dots,n} |X_i| > \delta n^2\right) = 1 - \{1 - \mathbb{P}(|X_1| > \delta n^2)\}^n \le 1 - \left\{1 - \frac{\mathbb{E}(|X_1|)}{\delta n^2}\right\}^n \to 0,$$

as $n \to \infty$, where the inequality follows from Markov's inequality. Hence, $Z_n - Z_1 = o_p(n^2)$, which then implies that for any subsequence $\{n_k\}$ of $\{n\}$, there exists a further subsequence $\{n_{k_l}\}$ and Ω_0 such that $\mathbb{P}(\Omega_0) = 1$ and for any $\omega \in \Omega_0$, $\{Z_{n_{k_l}}(\omega) - Z_1(\omega)\}/n_{k_l}^2 = o(n_{k_l}^2)$. Now, fix a $\omega \in \Omega_0$. Because $\int_{\mathbb{R}} |x| f_0(x) dx < \infty$, Lemma 3 and Theorem 4 in [65] imply that $\hat{f}_{n,lc}(\cdot;\omega)$ satisfies all the conditions in Lemma 13.4 for all large enough n (where without loss of generality, we assume that the sets with probability one from Lemma 3 and Theorem 4 in [65] contain Ω_0). Hence, Lemma 13.4(c) implies that Condition (i) is satisfied.

In the following, the dependence on ω is not always written explicitly for the sake of notational simplicity. We now verify Condition (ii) in Theorem 4.2. Write

$$R_{n_{k_l}}^* = R_{1n_{k_l}}^* + R_{2n_{k_l}}^*,$$

where

$$\begin{aligned} R_{1n_{k_{l}}}^{*} &:= -\frac{1}{n_{k_{l}}} \sum_{j=0,\dots,\frac{n_{k_{l}}-1}{\nu}-1} \sum_{l=1}^{\nu} \log \frac{\hat{f}_{n_{k_{l}},lc}(Z_{j\nu+l+1}^{*})(Z_{(j+1)\nu+1}^{*}-Z_{j\nu+1}^{*})}{\hat{F}_{n_{k_{l}},lc}(Z_{(j+1)\nu+1}^{*}) - \hat{F}_{n_{k_{l}},lc}(Z_{j\nu+1}^{*})}, \\ R_{2n}^{*} &:= -\frac{1}{n} \log \frac{\hat{f}_{n,lc}(Z_{1})}{f_{n,\nu}^{H,*}(Z_{1})}. \end{aligned}$$

For $R_{1n_{k_l}}^*$, by the mean value theorem, there exists \tilde{Z}_j^* lying between $Z_{j\nu+1}^*$ and $Z_{(j+1)\nu+1}^*$ such that $\hat{F}_{n_{k_l},lc}(Z_{(j+1)\nu+1}^*) - \hat{F}_{n_{k_l},lc}(Z_{j\nu+1}^*) = \hat{f}_{n_{k_l},lc}(\tilde{Z}_j^*)(Z_{(j+1)\nu+1}^* - Z_{j\nu+1}^*)$ and so

$$R_{1n_{k_l}}^* = -\frac{1}{n_{k_l}} \sum_{j=0,\dots,\frac{n_{k_l}-1}{\nu}-1} \sum_{l=1}^{\nu} \log \frac{\hat{f}_{n_{k_l},lc}(Z_{j\nu+l+1}^*)}{\hat{f}_{n_{k_l},lc}(Z_j^*)}.$$

Since $\hat{f}_{n_{k_l},l_c}$ is log-concave, it is unimodal. Let $s_{n_{k_l}}$ be its mode. Let j^* be such that $s_{n_{k_l}} \in [Z_{j^*\nu+1}^*, Z_{(j^*+1)\nu+1}^*]$. We have

$$\begin{split} |n_{k_l} R_{1n_{k_l}}^*| &\leq \left| \sum_{j=0,\dots,j^*-1} \sum_{l=1}^{\nu} \log \frac{\hat{f}_{n_{k_l},lc}(Z_{(j+1)\nu+1}^*)}{\hat{f}_{n_{k_l},lc}(Z_{j\nu+1}^*)} \right| + \left| \sum_{j=j^*+1,\dots,\frac{n_{k_l}-1}{\nu}} \sum_{l=1}^{\nu} \log \frac{\hat{f}_{n_{k_l},lc}(Z_{(j+1)\nu+1}^*)}{\hat{f}_{n_{k_l},lc}(Z_{j\nu+1}^*)} \right| \\ &+ \left| \sum_{l=1}^{\nu} \log \frac{\hat{f}_{n_{k_l},lc}(s_{n_{k_l}})}{\hat{f}_{n_{k_l},lc}(Z_{j^*\nu+1}^*)} \right| + \left| \sum_{l=1}^{\nu} \log \frac{\hat{f}_{n_{k_l},lc}(Z_{(j^*+1)\nu+1}^*)}{\hat{f}_{n_{k_l},lc}(s_{n_{k_l}})} \right| \\ &= \nu |\log \hat{f}_{n_{k_l},lc}(s_{n_{k_l}}) - \log \hat{f}_{n_{k_l},lc}(Z_1^*)| + \nu |\log \hat{f}_{n_{k_l},lc}(s_{n_{k_l}}) - \log \hat{f}_{n_{k_l},lc}(Z_n^*)| \\ &\leq 2\nu |\log f_{n_{k_l},lc}(s_{n_{k_l}})| + \nu (|\log \hat{f}_{n_{k_l},lc}(Z_1^*)| + |\log \hat{f}_{n_{k_l},lc}(Z_{n_{k_l}}^*)|). \end{split}$$

Note that for all large n, we know $\hat{f}_{n_{k_l},lc} \leq C$ for some constant C; see [25]. We now verify the condition in Lemma 13.1 (b),

$$\int_{-\infty}^{\infty} \hat{f}_{n_{k_l}, lc}^{1-\alpha}(x) \, dx \le C^{1-\alpha}(\sigma_{\hat{f}_{n_{k_l}}} - \tau_{\hat{f}_{n_{k_l}}}) = C^{1-\alpha}(Z_{n_{k_l}}(\omega) - Z_1(\omega)) = o(n_{k_l}^2).$$

Thus, by Lemma 13.1 (b), we have

$$|n_{k_l}R_{1n_{k_l}}^*| = O_{\mathbb{P}^*_\omega}(\log n_{k_l}).$$

The proof of $|n_{k_l}R_{2n_{k_l}}^*| = O_{\mathbb{P}^*_{\omega}}(\log n_{k_l})$ is similar to that in the proof of Theorem 13.5 and is therefore omitted. Thus, Condition (ii) in Theorem 4.2 is satisfied.

References

- Major Greenwood. The statistical study of infectious diseases. Journal of the Royal Statistical Society (Series A), 109(2):85–110, 1946.
- [2] Bradford F Kimball. Some basic theorems for developing tests of fit for the case of the non-parametric probability distribution function, i. *The Annals of Mathematical Statistics*, 18(4):540–548, 1947.
- [3] PAP Moran. The random division of an interval. Journal of the Royal Statistical Society (Series B), 9(1):92–98, 1947.

- [4] Donald A Darling. On a class of problems related to the random division of an interval. The Annals of Mathematical Statistics, 24(2):239–253, 1953.
- [5] Dmitrii Mikhailovich Chibisov. On the tests of fit based on sample spacings. Theory of Probability & Its Applications, 6(3):325–329, 1961.
- [6] JS Rao and J Sethuraman. Weak convergence of empirical distribution functions of random variables subject to perturbations and scale factors. *The Annals of Statistics*, 3(2):299–313, 1975.
- [7] Noel Cressie. An optimal statistic based on higher order gaps. *Biometrika*, 66(3):619–627, 1979.
- [8] Guido E Del Pino. On the asymptotic distribution of k-spacings with applications to goodness-of-fit tests. *The Annals of Statistics*, 7(5):1058–1065, 1979.
- [9] Peter Hall. On powerful distributional tests based on sample spacings. Journal of Multivariate Analysis, 19(2):201–224, 1986.
- [10] S Rao Jammalamadaka, Xian Zhou, and Ram C Tiwari. Asymptotic efficiencies of spacings tests for goodness of fit. *Metrika*, 36:355–377, 1989.
- [11] RCH Cheng and MA Stephens. A goodness-of-fit test using moran's statistic with estimated parameters. *Biometrika*, 76(2):385–392, 1989.
- [12] Martin T Wells, Sreenivasa R Jammalamadaka, and Ram C Tiwari. Tests of fit using spacings statistics with estimated parameters. *Statistics & probability letters*, 13(5):365– 372, 1992.
- [13] Martin T Wells, S Rao Jammalamadaka, and Ram C Tiwari. Large sample theory of spacings statistics for tests of fit for the composite hypothesis. *Journal of the Royal Statistical Society Series B: Statistical Methodology*, 55(1):189–203, 1993.
- [14] Piet Groeneboom and Geurt Jongbloed. Nonparametric estimation under shape constraints, volume 38. Cambridge University Press, 2014.
- [15] Ulf Grenander. On the theory of mortality measurement: part ii. Scandinavian Actuarial Journal, 1956(2):125–153, 1956.
- [16] BLS Prakasa Rao. Estimation of a unimodal density. Sankhyā: The Indian Journal of Statistics, Series A, pages 23–36, 1969.
- [17] P. Groeneboom. Estimating a monotone density. In Proceedings of the Berkeley Conference in Honor of Jerzy Neyman and Jack Kiefer, Vol. II (Berkeley, Calif., 1983), pages 539–555. Wadsworth, Belmont, CA., 1985.
- [18] Piet Groeneboom, Geurt Jongbloed, and Jon A Wellner. Estimation of a convex function: characterizations and asymptotic theory. The Annals of Statistics, 29(6):1653– 1698, 2001.

- [19] Fadoua Balabdaoui and Jon A Wellner. Estimation of a k-monotone density: limit distribution theory and the spline connection. The Annals of Statistics, 35(6):2536– 2564, 2007.
- [20] Fadoua Balabdaoui and Jon A Wellner. Estimation of a k-monotone density: characterizations, consistency and minimax lower bounds. *Statistica Neerlandica*, 64(1):45–70, 2010.
- [21] Nicholas P Jewell. Mixtures of exponential distributions. The annals of statistics, pages 479–484, 1982.
- [22] Lutz Dümbgen and Kaspar Rufibach. Maximum likelihood estimation of a logconcave density and its distribution function: Basic properties and uniform consistency. *Bernoulli*, 15(1):40–68, 2009.
- [23] Fadoua Balabdaoui, Kaspar Rufibach, and Jon A Wellner. Limit distribution theory for maximum likelihood estimation of a log-concave density. *Annals of statistics*, 37(3):1299, 2009.
- [24] Guenther Walther. Inference and modeling with log-concave distributions. Statistical Science, 24(3):319–327, 2009.
- [25] Madeleine Cule and Richard Samworth. Theoretical properties of the log-concave maximum likelihood estimator of a multidimensional density. *Electronic Journal of Statistics*, 4:254–270, 2010.
- [26] Adrien Saumard and Jon A Wellner. Log-concavity and strong log-concavity: a review. Statistics surveys, 8:45, 2014.
- [27] Richard J Samworth. Recent progress in log-concave density estimation. Statistical Science, 33(4):493–509, 2018.
- [28] Frank Proschan and Ronald Pyke. Tests for monotone failure rate. *Fifth Berkley Symposium*, 3:293–313, 1967.
- [29] Peter Hall and Ingrid Van Keilegom. Testing for monotone increasing hazard rate. The Annals of Statistics, 33(3):1109–1137, 2005.
- [30] Piet Groeneboom and Geurt Jongbloed. Isotonic l2-projection test for local monotonicity of a hazard. Journal of Statistical Planning and Inference, 142(7):1644–1658, 2012.
- [31] Cécile Durot and Laurence Reboul. Goodness-of-fit test for monotone functions. Scandinavian Journal of Statistics, 37(3):422–441, 2010.
- [32] Vladimir Nikolaevič Kulikov and Hendrik Paul Lopuhaä. Testing for a monotone density using l_k -distances between the empirical distribution function and its concave majorant. eurandom technical report 2004-028, eindhoven, the netherlands. 2004.
- [33] Yining Chen and Richard J Samworth. Smoothed log-concave maximum likelihood estimation with applications. *Statistica Sinica*, pages 1373–1398, 2013.

- [34] Robin Dunn, Aditya Gangrade, Larry Wasserman, and Aaditya Ramdas. Universal inference meets random projections: A scalable test for log-concavity. *Journal of Computational and Graphical Statistics*, 0(0):1–13, 2024.
- [35] Michael R Kosorok. Bootstrapping the grenander estimator. In *Beyond parametrics* in interdisciplinary research: Festschrift in honor of Professor Pranab K. Sen, pages 282–292. Institute of Mathematical Statistics, 2008.
- [36] Bodhisattva Sen, Moulinath Banerjee, and Michael Woodroofe. Inconsistency of bootstrap: The grenander estimator. The Annals of Statistics, 38(4):1953–1977, 2010.
- [37] L Devroye. Non-Uniform Random Variate Generation. Springer-Verlag, New York, 1986.
- [38] Guido Enrique Del Pino. *Spacings*. PhD thesis, The University of Wisconsin-Madison, 1976.
- [39] Thomas Mikosch. Regular variation, subexponentiality and their applications in probability theory. 1999.
- [40] V. Patilea. Convex models, mle and misspecification. Annals of Statistics, 29:94–123, 2001.
- [41] Wing Hung Wong and Xiaotong Shen. Probability inequalities for likelihood ratios and convergence rates of sieve mles. *The Annals of Statistics*, 23(2):339–362, 1995.
- [42] FuChang Gao and Jon A Wellner. On the rate of convergence of the maximum likelihood estimator of a k-monotone density. *Science in China Series A: Mathematics*, 52(7):1525– 1538, 2009.
- [43] Sara van de Geer. Empirical Processes in M-estimation, volume 6. Cambridge university press, 2000.
- [44] Fadoua Balabdaoui, Hanna Jankowski, Marios Pavlides, Arseni Seregin, and Jon Wellner. On the grenander estimator at zero. *Statistica Sinica*, 21(2):873, 2011.
- [45] William Feller. An introduction to probability theory and its applications, vol 2. John Wiley & Sons, 1971.
- [46] Charles R Doss and Jon A Wellner. Global rates of convergence of the mles of logconcave and s-concave densities. Annals of statistics, 44(3):954, 2016.
- [47] V. N. Kulikov and H. P. Lopuhaä. Asymptotic normality of the l_k -error of the grenander estimator. Annals of Statistics, 33:2228–2255, 2005.
- [48] V. N. Kulikov and H. P. Lopuhaä. Distribution of global measures of deviation between the empirical distribution function and its concave majorant. *Journal of Theoretical Probability*, 21:356–377, 2008.

- [49] Larry Wasserman. All of nonparametric statistics. Springer Science & Business Media, 2006.
- [50] Tim Robertson. Order restricted statistical inference. Wiley Series in Probability and Statistics, 1988.
- [51] Bernd Klaus and Korbinian Strimmer. *fdrtool: Estimation of (Local) False Discovery Rates and Higher Criticism*, 2021. R package version 1.2.17.
- [52] Yong Wang. On fast computation of the non-parametric maximum likelihood estimate of a mixing distribution. Journal of the Royal Statistical Society Series B: Statistical Methodology, 69(2):185–198, 2007.
- [53] Lutz Dümbgen and Kaspar Rufibach. logcondens: Computations related to univariate log-concave density estimation. *Journal of Statistical Software*, 39:1–28, 2011.
- [54] Brian A Maguire, Egon S Pearson, and AHA Wynn. The time intervals between industrial accidents. *Biometrika*, 39(1/2):168–180, 1952.
- [55] Abbas Mahdavi and Debasis Kundu. A new method for generating distributions with an application to exponential distribution. *Communications in Statistics-Theory and Methods*, 46(13):6543–6557, 2017.
- [56] GW Harrison and PH Millard. Balancing acute and long-term care: the mathematics of throughput in departments of geriatric medicine. *Methods of information in medicine*, 30(03):221–228, 1991.
- [57] Nassim Dehouche, Sorawit Viravan, Ubolrat Santawat, Nungruethai Torsuwan, Atthakorn Intharakosum, and Yongyut Sirivatanauksorn. Hospital length of stay: A cross-specialty analysis and beta-geometric model. *Plos one*, 18(7):e0288239, 2023.
- [58] Kieran Stone, Reyer Zwiggelaar, Phil Jones, and Neil Mac Parthaláin. A systematic review of the prediction of hospital length of stay: Towards a unified framework. *PLOS Digital Health*, 1(4):e0000017, 2022.
- [59] Lucien Birgé and Pascal Massart. Rates of convergence for minimum contrast estimators. Probability Theory and Related Fields, 97(1):113–150, 1993.
- [60] Paul Deheuvels. Strong bounds for multidimensional spacings. Probability Theory and Related Fields, 64(4):411-424, 1983.
- [61] Sean Zhou and S Rao Jammalamadaka. Goodness of fit in multidimensions based on nearest neighbour distances. *Journal of Nonparametric Statistics*, 2(3):271–284, 1993.
- [62] Jun Li and Regina Y Liu. Multivariate spacings based on data depth: I. construction of nonparametric multivariate tolerance regions. *The Annals of Statistics*, 36(3):1299– 1323, 2008.
- [63] Aad W van der Vaart and Jon A Wellner. Weak convergence. In Weak convergence and empirical processes, pages 16–28. Springer, 1996.

- [64] Peter Hall. A note on a paper of barnes and tucker. Journal of the London Mathematical Society, 2(1):170–174, 1979.
- [65] Madeleine Cule, Richard Samworth, and Michael Stewart. Maximum likelihood estimation of a multi-dimensional log-concave density. *Journal of the Royal Statistical Society: Series B (Statistical Methodology)*, 72(5):545–607, 2010.
- [66] Kwun Chuen Gary Chan, Hok Kan Ling, Tony Sit, and Sheung Chi Phillip Yam. Estimation of a monotone density in s-sample biased sampling models. The Annals of Statistics, 46(5):2125–2152, 2018.
- [67] H. Jankowski. Convergence of linear functionals of the grenander estimator under misspecification. Annals of Statistics, 42:625–653, 2014.
- [68] Galen R Shorack and Jon A Wellner. Empirical processes with applications to statistics, volume 59. Siam, 2009.