

Loop enhancement of direct detection cross section in a fermionic dark matter model

Khadije Rahi Maleki and Karim Ghorbani

Physics Department, Faculty of Sciences, Arak University, Arak 38156-8-8349, Iran

Abstract

We investigate the effect of one loop quantum corrections on the elastic scattering of dark matter off the nucleon in a fermionic dark matter model. The model introduces two new singlet fermions and a singlet scalar. The fermions communicate with the SM particles through a Higgs portal. It is found that some viable regions in the parameter space respecting the bounds from the observed relic density, the Higgs invisible decay width, and direct detection experiment, will be shrunk significantly when one loop effects are taken into account. The regions already resided below the neutrino floor, partly may come into regions which are testable by the current or future direct detection experiments. In addition, some regions being viable at tree level, may be excluded when quantum corrections are included.

1 Introduction

The thermal production of weakly interacting massive particles (WIMPs) as dark matter (DM) candidates is a quite natural and ubiquitous mechanism [1–6]. The particle nature of dark matter will be demystified if its direct interaction with ordinary matter shows up in the so called direct detection (DD) experiments. On the theory side, the DM interaction with atoms may be so weak that it lies below the neutrino floor (NF) or not being detectable in the current DD experiments. The point is that when we present theoretical prediction of the DM-nucleon interaction, it is fair to know how much the computations are accurate in the perturbation theory.

There are models with dark matter candidates which may evade strong bounds from DD experiments. These models can be classified into two types. The first type occurs when the scattering amplitude at tree level and at zero momentum transfer vanishes by virtue of a symmetry breaking pattern. An example is the complex scalar DM model, wherein the DM candidate is a pseudo-Goldstone boson after a softly broken symmetry [7–9]. In the same category, it is demonstrated that via a scale symmetry breaking in a model with scalar dark matter, tree level DD cross section decreases significantly [10]. The second type contains models in which the scattering cross section of DM off nucleons is velocity or momentum suppressed, thus, escaping the DD bounds. Some instances are thermal DM candidates having a pseudo-scalar type interaction with nucleons [11–27]. When DM-nucleon scattering cross section is suppressed at tree-level, it deems reasonable to include loop corrections. This may bring regions below the neutrino floor within reach of the present or future DD experiments. Works in this direction have been growing and the present findings generally show that the quantum corrections modify the viable parameter space significantly, see references [28–42].

There may be other situations that loop effects of DM-nucleon scattering become salient. This is when the coupling involving in the DM-nucleon scattering cross section has small effect on the DM annihilation cross section, and in fact a second coupling mainly controls the size of the relic density. These types of models may be extensions to the simplest simplified DM models which are excluded almost entirely by the current direct detection experiments. The focus in this work is on a fermionic DM model with two fermion WIMPs, one of which playing the role of DM. As shown in [43], a large viable parameter space is available in this model satisfying the observed relic abundance and respecting the DD bounds. Working at tree level DM-nucleon scattering, it is found that parts of the parameter space are below the neutrino floor, and there are regions which respect the latest DD bounds. Now, by incorporating one loop effects, the arising question is that how the regions placing below the neutrino floor or the regions which are allowed by DD upper limits, will change to become regions above the neutrino floor or excluded regions, respectively, .

The paper has the following structure. The dark matter model including two fermionic WIMPs which communicate with the SM particles via scalar-Higgs portal are introduced in sec.2. A brief discussion is given in sec.3 about the annihilation cross section and the tree

level DD cross section of the DM particle. The invisible decay of the SM Higgs is introduced in sec.4. In sec.5, by imposing constraints from observed relic abundance and upper limits from DD experiments we show the viable parameter space by considering only tree level DD cross. We introduce in sec.6 the renormalization program for the present model, and find expressions for the counter terms needed to cancel the relevant divergences at one loop level. We collect the formulas representing different loop contributions to the DD cross section at one loop order in sec.7. In sec.8 our results are presented. The conclusion is given in sec.9.

2 Model

We describe here a renormalizable extension to the SM with two extra Dirac fermion fields χ_1 and χ_2 , which are singlet under gauge symmetry of the SM. The new fermions communicate with the SM particles via a real singlet scalar φ . The scalar potential of the model accommodating the singlet scalar and the SM Higgs reads

$$V(\varphi, H) = \mu_H^2 H^\dagger H + \lambda_H (H^\dagger H)^2 + \lambda_1 \varphi H^\dagger H + \lambda_2 \varphi^2 H^\dagger H + \frac{1}{2} m^2 \varphi^2 + \lambda_0 \varphi + \lambda_3 \varphi^3 + \lambda \varphi^4, \quad (1)$$

The singlet scalar field gets a zero vacuum expectation value (vev), and the Higgs doublet in the unitary gauge is parameterized around its vacuum as

$$H = \begin{pmatrix} 0 \\ \frac{v_H + h'}{\sqrt{2}} \end{pmatrix}, \quad (2)$$

where v_H is the vacuum expectation value of the Higgs field with $v_H = 246$ GeV. We choose μ_H and λ_0 such that at tree level the tadpole terms for the fields, s and h' , become zero; i.e., $t_\varphi = t_H = 0$. The fermion fields χ_1 and χ_2 transform under \mathbb{Z}_2 symmetry as $\chi_i \rightarrow -\chi_i$. The particles of the standard model interact with the DM only through the Higgs portal. In this work we set $\lambda = \lambda_3 = 0$. The renormalizable Lagrangian containing the interactions of the new fermions with the singlet scalar is as follows

$$\mathcal{L}_{\text{Dark}} = \kappa_1 \varphi \bar{\chi}_1 \chi_1 + \kappa_2 \varphi \bar{\chi}_2 \chi_2 + (\kappa_{12} \varphi \bar{\chi}_1 \chi_2 + h.c.). \quad (3)$$

The mass matrix of the scalars is not diagonal, so in the following we obtain the physical masses and eigenstates. By taking double derivative of the potential with respect to h' and φ , the elements of the mass matrix are obtained

$$M^2 = \begin{pmatrix} m_\varphi^2 = m^2 + \frac{1}{2} \lambda_2 v_H^2 & m_{\varphi h'}^2 = \lambda_1 v_H \\ m_{\varphi h'}^2 = \lambda_1 v_H & m_{h'}^2 = \frac{1}{2} \lambda_H v_H^2 \end{pmatrix}. \quad (4)$$

The mass eigenstates that diagonalize the mass matrix are defined

$$h = s_\omega \varphi + c_\omega h', \quad s = c_\omega \varphi - s_\omega h', \quad (5)$$

where $s_\omega = \sin \omega$ and $c_\omega = \cos \omega$, and the mixing angle, ω , is given by

$$\tan 2\omega = \frac{2m_{\varphi h'}^2}{m_{h'}^2 - m_\varphi^2}. \quad (6)$$

The mass eigenvalues are obtained as

$$m_{h,s}^2 = \frac{m_\varphi^2 + m_{h'}^2}{2} \pm \frac{1}{2}(m_\varphi^2 - m_{h'}^2) \sec 2\omega. \quad (7)$$

In our numerical computations we take $m_h = 125$ GeV as the SM Higgs mass, and m_s is the physical mass of the singlet scalar being a free parameter in our model. The couplings λ_H and λ_1 are obtained in terms of the mixing angle and the physical masses of the scalars,

$$\lambda_H = \frac{m_s^2 \sin^2 \omega + m_h^2 \cos^2 \omega}{2v_H^2}, \quad \lambda_1 = \frac{m_s^2 - m_h^2}{2v_H} \sin 2\omega. \quad (8)$$

A set of independent free parameters in our model is: $m_1, m_2, m_s, \lambda_2, \kappa_1, \kappa_2, \kappa_{12}, \omega$. We may define the mass difference between the two fermions as $\Delta = m_2 - m_1$, assuming that the light fermion is χ_1 , being our dark matter candidate with mass m_{DM} . Without loss of generality, we can take $\kappa_2 \sim 0$. The size of its one loop correction is then $\delta\kappa_2 \sim \kappa_{12}^2/(16\pi^2)$, which is still quite small for $\kappa_{12} \sim \mathcal{O}(1)$. This will simplify our calculations. We end up having seven independent free parameters: $m_1, m_2, m_s, \lambda_2, \kappa_1, \kappa_{12}, \omega$. We will use $m_1 = m_{\text{DM}}$ interchangeably. The quartic couplings of the potential are constrained theoretically by requiring the stability of the potential. The stability conditions are $\lambda_H > 0$, $\lambda > 0$, and in case $\lambda_2 < 0$, then $\lambda\lambda_H > \lambda_2^2/4$.

3 Annihilation Cross Section vs DD Cross Section

A detailed discussion is laid out on the relic density calculations and the tree-level DD cross section in [43] for the present model. Here we provide a short recap. There are two ways through which fermion DM can annihilate. (1) Through s-channel; by mediating h or s scalars, where DM may annihilate to the SM particles, a pair of Higgs, and a pair of singlet scalars. (2) Through t/u-channel; by mediating χ_1 or χ_2 , where DM may annihilate to a pair of Higgs or a pair of singlet scalars. The annihilation cross section formulas are provided in Appendix A.

The condition where $\kappa_{12} = 0$, reduces the model to the simplest scenario. In this case, the annihilation cross section is a combination of terms each of which is proportional to κ_1^2, κ_1^3 or κ_1^4 . On the other hand, the elastic scattering cross section is proportional to κ_1^2 . Therefore, in order to get the relic density right, large coupling κ_1 is required, and this will give rise to quite a large direct detection cross section. As demonstrated in [43], unless the mixing angle is quite small, the entire parameter space of the simplest fermionic model (other than a resonance region with $m_{\text{DM}} \sim m_s/2$) is excluded by DD experiments.

For a given mixing angle, when $\kappa_{12} \neq 0$ then the DM annihilation cross section finds some new contributions as a function of $\kappa_{12}^4, \kappa_{12}^2 \kappa_1^2$, and so on. However, the DD cross section at tree level in this case remains intact, being proportional to κ_1^2 . Now it is possible for the two cross sections to move in opposite directions. To evade DD bounds (demanding small DD cross section), small κ_1 is required, and at the same time to have large enough annihilation cross section, terms proportional to κ_{12}^4 will dominate when sizable κ_{12} of $\mathcal{O}(1)$ is picked out.

4 Invisible Higgs Decay

In this model, if kinematically allowed, the SM Higgs may decay invisibly as: $h \rightarrow ss$, $h \rightarrow \chi_1 \chi_1$, and $h \rightarrow \chi_1 \chi_2$. These new decay channels will alter the theoretical decay width of the Higgs,

$$\Gamma_h^{\text{tot}} = \cos^2(\omega) \Gamma_h^{\text{SM}} + \Theta(m_h - 2m_s) \Gamma(h \rightarrow ss) + \Theta(m_h - 2m_{\chi_1}) \Gamma(h \rightarrow \chi_1 \chi_1) + \Theta(m_h - m_{\chi_1} - m_{\chi_2}) \Gamma(h \rightarrow \chi_1 \chi_2), \quad (9)$$

where Θ is the step function, and Γ_h^{SM} is the Higgs decay width computed within the SM. The Higgs decay to a pair of singlet scalars has the width

$$\Gamma(h \rightarrow ss) = \frac{\mathcal{A}^2}{128\pi m_h} \sqrt{1 - 4m_s^2/m_h^2}, \quad (10)$$

where, the coupling \mathcal{A} is given by

$$\mathcal{A} = (2 \sin \omega - 3 \sin^2 \omega) \lambda_1 + (6 \sin^2 \omega - 2 \cos \omega) v_H \lambda_2 - 6 \sin^2 \omega \cos \omega v_H \lambda_H. \quad (11)$$

The decay width for the Higgs decay to two identical fermions is

$$\Gamma(h \rightarrow \chi_1 \chi_1) = \frac{\kappa_1^2 m_h \sin^2 \omega}{8\pi} (1 - 4m_{\chi_1}^2/m_h^2)^{3/2}. \quad (12)$$

When the Higgs particle decays to $\chi_1 \chi_2$, its decay width reads

$$\Gamma(h \rightarrow \chi_1 \chi_2) = \frac{\kappa_{12}^2 \sin^2 \omega}{8\pi m_h^3} [m_h^2 - (m_{\chi_1} + m_{\chi_2})^2]^{3/2} [m_h^2 - (m_{\chi_1} - m_{\chi_2})^2]^{1/2}. \quad (13)$$

There is an experimental upper limit on the branching ratio of the invisible Higgs decay at the 95% CL, as $Br(h \rightarrow \text{invisible}) \lesssim 0.18$ [44]. The mass of the Higgs is measured to be ~ 125 GeV, and its total decay width is $\Gamma_{\text{Higgs}} = 3.2_{-2.2}^{+2.8}$ MeV [45]. The constraint from the invisible Higgs decay becomes more effective for small mass of the singlet scalar and fermions, as well as, for large mixing angle.

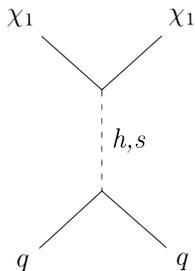


Figure 1: Feynman diagram for DM-quark elastic scattering at tree level.

5 DD Cross Section at Tree Level

In this section we present our results concerning the DD cross section at tree level in perturbation theory. The following constraints are considered in the present and next sections: The upper limit from XENON1T experiment [46], and projected limit from XENONnT (20 ty) at 90% CL are imposed [47]. The lower bounds on the DM-nucleon scattering cross section is set by the neutrino floor [48]. The neutrino floor is a bound below which the detection of DM is very difficult. The predicted relic abundance by the model for each point in the parameter space is subject to the observed value $\Omega h^2 \sim 0.12$ [49]. The DD cross section at tree level is spin-independent (SI) in this model. The relevant Feynman diagram for this process is shown in Fig. 1. As mentioned in the previous section, the DD cross section at tree level depends only on one coupling, κ_1 . At the limit of zero momentum transfer we arrive at the following formula for the the scattering amplitude as

$$\mathcal{M}_{\chi_1\chi_1}^{LO} = \mathcal{C}\bar{\chi}_1\chi_1\bar{q}q, \quad (14)$$

where the effective coupling \mathcal{C} is

$$\mathcal{C} = \kappa_1 \sin(2\omega) \frac{m_q}{2v_H} \left(\frac{1}{m_h^2} - \frac{1}{m_s^2} \right). \quad (15)$$

The elastic scattering cross section of DM-proton is described by this formula

$$\sigma^p = \frac{m_p^4 m_{\text{DM}}^2 \kappa_1^2 \sin^2(2\omega)}{\pi (m_p + m_{\text{DM}})^2 v_H^2} \left(\frac{1}{m_h^2} - \frac{1}{m_s^2} \right)^2 f^2, \quad (16)$$

where m_p stands for the proton mass, and $f \sim 0.28$ is the hadronic form factor. Let us take a numerical look at the tree-level DM-nucleon scattering cross section. The range of the parameters used in our scan over the parameter space are, $10 \text{ GeV} < m_{\text{DM}} < 2 \text{ TeV}$, $0.001 < \kappa_1 < 1$, and $0.001 < \kappa_{12} < 1$. The rest of the free parameters in the scan are fixed as, $\lambda_2 = 0.5$ and $\sin \omega = 0.1$. The results are shown in Fig. 2 and Fig. 3 for the DM-proton cross section as a function of DM mass for $m_s = 50 \text{ GeV}$ and $m_s = 250 \text{ GeV}$, respectively. In both cases the mass difference between the two fermions is, $\Delta = 20 \text{ GeV}$.

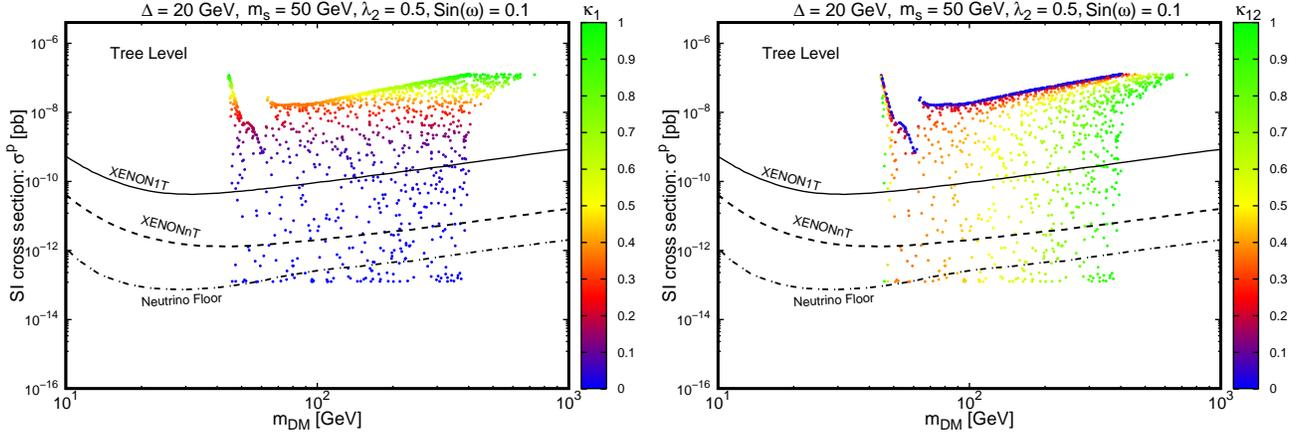


Figure 2: Tree-level DD cross section is shown as a function of DM mass for $m_s = 50$ GeV and $\Delta = 20$ GeV. In the left (right) panel, κ_1 (κ_{12}) is shown in the vertical color spectrum. All the points respect the observed relic density and invisible Higgs decay bound. Upper limits from XENON1t and projected XENONnT are placed. The neutrino floor is also shown.

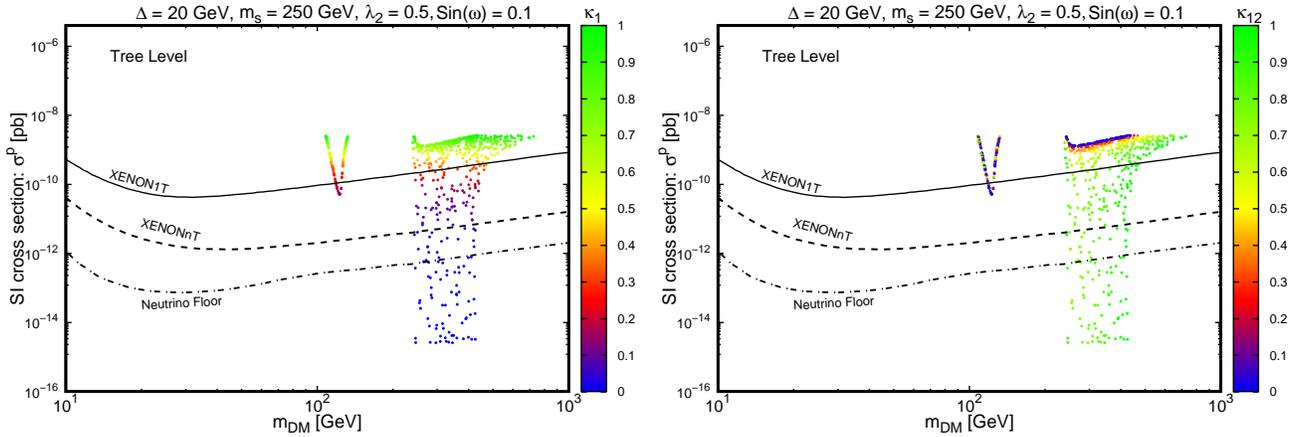


Figure 3: The same as in Fig. 2, with $m_s = 250$ GeV.

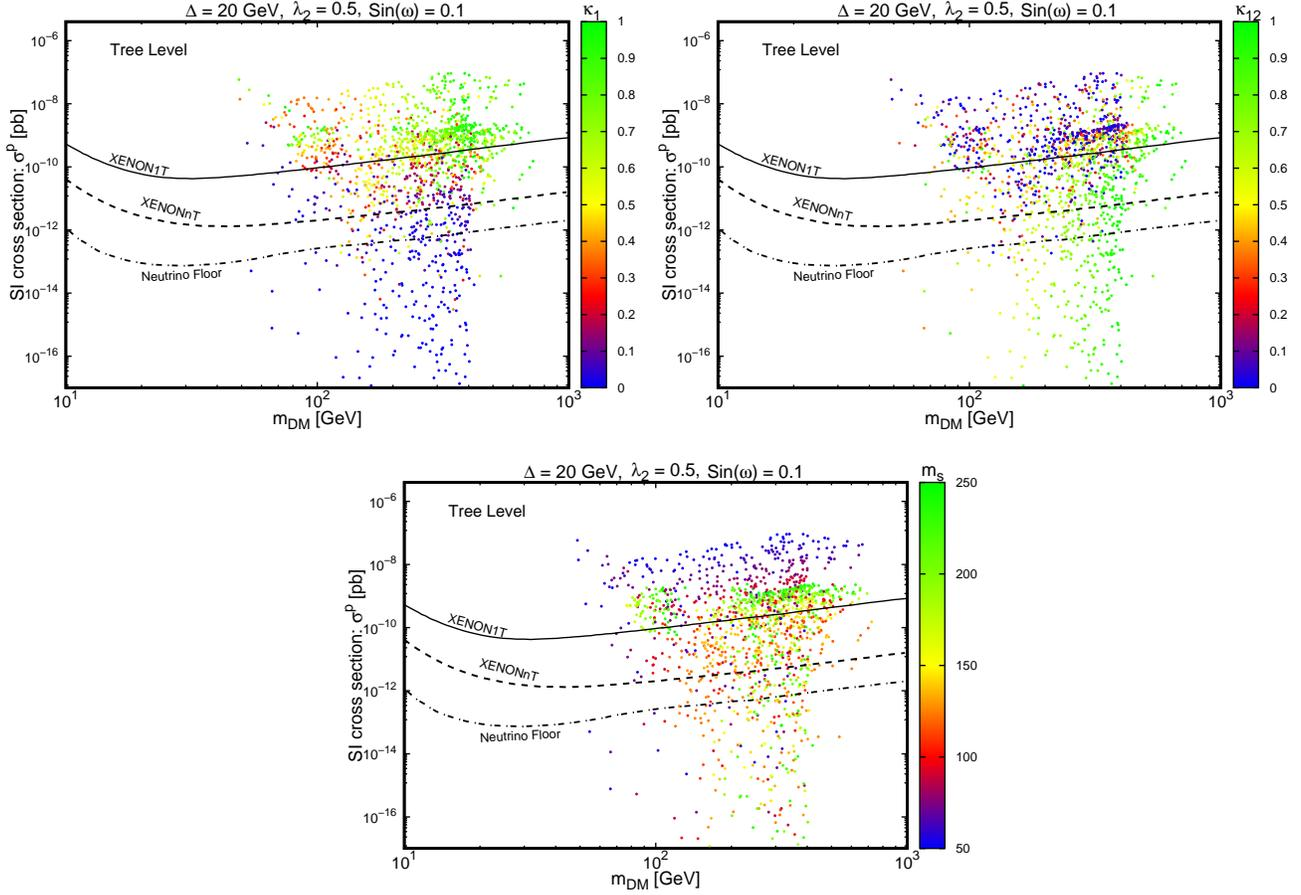


Figure 4: The same as in Fig. 2, with $50 \text{ GeV} < m_s < 250 \text{ GeV}$.

In both figures, it is evident that there are points with small DD cross section which reside below the XENONnT bound and the neutrino floor. When $m_s = 50 \text{ GeV}$, a broader range of viable DM candidates are found with respect to the case when $m_s = 250 \text{ GeV}$. The reason is that when m_s is smaller, then annihilation of DM to a pair of singlet scalars is possible with smaller DM candidates and this will affect the range of the viable parameter space. As expected, the lower DD cross section, the smaller coupling κ_1 is picked out. The other involved coupling, κ_{12} , is quite large in the low DD cross section regions. This latter coupling has to be large in order to control the size of the theoretical relic density in such a way to satisfy the observed density.

Next, we redo our scan with $50 \text{ GeV} < m_s < 250 \text{ GeV}$, and let the couplings κ_1 and κ_{12} take smaller values in the range, $0.0001 < \kappa_1 < 1$ and $0.0001 < \kappa_{12} < 1$. The other parameters are kept the same as before. It is expected that by taking smaller κ_1 , smaller DD cross section is achieved which goes well below the neutrino floor. This is demonstrated in Fig. 4, wherein the cross section of DM-proton scattering is shown as a function of the

DM mass. There, we notice that a large portion of the parameter space is below the neutrino floor.

So, the main point that motivates the computations of the DD cross section at one loop order, is the existence of one loop Feynman diagrams for DM-nucleon scattering with purely κ_{12} coupling which will enhance the DD cross section significantly in the regions with small DD cross section. It is also numerically checked that by varying the couplings λ_2 and the mass difference Δ , the overall picture at tree level remains almost the same.

6 Renormalization of the Model

We describe the renormalization program at one-loop order in this section. There are seven independent parameters in our model which need renormalization, namely, $m_1, m_2, m_s, \lambda_2, \kappa_1, \kappa_{12}, \omega$. In the following section we describe how to pursue the program.

6.1 One-point and Two-point Functions

Since we have mixing in the scalar sector at tree level, then the renormalization procedure needs a careful treatment. Note that here we will apply the on-shell scheme in the renormalization. Let us begin with the two scalar tadpoles; t_φ and t_H . The relations between the tadpole counter terms in the two bases are

$$\begin{aligned}\delta t_\varphi &= c_\omega \delta t_s - s_\omega \delta t_h, \\ \delta t_H &= s_\omega \delta t_s + c_\omega \delta t_h,\end{aligned}\tag{17}$$

where $c_\omega = \cos(\omega)$ and $s_\omega = \sin(\omega)$. The wave function renormalization of the fields, h and s , in the present of mixing can be formulated in the following way, as introduced in [38, 50],

$$\begin{pmatrix} h \\ s \end{pmatrix} \rightarrow \begin{pmatrix} 1 + \frac{1}{2}\delta Z_{hh} & \delta c_{hs} + \delta\alpha \\ \delta c_{sh} - \delta\alpha & 1 + \frac{1}{2}\delta Z_{ss} \end{pmatrix} \begin{pmatrix} h \\ s \end{pmatrix},\tag{18}$$

where δc_{hs} and δc_{sh} are the counter terms of the off-diagonal mass terms. Let us begin by the renormalized one-point functions for the physical scalar fields, h and s , that we write them in terms of the 1PI diagrams $\Gamma_h^{1\text{PI}}$ and $\Gamma_s^{1\text{PI}}$: $t_h^r = \delta t_h + \Gamma_h^{1\text{PI}}$, $t_s^r = \delta t_s + \Gamma_s^{1\text{PI}}$. At one loop level, we impose the renormalization condition for the two scalar tadpoles: $t_s^r = t_h^r = 0$. This results in $\delta t_s = -\Gamma_s^{1\text{PI}}$ and $\delta t_h = -\Gamma_h^{1\text{PI}}$. It is worth mentioning that when the renormalized tadpoles vanish at one loop, it implies no shift of the vacuum state of the potential. Next, we express relations for the renormalized two-point functions of the scalar fields,

$$\begin{aligned}\Pi_{ss}^r(p^2) &= \Pi_{ss}^{1\text{PI}}(p^2) + \frac{s_\omega^2 \delta t_H}{v_H} + \left[(p^2 - m_s^2) \delta Z_{ss} - \delta m_s^2 \right], \\ \Pi_{hh}^r(p^2) &= \Pi_{hh}^{1\text{PI}}(p^2) + \frac{c_\omega^2 \delta t_H}{v_H} + \left[(p^2 - m_h^2) \delta Z_{hh} - \delta m_h^2 \right], \\ \Pi_{sh}^r(p^2) &= \Pi_{sh}^{1\text{PI}}(p^2) + \frac{s_\omega c_\omega \delta t_H}{v_H} + p^2 (\delta c_{hs} + \delta c_{sh}) + m_h^2 (\delta\omega - \delta c_{hs}) - m_s^2 (\delta\omega + \delta c_{sh}).\end{aligned}\tag{19}$$

We choose the one-shell renormalization conditions for the two-point functions as follow,

$$\Pi_{ss}^r(m_s^2) = \Pi_{hh}^r(m_h^2) = 0, \quad \frac{d}{dp^2}\Pi_{ss}^r(p^2)|_{p^2=m_s^2} = \frac{d}{dp^2}\Pi_{hh}^r(p^2)|_{p^2=m_h^2} = 0, \quad (20)$$

and from these relations four counter terms are determined,

$$\begin{aligned} \delta m_s^2 &= \Pi_{ss}^{1\text{PI}}(m_s^2) + \frac{s_\omega^2 \delta t_H}{v_H}, \quad \delta m_h^2 = \Pi_{hh}^{1\text{PI}}(m_h^2) + \frac{c_\omega^2 \delta t_H}{v_H} \\ \delta Z_{ss} &= -\frac{d}{dp^2}\Pi_{ss}^{1\text{PI}}(p^2)|_{p^2=m_s^2}, \quad \delta Z_{hh} = -\frac{d}{dp^2}\Pi_{hh}^{1\text{PI}}(p^2)|_{p^2=m_h^2}. \end{aligned} \quad (21)$$

We can fix three counter terms, δc_{hs} , δc_{sh} and $\delta\omega$ by imposing the conditions

$$\Pi_{sh}^r(m_h^2) = \Pi_{sh}^r(m_s^2) = 0, \quad \delta c_{sh} = \delta c_{hs}, \quad (22)$$

to find

$$\begin{aligned} \delta\omega &= \frac{1}{2(m_s^2 - m_h^2)} \left[\Pi_{sh}^{1\text{PI}}(m_h^2) + \Pi_{sh}^{1\text{PI}}(m_s^2) + \frac{s_{2\omega} \delta t_H}{v_H} \right] \\ \delta c_{hs} &= \frac{1}{2(m_s^2 - m_h^2)} \left[\Pi_{sh}^{1\text{PI}}(m_h^2) - \Pi_{sh}^{1\text{PI}}(m_s^2) \right]. \end{aligned} \quad (23)$$

Now we consider the renormalized two point function of the two fermions, χ_1 and χ_2

$$\begin{aligned} \Pi_{\chi_i \chi_i}^r(\not{p}) &= \Pi_{ii}^{1\text{PI}}(\not{p}) + \not{p} \delta Z_{ii} - \delta m_i \\ \Pi_{\chi_i \chi_j}^r(\not{p}) &= \Pi_{ij}^{1\text{PI}}(\not{p}). \end{aligned} \quad (24)$$

With the renormalization conditions,

$$\Pi_{\chi_i \chi_i}^r(\not{p} = m_i) = 0, \quad \frac{d}{d\not{p}}\Pi_{\chi_i \chi_i}^r(\not{p})|_{\not{p}=m_i} = 0. \quad (25)$$

We can then obtain the two parameters,

$$\delta Z_{ii} = \frac{d\Pi_{ii}^{1\text{PI}}(\not{p})}{d\not{p}}|_{\not{p}=m_i}, \quad \delta m_i = \Pi_{ii}^{1\text{PI}}(m_i) + m_i \delta Z_{ii}. \quad (26)$$

A comment is appropriate to mention here. It is turned out in [51] that the mixing angle, ω , remains gauge dependence in the on-shell renormalization scheme. A suggested in [52] to get gauge-independent definition for $\delta\omega$, one may define it in a physical process, like the decay $h \rightarrow \tau\tau$. We have checked this in our numerical results and it is found out that the gauge dependence of the one-shell renormalization at one loop order is up to about 1%.

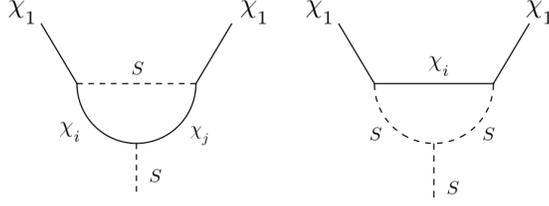


Figure 5: Triangle diagrams contributing to $\Gamma_{h\chi_1\chi_1}^{1\text{PI}}$ and $\Gamma_{s\chi_1\chi_1}^{1\text{PI}}$. S stands for the two scalars h and s , and $\chi_i = \chi_1, \chi_2$.

6.2 Renormalization of the Couplings κ_1 and κ_{12}

Since the ultra-violet divergences are universal we opt for the minimal subtraction scheme. We will look at two vertices $h\chi_1\chi_1$ and $h\chi_1\chi_{12}$ to find the relevant counter terms. We begin by the vertex $h\chi_1\chi_1$ and write,

$$\Gamma_{h\chi_1\chi_1}^{\text{NLO}} = \Gamma_{h\chi_1\chi_1}^{\text{LO}} + \Gamma_{h\chi_1\chi_1}^{1\text{PI}} + \Gamma_{h\chi_1\chi_1}^{\text{CT}}, \quad (27)$$

where $\Gamma_{h\chi_1\chi_1}^{1\text{PI}}$ indicates the loop correction to the triple vertex, and the vertex counter terms are collected in $\Gamma_{h\chi_1\chi_1}^{\text{CT}}$. Combining the mixing effects and wave function renormalization the full expression for $\Gamma_{h\chi_1\chi_1}^{\text{CT}}$ reads

$$\Gamma_{h\chi_1\chi_1}^{\text{CT}} = \frac{1}{2}\lambda_{h\chi_1\chi_1}\delta Z_{hh} + \lambda_{h\chi_1\chi_1}\delta Z_{\chi_1\chi_1} + \lambda_{s\chi_1\chi_1}(\delta c_{hs} - \delta\omega) + \lambda_{h\chi_1\chi_2}\frac{\Pi_{\chi_1\chi_2}^{1\text{PI}}(m_1)}{m_2 - m_1} + \frac{\partial\lambda_{h\chi_1\chi_1}}{\partial\kappa_1}\delta\kappa_1, \quad (28)$$

where for the couplings we have

$$\lambda_{h\chi_1\chi_1} = -\sin(\omega)\kappa_1, \quad \lambda_{s\chi_1\chi_1} = -\cos(\omega)\kappa_1, \quad \lambda_{h\chi_1\chi_2} = -\sin(\omega)\kappa_{12}. \quad (29)$$

The divergent part of $\delta\kappa_1$ is found as

$$\delta\kappa_1|_{\text{div}} = \frac{1}{\sin(\omega)}\left(\Gamma_{h\chi_1\chi_1}^{1\text{PI}} + \Gamma_{h\chi_1\chi_1}^{\text{CT}}|\delta\kappa_1\right)|_{\text{div}}. \quad (30)$$

The relevant Feynman diagrams as triple vertex corrections are shown in Fig. 5. Following the same approach the divergent part of $\delta\kappa_{12}$ can be found. The counter term of this triple vertex is

$$\begin{aligned} \Gamma_{h\chi_1\chi_2}^{\text{CT}} &= \frac{1}{2}\lambda_{h\chi_1\chi_2}\delta Z_{hh} + \lambda_{h\chi_1\chi_2}\delta Z_{\chi_2\chi_2} + \lambda_{s\chi_1\chi_2}(\delta c_{hs} - \delta\omega) + \frac{1}{2}\lambda_{h\chi_2\chi_2}\frac{\Pi_{\chi_1\chi_2}^{1\text{PI}}(m_1)}{m_2 - m_1} \\ &+ \frac{1}{2}\lambda_{h\chi_1\chi_1}\frac{\Pi_{\chi_1\chi_2}^{1\text{PI}}(m_2)}{m_1 - m_2} + \frac{\partial\lambda_{h\chi_1\chi_2}}{\partial\kappa_{12}}\delta\kappa_{12}, \end{aligned} \quad (31)$$

where, $\lambda_{s\chi_1\chi_2} = -\cos(\omega)\kappa_{12}$, and $\lambda_{h\chi_2\chi_2} = 0$, since $\kappa_2 = 0$ as discussed in section 2. Finally, we can get the divergent part of $\delta\kappa_{12}$ by

$$\delta\kappa_{12}|_{\text{div}} = \frac{1}{\sin(\omega)}\left(\Gamma_{h\chi_1\chi_2}^{1\text{PI}} + \Gamma_{h\chi_1\chi_2}^{\text{CT}}|\delta\kappa_{12}\right)|_{\text{div}}. \quad (32)$$

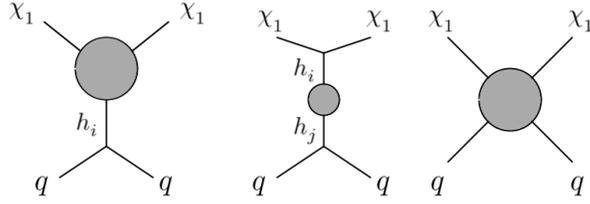


Figure 6: One-loop Feynman diagrams including all types of corrections to the DM scattering off the quarks. The left diagram indicates vertex corrections, the diagram in the middle stands for propagator corrections, and the last diagrams shows box corrections. The scalar, h_i , indicates scalar s or h .

7 DD Cross Section at One Loop

In this section we present the amplitude for DM-quark scattering at one loop level or next to leading order (NLO). The structure of the one loop corrections to the DM scattering off the nucleons are shown as Feynman diagrams in Fig. 6. The diagrams entail one-loop contributions as triple vertex corrections, internal propagator corrections, and Box diagrams, respectively. The scattering amplitude can then be written as

$$\mathcal{M}^{\text{NLO}} = \mathcal{M}^{\text{LO}} + \mathcal{M}^{\text{VC}} + \mathcal{M}^{\text{PC}} + \mathcal{M}^{\text{Box}}, \quad (33)$$

where \mathcal{M}^{VC} , \mathcal{M}^{PC} and \mathcal{M}^{Box} stand for vertex correction of $\chi_1\chi_1 h_i$, propagator correction and Box correction, respectively. We begin with the vertex correction. There are two types of corrections for the vertex $\chi_1\chi_1 h_i$, as already shown in Fig. 5. Including these vertex corrections, it is possible to find an effective scattering amplitude. Let's begin with the vertex correction where only one scalar runs in the loop. The corresponding scattering amplitude is

$$\begin{aligned} \mathcal{M}_{(a)}^{\text{VC}} = & \left[\frac{\alpha_i}{(p_1 - p_2)^2 - m_{h_i}^2} \right] \left(\kappa_1^3 \int \frac{d^4 l}{(2\pi)^4} \frac{(\bar{q}q) \bar{\chi}(p_2)(\not{p}_2 - \not{l} + m_1)(\not{p}_1 - \not{l} + m_1)\chi(p_1)}{[(p_2 - l)^2 - m_1^2][(p_1 - l)^2 - m_1^2][l^2 - m_{h_i}^2]} \right. \\ & \left. + 2\kappa_1\kappa_{12}^2 \int \frac{d^4 l}{(2\pi)^4} \frac{(\bar{q}q) \bar{\chi}(p_2)(\not{p}_2 - \not{l} + m_1)(\not{p}_1 - \not{l} + m_2)\chi(p_1)}{[(p_2 - l)^2 - m_1^2][(p_1 - l)^2 - m_2^2][l^2 - m_{h_j}^2]} \right), \end{aligned} \quad (34)$$

where $h_i = s, h$, and $\alpha_h = (-m_q/v_H)c_\omega$, and $\alpha_s = (m_q/v_H)s_\omega$. At zero momentum transfer we get the following relation for the effective scattering amplitude. Note that the amplitude

is obtained in the minimal subtraction scheme,

$$\begin{aligned}
\mathcal{M}_{(a)}^{\text{VC}} &= \frac{m_q \kappa_1^3}{16\pi^2 v_H} \left[\frac{4}{\bar{\epsilon}} + \frac{c_\omega s_\omega^3}{m_h^2} F(m_1, m_h) + \frac{s_\omega c_\omega^3}{m_h^2} F(m_1, m_s) - \frac{s_\omega c_\omega^3}{m_s^2} F(m_1, m_s) - \frac{c_\omega s_\omega^3}{m_s^2} F(m_1, m_h) \right] \\
&\times \bar{q}q \bar{\chi}_1 \chi_1 + \frac{m_q \kappa_1 \kappa_{12}^2}{16\pi^2 v_H} \left[\frac{4}{\bar{\epsilon}} + \frac{c_\omega s_\omega^3}{m_h^2} F(m_1, m_2, m_h) + \frac{s_\omega c_\omega^3}{m_h^2} F(m_1, m_2, m_s) \right. \\
&\left. - \frac{s_\omega c_\omega^3}{m_s^2} F(m_1, m_2, m_s) - \frac{c_\omega s_\omega^3}{m_s^2} F(m_1, m_2, m_h) \right] \bar{q}q \bar{\chi}_1 \chi_1,
\end{aligned} \tag{35}$$

where in the above expression, $F(m_1, m_i) = F(m_1, m_1, m_i)$, and $1/\bar{\epsilon} = 1/\epsilon - \gamma_E + \log(4\pi)$, γ_E being the Euler-Mascheroni constant. These functions are defined in Appendix B.

The second diagram with vertex corrections in the scattering process involves two scalars ruining in the loop. The resulting scattering amplitude is found as

$$\begin{aligned}
\mathcal{M}_{(b)}^{\text{VC}} &= \left[\frac{\alpha_k}{(p_1 - p_2)^2 - m_k^2} \right] \left(\kappa_1^2 \int \frac{d^4l}{(2\pi)^4} \frac{(\bar{q}q) \bar{\chi}(p_2)(l + m_1)\chi(p_1)}{[(p_2 - l)^2 - m_i^2][(p_1 - l)^2 - m_j^2][l^2 - m_1^2]} \right. \\
&\left. + \kappa_{12}^2 \int \frac{d^4l}{(2\pi)^4} \frac{(\bar{q}q) \bar{\chi}(p_2)(l + m_2)\chi(p_1)}{[(p_2 - l)^2 - m_i^2][(p_1 - l)^2 - m_j^2][l^2 - m_2^2]} \right),
\end{aligned} \tag{36}$$

where the indices i, j, k stand for the scalars h and s . In the formula above, α_k takes the same definition as before. The integration will be performed at the limit of zero momentum transfer. The effective amplitude is obtained by taking into account all the possible triple scalar couplings in the triangle loop. The final result is finite and follows as

$$\begin{aligned}
\mathcal{M}_{(b)}^{\text{VC}} &= \frac{m_q m_1 \kappa_1^2}{16\pi^2 v_H} \left[\frac{c_\omega s_\omega^2}{m_h^2} c_{hhh} G(m_h, m_1) + \frac{s_\omega c_\omega^2}{m_h^2} c_{shh} G(m_h, m_s, m_1) + \frac{c_\omega^3}{m_h^2} c_{hss} G(m_s, m_1) \right. \\
&\left. - \frac{s_\omega^3}{m_s^2} c_{shh} G(m_h, m_1) - \frac{c_\omega s_\omega^2}{m_s^2} c_{hss} G(m_h, m_s, m_1) - \frac{s_\omega c_\omega^2}{m_s^2} c_{sss} G(m_s, m_1) \right] \bar{q}q \bar{\chi}_1 \chi_1 \\
&+ \kappa_{12}^2 (m_1 \rightarrow m_2),
\end{aligned} \tag{37}$$

where $G(m_i, m_1) = G(m_i, m_i, m_1)$, and G functions are given in Appendix B. As well, the scalar couplings, c_{ijk} , are given in Appendix B.

Another type of corrections to the scattering amplitude are due to propagator corrections as shown in Fig. 6 (the diagram in the middle). These corrections come in as self-energy correction to the scalar propagators s and h . At zero momentum transfer the amplitude reads

$$\mathcal{M}^{\text{PC}} = \sum_{i,j=h,s} f_i g_j \frac{\Pi_{ij}^r(p^2=0)}{m_{h_i}^2 m_{h_j}^2} \frac{m_q \kappa_1}{v_H} \bar{q}q \bar{\chi}_1 \chi_1, \tag{38}$$

where $f_s = -\cos\omega$, $f_h = -\sin\omega$, and $g_s = \sin\omega$, $g_h = \cos\omega$. The renormalized two-point functions are defined in Eq. 19, $\Pi_{ij}^r = \Pi_{hh}^r, \Pi_{ss}^r, \Pi_{sh}^r$.

The last contributions to the amplitude are those from box diagrams, see the right diagram in Fig. 6. Including both t-channel and u-channel, the amplitude at zero momentum transfer is written

$$\mathcal{M}^{\text{Box}} = \left(\frac{m_q}{v_H}\right)^2 c_{ijk} d_{jk} \int \frac{d^4 l}{(2\pi)^4} \left[\frac{\bar{q}(p_q)(\not{p}_q + \not{l} + m_q)q(p_q)\bar{\chi}_1(p_\chi)(\not{l} + \not{p}_\chi + m_{\chi_i})\chi_1(p_\chi)}{(l^2 - m_{h_j}^2)(l^2 - m_{h_k}^2)((l + p_\chi)^2 - m_{\chi_i}^2)(p_q + l)^2 - m_q^2} \right. \\ \left. - \frac{\bar{q}(p_q)(\not{p}_q - \not{l} + m_q)q(p_q)\bar{\chi}_1(p_\chi)(\not{l} + \not{p}_\chi + m_{\chi_i})\chi_1(p_\chi)}{(l^2 - m_{h_j}^2)(l^2 - m_{h_k}^2)((l + p_\chi)^2 - m_{\chi_i}^2)(p_q - l)^2 - m_q^2} \right], \quad (39)$$

where $m_{h_j} = m_h, m_s$, and $m_{\chi_i} = m_{\chi_1}, m_{\chi_2}$. The parameter, c_{ijk} , is the multiplication of couplings coming from vertices involving χ_i and h_i , and the coupling d_{jk} presents couplings which come from vertices with quarks. c_{ijk} parameters are, $c_{\chi_1 hh} = \kappa_1^2 \sin^2 \omega$, $c_{\chi_1 ss} = \kappa_1^2 \cos^2 \omega$, $c_{\chi_1 hs} = \kappa_1^2 \sin \omega \cos \omega$, $c_{\chi_2 hh} = \kappa_{12}^2 \sin^2 \omega$, $c_{\chi_2 ss} = \kappa_{12}^2 \cos^2 \omega$, $c_{\chi_2 hs} = \kappa_{12}^2 \sin \omega \cos \omega$, and d_{jk} parameters are, $d_{hh} = \cos^2 \omega$, $d_{ss} = \sin^2 \omega$, $d_{sh} = \cos \omega \sin \omega$. To compute the effective scattering amplitude, we set the quark mass to zero in the denominator and when contracting the fermion lines in the numerator, will omit terms which generate momentum suppressed operators. Thus, what remains in the end is the spin-independent operator $\bar{q}q\chi_1\chi_1$. Taking into account these approximations, the effective scattering amplitude reads

$$\mathcal{M}^{\text{Box}} = \left(\frac{m_q}{v_H}\right)^2 c_{ijk} d_{jk} \left[H_1(m_{\chi_1}, m_{\chi_i}, m_{h_j}, m_{h_k}) - H_2(m_{\chi_1}, m_{\chi_i}, m_{h_j}, m_{h_k}) \right] m_q \bar{q}q \bar{\chi}_1 \chi_1, \quad (40)$$

where the functions, $H_{1,2}(m_{\chi_1}, m_{\chi_i}, m_{h_j}, m_{h_k})$, is defined in Appendix B. We expect that the Box corrections be a subleading contribution to the cross section, because of the small extra factor, m_q/v_H , arising from the second scalar-quark vertex in the loop diagram. A consistency check of our calculation is the cancellation of the divergences in the scattering amplitude at one loop order. This is done by using the Mathematica tool `Package-X` [53], also cross checking our results obtained independently.

8 Results

Here, we present our numerical results for the DD cross section at one loop level. First, we look at the ratio $\sigma^{\text{NLO}}/\sigma^{\text{LO}}$ as a function of the coupling κ_1 , while relaxing the bound from the observed relic density. The result for the mass splitting $\Delta = 1, 100$ GeV, and the mixing angle $\sin \omega = 0.1$, are shown in Fig. 7. We also decrease the mixing angle as $\sin \omega = 0.05$ and present the results in Fig. 8. A general trend in all the figures is that the ratio is approaching unity with increasing the coupling κ_1 from 0.01 to 1, for the given values of the coupling $\kappa_{12} = 1, 2$. This result is expected. The DD cross section at one loop depends on both κ_1 and κ_{12} , while it only depends on the coupling κ_1 at tree level. For instance, when $\kappa_1 \sim \mathcal{O}(10^{-2})$ and $\kappa_{12} \sim \mathcal{O}(1)$ then $\sigma^{\text{NLO}}/\sigma^{\text{LO}} \propto \kappa_{12}^2/\kappa_1^2$. Now by increasing κ_1 , the cross section at tree level starts increasing, such that when $\kappa_1 \sim \mathcal{O}(1)$, then we approach the limit $\sigma^{\text{NLO}} \sim \sigma^{\text{LO}}$.

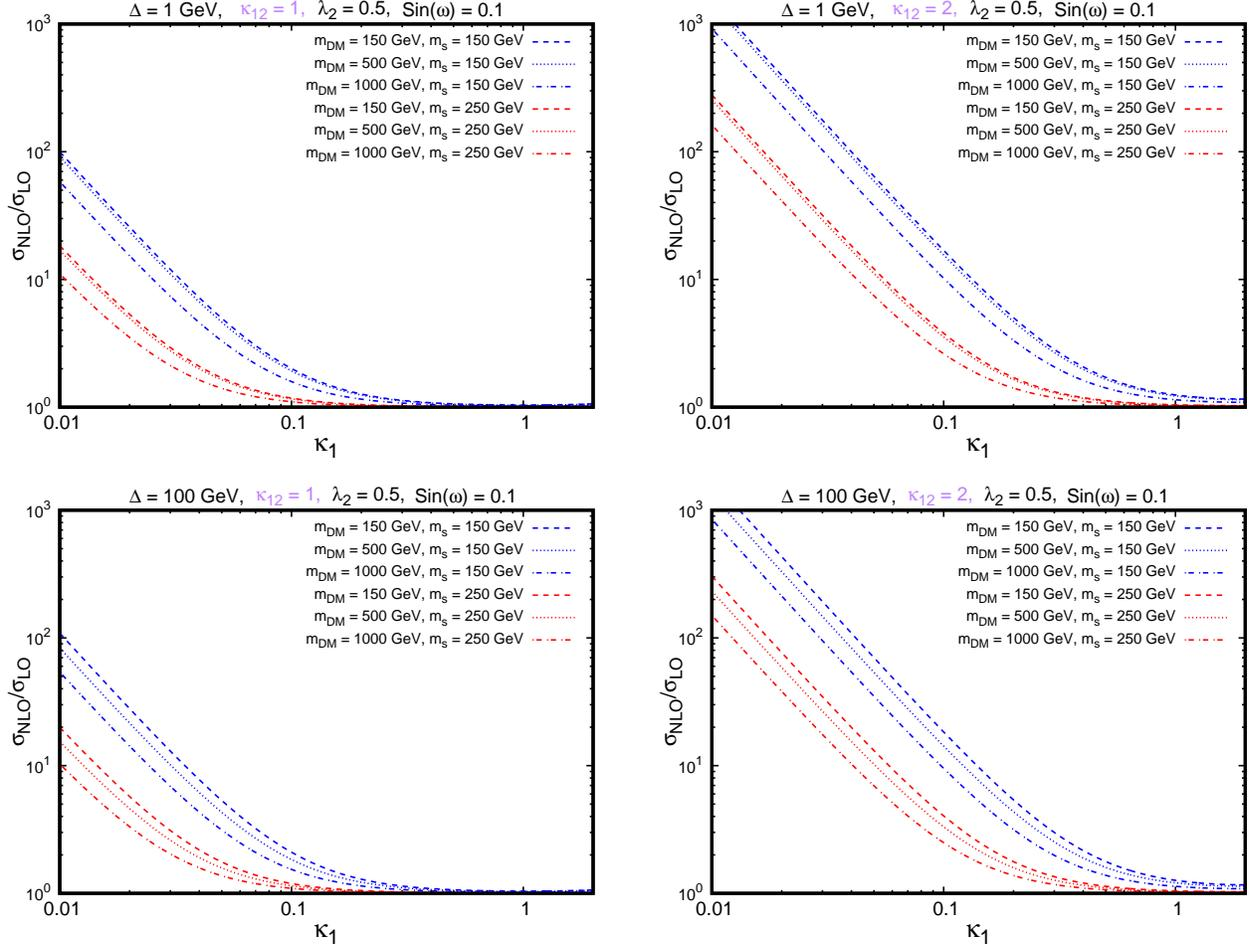


Figure 7: Shown are the ratio of DD cross section at one-loop to DD cross section at tree level as a function of the coupling κ_1 . In all plots, the mixing angle is such that $\sin \omega = 0.1$. Two values are chosen for the mass difference between the fermions, $\Delta = 1, 100$ GeV. The coupling $\kappa_{12} = 1, 2$. The constraint from the observed relic density is not imposed.

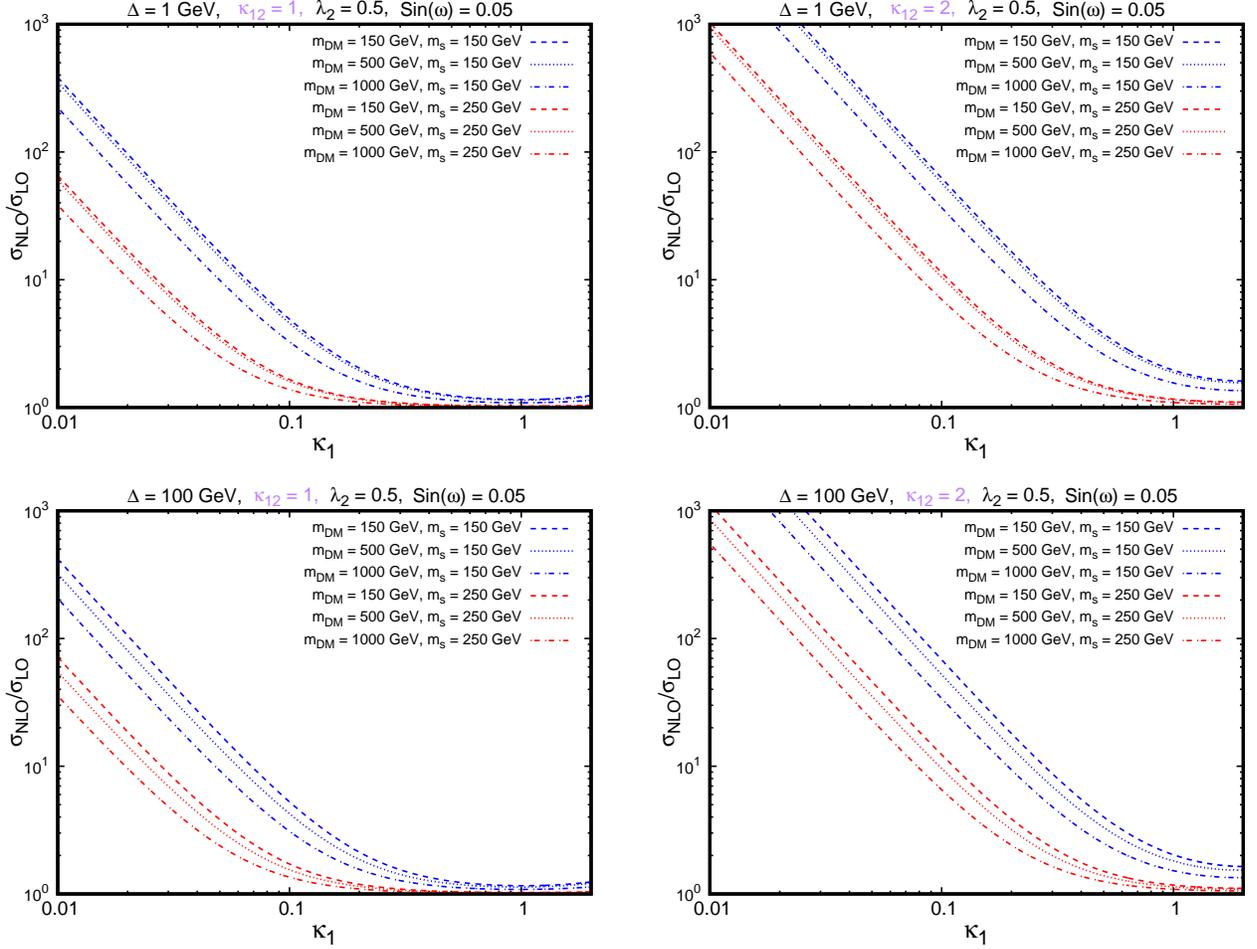


Figure 8: The same as in Fig.7, with the mixing angle such that $\sin \omega = 0.05$.

Another observation is that by decreasing the mixing angle, the ratio increases slightly. The reason is that the cross section at tree level only depends on $\sin \omega$, while the cross section at one loop includes terms depending on $\cos \omega$ as well.

Next, we continue our computations to find the regions respecting the observed relic abundance, and bounds from direct detection experiments. First, we keep the same values for the free parameters as those in our computations at tree level; $\lambda_2 = 0.5$ and $\sin(\omega) = 0.1$. The singlet scalar masses are fixed at two distinct values, $m_s = 50, 150$ GeV. The range of the other free parameters in our scan are, $0.001 < \kappa_1, \kappa_{12} < 1$ and $10 \text{ GeV} < m_{\text{DM}} < 2$ TeV. We show the DD cross section at one loop in terms of the DM mass. The results with $\Delta = 1$ GeV and $m_s = 50$ GeV are presented in Fig. 9, with $\Delta = 1$ GeV and $m_s = 150$ in Fig. 10, with $\Delta = 100$ GeV and $m_s = 50$ in Fig. 11, and with $\Delta = 100$ GeV and $m_s = 150$ in Fig. 12. In all the figures, as it was anticipated, we notice an enhancement on the DD cross section in the regions with both small κ_1 and large κ_{12} . It is such that the regions below the neutrino floor shift to the regions which are respected by XENONnT bounds. In the case with $\Delta = 1$ GeV and $m_s = 50$, a small region around $m_{\text{DM}} \sim 60$ GeV still remains below the neutrino floor. Another observation is that the regions with DD cross section above the neutrino floor get smaller loop corrections. The reason is that in these regions the ratio, $\sigma^{\text{NLO}}/\sigma^{\text{LO}}$, decreases since κ_1 grows eventually and one loop and tree level cross sections are almost comparable in size.

Moreover, we scan regions in the parameter space where the mixing angle is quite small, for instance, $\sin \omega = 0.001$. In this case, we pick out the single scalar mass as $m_s = 50$ GeV, and the mass splitting parameter as $\Delta = 1$ GeV. The results presented in Fig. 13 for this quite smaller mixing angle, show that the entire viable parameter space shifts downward and resides below the XENON1T bound. When $\kappa_{12} \sim 0$, it is evident that the viable points lie slightly above XENONnT bounds, while there are regions below the neutrino floor at tree level if one chooses non zero value for κ_{12} . Again, including the one loop corrections to the DD cross section push a large portion of the viable region above the neutrino floor.

We also consider a case where the singlet scalar mass is quite large, $m_s = 500$ GeV, and $\sin \omega = 0.01$. In this case we take a wider range for the couplings as, $0 < \kappa_1, \kappa_{12} < 2$. As shown in Fig. 14, in this case the viable parameter space is a resonance region around $m_{\text{DM}} \sim 250$ GeV and a region with $m_{\text{DM}} \gtrsim 500$ GeV. Now in the plots with the one loop corrections added, we see that viable regions below the neutrino floor go up and reside well above the neutrino floor.

9 Conclusion

In this work we have considered a DM model with two fermionic WIMPs, where the light one is the DM candidate. The interactions between fermions and the SM particles are possible through a scalar-Higgs portal. This model is motivated given that a large portion of the parameter space in the simplest scenario with only one fermion is excluded by the current

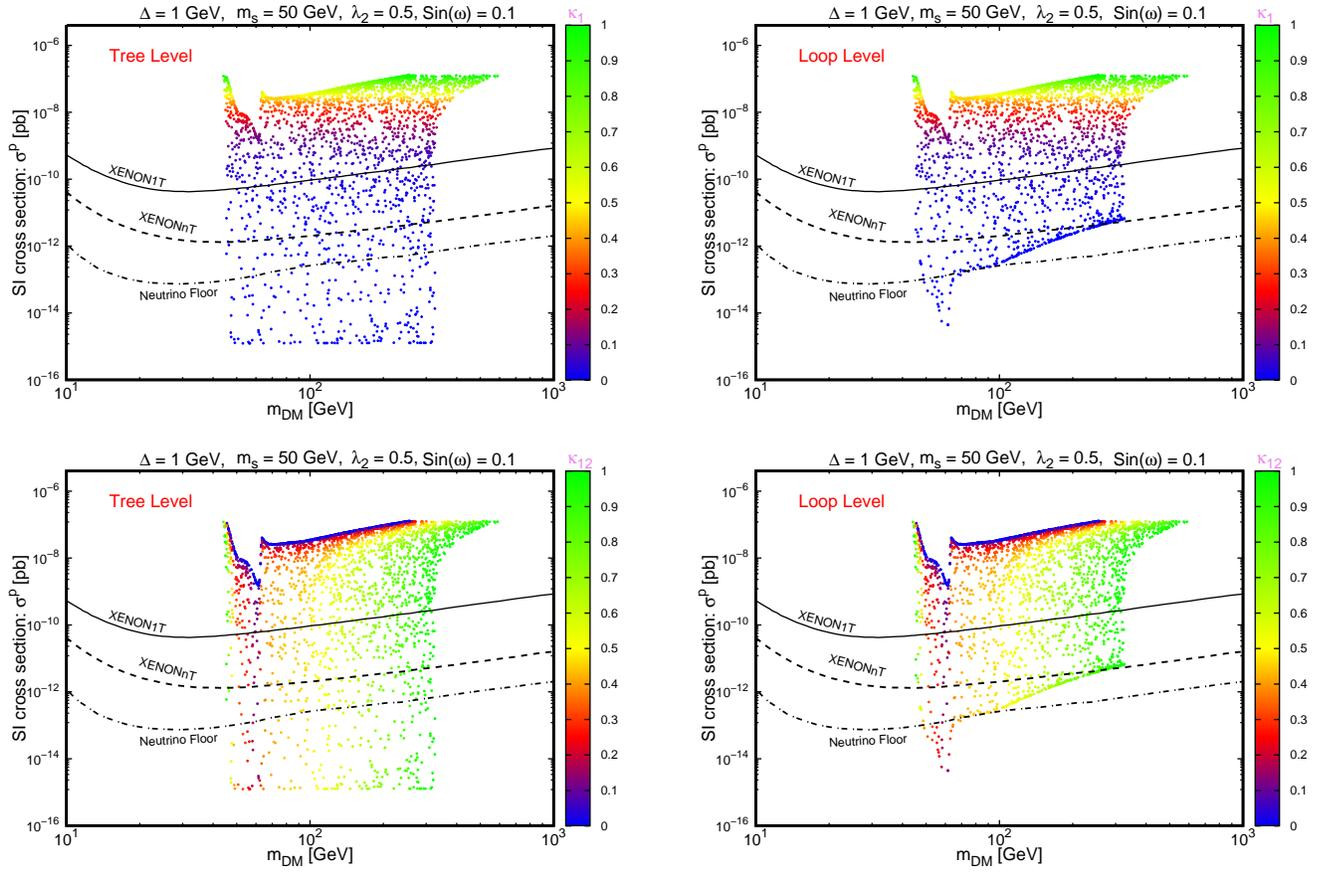


Figure 9: DD cross section at one loop is shown as a function of DM mass for $m_s = 50$ GeV and $\Delta = 1$ GeV. All the points respect the observed relic density. Upper limits from XENON1t and projected XENONnT are placed. As such, the neutrino floor is shown.

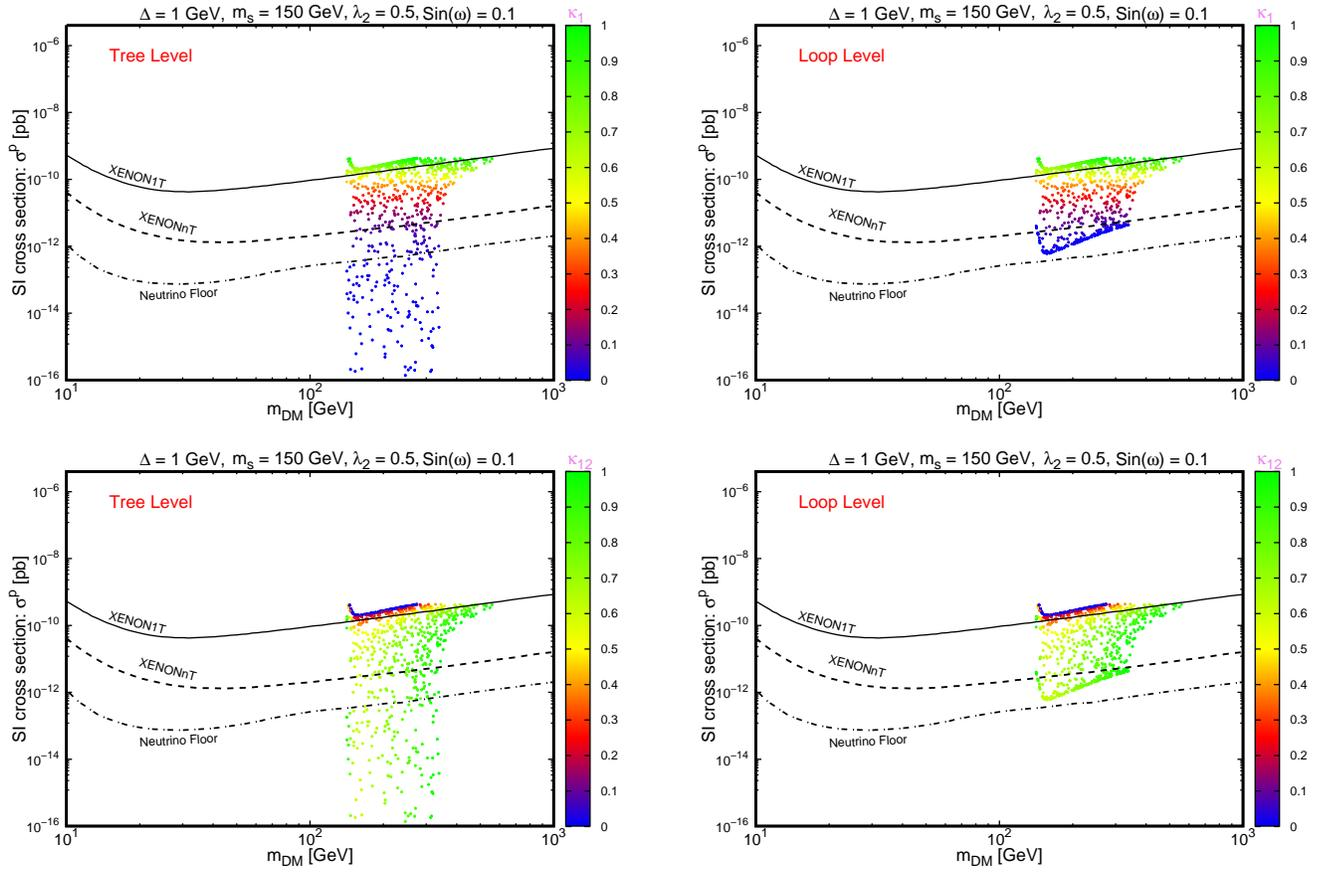


Figure 10: The same as in Fig. 9, with $m_s = 150$ GeV.

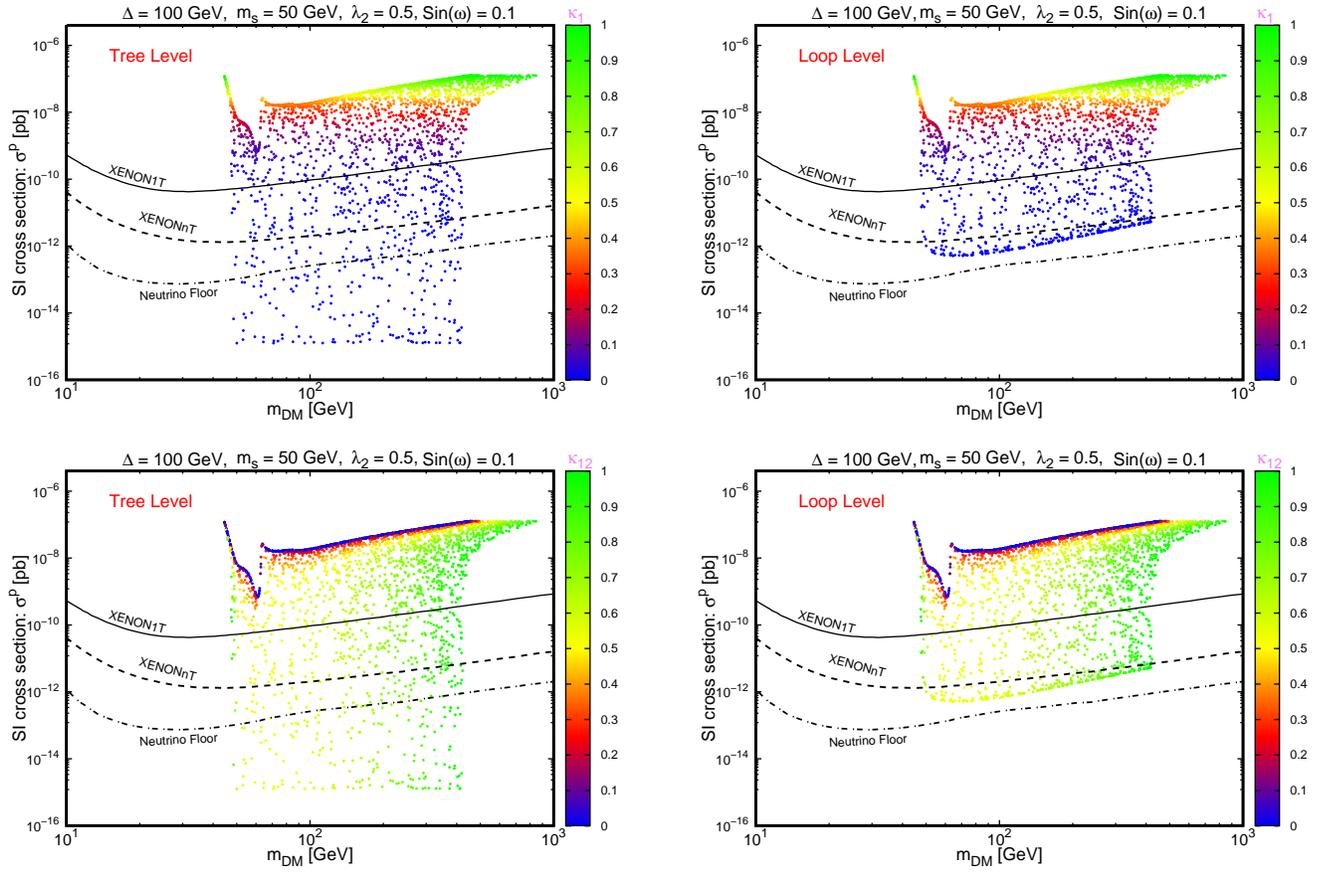


Figure 11: DD cross section at one loop is shown as a function of DM mass for $m_s = 50$ GeV and $\Delta = 100$ GeV. All the points respect the observed relic density. Upper limits from XENON1t and projected XENONnT are placed. As such, the neutrino floor is shown.

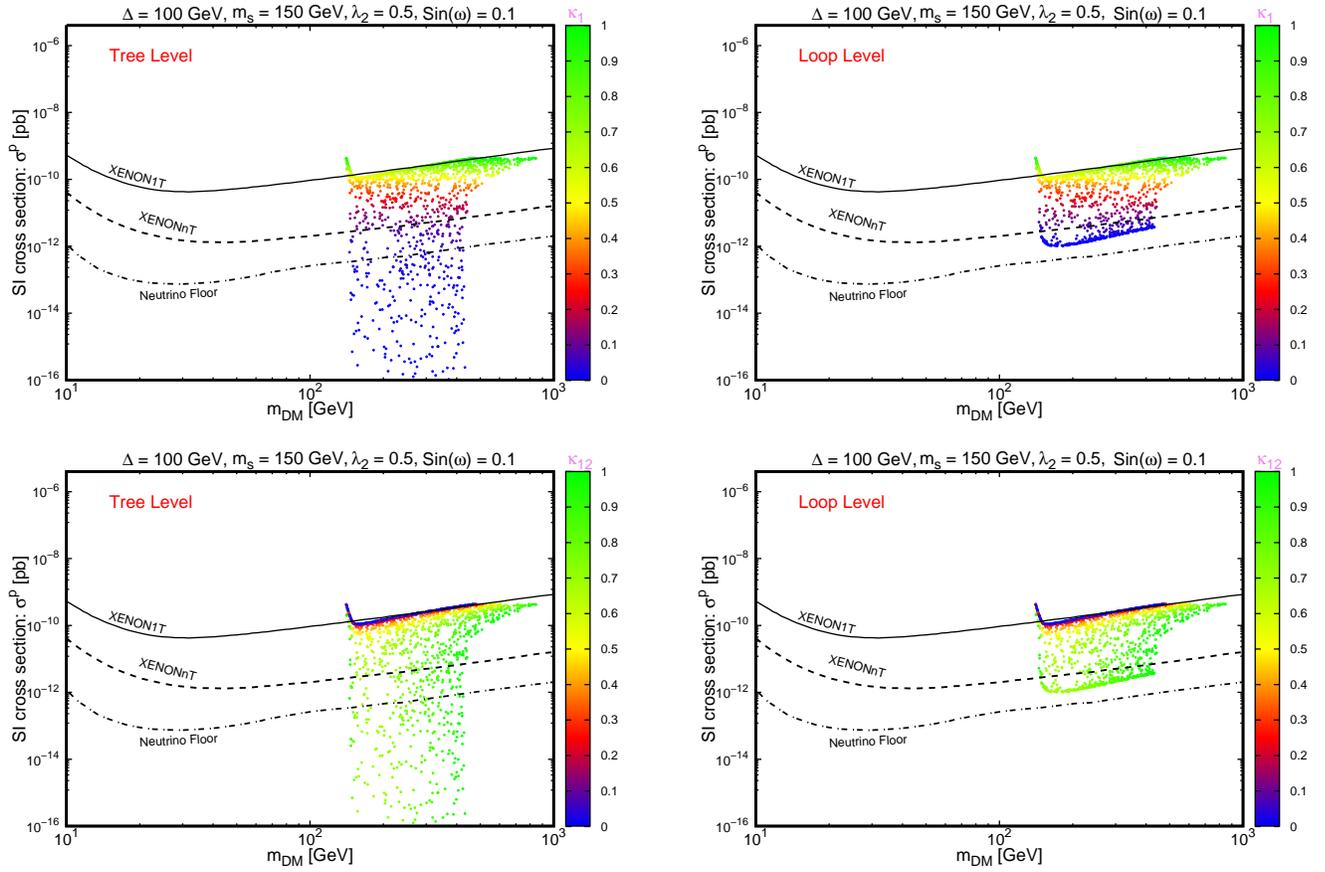


Figure 12: The same as in Fig. 11, with $m_s = 150$ GeV.

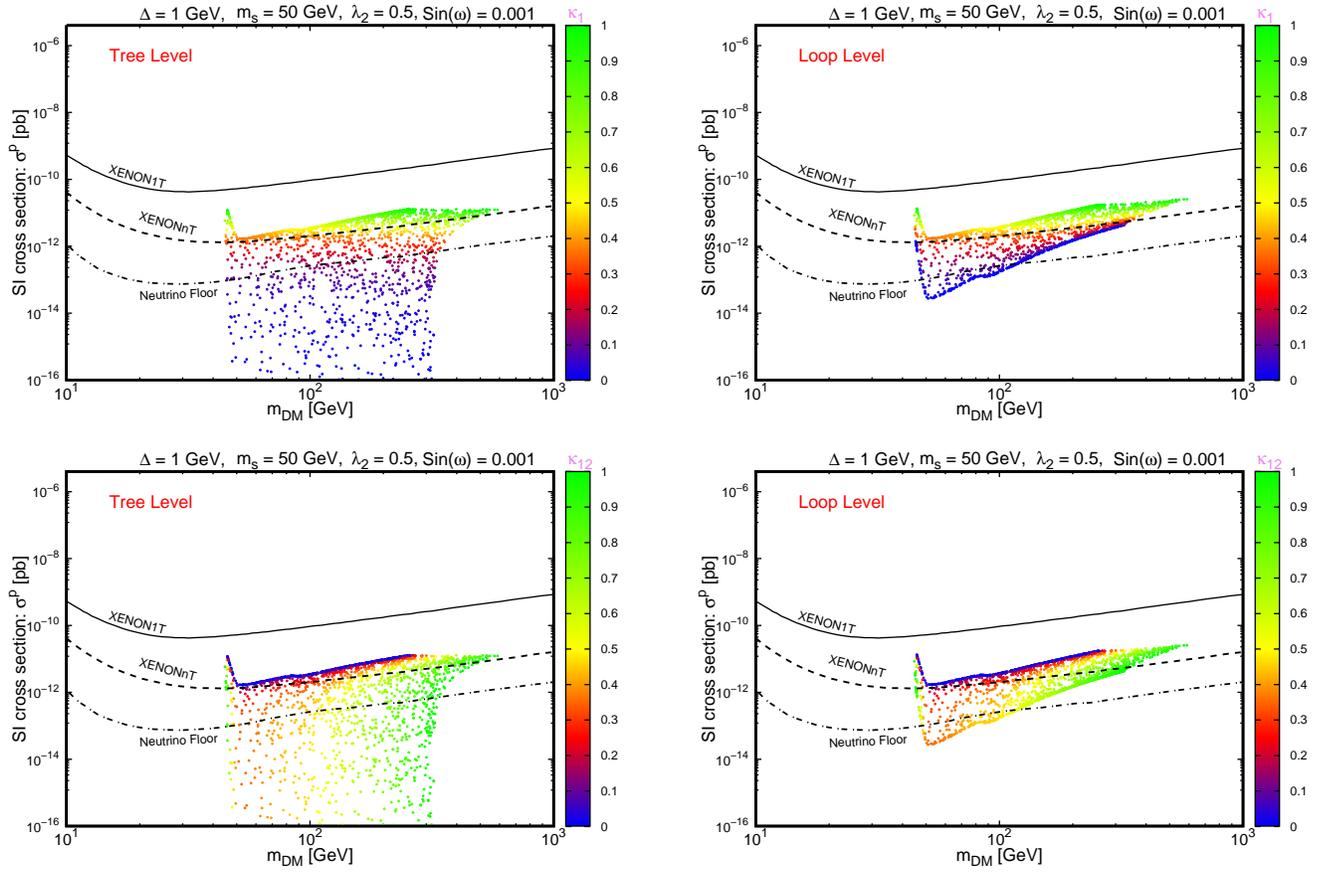


Figure 13: The same as in Fig. 9 with the mixing angle as $\sin \omega = 0.001$.

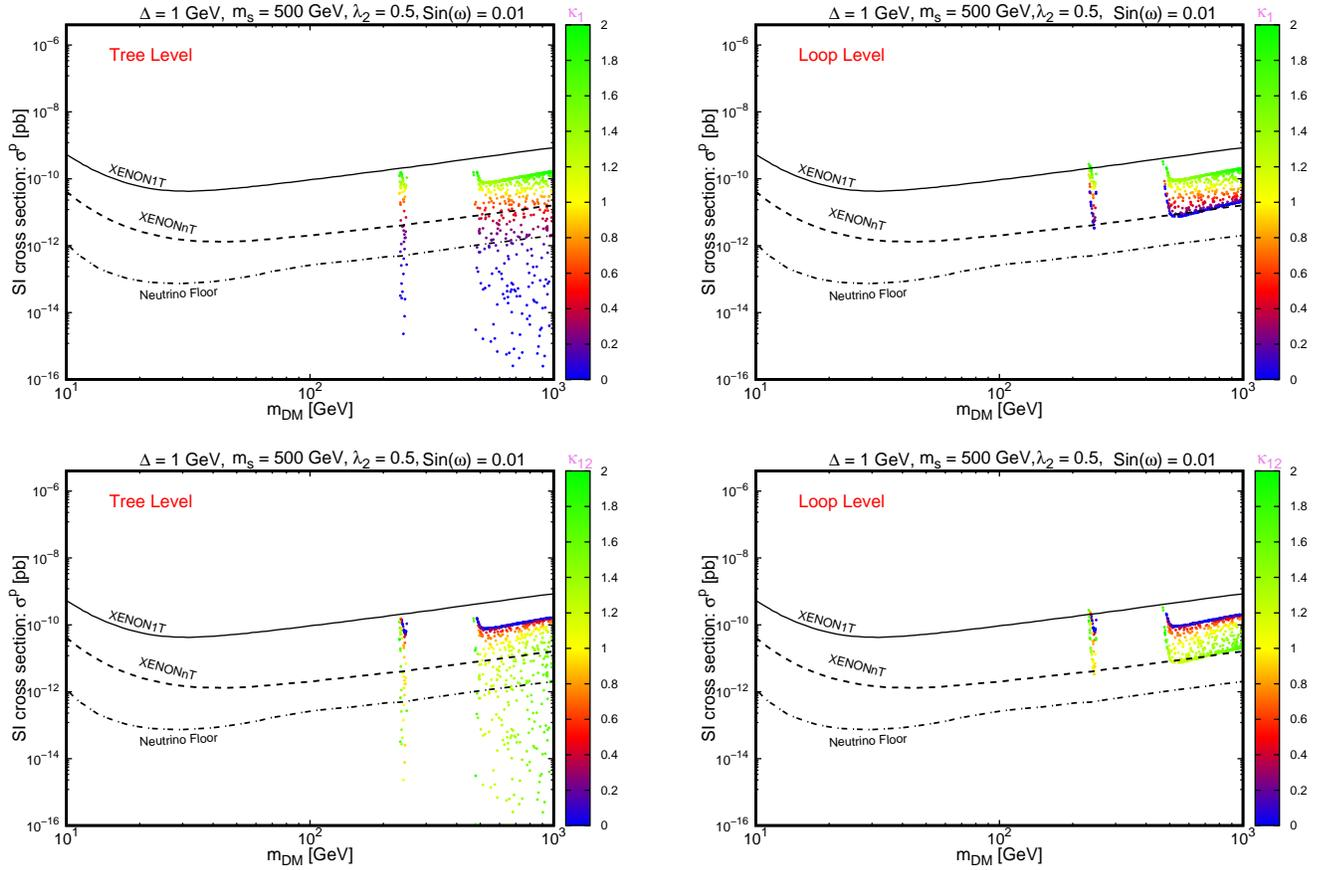


Figure 14: DD cross section at one loop is shown as a function of DM mass for $m_s = 500$ GeV and $\Delta = 1$ GeV. Here the mixing angle is $\sin\omega = 0.01$. All the points respect the observed relic density. Upper limits from XENON1t and projected XENONnT are placed. As such, the neutrino floor is shown.

DD experiments. Adding the second fermion to the minimal model, opens up larger viable parameter space respecting bounds from the observed relic density and DD experiments.

The main goal in this work has been to compute the one loop corrections to the DM-nucleon scattering cross section. It is found that by including these quantum corrections the allowed parameter space at tree level will change. More significantly, it happens for the regions below the limit of the neutrino floor on the DD cross section, where the coupling κ_1 is relatively smaller. This feature comes out as result of a characteristic in this model we explain here. The only coupling which determines the magnitude of the DD cross section at tree level is κ_1 . The other coupling, κ_{12} , saturates the annihilation cross section when κ_1 is much smaller. Now, at one loop, the DD cross section incorporates some extra terms with pure κ_{12} coupling. Thus, It becomes feasible to get a very large loop corrections in the regions with very small κ_1 and at the same time with large κ_{12} .

In conclusion, when studying the viable parameter space, there are situations that the regions with quite small direction detection cross section lying below the neutrino floor might be sensitive to one loop corrections, making the quantum correction indispensable in these cases.

10 Appendix A

In this section we present the dark matter annihilation cross section formulas. The co-annihilation processes are included in our analysis but their cross sections are not given here. The s-channel annihilation cross section with the SM fermions, Z-boson and W-boson in the final state are

$$\sigma_{v_{rel}}(\bar{\chi}_1\chi_1 \rightarrow \bar{f}f) = \frac{N_c m_f^2 \kappa_1^2 \sin^2 2\omega}{8\pi s v_H^2} [(p_1 \cdot p_2)^2 - 2(p_1 \cdot p_2)m_f^2 + 2m_f^2 m_1^2 - m_1^4] \times \left| \frac{1}{s - m_s^2 + im_s \Gamma_s} - \frac{1}{s - m_h^2 + im_h \Gamma_h} \right|^2, \quad (41)$$

$$\sigma_{v_{rel}}(\bar{\chi}_1\chi_1 \rightarrow ZZ) = \frac{\kappa_1^2 \sin^2 2\omega}{16\pi s v_H^2} [(p_1 \cdot p_2)^3 - 2(p_1 \cdot p_2)^2 m_Z^2 + (p_1 \cdot p_2)^2 m_1^2 + 2(p_1 \cdot p_2)m_Z^4 - (p_1 \cdot p_2)m_1^4 - 3m_Z^4 m_1^2 + 2m_Z^2 m_1^4 - m_1^6] \times \left| \frac{1}{s - m_s^2 + im_s \Gamma_s} - \frac{1}{s - m_h^2 + im_h \Gamma_h} \right|^2, \quad (42)$$

$$\sigma_{v_{rel}}(\bar{\chi}_1\chi_1 \rightarrow W^+W^-) = \frac{\kappa_1^2 \sin^2 2\omega}{8\pi s v_H^2} [(p_1 \cdot p_2)^3 - 2(p_1 \cdot p_2)^2 m_W^2 + (p_1 \cdot p_2)^2 m_1^2 + 2(p_1 \cdot p_2)m_W^4 - (p_1 \cdot p_2)m_1^4 - 3m_W^4 m_1^2 + 2m_W^2 m_1^4 - m_1^6] \times \left| \frac{1}{s - m_s^2 + im_s \Gamma_s} - \frac{1}{s - m_h^2 + im_h \Gamma_h} \right|^2. \quad (43)$$

The annihilation cross section with two singlet scalars in the final state is given by

$$\begin{aligned}
\sigma v_{rel}(\bar{\chi}_1\chi_1 \rightarrow ss) = & \frac{\sqrt{1-4m_h^2/s}}{32\pi^2s} \int d\Omega \left[\frac{1}{8}b_1^2 \frac{\kappa_1^2 \sin^2 \omega [p_1 \cdot p_2 - m_1^2]}{(s-m_h^2)^2} + \frac{3}{4}bb_1 \frac{\kappa_1^2 \sin^2 \omega \cos \omega [p_1 \cdot p_2 - m_1^2]}{(s-m_s^2)(s-m_h^2)} \right. \\
& - 3b \frac{\kappa_1 \kappa_{12}^2 \sin \omega \cos^3 \omega [2(p_1 \cdot p_3)m_1 - (p_1 \cdot p_2)m_2 - 2(p_1 \cdot p_2)m_1 + m_2 m_1^2]}{(s-m_s^2)(u-m_2^2)} \\
& + \frac{9}{8}b^2 \frac{\kappa_1^2 \cos^2 \omega \sin^2 \omega [p_1 \cdot p_2 - m_1^2]}{(s-m_s^2)^2} + b_1 \frac{\kappa_1 \kappa_{12}^2 \sin \omega \cos^2 \omega [2(p_1 \cdot p_3)m_1 + (p_1 \cdot p_2)m_2 - m_2 m_1^2 - 2m_1^3]}{(s-m_h^2)(t-m_2^2)} \\
& + b_1 \frac{\kappa_1^3 m_1 \sin \omega \cos^2 \omega [2(p_1 \cdot p_3) + (p_1 \cdot p_2) - 3m_1^2]}{(s-m_h^2)(t-m_1^2)} + 3b \frac{\kappa_1^3 m_1 \sin \omega \cos^3 \omega [2(p_1 \cdot p_3) + (p_1 \cdot p_2) - 3m_1^2]}{(s-m_s^2)(t-m_1^2)} \\
& - \kappa_1^4 \cos^4 \omega \frac{[2(p_1 \cdot p_3)^2 - 2(p_1 \cdot p_3)(p_1 \cdot p_2) - 10(p_1 \cdot p_3)m_1^2 + (p_1 \cdot p_2)m_s^2 + m_s^2 m_1^2 + 8m_1^4]}{(t-m_1^2)^2} \\
& + \kappa_1^4 \cos^4 \omega \frac{[2(p_1 \cdot p_3)^2 - 2(p_1 \cdot p_3)(p_1 \cdot p_2) - 2(p_1 \cdot p_3)m_1^2 + (p_1 \cdot p_2)m_s^2 + 4(p_1 \cdot p_2)m_1^2 + m_s^2 m_1^2 - 4m_1^4]}{(t-m_1^2)(u-m_1^2)} \\
& - 2 \frac{\kappa_1^2 \kappa_{12}^2 \cos^4 \omega}{(t-m_1^2)(t-m_2^2)} [2(p_1 \cdot p_3)^2 - 2(p_1 \cdot p_3)(p_1 \cdot p_2) - 2(p_1 \cdot p_3)m_1 m_2 - 8(p_1 \cdot p_3)m_1^2 + (p_1 \cdot p_2)m_s^2 \\
& \quad - (p_1 \cdot p_2)m_1 m_2 + (p_1 \cdot p_2)m_1^2 + m_s^2 m_1^2 + 3m_2 m_1^3 + 5m_1^4] \\
& + 2 \frac{\kappa_1^2 \kappa_{12}^2 \cos^4 \omega}{(t-m_1^2)(u-m_2^2)} [2(p_1 \cdot p_3)^2 - 2(p_1 \cdot p_3)(p_1 \cdot p_2) + 2(p_1 \cdot p_3)m_1 m_2 - 4(p_1 \cdot p_3)m_1^2 + (p_1 \cdot p_2)m_s^2 \\
& \quad + (p_1 \cdot p_2)m_1 m_2 + 3(p_1 \cdot p_2)m_1^2 + m_s^2 m_1^2 - 3m_2 m_1^3 - m_1^4] \\
& - \frac{\kappa_{12}^4 \cos^4 \omega}{(t-m_2^2)^2} [2(p_1 \cdot p_3)^2 - 2(p_1 \cdot p_3)(p_1 \cdot p_2) - 4(p_1 \cdot p_3)m_1 m_2 - 6(p_1 \cdot p_3)m_1^2 + (p_1 \cdot p_2)m_s^2 \\
& \quad - (p_1 \cdot p_2)m_2^2 + (p_1 \cdot p_2)m_1^2 + m_s^2 m_1^2 + m_1^2 m_2^2 + 4m_2 m_1^3 + 3m_1^4] \\
& + \frac{\kappa_{12}^4 \cos^4 \omega}{(t-m_2^2)(u-m_2^2)} [2(p_1 \cdot p_3)^2 - 2(p_1 \cdot p_3)(p_1 \cdot p_2) - 2(p_1 \cdot p_3)m_1^2 + (p_1 \cdot p_2)m_s^2 \\
& \quad + (p_1 \cdot p_2)m_2^2 + 2(p_1 \cdot p_2)m_1 m_2 + (p_1 \cdot p_2)m_1^2 + m_s^2 m_1^2 - m_1^2 m_2^2 - 2m_2 m_1^3 - m_1^4] \Big], \quad (44)
\end{aligned}$$

where

$$\begin{aligned}
b &= \sin \omega \cos \omega \lambda_1 - 2 \cos^2 \omega \lambda_2 v_H - \sin^2 \omega \lambda_H v_H, \\
b_1 &= 3 \sin^3 \omega \lambda_1 - 2 \sin \omega \lambda_1 - 6 \cos \omega \sin^2 \omega \lambda_2 v_H + 2 \cos \omega \lambda_2 v_H + 3 \cos \omega \sin^2 \omega \lambda_H v_H \quad (45)
\end{aligned}$$

As such, the annihilation cross section with two Higgs particles in the final state is

$$\begin{aligned}
\sigma v_{rel}(\bar{\chi}_1\chi_1 \rightarrow hh) = & \frac{\sqrt{1-4m_h^2/s}}{32\pi^2s} \int d\Omega \left[\frac{1}{8}b_2^2 \frac{\kappa_1^2 \cos^2 \omega [p_1 \cdot p_2 - m_1^2]}{(s-m_s^2)^2} - \frac{3}{4}b_3 b_2 \frac{\kappa_1^2 \cos^2 \omega \sin \omega [p_1 \cdot p_2 - m_1^2]}{(s-m_s^2)(s-m_h^2)} \right. \\
& \left. + b_2 m_1 \frac{\kappa_1^3 \cos \omega \sin^2 \omega [2p_1 \cdot p_3 - 3p_1 \cdot p_2 + m_1^2]}{(s-m_s^2)(u-m_1^2)} \right]
\end{aligned}$$

$$\begin{aligned}
& +b_2 \frac{\kappa_1 \kappa_{12}^2 \cos \omega \sin^2 \omega [2(p_1 \cdot p_3)m_1 - (p_1 \cdot p_2)m_2 - 2(p_1 \cdot p_2)m_1 + m_2 m_1^2]}{(s - m_s^2)(u - m_2^2)} \\
& + \frac{9}{8} b_3^2 \frac{\kappa_1^2 \cos^2 \omega \sin^2 \omega [p_1 \cdot p_2 - m_1^2]}{(s - m_h^2)^2} - 3b_3 m_1 \frac{\kappa_1^3 \cos \omega \sin^3 \omega [2p_1 \cdot p_3 - 3p_1 \cdot p_2 + m_1^2]}{(s - m_h^2)(u - m_1^2)} \\
& - 3b_3 \frac{\kappa_1 \kappa_{12}^2 \cos \omega \sin^3 \omega [2(p_1 \cdot p_3)m_1 - (p_1 \cdot p_2)m_2 - 2(p_1 \cdot p_2)m_1 + m_2 m_1^2]}{(s - m_h^2)(u - m_2^2)} \\
& - \kappa_1^4 \sin^4 \omega \frac{[2(p_1 \cdot p_3)^2 - 2(p_1 \cdot p_3)(p_1 \cdot p_2) - 10(p_1 \cdot p_3)m_1^2 + (p_1 \cdot p_2)m_h^2 + m_h^2 m_1^2 + 8m_1^4]}{(t - m_1^2)^2} \\
& + \kappa_1^4 \sin^4 \omega \frac{[2(p_1 \cdot p_3)^2 - 2(p_1 \cdot p_3)(p_1 \cdot p_2) - 2(p_1 \cdot p_3)m_1^2 + (p_1 \cdot p_2)m_h^2 + 4(p_1 \cdot p_2)m_1^2 + m_h^2 m_1^2 - 4m_1^4]}{(t - m_1^2)(u - m_1^2)} \\
& - 2 \frac{\kappa_1^2 \kappa_{12}^2 \sin^4 \omega}{(t - m_1^2)(t - m_2^2)} [2(p_1 \cdot p_3)^2 - 2(p_1 \cdot p_3)(p_1 \cdot p_2) - 2(p_1 \cdot p_3)m_1 m_2 - 8(p_1 \cdot p_3)m_1^2 + (p_1 \cdot p_2)m_h^2 \\
& \quad - (p_1 \cdot p_2)m_1 m_2 + (p_1 \cdot p_2)m_1^2 + m_h^2 m_1^2 + 3m_2 m_1^3 + 5m_1^4] \\
& + 2 \frac{\kappa_1^2 \kappa_{12}^2 \sin^4 \omega}{(t - m_1^2)(u - m_2^2)} [2(p_1 \cdot p_3)^2 - 2(p_1 \cdot p_3)(p_1 \cdot p_2) + 2(p_1 \cdot p_3)m_1 m_2 - 4(p_1 \cdot p_3)m_1^2 + (p_1 \cdot p_2)m_h^2 \\
& \quad + (p_1 \cdot p_2)m_1 m_2 + 3(p_1 \cdot p_2)m_1^2 + m_h^2 m_1^2 - 3m_2 m_1^3 - m_1^4] \\
& - \frac{\kappa_{12}^4 \sin^4 \omega}{(t - m_2^2)^2} [2(p_1 \cdot p_3)^2 - 2(p_1 \cdot p_3)(p_1 \cdot p_2) - 4(p_1 \cdot p_3)m_1 m_2 - 6(p_1 \cdot p_3)m_1^2 + (p_1 \cdot p_2)m_h^2 \\
& \quad - (p_1 \cdot p_2)m_2^2 + (p_1 \cdot p_2)m_1^2 + m_h^2 m_1^2 + m_1^2 m_2^2 + 4m_2 m_1^3 + 3m_1^4] \\
& + \frac{\kappa_{12}^4 \sin^4 \omega}{(t - m_2^2)(u - m_2^2)} [2(p_1 \cdot p_3)^2 - 2(p_1 \cdot p_3)(p_1 \cdot p_2) - 2(p_1 \cdot p_3)m_1^2 + (p_1 \cdot p_2)m_h^2 \\
& \quad + (p_1 \cdot p_2)m_2^2 + 2(p_1 \cdot p_2)m_1 m_2 + (p_1 \cdot p_2)m_1^2 + m_h^2 m_1^2 - m_1^2 m_2^2 - 2m_2 m_1^3 - m_1^4] , \tag{46}
\end{aligned}$$

where

$$\begin{aligned}
b_2 &= 3\lambda_1 \cos \omega \sin^2 \omega - \lambda_1 \cos \omega + 6\lambda_2 v_H \sin^3 \omega - 4\lambda_2 v_H \sin \omega + 3\lambda_H v_H \cos^2 \omega \sin \omega , \\
b_3 &= \lambda_1 \cos \omega \sin \omega + 2\lambda_2 v_H \sin^2 \omega + \lambda_H v_H \cos^2 \omega . \tag{47}
\end{aligned}$$

And finally, when a singlet scalar and a Higgs particle are in the final state, the annihilation cross section reads

$$\begin{aligned}
\sigma_{v_{rel}}(\bar{\chi}_1 \chi_1 \rightarrow h s) &= \frac{\sqrt{1 - 4m_h^2/s}}{32\pi^2 s} \int d\Omega \left[\frac{1}{4} b_1^2 \frac{\kappa_1^2 \cos^2 \omega [p_1 \cdot p_2 - m_1^2]}{(s - m_s^2)^2} + \frac{1}{4} b_2^2 \frac{\kappa_1^2 \sin^2 \omega [p_1 \cdot p_2 - m_1^2]}{(s - m_h^2)^2} \right. \\
& - \frac{1}{2} b_1 b_2 \frac{\kappa_1^2 \cos \omega \sin \omega [p_1 \cdot p_2 - m_1^2]}{(s - m_s^2)(s - m_h^2)} + \frac{1}{2} b_1 m_1 \frac{\kappa_1^3 \cos^2 \omega \sin \omega [4p_1 \cdot p_3 + 2p_1 \cdot p_2 + m_h^2 - 6m_1^2 - m_s^2]}{(s - m_s^2)(t - m_1^2)} \\
& - \frac{1}{2} b_2 m_1 \frac{\kappa_1^3 \cos \omega \sin^2 \omega [4p_1 \cdot p_3 + 2p_1 \cdot p_2 + m_h^2 - 6m_1^2 - m_s^2]}{(s - m_h^2)(t - m_1^2)} \\
& \left. - \frac{1}{2} b_1 m_1 \frac{\kappa_1^3 \cos^2 \omega \sin \omega [4p_1 \cdot p_3 - 6p_1 \cdot p_2 + m_h^2 + 2m_1^2 - m_s^2]}{(s - m_s^2)(u - m_1^2)} \right]
\end{aligned}$$

$$\begin{aligned}
& + \frac{1}{2} b_2 m_1 \frac{\kappa_1^3 \cos \omega \sin^2 \omega [4p_1 \cdot p_3 - 6p_1 \cdot p_2 + m_h^2 + 2m_1^2 - m_s^2]}{(s - m_h^2)(u - m_1^2)} \\
& + \frac{1}{2} b_1 \frac{\kappa_1 \kappa_{12}^2 \cos^2 \omega \sin \omega [4(p_1 \cdot p_3)m_1 + 2(p_1 \cdot p_2)m_2 + m_h^2 m_1 - 2m_1^2 m_2 - 4m_1^3 - m_1 m_s^2]}{(s - m_s^2)(t - m_2^2)} \\
& - \frac{1}{2} b_2 \frac{\kappa_1 \kappa_{12}^2 \cos \omega \sin^2 \omega [4(p_1 \cdot p_3)m_1 + 2(p_1 \cdot p_2)m_2 + m_h^2 m_1 - 2m_1^2 m_2 - 4m_1^3 - m_1 m_s^2]}{(s - m_h^2)(t - m_2^2)} \\
& + \frac{1}{2} b_2 \frac{\kappa_1 \kappa_{12}^2 \cos \omega \sin^2 \omega [4(p_1 \cdot p_3)m_1 - 2(p_1 \cdot p_2)m_2 - 4(p_1 \cdot p_2)m_1 + m_h^2 m_1 + 2m_1^2 m_2 - m_1 m_s^2]}{(s - m_h^2)(u - m_2^2)} \\
& - \frac{\kappa_1^4 \sin^2 \omega \cos^2 \omega}{(t - m_1^2)^2} [2(p_1 \cdot p_3)^2 - 2(p_1 \cdot p_3)(p_1 \cdot p_2) - 10(p_1 \cdot p_3)m_1^2 + (p_1 \cdot p_3)m_h^2 - (p_1 \cdot p_3)m_s^2 \\
& \quad + (p_1 \cdot p_2)m_s^2 - 2m_h^2 m_1^2 + 8m_1^4 + 3m_1^2 m_s^2] \\
& - \frac{\kappa_1^4 \sin^2 \omega \cos^2 \omega}{(u - m_1^2)^2} [2(p_1 \cdot p_3)^2 - 2(p_1 \cdot p_3)(p_1 \cdot p_2) + 6(p_1 \cdot p_3)m_1^2 + (p_1 \cdot p_3)m_h^2 - (p_1 \cdot p_3)m_s^2 \\
& \quad + (p_1 \cdot p_2)m_s^2 - 8(p_1 \cdot p_2)m_1^2 + 2m_h^2 m_1^2 - m_1^2 m_s^2] \\
& + 2 \frac{\kappa_1^4 \sin^2 \omega \cos^2 \omega}{(t - m_1^2)(u - m_1^2)} [2(p_1 \cdot p_3)^2 - 2(p_1 \cdot p_3)(p_1 \cdot p_2) - 2(p_1 \cdot p_3)m_1^2 + (p_1 \cdot p_3)m_h^2 \\
& \quad - (p_1 \cdot p_3)m_s^2 + (p_1 \cdot p_2)m_s^2 + 4(p_1 \cdot p_2)m_1^2 - 4m_1^4 + m_1^2 m_s^2] \\
& + \frac{\kappa_1^2 \kappa_{12}^2 \sin^2 \omega \cos^2 \omega}{(t - m_2^2)(u - m_1^2)} [4(p_1 \cdot p_3)^2 - 4(p_1 \cdot p_3)(p_1 \cdot p_2) - 4(p_1 \cdot p_3)m_1 m_2 + 2(p_1 \cdot p_3)m_h^2 \\
& \quad - 2(p_1 \cdot p_3)m_s^2 + 2(p_1 \cdot p_2)m_s^2 + 6(p_1 \cdot p_2)m_1 m_2 + 2(p_1 \cdot p_2)m_1^2 - m_h^2 m_1 m_2 \\
& \quad + m_h^2 m_1^2 - 2m_2 m_1^3 + m_2 m_1 m_s^2 - 6m_1^4 + m_1^2 m_s^2] \\
& - \frac{\kappa_1^2 \kappa_{12}^2 \sin^2 \omega \cos^2 \omega}{(t - m_1^2)(t - m_2^2)} [4(p_1 \cdot p_3)^2 - 4(p_1 \cdot p_3)(p_1 \cdot p_2) - 4(p_1 \cdot p_3)m_1 m_2 + 2(p_1 \cdot p_3)m_h^2 - 16(p_1 \cdot p_3)m_1^2 \\
& \quad - 2(p_1 \cdot p_3)m_s^2 - 2(p_1 \cdot p_2)m_1 m_2 + 2(p_1 \cdot p_2)m_1^2 + 2(p_1 \cdot p_2)m_s^2 - m_h^2 m_1 m_2 \\
& \quad - 3m_h^2 m_1^2 + 6m_2 m_1^3 + m_2 m_1 m_s^2 + 10m_1^4 + 5m_1^2 m_s^2] \\
& + \frac{\kappa_1^2 \kappa_{12}^2 \sin^2 \omega \cos^2 \omega}{(t - m_1^2)(u - m_2^2)} [4(p_1 \cdot p_3)^2 - 4(p_1 \cdot p_3)(p_1 \cdot p_2) + 4(p_1 \cdot p_3)m_1 m_2 + 2(p_1 \cdot p_3)m_h^2 \\
& \quad - 8(p_1 \cdot p_3)m_1^2 - 2(p_1 \cdot p_3)m_s^2 + 2(p_1 \cdot p_2)m_1 m_2 + 6(p_1 \cdot p_2)m_1^2 + 2(p_1 \cdot p_2)m_s^2 \\
& \quad + m_h^2 m_1 m_2 - m_h^2 m_1^2 - 6m_2 m_1^3 - m_2 m_1 m_s^2 - 2m_1^4 + 3m_1^2 m_s^2] \\
& - \frac{\kappa_1^2 \kappa_{12}^2 \sin^2 \omega \cos^2 \omega}{(u - m_1^2)(u - m_2^2)} [4(p_1 \cdot p_3)^2 - 4(p_1 \cdot p_3)(p_1 \cdot p_2) + 4(p_1 \cdot p_3)m_1 m_2 + 2(p_1 \cdot p_3)m_h^2 \\
& \quad + 8(p_1 \cdot p_3)m_1^2 - 2(p_1 \cdot p_3)m_s^2 - 6(p_1 \cdot p_2)m_1 m_2 - 10(p_1 \cdot p_2)m_1^2 + 2(p_1 \cdot p_2)m_s^2 \\
& \quad + m_h^2 m_1 m_2 + 3m_h^2 m_1^2 + 2m_2 m_1^3 - m_2 m_1 m_s^2 - 2m_1^4 - m_1^2 m_s^2] \\
& - \frac{\kappa_{12}^4 \sin^2 \omega \cos^2 \omega}{(t - m_2^2)^2} [2(p_1 \cdot p_3)^2 - 2(p_1 \cdot p_3)(p_1 \cdot p_2) - 4(p_1 \cdot p_3)m_1 m_2 + (p_1 \cdot p_3)m_h^2
\end{aligned}$$

$$\begin{aligned}
& -6(p_1 \cdot p_3)m_1^2 - (p_1 \cdot p_3)m_s^2 - (p_1 \cdot p_3)m_s^2 - (p_1 \cdot p_2)m_2^2 + (p_1 \cdot p_2)m_1^2 \\
& + (p_1 \cdot p_2)m_s^2 - m_h^2 m_1 m_2 - m_h^2 m_1^2 + m_2^2 m_1^2 + 4m_2 m_1^3 + m_2 m_1 m_s^2 \\
& + 3m_1^4 + 2m_1^2 m_s^2] \\
& + 2 \frac{\kappa_{12}^4 \sin^2 \omega \cos^2 \omega}{(t - m_2^2)(u - m_2^2)} [2(p_1 \cdot p_3)^2 - 2(p_1 \cdot p_3)(p_1 \cdot p_2) + (p_1 \cdot p_3)m_h^2 - 2(p_1 \cdot p_3)m_1^2 \\
& - (p_1 \cdot p_3)m_s^2 + (p_1 \cdot p_2)m_s^2 + (p_1 \cdot p_2)m_2^2 + (p_1 \cdot p_2)m_1^2 + 2(p_1 \cdot p_2)m_1 m_2 \\
& - m_2^2 m_1^2 - 2m_2 m_1^3 - m_1^4 + m_1^2 m_s^2] \\
& - \frac{\kappa_{12}^4 \sin^2 \omega \cos^2 \omega}{(u - m_2^2)^2} [2(p_1 \cdot p_3)^2 - 2(p_1 \cdot p_3)(p_1 \cdot p_2) + 4(p_1 \cdot p_3)m_1 m_2 - 4(p_1 \cdot p_2)m_1 m_2 \\
& + (p_1 \cdot p_3)m_h^2 + 2(p_1 \cdot p_3)m_1^2 - (p_1 \cdot p_3)m_s^2 + (p_1 \cdot p_2)m_s^2 - (p_1 \cdot p_2)m_2^2 \\
& - 3(p_1 \cdot p_2)m_1^2 + m_h^2 m_1 m_2 + m_h^2 m_1^2 + m_2^2 m_1^2 - m_2 m_1 m_s^2 - m_1^4].
\end{aligned} \tag{48}$$

11 Appendix B

Here, we provide loop functions introduced in the previous sections. These results are obtained by using `Package-X`.

11.1 Loop Functions for Triangle Diagrams

We have two types of triangle Feynman diagrams, each one brings in corresponding loop function. For type (a), we have the following functions

$$\begin{aligned}
F(m_1, m_2, m_{h_i}) &= \frac{(m_{h_i}^4 - 6m_{h_i}^2 m_1^2 + 2m_1^4 + 4m_1^3 m_2) \log\left(\frac{m_{h_i}^2}{m_1^2}\right)}{4m_1^3(m_1 - m_2)} \\
&- \frac{(m_{h_i}^2 - 4m_1^2) \sqrt{m_{h_i}^2(m_{h_i}^2 - 4m_1^2)} \log\left(\frac{\sqrt{m_{h_i}^2(m_{h_i}^2 - 4m_1^2)} + m_{h_i}^2}{2m_{h_i} m_1}\right)}{2m_1^3(m_1 - m_2)} \\
&+ \frac{(-m_{h_i}^4 + 2m_{h_i}^2 m_1^2 + 2m_{h_i}^2 m_1 m_2 + 2m_{h_i}^2 m_2^2 - m_1^4 - 2m_1^3 m_2 - 2m_1 m_2^3 - m_2^4)}{4m_1^3(m_1 - m_2)} \\
&\times \log\left(\frac{m_{h_i}^2}{m_2^2}\right) - \frac{(-m_{h_i}^2 + m_1^2 + 2m_1 m_2 + m_2^2) \sqrt{\lambda(m_{h_i}^2, m_1^2, m_2^2)}}{2m_1^3(m_1 - m_2)} \times \\
&\log\left(\frac{\sqrt{\lambda(m_{h_i}^2, m_1^2, m_2^2)} + m_{h_i}^2 - m_1^2 + m_2^2}{2m_{h_i} m_2}\right) + \frac{5m_1 + m_2}{2m_1},
\end{aligned} \tag{49}$$

and in case $m_1 = m_2 = m$, we have

$$F(m, m_{h_i}) = \frac{3\sqrt{m_{h_i}^2(m_{h_i}^2 - 4m^2)} \log\left(\frac{\sqrt{m_{h_i}^2(m_{h_i}^2 - 4m^2)} + m_{h_i}^2}{2mm_{h_i}}\right)}{m^2} - \frac{(4m^2 - 3m_{h_i}^2) \log\left(\frac{m^2}{m_{h_i}^2}\right)}{2m^2} + 4. \tag{50}$$

For the triangle diagrams of type (b) we introduce the loop functions

$$\begin{aligned}
G(m_{h_i}, m_{h_j}, m_1) = & \frac{(4m_1^2 - m_{h_i}^2) \sqrt{m_{h_i}^2 (m_{h_i}^2 - 4m_1^2)} \log \left(\frac{\sqrt{m_{h_i}^2 (m_{h_i}^2 - 4m_1^2)} + m_{h_i}^2}{2m_1 m_{h_i}} \right)}{2m_1^4 (m_{h_i}^2 - m_{h_j}^2)} \\
& - \frac{(6m_1^2 - m_{h_i}^2 - m_{h_j}^2) \log \left(\frac{m_1^2}{m_{h_j}^2} \right)}{4m_1^4} - \frac{m_{h_i}^2 (6m_1^2 - m_{h_i}^2) \log \left(\frac{m_{h_i}^2}{m_{h_j}^2} \right)}{4m_1^4 (m_{h_i}^2 - m_{h_j}^2)} \\
& + \frac{(4m_1^2 - m_{h_j}^2) \sqrt{m_{h_j}^2 (m_{h_j}^2 - 4m_1^2)} \log \left(\frac{\sqrt{m_{h_j}^2 (m_{h_j}^2 - 4m_1^2)} + m_{h_j}^2}{2m_1 m_{h_j}} \right)}{2m_1^4 (m_{h_j}^2 - m_{h_i}^2)} \\
& - \frac{1}{2m_1^2},
\end{aligned} \tag{51}$$

and when $m_{h_i} = m_{h_j} = m$, we define $G(m, m, m_1) = G(m, m_1)$ and obtain

$$\begin{aligned}
G(m, m_1) = & \frac{(m_1^2 - m^2) \sqrt{m^2 (m^2 - 4m_1^2)} \log \left(\frac{\sqrt{m^2 (m^2 - 4m_1^2)} + m^2}{2m_1 m} \right)}{m_1^4 (4m_1^2 - m^2)} \\
& + \frac{1}{m_1^2} + \frac{(m_1^2 + m^2) \log \left(\frac{m_1^2}{m^2} \right)}{2m_1^4}
\end{aligned} \tag{52}$$

11.2 Loop Functions for Box Diagrams

When computing the scattering amplitude of box diagrams we encounter two loop functions, H_1 and H_2 . Here we provide explicit expressions for these functions. The function H_1 is

$$\begin{aligned}
H_1(m_{\chi_1}, m_{\chi_i}, m_{h_j}, m_{h_k}) = & \\
& \frac{(m_{\chi_1}^2 + 4m_{\chi_1}m_{\chi_i} - 5m_{h_k}^2 - m_{\chi_i}^2) \sqrt{\lambda(m_{\chi_1}^2, m_{h_k}^2, m_{\chi_i}^2)} \log\left(\frac{\sqrt{\lambda(m_{\chi_1}^2, m_{h_k}^2, m_{\chi_i}^2)} - m_{\chi_1}^2 + m_{h_k}^2 + m_{\chi_i}^2}{2m_{h_k}m_{\chi_i}}\right)}{2m_{\chi_1}^5 (m_{h_j}^2 - m_{h_k}^2)} \\
& - \frac{(m_{\chi_1}^2 + 4m_{\chi_1}m_{\chi_i} - 5m_{h_j}^2 - m_{\chi_i}^2) \sqrt{\lambda(m_{\chi_1}^2, m_{h_j}^2, m_{\chi_i}^2)} \log\left(\frac{\sqrt{\lambda(m_{\chi_1}^2, m_{h_j}^2, m_{\chi_i}^2)} - m_{\chi_1}^2 + m_{h_j}^2 + m_{\chi_i}^2}{2m_{h_j}m_{\chi_i}}\right)}{2m_{\chi_1}^5 (m_{h_j}^2 - m_{h_k}^2)} \\
& - \frac{(m_{\chi_1}^4 + m_{\chi_1}^3 m_{\chi_i} + m_{\chi_1}^2 m_{\chi_i}^2 + m_{\chi_1} m_{h_k}^2 m_{\chi_i} + m_{\chi_1} m_{\chi_i}^3 - m_{h_k}^4 - 2m_{h_k}^2 m_{\chi_i}^2) C_0(0, 0, m_{\chi_1}^2, m_{\chi_i}, 0, m_{h_k})}{m^3 (m_{h_j}^2 - m_{h_k}^2)} \\
& + \frac{(m_{\chi_1}^4 + m_{\chi_1}^3 m_{\chi_i} + m_{\chi_1}^2 m_{\chi_i}^2 + m_{\chi_1} m_{h_j}^2 m_{\chi_i} + m_{\chi_1} m_{\chi_i}^3 - m_{h_j}^4 - 2m_{h_j}^2 m_{\chi_i}^2) C_0(0, 0, m_{\chi_1}^2, m_{\chi_i}, 0, m_{h_j})}{m_{\chi_1}^3 (m_{h_j}^2 - m_{h_k}^2)} \\
& + \frac{(3m_{\chi_1}^4 - 2m_{\chi_1}^2 m_{h_k}^2 + 2m_{\chi_1}^2 m_{\chi_i}^2 - 4m_{\chi_1} m_{h_k}^2 m_{\chi_i} + 4m_{\chi_1} m_{\chi_i}^3 + 5m_{h_k}^4 - 4m_{h_k}^2 m_{\chi_i}^2 - m_{\chi_i}^4) \log\left(\frac{m_{h_k}^2}{m_{\chi_i}^2}\right)}{4m_{\chi_1}^5 (m_{h_j}^2 - m_{h_k}^2)} \\
& - \frac{(3m_{\chi_1}^4 - 2m_{\chi_1}^2 m_{h_j}^2 + 2m_{\chi_1}^2 m_{\chi_i}^2 - 4m_{\chi_1} m_{h_j}^2 m_{\chi_i} + 4m_{\chi_1} m_{\chi_i}^3 + 5m_{h_j}^4 - 4m_{h_j}^2 m_{\chi_i}^2 - m_{\chi_i}^4) \log\left(\frac{m_{h_j}^2}{m_{\chi_i}^2}\right)}{4m_{\chi_1}^5 (m_{h_j}^2 - m_{h_k}^2)} \\
& + \frac{5}{2m_{\chi_1}^3},
\end{aligned} \tag{53}$$

where the Källén function is $\lambda(x, y, z) = x^2 + y^2 + z^2 - 2xy - 2xz - 2yz$. The scalar function, $C_0(0, 0, x, y, 0, z)$ is obtained as

$$\begin{aligned}
C_0(0, 0, x, y, 0, z) = & -\frac{\text{DiLog}\left(\frac{2(x-y^2)}{-\sqrt{\lambda(x,y^2,z^2)+x-y^2-z^2}}, x(x-y^2)\right)}{x} \\
& + \frac{\text{DiLog}\left(-\frac{2y^2}{-\sqrt{\lambda(x,y^2,z^2)+x-y^2-z^2}}, -x\right)}{x} + \frac{\text{DiLog}\left(-\frac{2y^2}{\sqrt{\text{Kallen}\lambda(x,y^2,z^2)+x-y^2-z^2}}, x\right)}{x} \\
& - \frac{\text{DiLog}\left(\frac{2(x-y^2)}{\sqrt{\lambda(x,y^2,z^2)+x-y^2-z^2}}, -x(x-y^2)\right)}{x} + \frac{\text{Li}_2\left(\frac{y^2-x}{y^2}\right)}{x} - \frac{\pi^2}{6x}.
\end{aligned} \tag{54}$$

And the function H_2 is obtained as

$$\begin{aligned}
& H_2(m_{\chi_1}, m_{\chi_i}, m_{h_j}, m_{h_k}) = \\
& \frac{(9m_{\chi_1}^2 + 4m_{\chi_1}m_{\chi_i} + 7m_{h_k}^2 - m_{\chi_i}^2) \sqrt{\lambda(m_{\chi_1}^2, m_{h_k}^2, m_{\chi_i}^2)} \log\left(\frac{\sqrt{\lambda(m_{\chi_1}^2, m_{h_k}^2, m_{\chi_i}^2)} - m_{\chi_1}^2 + m_{h_k}^2 + m_{\chi_i}^2}{2m_{h_k}m_{\chi_i}}\right)}{2m_{\chi_1}^5 (m_{h_j}^2 - m_{h_k}^2)} \\
& - \frac{(9m_{\chi_1}^2 + 4m_{\chi_1}m_{\chi_i} + 7m_{h_j}^2 - m_{\chi_i}^2) \sqrt{\lambda(m_{\chi_1}^2, m_{h_j}^2, m_{\chi_i}^2)} \log\left(\frac{\sqrt{\lambda(m_{\chi_1}^2, m_{h_j}^2, m_{\chi_i}^2)} - m_{\chi_1}^2 + m_{h_j}^2 + m_{\chi_i}^2}{2m_{h_j}m_{\chi_i}}\right)}{2m_{\chi_1}^5 (m_{h_j}^2 - m_{h_k}^2)} \\
& - \frac{(3m_{\chi_1}^4 + 3m_{\chi_1}^3 m_{\chi_i} + 8m_{\chi_1}^2 m_{h_k}^2 - m_{\chi_1}^2 m_{\chi_i}^2 + 3m_{\chi_1} m_{h_k}^2 m_{\chi_i} - m_{\chi_1} m_{\chi_i}^3 + 5m_{h_k}^4 - 2m_{h_k}^2 m_{\chi_i}^2)}{m_{\chi_1}^3 (m_{h_j}^2 - m_{h_k}^2)} \\
& \quad \times C_0(0, m_{\chi_1}^2, 2m_{\chi_1}^2, 0, m_{h_k}, m_{\chi_i}) \\
& + \frac{(3m_{\chi_1}^4 + 3m_{\chi_1}^3 m_{\chi_i} + 8m_{\chi_1}^2 m_{h_j}^2 - m_{\chi_1}^2 m_{\chi_i}^2 + 3m_{\chi_1} m_{h_j}^2 m_{\chi_i} - m_{\chi_1} m_{\chi_i}^3 + 5m_{h_j}^4 - 2m_{h_j}^2 m_{\chi_i}^2)}{m_{\chi_1}^3 (m_{h_j}^2 - m_{h_k}^2)} \\
& \quad \times C_0(0, m_{\chi_1}^2, 2m_{\chi_1}^2, 0, m_{h_j}, m_{\chi_i}) \\
& - \frac{(13m_{\chi_1}^4 + 8m_{\chi_1}^3 m_{\chi_i} + 22m_{\chi_1}^2 m_{h_k}^2 - 10m_{\chi_1}^2 m_{\chi_i}^2 + 4m_{\chi_1} m_{h_k}^2 m_{\chi_i} - 4m_{\chi_1} m_{\chi_i}^3 + 7m_{h_k}^4 - 8m_{h_k}^2 m_{\chi_i}^2 + m_{\chi_i}^4)}{4m_{\chi_1}^5 (m_{h_j}^2 - m_{h_k}^2)} \\
& \quad \times \log\left(\frac{m_{h_k}^2}{m_{\chi_i}^2}\right) \\
& + \frac{(13m_{\chi_1}^4 + 8m_{\chi_1}^3 m_{\chi_i} + 22m_{\chi_1}^2 m_{h_j}^2 - 10m_{\chi_1}^2 m_{\chi_i}^2 + 4m_{\chi_1} m_{h_j}^2 m_{\chi_i} - 4m_{\chi_1} m_{\chi_i}^3 + 7m_{h_j}^4 - 8m_{h_j}^2 m_{\chi_i}^2 + m_{\chi_i}^4)}{4m_{\chi_1}^5 (m_{h_j}^2 - m_{h_k}^2)} \\
& \quad \times \log\left(\frac{m_{h_j}^2}{m_{\chi_i}^2}\right) \\
& + \frac{3}{2m^3} + \frac{5(2m^2 - m_{\chi_i}^2) \log\left(\frac{m_{\chi_i}^2}{m_{\chi_i}^2 - 2m^2}\right)}{2m^5}
\end{aligned} \tag{55}$$

The scalar function, $C_0(0, x, 2x, 0, y, z)$ is obtained as

$$\begin{aligned}
C_0(0, x, 2x, 0, y, z) = & -\frac{\text{DiLog}\left(-\frac{2x(x+2y^2-z^2)}{x\sqrt{\lambda(x,y^2,z^2)-x(x+3y^2-z^2)}}, x(x+2y^2-z^2)\right)}{x} \\
& + \frac{\text{DiLog}\left(-\frac{2x(x+2y^2-z^2)}{-x\sqrt{\lambda(x,y^2,z^2)-x(x+3y^2-z^2)}}, -x(x+2y^2-z^2)\right)}{x} \\
& - \frac{\text{DiLog}\left(-\frac{2x(2y^2-z^2)}{x\sqrt{\lambda(x,y^2,z^2)-x(x+3y^2-z^2)}}, x(2y^2-z^2)\right)}{x} \\
& - \frac{\text{DiLog}\left(-\frac{2x(2y^2-z^2)}{-x\sqrt{\lambda(x,y^2,z^2)-x(x+3y^2-z^2)}}, x(z^2-2y^2)\right)}{x} \\
& + \frac{\text{Li}_2\left(\frac{2y^2-z^2}{2y^2}\right)}{x} + \frac{\text{Li}_2\left(\frac{2y^2-z^2+2x}{2x-z^2}\right)}{x} + \frac{\text{Li}_2\left(\frac{2y^2-z^2}{2y^2-z^2+2x}\right)}{x} \\
& - \frac{\text{Li}_2\left(\frac{2y^2-z^2+x}{2y^2-z^2+2x}\right)}{x} + \frac{\log^2\left(-\frac{2y^2}{2x-z^2}\right)}{2x}.
\end{aligned} \tag{56}$$

11.3 Scalar Couplings

The triple scalar couplings defined in section 7 are

$$\begin{aligned}
c_{hhh} &= -3 \cos(\omega) \left[\cos(\omega) \sin(\omega) \lambda_1 + 2v_H \sin^2(\omega) \lambda_2 + 2v_H \cos^2(\omega) \lambda_H \right] \\
c_{hhs} &= 3 \cos(\omega) \sin^2(\omega) \lambda_1 - \cos(\omega) \lambda_1 + 6v_H \sin^3(\omega) \lambda_2 - 4v_H \sin(\omega) \lambda_2 \\
& \quad + 6v_H \cos^2(\omega) \sin(\omega) \lambda_H \\
c_{ssh} &= -3 \sin^3(\omega) \lambda_1 - 2\lambda_1 \sin(\omega) - 6v_H \lambda_2 \cos(\omega) \sin^2(\omega) + 2v_H \cos(\omega) \lambda_2 \\
& \quad + 6v_H \cos(\omega) \sin^2(\omega) \lambda_H \\
c_{sss} &= -3 \sin(\omega) \left[\cos(\omega) \sin(\omega) \lambda_1 - 2v_H \cos^2(\omega) - 2v_H \sin^2(\omega) \lambda_H \right]
\end{aligned} \tag{57}$$

References

- [1] B. W. Lee and S. Weinberg, ‘‘Cosmological Lower Bound on Heavy Neutrino Masses,’’ *Phys. Rev. Lett.* **39** (1977) 165–168.
- [2] G. Steigman and M. S. Turner, ‘‘Cosmological Constraints on the Properties of Weakly Interacting Massive Particles,’’ *Nucl. Phys. B* **253** (1985) 375–386.

- [3] G. Arcadi, M. Dutra, P. Ghosh, M. Lindner, Y. Mambrini, M. Pierre, S. Profumo, and F. S. Queiroz, “The waning of the WIMP? A review of models, searches, and constraints,” *Eur. Phys. J. C* **78** no. 3, (2018) 203, arXiv:1703.07364 [hep-ph].
- [4] L. Bergström, “Nonbaryonic dark matter: Observational evidence and detection methods,” *Rept. Prog. Phys.* **63** (2000) 793, arXiv:hep-ph/0002126.
- [5] G. Steigman, B. Dasgupta, and J. F. Beacom, “Precise Relic WIMP Abundance and its Impact on Searches for Dark Matter Annihilation,” *Phys. Rev. D* **86** (2012) 023506, arXiv:1204.3622 [hep-ph].
- [6] R. K. Leane, T. R. Slatyer, J. F. Beacom, and K. C. Y. Ng, “GeV-scale thermal WIMPs: Not even slightly ruled out,” *Phys. Rev. D* **98** no. 2, (2018) 023016, arXiv:1805.10305 [hep-ph].
- [7] V. Barger, M. McCaskey, and G. Shaughnessy, “Complex Scalar Dark Matter vis-à-vis CoGeNT, DAMA/LIBRA and XENON100,” *Phys. Rev. D* **82** (2010) 035019, arXiv:1005.3328 [hep-ph].
- [8] M. Gonderinger, H. Lim, and M. J. Ramsey-Musolf, “Complex Scalar Singlet Dark Matter: Vacuum Stability and Phenomenology,” *Phys. Rev. D* **86** (2012) 043511, arXiv:1202.1316 [hep-ph].
- [9] C. Gross, O. Lebedev, and T. Toma, “Cancellation Mechanism for Dark-Matter–Nucleon Interaction,” *Phys. Rev. Lett.* **119** no. 19, (2017) 191801, arXiv:1708.02253 [hep-ph].
- [10] P. Ghorbani, “Dark matter and muon $g - 2$ anomaly via scale symmetry breaking,” *JHEP* **04** (2022) 170, arXiv:2203.03964 [hep-ph].
- [11] K. Ghorbani, “Fermionic dark matter with pseudo-scalar Yukawa interaction,” *JCAP* **01** (2015) 015, arXiv:1408.4929 [hep-ph].
- [12] A. Berlin, S. Gori, T. Lin, and L.-T. Wang, “Pseudoscalar Portal Dark Matter,” *Phys. Rev. D* **92** (2015) 015005, arXiv:1502.06000 [hep-ph].
- [13] L.-B. Jia, “Search for pseudoscalar-mediated WIMPs in $t \rightarrow c$ transitions with missing energy,” *Phys. Rev. D* **92** no. 7, (2015) 074006, arXiv:1506.05293 [hep-ph].
- [14] J. Fan, S. M. Koushiappas, and G. Landsberg, “Pseudoscalar Portal Dark Matter and New Signatures of Vector-like Fermions,” *JHEP* **01** (2016) 111, arXiv:1507.06993 [hep-ph].
- [15] K.-C. Yang, “Fermionic Dark Matter through a Light Pseudoscalar Portal: Hints from the DAMA Results,” *Phys. Rev. D* **94** no. 3, (2016) 035028, arXiv:1604.04979 [hep-ph].

- [16] A. Dutta Banik, M. Pandey, D. Majumdar, and A. Biswas, “Two component WIMP–FImP dark matter model with singlet fermion, scalar and pseudo scalar,” *Eur. Phys. J. C* **77** no. 10, (2017) 657, [arXiv:1612.08621 \[hep-ph\]](#).
- [17] S. Baek, P. Ko, and J. Li, “Minimal renormalizable simplified dark matter model with a pseudoscalar mediator,” *Phys. Rev. D* **95** no. 7, (2017) 075011, [arXiv:1701.04131 \[hep-ph\]](#).
- [18] K. Ghorbani, “Renormalization group equation analysis of a pseudoscalar portal dark matter model,” *J. Phys. G* **44** no. 10, (2017) 105006, [arXiv:1702.08711 \[hep-ph\]](#).
- [19] P. H. Ghorbani, “Electroweak Baryogenesis and Dark Matter via a Pseudoscalar vs. Scalar,” *JHEP* **08** (2017) 058, [arXiv:1703.06506 \[hep-ph\]](#).
- [20] S. Yaser Ayazi, A. Mohamadnejad, and S. P. Zakeri, “Search for vector-like quarks in a fermionic dark matter model with pseudoscalar: A resonance case,” *Mod. Phys. Lett. A* **33** no. 27, (2018) 1850159, [arXiv:1804.02876 \[hep-ph\]](#).
- [21] T. Abe, M. Fujiwara, J. Hisano, and Y. Shoji, “Maximum value of the spin-independent cross section in the 2HDM+a,” *JHEP* **01** (2020) 114, [arXiv:1910.09771 \[hep-ph\]](#).
- [22] K. Ghorbani and L. Khalkhali, “Mono-Higgs signature in a fermionic dark matter model,” *J. Phys. G* **44** no. 10, (2017) 105004, [arXiv:1608.04559 \[hep-ph\]](#).
- [23] B. Díaz Sáez, P. Escalona, S. Norero, and A. R. Zerwekh, “Fermion singlet dark matter in a pseudoscalar dark matter portal,” *JHEP* **10** (2021) 233, [arXiv:2105.04255 \[hep-ph\]](#).
- [24] T. Abe and R. Sato, “Current status and future prospects of the singlet-doublet dark matter model with CP-violation,” *Phys. Rev. D* **99** no. 3, (2019) 035012, [arXiv:1901.02278 \[hep-ph\]](#).
- [25] J. Kozaczuk and T. A. W. Martin, “Extending LHC Coverage to Light Pseudoscalar Mediators and Coy Dark Sectors,” *JHEP* **04** (2015) 046, [arXiv:1501.07275 \[hep-ph\]](#).
- [26] T. Abe, “Effect of the early kinetic decoupling in a fermionic dark matter model,” *Phys. Rev. D* **102** no. 3, (2020) 035018, [arXiv:2004.10041 \[hep-ph\]](#).
- [27] S. Matsumoto, Y.-L. S. Tsai, and P.-Y. Tseng, “Light Fermionic WIMP Dark Matter with Light Scalar Mediator,” *JHEP* **07** (2019) 050, [arXiv:1811.03292 \[hep-ph\]](#).
- [28] T. Li, “Revisiting the direct detection of dark matter in simplified models,” *Phys. Lett. B* **782** (2018) 497–502, [arXiv:1804.02120 \[hep-ph\]](#).

- [29] J. Herrero-Garcia, E. Molinaro, and M. A. Schmidt, “Dark matter direct detection of a fermionic singlet at one loop,” *Eur. Phys. J. C* **78** no. 6, (2018) 471, [arXiv:1803.05660 \[hep-ph\]](#). [Erratum: None 82, 53 (2022)].
- [30] J. Hisano, R. Nagai, and N. Nagata, “Singlet Dirac Fermion Dark Matter with Mediators at Loop,” *JHEP* **12** (2018) 059, [arXiv:1808.06301 \[hep-ph\]](#).
- [31] T. Han, H. Liu, S. Mukhopadhyay, and X. Wang, “Dark Matter Blind Spots at One-Loop,” *JHEP* **03** (2019) 080, [arXiv:1810.04679 \[hep-ph\]](#).
- [32] D. Azevedo, M. Duch, B. Grzadkowski, D. Huang, M. Igllicki, and R. Santos, “One-loop contribution to dark-matter-nucleon scattering in the pseudo-scalar dark matter model,” *JHEP* **01** (2019) 138, [arXiv:1810.06105 \[hep-ph\]](#).
- [33] K. Ishiwata and T. Toma, “Probing pseudo Nambu-Goldstone boson dark matter at loop level,” *JHEP* **12** (2018) 089, [arXiv:1810.08139 \[hep-ph\]](#).
- [34] K. Ghorbani and P. H. Ghorbani, “Leading Loop Effects in Pseudoscalar-Higgs Portal Dark Matter,” *JHEP* **05** (2019) 096, [arXiv:1812.04092 \[hep-ph\]](#).
- [35] F. Ertas and F. Kahlhoefer, “Loop-induced direct detection signatures from CP-violating scalar mediators,” *JHEP* **06** (2019) 052, [arXiv:1902.11070 \[hep-ph\]](#).
- [36] T. Li and P. Wu, “Simplified dark matter models with loop effects in direct detection and the constraints from indirect detection and collider search,” *Chin. Phys. C* **43** no. 11, (2019) 113102, [arXiv:1904.03407 \[hep-ph\]](#).
- [37] W. Chao, “Direct detections of Majorana dark matter in vector portal,” *JHEP* **11** (2019) 013, [arXiv:1904.09785 \[hep-ph\]](#).
- [38] S. Glaus, M. Mühlleitner, J. Müller, S. Patel, and R. Santos, “Electroweak Corrections to Dark Matter Direct Detection in a Vector Dark Matter Model,” *JHEP* **10** (2019) 152, [arXiv:1908.09249 \[hep-ph\]](#).
- [39] C. Borschensky, G. Coniglio, B. Jäger, J. Jochum, and V. Schipperges, “Direct detection of dark matter: Precision predictions in a simplified model framework,” *Eur. Phys. J. C* **81** no. 1, (2021) 44, [arXiv:2008.04253 \[hep-ph\]](#).
- [40] W. Chao, J.-g. Jiang, and M. Su, “Probing Bottom-flavored Scalar Dark Matters at Loop Level,” [arXiv:2011.13619 \[hep-ph\]](#).
- [41] N. F. Bell, G. Busoni, and I. W. Sanderson, “Loop Effects in Direct Detection,” *JCAP* **08** (2018) 017, [arXiv:1803.01574 \[hep-ph\]](#). [Erratum: *JCAP* 01, E01 (2019)].

- [42] T. Abe, M. Fujiwara, and J. Hisano, “Loop corrections to dark matter direct detection in a pseudoscalar mediator dark matter model,” *JHEP* **02** (2019) 028, arXiv:1810.01039 [hep-ph].
- [43] K. Ghorbani, “Split fermionic WIMPs evade direct detection,” *JHEP* **11** (2018) 086, arXiv:1805.02098 [hep-ph].
- [44] **CMS** Collaboration, A. M. Sirunyan *et al.*, “Search for invisible decays of a Higgs boson produced through vector boson fusion in proton-proton collisions at $\sqrt{s} = 13$ TeV,” *Phys. Lett. B* **793** (2019) 520–551, arXiv:1809.05937 [hep-ex].
- [45] **Particle Data Group** Collaboration, P. A. Zyla *et al.*, “Review of Particle Physics,” *PTEP* **2020** no. 8, (2020) 083C01.
- [46] **XENON** Collaboration, E. Aprile *et al.*, “Dark Matter Search Results from a One Ton-Year Exposure of XENON1T,” *Phys. Rev. Lett.* **121** no. 11, (2018) 111302, arXiv:1805.12562 [astro-ph.CO].
- [47] **XENON** Collaboration, E. Aprile *et al.*, “Projected WIMP sensitivity of the XENONnT dark matter experiment,” *JCAP* **11** (2020) 031, arXiv:2007.08796 [physics.ins-det].
- [48] J. Billard *et al.*, “Direct Detection of Dark Matter – APPEC Committee Report,” arXiv:2104.07634 [hep-ex].
- [49] **Planck** Collaboration, N. Aghanim *et al.*, “Planck 2018 results. VI. Cosmological parameters,” *Astron. Astrophys.* **641** (2020) A6, arXiv:1807.06209 [astro-ph.CO]. [Erratum: *Astron. Astrophys.* 652, C4 (2021)].
- [50] S. Kanemura, M. Kikuchi, and K. Yagyu, “One-loop corrections to the Higgs self-couplings in the singlet extension,” *Nucl. Phys. B* **917** (2017) 154–177, arXiv:1608.01582 [hep-ph].
- [51] F. Bojarski, G. Chalons, D. Lopez-Val, and T. Robens, “Heavy to light Higgs boson decays at NLO in the Singlet Extension of the Standard Model,” *JHEP* **02** (2016) 147, arXiv:1511.08120 [hep-ph].
- [52] A. Pilaftsis, “Resonant CP violation induced by particle mixing in transition amplitudes,” *Nucl. Phys. B* **504** (1997) 61–107, arXiv:hep-ph/9702393.
- [53] H. H. Patel, “Package-X 2.0: A Mathematica package for the analytic calculation of one-loop integrals,” *Comput. Phys. Commun.* **218** (2017) 66–70, arXiv:1612.00009 [hep-ph].