

Deep Learning for the Matrix Element Method

Matthew Feickert, Mihir Katare, Mark Neubauer 12,3,* and Avik Roy2,3

Extracting scientific results from high-energy collider data involves the comparison of data collected from the experiments with "synthetic" data produced from computationally-intensive simulations. Comparisons of experimental data and predictions from simulations increasingly utilize machine learning (ML) methods to try to overcome these computational challenges and enhance the data analysis. There is increasing awareness about challenges surrounding interpretability of ML models applied to data to explain these models and validate scientific conclusions based upon them. The matrix element (ME) method is a powerful technique for analysis of particle collider data that utilizes an ab initio calculation of the approximate probability density function for a collision event to be due to a physics process of interest. The ME method has several unique and desirable features, including (1) not requiring training data since it is an ab initio calculation of event probabilities, (2) incorporating all available kinematic information of a hypothesized process, including correlations, without the need for "feature engineering" and (3) a clear physical interpretation in terms of transition probabilities within the framework of quantum field theory. These proceedings briefly describe an application of deep learning that dramatically speeds-up ME method calculations and novel cyberinfrastructure developed to execute ME-based analyses on heterogeneous computing platforms.

41st International Conference on High Energy physics - ICHEP2022 6-13 July, 2022 Bologna, Italy

¹Department of Physics, University of Wisconsin-Madison, Madison, WI 53706 USA

²Department of Physics, University of Illinois at Urbana-Champaign, Urbana, IL 61801 USA

³National Center for Supercomputing Applications, 1205 Clark St, Urbana, IL 61801, USA

[†]msn@illinois.edu

^{*}Speaker

1. Introduction

The Matrix Element (ME) Method [1–4] is a powerful technique which can be use for measurements and direct searches for new phenomena. It has been used extensively by collider experiments at the Tevatron for Standard Model (SM) measurements and Higgs boson searches [5–10] and at the LHC for measurements in the Higgs and top quark sectors of the SM [11–17]. The ME method is based on *ab initio* calculation of the probability density function \mathcal{P} of an event with observed final-state particle momenta \mathbf{x} to be due to a physics process $\boldsymbol{\xi}$ with theory parameters $\boldsymbol{\alpha}$. One can compute $\mathcal{P}_{\boldsymbol{\xi}}(\mathbf{x}|\boldsymbol{\alpha})$ by means of the factorization theorem from the partonic cross-sections of the hard scattering process involving parton momenta \mathbf{y} and is given by

$$\mathcal{P}_{\xi}(\mathbf{x}|\alpha) = \frac{1}{\sigma_{\xi}(\alpha)} \int d\Phi(\mathbf{y}_{\text{final}}) \ dx_1 \ dx_2 \ \frac{f(x_1)f(x_2)}{2sx_1x_2} \ |\mathcal{M}_{\xi}(\mathbf{y}|\alpha)|^2 \ \delta^4(\mathbf{y}_{\text{initial}} - \mathbf{y}_{\text{final}}) \ W(\mathbf{x}, \mathbf{y})$$
(1)

where and x_i and $\mathbf{y}_{\text{initial}}$ are related by $y_{\text{initial},i} \equiv \frac{\sqrt{s}}{2}(x_i, 0, 0, \pm x_i)$, $f(x_i)$ are the parton distribution functions, \sqrt{s} is the collider center-of-mass energy, $\sigma_{\xi}(\alpha)$ is the total cross section for the process ξ (with α) times the detector acceptance, $d\Phi(\mathbf{y})$ is the phase space density factor, $\mathcal{M}_{\xi}(\mathbf{y}|\alpha)$ is the matrix element (typically at leading-order (LO)), and $W(\mathbf{x}, \mathbf{y})$ is the probability density ("transfer function") that a selected event \mathbf{y} ends up as a measured event \mathbf{x} . In practice, $W(\mathbf{x}, \mathbf{y})$ is a simplified version of the full detector response to particle collisions derived from an analysis of fully-simulated events and different choices of $W(\mathbf{x}, \mathbf{y})$ are studied to probe dependence on $W(\mathbf{x}, \mathbf{y})$.

One can use Equation 1 to analyze data from particle colliders. For measurement of model parameters α , one maximizes the likelihood function for data events $\mathcal{L}(\alpha)$ given by

$$\mathcal{L}(\alpha) = \prod_{i} \sum_{k} f_{k} \mathcal{P}_{\xi_{k}}(\mathbf{x}_{i} | \alpha)$$
 (2)

where f_k are the fractions of processes ξ_k contributing to the data. For particle searches, one can use Bayes' Theorem [18] to compute, for a hypothesized signal S, the probability $p(S|\mathbf{x})$ given by

$$p(S|\mathbf{x}) = \frac{\sum_{i} \beta_{S_i} \mathcal{P}_{S_i}(\mathbf{x}|\alpha_{S_i})}{\sum_{i} \beta_{S_i} \mathcal{P}(\mathbf{x}|\alpha_{S_i}) + \sum_{j} \beta_{B_j} \mathcal{P}(\mathbf{x}|\alpha_{B_j})}$$
(3)

where, S_i and B_j , denote considered signal and background processes and β are a priori expected process fractions. According to the Neyman-Pearson Lemma [19], Equation 3 is the optimal discriminant for S in the presence of B and can be used to extract a signal fraction in the data.

2. Challenges and Opportunities

The ME method, introduced in Sec. 1 along with several applications, has unique and desirable features, including (1) not requiring training data as an *ab initio* calculation of event probabilities, (2) incorporating all available kinematic information of a hypothesized process, including all final state particle correlations, without the need for "feature engineering" and (3) a clear physical interpretation in terms of transition probabilities within the framework of quantum field theory.

The most serious difficulty with the ME method, which has limited its applicability to searches for beyond-the-SM physics and precision measurements at colliders, is that it is *computationally expensive*. Complex final states can take minutes *per event* or more to calculate Equation 1 and any practical analysis involves many iterations these calculations. If this limitation could be overcome, as argued in [20, 21], it would enable more widespread use of the ME method and allow for more time for analysis innovation rather than computation.

3. Containerizing the Workflow

We developed a set of integrated Docker images to provide containers [22] for an end-toend MEM-based analysis pipeline shown in Figure 1. This pipeline was executed on the Blue

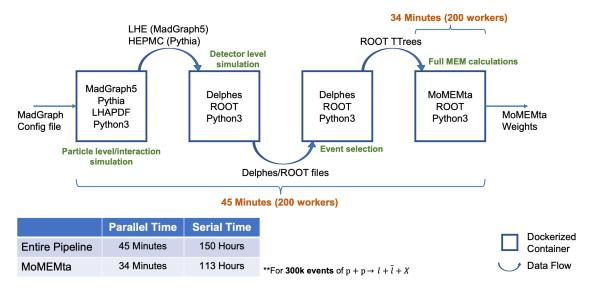


Figure 1: Containerized end-to-end simulation+calculation pipeline developed. This pipeline was executed on the Blue Waters Supercomputer at Illinois to simulate and calculate ME probability densities for 300k $pp \to Z/\gamma^* \to \ell^+\ell^- + X$ events in 45 minutes (for comparison, single-threaded execution time is 150 hours)

Waters Supercomputer at the University of Illinois to calculate ME probability densities for O(10⁷) simulated LHC collision events for the $pp \to Z/\gamma^* \to \ell^+\ell^- + X$ (Drell-Yan) process.

4. Sustainability through Deep Learning

Despite the attractive features of the ME method, the computational burden of the ME method will continue to limit its applicability for practical data analysis without additional innovation. This is especially true when one considers the process of producing a physics publication which involves many selection, sample and systematic iterations for which ME method calculations are required.

As proposed in [20], ML methods can be used to dramatically speed up the numerical evaluation of Equation 1 through evaluation a deep neural network (DNN) trained to approximate Equation 1. The results from [23] treating this as an ME regression problem using a DNN serves as a proof of principle that these techniques are feasible. We refer to our implementation of the DNN approach

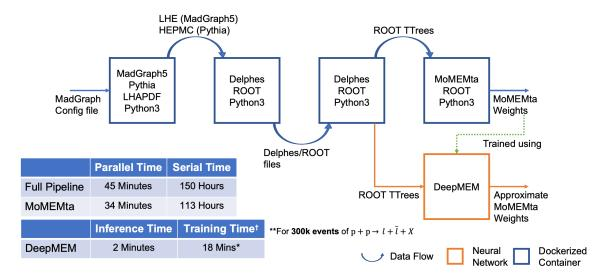


Figure 2: Same as Figure 1 with addition of DeepMEM approximation. After a *one-time* training investment of 18 hours, 300k events were evaluated in 2 minutes with DeepMEM compared to 34 minutes for MoMEMta.

to MEM regression as DeepMEM [24]. Figure 2 shows a ×17 improvement in the evaluation speed of Equation 1 through DNN approximation using DeepMEM.

The model upon which the DeepMEM results just described was based in a fully-connected DNN with five hidden layers each with 200 nodes. This network was trained to learn the result of Equation 1 for kinematic inputs of the leptons and jets produced in simulated Drell-Yan events. We split the data 8:1:1 for training, validation and testing purposes, respectively, using a total dataset of ~300k events which were generated using the containerized pipeline described in Sec. 3.

We studied how well the trained model from DeepMEM can approximate the ME probability density calculations from MoMEMta [25]. The results are shown in Figure 3 where it is seen that DeepMEM can provide a very accurate approximation of the ME method probability density (Equation 1) as calculated by MoMEMta. We also studied how well the model (without retraining) generalizes to subsets of the kinematic phase space by making cuts on the transverse momentum of the leptons and found similarly good modeling of the MoMEMta calculations, which is a promising result for the method in terms of model generalization.

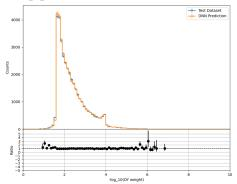


Figure 3: Comparison of the DeepMEM ME method modeling for simulated Drell-Yan events with calculations from MoMEMta

5. Conclusions and Outlook

In this work, we show that a deep neural network model can be trained on ME calculations from MoMEMta to provide an accurate approximation of the MEM-based probability density for Drell-Yan events at a pp collider with detector-level simulation. We show that this model can be used to dramatically speed-up MEM evaluations and demonstrate novel cyberinfrastructure that we developed to execute ME-based analyses on heterogeneous computing platforms including an HPC.

Acknowledgements

This work was supported by the U.S. Department of Energy, Office of Science, High Energy Physics, under contract number DE-SC0023365, and by the National Science Foundation under OAC-1841456 and Cooperative Agreement OAC-1836650.

References

- [1] K. Kondo, Dynamical Likelihood Method for Reconstruction of Events With Missing Momentum. 1: Method and Toy Models, J. Phys. Soc. Jap. 57 (1988) 4126.
- [2] F. Fiedler, A. Grohsjean, P. Haefner and P. Schieferdecker, *The Matrix Element Method and its Application in Measurements of the Top Quark Mass*, *Nucl. Instrum. Meth.* **A624** (2010) 203 [1003.1316].
- [3] I. Volobouev, Matrix Element Method in HEP: Transfer Functions, Efficiencies, and Likelihood Normalization, ArXiv e-prints (2011) [1101.2259].
- [4] F. Elahi and A. Martin, Using the modified matrix element method to constrain $L_{\mu} L_{\tau}$ interactions, Phys. Rev. **D96** (2017) 015021 [1705.02563].
- [5] D0 collaboration, *A precision measurement of the mass of the top quark*, *Nature* **429** (2004) 638 [hep-ex/0406031].
- [6] CDF collaboration, *Precision measurement of the top quark mass from dilepton events at CDF II*, *Phys. Rev.* **D75** (2007) 031105 [hep-ex/0612060].
- [7] CDF collaboration, First Measurement of ZZ Production in panti-p Collisions at $\sqrt{s} = 1.96$ -TeV, Phys. Rev. Lett. **100** (2008) 201801 [0801.4806].
- [8] CDF collaboration, *Inclusive Search for Standard Model Higgs Boson Production in the WW Decay Channel using the CDF II Detector*, *Phys. Rev. Lett.* **104** (2010) 061803 [1001.4468].
- [9] D0 collaboration, *Observation of Single Top Quark Production*, *Phys. Rev. Lett.* **103** (2009) 092001 [0903.0850].
- [10] CDF collaboration, First Observation of Electroweak Single Top Quark Production, Phys. Rev. Lett. **103** (2009) 092002 [0903.0885].
- [11] CMS collaboration, Observation of a new boson at a mass of 125 GeV with the CMS experiment at the LHC, Phys. Lett. **B716** (2012) 30 [1207.7235].
- [12] CMS collaboration, Measurement of the properties of a Higgs boson in the four-lepton final state, Phys. Rev. **D89** (2014) 092007 [1312.5353].
- [13] ATLAS collaboration, Measurements of Higgs boson production and couplings in the four-lepton channel in pp collisions at center-of-mass energies of 7 and 8 TeV with the ATLAS detector, Phys. Rev. **D91** (2015) 012006 [1408.5191].

- [14] CMS collaboration, Measurement of spin correlations in $t\bar{t}$ production using the matrix element method in the muon+jets final state in pp collisions at $\sqrt{s} = 8$ TeV, Phys. Lett. B758 (2016) 321 [1511.06170].
- [15] CMS collaboration, Search for a Standard Model Higgs Boson Produced in Association with a Top-Quark Pair and Decaying to Bottom Quarks Using a Matrix Element Method, Eur. Phys. J. C75 (2015) 251 [1502.02485].
- [16] ATLAS collaboration, Search for the Standard Model Higgs boson produced in association with top quarks and decaying into $b\bar{b}$ in pp collisions at $\sqrt{s} = 8$ TeV with the ATLAS detector, Eur. Phys. J. C75 (2015) 349 [1503.05066].
- [17] ATLAS collaboration, Evidence for single top-quark production in the s-channel in proton-proton collisions at \sqrt{s} =8 TeV with the ATLAS detector using the Matrix Element Method, Phys. Lett. **B756** (2016) 228 [1511.05980].
- [18] M. Bayes and M. Price, An essay towards solving a problem in the doctrine of chances. by the late rev. mr. bayes, f. r. s. communicated by mr. price, in a letter to john canton, a. m. f. r. s., Philosophical Transactions 53 (1763) 370 [http://rstl.royalsocietypublishing.org/content/53/370.full.pdf+html].
- [19] J. Neyman and E.S. Pearson, On the problem of the most efficient tests of statistical hypotheses, Philosophical Transactions of the Royal Society of London A: Mathematical, Physical and Engineering Sciences 231 (1933) 289

 [http://rsta.royalsocietypublishing.org/content/231/694-706/289.full.pdf].
- [20] P. Chang, S. Gleyzer, M. Neubauer and D. Zhong, "Sustainable matrix element method through deep learning." https://doi.org/10.5281/zenodo.4008241, Sept., 2017. 10.5281/zenodo.4008241.
- [21] HEP Software Foundation collaboration, *Machine Learning in High Energy Physics Community White Paper*, *J. Phys. Conf. Ser.* **1085** (2018) 022008 [1807.02876].
- [22] M. Feickert, "MadGraph5_aMC-NLO python 3 docker image." https://github.com/scailfin/MadGraph5_aMC-NLO.
- [23] F. Bury and C. Delaere, *Matrix Element Regression with Deep Neural Networks breaking the CPU barrier*, 2008.10949.
- [24] M. Katare, "Deepmem: Deep learning implementations for sustainable matrix element method calculations." https://github.com/mihirkatare/DeepMEM.
- [25] S. Brochet, C. Delaere, B. François, V. Lemaître, A. Mertens, A. Saggio et al., MoMEMta, a modular toolkit for the Matrix Element Method at the LHC, Eur. Phys. J. C 79 (2019) 126 [1805.08555].