Whole Page Unbiased Learning to Rank

Haitao Mao haitaoma@msu.edu Michigan State University United States

Jiliang Tang tangjili@msu.edu Michigan State University United States Lixin Zou zoulixin15@gmail.com Baidu Inc. China

Xiaokai Chu xiaokaichu@gmail.com Baidu Inc. China

> Dawei Yin yindawei@acm.org Baidu Inc. China

Yujia Zheng yujiazh@cmu.edu Carnegie Mellon University United States

Jiashu Zhao jzhao@wlu.ca Wilfrid Laurier University China

ABSTRACT

The page presentation biases in the information retrieval system, especially on the click behavior, is a well-known challenge that hinders improving ranking models' performance with implicit user feedback. Unbiased Learning to Rank (ULTR) algorithms are then proposed to learn an unbiased ranking model with biased click data. However, most existing algorithms are specifically designed to mitigate position-related bias, e.g., trust bias, without considering biases induced by other features in search result page presentation(SERP). For example, the multimedia type may generate attractive bias. Unfortunately, those biases widely exist in industrial systems and may lead to an unsatisfactory search experience. Therefore, we introduce a new problem, i.e., whole-page Unbiased Learning to Rank(WP-ULTR), aiming to handle biases induced by whole-page SERP features simultaneously. It presents tremendous challenges. For example, a suitable user behavior model (user behavior hypothesis) can be hard to find; and complex biases cannot be handled by existing algorithms. To address the above challenges, we propose a Bias Agnostic whole-page unbiased Learning to rank algorithm, BAL, to automatically discover and mitigate the biases from multiple SERP features with no specific design. Experimental results on a real-world dataset verify the effectiveness of the BAL.

CCS CONCEPTS

• Information systems → Social networks; Learning to rank.

KEYWORDS

Information Retrieval, Unbiased Learning to Rank, Deep Learning

Woodstock '18, June 03-05, 2018, Woodstock, NY

© 2018 Association for Computing Machinery.

ACM ISBN 978-1-4503-XXXX-X/18/06...\$15.00

https://doi.org/10.1145/1122445.1122456

ACM Reference Format:

Haitao Mao, Lixin Zou, Yujia Zheng, Jiliang Tang, Xiaokai Chu, Jiashu Zhao, and Dawei Yin. 2018. Whole Page Unbiased Learning to Rank. In *Woodstock* '18: ACM Symposium on Neural Gaze Detection, June 03–05, 2018, Woodstock, NY. ACM, New York, NY, USA, 10 pages. https://doi.org/10.1145/1122445. 1122456

1 INTRODUCTION

A key component in modern information retrieval systems is the ranking model that aims to provide highly relevant documents given the particular user query. It is of great practical value in multiple scenarios, e.g., e-commerce and the web search engine. Ideally, the ranking model should be learned with experts' annotated relevance labels, which, unfortunately, is both expensive and labour-intensive. A more affordable alternative is to utilize the implicit biased user feedback, i.e., click, as training labels, which are easy to collect and more suitable to meet the large data requirement in deep learning. However, the click is affected by biases induced by search result presentation features (SERP) from the whole page, such as trust bias [1] induced by position, attractive bias [43] induced by abstract, and vertical bias [8, 24, 26] induced by multimedia types. To mitigate biases in implicit user feedback, Unbiased Learning to Rank (ULTR) [22, 38, 39] algorithms have been introduced. Generally, most existing ULTR algorithms often consist of two procedures: (1) User behavior model design (i.e., the user behavior assumption [10, 27, 31]) aims to model user click behavior with SERP features and relevance score, such as the trust position-based model [1], and the mobile user behavior model [27]. Unfortunately, these user behavior models have been proposed with predefined assumptions from human knowledge, which are designed for position-related bias and inapplicable to biases from more complex SERP features. (2) Unbiased learning focuses on mitigating biases and learning toward an unbiased ranking model under the defined user behavior model, e.g., the IPW [32] method. However, existing ULTR algorithms only consider position-related biases. Such position-based Unbiased Learning to Rank (PB-ULTR) is insufficient for the modern search engine that often presents more biases on multiple SERP features. Consequently, unsatisfactory results have been observed on the real-world dataset [48], where

Permission to make digital or hard copies of all or part of this work for personal or classroom use is granted without fee provided that copies are not made or distributed for profit or commercial advantage and that copies bear this notice and the full citation on the first page. Copyrights for components of this work owned by others than ACM must be honored. Abstracting with credit is permitted. To copy otherwise, or republish, to post on servers or to redistribute to lists, requires prior specific permission and/or a fee. Request permissions from permissions@acm.org.

PB-ULTR solutions, including IPW [22], PairD [17], and REM [39], perform no better than that trained on biased click data directly.

The challenges mentioned above motivate us to introduce a new research problem in this work, i.e., whole-page Unbiased Learning to Rank (WP-ULTR). It aims to simultaneously mitigate all the biases introduced by the features on the whole search page presentation, such as position, SERP height, and multi-media type. It is a non-trivial problem. Tremendous challenges exist in user behavior model design and unbiased learning. For the user behavior model design step, the heuristic user behavior hypothesis in PB-ULTR is not applicable for the following reasons: (1) Existing user behavior hypotheses have been designed specifically for the position, which cannot be directly extended to other SERP features. (2) Designing the user behavior model under the effects of multiple SERP features is non-trivial. For example, the web with video usually has a larger height, often leading to more clicks. However, such bias has not been touched by existing literature. (3) An universal user behavior hypothesis, e.g., the examination hypothesis [31], might not exist in the WP-ULTR. Different scenarios may have distinct SERP features, and each scenario typically requires a specific user behavior model. For example, a vertical search engine like Linkedin can have a substantially different whole-page presentation from a general search engine like Google. Therefore, it is desired to design an algorithm that can automatically identify the complicated relationships in the user behavior model instead of heuristic designs. For the unbiased learning step, the major challenge attributes to the complexity of the user behavior model. Existing unbiased learning algorithms have usually been designed for the specific and simple user behavior model on the position. However, biases of WP-ULTR are much more complicated and beyond the scope of existing PB-ULTR algorithms. For example, existing algorithms do not consider the bias caused by confounders (i.e., a variable that causes spurious association between two target variables by influencing both of them) between click and the SERP features. In our WP-ULTR scenario, the relevance between query and document can be the confounder that introduces spurious association between the click and SERP features (e.g., SERP height, ranking position) by influencing both of them. Correspondingly, ignoring such bias may lead to inaccurate bias estimation and unsatisfying performance. Therefore, we need to design a more general unbiased learning algorithm suitable for general user behavior models.

In this work, we propose BAL, a Bias Agnostic whole page unbiased Learning to rank algorithm. It can automatically discover and mitigate biases induced by whole-page SERP features. For the user behavior model design step, we replace the heuristic design with the causal discovery algorithm. It can automatically design the user behavior model by discovering the causal relationship among click, true relevance, and whole-page SERP features with a certain guarantee. Therefore, it avoids the difficulties to design the user behavior model with heuristic hypotheses which could be both inaccurate and labor-intensive. For the unbiased learning step, we propose a more general unbiased learning algorithm that is flexible to numerous scenarios. We first propose an Importance Reweighting [25] based algorithm to remove the confounding bias. Then we further mitigate the bias induced by SERP features by blocking the gradient related to SERP features and only learning the effect from the relevance score to click directly. The advantages

over the existing algorithms are two-fold. First, it can mitigate the relevance score's confounding bias on click and SERP features, i.e., the inaccurate bias estimation. Second, it can be easily extended to mitigate biases from multiple SERP features rather than only position. Remarkably, though the BAL does not rely on any predefined click behavior hypothesis, BAL is still explainable since it generates the causal graph to indicate how the click is biased on SERP features. In summary, the main contributions of our work are as follows:

- We introduce a novel problem whole-page Unbiased Learning to Rank (WP-ULTR) that considers biases induced by SERP features other than position.
- We propose a bias-agnostic whole-page ULTR algorithm BAL that can discover the user behavior model automatically and mitigate biases from multiple SERP features simultaneously.
- Extensive experiments on a large-scale real-world dataset indicate the effectiveness of our algorithm.

2 PRELIMINARY

This section describes the user behavior model and the problem of whole-page unbiased learning to rank.

2.1 User Behavior Model

Problem definition. The user behavior model aims to formally model how user feedback is affected by SERP features and the relevance between the query and its corresponding document. It provides the potential to mitigate the negative bias induced by SERP features while preserving the query-document relevance. Suppose that we have a collection of queries Q, where each query $q \in Q$ is relevant to a number of documents $\mathcal{D}_{\mathbf{q}} = \{\mathbf{d}_i\}_{i=1}^N$ retrieved from all indexed documents \mathcal{D} . The relevance between the query and the corresponding document is usually determined by a ranking model $\hat{\mathbf{r}} = f(\mathbf{q}, \mathbf{d}; \Theta)$, where Θ is the model parameters. There are also whole-page SERP features $\mathbf{x} = {\mathbf{x}_1, \cdots, \mathbf{x}_n}$ related to the document d, e.g., visual appearances, multi-media types, and positions. In the following, we introduce how to utilize the causal graph to describe the user behavior model. The advantages of adopting the causal graph are as follows: (1) The causal graph provides a natural way to denote the complex relationships among click, relevance score, and SERP features; and (2) Causal discovery techniques, instead of the traditional heuristically designed user behavior model, can be employed to discover the causal graph automatically.

Causal graph. The causal graph $\mathcal{G} = (\mathbf{V}, \mathbf{E})$ is utilized to describe the user behavior model. \mathbf{V} is a set of nodes where each node corresponds to a variable. In WP-ULTR, variables include those corresponding to SERP features $x = \{x_1, x_2, \dots, x_n\}$, user click *c*, and the query-document relevance score \hat{r} generated by the ranking model. \mathbf{E} is a set of directed edges where each edge denotes the causal relationship between cause (starting node) and effect (ending node). **Confounding bias** is a general bias due to a systematic distortion, often overlooked without a causal view. It means that two variables are dependent on a hidden variable, i.e., a confounding variable. The bias then appears as a spurious correlation between those two variables. Not surprisingly, there exists confounding bias in WP-ULTR. An example is illustrated in Fig. 2(a)(1). The click *c* and Whole Page Unbiased Learning to Rank

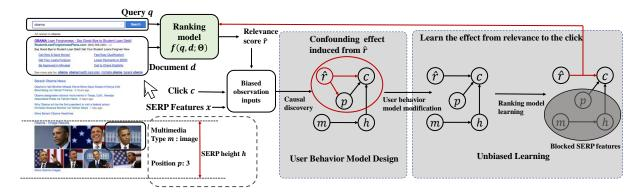


Figure 1: An overall procedure illustration of the BAL algorithm. The biased observation inputs include the query-document relevance score \hat{r} , the click c, and SERP features x. BAL is then applied in two steps: (1) User behavior model design step learns a causal graph with causal discovery; (2) Unbiased learning steps then mitigate biases found in the causal graph towards an unbiased ranking model.

the position *p* are both dependent on the relevance score \hat{r} . Without explicitly considering these hidden causal relations, the spurious correlation between position and click could greatly bias ranking models. Unfortunately, most of the current developments have not considered this confounding bias. To mitigate such confounding bias, we block the backdoor path from relevance score \hat{r} to the position as shown in Fig. 2(a)(2). Details can be found in Section 3.

2.2 Whole-Page Unbiased Learning to Rank

Learning to Rank. The task of a ranking model $\hat{\mathbf{r}} = f(\mathbf{q}, \mathbf{d}; \Theta)$ is to rank the document with more relevance to the top of the ranking list. With the estimated relevance score $\hat{\mathbf{r}}$, a ranking list $\pi_{\mathbf{f},\mathbf{q}}$ is generated by descendingly sorting documents $\mathcal{D}_{\mathbf{q}}$ according to $\hat{\mathbf{r}}$. Therefore, the goal of learning a rank model is to maximize the order-consistent evaluation metric i.e. ϑ (e.g., DCG [19], PNR [49], and ERR [6]) as

$$\mathbf{f}^* = \max_{\mathbf{f}} \mathbb{E}_{\mathbf{q} \in \mathbf{Q}} \vartheta(\mathcal{Y}_{\mathbf{q}}, \pi_{\mathbf{f}, \mathbf{q}}). \tag{1}$$

where $\mathcal{Y}_{\mathbf{q}} = \{\mathbf{y}_{\mathbf{d}}\}_{\mathbf{d}\in\mathcal{D}_{\mathbf{q}}}$ is a set of annotated relevance labels y_d corresponding to \mathbf{q}, \mathbf{d} . Usually, $\mathbf{y}_{\mathbf{d}}$ is the graded relevance in 0-4 ratings, which indicates the relevance of document \mathbf{d}_i as {**bad**, **fair**, **good**, **excellent**, **perfect**}, respectively. To learn the scoring function \mathbf{f} , a loss function is to approximate $\mathbf{y}_{\mathbf{d}}$ with $\mathbf{f}(\mathbf{q}, \mathbf{d})$ as

$$\ell(\mathbf{f}_{ideal}) = \mathbb{E}_{\mathbf{q} \in Q} \left[\sum_{\mathbf{d} \in \mathcal{D}_{\mathbf{q}}} \Delta(\mathbf{f}(\mathbf{q}, \mathbf{d}), \mathbf{y}_{\mathbf{d}}) \right],$$
(2)

where Δ is a function that computes the individual loss for each document. However, the above loss is impractical since the annotated relevance labels acquired from expert judgment are expensive.

Whole-Page Unbiased Learning to Rank. Unbiased Learning to Rank is proposed as an alternative and intuitive approach to utilize the user's implicit feedback as the training signal, which is much easier to obtain. For example, by replacing the relevance label y_d with click label c_d in Eq. 2, a naive empirical ranking loss is derived

as follows

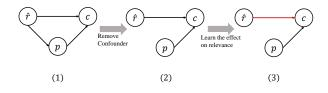
$$\ell_{naive}(\mathbf{f}) = \frac{1}{|Q_o|} \sum_{\mathbf{q} \in Q_o} \left[\sum_{\mathbf{d} \in \mathcal{D}_{\mathbf{q}}} \Delta\left(\mathbf{f}(\mathbf{q}, \mathbf{d}), \mathbf{c}_{\mathbf{d}}\right) \right], \tag{3}$$

where Q_o is the training query set. \mathbf{c}_d , indicating whether the document \mathbf{d} in the ranked list is clicked, is utilized as the training signal. However, the above loss function is biased on the whole-page SERP features $\mathbf{x} = {\mathbf{x}_1, \mathbf{x}_2, \dots, \mathbf{x}_n}$ as described in the user behavior model. To address this issue, we propose whole-page Unbiased Learning to rank (WP-ULTR). It aims to find the suitable loss function to remove the effect of data bias induced by multiple SERP features $\mathbf{x} = {\mathbf{x}_1, \mathbf{x}_2, \dots, \mathbf{x}_n}$. Remarkably, \mathbf{x} can be with arbitrary data types, e.g., categorical, continuous, and ordinal features.

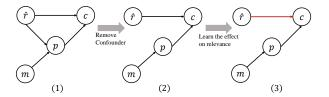
3 BIAS AGNOSTIC LEARNING ALGORITHM

In this section, we first provide an overview of our BAL algorithm shown in Figure 1. It consists of two major steps: the user behavior model design step and the unbiased learning step. The former step is to find the complicated relationship among click **c**, relevance score $\hat{\mathbf{r}}$, and SERP features $\mathbf{x} = {\mathbf{x}_1, \mathbf{x}_2, \dots, \mathbf{x}_n}$ by using the logged user behavior data. Specifically, we describe the user behavior model with a causal graph generated by the causal discovery technique. In Figure 1, we present an example of the user behavior model in this step, which considers the bias effect of SERP features, including multimedia type, SERP height, and ranking position. Moreover, relevance score \hat{r} shows a typical confounding effect on p and c.

The unbiased learning step mitigates the bias effect in two substeps: user behavior model modification and ranking model learning. In the former sub-step, we mitigate the bias induced by confounding factor \hat{r} by removing the backdoor path from \hat{r} to p with sampling reweighting. In the ranking model learning sub-step, we learn an unbiased ranking model with only the effect of relevance score to click by blocking the gradient from other SERP features. We provide more details on these key components of BAL in the following subsections.



(a) The confounder case1 where \hat{r} is the only parent node for p.~p is the SERP feature related to click c



(b) The confounder case2 where both \hat{r} and other SERP feature *m* are parent nodes for *p*. *p* is the SERP feature related to the click *c*.

Figure 2: Two representative cases on how the relevance score \hat{r} reveals the confounding bias. The unbiased learning algorithm first removes the confounding bias then learns the click effect on the relevance score. \hat{r} , r, c, p, and m correspond to the relevance score, true relevance, click, position, and multimedia types, respectively.

3.1 User Behavior Model Design

In this subsection, we focus on utilising the causal discovery algorithm to automatically find the user behavior model with the biased observation data. Then we can identify biases in the user behavior model and estimate the influence score on the SERP feature for further measuring and mitigating biases in the unbiased learning steps.

SERP feature preprocessing. The WP-ULTR problem has more SERP features with multiple data types, which PB-ULTR algorithms cannot handle. In general, there are three SERP feature types: continuous, ordinal, and categorical. Since deep learning is more suitable for continuous features, we convert ordinal and categorical features into continuous features. For the ordinal feature like the ranking position **p**, we transform it into a continuous one with a Bradly-Terry model [5, 28, 40, 41] as $p_{i,j} = \frac{e^{s_i}}{e^{s_i} + e^{s_j}}$, where $p_{i,j}$ is the probability that the ranking position *i* is lower than the position *j*. *s* is the transformed continuous score, where a larger score represents a higher rank. Then we can obtain the continuous score s by maximizing the likelihood optimization objective shown below. With all the position pairs $(i, j) \in \varpi$ satisfying position *i* lower than position *j*, we maximize the log-likelihood of ϖ as $\sum_{(i,j)\in\varpi} \log p_{i,j}$. For example, the score *s* on position $\mathbf{p} = 2$ should be larger than any score with a higher position $\mathbf{p} > 2$.

For the categorical features, e.g., multimedia type, we utilize the embedding $\mathbf{E} = \{\mathbf{e}_1, \mathbf{e}_2, \cdots, \mathbf{e}_n\} \in \mathbb{R}^{n \times d}$ to transform the discrete one into the learnable continuous embedding.

Causal discovery. The fundamental challenge in WP-ULTR is that multiple SERP features are newly introduced. It adds more difficulties to heuristically designing a suitable user behavior model. To address this challenge, we adopt the causal discovery technique, which can automatically find the user behavior model with the training data. It identifies the causal relationship among the click **c**, whole-page presentation features $\mathbf{x} = {\mathbf{x}_1, \dots, \mathbf{x}_n}$, and the relevance score $\hat{\mathbf{r}}$ generated by the biased ranking model. Specifically, we apply the PC algorithm [34] with Kernel-based Conditional Independence test (KCI) [45] to discover the causal graph with mixed-type data. KCI is a kernel method to provide non-parametric tests for conditional independence, which has been verified to apply to general distributions without limitations on functional relations and data types [45]. Together with PC, we can recover the hidden

structure in the context of real-world learning-to-rank. Moreover, some prior knowledge in ULTR is predefined on the causal graph as follows: (1) relevance score \hat{r} must be the parent of click c since users only click the document when it is relevant to the query. (2) click c cannot be the parent of SERP features x since users click the document after they observe the SERP features. (3) SERP features x cannot be the parent of relevance score \hat{r} . The SERP features are designed to optimize the ranking metric, for example, DCG [19], after we estimate the relevance of all candidate documents. Therefore, the SERP features are determined by the relevance score.

The causal graph $\hat{\mathcal{G}}$ generated by the causal discovery algorithm is utilized to describe the user behavior model. It can help identify biases in user behaviors easily. Based on the aforementioned prior knowledge, there are two types of potential bias as follows: (1) Confounding bias: the relevance score \hat{r} is connected with both the SERP feature x_i and the click c. Meanwhile, the SERP feature x_i is connected with click c. Then the spurious correlation exists from x_i to c_i , which can lead to the overestimation on the relationship between x_i and c_i . (2) SERP bias: both SERP features x_i and the relevance score \hat{r} are connected with the click c. Then if we learn directly from the click with the loss in Eq. (3), the model will learn the effects from both the SERP feature x_i and the relevance score \hat{r} to click. However, the ranking model should only consider the relevance between the query and the document with no effect from the SERP feature x_i .

Influence score estimation on the SERP feature. After the causal discovery sub-step, we can identify where biases are from. However, how those biases affect the click behavior for each data instance is still unclear. To achieve this goal, it is necessary to first estimate the influence on the SERP feature. The influence score estimation on the SERP feature is defined as $p(x_i|\pi_{x_i})$, the conditional probability of the SERP feature x_i given its parent variables π_{x_i} including the relevance score and other SERP features connected in the causal graph. Intuitively speaking, the influence score estimates the sample influence on the confounding bias, i.e., the change of user behavior model whether the confounding bias is mitigated or not.

Multiple layer perceptron (MLP) is utilized as the probability estimator. It is expressive to deal with most parametric families of conditional probability distributions $P(x_i | \pi_{x_i})$.

For each SERP feature \mathbf{x}_i , we learn an MLP parameterized with $\phi_i = {\mathbf{W}_i^1, \mathbf{W}_i^2, \cdots, \mathbf{W}_i^L}$, where *L* is the number of layers in MLP. We first concatenate click \mathbf{c} , relevance score $\hat{\mathbf{r}}$, and SERP features \mathbf{x} as the input data, $\mathbf{Z} = [\mathbf{c}, \hat{\mathbf{r}}, \mathbf{x}_1, \cdots, \mathbf{x}_n] \in \mathbb{R}^d$. Then we preprocess each SERP feature \mathbf{x}_i to the corresponding masked input $Z_{\pi_{x_i}}$ by only keeping features corresponding to the parent nodes of \mathbf{x}_i while masking others. Then, we forward the masked input to the corresponding network as follows:

$$\mathbf{H}_{i} = \mathbf{W}_{i}^{L} f(\cdots f(\mathbf{W}_{i}^{2} f(\mathbf{W}_{i}^{1} \mathbf{Z}_{\phi_{i}}) \cdots)$$
(4)

where $\mathbf{H}_i \in \mathbb{R}^m$ with *m* parameters which describe the desired distribution. For example, if the desired distribution is a Gaussian distribution, then m = 2 corresponds to the mean and standard deviation, respectively.

Finally, the maximum likelihood optimization objective is as follows:

$$\max_{\phi} \mathbb{E}_{X \sim P_X} \sum_{i=1}^{|\mathcal{G}|} \log p_i \left(\mathbf{X}_i \mid \mathbf{X}_{\pi_i}; \phi_i \right)$$
(5)

Remarkably, the maximum likelihood objective may be different for different types of SERP features. In this work, we use polynomial distribution for categorical features and Gaussian distributions for continuous ones, respectively.

3.2 Unbiased learning

The goal of the unbiased learning step is to mitigate biases and learn toward an unbiased ranking model. In this work, we propose following two sub-steps to mitigate the biases, i.e., the confounding bias and SERP bias, discussed in Section 3.1: (1) Unbiased user behavior model modification sub-step aims to diminish the influence of confounding bias. It modifies the user behavior model for removing the backdoor path the relevance score to the SERP features with importance reweighting. (2) Ranking model learning sub-step aims to mitigate the SERP bias and learning towards a ranking model based on query-document relevance with no influence by SERP features. To achieve this goal, we blocks the gradients related to SERP features to avoid learning SERP features' affect on click. In the following, we first introduce the backbone model of WP-ULTR and then present the detail of the above two sub-steps.

Ranking model backbone. The large-scale language model BERT architecture[13] is utilized as the default backbone. Query, document title, and document abstract are concatenated with [SEP] separator as the input. The ranking model is first warmed up by pretraining with both Masked Language Model (MLM) loss [13], and the naive loss in Eq. (3) with no ULTR techniques. Remarkably, the pre-trained ranking model is biased on SERP features. Then, our BAL algorithm is proposed to discover and mitigate biases in the pre-trained ranking model to train toward the unbiased one.

Unbiased user behavior model modification. This subsection focuses on the confounding bias induced by the relevance score on the SERP feature and the click. As shown in Figure 2(a)(1), relevance score $\hat{\mathbf{r}}$ shows influence on both the position \mathbf{p} and click \mathbf{c} . This bias induced by the confounder $\hat{\mathbf{r}}$ results in the spurious correlation between the position \mathbf{p} and click \mathbf{c} . This spurious correlation between the position \mathbf{p} and click \mathbf{c} . This spurious correlation leads to the SERP feature's over-estimated influence on the click and relevance's under-estimated influence on the click. Ideally, the causal graph structure without confounding effect is demonstrated in Figure 2(a)(2) where relevance $\hat{\mathbf{r}}$ has no relationship with the position **p**. With this user behavior model, we can further accurately estimate the relevance's effect on the click and achieve the unbiased learning.

To remove the backdoor path from the relevance score to the SERP feature, we create a pseudo population following the unconfounded causal graph through importance reweighting [25]. Specifically, we explain two typical scenarios in Figure 2(a) and Figure 2(b). For the formal case, we identify the suitable reweighting score by making a comparison between the data distribution of the original causal graph $\hat{\mathcal{G}}$ in Figure 2(a)(1) and the expected causal graph $\hat{\mathcal{G}}$ in Figure 2(a)(2). The data distribution for the original causal graph $\hat{\mathcal{G}}$ is:

$$p_{\hat{G}}(\hat{\mathbf{r}}, \mathbf{c}, \mathbf{p}) = p(\hat{\mathbf{r}}) \cdot p(\mathbf{p}|\hat{\mathbf{r}}) \cdot p(\mathbf{c}|\mathbf{p}, \hat{\mathbf{r}}).$$
(6)

And the data distribution for the expected causal graph $\mathcal G$ is:

$$p_{\mathcal{G}}(\hat{\mathbf{r}}, \mathbf{c}, \mathbf{p}) = p(\hat{\mathbf{r}}) \cdot p(\mathbf{p}) \cdot p(\mathbf{c}|\mathbf{p}, \hat{\mathbf{r}})$$
(7)

To reweight the data distribution of $\hat{\mathcal{G}}$ towards the data distribution of \mathcal{G} , the reweighting score on the position should be $\mathbf{w}_p = \frac{p(p)}{p(p|\hat{r})} = \frac{p_{\mathcal{G}}(\hat{r},c,p)}{p_{\hat{\mathcal{G}}}(\hat{r},c,p)}$, where $p(p|\hat{r})$ is the influence score on SERP feature from Section 3.1.

The other scenario is that the SERP feature *p* is not only dependent on the click but also on other SERP features *m* as illustrated in Figure 2(b). Similarly, the reweighting score is $\mathbf{w} = \frac{p_G(\mathbf{r}, \mathbf{c}, \mathbf{p}, \mathbf{m})}{p_G(\hat{\mathbf{r}}, \mathbf{c}, \mathbf{p}, \mathbf{m})} =$

 $\frac{p(\mathbf{p}|\hat{\mathbf{r}},\mathbf{m})}{p(\mathbf{p}|\mathbf{m})}$, where $p(\mathbf{p}|\hat{\mathbf{r}},\mathbf{m})$ can be obtained from the SERP propensity score estimator easily. $p(\mathbf{p}|\mathbf{m})$ can be estimated via data permutation in batch as $p(\mathbf{p}|\mathbf{m}) = \sum_{\hat{\mathbf{r}}' \in \mathbf{R}} p(\hat{\mathbf{r}}')p(\mathbf{p}|\hat{\mathbf{r}}',\mathbf{m})$. **R** is a batch of relevance score data.

Taking the above two scenarios into consideration, we can remove the backdoor path on each SERP feature. Then, the effect of SERP features and relevance score on the click can be corrected by maximizing the reweighted maximum likelihood objective as:

$$\max_{\phi} \mathbb{E}_{X \sim P_X} \mathbf{w}_i \log p\left(\mathbf{c} \mid \mathbf{Z}_{\pi_c}, \phi_c\right) \tag{8}$$

where $\mathbf{w} = \prod_i \mathbf{w}_i$ is the total reweighting score defined as the product of the reweighting score \mathbf{w}_i on each SERP feature with confounding bias on the relevance score. $p(\mathbf{c}_i | \mathbf{Z}_{\pi_c}; \phi_c)$ can be estimated with an MLP parameterized with ϕ_c , similar to the influence estimator on the SERP feature. Then, we can get a well-learned MLP estimator on the data distribution of the unconfounded causal graph \mathcal{G} .

Ranking model learning. After mitigating the confounding bias from the relevance score, the SERP bias still exists, where the relevance score and the SERP feature can affect the click user behavior. However, the ranking model should only consider the relevance between the query and the document without SERP features. To learn a ranking model without effect from SERP features, we block the gradient related to SERP features and only learn the relationship from relevance to click, shown in Figure 2(a)(3) with a red arrow. The item-wise loss in Eq. (8) is utilized to optimize the ranking model parameters Θ . Note that the unbiased user behavior model modification sub-step utilizes the same optimization object but on a different parameter set, ϕ_c , with the goal of removing the backdoor path. Ultimately, we discover and mitigate biases from multiple SERP features and learn towards an unbiased ranking model.

4 EXPERIMENT

In this section, we design experiments to validate the effectiveness of BAL by answering the following research questions.

- **RQ1:** How does the performance of BAL the first algorithm in WP-ULTR, compare with the state-of-the-art PB-ULTR algorithms in the real-world dataset?
- RQ2: How does BAL perform on queries with different frequencies?
- **RQ3**: How do different components in BAL affect its effectiveness?
- **RQ4**: How does the user behavior model (the causal graph) change along with the ULTR procedure?

4.1 Experiment Setting

Dataset. Our experiments are conducted on the largest realworld ULTR dataset, Baidu-ULTR [48], to analyze the effectiveness of our proposed BAL algorithm. It includes 383,429,526 queries and 1,287,710,306 documents with click recorded for training. 7,008 queries and 367,262 documents with expert annotations are utilized for evaluation. The relevance annotation of each document to the specific query is judged by expert annotators in five levels, i.e., {bad, fair, good, excellent, perfect}. Baidu-ULTR is the only open-source ULTR dataset providing the whole-page SERP features, including the ranking position, the document title, the document abstract, the multimedia type of the SERP (e.g., video, image, and advertisement), the SERP height (the vertical pixels), and the maximum SERP height. The title and the abstract of the document are utilized to generate the query-document relevant score. And the click feedback is collected from the real-world Baidu search engine, rather than the synthetic data generated with the heuristic assumption in most existing ULTR datasets [6, 12, 30].

Remark. Synthetic experimental analysis on the previous PB-ULTR works [2, 18, 22, 39] cannot be utilized in the WP-ULTR scenario. The position-based click model (PBM) [7] is usually utilized to generate the synthetic click data. The PBM utilizes the examination assumption [31] as $p(c) = p(o) \cdot p(r)$, where p(c), p(o), and p(r) are the probabilities of click, observation, and relevance, respectively. However, PBM and other click models cannot be extended to the WP-ULTR scenario since the generated click data is only biased to the position while ignoring other SERP features. Moreover, we cannot examine how well the algorithm estimates the bias since we do not know what the true bias is in WP-ULTR.

Metric. The DCG (Discounted Cumulative Gain) [19] and ERR [15] (Expected Reciprocal Rank) are utilized as metrics to access the performance of the relevance model. For both metrics, we report the results at ranks of 1, 3, 5, and 10.

Baselines. We select representative ULTR algorithms as baseline methods including IPW [22], DLA [2], REM [39], and PairD [18]. Notice that all the algorithms which belong to the PB-ULTR algorithm only consider position-related biases. Moreover, a naive algorithm is utilized which trains the ranking model directly with the biased click data, as stated in Eq. 3. We adopt the same ULTR toolkit [36]

utilized in hyperparameter selection to implement baseline methods. Remarkably, the naive algorithm may not be necessary to show the worst performance. Other ULTR baseline algorithms may not also perform as expected if real-world datasets do not meet their predefined user behavior hypotheses. Notice that, all the implementation details are detailed in the Appendix A

4.2 Overall Performance Comparison (RQ1)

The experimental results of all baselines, and our proposed BAL algorithm on DCG@{1, 3, 5, 10} and ERR@{1, 3, 5, 10} are illustrated in Table 1. We can observe that our BAL algorithm shows consistently better results than all baseline algorithms across all the evaluation metrics. The maximum gains on DCG@N metrics and ERR@N metrics over the best baseline performance are 0.247 and 0.017, respectively. Remarkably, maximum gains on DCG@N and ERR@N are from N = 1, 3, respectively. It indicates that our algorithm can be more beneficial on those small-screen devices like mobile phones where users usually only browse a few documents. For the baseline methods focusing on the PB-ULTR scenarios, PairD, REM, and IPW show similar performance with the naive algorithm while the DLA shows limited performance improvement. The existing PB-ULTR algorithms are not suitable for the real-world dataset with more complicated biases. It indicates the necessity of introducing the new WP-ULTR problem. Further fine-grain experimental analysis on the effectiveness of BAL over existing PB-ULTR algorithms can be found in Section 4.4.

Discussion. There could be two key reasons why PB-ULTR algorithms show no better performance than the biased naive algorithm. First, position-based hypotheses are not sufficient in the real-world scenario since there are biases induced by other SERP features. For example, users are more likely to click on the document with the video type. Evidence from one empirical observation can further support this perspective – the training loss of PB-ULTR algorithms can vary from 100 to 0.5 between two training steps while the naive algorithm shows a more stable training procedure. This attributes to the unsuitable reweighting score on the inaccurate position hypothesis in the training procedure across different data batches. Second, position-based biases have been extensively studied thus existing PB-ULTR algorithms may have already been adopted by the existing search engines. That is why applying the same algorithm to the newly generated click data shows no additional benefit.

4.3 The Impact of Query frequency (RQ2)

In the real-world search engine, user search queries follow heavytailed distributions. We further conduct experiments to investigate how algorithms perform on queries with different frequencies. The evaluation set with expert annotations provides a frequency identifier for each query. Queries are split into 10 buckets descendingly according to the query frequency. We illustrate our performance on the queries with high and tail frequencies, which correspond to buckets 0, 1, 2, 3, 4, and buckets 5, 6, 7, 8, 9, respectively.

The experimental results are shown in Table 2. One observation is that all algorithms show much better performance on highfrequency queries than on tail-frequency queries. It indicates that learning to rank on the tail queries is still a challenging problem. Our proposed BAL algorithm can consistently perform significantly better than baseline algorithms for high-frequency queries. While

Table 1: Performance comparison of BAL algorithm, its variants, and PB-ULTR baseline algorithms on the Baidu-ULTR dataset. The best performance is highlighted in boldface.

	DCG@1	DCG@3	DCG@5	DCG@10	ERR@1	ERR@3	ERR@5	ERR@10
Naive	1.235 ± 0.029	2.743 ± 0.072	$3.889 {\pm} 0.087$	6.170 ± 0.124	0.077 ± 0.002	0.133 ± 0.003	0.156 ± 0.003	0.178 ± 0.003
IPW	1.239 ± 0.038	2.742 ± 0.076	$3.896 {\pm} 0.100$	6.194 ± 0.115	0.077 ± 0.002	$0.133 {\pm} 0.003$	$0.156 {\pm} 0.004$	$0.178 {\pm} 0.003$
REM	1.230 ± 0.042	$2.740 {\pm} 0.079$	$3.891 {\pm} 0.099$	$6.177 {\pm} 0.126$	0.077 ± 0.003	$0.132 {\pm} 0.003$	$0.156 {\pm} 0.004$	$0.178 {\pm} 0.004$
PairD	1.243 ± 0.037	$2.760 {\pm} 0.078$	$3.910 {\pm} 0.092$	6.214 ± 0.114	$0.078 {\pm} 0.002$	$0.133 {\pm} 0.003$	$0.156 {\pm} 0.003$	$0.179 {\pm} 0.003$
DLA	1.293 ± 0.015	$2.839 {\pm} 0.011$	$3.976 {\pm} 0.007$	6.236 ± 0.017	$0.081 {\pm} 0.001$	$0.137 {\pm} 0.001$	$0.160 {\pm} 0.001$	$0.181 {\pm} 0.001$
BAL	1.383±0.018	$3.086{\pm}0.078$	$4.088{\pm}0.142$	$6.410{\pm}0.117$	$0.098{\pm}0.003$	$0.153{\pm}0.004$	$0.171{\pm}0.004$	$0.192{\pm}0.003$

Table 2: Performance comparison of ULTR algorithms on queries with different frequencies in the Baidu-ULTR dataset. The best performance is highlighted in boldface.

	DCG@1		DCG@3		DCG@5		DCG@10	
	High	Tail	High	Tail	High	Tail	High	Tail
Naive	1.730 ± 0.053	$\textbf{0.875}{\pm 0.044}$	3.726 ± 0.052	2.028 ± 0.072	5.029 ± 0.093	3.060 ± 0.086	8.873±0.118	4.203±0.107
IPW	1.743 ± 0.061	$0.872 {\pm} 0.074$	3.697 ± 0.174	2.047 ± 0.101	5.020 ± 0.110	3.078 ± 0.065	8.872±0.133	4.216 ± 0.080
REM	1.734 ± 0.073	$0.863 {\pm} 0.051$	3.711±0.119	2.034 ± 0.054	5.015 ± 0.123	3.106 ± 0.079	8.869±0.136	4.320 ± 0.097
PairD	1.752 ± 0.068	$0.873 {\pm} 0.064$	3.674 ± 0.122	2.060 ± 0.084	4.938 ± 0.181	3.129 ± 0.073	8.898 ± 0.141	4.261 ± 0.127
DLA	1.883 ± 0.099	$0.864 {\pm} 0.053$	3.791 ± 0.057	$2.146{\pm}0.016$	5.054 ± 0.033	$3.332{\pm}0.019$	9.017±0.029	$4.689 {\pm} 0.013$
BAL	$2.100{\pm}0.113$	$0.861 {\pm} 0.107$	$4.525{\pm}0.083$	2.039 ± 0.113	$5.734 {\pm} 0.129$	$2.890 {\pm} 0.132$	$9.247 {\pm} 0.157$	$4.710{\pm}0.175$

the performance on the tail-frequency queries is only slightly better than baseline methods. The main reason is that the statistic significance-based causal discovery algorithm is more likely to find biases in high-frequency queries.

4.4 Effects of BAL and its components (RQ1,3,4)

In this subsection, we conduct further experiments to investigate the effectiveness of (1) the entire BAL algorithm, (2) the click model design, and (3) the unbiased learning. The experiment for the effectiveness of the unbiased learning step shows how the causal graph varies in different training steps, which also responds to RQ4.

Effectiveness of BAL algorithm . To further support the effectiveness of BAL, we conduct a fine-grained analysis to see how algorithms perform on each original position. We first identified the document at each position given by the original ranker, i.e., the ranker trained with the naive algorithm. After re-rank by the ULTR algorithms, we calculate the new document average positions at the original position. Moreover, re-rank results with ground truth relevance annotation are also included as the upper bound. The results on Baidu-ULTR are illustrated in Figure 4(a). The curve and corresponding shadow area stand for the mean value and the standard deviation, respectively. Note that, we provide the results on the top 10 documents with the original ranker for better visualization. The top documents are also the most important for the ranking system. One observation is that the curves of position-based ULTR algorithms are more distant from that of true relevance labels. This further indicates position bias may have already been alleviated in the new click data. Contrastively, the curve of our BAL is the closest one to the true relevance annotation in most cases, which further indicates the superiority of our algorithm.

Effectiveness of click model design. To verify the effectiveness of our click model design, we propose two variants of our proposed BAL without the causal discovery algorithm as follows: (1) Position Based BAL (PB-BAL) replaces the causal discovery algorithm with the predefined user behavior model frequently utilized in PB-ULTR, with only two edges, from the position and relevant score to the click. (2) Fully biased BAL (FB-BAL) recognizes that the click is biased on all SERP features. The causal graph of the FB-BAL is that the relevance score r will affect all SERP features, and all SERP features will affect the click. Experimental results are illustrated in Figure 4(b). We note that both variants show a performance drop which indicates the importance of the click model design. For the PB-BAL algorithm, its performance is only comparable with the naive algorithm. This observation further indicates that only considering position-based biases is not sufficient for the WP-ULTR problem. For the FB-BAL algorithm, it shows the worst performance across all algorithms. This observation suggests that if mitigating the bias improperly, the true relationship may be removed by mistake, leading to unsatisfied results.

Effectiveness of unbiased learning. To verify how well unbiased learning works, we examine how the user behavior model (causal graph) changes along with the training procedure. This experiment also provides a closer look at how biases are mitigated in the BAL training procedure. Results are shown in Figure 3. First, we figure out what the original causal graph and the expected graph after training are. For the original causal graph, we observe that multiple biases exist. The click is biased to both the multimedia type and the position. Remarkably, relationships also exist among SERP features. The height shows an effect on the maximum height. For the expected causal graph after training, all backdoor paths from the relevance score to SERP features are removed. Then we make

Woodstock '18, June 03-05, 2018, Woodstock, NY

Haitao Mao, Lixin Zou, Yujia Zheng, Jiliang Tang, Xiaokai Chu, Jiashu Zhao, and Dawei Yin

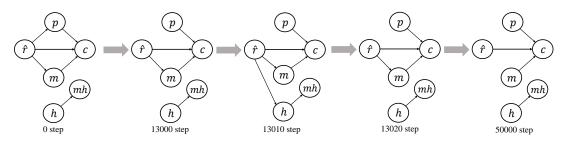
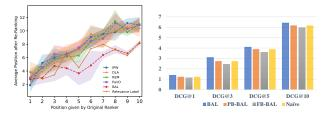


Figure 3: An illustration of how the causal graph changes during the training procedure on *Baidu-ULTR*. *r*, *c*, *p*, *m*, *h*, and *mh* correspond to relevance score, click, position, multimedia types, SERP height, and maximum SERP height, respectively.



(a) Effectiveness of BAL algorithm (b) Effectiveness of user behavior model design

Figure 4: (a) Average positions after re-ranking of documents at the top-10 original position by different ULTR methods. (b) Performance comparison on the naive algorithm, BAL and its variants without user behavior model design.

the following observations on how the causal graph varies during training as follows: (1) The backdoor path from the relevance score to the position is mitigated first. This may further indicate that the position bias has already been alleviated by the feature process. It is much easier to mitigate position bias. (2) A new edge from relevance score to height appears. (3) The above new edge disappears quickly. The main reason for this observation is that the causal discovery algorithm is conducted on only a small portion of queries. Some relationships may appear in some particular data. However, it is not a common pattern across the whole dataset. It will quickly disappear in a few training steps. We ignore other similar small fluctuations that appeared in the training procedure. (4) The backdoor path from the relevance score to the position is removed. The above experimental results verify that the unbiased learning step of our BAL can successfully mitigate biases found by the click model design.

5 RELATED WORK

Unbiased Learning to Rank. Unbiased learning to rank aims to optimize with an unbiased estimation of the loss function based on biased user feedback. Existing ULTR algorithms only focus on position-based biases without taking other biases into consideration. [38] mitigates the position bias with two key components: (1) an estimator on the predefined examination user behavior model [31] which can estimate the examination propensity score of each document by result randomization experiments. (2) an unbiased learning procedure with Inverse Propensity Weighting (IPW) [32]. [22] further proves that the learning objective with IPW is an unbiased estimate of the true relevance loss function based on the exam hypothesis. [39] improves the estimator with the regression-based EM algorithm with no requirement for the results permutation. [17] improves the unbiased learning procedure from a pointwise view to a pairwise view, which focuses more on the relative order of documents rather than the absolute relevant score of documents. Furthermore, [3] indicates that those two components are actually a dual problem and can be learned jointly. Despite the position bias, other position-based biases have also been taken into consideration. [1] takes the position-dependent trust bias [20] into consideration which is more robust to noise. However, those position-based algorithms cannot be successfully utilized in the real-world WP-ULTR scenario with biases induced by multiple SERP features.

User behavior model. The user behavior models [20, 21, 23, 31, 37, 43] are proposed to analyze how click is biased on the user SERP features. [31] finds the examination model where the model with a higher position is more likely to be examine. Then both position and examination will lead to the final click. [43] shows that the more attractive results are more likely to receive clicks. The most frequently utilized one is the [21] which proposes that the user shows more attention to the document with a higher position. In the existing ULTR and click model techniques, only position-related user behavior models are utilized for further study.

Click Model. Instead of the end-to-end training in ULTR, click models [7, 11, 14, 42] mitigate the bias with the following two steps: (1) extract the true relevance feedback from the click data (2) use the new signal to train an unbiased ranking model. [11] is a cascade model designed with position bias. It assumes that users are more likely to click document in a higher position since users will read the result page from top to down. User behavior model [7] incorporates the examination bias based on the position and last click.

Remark. Click model is different from the user behavior model. The user behavior model is a probabilistic graph describing the existing biases in the search engine. By contrast, the click model and ULTR algorithms are specific techniques to utilize the assumptions in the user behavior model to learn an unbiased ranker.

Causal discovery. Causal discovery aims to learn the causal relationship among variables from purely observational data. It serves as one of the key tools for scientific discovery in various fields, such as Biology [46]. One major class of methods, namely constraintbased methods, leverage conditional independence tests to estimate the causal graph (e.g., PC [34] and FCI [35]). Another popular category is score-based methods, of which the GES [9] is a representative one. Besides, much attention has been drawn to weakening the assumptions and extending the applicability, for instance, relaxing functional or distributional constraints [16, 33, 44, 47], focusing on mixed data types [4], or improving the scalability [29].

In our setting, we are required to deal with complex real-world data, suggesting that our method should be able to deal with general distributions with arbitrary functional relations and data types. By utilizing nonparametric tests, such as Kernel Conditional Independence test (KCI) [45], constraint-based methods (e.g., PC) can be applied in the general setting. Thus, we adopt PC with KCI for the procedure of structure learning.

6 CONCLUSION & FUTURE WORK

Learning to rank with expert annotation data can be expensive and labor-intensive. One solution is to design a suitable user behavior model and learn an unbiased ranking system from implicit user feedback. The majority of existing user behavior models only consider the position-based bias. However, multiple SERP features can introduce biases in addition to the position. In this paper, we propose a new problem, i.e., Whole-page Unbiased learning to Rank (WP-ULTR). It takes biases induced by all SERP features into consideration. In particlar, we propose the BAL algorithm to automatically find and mitigate biases instead of the heuristic design. Extensive experiments on a large-scale real-world dataset indicate the effectiveness of BAL.

One future direction is to extend our WP-ULTR to more user behaviors. As previous works only consider the click user behavior while other user behaviors, (e.g., SERP time, SERP count, and slip-off count), are ignored. We may be able to include more user behaviors to find more complex user behavior models and mitigate the realworld biases.

REFERENCES

- Aman Agarwal, Xuanhui Wang, Cheng Li, Michael Bendersky, and Marc Najork. 2019. Addressing trust bias for unbiased learning-to-rank. In *The World Wide Web Conference*. 4–14.
- [2] Qingyao Ai, Keping Bi, Cheng Luo, Jiafeng Guo, and W. Bruce Croft. 2018. Unbiased Learning to Rank with Unbiased Propensity Estimation. In *The 41st International ACM SIGIR Conference on Research & Development in Information Retrieval* (Ann Arbor, MI, USA) (SIGIR '18). ACM, New York, NY, USA, 385–394. https://doi.org/10.1145/3209978.3209986
- [3] Qingyao Ai, Jiaxin Mao, Yiqun Liu, and W. Bruce Croft. 2018. Unbiased Learning to Rank: Theory and Practice. In Proceedings of the 27th ACM International Conference on Information and Knowledge Management (Torino, Italy) (CIKM '18). ACM, New York, NY, USA, 2305–2306. https://doi.org/10.1145/3269206.3274274
- [4] Bryan Andrews, Joseph Ramsey, and Gregory F. Cooper. 2019. Learning Highdimensional Directed Acyclic Graphs with Mixed Data-types. Proceedings of machine learning research 104 (2019), 4–21.
- [5] Ralph Allan Bradley and Milton E. Terry. 1952. RANK ANALYSIS OF INCOM-PLETE BLOCK DESIGNS. Biometrika (1952).
- [6] Olivier Chapelle and Yi Chang. 2011. Yahoo! learning to rank challenge overview. In Proceedings of the learning to rank challenge. PMLR, 1–24.
- [7] Olivier Chapelle and Ya Zhang. 2009. A dynamic bayesian network click model for web search ranking. In WWW '09.
- [8] Danqi Chen, Weizhu Chen, Haixun Wang, Zheng Chen, and Qiang Yang. 2012. Beyond ten blue links: enabling user click modeling in federated web search. In WSDM '12.
- [9] David Maxwell Chickering. 2002. Optimal structure identification with greedy search. Journal of machine learning research 3, Nov (2002), 507–554.
- [10] Aleksandr Chuklin, Pavel Serdyukov, and M. de Rijke. 2013. Click model-based information retrieval metrics. Proceedings of the 36th international ACM SIGIR conference on Research and development in information retrieval (2013).
- [11] Nick Craswell, Onno Zoeter, Michael J. Taylor, and Bill Ramsey. 2008. An experimental comparison of click position-bias models. In WSDM '08.
- [12] Domenico Dato, Claudio Lucchese, Franco Maria Nardini, Salvatore Orlando, Raffaele Perego, Nicola Tonellotto, and Rossano Venturini. 2016. Fast ranking with additive ensembles of oblivious and non-oblivious regression trees. ACM Transactions on Information Systems (TOIS) 35, 2 (2016), 1–31.

- [13] Jacob Devlin, Ming-Wei Chang, Kenton Lee, and Kristina Toutanova. 2018. Bert: Pre-training of deep bidirectional transformers for language understanding. arXiv preprint arXiv:1810.04805 (2018).
- [14] Georges Dupret and Benjamin Piwowarski. 2008. A user browsing model to predict search engine click data from past observations.. In SIGIR '08.
- [15] Elham Ghanbari and Azadeh Shakery. 2019. ERR. Rank: An algorithm based on learning to rank for direct optimization of Expected Reciprocal Rank. *Applied Intelligence* 49, 3 (2019), 1185–1199.
- [16] Patrik Hoyer, Dominik Janzing, Joris M Mooij, Jonas Peters, and Bernhard Schölkopf. 2008. Nonlinear causal discovery with additive noise models. Advances in neural information processing systems 21 (2008).
- [17] Ziniu Hu, Yang Wang, Qu Peng, and Hang Li. 2019. Unbiased LambdaMART: An Unbiased Pairwise Learning-to-Rank Algorithm. *The World Wide Web Conference* (2019).
- [18] Ziniu Hu, Yang Wang, Qu Peng, and Hang Li. 2019. Unbiased LambdaMART: An Unbiased Pairwise Learning-to-Rank Algorithm. In *The World Wide Web Conference, WWW 2019, San Francisco, CA, USA, May 13-17, 2019.* ACM, 2830– 2836.
- [19] K. Järvelin and Jaana Kekäläinen. 2017. IR evaluation methods for retrieving highly relevant documents. In SIGIR'17.
- [20] Thorsten Joachims, Laura A. Granka, Bing Pan, Helene Hembrooke, and Geri Gay. 2017. Accurately Interpreting Clickthrough Data as Implicit Feedback. ACM SIGIR Forum 51 (2017), 4 – 11.
- [21] Thorsten Joachims, Laura A. Granka, Bing Pan, Helene Hembrooke, Filip Radlinski, and Geri Gay. 2007. Evaluating the accuracy of implicit feedback from clicks and query reformulations in Web search. ACM Trans. Inf. Syst. 25 (2007), 7.
- [22] Thorsten Joachims, Adith Swaminathan, and Tobias Schnabel. 2017. Unbiased learning-to-rank with biased feedback. In Proceedings of the Tenth ACM International Conference on Web Search and Data Mining. 781–789.
- [23] Mark T. Keane and Maeve O'Brien. 2006. Modeling Result-List Searching in the World Wide Web: The Role of Relevance Topologies and Trust Bias.
- [24] Dmitry Lagun and Eugene Agichtein. 2014. Effects of task and domain on searcher attention. Proceedings of the 37th international ACM SIGIR conference on Research & development in information retrieval (2014).
- [25] Tongliang Liu and Dacheng Tao. 2015. Classification with noisy labels by importance reweighting. IEEE Transactions on pattern analysis and machine intelligence 38, 3 (2015), 447-461.
- [26] Zeyang Liu, Yiqun Liu, Ke Zhou, Min Zhang, and Shaoping Ma. 2015. Influence of Vertical Result in Web Search Examination. Proceedings of the 38th International ACM SIGIR Conference on Research and Development in Information Retrieval (2015).
- [27] Jiaxin Mao, Cheng Luo, Min Zhang, and Shaoping Ma. 2018. Constructing Click Models for Mobile Search. The 41st International ACM SIGIR Conference on Research & Development in Information Retrieval (2018).
- [28] John Marden. 1996. Analyzing and Modeling Rank Data.
- [29] Ignavier Ng, Yujia Zheng, Jiji Zhang, and Kun Zhang. 2021. Reliable Causal Discovery with Improved Exact Search and Weaker Assumptions. Advances in Neural Information Processing Systems 34 (2021), 20308–20320.
- [30] Tao Qin, Tie-Yan Liu, Jun Xu, and Hang Li. 2010. LETOR: A benchmark collection for research on learning to rank for information retrieval. *Information Retrieval* 13, 4 (2010), 346–374.
- [31] Matthew Richardson, Ewa Dominowska, and Robert J. Ragno. 2007. Predicting clicks: estimating the click-through rate for new ads. In WWW '07.
- [32] Paul R. Rosenbaum and Donald B. Rubin. 1983. The central role of the propensity score in observational studies for causal effects. *Biometrika* 70 (1983), 41–55.
- [33] Shohei Shimizu, Patrik O Hoyer, Aapo Hyvärinen, Antti Kerminen, and Michael Jordan. 2006. A linear non-Gaussian acyclic model for causal discovery. *Journal* of Machine Learning Research 7, 10 (2006).
- [34] Peter Spirtes, Clark N Glymour, Richard Scheines, and David Heckerman. 2000. Causation, prediction, and search. MIT press.
- [35] Peter L Spirtes, Christopher Meek, and Thomas S Richardson. 2013. Causal inference in the presence of latent variables and selection bias. arXiv preprint arXiv:1302.4983 (2013).
- [36] Anh Tran, Tao Yang, and Qingyao Ai. 2021. ULTRA: An Unbiased Learning To Rank Algorithm Toolbox. In Proceedings of the 30th ACM International Conference on Information & Knowledge Management. 4613–4622.
- [37] Chao Ching Wang, Yiqun Liu, Min Zhang, Shaoping Ma, Meihong Zheng, Jing Qian, and Kuo Zhang. 2013. Incorporating vertical results into search click models. Proceedings of the 36th international ACM SIGIR conference on Research and development in information retrieval (2013).
- [38] Xuanhui Wang, Michael Bendersky, Donald Metzler, and Marc Najork. 2016. Learning to rank with selection bias in personal search. In Proceedings of the 39th International ACM SIGIR conference on Research and Development in Information Retrieval. 115–124.
- [39] Xuanhui Wang, Nadav Golbandi, Michael Bendersky, Donald Metzler, and Marc Najork. 2018. Position bias estimation for unbiased learning to rank in personal search. In Proceedings of the Eleventh ACM International Conference on Web Search and Data Mining. 610–618.

Woodstock '18, June 03-05, 2018, Woodstock, NY

- [40] Fangzhao Wu, Jun Xu, Hang Li, and Xin Jiang. 2014. Ranking Optimization with Constraints. Proceedings of the 23rd ACM International Conference on Conference on Information and Knowledge Management (2014).
- [41] Yongkai Wu, Lu Zhang, and Xintao Wu. 2018. On Discrimination Discovery and Removal in Ranked Data using Causal Graph. Proceedings of the 24th ACM SIGKDD International Conference on Knowledge Discovery & Data Mining (2018).
- [42] Wanhong Xu, Eren Manavoglu, and Erick Cantú-Paz. 2010. Temporal click model for sponsored search. Proceedings of the 33rd international ACM SIGIR conference on Research and development in information retrieval (2010).
- [43] Yisong Yue, Rajan Patel, and Hein Roehrig. 2010. Beyond position bias: examining result attractiveness as a source of presentation bias in clickthrough data. In WWW '10.
- [44] Kun Zhang and Aapo Hyvarinen. 2012. On the identifiability of the post-nonlinear causal model. arXiv preprint arXiv:1205.2599 (2012).
- [45] Kun Zhang, Jonas Peters, Dominik Janzing, and Bernhard Schölkopf. 2012. Kernelbased conditional independence test and application in causal discovery. arXiv preprint arXiv:1202.3775 (2012).
- [46] Xiujun Zhang, Xing-Ming Zhao, Kun He, Le Lu, Yongwei Cao, Jingdong Liu, Jin-Kao Hao, Zhi-Ping Liu, and Luonan Chen. 2012. Inferring gene regulatory networks from gene expression data by path consistency algorithm based on conditional mutual information. *Bioinformatics* 28, 1 (2012), 98–104.
- [47] Yujia Zheng, Ignavier Ng, and Kun Zhang. 2022. On the Identifiability of Nonlinear ICA: Sparsity and Beyond. Advances in neural information processing systems (2022).
- [48] Lixin Zou, Haitao Mao, Xiaokai Chu, Jiliang Tang, Wenwen Ye, Shuaiqiang Wang, and Dawei Yin. 2022. A Large Scale Search Dataset for Unbiased Learning to Rank.
- [49] Lixin Zou, Shengqiang Zhang, Hengyi Cai, Dehong Ma, Suqi Cheng, Shuaiqiang Wang, Daiting Shi, Zhicong Cheng, and Dawei Yin. 2021. Pre-trained language model based ranking in Baidu search. In Proceedings of the 27th ACM SIGKDD Conference on Knowledge Discovery & Data Mining. 4014–4022.

A EXPERIMENTAL IMPLEMENTATION DETAILS

In our experiments, the following ranking model is utilized for approximating the scoring function $f(\mathbf{q}, \mathbf{d})$. The ranking model employs the same architecture as BERT. It has 12 layers. Each layer has 768 dimensions with 12 heads. The model is pre-trained both the MLM loss [13] and the naive loss in Eq. (3). The pretrained model we utilized is provided by [48]. It can be found in the link: https://github.com/ChuXiaokai/baidu ultr dataset. An MLP decoder is built upon on the [CLS] embedding. The hidden layer dimensions of the 4-laver MLP decoders are 512-256-128. The hyperparameters for training the ULTR algorithms are selected settings from ULTR toolkit¹ [36]. The library causal-learning² is utilized for the click model design. Each experiment result is obtained by 5 repeat runs with different random seeds. The Adam optimizer is utilized for training. The best performance are selected based on the highest performance on DCG@10. All the models are trained on the machine with 80G Memory, 4 NVIDIA A100 GPUs, and 128T Disk. Notice that, the Baidu-ULTR dataset still suffers from some drawbacks. We can not utilize the pre-training model trained on other data sources since the raw text feature is after desensitization. The MLP model we utilized for SERP estimator has 2 hidden layer, and each dimension is 10.

¹https://github.com/ULTR-Community/ULTRA_pytorch ²https://github.com/cmu-phil/causal-learn