arXiv:2208.01376v1 [cs.CL] 2 Aug 2022

Active entailment encoding for explanation tree construction using parsimonious generation of hard negatives

Alex Bogatu $^{*\circ \dagger}$, Zili Zhou $^{*\circ \dagger}$, Dónal Landers † , André Freitas $^{\circ \dagger \ \ddagger}$

[°] Department of Computer Science, The University of Manchester [†]digital Experimental Cancer Medicine Team Cancer Biomarker Centre, CRUK Manchester Institute [‡] Idiap Research Institute, Switzerland

Abstract

Entailment trees have been proposed to simulate the human reasoning process of explanation generation in the context of open-domain textual question answering. However, in practice, manually constructing these explanation trees proves a laborious process that requires active human involvement. Given the complexity of capturing the line of reasoning from question to the answer or from claim to premises, the issue arises of how to assist the user in efficiently constructing multi-level entailment trees given a large set of available facts. In this paper, we frame the construction of entailment trees as a sequence of active premise selection steps, i.e., for each intermediate node in an explanation tree, the expert needs to annotate positive and negative examples of premise facts from a large candidate list. We then iteratively fine-tune pre-trained Transformer models with the resulting positive and tightly controlled negative samples and aim to balance the encoding of semantic relationships and explanatory entailment relationships. Experimental evaluation confirms the measurable efficiency gains of the proposed active fine-tuning method in facilitating entailment trees construction: up to 20% improvement in explanatory premise selection when compared against several alternatives.

1 Introduction

Multi-level entailment trees have been recently proposed to instill reasoning capabilities based on complex explanation chains into Transformerbased models for explanation generation in the context of question answering (QA) and textual entailment (e.g., Entailment Bank (Dalvi et al., 2021)). Models fine-tuned on such structures could lead to more expressive explanations

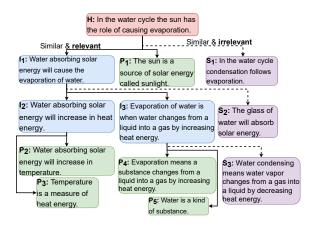


Figure 1: Entailment Bank sub-tree showing intermediate I_j and leaf P_i nodes relevant for explaining H, together with irrelevant but similar premises S_k .

than retrieval-based (e.g., (DeYoung et al., 2020) or multi-hop (e.g., (Jhamtani and Clark, 2020; Valentino et al., 2021) alternatives. This expressiveness comes from a core property of entailment trees: to describe at each level a diverse set of multi-premise textual entailment relationships that link a hypothesis (i.e., an answer to a question) can be explained from available textual evidence. However, in practice there is a scarcity of such tree benchmarks and constructing entailment trees from a given textual corpus is a labor intensive task that requires active user involvement (Dalvi et al., 2021). A practical way to reduce the expert's workload is to employ retrievalbased models (e.g., (Karpukhin et al., 2020)) iteratively. When used, these models take root and intermediate tree nodes as input and aim to return explanatory premises from the corpus. In practice, such an approach often exhibits similarity bias, i.e., the retrieval of premise candidates that, although semantically or lexically similar to the query, do not contribute to the explanatory inference chain. Furthermore, more abstract explana-

^{*} The first two authors contributed equally.

tory statements with lower lexical and semantic overlap often missing from the result set of such retrieval models.

As an example, consider the Entailment Bank (Dalvi et al., 2021) sub-tree illustrated in Figure 1. Constructing the non-dotted branches iteratively using pre-trained sentence/passage retrieval models involves treating each intermediate node I_i as a query and selecting from the returned candidates the premises P_i that are relevant for the intended explanation at each step. In practice, premises that share few or no words with their parent node I_i/H , e.g., P_1 , P_3 , may be missing from the top-K retrieved results. They are often replaced by lexically overlapping sentences that are irrelevant for the explanation. For example, premises S_1, S_2, S_3 on the dotted branches are among the retrieved results for H, I_1 and I_3 , respectively. This type of behavior, called sentence similarity bias in this paper, has also been observed in other works that study the construction of entailment trees, such as (Ribeiro et al., 2022).

Our goal in this paper is, therefore, to reduce the bias of premise selection models toward semantic relevance and to balance it with entailment relevance for the purpose of iterative entailment tree construction. To this end, we fine-tune BERTbased (Devlin et al., 2019) bi-encoder models (Reimers and Gurevych, 2019) using a novel active learning (Settles, 2009) strategy that can assist the user in both carefully selecting positive and negative examples for fine-tuning the models and generating tree branches when the models are already trained. Negative sampling has been shown to have a significant impact in contrastive learning (Hadsell et al., 2006a) scenarios, with hard negatives being able to increase the effectiveness of contrastive models (Zhang and Stratos, 2021). Our simple yet efficient active learning proposal selects such hard negative examples for premise selection, alongside positive examples. Since our ultimate goal is to facilitate the capture of explanatory entailment relations in the sentence/passage embeddings, we call our proposed method AE-Enc for Active Entailment Encoding. Specifically, the main contributions of this paper are:

1. An empirical analysis of the *sentence similarity bias* concept: a characteristic of many Transformer–based retrieval models that tend to favor semantic and lexical similarity at the expense of entailment relationships.

- A novel data sampling strategy, called *Active Contrastive Sampling* (ACS), that allows for parsimonious selection of fine-tuning negative samples (i.e., hard negatives (Gillick et al., 2019)) that mitigate the above mentioned bias.
- An empirical evaluation of an active finetuning process, AE-Enc, that relies on the above sampling strategy and that shows up to 20% improvement in retrieval models' capacity of selecting explanation relevant premises when compared against multiple alternatives.

2 Related work

The concept of natural language explanation has been firstly introduced in (Camburu et al., 2018), while (Rajani et al., 2019) used the idea on commonsense reasoning tasks. However, these works limit themselves at using only single textual descriptions for each explanation. Abstractive explanatory tasks have been proposed as a more principled methodology to evaluate deeper explanation capabilities (Thayaparan et al., 2020; Xie et al., 2020; Jansen et al., 2018). Most of these more recent works in the area of explanation generation rely on the use of Transformer models (Vaswani et al., 2017), although simpler alternatives such as the relevance-unification model (Valentino et al., 2020) achieved comparable results. (Jhamtani and Clark, 2020) proposed Transformer-based multi-hop QA to extend single textual description to a chain of reasoning facts as explanation. Similarly, (Valentino et al., 2021) presented a hybrid autoregressive model for multi-hop abductive natural language inference. Further work have shown how such reasoning chains can be semantically constrained using a Linear Programming (LP) paradigm (Thayaparan et al., 2021).

(Dalvi et al., 2021) introduced a more detailed and expressive form of explanation in the form of entailment trees. These structures, although consistent with the multi-hop reasoning approaches mentioned above, often include more complex explanatory relationships grounded on explanatory entailment between claim and premises. Such relationships are often not synonymous with lexical and semantic similarity relationships that are ubiquitous in datasets used to pre-train Transformerbased solutions. (Tafjord et al., 2021) aimed to generate such entailment trees using encoderdecoder models based on a limited set of supporting facts to choose from in generating explanations. (Ribeiro et al., 2022) combine retrieval and generative methods for generating explanation trees iteratively. Their approach achieves comparable results to the T5-based (Raffel et al., 2020) alternative proposed alongside the Entailment Bank dataset by (Dalvi et al., 2021). However, none of these approaches manage to mitigate the sentence similarity bias of the common pretrained Transformer models, such as EMLo (Peters et al., 2018), Sentence-BERT (Reimers and Gurevych, 2019), DPR (Karpukhin et al., 2020) or SimCSE (Gao et al., 2021). In this paper, we aim to reduce this behavior by splitting the explanation tree generation into iterative steps and involving the user in parsimoniously selecting positive and negative examples of explanatory and nonexplanatory premises at each level of the tree. Our proposed approach is aligned to the hard negative mining strategy proposed in (Gillick et al., 2019) for entity linking. However, our work is centered around user-controlled sampling with the aim to generate fine-tuning data for explanatory entailment.

3 Active Entailment Encoding for explanation tree generation

We construe the task of generating explanation trees as an iterative premise selection problem. More formally, given a hypothesis H to explain and a corpus C containing premise sentences or passages, the objective is to generate an entailment tree T (e.g., such as the one illustrated in Figure 1) that combines explanatory–relevant premises from a subset of C to explain H. Ultimately, the tree structure aims to describe the chain of reasoning that leads to explaining H.

In this paper, we distinguish between three types of entailment tree nodes for T: hypothesis node H - the root of the tree (e.g., in red in Figure 1), intermediate nodes I_j - nodes that explain other intermediate nodes and/or the hypothesis and are themselves explained by other nodes (e.g., in blue in Figure 1), and leaf nodes P_i - premises that are not further explained (e.g., in green in Figure 1). In addition, we consider spurious nodes S_k that denote premises lexically or semantically similar to their parent H or I_j but irrelevant for the purpose of explanation (e.g., in purple in Figure 1).

Figure 2 broadly depicts a three-step approach for active generation of entailment trees that we

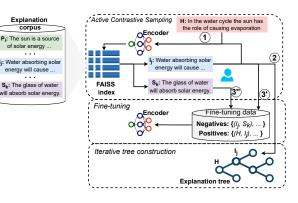


Figure 2: Active Entailment Encoding using parsimonious selection of positives/hard negatives for fine-tuning.

call AE-Enc for Active Entailment Encoding. In designing it, we rely on the use of retrieval models, such as Sentence-BERT (SBERT) proposed in (Reimers and Gurevych, 2019) for sentence encodings or Deep Passage Retrieval (DPR) proposed in (Karpukhin et al., 2020) for passage encodings. These encoder models are used to encode each premise in C. The resulting embeddings are indexed into an efficient search data structure, such as FAISS (Johnson et al., 2021). Then, starting from each hypothesis to explain H, we aim to build an explanation tree depth-first by iteratively retrieving the FAISS-neighbours of each Hand intermediate nodes I_i (e.g., step 1 in Figure 2). We assume this process is user-controlled, i.e., the user selects which of the retrieved candidates are relevant for explaining the query at each step (e.g., step 2 in Figure 2). Therefore, the top-K retrieval process needs to return relevant candidates so that the user can identify explanatory premises. Since the pre-trained encoder can lead to sentrnce similarity bias, as exemplified in Figure 1, we argue that the encoder requires fine-tuning for bias mitigation. We hypothesize that S_k nodes (i.e., premises that are similar to their query but irrelevant as an explanatory component), paired with their parent nodes, can act as informative negative samples that have the potential of correcting the tendency of the pre-trained encoder models to generate similar embeddings for lexically or semantically similar inputs. Such pairs can be stored alongside true positives over multiple iterations for fine-tuning the model (e.g., steps 3' for positives and 3'' for negatives in Figure 2).

Algorithm 1 further describes the AE–Enc procedure in practice. Input index I is a nearest neighbor

Algorithm 1 Entailment trees generation using Active Entailment Encoding

Input: a hypothesis set to explain \mathcal{H} , premise index I, pre-trained encoder E, number of neighbours to retrieve K. **Output**: positive example set \mathcal{P} , i.e., tree branches, negative example set \mathcal{N} for fine-tuning. 1: **function** AE-ENC

2: $\mathcal{P} \leftarrow \{\}; \mathcal{N} \leftarrow \{\}$ 3: **for all** $H_i \in \mathcal{H}$ **do** 4: $(P, N) \leftarrow ACS(H_i, \mathbb{I}, \mathbb{E}, K)$ 5: $\mathcal{P} \leftarrow \mathcal{P} \cup P$ 6: $\mathcal{N} \leftarrow \mathcal{N} \cup N$ 7: **return** \mathcal{P}, \mathcal{N}

bour data structure (e.g., a FAISS index) containing all the embeddings of premises in corpus C, obtained using a pre-trained bi-encoder \mathbb{E} . Then, every input hypothesis is subject to retrieval based on a procedure that returns a set of positive and negative example pairs at line 4. The positive pairs can also represent candidate tree branches while the negative pairs can be used in conjunction with the former to fine-tune encoder \mathbb{E} . We now describe the Active Contrastive Sampling (ACS) pair retrieval procedure (from line 4).

3.1 Active Contrastive Sampling

The upper section of Figure 2 depicts our proposed active strategy for generating positive and hard negative examples to reduce the similarity bias during fine-tuning. Algorithm 2 defines our proposed Active Contrastive Sampling (ACS) method. Overall, the function is applied recursively for a pre-defined number of steps or until none of the retrieved candidates explain the query. Inputs $\mathbb I$ and $\mathbb E$ are the same index and encoder passed from Algorithm 1. Function lookup from line 4 denotes a top-K ranked retrieval from \mathbb{I} . Function explains from line 5 is a boolean decision function for the role of each retrieved candidate in explaining Q. This function can either be assigned to the user or to an automatic process that checks against a given set of known explanation trees.

Algorithm 2 describes a simple, yet powerful method for annotating fine-tuning contrastive samples. In contrast to typical sample selection strategies in contrastive learning (e.g., such as the ones used in (Karpukhin et al., 2020)) that often rely on random, in-batch or BM25-based negative **Algorithm 2** Active Contrastive Sampling for similarity bias mitigation.

Input: a query node Q (i.e., hypothesis or intermediate node), premise index I, encoder E, number of neighbours to retrieve K. **Output**: positive example subset P, i.e., tree branches, negative example subset N for fine-tuning.

1: function ACS

2:	$P \leftarrow \{\}; N \leftarrow \{\}$
3:	$emb \leftarrow \mathbb{E}(Q)$
4:	for all $P_i \in \mathbb{I}$.lookup (emb, K) do
5:	if P_i .explains (Q) then
6:	$P \leftarrow P \cup \{(Q, P_i)\}$
7:	$(P', N') \leftarrow \operatorname{ACS}(P_i, \mathbb{I}, \mathbb{E}, K)$
8:	$N \leftarrow N \cup N'$
9:	else
10:	$N \leftarrow N \cup \{(Q, P_i)\}$
11:	return P, N

selection, ACS provides *hard negatives* (i.e., highest scoring negative samples under the encoder model) specifically focused on semantic bias mitigation. At the same time, the user–labeled positives retrieved by Algorithm 2 denote candidate tree branches.

3.2 Fine-tuning bi-encoders

Having described the data generation procedure, we now describe the fine-tuning process itself. Here, we note that Algorithm 1 can be applied for a pre-defined number of iterations¹ to create a fine-tuning dataset. With that in hand, model \mathbb{E} can be improved and the entire process restarted with only the annotated tree branches \mathcal{P} being considered this time (i.e., no further hard negatives required). Following this approach and the training strategy proposed in (Karpukhin et al., 2020), two SBERT bi-encoders have been fine-tuned for query (i.e., hypothesis) and context (i.e., premise) encoding, *viz.*, \mathbb{E}_h and \mathbb{E}_p respectively. We have experimented with different settings: the weights of both encoders are optimized during fine-tuning or only \mathbb{E}_h 's weights are optimized during finetuning. We report the results in Section 4. The latter approach has the advantage of a fixed FAISS index instead of having to recreate it after fine-

¹In practice, we have noticed that, in case of the Entailment Bank dataset, four iterations are sufficient since past that point the encoder exhibits an overfitting behavior.

tuning.

Given the two encoders and a collection of positive and negative examples of the form $(h_i, p_j^+) \in \mathcal{P}$ and $(h_i, p_j^-) \in \mathcal{N}$, respectively, a cosine scorebased triplet margin loss (TML) (Vassileios Balntas and Mikolajczyk, 2016) can been used for training, as defined in Equation 1. Equation 1 defines the cosine similarity score between embeddings, while Equation 1 defines the triplet margin loss used during fine-tuning. Alternatively, supervised contrastive loss (SCL) (Hadsell et al., 2006b) can be used and we compare the two options in Section 4.

$$\cos(h_i, p_j) = \frac{\mathbb{E}_h(h_i)^T \mathbb{E}_p(p_j)}{\|\mathbb{E}_h(h_i)\| * \|\mathbb{E}_p(p_j)\|}$$
(1a)

$$TML(h_i, p_j^+, p_j^-) = max(cos(h_i, p_j^+) - cos(h_i, p_j^i) + m, 0)$$
(1b)

where m is a *margin* hyperparameter commonly used with triplet or contrastive losses. Intuitively, these loss functions push the members of dissimilar pairs to be further apart compared with the members of similar pairs by at least the margin value.

3.3 Regularization

The purpose of ACS is to create a balanced fine– tuning dataset that can be used to train a bi– encoder to recognize both the sentence similarity and explanatory entailment components for explanation generation purposes. In practice however, construing all lexically similar premises that are irrelevant for hypothesis explanation as negative samples can lead to negative overfitting that manifests by leaving out explanation–relevant premises that are also lexically similar. Thus, the encoders become biased towards explanatory entailment the other end of the bias spectrum addressed in this paper. We avoid this overfitting by adding three regularization terms to the loss function², as shown in Equation 2.

$$TML(h_i, p_j^+, p_j^-) = \max(\cos(h_i, p_j^+) - \cos(h_i, p_j^-) + m, 0) + \alpha \|\mathbb{E}_s(h_i) - \mathbb{E}_h(h_i)\|_2^2$$
(2)
+ \alpha \|\mathbb{E}_s(p_j^+) - \mathbb{E}_p(p_j^+)\|_2^2
+ \alpha \|\mathbb{E}_s(p_j^-) - \mathbb{E}_p(p_j^-)\|_2^2

where α is a regularization weight hyperparameter.

Intuitively, we propose a regularization scheme based on a *fixed sentence/passage encoder*, i.e., a pre-trained Sentence-BERT \mathbb{E}_s in Equation 2. This fixed encoder is not fine-tuned and, therefore, biased towards lexical and semantic similarity. Thus, we counteract entailment bias by reintroducing sentence similarity bias in a controlled manner.

4 **Experiments**

Our proposal in this paper, AE-Enc, targets human-in-the-loop explanation tree construction scenarios. Our central hypothesis is that AE-Enc in general and ACS in particular can ensure a balanced fine-tuning dataset for generating trees and, consequently, can lead to embedding spaces that capture both types of explanatory relationships better than the alternatives. To validate this hypothesis, in this section, we first perform an extrinsic evaluation of AE-Enc by comparison to several baselines, aiming to show the beneficial impact of unbiased encoder models on the construction of entailment trees. We then analyze our methods further by performing an intrinsic evaluation where our desideratum is to show that the premise embedding space generated by a finetuned bi-encoder is equally defined by lexical or semantic similarity and entailment relationships.

4.1 Experimental setup

We use the Entailment Bank (EB) (Dalvi et al., 2021) as the **dataset** for both fine-tuning and evaluation. From EB's trees, we extract all the parent-child node pairs to generate 8,801 positive hypothesis-premise examples. EB also provides negative examples (i.e., distractors) for each explanation tree. We use these distractors in conjunction with the positive pairs to generate a triplet store that acts as the initial gold standard and we use it to simulate human selection. In other words,

²A similar regularization scheme with only two factors, i.e., for the hypothesis and for the example premise, could be devised for SCL.

Table 1: MAP, NDCG, and Hit@K results on EB test split. SCL means Supervised Contrastive Loss. TML means Triplet Margin Loss, best performing results are tagged by bold font and best baseline results are tagged by underline.

			NDCG@k					Hit@k				
	MAP	NDCG	10	20	30	40	50	10	20	30	40	50
TF-IDF	0.335	0.525	0.446	0.476	0.487	0.493	0.496	0.628	0.726	0.766	0.793	0.810
BERT-base-uncased	0.067	0.206	0.098	0.105	0.108	0.111	0.113	0.127	0.148	0.161	0.174	0.181
DPR	0.243	0.438	0.331	0.363	0.376	0.384	0.388	0.464	0.566	0.612	0.648	0.663
SimCSE	0.324	0.517	0.436	0.463	0.476	0.481	0.485	0.615	0.702	0.749	0.772	0.788
T5-base+enc-mean	0.268	0.459	0.368	0.390	0.402	0.408	0.413	0.505	0.577	0.624	0.649	0.669
SBERT	0.356	0.546	0.470	0.500	0.511	0.517	0.521	0.666	0.763	0.804	0.828	0.845
T5-base+enc-mean+SCL	0.348	0.534	0.452	0.476	0.488	0.495	0.499	0.599	0.678	0.723	0.752	0.770
SBERT+SCL Single-enc	0.388	0.574	<u>0.505</u>	0.532	0.543	0.549	0.552	0.701	0.787	0.826	0.852	0.869
(VS SBERT ↑)	9.0%	5.1%	7.4%	6.4%	6.2%	6.1%	5.9%	-	-	-	-	-
SBERT+TML Single-enc	0.376	0.563	0.491	0.525	0.536	0.543	0.545	0.708	<u>0.818</u>	<u>0.862</u>	<u>0.888</u>	0.901
(VS SBERT ↑)	-	-	-	-	-	-	-	-	7.2%	7.2%	7.2%	6.6%
SBERT+TML Siamese-enc	0.372	0.560	0.491	0.522	0.532	0.538	0.542	0.713	0.814	0.851	0.878	0.896
(VS SBERT ↑)	-	-	-	-	-	-	-	7.1%	-	-	-	-
SBERT+TML Dual-enc	0.366	0.555	0.483	0.515	0.527	0.534	0.537	0.710	0.811	0.858	0.886	0.900
AE–Enc	0.447	0.617	0.550	0.581	0.591	0.597	0.600	0.724	0.824	0.862	0.887	0.902
AE-Enc no regularisation	0.346	0.527	0.439	0.468	0.481	0.488	0.493	0.606	0.698	0.748	0.775	0.798
Iterative AE-Enc	0.451	0.622	0.562	0.589	0.599	0.605	0.608	0.758	0.842	0.881	0.904	0.920
(VS best baseline ↑)	16.2%	15.3%	11.3%	10.7%	10.3%	10.2%	10.1%	6.3%	2.9%	2.2%	1.8%	2.1%

function explains from Algorithm 2 evaluates the explainability relevance of a given candidate with respect to the gold standard. Overall, we generate 167,082 gold (hypothesis, premise, distractor) triplets.

With respect to hyperparameter configuration we set both the margin value m from Equation 1 and the regularization factor α to 0.1. We train our encoder models with different combinations of batch sizes from $\{32, 64, 128\}$ and learning rates from $\{1e-5, 3e-5, 5e-5\}$ and report the results of the best-performing combination on the *dev* data set. The best-performing setting was batch size = 32, learning rate = 1e - 5, and models fine-tuned for 5 epochs.

4.2 Reported measures

Since we frame premise–selection as a ranked retrieval task, in our extrinsic analysis we employ two widely used metrics in ranking evaluation and an additional metric specific to simulated human selection.

- *Mean average precision* (MAP) is used to measure overall prediction quality of the ranked results.
- *Normalized Discounted Cumulative Gain at K* (nDCG@K) is used to measure the ranking quality in the top–K retrieved results with various values of K reported.
- Hit at K (Hit@K) is used to evaluate the simu-

lation of human selection by measuring the ratio of explanatory–relevant premises in the top–K results for a given query - with various values of K reported.

4.3 Baselines

For the extrinsic evaluation, we use several baseline models to show the impact of similarity bias on the retrieval–based premise–selection task:

- *TF–IDF* creates vector representations from tf–idf scores.
- DPR (Dense Passage Retrieval) (Karpukhin et al., 2020) uses two separate encoders, for query and premises, to perform passage retrieval at scale.
- Simple Contrastive Learning of Sentence Embeddings (SimCSE) (Gao et al., 2021) is a simple BERT-based bi-encoder trained on both dropout-based augmented samples and NLI samples.
- *Sentence–T5* (Ni et al., 2022) is a T5 (Raffel et al., 2020) –based sentence encoder originally proposed for generative tasks. We use it with mean pooling.
- *Sentence–BERT* (SBERT) in various settings: as a simple Siamese encoder (i.e., query and premise encoders share weights), as a Dual encoder (i.e., query and premise encoders are both updated during fine–tuning), as a Single encoder (only the query encoder is updated during fine–

tuning)

We use the above baseline models in various settings defined by the loss function used: SCL *vs*. TML, or by the architecture type used: Siamese *vs*. Single *vs*. Dual encoders. We use the following models pre-trained without any fine-tuning: BERT-base-uncased, DPR, SimCSE, SBERT, T5. In the results, we denote their fine-tuned versions by specifying the loss type: SCL or TML. For each of the baselines, we generate embeddings for each hypothesis/premise in the EB corpus and index them using FAISS for fast retrieval.

We evaluate the baselines against three fine– tuned configurations of our proposed method: AE–Enc with and without regularization and a one time active augmentation of the fine–tuning data (i.e., Algorithm 2 is applied once and the results are added to the fine–tuning data) or AE–Enc with regularization and iterative augmentation of the fine–tuning data (i.e., Algorithm 2 is applied multiple times). In the latter case, we have observed that after four iterations the generated fine–tuning dataset leads to encoder overfitting.

4.4 Extrinsic evaluation results

Table 1 reports the values of MAP, NDCG(@K) and Hit@K obtained on EB's test data. The first two columns correspond to entire candidate corpus of 16,471 unique candidate premises.

The first 6 rows in the table correspond to pre-trained models without any domain-specific fine-tuning. It can be noted that, overall, the retrieval grounded on TF-IDF and SBERT perform best in this case. Comparing SBERT+SCL Single-enc and SBERT+TML Single-enc shows a marginal difference. Similarly, when comparing SBERT+TML Single-enc, SBERT+TML Siamese-enc, and SBERT+TML Dual-enc, the differences are marginal as well.


Overall, among the fine-tuned models initialized with SBERT, SBERT+SCL Single-enc performs best: 9.0% MAP improvement and 5.1% NDCG improvement over pre-trained SBERT. We also observe a premise ranking improvement (i.e., in NDCG@K) over pre-trained SBERT of 5.9% to 7.4%. On the evaluation at @K SBERT+TML Siamese-enc and SBERT+TML Single-enc are the best performing baselines, with a 6.6% to 7.2% improvement over pre-trained SBERT. Overall, although the MAP and NDCG improvements characterizing the fine-tuned baselines are noticeable, it is questionable if they justify the effort and costs often necessary to obtain the finetuning dataset in domain-specific scenarios. We observe that these reduced improvements brought on by the fine-tuned models suggests that the finetuning process does not enhance the ability of the models to identify other types of hypothesispremise relationships beyond lexical or semantic similarities, both of which are already captured by the pre-trained version. Conversely, our proposed method, AE-Enc, contributes with additional entailment-specific signal. Specifically, Iterative AE-Enc with regularization (i.e., Iterative AE-Enc) leads to an improvement in MAP and NDCG of 16.2% and 15.3%, respectively, compared with SBERT+SCL Single-enc. These results support our claim that entailment-specific relationship awareness can improve the premiseselection accuracy.


Performance improvements are also observed in the case of Hit@10 where Iterative AE–Enc leads to the retrieval of up to 6.2% more relevant premises than the best performing alternatives SBERT+TML Siamese–enc/Single–enc.

When comparing different AE–Enc configurations (i.e., the last three rows of Table 1) we observe that applying Algorithm 2 iteratively and employing regularization leads to the best overall results on all reported measures. The results suggest that, as hypothesized in Section 3.3, AE– Enc without regularization suffers from entailment bias and becomes ineffective at identifying lexical similarity. In fact, the results corresponding to AE–Enc without regularization are even worse than those corresponding to pre–trained SBERT, further supporting our research hypothesis that both similarity and entailment relationships are necessary in generating explanation trees.

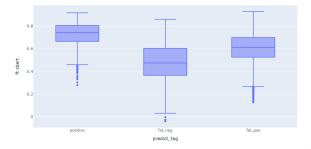
4.5 Intrinsic evaluation

To further analyze the potential of Iterative AE– Enc to overcome the sentence similarity bias, we investigate the embedding similarity distributions for true positives (TPs), false positives (FPs) and false negatives (FNs). For comparison purposes, TP, FP and FN labels are fixed and assigned by a pre–trained SBERT. We only use the fine–tuned versions to recreate the representations of each sentence and analyze how the similarity between the resulting embeddings changes in each group.






(a) Token overlap degrees of TPs, FNs and FPs groups.



(b) Cosine similarity of TPs, FNs and FPs groups - embeddings produced by pre-trained SBERT.



(c) Cosine similarity of TPs, FNs and FPs groups - embeddings produced by SBERT fine-tuned on EB data.

(d) Cosine similarity of TPs, FNs and FPs groups - embeddings produced by SBERT fine-tuned on data generated by Iterative AE-Enc.

Figure 3: Similarity analysis showing the bias associated with sentence bi–encoders. Num. TPs = 1745; Num. FNs = 541, Num. FPs = 19935.

The aim in this section is, therefore, to analyze how does the fine-tuning process modifies the resulting premise embedding space, relative to the hypothesis-premise pairs deemed TPs, FPs or FNs by the biased, pre-trained SBERT.

We start by using a pre-trained SBERT encoder to encode the entire premise corpus C of the Entailment Bank³ and index it using FAISS. We use the resulting index to perform top-K rank retrieval⁴ using all (parent node, child node) pairs from the test entailment trees of EB as evaluation: i.e., if the child node is in the top-K retrieved result for the parent node then it is marked as a TP and as a FN otherwise. Any other retrieved node that is not part of the same tree in the test data is marked as a FP.

The results of our similarity analysis are reported in Figure 3. Figure 3a reports the overlap as the Jaccard similarity computed at token level between the sentences of TPs (i.e., positives), FNs and FPs. The figure reiterates the behavior exemplified in Figure 1: non-relevant premises for explanation purposes are deemed similar by the pre-trained bi-encoder because of their high lexical overlap with the query. The same behavior is shown in Figure 3b where the cosine similarity between the query and candidate embeddings generated by the pre-trained bi-encoder is reported. Once again, FPs are characterized by higher similarity than FNs.

When we analyze the similarity space defined by a version of the model fine-tuned on Entailment Bank data, in Figure 3c, we can observe an overlap between the similarity distributions of FNs and FPs - a sign that the fine-tuning process has the potential of overcoming the bias towards similar sentences if fueled by informative examples. In this paper, we argue that the similarity bias can be further reduced by supplying the bi-encoders with better positive and negative example pairs that characterized broader entailment relationships between hypothesis and premise. We prove this hypothesis in Figure 3d that describes the case where the embeddings result from a Sentence-BERT model fine-tuned on data generated by Iterative AE-Enc. By comparison with Figures 3b and 3c it can be seen that the newly fine-tuned model balances the degree of similarity of FNs and FPs. In other words, the proximity of hypothesis

³16471 unique candidate premises.

⁴We used K=20 in practice.

and candidate premises in the embedding space is less influenced by the lexical overlap. This is consistent with and explains the AE–Enc's superior performance reported in Section 4.4.

5 Conclusion

In this paper, we propose an active learning strategy called Active Entailment Encoding (AE-Enc) that uses a sampling strategy specialized for explanatory entailment, ACS, to generate finetuning data for Transformer-based entailment tree construction. We aim to balance the bias towards lexical and semantic similarity characteristic to state-of-the-art sentence/passage encoders. Our strategy is proposed in the context of humanin-the-loop explanation tree construction, a task characterized by the need for balancing both similarity and entailment relationships. In achieving this balance, using ACS, we augment fine-tuning data for retrieval models with the necessary positive and negative examples to increase entailmentawareness. Our method is primarily focused on the identification of hard negatives that can counteract the sentence similarity bias while preserving entailment-specific signal. We further control the influence of these hard negatives by proposing a simple regularization scheme.

Our extrinsic evaluation shows that, indeed, regularized AE–Enc achieves best premise selection results for entailment trees generation when compared against several baselines. This is further supported by an intrinsic analysis that shows the ability of our proposal to moderate the influence the lexical similarity between hypothesis and explanatory premises has on the proximity of the two in the embedding space.

References

- Oana-Maria Camburu, Tim Rocktäschel, Thomas Lukasiewicz, and Phil Blunsom. 2018. e-snli: Natural language inference with natural language explanations. *Advances in Neural Information Processing Systems*, 31.
- Bhavana Dalvi, Peter Alexander Jansen, Oyvind Tafjord, Zhengnan Xie, Hannah Smith, Leighanna Pipatanangkura, and Peter Clark. 2021. Explaining answers with entailment trees. In *EMNLP*.
- Jacob Devlin, Ming-Wei Chang, Kenton Lee, and

Kristina Toutanova. 2019. Bert: Pre-training of deep bidirectional transformers for language understanding. *ArXiv*, abs/1810.04805.

- Jay DeYoung, Sarthak Jain, Nazneen Fatema Rajani, Eric Lehman, Caiming Xiong, Richard Socher, and Byron C. Wallace. 2020. ERASER: A benchmark to evaluate rationalized NLP models. In ACL, pages 4443–4458.
- Tianyu Gao, Xingcheng Yao, and Danqi Chen. 2021. Simcse: Simple contrastive learning of sentence embeddings. *ArXiv*, abs/2104.08821.
- Daniel Gillick, Sayali Kulkarni, Larry Lansing, Alessandro Presta, Jason Baldridge, Eugene Ie, and Diego Garcia-Olano. 2019. Learning dense representations for entity retrieval. In *CoNLL*, pages 528–537. Association for Computational Linguistics.
- R. Hadsell, S. Chopra, and Y. LeCun. 2006a. Dimensionality reduction by learning an invariant mapping. In 2006 IEEE Computer Society Conference on Computer Vision and Pattern Recognition (CVPR'06), volume 2, pages 1735–1742.
- R. Hadsell, S. Chopra, and Y. LeCun. 2006b. Dimensionality reduction by learning an invariant mapping. In (*CVPR*, volume 2, pages 1735– 1742.
- Peter A Jansen, Elizabeth Wainwright, Steven Marmorstein, and Clayton T Morrison. 2018.
 Worldtree: A corpus of explanation graphs for elementary science questions supporting multi-hop inference. arXiv preprint arXiv:1802.03052.
- Harsh Jhamtani and Peter Clark. 2020. Learning to explain: Datasets and models for identifying valid reasoning chains in multihop questionanswering. In *EMNLP*, pages 137–150.
- Jeff Johnson, Matthijs Douze, and Hervé Jégou. 2021. Billion-scale similarity search with gpus. *IEEE Transactions on Big Data*, 7(3):535–547.
- Vladimir Karpukhin, Barlas Oğuz, Sewon Min, Patrick Lewis, Ledell Yu Wu, Sergey Edunov, Danqi Chen, and Wen tau Yih. 2020. Dense passage retrieval for open-domain question answering. ArXiv, abs/2004.04906.

- Jianmo Ni, Gustavo Hern'andez 'Abrego, Noah Constant, Ji Ma, Keith B. Hall, Daniel Matthew Cer, and Yinfei Yang. 2022. Sentence-t5: Scalable sentence encoders from pre-trained text-totext models. In *FINDINGS*.
- Matthew E. Peters, Mark Neumann, Mohit Iyyer, Matt Gardner, Christopher Clark, Kenton Lee, and Luke Zettlemoyer. 2018. Deep contextualized word representations. In *NAACL*.
- Colin Raffel, Noam Shazeer, Adam Roberts, Katherine Lee, Sharan Narang, Michael Matena, Yanqi Zhou, Wei Li, and Peter J. Liu. 2020. Exploring the limits of transfer learning with a unified text-to-text transformer. *Journal* of Machine Learning Research, 21(140):1–67.
- Nazneen Rajani, Bryan McCann, Caiming Xiong, and Richard Socher. 2019. Explain yourself! leveraging language models for commonsense reasoning. In *ACL*.
- Nils Reimers and Iryna Gurevych. 2019. Sentence-bert: Sentence embeddings using siamese bert-networks. In *Proceedings of the* 2019 Conference on Empirical Methods in Natural Language Processing. Association for Computational Linguistics.
- Danilo Ribeiro, Shen Wang, Xiaofei Ma, Rui Dong, Xiaokai Wei, Henry Zhu, Xinchi Chen, Zhiheng Huang, Peng Xu, Andrew Arnold, and Dan Roth. 2022. Entailment tree explanations via iterative retrieval-generation reasoner.
- Burr Settles. 2009. Active learning literature survey. Computer Sciences Technical Report 1648, University of Wisconsin–Madison.
- Oyvind Tafjord, Bhavana Dalvi, and Peter Clark. 2021. Proofwriter: Generating implications, proofs, and abductive statements over natural language. *ArXiv*, abs/2012.13048.
- Mokanarangan Thayaparan, Marco Valentino, and André Freitas. 2020. A survey on explainability in machine reading comprehension. *arXiv preprint arXiv:2010.00389*.
- Mokanarangan Thayaparan, Marco Valentino, and André Freitas. 2021. Explainable inference over grounding-abstract chains for science questions. In *Findings of the Association* for Computational Linguistics: ACL-IJCNLP 2021, pages 1–12.

- Marco Valentino, Mokanarangan Thayaparan, and André Freitas. 2020. Unification-based reconstruction of explanations for science questions. *arXiv preprint arXiv:2004.00061*.
- Marco Valentino, Mokanarangan Thayaparan, Deborah Mendes Ferreira, and Andre Freitas. 2021. Hybrid autoregressive inference for scalable multi-hop explanation regeneration. In *AAAI*.
- Daniel Ponsa Vassileios Balntas, Edgar Riba and Krystian Mikolajczyk. 2016. Learning local feature descriptors with triplets and shallow convolutional neural networks. In *BMVC*, pages 119.1–119.11.
- Ashish Vaswani, Noam Shazeer, Niki Parmar, Jakob Uszkoreit, Llion Jones, Aidan N Gomez, Łukasz Kaiser, and Illia Polosukhin. 2017. Attention is all you need. In Advances in neural information processing systems, pages 5998– 6008.
- Zhengnan Xie, Sebastian Thiem, Jaycie Martin, Elizabeth Wainwright, Steven Marmorstein, and Peter Jansen. 2020. Worldtree v2: A corpus of science-domain structured explanations and inference patterns supporting multi-hop inference. In *Proceedings of The 12th Language Resources and Evaluation Conference*, pages 5456–5473.
- Wenzheng Zhang and Karl Stratos. 2021. Understanding hard negatives in noise contrastive estimation. In *NAACL*.