Gravitational Collapse in the Post-Inflationary Universe

Benedikt Eggemeier,^{1,*} Bodo Schwabe,^{1,2,†} Jens C. Niemeyer,^{1,‡} and Richard Easther^{3,§}

The Universe may pass through an effectively matter-dominated epoch between inflation and Big Bang Nucleosynthesis during which gravitationally bound structures can form on subhorizon scales. In particular, the inflaton field can collapse into inflaton halos, forming "large scale" structure in the very early universe. We combine N-body simulations with high-resolution zoom-in regions in which the non-relativistic Schrödinger-Poisson equations are used to resolve the detailed, wave-like structure of inflaton halos. Solitonic cores form inside them, matching structure formation simulations with axion-like particles in the late-time universe. We denote these objects inflaton stars, by analogy with boson stars. Based on a semi-analytic formalism we compute their overall mass distribution which shows that some regions will reach overdensities of 10^{15} if the early matter-dominated epoch lasts for 20 e-folds. The radii of the most massive inflaton stars can shrink below the Schwarzschild radius, suggesting that they could form primordial black holes prior to thermalization.

I. INTRODUCTION

Cosmological inflation [1–4] is a period of accelerated expansion in the early Universe. In simple scenarios this phase ends with the scalar inflaton field oscillating about the (possibly local) minimum of its potential. A fully viable inflationary model must contain a mechanism that converts the energy-density represented by the resulting inflaton condensate into Standard Model particles, thermalizing the universe at temperatures high enough to allow neutrino freeze-out and nucleosynthesis.

Many mechanisms could accomplish this task, given that in simple scenarios inflation typically ends with densities near the Grand Unification scale but thermalization is not absolutely required until interaction energies approach MeV scales. In practice, thermalization is usually assumed to occur at the TeV scale or above, given that baryogenesis and dark matter production must occur prior to nucleosynthesis, and both processes presumably involve physics beyond the Standard Model. However, even in this case characteristic energies could vary by a factor of 10^{12} between the end of inflation and the onset of thermalization.

A number of mechanisms can fragment the initially near-homogeneous, oscillating inflaton condensate. Quanta of fields coupled to the inflaton or the inflaton itself can be produced by resonance [5–7], leading to quasi-exponential growth in the occupation numbers of specific ranges of momentum modes, rendering the early universe highly inhomogeneous. These "preheating" mechanisms typically produce a non-thermal initial distribution which would then be thermalized by their mutual inter-

actions [8]. In addition, resonance can lead to long-lived collective excitations such as oscillons [9–13] which are stable on scales much longer than the post-inflationary Hubble time.

In this work, we focus on scenarios in which the primary inflaton interactions are gravitational. In these cases, inflation is followed by an extended period of early matter domination (EMD); integrating out the rapid inflaton oscillations leads to an effective description of density perturbations on a non-relativistic, matter-dominated background. Small perturbations in the inflaton condensate become gravitationally unstable inside the Hubble horizon and collapse [14, 15], eventually forming bound structures [16–18].

It is possible that this era supports a lengthy period during which the local gravitational dynamics are nonlinear, leading to large overdensities [17, 18]. These structures are necessarily evanescent, since thermalization must convert all remnant inflaton material into Standard Model particles and dark matter. The details of this phase are convolved with the predicted values of observables associated with primordial perturbations [19–21]. Furthermore, this complex nonlinear phase could conceivably source stochastic gravitational waves via merging halos, primordial black hole formation, as well as inhomogeneous reheating prior to nucleosynthesis.

Given that this epoch involves fully nonlinear gravitational clustering three-dimensional simulations are required to model its detailed evolution. The non-relativistic description of a generic self-gravitating scalar field is provided by the Schrödinger-Poisson equations. Gravitational clustering in the post-inflationary epoch was first demonstrated in Ref. [16] by numerically solving the Schrödinger-Poisson equations on a comoving background. As with axion-like or fuzzy dark matter (FDM) [22] structure formation simulations, the need to spatially resolve the de Broglie wavelength limits the achievable simulation volume [23, 24]. On scales far

¹Institut für Astrophysik, Georg-August-Universität Göttingen, D-37077 Göttingen, Germany
²CAPA & Departamento de Física Teórica, Universidad de Zaragoza, 50009 Zaragoza
³Department of Physics, University of Auckland, Private Bag 92019, Auckland, New Zealand
(Dated: January 14, 2022)

 $^{^*\ {\}it benedikt.eggemeier@phys.uni-goettingen.de}$

[†] bschwabe@unizar.es

[‡] jens.niemeyer@phys.uni-goettingen.de

[§] r.easther@auckland.ac.nz

greater than the de Broglie length, the coarse grained behavior of scalar fields converges to that of collisionless particles [25, 26], allowing the use of standard N-body methods if only large-scale dynamics are of interest. The large-scale correspondence between the coarse grained Schrödinger-Poisson and the Vlasov-Poisson equations was exploited to analyse the gravitational fragmentation of the inflaton field after inflation in Ref. [18]. Large N-body simulations showed that the inflaton condensate collapses into gravitationally bound inflaton halos, reaching masses of up to $20\,\mathrm{kg}$ with radii of the order of $10^{-20}\,\mathrm{m}$. The resulting inflaton halo mass function (IHMF) is consistent with results from Press-Schechter theory [17].

N-body methods are computationally efficient but do not capture phenomena arising from wave interference patterns, whose characteristic scale is set by the de Broglie wavelength. These include the formation of gravitationally bound solitonic objects equivalent to non-relativistic Bose stars. These have received attention in the context of FDM structure formation [23, 27–31] and QCD axion minihalos [32–35] where they are known as solitonic halo cores and (dilute) axion stars, respectively. The similarity of initial conditions on sub-horizon scales – a homogeneous, cold field with small density perturbations – suggests that the Schrödinger-Poisson dynamics of the inflaton field during EMD give rise to equivalent bound structures, referred to as inflaton stars in Ref. [17].

Confirming this hypothesis requires simulations using the Schrödinger-Poisson equations on small scales with appropriate initial conditions for mass density and momentum in a cosmological box large enough to follow the evolution of structures akin to the present-day cosmic web. The analogous problem in the context of FDM structure formation was solved by using a hybrid approach with adaptive-mesh refinement (AMR) techniques [29]. Using an N-body particle representation of the scalar field on coarse grid levels and only solving the Schrödinger-Poisson equations in isolated, highly refined regions surrounding pre-selected halos made it possible to observe the formation and growth of solitonic cores from cosmological initial conditions.

We use the same hybrid methods to extend our previous N-body simulations of the early matter-dominated post-inflationary era [18] to much smaller length scales. This confirms the formation of inflaton stars at the center of inflaton halos during EMD. Using the IHMF from our previous N-body simulations and the knowledge that these solitons are in virial equilibrium with their host halos we determine the inflaton star mass function (ISMF) and find that it can be well approximated by a modified Press-Schechter approach [36]. With overdensities of up to 10^{15} the existence of inflaton stars might lead to new possible observational hints of the early matterdominated epoch. If the universe thermalizes at the TeV scale, typical overdensities of 10^{32} will be reached and the most massive inflaton stars can collapse into primordial black holes (PBHs).

The structure of this paper is as follows. In Section II we review the formation of gravitational bound structures after inflation and describe our numerical methods and simulation setup. We present our results in Section III. The mass distribution of inflaton stars and the possible formation of black holes is discussed in Section IV. We conclude in Section V.

II. SIMULATION SETUP AND NUMERICAL METHODS

In single-field models the accelerated expansion of the Universe is driven by the scalar inflaton field φ with potential $V(\varphi)$. In the homogeneous limit of a flat Friedmann-Lemaitre-Robertson-Walker (FLRW) spacetime, the inflaton obeys the Klein-Gordon equation

$$\ddot{\varphi} + 3H\dot{\varphi} + \frac{\mathrm{d}V}{\mathrm{d}\varphi} = 0\,,\tag{1}$$

while the Friedmann equation

$$H^{2} = \frac{1}{3M_{\rm Pl}^{2}} \left(\frac{1}{2} \dot{\varphi}^{2} + V(\varphi) \right) \tag{2}$$

describes the expansion of space. Here, $M_{\rm Pl} = (8\pi G)^{-1/2}$ is the reduced Planck mass and $H = \dot{a}/a$ the Hubble parameter with scale factor a.

After slow-roll inflation, the homogeneous inflaton condensate oscillates around its potential minimum. While the full potential must be shallower than quadratic at large field values $\varphi > M_{\rm Pl}$ for compatibility with observations [37], most inflationary potentials can be described by $V(\varphi) \sim \varphi^2$ around potential minima, or

$$V(\varphi) = \frac{1}{2}m^2\varphi^2 \,. \tag{3}$$

The power spectrum of density perturbations for this potential decays as k^{-5} on subhorizon scales [14, 18].

Assuming that the full potential does not support resonance and solving Eq. (1) we find that in the quadratic limit the inflaton field evolves as $\varphi \sim \sin(mt)/t$ in the post-inflationary epoch. Furthermore, the scale factor behaves as $a(t) \sim t^{2/3}$ and the Hubble parameter decreases as $H \sim a^{-3/2}$, similar to the expansion in a matter-dominated universe [38].

If the inflaton coupling to other fields is small, this matter-dominated era can last for multiple e-folds. For example with a reheating temperature of $T_{\rm rh} \simeq 10^7 \, {\rm GeV}$, the universe grows by 24 e-folds [18]. During this period, sub-horizon density perturbations grow linearly with the scale factor and eventually collapse into gravitationally bound structures [14, 15].

At the end of slow-roll inflation, $\varphi_{\rm end} \sim M_{\rm Pl}$ and thus $H_{\rm end} \sim m$, so that a few e-folds after the end of inflation we have $m \gg H$, allowing the non-relativistic approximation of the Klein-Gordon equation on subhorizon scales. Additionally, large occupation numbers allow a classical

treatment of the inflaton field, which is often referred to as a condensate. In the absence of self-interactions or interactions with other fields, the inflaton condensate evolves solely under the influence of its own self-gravity. As demonstrated in Ref. [16], these conditions justify the use of the WKB approximation in that the Klein-Gordon-Einstein equation approaches its non-relativistic limit, the (comoving) Schrödinger-Poisson equations [39, 40]:

$$i\hbar\partial_t\psi = -\frac{\hbar^2}{2ma^2}\nabla^2\psi + m\psi V_N, \qquad (4)$$

$$\nabla^2 V_N = \frac{4\pi G}{a} \left(\rho - \bar{\rho} \right) \,. \tag{5}$$

Here, $\rho = |\psi|^2$ is the density of the scalar field with mean density $\bar{\rho}$.

Numerical simulations of the Schrödinger-Poisson equations [16] demonstrated the gravitational fragmentation and clustering of the inflaton field, but limited spatial resolution and box size prevented the computation of halo statistics or the detailed simulation of solitonic core formation¹. Their properties were estimated in Ref. [17] using a Press-Schechter analysis and the corehalo mass relation measured in FDM simulations [28], predicting characteristic masses of 10^{-3} kg for inflaton halos and 10^{-6} kg for their solitonic cores (inflaton stars), with typical overdensities reaching $\mathcal{O}(10^6)$.

Large N-body simulations in the Vlasov regime of gravitational clustering were reported in Ref. [18]. They confirmed the formation of inflaton halos with halo mass functions consistent with Press-Schechter models with a sharp-k filter. Moreover, the averaged halo density profiles were shown to agree well with NFW-fits, providing further evidence for the structural equivalence of nonlinear gravitational clustering in EMD and late-time cosmological structure formation in the collisionless kinetic regime.

We extend these N-body simulations by finely resolving pre-selected isolated inflaton halos to below the de Broglie wavelength $\lambda_{\rm dB} = 2\pi\hbar/(mv_{\rm vir})$ that is set by their virial velocity $v_{\rm vir}$. Implementing the hybrid method introduced in Ref. [29] within AXIONYX [41] enables us to solve the Schrödinger-Poisson equations on adaptively refined regular grids while using the standard N-body solver for most of the simulation volume. This reduces the computation time significantly while resolving the wave-like properties of the inflaton field in regions of interest, which cover only $1.5\times10^{-3}\%$ of the full simulation domain.

A. Classical wave approximation

The hybrid method relies on the reconstruction of the wave function from particle information at the N-body/Schrödinger-Poisson boundary. We employ the classical wave approximation (CWA) described in Ref. [29] for FDM structure formation to achieve this transition. In this hybrid scheme a classical wave function (CWF) is created from information provided by N-body particles. Apart from their masses m_i , positions \mathbf{x}_i and velocities \mathbf{v}_i , these particles also need to carry information about the wave function's complex phase. Applying periodic boundary conditions to the Schrödinger-Poisson equations, the initial phases S_i of the N-body particles in the simulation volume can be obtained from the initial particle velocity field $\mathbf{v} = a^{-1}\nabla S$ (in physical units) by solving

$$\nabla \cdot \mathbf{v} = a^{-1} \nabla^2 S \,, \tag{6}$$

with AXIONYX's Poisson solver. After initialization, the particle phases are evolved in each time step according to the Hamilton-Jacobi equation [29]

$$\frac{\mathrm{d}S_i}{\mathrm{d}t} = \frac{1}{2}\mathbf{v}_i^2 - V_N(\mathbf{x}_i). \tag{7}$$

Before a selected halo starts to collapse, the CWF is constructed in each subsequent time step at the Nbody/Schrödinger-Poisson boundary encompassing the halo under the assumption that interference effects can be neglected. This is justified in low-density regions with linear dynamics, where the Schrödinger-Vlasov correspondence is valid and wave-like effects are suppressed, but does not hold in the multi-streaming regime of a collapsing halo or filament. It is therefore important to construct the CWF before the collapse of non-linear structures and in a large enough volume in order to avoid boundary effects in regions of interest (cf. Fig. 1). Before each time step on the finite-difference level where the Schrödinger-Poisson equations are solved, the amplitude and the phase of the CWF are constructed at the boundaries. Its amplitude is given by [29]

$$|\psi(\mathbf{x})| = \left(\sum_{i} W(\mathbf{x} - \mathbf{x}_{i})\right)^{1/2}, \qquad (8)$$

where the particle masses are smoothed by the mass conserving interpolation kernel

$$W(\mathbf{x} - \mathbf{x}_i) = m_i \frac{3}{\pi \xi^3} \left(1 - \frac{|\mathbf{x} - \mathbf{x}_i|}{\xi} \right)$$
(9)

for $|\mathbf{x} - \mathbf{x}_i| < \xi$ and 0 elsewhere. Thus, ξ serves as a smoothing radius for the interpolation of the particles onto the grid.

The phase $S(\mathbf{x})$ is the argument of the superposition of particles weighted by their interpolation kernel and given

¹ In principle one could evolve the inflaton field via the Einstein-Klein-Gordon equations but it is computationally costly to do this over many *e*-folds and there is also no reason to use the full formalism, given that the non-relativistic approximation is valid.

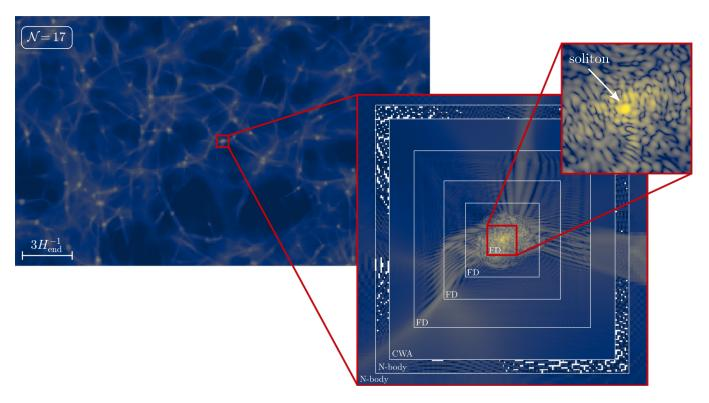


FIG. 1. Scaled sequence of the inflaton density $\mathcal{N}=17$ e-folds after the end of inflation. The rectangular region shows the projected inflaton density of 15% of the full simulation box centered on a selected halo. A slice through the maximum density of the halo illustrates the setup of several refinement levels in our simulation. Note that the white space in the last N-body level correspond to cells without any particles. Compared to the root grid the spatial resolution of the finest finite-difference (FD) level, which is displayed in an enlargement in the upper right panel, is increased by a factor of $2^8 = 256$. One can clearly recognize the interference patterns in the filaments, the granular structure inside the collapsed inflaton halo and the solitonic core in its center.

$$S(\mathbf{x}) = \frac{\hbar}{m} \arg \left(\sum_{i} \sqrt{W(\mathbf{x} - \mathbf{x}_{i})} e^{i[S_{i} + \mathbf{v}_{i} \cdot a(\mathbf{x} - \mathbf{x}_{i})]m/\hbar} \right).$$
(10)

B. Simulation Setup

We use the same model parameters and unit system as in our previous N-body simulations of the matter-dominated ($\Omega_m=1$) post-inflationary era [18]. Explicitly, we assume the quadratic potential of Eq. (3), $\varphi_{\rm end}\approx M_{\rm Pl}$ and $H_{\rm end}\approx m/\sqrt{6}$ at the end of inflation, where $m=6.35\times 10^{-6}\,M_{\rm Pl}$ is the inflaton mass. The comoving length unit l_u of our simulations is determined by the physical size of the horizon $\mathcal{N}=20$ e-folds after the end of inflation, i.e. $l_u=e^{20}H_{\rm end}^{-1}=1.51\times 10^{-20}\,{\rm m}$. Setting the mass unit $m_u=10^{-10}\,{\rm g}$ and choosing the time unit $t_u=7.23\times 10^{-24}\,{\rm s}$, the gravitational constant is $G=10^{-10}\,l_u^3/(m_ut_u^2)$. The Hubble parameter and the mean density $\mathcal{N}=20$ e-folds after inflation are $H_{20}=6.49\,t_u^{-1}$ and $\bar{\rho}=5.02\times 10^{10}\,m_u/l_u^3$, respectively. The comoving length of our simulation box is set

to
$$L = 50 l_u$$
.

We make use of one further stratagem to ensure that the numerical simulations are tractable. The overall cosmological parameters are set relative to the choice $m=6.35\times 10^{-6}\,M_{\rm Pl}$, as noted above. However, we artificially increase $\lambda_{\rm dB}$ in the simulations by reducing m by a factor of 80, so that $\hbar/m=9.84\times 10^{-3}\,l_u^2/t_u$. This increases the lengths at which wave effects become apparent and reduces the number of nested levels we need to resolve, and allows a larger timestep within the simulation. Taken together these choices prevent the simulations from becoming computationally intractable. This approach is justifiable given the scaling symmetry [42] of the Schrödinger-Poisson equations which maps soliton quantities to rescaled inflaton masses. Hence, our results are qualitatively independent of the inflaton mass.

We use the same matter power spectrum as in Ref. [18] (see Fig. 2 therein) to create the initial conditions for our simulations starting $\mathcal{N}=14$ e-folds after the end of inflation. The power spectrum of density perturbations was computed numerically in Ref. [14] over a wide range of k. Since the nonlinear evolution of the density perturbations is not sensitive to its precise form, it is sufficient to interpolate between the super- and subhorizon limits of the power spectrum [17, 18].

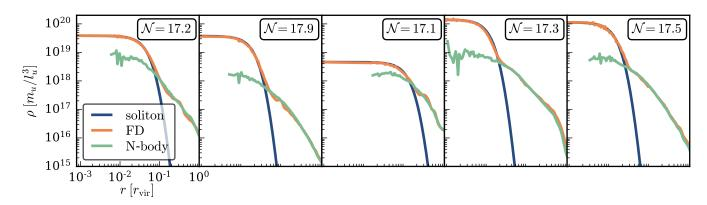


FIG. 2. Radial density profiles of five simulated halos at different number of e-folds \mathcal{N} after the end of inflation. The orange curves represent the profiles from solving the Schrödinger-Poisson equations with the finite-difference method while the blue curves are given by the theoretical soliton density profiles from Eq. (11). For comparison, the halo profiles from a pure N-body simulation are shown in green.

The 512^3 unigrid N-body simulations described in Ref. [18] are used to determine the Lagrange patches of five isolated halos that experience no major mergers during the entire simulation time. In five separate simulations, these regions are individually refined with two additional static refinement levels with a comoving side length of up to $7.5\,l_u$. The number of particles in these regions is increased accordingly. We employ Music [43] to generate particle positions and velocities for these nested initial conditions.

Initially, the particles are in the single-streaming regime and can be evolved with the N-body solver until $\mathcal{N} \approx 16.5$ without further refinement. As the selected halos start to collapse, we add three additional refinement levels tracing the halos' central positions. The first is an additional N-body level, followed by a level with a cubic grid of comoving side length $1.5\,l_u$ on which the CWF is constructed with $\xi=6\,\Delta x$, where Δx denotes the level's cell width. The initial CWF is interpolated onto the finest level and then evolved with the Schrödinger-Poisson equations, via a fourth-order Runge-Kutta algorithm [23]. The evolution of the N-body particles is tracked inside the Schrödinger-Poisson domain but the source of gravity is the density $\rho=|\psi|^2$ of the wave function.

Once the halo has formed up to three additional finitedifference levels are added (the level setup is illustrated in Fig. 1) to ensure that the de Broglie wavelength is resolved throughout our simulations. This yields a total of eight refinement levels with a refinement factor of two at each step, six of which dynamically trace the position of the selected halo.

III. SIMULATION RESULTS

Our zoom-in simulations are related to five halos covering a mass range between $8.5\,\mathrm{g}$ and $225\,\mathrm{g}$ at $\mathcal{N}=17.3$. Analogously to FDM halos, a solitonic core forms in the

center of each collapsing inflaton halo surrounded by incoherent granular density fluctuations, as shown in Fig. 1.

The solitonic core is identified by its radial density profile [28]

$$\rho_*(r) \simeq \rho_{*,0} \left(1 + 0.091 \left(\frac{r}{r_*} \right)^2 \right)^{-8} ,$$
(11)

where r_* is the (physical) core radius at which the density has dropped to half of its central value

$$\rho_{*,0} = 3.3 \times 10^{13} \left(\frac{1.546 \times 10^{22} \,\text{eV}}{m} \right)^2 \left(\frac{10^{-3} \, l_u}{r_*} \right)^4 \frac{m_u}{l_u^3} \,. \tag{12}$$

In Fig. 2 we show radial density profiles centered around the point of maximal density of the five simulated halos at different \mathcal{N} . They are well fitted by Eq. (11) in the innermost region, transitioning to outer profiles indistinguishable from the results of the corresponding pure N-body simulations. This confirms the hypothesized existence of inflaton stars in the post-inflationary universe [17] and demonstrates the validity of the Schrödinger-Vlasov correspondence in the outer parts of the halos.

The velocity distributions of the lowest-, highest- and a medium-mass halo from our sample are shown in Fig. 3 for both the wave function ψ within a cube defined by the halo's virial radius $r_{\rm vir}$ and for the corresponding pure N-body simulation. The former is given by [29]

$$f(\mathbf{v}) = \frac{1}{N} \left| \int d^3 \mathbf{x} \exp\left(-im\mathbf{v} \cdot \mathbf{x}/\hbar\right) \psi(\mathbf{x}) \right|^2, \quad (13)$$

where N is a normalization factor. Here, $r_{\rm vir}$ defines a sphere around the halo's center with mean density $\Delta_{\rm vir} \bar{\rho}$ and $\Delta_{\rm vir} = 18\pi^2$ for a matter-dominated universe. The halo's virial mass is then given by $M_{\rm vir} = 4\pi/3\Delta_{\rm vir}\bar{\rho}r_{\rm vir}^3$ defining its virial velocity as $v_{\rm vir} = (GM_{\rm vir}/r_{\rm vir})^{1/2}$.

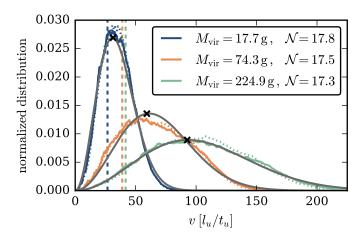


FIG. 3. Velocity spectra of three halos inside their respective virial radii for the wave function (solid) and for N-body particles (dotted) in the same region. Fits of Maxwellian distribution functions (cf. Eq. (14)) are displayed in grey. The vertical dashed lines show the soliton velocities v_{*} . The crosses mark $v_{\rm vir}$ of the respective halos. They closely align with the peaks of the Maxwellian distribution.

These velocity distributions are almost indistinguishable, again confirming the Schrödinger-Vlasov correspondence, and are well fitted by a Maxwellian distribution

$$f_M(v)dv = 3\left(\frac{6}{\pi}\right)^{1/2} \frac{v^2}{v_0^3} \exp\left(-\frac{3}{2}\frac{v^2}{v_0^2}\right) dv,$$
 (14)

with free parameter v_0 . They peak at $v_{\text{vir}} = (2/3)^{1/2}v_0$. It was previously found that the core radii r_* are correlated with the peaks of the velocity distributions of their host halos,

$$r_* = \frac{2\pi}{7.5} \frac{\hbar}{mv_{\rm vir}} \,, \tag{15}$$

once the cores are in virial equilibrium $(2E_{\rm kin} + E_{\rm pot} = 0)$ with their surroundings [30, 41]. In practice, this means that the soliton velocity satisfies $v_* = v_{\rm vir}$ [24]. We use Eq. (15) to compute v_* from r_* ; these are displayed as vertical dashed lines in Fig. 3. While the soliton velocities inside the lower-mass halos agree well with $v_{\rm vir}$ at their respective \mathcal{N} , v_* of the heaviest halo at an earlier time is only half the peak velocity, implying that this core needs to double its mass before reaching virial equilibrium (cf. Eq. (17)).

We define the mass of a solitonic core as the mass enclosed by r_* [44],

$$M_* = 3.9251 \frac{\hbar^2}{Gr_* m^2} \,. \tag{16}$$

For the density profiles shown in Fig. 2 we find core masses ranging from $0.95\,\mathrm{g}$ to $1.90\,\mathrm{g}$. Inserting r_* from Eq. (16) into Eq. (15), one obtains a relation between the core mass and the virial velocity of the halo:

$$M_* = 4.69 \frac{\hbar}{m} \frac{v_{\text{vir}}}{G} \,. \tag{17}$$

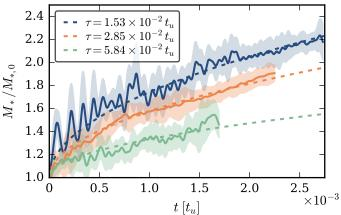


FIG. 4. Mass increase of three solitonic cores relative to their mass $M_{*,0}$ at formation. Due to the strong oscillations of the solitons the simulation data was smoothed with a Gaussian kernel with a standard deviation of $\sigma=2\times 10^{-5}\,t_u$. The mean and its 1σ deviation band are displayed by the solid lines and the shaded regions, respectively. As shown by the dashed lines, the mass growth obeys Eq. (19) with time scale τ given by Eq. (18).

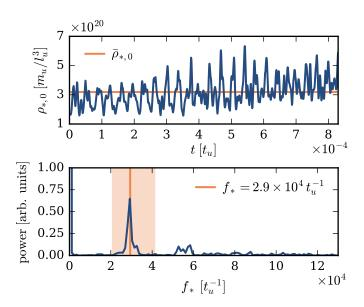


FIG. 5. Top: Central soliton density as a function of time. Bottom: Its corresponding power spectrum. Boundaries of the shaded region are determined by the quasi-normal frequencies (see Eq. (20)) using the maximum and minimum $\rho_{*,0}$. The spectrum peaks at the frequency $f_* = 2.9 \times 10^4 t_u$ corresponding to $\bar{\rho}_{*,0}$.

Since Eq. (17) is only accurate when the soliton radii approach Eq. (15) the core masses from the two lighter halos in Fig. 3 are 15% and 35% smaller than expected from Eq. (17), while the most massive core has only half of its expected mass.

Fig. 4 shows the mass increase of the respective solitonic core inside a low-mass (blue), a medium-mass (or-

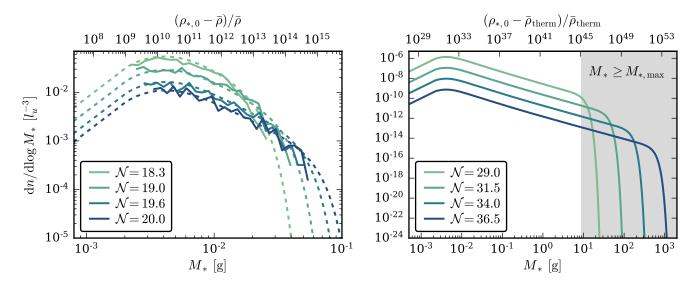


FIG. 6. Inflaton star mass function at different number of e-folds \mathcal{N} after the end of inflation for an inflaton mass of $m=6.35\times 10^{-6}\,M_{\rm Pl}$. Left: solid lines represent the ISMF derived from the numerically obtained IHMF in Ref. [18] while dashed lines display the corresponding mass functions from the Press-Schechter formalism. The upper axis shows the inflaton star overdensity which can be calculated from their mass. Right: ISMF from Press-Schechter theory until thermalization at $T=1\,{\rm TeV}$ ($\mathcal{N}=36.5$) with overdensities relative to the mean density $\bar{\rho}_{\rm therm}$ at thermalization. The grey shaded area highlights masses larger than $M_{*,\rm max}$ (see Eq. (21)).

ange) and a high-mass halo (green). The soliton masses are normalized by their initial masses $M_{*,0}$ when the radial density profile starts to be well described by the soliton profile defined in Eq. (11). The growth rate depends on the condensation time scale [34]

$$\tau = \frac{0.7\sqrt{2}}{12\pi^3} \left(\frac{m}{\hbar}\right)^3 \frac{v_{\text{vir}}^6}{G^2 \rho^2 \Lambda}, \tag{18}$$

where $\Lambda = \log(mv_{\rm vir}r_{\rm vir}/\hbar)$ is the Coulomb logarithm and $\rho = \Delta_{\rm vir}\bar{\rho}$ is the mean density of the host halo. Computing τ at soliton formation time, we recover the expected growth rate [34, 35, 45]

$$M_* = M_{*,0} \left[c \left(\frac{t}{\tau} \right)^{1/2} + 1 \right],$$
 (19)

where $c \simeq 3$ was determined from fitting Eq. (19) to the growth curves. As is noticeable from Fig. 4 and expected from Eqs. (18) and (19), larger halo masses lead to larger values of τ and thus to a relatively slower mass growth of the solitonic core. It was conjectured in Ref. [35] and confirmed in Ref. [45] that the mass growth proportional to $\sim t^{1/2}$ comes to an end once the soliton is in virial equilibrium with its halo and that it afterwards proceeds with the reduced growth rate $\sim t^{1/8}$. However, our simulations are limited by spatial resolution and it is too computationally expensive to verify this in our setup.

From Fig. 4 we see that strong soliton oscillations cause M_* to vary over time by up to 20%. In agreement with previous studies (cf. Refs. [29, 35, 41]) the frequency spectra of the oscillations peak at the quasi-normal mode

of the excited solitons [42]

$$f_* = 5.2 \times 10^4 \left(\frac{\bar{\rho}_{*,0}}{10^{21} m_u/l_u^3}\right)^{1/2} t_u^{-1},$$
 (20)

where $\bar{\rho}_{*,0}$ is the time-averaged value of $\rho_{*,0}$. A representative frequency analysis is shown in Fig. 5.

IV. INFLATON STAR MASS FUNCTION

The mass distribution of inflaton stars can be predicted using the mass distribution of inflaton halos and their radii at different times found in the N-body simulations in Ref. [18]. We compute the expected mass of an inflaton star in each halo with Eq. (17). The resulting inflaton star mass function (ISMF) $dn/d\log M_*$, defined as the comoving number density of inflaton stars per logarithmic mass interval², is shown in the left panel of Fig. 6 from $\mathcal{N}=18.3$ to $\mathcal{N}=20.0$. Inserting the obtained masses M_* into Eqs. (12) and (16) we relate them to their central densities and determine their overdensities relative to the mean density $\bar{\rho}$. As is evident from the upper axis in the left panel of Fig. 6, the distribution of overdensities associated with inflaton stars when $\mathcal{N}=20.0$ peaks at around 10^{10} and can reach values as high as 10^{15} before dropping super-exponentially.

Note that a similar procedure is also applicable to determine the mass distributions of solitonic cores in FDM halos and axion stars in axion miniclusters, respectively.

The IHMF matches predictions [18] from the Press-Schechter formalism [36] with a sharp-k filter [17, 46, 47]. Assuming that each halo contains an inflaton star with a mass given by Eq. (17), the ISMF retains in general the shape of the Press-Schechter-IHMF but is shifted to correspondingly smaller masses. As evident from the left panel in Fig. 6, the corresponding ISMFs agree with each other at different \mathcal{N} . This allows to extrapolate the ISMF and their distribution of overdensities to even later times in the post-inflationary universe, as shown in the right panel of Fig. 6. Assuming that thermalization occurs at a temperature of 1 TeV, the early matter-dominated epoch lasts for $\mathcal{N} = 36.5$ e-folds (see Eq. (7) in Ref. [18]) allowing typical overdensities at the center of inflaton stars to be as large as 10^{32} at the end of the matter dominated phase.

An inflaton star, like any boson star, has a maximum possible mass, beyond which its radius approaches the Schwarzschild radius $r_{\rm S} = 2GM/c^2$. Applying the uncertainty principle to an inflaton star with maximum momentum p = mc and size $r_{\rm S}$, one obtains an estimate for the upper mass limit [48–50]

$$M_{*,\text{max}} = \frac{1}{2} \frac{\hbar}{m} \frac{c}{G}, \qquad (21)$$

above which an inflaton star becomes gravitationally unstable, potentially dispersing or collapsing into a black hole depending on the details of its prior evolution [49, 51]. As is shown in the right panel of Fig. 6, this condition is met for $\mathcal{N} \geq 29$ e-folds after the end of inflation.

Integrating the ISMF yields an estimate for the mass $M_{*,\text{tot}}$ per unit volume that is attributed to the sum of the masses of all inflaton stars,

$$M_{*,\text{tot}} = \int_0^{M_{*,\text{max}}} \frac{\mathrm{d}n}{\mathrm{d}\log M_*} \,\mathrm{d}M_*.$$
 (22)

While the fraction of mass that is bound in inflaton halos rapidly converges to 70% already at $\mathcal{N}=25$, we find that the mass fraction of inflaton stars decreases linearly with scale factor from 10^{-5} at $\mathcal{N}=20.0$ to 10^{-12} at $\mathcal{N}=36.5$. This is reasonable since overall $\mathrm{d}n/\mathrm{d}\log M_*\sim a^{-1}$ while the cutoff at the high-mass end of the ISMF (see right panel of Fig. 6), which effectively acts as the upper limit in Eq. (22) when $M_{*,\mathrm{max}}$ is not yet reached, increases only weakly with a.

Setting the lower limit in the integral to $M_{*,\rm max}$ and integrating to $M_{\star} \to \infty$ yields the integrated mass of inflaton stars with $M \geq M_{*,\rm max}$. The maximal fraction of 3×10^{-11} is reached at $\mathcal{N}=30$, afterwards it decreases. Importantly, this quantity is not the mass fraction of black holes since (i) not every unstable inflaton star collapses into a black hole and (ii) this approach does not capture black hole evolution via accretion, mergers or evaporation. With maximal possible masses of only 1 kg assuming thermalization at $T=1\,\mathrm{TeV}$, any such black holes would evaporate in less than $10^{-18}\,\mathrm{s}$ [52].

V. CONCLUSIONS

Using a hybrid method combining an N-body scheme at large scales with a finite-difference solver for the Schrödinger-Poisson equations at small scales we have performed highly refined simulations of the effective matter-dominated era in the post-inflationary universe. This allows us to extend the N-body simulations in Ref. [18] to much smaller length scales by zooming into selected halos to properly resolve their interior structure. Taking a sample of five halos with masses ranging from 8.5 g to 225 g at $\mathcal{N}=17.3$ e-folds after the end of inflation, we confirm the existence of solitonic cores (inflaton stars) in the very early universe.

In agreement with their late-time analogs in FDM halos [27–29] and axion miniclusters [35], we find that inflaton stars are subject to strong quasi-normal oscillations and that their masses after formation increase as $t^{1/2}$. The radial density profiles in the outer regions of the simulated halos and the velocity distribution inside them are consistent with their counterparts in pure N-body simulations, confirming the validity of the Schrödinger-Vlasov correspondence on scales larger than the de Broglie wavelength.

Making use of the IHMF from our previous N-body simulations [18] and the Press-Schechter formalism we predict the mass distribution of inflaton stars in the post-inflationary universe until thermalization. At $\mathcal{N}=20$ the mass contained in inflaton stars constitutes $\sim 10^{-5}$ of the total mass while 70% of the mass is bound in inflaton halos. Since halo masses increase over time, the inflaton star masses rise according to Eq. (17). Eventually, they reach the upper mass limit $M_{*,\text{max}}$, suggesting that they can collapse into a PBH [53–56]. However, the mass fraction of collapsed inflaton stars is less than 10^{-10} .

Given their masses, all these black holes evaporate prior to Big Bang Nucleosynthesis. Any particle coupled to gravity whose mass is lower than the current Hawking temperature will be radiated by a decaying black hole [57]. This includes any stable particles within the overall spectrum of ultra-high energy physics, whether or not they couple directly to the inflaton. As a consequence, a decaying PBH population creates an alternative mechanism to generate dark matter [58–63]. Conversely, massless states could contribute to dark radiation [52, 62]. This primordial black hole formation mechanism was discussed in a recent paper by Padilla et al. [50] and a full analysis (and its consistency with other formation mechanisms posited for the post-inflationary universe [64–68]) is an obvious avenue for future work. Likewise, detailed studies of the onset and ultimate consequences of solitons exceeding the bound of Eq. (21) is an important topic, which will require fully relativistic simulations [51].

Whether or not black holes form after the inflaton stars become unstable, the formation and interaction of inflaton halos and inflaton stars will source gravitational waves [69]. The resulting gravitational radiation would contribute to a (high frequency) stochastic gravitational wave background that may be detectable with future experiments [70] and this is likewise a fruitful topic for further analysis.

Observational constraints suggest that the inflationary potential is sub-quadratic for large field values, and nonquadratic contributions can lead to a phase of parametric resonance immediately after the end of inflation. Resonance reprocesses the initial spectrum and this could significantly accelerate the formation of gravitationally bound structures. Thus, one can expect a rich phenomenology of inflaton halos and inflaton stars prior to thermalization in a broad class of inflationary scenarios, provided the reheating temperature is sufficiently low. Moreover, if the inflaton has (weak) self-couplings during this phase, the Schrödinger-Poisson equations will need to be generalized to the Gross-Pitaevskii equations to capture them. Separately, there are likely analogues of the resonant decay of axion stars into photons [71, 72] for inflaton stars coupled to external fields.

In this paper we have taken steps towards building a full understanding of the rich nonlinear dynamics that can occur in the post-inflationary universe. These arise in the simplest inflationary models, but there is still much left to understand. This includes the possibility of black hole formation and the consequences of both the inflaton self-coupling, its interactions with other fields, and the processes responsible for thermalizing the universe.

ACKNOWLEDGEMENTS

We thank Mateja Gosenca, Peter Hayman, Shaun Hotchkiss, and Emily Kendall for useful discussions. Computations described in this work were performed with resources provided by the North-German Supercomputing Alliance (HLRN). We acknowledge the yt toolkit [73] that was used for the analysis of numerical data. RE acknowledges support from the Marsden Fund of the Royal Society of New Zealand. JCN acknowledges a Julius von Haast Fellowship Award provided by the New Zealand Ministry of Business, Innovation and Employment and administered by the Royal Society of New Zealand. BS acknowledges support by the Deutsche Forschungsgemeinschaft and by grant PGC2018-095328-B-I00(FEDER/Agencia estatal de investigación).

- [1] A. Starobinsky, Physics Letters B 91, 99 (1980).
- [2] A. H. Guth, Phys. Rev. D 23, 347 (1981).
- [3] A. Linde, Physics Letters B 108, 389 (1982).
- [4] A. Linde, Physics Letters B 129, 177 (1983).
- [5] J. H. Traschen and R. H. Brandenberger, Phys. Rev. D 42, 2491 (1990).
- Y. Shtanov, J. H. Traschen, and R. H. Brandenberger, Phys. Rev. **D51**, 5438 (1995), arXiv:hep-ph/9407247 [hep-ph].
- [7] L. Kofman, A. Linde, and A. A. Starobinsky, Phys. Rev. D 56, 3258 (1997).
- [8] K. D. Lozanov and M. A. Amin, Phys. Rev. Lett. 119, 061301 (2017), arXiv:1608.01213 [astro-ph.CO].
- [9] M. Gleiser, Phys. Rev. D 49, 2978 (1994), arXiv:hep-ph/9308279.
- [10] E. J. Copeland, M. Gleiser, and H. R. Muller, Phys. Rev. D 52, 1920 (1995), arXiv:hep-ph/9503217.
- [11] M. A. Amin, R. Easther, and H. Finkel, Journal of Cosmology and Astroparticle Physics 2010, 001 (2010).
- [12] M. A. Amin, R. Easther, H. Finkel, R. Flauger, and M. P. Hertzberg, Phys. Rev. Lett. 108, 241302 (2012).
- [13] K. D. Lozanov and M. A. Amin, Phys. Rev. D 97, 023533 (2018), arXiv:1710.06851 [astro-ph.CO].
- [14] R. Easther, R. Flauger, and J. B. Gilmore, JCAP 1104, 027 (2011), arXiv:1003.3011 [astro-ph.CO].
- [15] K. Jedamzik, M. Lemoine, and J. Martin, Journal of Cosmology and Astroparticle Physics 2010, 034 (2010).
- [16] N. Musoke, S. Hotchkiss, and R. Easther, Phys. Rev. Lett. 124, 061301 (2020), arXiv:1909.11678 [astro-ph.CO].
- [17] J. C. Niemeyer and R. Easther, Journal of Cosmology and Astroparticle Physics 2020, 030 (2020).

- [18] B. Eggemeier, J. C. Niemeyer, and R. Easther, Phys. Rev. D 103, 063525 (2021).
- [19] A. R. Liddle and S. M. Leach, Phys. Rev. D 68, 103503 (2003), arXiv:astro-ph/0305263.
- [20] P. Adshead and R. Easther, JCAP 10, 047 (2008), arXiv:0802.3898 [astro-ph].
- [21] P. Adshead, R. Easther, J. Pritchard, and A. Loeb, JCAP 02, 021 (2011), arXiv:1007.3748 [astro-ph.CO].
- [22] W. Hu, R. Barkana, and A. Gruzinov, Phys. Rev. Lett. 85, 1158 (2000).
- [23] B. Schwabe, J. C. Niemeyer, and J. F. Engels, Phys. Rev. D 94, 043513 (2016).
- [24] J. C. Niemeyer, Progress in Particle and Nuclear Physics 113, 103787 (2020).
- [25] L. M. Widrow and N. Kaiser, ApJ 416, L71 (1993).
- [26] C. Uhlemann, M. Kopp, and T. Haugg, Phys. Rev. D 90, 023517 (2014).
- [27] H.-Y. Schive, T. Chiueh, and T. Broadhurst, Nature Phys. 10, 496 (2014), arXiv:1406.6586 [astro-ph.GA].
- [28] H.-Y. Schive, M.-H. Liao, T.-P. Woo, S.-K. Wong, T. Chiueh, T. Broadhurst, and W.-Y. P. Hwang, Phys. Rev. Lett. 113, 261302 (2014).
- [29] J. Veltmaat, J. C. Niemeyer, and B. Schwabe, Phys. Rev. D98, 043509 (2018), arXiv:1804.09647 [astro-ph.CO].
- [30] P. Mocz, M. Vogelsberger, V. H. Robles, J. Zavala, M. Boylan-Kolchin, A. Fialkov, and L. Hernquist, Monthly Notices of the Royal Astronomical Society 471, 4559 (2017), https://academic.oup.com/mnras/article-pdf/471/4/4559/19609125/stx1887.pdf.
- [31] P. Mocz, L. Lancaster, A. Fialkov, F. Becerra, and P.-H. Chavanis, Phys. Rev. D 97, 083519 (2018).
- [32] I. I. Tkachev, Soviet Astronomy Letters 12, 305 (1986).
- [33] I. Tkachev, Physics Letters B **261**, 289 (1991).

- [34] D. G. Levkov, A. G. Panin, and I. I. Tkachev, Phys. Rev. Lett. 121, 151301 (2018).
- [35] B. Eggemeier and J. C. Niemeyer, Phys. Rev. D 100, 063528 (2019), arXiv:1906.01348 [astro-ph.CO].
- [36] W. H. Press and P. Schechter, ApJ 187, 425 (1974).
- [37] Y. Akrami et al. (Planck), Astron. Astrophys. 641, A10 (2020), arXiv:1807.06211 [astro-ph.CO].
- [38] A. Albrecht, P. J. Steinhardt, M. S. Turner, and F. Wilczek, Phys. Rev. Lett. 48, 1437 (1982).
- [39] R. Ruffini and S. Bonazzola, Phys. Rev. 187, 1767 (1969).
- [40] Y. Nambu and M. Sasaki, Physical Review D 42, 3918 (1990).
- [41] B. Schwabe, M. Gosenca, C. Behrens, J. C. Niemeyer, and R. Easther, Phys. Rev. D 102, 083518 (2020).
- [42] F. S. Guzman and L. A. Urena-Lopez, Phys. Rev. D D69, 124033 (2004).
- [43] O. Hahn and T. Abel, Monthly Notices of the Royal Astronomical Society 415, 2101 (2011).
- [44] L. Hui, J. P. Ostriker, S. Tremaine, and E. Witten, Phys. Rev. D 95, 043541 (2017).
- [45] J. Chen, X. Du, E. W. Lentz, D. J. E. Marsh, and J. C. Niemeyer, (2020), arXiv:2011.01333 [astro-ph.CO].
- [46] A. Schneider, R. E. Smith, and D. Reed, Monthly Notices of the Royal Astronomical Society 433, 1573 (2013).
- [47] A. Schneider, Monthly Notices of the Royal Astronomical Society 451, 3117 (2015).
- [48] S. L. Liebling and C. Palenzuela, Living Rev. Rel. 15, 6 (2012), arXiv:1202.5809 [gr-qc].
- [49] E. Seidel and W.-M. Suen, Phys. Rev. D 42, 384 (1990).
- [50] L. E. Padilla, J. C. Hidalgo, and K. A. Malik, (2021), arXiv:2110.14584 [astro-ph.CO].
- [51] T. Helfer, D. J. E. Marsh, K. Clough, M. Fairbairn, E. A. Lim, and R. Becerril, J. Cosmology Astropart. Phys. 2017, 055 (2017), arXiv:1609.04724 [astro-ph.CO].
- [52] D. Hooper, G. Krnjaic, and S. D. McDermott, JHEP 08, 001 (2019), arXiv:1905.01301 [hep-ph].
- [53] B. J. Carr and S. W. Hawking, Monthly Notices of the Royal Astronomical Society 168, 399 (1974), https://academic.oup.com/mnras/article-pdf/168/2/399/8079885/mnras168-0399.pdf.
- [54] B. J. Carr, ApJ **201**, 1 (1975).
- [55] A. M. Green, A. R. Liddle, and A. Riotto, Phys. Rev. D 56, 7559 (1997), arXiv:astro-ph/9705166 [astro-ph].
- [56] A. M. Green and K. A. Malik, Phys. Rev. D 64, 021301 (2001), arXiv:hep-ph/0008113 [hep-ph].

- [57] S. W. Hawking, Commun. Math. Phys. 43, 199 (1975),[Erratum: Commun.Math.Phys. 46, 206 (1976)].
- [58] T. Fujita, K. Harigaya, M. Kawasaki, and R. Matsuda, Phys. Rev. D 89, 103501 (2014).
- [59] O. Lennon, J. March-Russell, R. Petrossian-Byrne, and H. Tillim, Journal of Cosmology and Astroparticle Physics 2018, 009 (2018).
- [60] R. Allahverdi, J. Dent, and J. Osinski, Phys. Rev. D 97, 055013 (2018).
- [61] L. Morrison, S. Profumo, and Y. Yu, Journal of Cosmology and Astroparticle Physics 2019, 005 (2019).
- [62] I. Masina, Eur. Phys. J. Plus 135, 552 (2020), arXiv:2004.04740 [hep-ph].
- [63] A. Cheek, L. Heurtier, Y. F. Perez-Gonzalez, and J. Turner, (2021), arXiv:2107.00013 [hep-ph].
- [64] M. Y. Khlopov, B. A. Malomed, and Y. B. Zeldovich, Monthly Notices of the Royal Astronomical Society 215, 575 (1985), https://academic.oup.com/mnras/articlepdf/215/4/575/4082842/mnras215-0575.pdf.
- [65] T. Harada, C.-m. Yoo, K. Kohri, K.-i. Nakao, and S. Jhingan, ApJ 833, 61 (2016), arXiv:1609.01588 [astro-ph.CO].
- [66] J. C. Hidalgo, J. De Santiago, G. German, N. Barbosa-Cendejas, and W. Ruiz-Luna, Phys. Rev. D 96, 063504 (2017), arXiv:1705.02308 [astro-ph.CO].
- [67] B. Carr, K. Dimopoulos, C. Owen, and T. Tenkanen, Phys. Rev. D 97, 123535 (2018), arXiv:1804.08639 [astroph.CO].
- [68] J. Martin, T. Papanikolaou, and V. Vennin, J. Cosmology Astropart. Phys. 2020, 024 (2020), arXiv:1907.04236 [astro-ph.CO].
- [69] K. Jedamzik, M. Lemoine, and J. Martin, Journal of Cosmology and Astroparticle Physics 2010, 021 (2010).
- [70] N. Aggarwal et al., (2020), arXiv:2011.12414 [gr-qc].
- [71] M. P. Hertzberg and E. D. Schiappacasse, JCAP 11, 004 (2018), arXiv:1805.00430 [hep-ph].
- [72] D. G. Levkov, A. G. Panin, and I. I. Tkachev, Phys. Rev. D 102, 023501 (2020), arXiv:2004.05179 [astro-ph.CO].
- [73] M. J. Turk, B. D. Smith, J. S. Oishi, S. Skory, S. W. Skillman, T. Abel, and M. L. Norman, APJS 192, 9 (2011), arXiv:1011.3514 [astro-ph.IM].