Stochastic Learning Rate Optimization in the Stochastic Approximation and Online Learning Settings

Theodoros Mamalis

Department of Electrical and Computer Engineering University of Illinois at Urbana-Champaign 306 N Wright St, Urbana, IL 61801, USA mamalis2@illinois.edu

Dušan Stipanović

Coordinated Science Laboratory University of Illinois at Urbana-Champaign 1308 W Main St, Urbana, IL 61801, USA dusan@illinois.edu

Petros Voulgaris

Department of Mechanical Engineering University of Nevada Reno, NV 89557, USA pvoulgaris@unr.edu

Abstract

In this work, multiplicative stochasticity is applied to the learning rate of stochastic optimization algorithms, giving rise to stochastic learning-rate schemes. In-expectation theoretical convergence results of Stochastic Gradient Descent equipped with this novel stochastic learning rate scheme under the stochastic setting, as well as convergence results under the online optimization settings are provided. Empirical results consider the case of an adaptively uniformly distributed multiplicative stochasticity and include not only Stochastic Gradient Descent, but also other popular algorithms equipped with a stochastic learning rate. They demonstrate noticeable optimization performance gains, with respect to their deterministic-learning-rate versions.

1 Introduction

Machine learning models today range from simple linear regression to deep neural networks. These models try to capture the underlying behavior of systems which produce outputs y when given inputs x. The performance of these models is usually measured via a loss function $\ell(h(x;\theta),y)$ where h(.;.) is the predicted output of the model for an input x for given model parameters $\theta \in \mathbb{R}^d$. Then, if the joint distribution P of x and y is known, the estimates θ are the minimizers of the expected loss $\mathbb{E}_{x,y\sim P}[\ell(h(x;\theta),y)]$. Nonetheless, complete knowledge of P is absent in most practical scenarios, and a limited set of training data is available instead. In that case, an estimate of the expected loss

This work is supported by the grant from the National Robotics Initiative grant titled "NRI: FND:COLLAB: Multi-Vehicle Systems for Collecting Shadow-Free Imagery in Precision Agriculture" (grant no.2019-04791/project accession no. 1020285) from the USDA National Institute of Food and Agriculture.

is minimized, known as the empirical loss function, giving rise to the empirical loss minimization (ERM) problem:

$$\min_{\theta \in R^d} \frac{1}{n} \sum_{i=1}^n \ell(h(x_i; \theta), y_i), \tag{1}$$

where the sequence $\{(x_i, y_i)\}_{i=1}^n$ denotes the available training data.

Then, if ξ represents a random sample from the the available training data, let the loss function as a composition of $\ell(.,.)$ and h(.,.) be denoted by $L(\theta;\xi)$. Also let $f(\theta) := \mathbb{E}_{\xi}[L(\theta,\xi)]$. This yields a stochastic optimization setting where the computed gradient $g(\theta,\xi)$ is a function of the true gradient $\nabla f(\theta)$. If the former is assumed to be an unbiased estimator of the latter as in this work, then:

$$\mathbb{E}_{\xi_t}[g(\theta_t, \xi_t)] = \nabla f(\theta_t), \tag{2}$$

where ξ_t and θ_t are independent. Due to its simplicity, cost-effectiveness and well studied properties, one of the most commonly used algorithms for ERM is stochastic gradient descent (SGD) originally developed in Robbins and Monro [1951], which iteratively gives an estimate of θ in (1) via the rule:

$$\theta_{t+1} = \theta_t - a_t g_t, \tag{3}$$

for $t = 1, 2, \cdots$ and where g_t is short for $g(\theta_t, \xi_t)$. This rule will be referred to as original SGD or simply SGD throughout the paper.

Even though commonly the learning rate a_t is taken to be deterministic, the novelty in this work is that it introduces the setting where the learning rate in SGD becomes stochastic, by equipping it with multiplicative stochasticity. That is, the learning rate now becomes $a_t = \eta_t u_t$ (where e.g., $\eta_t = a/\sqrt{t}$ or $\eta_t = a$, with a a positive constant; with some abuse of terminology, η_t will be referred to as step size) and u_t is a random variable, referred to as stochastic factor (SF) in the rest of the paper. A Multiplicative-Stochastic-Learning-Rate is referred to as MSLR.

In general, it has been observed that minimization performance can be noticeably improved under appropriate learning schemes e.g., under deterministic adaptive learning rate schemes. Examples include ADAM Kingma and Ba [2015] and some variants (e.g., AMSGrad Reddi et al. [2018] or ADAMW Loshchilov and Hutter [2019]) or precursors (e.g. McMahan and Streeter [2010], Duchi et al. [2011]). This work demonstrates that performance can be significantly improved if instead of just adaptive, the learning rate becomes both adaptive and stochastic.

Convergence analysis in expectation but for deterministic learning rates has been studied in Bertsekas and Tsitsiklis [2000], Nemirovski et al. [2009], Moulines and Bach [2011], Ghadimi and Lan [2013], Bottou et al. [2018]. This work provides convergence results in-expectation for SGD using stochastic learning rate as well as results under the online learning framework (introduced in Zinkevich [2003]). It shows that with stochastic-learning-rates optimization performance is significantly improved, while providing similar technical results to the deterministic-learning-rate case. Convergence analysis in the almost-surely setting using stochastic learning rate schemes, and in specific MSLR, for algorithms including SGD has been done in Mamalis et al. [2021].

As discussed, both of the stochastic optimization and online learning settings will be investigated. This is because the main theme of the former is smoothness of the function $f(\theta)$, and not necessarily convexity, and the main theme of the latter is convexity and not necessarily smoothness. This provides results which characterize the convergence, and behaviour in general, of the algorithm under the assumptions of each setting.

Moreover, the analysis will allow for any SF distribution with bounded support. This includes resetting SF distributions that yield resetting learning rate schemes, which have been shown to improve optimization performance (O'Donoghue and Candes [2012], Loshchilov and Hutter [2017]). A Resetting-MSLR scheme will be referred to as RMSLR. If, moreover, its SF is uniformly distributed, the resetting learning rate scheme will be referred to as RUMSLR (e.g. as in Fig. 1).

The remainder of the paper is organized as follows. Section 2 provides the stochastic optimization setting of this work and provides the in-expectation convergence results. The online learning setting along with the respective convergence results is given in Section 3. Section 4 provides a discussion on RUMSLR and its particular SF along with a discussion on selecting the SF hyperparameters. In Section 5, the experimental results for various optimization algorithms using this RUMSLR scheme are presented and compared to the deterministic-learning rate case. Section 6 concludes the paper with paths for future work.

Resetting uniform distribution of u_t Initial support:0.8 to 1.2

Figure 1: Plot that illustrates the stochastic factor for an RUMSLR scheme with SF $u_t \sim \mathcal{U}(\sqrt[\epsilon_t]{c_1}, \sqrt[\epsilon_t]{c_2})$ where $\varepsilon_t = t \pmod{\beta} + 1$, and $c_1 = 0.8, c_2 = 1.2$. In this case, the value of the resetting parameter is $\beta = 100$, i.e. the distribution of u_t resets every 100 iterations to $\mathcal{U}(0.8, 1.2)$.

2 Stochastic Optimization Setting

This section will provide convergence results for stochastic-learning-rate SGD under the stochastic optimization setting, briefly discussed in Section 1. These results hold for both MSLR and RMSLR schemes. The following assumptions will be used in the theorems. Firstly, function $f(\theta)$ is L-smooth, i.e.:

$$f(\theta) \le f(\theta') + \nabla f(\theta')^T (\theta - \theta') + \frac{L}{2} \|\theta - \theta'\|^2, \tag{4}$$

for all $\theta', \theta \in \mathbb{R}^d$. Furthermore, for all $\theta \in \mathbb{R}^d$, it satisfies:

$$\left\|\nabla f(\theta)\right\|^2 \ge 2c(f(\theta) - f_{min}),\tag{5}$$

where f_{min} is the global minimum of $f(\theta)$, and $0 < c \le L$. It is noted that this assumption only requires the function to attain a global minimum (more detailed discussion in Karimi et al. [2016]). Also:

$$\mathbb{E}_{\xi_t}[\|g(\theta_t, \xi_t)\|^2] \le M + M_G \|\nabla f(\theta_t)\|^2 \text{ for } t \in \mathbb{N},$$
(6)

for some nonnegative scalars M and $M_G \ge 1$.

The theorem that follows provides a bound on the optimality gap of the SGD algorithm when using a stochastic-learning-rate with a constant step size:

Theorem 1. Assume (4-6) are satisfied. Assume a bounded stochasticity factor $c_1 \le u_t \le c_2$. Furthermore, assume a positive learning rate of:

$$a_t = \frac{c_1}{c_2^2} a u_t, \tag{7}$$

and:

$$a < \frac{c_2}{c_1} \frac{1}{LM_G},\tag{8}$$

then the iterates of the SGD algorithm in (3) satisfy:

$$\lim_{t \to \infty} \mathbb{E}[f(\theta_{t+1}) - f_{min}] \le \frac{aLM}{2c}.$$
 (9)

The guarantee in (9) is the same as when SGD uses a deterministic-learning-rate, e.g., as given in Bottou et al. [2018]. The step size is $\frac{c_1}{c_2^2}$ times smaller than in the deterministic-learning-rate case. This is pragmatically nonrestrictive for convergence speed as supported by experimental results, since c_1 and c_2 are adequately close in practice (see discussion in Section 4).

Proof. Taking expectations with respect to ξ_t in (4), and from (3) substituting θ_{t+1} for θ and θ_t for θ' , and in (7) letting $\eta := \frac{\sqrt{c_1}}{c_2\sqrt{c_2}}a$ (thus $a_t = \eta u_t$) yields:

$$\mathbb{E}_{\xi_{t}}[f(\theta_{t+1})] \leq f(\theta_{t}) - a_{t} \nabla^{T} f(\theta_{t}) \mathbb{E}_{\xi_{t}}[g(\theta_{t}, \xi_{t})] + a_{t}^{2} \frac{L}{2} \mathbb{E}_{\xi_{t}} \left[\|g(\theta_{t}, \xi_{t})\|^{2} \right] \\
\leq f(\theta_{t}) - a_{t} \|\nabla f(\theta_{t})\|^{2} + a_{t}^{2} \frac{L}{2} \mathbb{E}_{\xi_{t}} \left[\|g(\theta_{t}, \xi_{t})\|^{2} \right] \\
\leq f(\theta_{t}) + a_{t} \left(a_{t} \frac{M_{G}L}{2} - 1 \right) \|\nabla f(\theta_{t})\|^{2} + a_{t}^{2} \frac{L}{2} M \\
\leq f(\theta_{t}) + \frac{1}{2} a_{t} \left(a_{t} M_{G}L - 2 \right) \|\nabla f(\theta_{t})\|^{2} + a_{t}^{2} \frac{L}{2} M \\
\leq f(\theta_{t}) + \frac{1}{2} a_{t} \left(\eta c_{2} M_{G}L - 2 \right) \|\nabla f(\theta_{t})\|^{2} + a_{t}^{2} \frac{L}{2} M \\
\leq f(\theta_{t}) - \frac{1}{2} a_{t} \|\nabla f(\theta_{t})\|^{2} + a_{t}^{2} \frac{L}{2} M \\
\leq f(\theta_{t}) - c a_{t} \left(f(\theta_{t}) - f_{min} \right) + a_{t}^{2} \frac{L}{2} M. \tag{10}$$

The second inequality followed from (2), the third from (6), the fifth from $a_t = \eta u_t \le \eta c_2$, the sixth from (8) which gives that $ac_2M_GL - 2 \le -1$, and the seventh from (5).

Then, using $\eta c_1 \leq a_t \leq \eta c_2$ in (10), taking expectations with respect to all ξ_i up to time t and denoting the result as $\mathbb{E}_{\xi}[\cdot]$:

$$\mathbb{E}_{\xi}[f(\theta_{t+1})] \le \mathbb{E}_{\xi}[f(\theta_{t})] - c\eta c_{1}(\mathbb{E}_{\xi}[f(\theta_{t})] - f_{min}) + c_{2}^{2}\eta^{2} \frac{LM}{2}, \tag{11}$$

or equivalently:

$$\mathbb{E}_{\xi}[f(\theta_{t+1})] \leq \mathbb{E}_{\xi}[f(\theta_{t})] - c\eta c_{1}(\mathbb{E}_{\xi}[f(\theta_{t})] - f_{min}) + \eta^{2} c_{2}^{2} \frac{LM}{2} + \eta c_{2}^{2} \frac{LM}{2cc_{1}} - \eta c_{2}^{2} \frac{LM}{2cc_{1}} + f_{min} - f_{min}.$$
(12)

This further results in:

$$\mathbb{E}[f(\theta_{t+1}) - f_{min}] - \eta \frac{LMc_2^2}{2cc_1} \le (1 - c\eta c_1)(\mathbb{E}[f(\theta_t) - f_{min}] - \eta \frac{LMc_2^2}{2cc_1}). \tag{13}$$

By unrolling the inequality:

$$\mathbb{E}[f(\theta_{t+1}) - f_{min}] - \eta \frac{LMc_2^2}{2cc_1} \le (1 - c\eta c_1)^t (\mathbb{E}[f(\theta_1) - f_{min}] - \eta \frac{LMc_2^2}{2cc_1}). \tag{14}$$

Furthermore, from (8) it follows that

$$a < \sqrt{\frac{c_2}{c_1}} \frac{1}{LM_G} \Leftrightarrow \eta = \frac{a\sqrt{c_1}}{c_2\sqrt{c_2}} < \frac{1}{LM_Gc_2},\tag{15}$$

which for $M_G \ge 1$, $c \le L$ yields:

$$c\eta c_1 \le ca_t \le c\eta c_2 < \frac{cc_2}{c_2 M_C L} \le \frac{c}{L} \le 1.$$

$$(16)$$

Therefore from (14) it is that:

$$\lim_{t \to \infty} \mathbb{E}[f(\theta_{t+1}) - f_{min}] - \eta \frac{LMc_2^2}{2cc_1} \le 0, \tag{17}$$

or equivalently:

$$\lim_{t \to \infty} \mathbb{E}[f(\theta_{t+1}) - f_{min}] \le \eta \frac{LMc_2^2}{2cc_1}.$$
 (18)

Q.E.D.

Substituting back $\frac{c_1}{c_2^2}a$ for η proves the theorem.

Next, a convergence theorem for diminishing step size is provided.

Theorem 2. Assume (4-6) are satisfied. Assume a bounded stochasticity factor $c_1 \leq u_t \leq c_2$. Furthermore, assume a positive learning rate of $a_t = \eta_t u_t$, Then, if η_t is decreasing, $\sum_{t=1}^{\infty} \eta_t^2 < \infty$ and:

$$\eta_1 < \frac{1}{LM_G c_2},\tag{19}$$

the iterates of the SGD algorithm in (3) satisfy:

$$\lim_{t \to \infty} \mathbb{E}[f(\theta_{t+1})] = f_{min}. \tag{20}$$

The guarantee in (20) provides the same convergence result as in the deterministic-learning-rate case, it holds for arbitrary decreasing step sizes and does not depend on the initial point unlike previous works (cf. Bottou et al. [2018]).

Proof. The proof for diminishing step size is identical to the proof of Theorem 1 until equation (10), except that the fifth inequality in (10) now follows from $a_t = \eta_t u_t \le \eta_1 c_2$, and the sixth from (19) which gives $\eta_1 c_2 M_G L - 2 \le -1$ and therefore $\eta_t c_2 M_G L - 2 \le -1$, since $\eta_t \le \eta_1$ for $t \in \mathbb{N}$. Then, taking expectations with respect to all ξ_i up to time t:

$$\mathbb{E}_{\xi}[f(\theta_{t+1})] \le \mathbb{E}_{\xi}[f(\theta_t)] - ca_t(\mathbb{E}_{\xi}[f(\theta_t)] - f_{min}) + a_t^2 \frac{LM}{2},\tag{21}$$

or:

$$\mathbb{E}_{\xi}[f(\theta_{t+1})] \leq \mathbb{E}_{\xi}[f(\theta_{t})] - ca_{t}(\mathbb{E}_{\xi}[f(\theta_{t})] - f_{min}) + a_{t}^{2} \frac{LM}{2} + a_{t} \frac{LM}{2c} - a_{t} \frac{LM}{2c} + a_{t+1} \frac{LM}{2c} - a_{t+1} \frac{LM}{2c} + f_{min} - f_{min}.$$
(22)

Taking expectations with respect to all learning rate random variables a_t , denoting the result $\mathbb{E}_a[\cdot]$ and also denoting $\mathbb{E}_a[\mathbb{E}_{\xi}[\cdot]]$ as $\mathbb{E}[\cdot]$, gives:

$$\mathbb{E}[f(\theta_{t+1})] \leq \mathbb{E}[f(\theta_t)] - c\mathbb{E}_a[a_t](\mathbb{E}[f(\theta_t)] - f_{min}) + \mathbb{E}_a[a_t^2] \frac{LM}{2} + \mathbb{E}_a[a_t] \frac{LM}{2c} - \mathbb{E}_a[a_t] \frac{LM}{2c} + \mathbb{E}_a[a_{t+1}] \frac{LM}{2c} - \mathbb{E}_a[a_{t+1}] \frac{LM}{2c} + f_{min} - f_{min}.$$
(23)

Then using $V_a[a_t] = \mathbb{E}_a[a_t^2] - \mathbb{E}_a[a_t]^2$ to replace $\mathbb{E}_a[a_t^2]$, and then rearranging terms:

$$\mathbb{E}[f(\theta_{t+1}) - f_{min}] - \mathbb{E}_a[a_{t+1}] \frac{LM}{2c} \le (1 - c\mathbb{E}_a[a_t]) (\mathbb{E}[f(\theta_t) - f_{min}] - \mathbb{E}_a[a_t] \frac{LM}{2c}) + (\mathbb{E}_a[a_t] - \mathbb{E}_a[a_{t+1}]) \frac{LM}{2c} + \mathbb{V}_a[a_t] \frac{LM}{2}.$$
(24)

By unrolling the sequence it is:

$$\mathbb{E}[f(\theta_{t+1}) - f_{min}] - \mathbb{E}_{a}[a_{t+1}] \frac{LM}{2c} \leq \prod_{j=1}^{t} (1 - c\mathbb{E}_{a}[a_{j}]) (\mathbb{E}[f(\theta_{1}) - f_{min}] - \mathbb{E}_{a}[a_{1}] \frac{LM}{2c})
+ \frac{LM}{2c} \sum_{j=1}^{t} (\mathbb{E}_{a}[a_{j}] - \mathbb{E}_{a}[a_{j+1}]) \prod_{n=j+1}^{t} (1 - c\mathbb{E}_{a}[a_{n}])
+ \frac{LM}{2} \sum_{j=1}^{t} \mathbb{V}_{a}[a_{j}] \prod_{n=j+1}^{t} (1 - c\mathbb{E}_{a}[a_{n}]).$$
(25)

Furthermore, from (19), $M_G \ge 1$, and $c \le L$:

$$ca_t \le ca_1 \le c\eta_1 c_2 < \frac{cc_2}{c_2 M_G L} \le \frac{c}{L} \le 1,$$
 (26)

it is $0 \le 1 - c\mathbb{E}[a_t] < 1$, since $c\mathbb{E}[a_t]$ is positive. Moreover, $c\eta_1c_1 \le c\eta_1c_2 < 1$. Let $\delta := 1 - c\eta_1c_1$. Then, it is shown that the last two terms in (25) converge. This is since:

$$\sum_{j=1}^{t} (\mathbb{E}_{a}[a_{j}] - \mathbb{E}_{a}[a_{j+1}]) \prod_{n=j+1}^{t} (1 - c\mathbb{E}_{a}[a_{n}]) \le (\eta_{1}c_{2} - \eta_{1}c_{1}) \sum_{j=1}^{t} \prod_{n=j+1}^{t} (1 - c\eta_{1}c_{1})$$

$$= \eta_{1}(c_{2} - c_{1}) \sum_{j=1}^{t} (1 - c\eta_{1}c_{1})^{t-j-1} = \eta_{1}(c_{2} - c_{1}) \frac{1 - \delta^{t}}{(1 - \delta)\delta},$$

which converges to $\frac{\eta_1(c_2-c_1)}{(1-\delta)\delta}$ as $t\to\infty$. For the other term:

$$\sum_{j=1}^{t} \mathbb{V}_{a}[a_{j}] \prod_{n=j+1}^{t} (1 - c\mathbb{E}_{a}[a_{n}])$$

$$\leq \sum_{j=1}^{t} \frac{\eta_{j}^{2}}{4} (\sqrt[4]{c_{2}} - \sqrt[4]{c_{1}})^{2} \prod_{n=j+1}^{t} (1 - c\mathbb{E}_{a}[a_{n}])$$

$$\leq \frac{\eta_{1}^{2}(c_{2} - c_{1})^{2}}{4} \sum_{j=1}^{t} \prod_{n=j+1}^{t} (1 - c\eta_{1}c_{1})$$

$$\leq \frac{\eta_{1}^{2}(c_{2} - c_{1})^{2}}{4} \sum_{j=1}^{t} \delta^{t-j-1}$$

$$\leq \frac{\eta_{1}^{2}(c_{2} - c_{1})^{2}}{4} \frac{1 - \delta^{t}}{(1 - \delta)\delta},$$
(27)

which converges to $\frac{\eta_1^2(c_2-c_1)^2}{4(1-\delta)\delta}$ as $t\to\infty$, and where the second inequality followed from the variance-bound of bounded random variables. Then let the algorithm run for long enough, so that the last two terms in (14) are close enough to their limits so that for their tails after some timestep K the following holds:

$$\sum_{j=K+1}^{t} (\mathbb{E}_{a}[a_{j}] - \mathbb{E}_{a}[a_{j+1}]) \prod_{n=j+1}^{t} (1 - c\mathbb{E}_{a}[a_{n}]) \approx 0$$

$$\sum_{j=K+1}^{t} \mathbb{V}_{a}[a_{j}] \prod_{n=j+1}^{t} (1 - c\mathbb{E}_{a}[a_{n}]) \approx 0.$$
(28)

Then, partitioning the last two terms in (27) at K, and using (28), it is that:

$$\mathbb{E}[f(\theta_{t+1}) - f_{min}] - \mathbb{E}_{a}[a_{t+1}] \frac{LM}{2c} \leq \prod_{j=1}^{t} (1 - c\mathbb{E}_{a}[a_{j}]) (\mathbb{E}[f(\theta_{1}) - f_{min}] - \mathbb{E}_{a}[a_{1}] \frac{LM}{2c})$$

$$+ \frac{LM}{2c} \sum_{j=1}^{K} (\mathbb{E}_{a}[a_{j}] - \mathbb{E}_{a}[a_{j+1}]) \prod_{n=j+1}^{t} (1 - c\mathbb{E}_{a}[a_{n}])$$

$$+ \frac{LM}{2c} \sum_{j=1}^{K} \mathbb{V}_{a}[a_{j}] \prod_{n=j+1}^{t} (1 - c\mathbb{E}_{a}[a_{n}]).$$
(29)

Therefore, from (29), and from $\mathbb{E}_a[a_{t+1}] = \eta_{t+1}\mathbb{E}[u_{t+1}]$ it follows that:

$$\lim_{t \to \infty} \left(\mathbb{E}[f(\theta_{t+1}) - f_{min}] - \eta_{t+1} \mathbb{E}[u_{t+1}] \frac{LM}{2c} \right) \le 0, \tag{30}$$

which means:

$$\lim_{t \to \infty} \mathbb{E}[f(\theta_{t+1}) - f_{min}] = 0, \tag{31}$$

since
$$\lim_{t\to\infty} \eta_{t+1} \mathbb{E}[u_{t+1}] \frac{LM}{2c} = 0$$
 from $c_1 \leq \mathbb{E}[u_{t+1}] \leq c_2$ and $\eta_{t+1} \to 0$ as $t \to \infty$. Q.E.D.

Concluding this section, from Theorems 1-2, it is thus observed that for the stochastic optimization setting the optimality gap bounds for SGD using stochastic-learning-rate do not differ from the ones when using a deterministic-learning-rate.

3 Online Learning Setting

Now, an alternative analysis for stochastic-learning-rate SGD which holds for both MSLR and RM-SLR is given by considering the following optimization problem, referred to as online optimization:

$$R_T = \sum_{t=1}^{T} f_t(\theta_t) - \min_{\theta \in X} \sum_{t=1}^{T} f_t(\theta),$$
 (32)

where $\theta^* = \arg\min_{\theta \in X} \sum_{t=1}^T f_t(\theta)$, functions f_1 through f_T are convex, $g_t := \nabla f_t(\theta_t)$, and $X \subseteq R^d$ is a convex and closed set. The function R_T is called the regret up to timestep T. This optimization framework was introduced in Zinkevich [2003]. Then, let the online algorithm:

$$\nu_t = \theta_t - a_t g_t
\theta_{t+1} = \Pi_X(\nu_t),$$
(33)

where $\Pi_X(y) = \arg\min_{\theta \in X} \|x - y\|$ is the projection of y on X. Studying an online algorithm with vanishing average regrets amounts to studying a stochastic algorithm for ERM as discussed in Cesa-Bianchi et al. [2004].

The following assumptions are used in the online minimization setting. The first is that functions $f_t(\theta)$ are convex, i.e.:

$$f_t(\theta) \ge f_t(\theta') + \nabla f_t(\theta')^T (\theta - \theta') \text{ for all } \theta', \theta \in \mathbb{R}^d.$$
 (34)

Furthermore, if X is a set with bounded diameter D then:

$$\|\theta' - \theta\| \le D,\tag{35}$$

for all θ' , $\theta \in X$. Moreover, if $X \subseteq R^d$ is a convex and closed set, then for any $\theta \in X$ and $y \in \mathbb{R}^d$, it is that:

$$||y - \theta|| \ge ||\theta' - \theta||, \tag{36}$$

for $\theta' = \Pi_X(y) = \arg\min_{\theta \in X} \|y - \theta\|$. It is noted, that the regret bounds for the deterministic-learning-rate version of SGD are obtained by following the proofs of the next Theorems 3,4 but using $a_t = \frac{a}{\sqrt{f}}$ as the learning rate.

Then, it will be shown that stochastic-learning-rate SGD has vanishing average regret for diminishing step size $\eta_t = \frac{a}{\sqrt{t}}$. The first theorem for the online learning setting follows:

Theorem 3. Assume that X is convex, closed, and has bounded diameter D, and that the gradient of f_t is bounded, i.e. $\|\nabla f_t(\theta)\|_{\infty} \leq G$. Furthermore, assume a positive learning rate of $a_t = \frac{a}{\sqrt{t}}u_t$, $c_1 \leq u_t \leq c_2$ with $a = \frac{D}{G\sqrt{c_2c_1}}$. Then for all $T \geq 1$ it is that:

$$R_T \le \sqrt{\frac{c_2}{c_1}} 3DG\sqrt{T},\tag{37}$$

Therefore, $R_T/T \to 0$ for $T \to \infty$.

Proof. Firstly, it is noted that:

$$\|\theta_{t+1} - \theta^*\|^2 = \|\Pi_X(\theta_t - a_t g_t) - \theta^*\|^2$$

$$\leq \|\theta_t - a_t g_t - \theta^*\|^2$$

$$= \|\theta_t - \theta^*\|^2 - 2a_t g_t^T(\theta_t - \theta^*) + a_t^2 \|g_t\|^2,$$
(38)

where the first inequality followed from (36) replacing θ by θ^* and y by $\theta_t - a_t g_t$. Rearranging with respect to $g_t^T(\theta_t - \theta^*)$ and using (34), it is:

$$f_{t}(\theta_{t}) - f_{t}(\theta^{*}) \leq g_{t}^{T}(\theta_{t} - \theta^{*})$$

$$\leq \frac{\|\theta_{t} - \theta^{*}\|^{2} - \|\theta_{t+1} - \theta^{*}\|^{2}}{2a_{t}} + \frac{a_{t}}{2}\|g_{t}\|^{2}.$$
(39)

Then, summing over all steps:

$$\sum_{t=1}^{T} \left[f_{t}(\theta) - f_{t}(\theta^{*}) \right] \leq \sum_{t=1}^{T} \frac{1}{2a_{t}} \left(\|\theta_{t} - \theta^{*}\|^{2} - \|\theta_{t+1} - \theta^{*}\|^{2} \right) + \frac{1}{2} \sum_{t=1}^{T} a_{t} \|g_{t}\|^{2}
= \frac{1}{2a_{1}} \|\theta_{1} - \theta^{*}\|^{2} + \sum_{t=2}^{T} \|\theta_{t} - \theta^{*}\|^{2} \left(\frac{1}{2a_{t}} - \frac{1}{2a_{t-1}} \right) + \frac{1}{2} \sum_{t=1}^{T} a_{t} \|g_{t}\|^{2}
\leq \frac{D^{2}}{2a_{1}} + D^{2} \sum_{t=2}^{T} \left(\frac{1}{2a_{t}} - \frac{1}{2a_{t-1}} \right) + \frac{1}{2} \sum_{t=1}^{T} a_{t} \|g_{t}\|^{2}
\leq \frac{D^{2}}{2a_{T}} + \frac{1}{2} \sum_{t=1}^{T} a_{t} \|g_{t}\|^{2}, \tag{40}$$

where the third line followed by using the diameter D of the convex set X, and the fourth line by using the telescoping sum of the middle term. Using $a_t = \frac{a}{\sqrt{t}} u_t$ and that $c_1 \le u_t \le c_2$ it is:

$$\sum_{t=1}^{T} \left[f_t(\theta) - f_t(\theta^*) \right] \le \frac{D^2 \sqrt{T}}{2ac_1} + \frac{ac_2}{2} \sum_{t=1}^{T} \frac{\|g_t\|^2}{\sqrt{t}}$$

$$\le \frac{D^2 \sqrt{T}}{2ac_1} + \frac{aG^2 c_2}{2} \sum_{t=1}^{T} \frac{1}{\sqrt{t}} \le \frac{\sqrt{T}}{2c_1 a} D^2 + \frac{aG^2 c_2}{2} 2\sqrt{T}, \tag{41}$$

where the second inequality followed by using the bound on the gradients, and third inequality by using the fact that $\sum_{t=1}^T \frac{1}{\sqrt{t}} \leq 2\sqrt{T} - 1 \leq 2\sqrt{T}$. Then, minimizing the right hand side of the third inequality yields $a = D/(G\sqrt{c_2c_1})$ for which:

$$R_T \le \sqrt{\frac{c_2}{c_1}} 3DG\sqrt{T},\tag{42}$$

thus concluding the proof.

Q.E.D.

The next theorem connects SGD with stochastic-learning-rate schemes with the data dimension d.

Theorem 4. Assume that X is convex, closed, and has bounded diameter D, and that the gradient of f_t is bounded, i.e. $\|\nabla f_t(\theta)\|_{\infty} \leq G$. Furthermore, assume a positive learning rate of $a_t = \frac{a}{\sqrt{t}}u_t$, $c_1 \leq u_t \leq c_2$ where $\|g_{1:t}\|$ denotes $\sqrt{\sum_{t=1}^t \|g_t\|^2}$. Then, for:

$$a = \frac{1}{\sqrt{c_1 c_2}} \frac{D}{\sqrt{2} \|g_{1:t}\|} \tag{43}$$

it is that, for all $T \geq 1$:

$$R_T \le \sqrt{\frac{c_2}{c_1}} \sqrt{2} DG \sqrt{dT}. \tag{44}$$

Proof. The proof is identical to the one of Theorem 3 until (40). Then, using $a_t = \frac{a}{\sqrt{t}}u_t$ and (43) in (40) it is:

$$\sum_{t=1}^{T} \left[f_{t}(\theta) - f_{t}(\theta^{*}) \right] \leq \frac{D^{2} \sqrt{2c_{1}c_{2}}}{2Dc_{1}} \|g_{1:T}\| + \frac{c_{2}D}{2\sqrt{2c_{1}c_{2}}} \sum_{t=1}^{T} \frac{\|g_{t}\|^{2}}{\|g_{1:t}\|} \\
\leq \sqrt{\frac{c_{2}}{c_{1}}} \frac{\sqrt{2}D}{2} \|g_{1:T}\| + \sqrt{\frac{c_{2}}{c_{1}}} \frac{D}{2\sqrt{2}} \sum_{t=1}^{T} \frac{\|g_{t}\|^{2}}{\|g_{1:t}\|} \\
\leq \sqrt{\frac{c_{2}}{c_{1}}} \sqrt{2}D \|g_{1:T}\|.$$
(45)

The third inequality followed from using $\sum_{t=1}^{T} \frac{\|g_t\|^2}{\|g_{1:t}\|} \le 2 \|g_{1:T}\|$. This can be proved by induction, since for t=1 it holds that $\|g_1\| \le 2 \|g_1\|$. Then, assuming the inequality holds for T-1, for

timestep T it is:

$$\sum_{t=1}^{T} \frac{\|g_{t}\|^{2}}{\|g_{1:t}\|} = \sum_{t=1}^{T-1} \frac{\|g_{t}\|^{2}}{\|g_{1:t}\|} + \frac{\|g_{t}\|^{2}}{\|g_{1:T}\|} \le 2 \|g_{1:T-1}\| + \frac{\|g_{t}\|^{2}}{\|g_{1:T}\|} \\
\le 2\sqrt{\|g_{1:T}\|^{2} - g_{T}^{2}} + \frac{\|g_{t}\|^{2}}{\|g_{1:T}\|} \le 2 \|g_{1:T}\|.$$
(46)

The last inequality follows from:

$$2\sqrt{\|g_{1:T}\|^{2} - g_{T}^{2}} = 2\sqrt{\|g_{1:T}\|^{2} - \frac{1}{2}\|g_{1:T}\| \frac{1}{2} \frac{g_{T}^{2}}{\|g_{1:T}\|} + \frac{g_{T}^{4}}{4\|g_{1:T}\|^{2}} - \frac{g_{T}^{4}}{4\|g_{1:T}\|^{2}}}$$

$$= 2\sqrt{\left(\|g_{1:T}\|^{2} - \frac{g_{T}^{2}}{2\|g_{1:T}\|}\right)^{2} - \frac{g_{T}^{4}}{4\|g_{1:T}\|^{2}}}$$

$$\leq 2\sqrt{\left(\|g_{1:T}\|^{2} - \frac{g_{T}^{2}}{2\|g_{1:T}\|}\right)^{2}}$$

$$\leq 2\|g_{1:T}\|^{2} - \frac{g_{T}^{2}}{\|g_{1:T}\|}.$$

$$(47)$$

Then, since $g_t := \nabla f_t(\theta_t)$ for $\theta_t \in R^d$, the norm $||g_{1:T}||$ in (45) is written as $\sqrt{\sum_{t=1}^T \sum_{j=1}^d |g_{t,j}|^2}$ where $g_{t,j}$ is the jth element of the gradient vector at timestep t. Using the bound G on the gradients it is:

$$\sum_{t=1}^{T} \left[f_t(\theta) - f_t(\theta^*) \right] \le \sqrt{\frac{c_2}{c_1}} \sqrt{2} DG \sqrt{dT}, \tag{48}$$

thus proving the theorem.

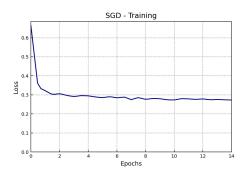
Q.E.D.

In conclusion, from Theorems 3,4 it is thus observed that for the online optimization setting the regret bounds when using stochastic-learning-rates differ by $\sqrt{\frac{c_2}{c_1}}$ from the bounds of the original SGD algorithm. In specific, the guarantees in (37) and (44) are the same as in the online learning setting for the original SGD, except for a multiplying factor of $\sqrt{\frac{c_2}{c_1}}$ compared to previous works (e.g. Duchi et al. [2011]).

4 Discussion on the Stochasticity Factor

In this work, the stochastic learning rate scheme considered for the empirical results is a RUMSLR scheme and specifically $u_t \sim \mathcal{U}(\sqrt[\varepsilon_t]{c_1}, \sqrt[\varepsilon_t]{c_2})$ where $\varepsilon_t = t \pmod{\beta} + 1$, and $\beta \geq 1$, shown in Fig. 1. In this case the distribution of u_t resets every β number of iterations to $\mathcal{U}(c_1, c_2)$, named β -RUMSLR to distinguish it from other RUMSLR schemes.

Furthermore, the bounds in the online learning setting in Theorems 3,4 as well as the step size in the stochastic optimization setting in Theorem 1 present a trade-off for the choice of c_1, c_2 . On one side they should be kept close enough so that the stochastic-learning-rate SGD step size and online bounds are close to that of the original SGD, since they differ by a factor of c_1/c_2^2 and $\sqrt{c_2/c_1}$ respectively. For example $c_1=0.8, c_2=1.2$ yield a modest 0.2 increase in the bound of RUMSLR SGD in Theorems 3,4 compared to the original SGD, but the further away they are, the larger the bound becomes, and the weaker the guarantees (or smaller the step size in the case of Theorem 1) become. Indeed, it has been observed that choosing low values for c_1 or large values for c_2 slows down the algorithm significantly or destabilizes it. On the other side, they should be kept adequately apart so that the bursts are significant enough. In this work, the support of the distribution of u_t is taken to be symmetric about 1 when it resets, even if the theoretical analysis holds for arbitrary positive $c_1 < c_2$. Moreover, it has been observed that continuous stochastic bursts can increase convergence time significantly. Therefore, the distribution of u_t is chosen to be reset after it is adequately close to unity and enough, β timesteps have passed, e.g., as shown in Fig. 1, where $\beta=100$, indicated by the bursts that occur every 100 iterations.



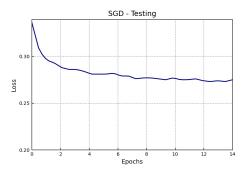


Figure 2: Plots that illustrate convergence for the β -RUMSLR SGD for $\beta = 100$, $c_1 = 0.7$ and $c_2 = 1.3$ in a convex setting.

Experimentally, however, it will be demonstrated that β -RUMSLR SGD yields noticeable improvements in minimization performance for datasets such as CIFAR-10, and CIFAR-100 (Krizhevsky [2009]) when compared to SGD without stochastic learning rate. This scheme was equipped to the learning rates of other algorithms as well such as ADAM Kingma and Ba [2015], AMSGrad Reddi et al. [2018], ADAMW Loshchilov and Hutter [2019], and two SGD with momentum algorithms originally presented in Polyak [1964] and Nesterov [1983] (subsequently referred to as SGD with momentum first and second versions respectively), all of which, even though not theoretically studied in this work, yielded similar improved performance when using β -RUMSLR.

5 Results

Experimental results using the β -RUMSLR schemes applied to SGD, SGD with momentum versions first and second, ADAM, AMSGrad, and ADAMW are presented in this section. For β -RUMSLR the plots show the average running loss every 20 mini-batches for CIFAR-10 and CIFAR-100, and every 200 mini-batches for MNIST. The batch size was 128 in all experiments. The rest of the hyperparameters, i.e., learning rates, momentums (when applicable) and SF constants, are chosen via grid search. The datasets were standardized before use. For CIFAR-10 and CIFAR-100, the network architecture was Pytorch's ResNet18. For MNIST, logistic regression was used. For the former two datasets a constant stepsize was used, and a diminishing stepsize for the latter, for all algorithms.

For the CIFAR-10 and CIFAR-100 datasets the train and test sets are composed of 50000 train and 10000 test images respectively out of a total of 60000 images (an approximately 83,33%/16,67% train/test split). For the MNIST dataset the train and test sets are composed of 60000 train and 10000 test images respectively out of a total of 70000 images (an approximately 85,71%/14,29% train/test split).

The MNIST dataset was used to validate the online framework theoretical guarantees for $\beta-RUMSLR$ SGD using a convex loss function, in specific logistic regression as aforementioned. Indeed, the results in Fig. 2 verify the convergence of the MNIST $\beta-RUMSLR$ scheme in a convex setting as predicted by Theorems 3,4. Moreover, CIFAR-10 and CIFAR-100, the $\beta-RUMSLR$ scheme demonstrated significantly improved convergence than when using a deterministic learning rate as shown in Figs. 3 and 4 respectively. As can be seen by the plots, $\beta-RUMSLR$ algorithms convergence much faster than their deterministic-learning-rate counterparts.

6 Conclusion and Future Work

This work introduced learning-rate schemes that make the learning rate stochastic by multiplicatively equipping it with a random variable, coined stochastic factor. Convergence of the SGD algorithm employing stochastic learning rate schemes was theoretically analyzed and compared with known results for the algorithm's deterministic-learning-rate version. The discussion that followed suggested how the hyperparameter values introduced by the two stochastic-learning-rate schemes should be chosen. Empirical results on popular algorithms demonstrated noticeable increase in optimization

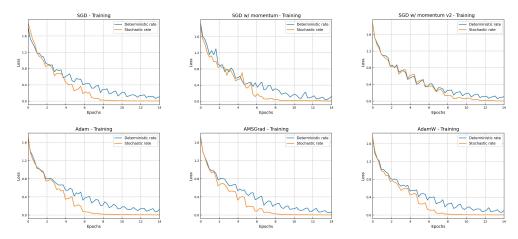


Figure 3: Plots that illustrate the β -RUMSLR scheme (in orange) and the deterministic learning rate (in blue) schemes for $\beta=100$, $c_1=0.8$ and $c_2=1.2$. It is observed that for the CIFAR-10 dataset algorithms with β -RUMSLR yield noticeable gains in minimization performance.

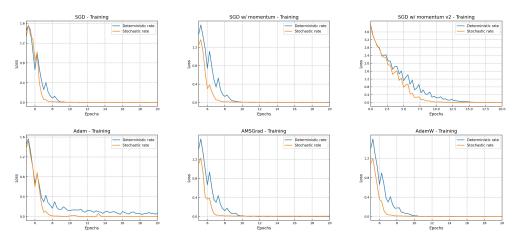


Figure 4: Plots that illustrate the β -RUMSLR (in orange) and the deterministic learning rate (in blue) schemes for $\beta=100, c_1=0.9$ and $c_2=1.1$. AMSGrad uses $c_1=0.85$ and $c_2=1.15$. For the CIFAR-100 dataset, algorithms with β -RUMSLR yield noticeable minimization performance gains.

performance, presenting stochastic-learning-rate schemes as a viable option for enhancing performance. In-depth generalization performance studies, convergence analysis of algorithms besides SGD, and investigating the effect of various stochastic factor distributions and hyperparameters on algorithm performance are some paths for future work.

References

- D. Bertsekas and J. Tsitsiklis. Gradient convergence in gradient methods with errors. *SIAM Journal on Optimization*, 10(3):627–642, 2000. ISSN 1052-6234. doi: 10.1137/S1052623497331063.
- L. Bottou et al. Optimization methods for large-scale machine learning. *SIAM Review*, 60(2):223–311, jan 2018. doi: 10.1137/16m1080173.
- N. Cesa-Bianchi et al. On the generalization ability of on-line learning algorithms. *IEEE Transactions on Information Theory*, 50(9):2050–2057, 2004. doi: 10.1109/TIT.2004.833339.
- J. Duchi et al. Adaptive subgradient methods for online learning and stochastic optimization. *J. Mach. Learn. Res.*, 12:2121–2159, July 2011. ISSN 1532-4435.

- S. Ghadimi and G. Lan. Stochastic first- and zeroth-order methods for nonconvex stochastic programming. *SIAM J. Optim.*, 23:2341–2368, 2013.
- H. Karimi et al. Linear convergence of gradient and proximal-gradient methods under the polyakłojasiewicz condition. In P. Frasconi, N. Landwehr, G. Manco, and J. Vreeken, editors, *Machine Learning and Knowledge Discovery in Databases*, pages 795–811, Cham, 2016. Springer International Publishing. ISBN 978-3-319-46128-1.
- D. P. Kingma and J. Ba. Adam: A method for stochastic optimization. In *ICLR (Poster)*, 2015. URL http://arxiv.org/abs/1412.6980.
- A. Krizhevsky. Learning multiple layers of features from tiny images. Technical report, 2009.
- I. Loshchilov and F. Hutter. Sgdr: Stochastic gradient descent with warm restarts, 2017.
- I. Loshchilov and F. Hutter. Decoupled weight decay regularization. In *International Conference on Learning Representations*, 2019. URL https://openreview.net/forum?id=Bkg6RiCqY7.
- T. Mamalis et al. Accelerated almost-sure convergence rates for nonconvex stochastic gradient descent using stochastic learning rates, 2021.
- H. B. McMahan and M. J. Streeter. Adaptive bound optimization for online convex optimization. *CoRR*, abs/1002.4908, 2010. URL http://dblp.uni-trier.de/db/journals/corr/corr1002.html#abs-1002-4908.
- E. Moulines and F. Bach. Non-asymptotic analysis of stochastic approximation algorithms for machine learning. In J. Shawe-Taylor, R. Zemel, P. Bartlett, F. Pereira, and K. Q. Weinberger, editors, *Advances in Neural Information Processing Systems*, volume 24. Curran Associates, Inc., 2011. URL https://proceedings.neurips.cc/paper/2011/file/40008b9a5380fcacce3976bf7c08af5b-Paper.pdf.
- A. Nemirovski et al. Robust stochastic approximation approach to stochastic programming. SIAM J. on Optimization, 19(4):1574–1609, Jan. 2009. ISSN 1052-6234. doi: 10.1137/070704277. URL https://doi.org/10.1137/070704277.
- Y. Nesterov. A method for solving the convex programming problem with convergence rate o($1/k^2$). *Proceedings of the USSR Academy of Sciences*, 269:543–547, 1983.
- B. O'Donoghue and E. Candes. Adaptive restart for accelerated gradient schemes, 2012.
- B. T. Polyak. Some methods of speeding up the convergence of iteration methods. *USSR Computational Mathematics and Mathematical Physics*, 4(5):1–17, jan 1964. doi: 10.1016/0041-5553(64) 90137-5.
- S. J. Reddi et al. On the convergence of adam and beyond. In *International Conference on Learning Representations*, 2018. URL https://openreview.net/forum?id=ryQu7f-RZ.
- H. Robbins and S. Monro. A stochastic approximation method. *Ann. Math. Statist.*, 22(3):400–407, 09 1951. doi: 10.1214/aoms/1177729586. URL https://doi.org/10.1214/aoms/1177729586.
- M. Zinkevich. Online convex programming and generalized infinitesimal gradient ascent. In *In ICML*, pages 928–936, 2003.