# Design-based theory for Lasso adjustment in randomized block experiments and rerandomized experiments

Ke Zhu, Hanzhong Liu\*
Center for Statistical Science, Department of Industrial Engineering,
Tsinghua University, Beijing, China.

Yuehan Yang<sup>†</sup>
School of Statistics and Mathematics,
Central University of Finance and Economics, Beijing, China.

#### Abstract

Blocking, a special case of rerandomization, is routinely implemented in the design stage of randomized experiments to balance the baseline covariates. This study proposes a regression adjustment method based on the least absolute shrinkage and selection operator (Lasso) to efficiently estimate the average treatment effect in randomized block experiments with high-dimensional covariates. We derive the asymptotic properties of the proposed estimator and outline the conditions under which this estimator is more efficient than the unadjusted one. We provide a conservative variance estimator to facilitate valid inferences. Our framework allows one treated or control unit in some blocks and heterogeneous propensity scores across blocks, thus including paired experiments and finely stratified experiments as special cases. We further accommodate rerandomized experiments and a combination of blocking and rerandomization. Moreover, our analysis allows both the number of blocks and block sizes to tend to infinity, as well as heterogeneous treatment effects across blocks without assuming a true outcome data-generating model. Simulation studies and two real-data analyses demonstrate the advantages of the proposed method.

Keywords: causal inference, covariate imbalance, projection estimator, randomization-based inference, stratification

<sup>\*</sup>Co-corresponding author: lhz2016@tsinghua.edu.cn.

<sup>&</sup>lt;sup>†</sup>Corresponding author: yyh@cufe.edu.cn.

## 1 Introduction

Randomized experiments are the basis for evaluating the effect of a treatment on an outcome and are widely used in the industry, social sciences, and biomedical sciences (Fisher 1935, Box et al. 2005, Imbens & Rubin 2015, Rosenberger & Lachin 2015). In randomized experiments, complete randomization of treatment assignments can balance the baseline covariates on average. However, covariate imbalances often occur in a particular treatment assignment (see, for example, Fisher 1926, Morgan & Rubin 2012, Athey & Imbens 2017). To increase the estimation efficiency of the treatment effect, some researchers have recommended balancing the key covariates in the design stage (Fisher 1926, Morgan & Rubin 2012, Krieger et al. 2019), whereas others have emphasized the implementation of adjustments for covariate imbalances in the analysis stage (Fisher 1935, Miratrix et al. 2013, Lin 2013).

Fisher (1926) was the first to recommend the use of blocking or stratification in the design stage to balance a few discrete covariates that were the most predictive to the outcomes. Since then, blocking has been widely used in experimental designs (Imai et al. 2008, Higgins et al. 2015, Schochet 2016, Pashley & Miratrix 2021, Tabord-Meehan 2023). While blocking can effectively balance discrete covariates, balancing continuous covariates using this approach is less intuitive. Rerandomization is a more general approach for balancing continuous covariates (Student 1938, Morgan & Rubin 2012, Li et al. 2018, 2020). Recently, scholars have recommended combining blocking and rerandomization techniques (Johansson & Schultzberg 2022, Wang, Wang & Liu 2023). Rubin summarized this design strategy as "Block what you can and rerandomize what you cannot."

Blocking, rerandomization, or their combination can balance only a fixed number of covariates. However, in modern randomized experiments, a large number of baseline covariates are often collected and the number of covariates can be larger than the sample size.

For example, in a randomized controlled trial, the researcher may record the demographic and genetic information of each participant. Bloniarz et al. (2016) highlighted that, in such high-dimensional settings, most of the covariates may not be related to the outcomes; thus, the important covariates must be selected to achieve efficient treatment effect estimation. In the design stage, when pre-experimental data (outcomes and covariates) were available, Johansson & Schultzberg (2020) used Lasso (Tibshirani 1996) to select important covariates and rerandomization to balance the selected covariates. However, when pre-experimental outcome information is unavailable, it is difficult to perform covariate selection in the design stage. A more realistic approach is to use Lasso in the analysis stage to perform a regression adjustment. Regression adjustment has been widely used to analyze randomized experiments and increase associated efficiency (Fisher 1935, Miratrix et al. 2013, Lin 2013, Bloniarz et al. 2016, Bugni et al. 2018, 2019, Liu & Yang 2020, Lei & Ding 2021, Wang, Susukida, Mojtabai, Amin-Esmaeili & Rosenblum 2023, Ma et al. 2022, Liu et al. 2023, Jiang et al. 2023, 2024).

Under a finite-population or design-based framework by conditioning on the potential outcomes and covariates, with treatment assignments being the only source of randomness, Liu & Yang (2020) proposed a weighted regression adjustment method for randomized block experiments and demonstrated that this approach could increase the efficiency even when the number of blocks tends to infinity with the block sizes being fixed. However, this method has several limitations. First, it works only for homogeneous propensity scores (proportion of treated units in each block) across blocks and manages only low-dimensional covariates. However, propensity scores may be heterogeneous across blocks due to practical restrictions, as addressed by Liu et al. (2024) in the context of randomized block factorial experiments with low-dimensional covariates. Second, each block must have at least two treated and two control units, which may be unrealistic in many randomized experiments such as paired experiments and finely stratified experiments or observational

studies (Fogarty 2018a, Pashley & Miratrix 2021, Bai et al. 2022). For example, in observational studies, full matching is widely used to balance covariates and create fine blocks with only one treated unit or only one control unit (Rosenbaum 1991, Hansen 2004). After full matching, we can analyze the data as if they come from a finely stratified experiment (Bind & Rubin 2019). Investigations of regression adjustment methods in finely stratified experiments are limited. Third, it does not consider rerandomization in the design stage. Li & Ding (2020) established a unified theory for rerandomization followed by regression adjustment under complete randomization, but did not consider high-dimensional covariates or the combination of blocking and rerandomization in the design stage. To fill the gap, we develop general approaches and theoretical guarantees for the combination of blocking, rerandomization, and regression adjustment with high-dimensional covariates, homogeneous or heterogeneous block sizes, propensity scores, and treatment effects. Our methods do not require at least two treated and two control units in each block and thus are applicable to paired experiments, finely stratified experiments, and observational studies using full matching.

Specifically, we propose a Lasso-adjusted average treatment effect (ATE) estimator for randomized block experiments from a projection perspective. We show that under mild conditions, the proposed estimator is consistent, asymptotically normal, and more efficient than, or at least as efficient as, the classic weighted difference-in-means estimator, even when the propensity scores differ across blocks or when only one treated or control unit exists in some blocks. We consider a general asymptotic regime in which both the total number of units and the number of covariates tend to infinity, allowing for a few large blocks, many small blocks, or a combination thereof. Our results extend the design-based theory of Lasso adjustment from completely randomized experiments (Bloniarz et al. 2016) to randomized block experiments. As a by-product, we establish novel concentration inequalities for the weighted sample mean and covariance under stratified randomization with

possibly heterogeneous block sizes and propensity scores. Moreover, we propose a Neymantype conservative variance estimator to facilitate valid inferences. Finally, we investigate the asymptotic properties of the proposed Lasso-adjusted estimator under stratified rerandomization (Wang, Wang & Liu 2023), which combines stratification and rerandomization during the design stage. We outline the conditions under which it is more efficient than an unadjusted estimator. As another by-product, we extend the results of Li & Ding (2020) to high-dimensional settings. Our asymptotic results were obtained under a finite population and randomization-based inference framework. Under this framework, the potential outcomes and covariates are fixed quantities, and the only source of randomness is the treatment assignment. Our theory allows the outcome data-generating model to be misspecified.

The remainder of this paper is organized as follows. Section 2 introduces the framework and notation. Section 3 describes a novel "blocking + rerandomization + Lasso adjustment" method and establishes its asymptotic theory. The details of the simulation studies and two real data analyses are presented in Sections 4 and 5, respectively. Section 6 presents concluding remarks. All proofs are presented in the Supplementary Material.

# 2 Framework and notation

In Section 2.1, we introduce randomized block experiments and review the existing inference results within the design-based causal inference framework. Section 2.2 presents stratified rerandomization, a more general experimental design for balancing covariates in the design stage, while Section 2.3 introduces the notations.

### 2.1 Randomized block experiments

Blocking is a traditional approach to balancing discrete covariates in an experimental design. Experiments in which blocking is implemented are known as stratified randomized or randomized block experiments. Blocking can increase the estimation efficiency of the average treatment effect when blocking variables are predictive to the outcomes (Fisher 1926, Imai 2008, Imbens & Rubin 2015). Consider a randomized block experiment with n units and a binary treatment. For each unit i, i = 1, ..., n, let  $Z_i$  be an indicator of treatment assignment. Specifically,  $Z_i = 1$  if unit i is assigned to the treatment group, and  $Z_i = 0$ otherwise. Before the physical implementation of the experiment, we stratify the units into M blocks. Let  $B_i$  denote the block indicator of unit i. Let  $n_{[m]} = \sum_{i=1}^n I(B_i = m)$ denote the number of units in the block m (m = 1, ..., M), where  $I(\cdot)$  is an indicator function. Hereafter, subscript "[m]" indicates block-specific quantities. Let  $\pi_{[m]} = n_{[m]}/n$ denote the proportion of block size for block m. Within block m,  $n_{[m]1}$  units are randomly assigned to the treatment group, and the remaining  $n_{[m]0}$  units are assigned to the control group. The total number of treated units is  $n_1 = \sum_{m=1}^{M} n_{[m]1}$ . We assume that  $1 \leq n_{[m]1} \leq n_{[m]} - 1$ , which includes both finely- and coarsely-stratified experiments (a fine block has one treated or one control unit, whereas a coarse block has at least two treated and two control units). In particular, pair experiments are special cases in our study. Let  $e_{[m]} = n_{[m]1}/n_{[m]}$  denote the propensity score, which may differ across blocks for practical reasons, such as budget restrictions. The treatment assignments are independent across blocks, and thus the probability distribution of  $\boldsymbol{Z}=(Z_1,\ldots,Z_n)^{\mathrm{\scriptscriptstyle T}}$  in randomized block experiments is  $P(\mathbf{Z} = \mathbf{z}) = \prod_{m=1}^{M} (n_{[m]1}! n_{[m]0}!) / n_{[m]}!, \sum_{i \in [m]} I(z_i = 1) = n_{[m]1}, z_i = 0, 1,$ where  $i \in [m]$  indexes unit i in block m.

We define treatment effects using the Neyman–Rubin potential outcomes framework (Spława-Neyman et al. 1990, Rubin 1974). For unit i, let  $Y_i(1)$  and  $Y_i(0)$  be the potential

outcomes under treatment and control, respectively. We define the unit-level treatment effect as  $\tau_i = Y_i(1) - Y_i(0)$ . As each unit is assigned to either the treatment or control group, but not to both, we cannot simultaneously observe  $Y_i(1)$  and  $Y_i(0)$ . Thus,  $\tau_i$  cannot be identified without strong modeling assumptions pertaining to potential outcomes. Under the stable unit treatment value assumption (SUTVA) (Rubin 1980), the average treatment effect is identifiable. Specifically, the block-specific average treatment effect is defined as  $\tau_{[m]} = (1/n_{[m]}) \sum_{i \in [m]} Y_i(1) - (1/n_{[m]}) \sum_{i \in [m]} Y_i(0) = \bar{Y}_{[m]}(1) - \bar{Y}_{[m]}(0)$  and the overall average treatment effect is defined as

$$\tau = n^{-1} \sum_{i=1}^{n} \left\{ Y_i(1) - Y_i(0) \right\} = \sum_{m=1}^{M} \pi_{[m]} \tau_{[m]}.$$

Under stratified randomization, the observed outcome is  $Y_i = Z_i Y_i(1) + (1 - Z_i) Y_i(0)$ . An unbiased estimator of  $\tau_{[m]}$  is the difference-in-means of the outcomes within block m,  $\hat{\tau}_{[m]} = (1/n_{[m]1}) \sum_{i \in [m]} Z_i Y_i - (1/n_{[m]0}) \sum_{i \in [m]} (1 - Z_i) Y_i = \bar{Y}_{[m]1} - \bar{Y}_{[m]0}$ . Thus, the plug-in estimator of  $\tau$  is the weighted difference-in-means, as follows:

$$\hat{\tau}_{\mathrm{unadj}} = \sum_{m=1}^{M} \pi_{[m]} \hat{\tau}_{[m]} = \sum_{m=1}^{M} \pi_{[m]} (\bar{Y}_{[m]1} - \bar{Y}_{[m]0}).$$

Under mild conditions,  $\hat{\tau}_{\text{unadj}}$  is unbiased and  $\sqrt{n}(\hat{\tau}_{\text{unadj}} - \tau) \stackrel{d}{\longrightarrow} N(0, \sigma_{\text{unadj}}^2)$ , where  $\sigma_{\text{unadj}}^2$  is defined in Section A.3 in the Supplementary Material.

However, the unadjusted estimator  $\hat{\tau}_{\text{unadj}}$  does not incorporate the covariate information beyond blocking and thus may lose efficiency. For each unit i, consider a p-dimensional baseline/pre-treatment covariate vector  $\mathbf{x}_i = (x_{i1}, \dots, x_{ip})^{\mathrm{T}} \in \mathbb{R}^p$ , where p is comparable to or even larger than n. The covariates in  $\mathbf{x}_i$  can be continuous or categorical, but we assume that they cannot be represented by a linear combination of  $I(B_i = m)$ ,  $m = 1, \dots, M$ . We denote  $\mathbf{X} = (\mathbf{x}_1, \dots, \mathbf{x}_n)^{\mathrm{T}}$ . In order to enhance both estimation and inference efficiency,

we could incorporate these covariates during both the design and analysis stages.

According to prior experiments or domain knowledge, covariates highly predictive of the potential outcomes may be preferentially balanced in the design stage. Specifically, if we have pilot experiment data that includes outcomes and covariates, we can run a Lasso regression. The covariates selected by Lasso are considered predictive and should be balanced in the subsequent experimental design (Johansson & Schultzberg 2020). If we do not have pilot experiment data, we need to rely on domain knowledge to choose predictive covariates. Even if the prior domain knowledge is incorrect, balancing these covariates won't harm the validity and efficiency of the statistical inference (Wang, Wang & Liu 2023). For instance, consider a study interested in evaluating the effect of academic achievement awards on the academic performance of college students. The outcome of interest is the grade point average (GPA) in the current semester. Based on domain knowledge, the GPA from the previous year is highly predictive of the GPA in the current semester, thus it is better to be balanced in the design stage. We denote these highly predictive covariates as  $\boldsymbol{x}_{i,\mathcal{K}} = (x_{ij}, j \in \mathcal{K})^{\mathrm{T}} \in \mathbb{R}^k$ , where  $\mathcal{K}$  is the index set and k is the dimension of these covariates. We denote  $\boldsymbol{X}_{\mathcal{K}} = (\boldsymbol{x}_{1,\mathcal{K}}, \dots, \boldsymbol{x}_{n,\mathcal{K}})^{\mathrm{T}}$ . For the remaining p-k covariates, when the designer does not have prior information regarding their importance, we can perform datadriven variable selection and regression adjustment during the analysis stage. Throughout this study, we assume that k is fixed regardless of n while p diverges with n. For notation simplicity, we do not index p with n. The objective is to make valid and efficient inferences on the average treatment effect  $\tau$  using the observed data  $\{Y_i, Z_i, x_i\}_{i=1}^n$ .

# 2.2 Stratified rerandomization (blocking plus rerandomization)

In this section, we introduce stratified rerandomization, which could further balance lowdimensional covariates  $X_{\mathcal{K}}$  beyond blocking in the design stage. Although blocking is widely used in practice, it can only balance discrete covariates. Rerandomization is a more general approach for balancing both discrete and continuous covariates (Morgan & Rubin 2012). Rerandomization discards the treatment assignments that lead to covariate imbalances and accepts only those assignments that fulfill a pre-specified balance criterion. Scholars have recommended combining blocking and rerandomization in the design stage (Johansson & Schultzberg 2022, Wang, Wang & Liu 2023). In particular, Wang, Wang & Liu (2023) proposed a stratified rerandomization strategy based on the Mahalanobis distance. Specifically, the weighted difference-in-means of covariates  $\boldsymbol{X}_{\mathcal{K}}$  is defined as  $\hat{\tau}_{\boldsymbol{x},\mathcal{K}} = \sum_{m=1}^{M} \pi_{[m]} \{(\bar{\boldsymbol{x}}_{[m]1})_{\mathcal{K}} - (\bar{\boldsymbol{x}}_{[m]0})_{\mathcal{K}}\}$ , where  $(\bar{\boldsymbol{x}}_{[m]z})_{\mathcal{K}} = n_{[m]z}^{-1} \sum_{i \in [m]} I(Z_i = z) \boldsymbol{x}_{\mathcal{K}}, z = 0, 1$ . The Mahalanobis distance is defined as  $\operatorname{Ma}(\boldsymbol{Z}, \boldsymbol{X}_{\mathcal{K}}) = (\hat{\tau}_{\boldsymbol{x},\mathcal{K}})^{\intercal} \{\operatorname{cov}(\hat{\tau}_{\boldsymbol{x},\mathcal{K}})\}^{-1} \hat{\tau}_{\boldsymbol{x},\mathcal{K}}$ . A treatment assignment is acceptable if and only if the corresponding Mahalanobis distance is less than or equal to a pre-specified threshold a > 0; that is,  $\operatorname{Ma}(\boldsymbol{Z}, \boldsymbol{X}_{\mathcal{K}}) \leqslant a$ . We denote  $\mathcal{M}_a = \{\boldsymbol{Z} : \operatorname{Ma}(\boldsymbol{Z}, \boldsymbol{X}_{\mathcal{K}}) \leqslant a\}$  the set of acceptable treatment assignments. Li et al. (2018) suggested choosing a suitable a to ensure that the probability of a treatment assignment satisfying the balance criterion equals a certain value, for example,  $p_a = P\{\operatorname{Ma}(\boldsymbol{Z}, \boldsymbol{X}_{\mathcal{K}}) \leqslant a\} = 0.001$ . The procedure is presented in Algorithm 1.

Wang, Wang & Liu (2023) showed that the asymptotic distribution of  $\hat{\tau}_{\text{unadj}}$  under stratified rerandomization is a convolution of a normal distribution and a truncated normal distribution, and its asymptotic variance, denoted as  $\sigma_{\text{unadj}|\mathcal{M}_a}^2$ , is less than or equal to that of  $\hat{\tau}_{\text{unadj}}$  in the case of stratified randomization. Moreover, the asymptotic variance can be estimated using a conservative estimator  $\hat{\sigma}_{\text{unadj}|\mathcal{M}_a}^2$ , as indicated in the Supplementary Material. These conclusions hold for cases involving equal or unequal propensity scores. In this study, we propose a Lasso-based method for adjusting the high-dimensional covariates  $\boldsymbol{X}$  in the analysis stage and establish the asymptotic theory under stratified rerandomization.

#### Algorithm 1 Stratified rerandomization using the Mahalanobis distance

- 1. Collect covariate data  $X_{\mathcal{K}}$ .
- 2. (Re-)Randomize units into the treatment and control groups by stratified randomization and obtain the treatment assignment vector  $\mathbf{Z}$ .
- 3. If  $Ma(\mathbf{Z}, \mathbf{X}_{\mathcal{K}}) \leq a$ , proceed to Step 4; otherwise, return to Step 2;
- 4. Conduct the physical experiment using treatment assignment Z.

#### 2.3 Notation

To facilitate the discussion, we use the following notation: For an L-dimensional column vector  $\mathbf{u} = (u_1, \dots, u_L)^{\mathrm{T}}$ , let  $\|\mathbf{u}\|_0$ ,  $\|\mathbf{u}\|_1$ ,  $\|\mathbf{u}\|_2$ , and  $\|\mathbf{u}\|_{\infty}$  denote the  $\ell_0$ ,  $\ell_1$ ,  $\ell_2$  and  $\ell_{\infty}$  norms, respectively. For a subset  $\mathcal{S} \subset \{1, \dots, L\}$ ,  $\mathcal{S}^c$  is the complementary set of  $\mathcal{S}$ , and  $\mathbf{u}_{\mathcal{S}} = (u_j, j \in \mathcal{S})^{\mathrm{T}}$  is the restriction of  $\mathbf{u}$  on  $\mathcal{S}$ . Let  $|\mathcal{S}|$  be the cardinality of  $\mathcal{S}$ . For matrix A,  $\Lambda_{\max}(A)$  indicates the largest eigenvalue of A. Let  $\stackrel{d}{\longrightarrow}$  and  $\stackrel{p}{\longrightarrow}$  denote the convergence in distribution and in probability, respectively. We use c and C to denote universal constants that do not change with n but whose precise value may change from line to line.

For finite population quantities  $H=(H_1,\ldots,H_n)^{\rm T}$  and  $Q=(Q_1,\ldots,Q_n)^{\rm T}$ , where  $H_i$  and  $Q_i$  could be potential outcomes (scalars), adjusted potential outcomes (scalars), or covariates (column vectors), the following notations are used. The block-specific finite population mean and sample mean are defined as  $\bar{H}_{[m]}=n_{[m]}^{-1}\sum_{i\in[m]}H_i$  and  $\bar{H}_{[m]z}=n_{[m]z}^{-1}\sum_{i\in[m]}I(Z_i=z)H_i$ , respectively. The block-specific finite population covariance and sample covariance are defined as  $S_{[m]HQ}=(n_{[m]}-1)^{-1}\sum_{i\in[m]}(H_i-\bar{H}_{[m]})(Q_i-\bar{Q}_{[m]})^{\rm T}$  and  $s_{[m]HQ}=(n_{[m]z}-1)^{-1}\sum_{i\in[m]}I(Z_i=z)(H_i-\bar{H}_{[m]z})(Q_i-\bar{Q}_{[m]z})^{\rm T}$ . When H=Q, the subscripts are simplified to  $S_{[m]H}^2=S_{[m]HH}$  and  $s_{[m]H}^2=s_{[m]HH}$ . While these quantities do depend on n, they are not indexed with n to maintain the simplicity of the notation. For example, if  $H_i=Y_i(1)$  and  $Q_i=x_i$ , we have  $\bar{Y}_{[m]}(1)=n_{[m]}^{-1}\sum_{i\in[m]}Y_i(1)$ ,  $\bar{Y}_{[m]1}=n_{[m]1}^{-1}\sum_{i\in[m]}I(Z_i=1)Y_i(1)$ ,  $S_{[m]Y(1)X}=(n_{[m]}-1)^{-1}\sum_{i\in[m]}\{Y_i(1)-\bar{Y}_{[m]1}\}\{x_i-\bar{x}_{[m]1}\}^{\rm T}$ , and  $s_{[m]Y(1)X}=(n_{[m]1}-1)^{-1}\sum_{i\in[m]}I(Z_i=1)\{Y_i(1)-\bar{Y}_{[m]1}\}\{x_i-\bar{x}_{[m]1}\}^{\rm T}$ . We summarize notations in two tables and include them in the Supplementary Material.

# 3 Blocking, rerandomization, and Lasso adjustment

In Section 3.1, we propose a regression adjustment estimator with low-dimensional covariates  $(p \ll n)$  based on a projection perspective in randomized block experiments. In Section 3.2, we propose a Lasso-adjusted ATE estimator to handle high-dimensional covariates and accommodate stratified rerandomization. We also propose a variance estimator for the Lasso-adjusted estimator. Theoretical results, including asymptotic normality, validity of the variance estimator, and efficiency gain, are provided in Section 3.3.

### 3.1 Regression adjustment from a projection perspective

As the baseline covariates are not affected by the treatment, the average treatment effect of the covariates is  $\tau_{\boldsymbol{x}} = \sum_{m=1}^{M} \pi_{[m]} \{\bar{\boldsymbol{x}}_{[m]} - \bar{\boldsymbol{x}}_{[m]}\} = \boldsymbol{0}$ . Let  $\hat{\tau}_{\boldsymbol{x}} = \sum_{m=1}^{M} \pi_{[m]} (\bar{\boldsymbol{x}}_{[m]1} - \bar{\boldsymbol{x}}_{[m]0})$  be the weighted difference-in-means estimator for  $\tau_{\boldsymbol{x}}$ . To decrease the variance of  $\hat{\tau}_{\text{unadj}}$ , we can project it onto  $\hat{\tau}_{\boldsymbol{x}}$ . We define the projection coefficient vector  $\boldsymbol{\gamma}_{\text{proj}}$  as follows:

$$\begin{split} \pmb{\gamma}_{\text{proj}} &= \arg\min_{\pmb{\gamma}} E(\hat{\tau}_{\text{unadj}} - \tau - \hat{\tau}_{\pmb{x}}^{\text{T}} \pmb{\gamma})^2 = \text{cov}(\hat{\tau}_{\pmb{x}})^{-1} \text{cov}(\hat{\tau}_{\pmb{x}}, \hat{\tau}_{\text{unadj}}) \\ &= \biggl\{ \sum_{m=1}^{M} \pi_{[m]} \frac{S_{[m]\pmb{X}}^2}{e_{[m]}(1 - e_{[m]})} \biggr\}^{-1} \biggl\{ \sum_{m=1}^{M} \pi_{[m]} \frac{S_{[m]\pmb{X}Y(1)}}{e_{[m]}} + \sum_{m=1}^{M} \pi_{[m]} \frac{S_{[m]\pmb{X}Y(0)}}{1 - e_{[m]}} \biggr\}. \end{split}$$

The oracle projection estimator  $\check{\tau}_{\text{proj}} = \hat{\tau}_{\text{unadj}} - \hat{\tau}_{\boldsymbol{x}}^{\text{T}} \boldsymbol{\gamma}_{\text{proj}}$  is consistent, asymptotically normal, and has the smallest asymptotic variance among the estimators that are asymptotically equivalent to  $\hat{\tau}_{\text{unadj}} - \hat{\tau}_{\boldsymbol{x}}^{\text{T}} \boldsymbol{\gamma}$  for some adjusted vector  $\boldsymbol{\gamma} \in \mathbb{R}^p$ .

However,  $\check{\tau}_{\text{proj}}$  is not feasible in practice, because it depends on the unknown vector  $\gamma_{\text{proj}}$ . To consistently estimate  $\gamma_{\text{proj}}$ , we decompose it into two terms: Let  $e_{[m]z} = ze_{[m]} + (1-z)(1-e_{[m]})$ , z=0,1. Then,  $\gamma_{\text{proj}} = \gamma(0) + \gamma(1)$  with

$$\boldsymbol{\gamma}(z) = \bigg\{ \sum_{m=1}^{M} \pi_{[m]} \frac{S_{[m]\boldsymbol{X}}^2}{e_{[m]}(1 - e_{[m]})} \bigg\}^{-1} \bigg\{ \sum_{m=1}^{M} \pi_{[m]} \frac{S_{[m]\boldsymbol{X}Y(z)}}{e_{[m]z}} \bigg\}, \quad z = 0, 1.$$

Intuitively, when  $n_{[m]z} \geq 2$ , we can estimate  $\gamma(z)$  by replacing the block-specific covariances  $S_{[m]X}^2$  and  $S_{[m]XY(z)}$  with the corresponding sample covariances  $s_{[m]X(z)}^2$  and  $s_{[m]XY(z)}$  within block m for treatment arm z. When  $n_{[m]z} = 1$  for some m and z, both  $s_{[m]X(z)}^2$  and  $s_{[m]XY(z)}$  are not well-defined. To address this issue, we can use the following estimators:

$$\tilde{s}_{[m]X(z)}^{2} = \frac{n_{[m]}}{n_{[m]z}(n_{[m]} - 1)} \sum_{i \in [m]} I(Z_{i} = z) \left( \boldsymbol{x}_{i} - \bar{\boldsymbol{x}}_{[m]} \right) \left( \boldsymbol{x}_{i} - \bar{\boldsymbol{x}}_{[m]} \right)^{\mathrm{T}},$$

$$\tilde{s}_{[m]XY(z)} = \frac{n_{[m]}}{n_{[m]z}(n_{[m]} - 1)} \sum_{i \in [m]} I(Z_{i} = z) \left( \boldsymbol{x}_{i} - \bar{\boldsymbol{x}}_{[m]} \right) Y_{i},$$

that are unbiased and well-defined when  $1 \leq n_{[m]z} \leq n_{[m]} - 1$ . Then, we can estimate  $\gamma(z)$  by the following plug-in estimator,

$$\hat{\boldsymbol{\gamma}}_{\text{ols},z} = \left\{ \sum_{m=1}^{M} \pi_{[m]} \frac{\tilde{s}_{[m]\boldsymbol{X}(z)}^2}{e_{[m]z}(1 - e_{[m]z})} \right\}^{-1} \left\{ \sum_{m=1}^{M} \pi_{[m]} \frac{\tilde{s}_{[m]\boldsymbol{X}Y(z)}}{e_{[m]z}} \right\}$$

$$= \arg\min_{\boldsymbol{\gamma}} \sum_{m=1}^{M} \sum_{i \in [m], Z_i = z} \frac{n_{[m]}^2}{e_{[m]z} n_{[m]z}(n_{[m]} - 1)} \left\{ \sqrt{1 - e_{[m]z}} Y_i - \frac{1}{\sqrt{1 - e_{[m]z}}} (\boldsymbol{x}_i - \bar{\boldsymbol{x}}_{[m]})^{\mathrm{T}} \boldsymbol{\gamma} \right\}^2.$$

To simplify the above expression, we introduce several weights. For  $i \in [m]$ , let  $\omega_i(z) = n_{[m]}^2/\{e_{[m]z}n_{[m]z}(n_{[m]}-1)\}$ ,  $\omega_{i,Y}(z) = 1 - e_{[m]z}$ , and  $\omega_{i,\mathbf{X}}(z) = 1/(1 - e_{[m]z})$ . The weighted potential outcomes and covariates are denoted by  $Y_i^{\omega}(z) = \sqrt{\omega_i(z)\omega_{i,Y}(z)}\,Y_i(z)$  and  $\mathbf{x}_i^{\omega}(z) = \sqrt{\omega_i(z)\omega_{i,Y}(z)}\,Y_i(z)$  and  $\mathbf{x}_i^{\omega}(z) = \sqrt{\omega_i(z)\omega_{i,X}(z)}\,(\mathbf{x}_i - \bar{\mathbf{x}}_{[m]})$ , respectively. Note that because the weights are different for z = 0, 1, we have two groups of weighted covariates  $\mathbf{x}_i^{\omega}(z)$ . Then,  $\hat{\gamma}_{\text{ols},z}$  can be rewritten as

$$\hat{\boldsymbol{\gamma}}_{\text{ols},z} = \arg\min_{\boldsymbol{\gamma}} \sum_{i:Z_i=z} \Big\{ Y_i^{\omega} - (\boldsymbol{x}_i^{\omega} - \bar{\boldsymbol{x}}_z^{\omega})^{\text{\tiny T}} \boldsymbol{\gamma} \Big\}^2,$$

where 
$$Y_i^{\omega} = Z_i Y_i^{\omega}(1) + (1 - Z_i) Y_i^{\omega}(0)$$
,  $\boldsymbol{x}_i^{\omega} = Z_i \boldsymbol{x}_i^{\omega}(1) + (1 - Z_i) \boldsymbol{x}_i^{\omega}(0)$ , and  $\bar{\boldsymbol{x}}_z^{\omega} = n_z^{-1} \sum_{i:Z_i = z} \boldsymbol{x}_i^{\omega}$ .

Remark 1. The exact equivalent formula for  $\hat{\gamma}_{\text{ols},z}$  is regressing  $Y_i^{\omega}$  on  $\mathbf{x}_i^{\omega}$  for treatment arm z without an intercept term, which has the same asymptotic distribution but worse

finite sample performance. Therefore, we suggest using the with-intercept regression for estimating  $\gamma(z)$ .

Finally, we obtain a feasible estimator  $\hat{\tau}_{\text{proj}} = \hat{\tau}_{\text{unadj}} - \hat{\tau}_{x}^{\text{T}} \hat{\gamma}_{\text{ols}}$ , where  $\hat{\gamma}_{\text{ols}} = \hat{\gamma}_{\text{ols},1} + \hat{\gamma}_{\text{ols},0}$ . The feasible estimator  $\hat{\tau}_{\text{proj}}$  achieves the same asymptotic efficiency as  $\check{\tau}_{\text{proj}}$ . To the best of our knowledge,  $\hat{\tau}_{\text{proj}}$  is the first regression-adjusted average treatment effect estimator that accommodates randomized block experiments involving both coarse and fine blocks. Meanwhile,  $\hat{\tau}_{\text{proj}}$  is consistent with previous estimators in special cases. For instance,  $\hat{\tau}_{\text{proj}}$  is exactly equivalent to the regression-adjusted estimator  $\hat{\tau}_{R1}$  proposed by Fogarty (2018b) for paired experiments. In the next section, we extend  $\hat{\tau}_{\text{proj}}$  to a high-dimensional setting.

### 3.2 Lasso-adjusted ATE estimator and variance estimator

In this section, we consider the general framework that includes blocking, rerandomization, and high-dimensional covariates. In a high-dimensional setting, if many covariates do not affect the potential outcomes, it is reasonable to assume that the projection coefficient  $\gamma_{\text{proj}}$  is sparse. More precisely, let  $S \in \{1, ..., p\}$  be the set of relevant covariates that are predictive to the outcomes and let s = |S|. We assume that  $p \gg n$  but  $s \ll n$ . Both S and s are unknown in practice. Recall that in stratified rerandomization, we balance the low-dimensional covariates  $X_K$ . For simplicity, we assume that  $K \subset S$ . Otherwise, we consider  $\tilde{S} = S \cup K$  such that  $K \subset \tilde{S}$  and the following results holds with S replaced by  $\tilde{S}$ . This also implies that we should include all covariates in K when conducting regression adjustment, as doing so is important to ensure the efficiency gain.

We still use  $\gamma_{\text{proj}} = \gamma(0) + \gamma(1)$  to denote the projection coefficient, where  $\{\gamma(z)\}_{S^c} = 0$  and

$$\{\boldsymbol{\gamma}(z)\}_{\mathcal{S}} = \left\{ \sum_{m=1}^{M} \pi_{[m]} \frac{S_{[m]\boldsymbol{X}_{\mathcal{S}}}^{2}}{e_{[m]}(1 - e_{[m]})} \right\}^{-1} \left\{ \sum_{m=1}^{M} \pi_{[m]} \frac{S_{[m]\boldsymbol{X}_{\mathcal{S}}Y(z)}}{e_{[m]z}} \right\}, \quad z = 0, 1.$$

#### Algorithm 2 Lasso-adjusted ATE estimator

**Input:** Outcome  $Y_i$ , treatment indicator  $Z_i$ , block indicator  $B_i$ , covariates  $\boldsymbol{x}_i$  (if rerandomization is performed for balancing  $\boldsymbol{x}_{i,\mathcal{K}}$ ,  $\boldsymbol{x}_{i,\mathcal{K}}$  should be included in  $\boldsymbol{x}_i$ )

Output:  $\hat{\tau}_{lasso}$ 

1. Transform outcome and covariates based on blocking scheme:

$$\begin{aligned} &\text{for } m=1,\ldots,M \text{ do} \\ &n_{[m]} = \sum_{i=1}^n I(B_i=m) \\ &for \ z=0,1 \text{ do} \\ &n_{[m]z} = \sum_{i=1}^n I(B_i=m)I(Z_i=z) \\ &for \ z=0,1 \text{ do} \\ &e_{[m]z} = n_{[m]z}/n_{[m]} \\ &for \ end \ \text{for} \end{aligned}$$

$$&end \ \text{for}$$

2. Fit Lasso in each treatment group:

for 
$$z = 0, 1 do$$

Fit Lasso with intercept based on data  $\{Y_i^{\omega}, \boldsymbol{x}_i^{\omega}\}_{i:Z_i=z}$ Determine tuning parameter  $\lambda_z$  by cross-validation and obtain  $\hat{\boldsymbol{\gamma}}_{\text{lasso},z}$ end for

3. Compute ATE estimator:

$$\hat{\tau}_{\text{unadj}} = \sum_{m=1}^{M} (n_{[m]}/n) \left\{ n_{[m]1}^{-1} \sum_{i=1}^{n} I(B_i = m) Z_i Y_i - n_{[m]0}^{-1} \sum_{i=1}^{n} I(B_i = m) (1 - Z_i) Y_i \right\}$$

$$\hat{\tau}_{\boldsymbol{x}} = \sum_{m=1}^{M} (n_{[m]}/n) \left\{ n_{[m]1}^{-1} \sum_{i=1}^{n} I(B_i = m) Z_i \boldsymbol{x}_i - n_{[m]0}^{-1} \sum_{i=1}^{n} I(B_i = m) (1 - Z_i) \boldsymbol{x}_i \right\}$$

$$\hat{\tau}_{\text{lasso}} = \hat{\tau}_{\text{unadj}} - \hat{\tau}_{\boldsymbol{x}}^{\text{T}} (\hat{\boldsymbol{\gamma}}_{\text{lasso,0}} + \hat{\boldsymbol{\gamma}}_{\text{lasso,1}})$$

Return  $\hat{\tau}_{lasso}$ 

We can estimate  $\gamma(z)$  using Lasso

$$\hat{\boldsymbol{\gamma}}_{\text{lasso},z} = \arg\min_{\boldsymbol{\gamma}} \frac{1}{2n_z} \sum_{i:Z_i=z} \left\{ Y_i^{\omega} - (\boldsymbol{x}_i^{\omega} - \bar{\boldsymbol{x}}_z^{\omega})^{\text{\tiny T}} \boldsymbol{\gamma} \right\}^2 + \lambda_z \|\boldsymbol{\gamma}\|_1,$$

where  $\lambda_z$  is the tuning parameter, z = 0, 1. We replace  $\gamma_{\text{proj}}$  with its estimator  $\hat{\gamma}_{\text{lasso}} = \hat{\gamma}_{\text{lasso},1} + \hat{\gamma}_{\text{lasso},0}$  and obtain the projection-originated Lasso-adjusted estimator,  $\hat{\tau}_{\text{lasso}} = \hat{\tau}_{\text{unadj}} - \hat{\tau}_{x}^{\text{T}} \hat{\gamma}_{\text{lasso}}$ . We summarize the implementation of  $\hat{\tau}_{\text{lasso}}$  in Algorithm 2.

To facilitate valid inference, we propose a conservative variance estimator for  $\hat{\tau}_{lasso}$ . To handle fine blocks with one treated or control unit, we extend the variance estimator proposed by Pashley & Miratrix (2021). Specifically, let  $\mathcal{A}_c = \{1 \leqslant m \leqslant M : n_{[m]1} > 1, n_{[m]0} > 1\}$  and  $\mathcal{A}_f = \{1 \leqslant m \leqslant M : n_{[m]1} = 1 \text{ or } n_{[m]0} = 1\}$  denote sets of coarse and fine blocks, respectively. Let  $n_f = \sum_{m \in \mathcal{A}_f} n_{[m]}$  be the total number of units in fine blocks. For  $m \in \mathcal{A}_f$ , we define a weight  $\omega_{[m]} = n_{[m]}^2/(n_f - 2n_{[m]})$  and assume  $n_f > 2n_{[m]}$  throughout the paper. Define the adjusted outcomes  $R_i = Y_i - (\boldsymbol{x}_i - \bar{\boldsymbol{x}}_{[m]})^{\mathrm{T}} \hat{\boldsymbol{\gamma}}_{\mathrm{lasso}}$ . Let  $\hat{\tau}_{R,[m]} = \bar{R}_{[m]1} - \bar{R}_{[m]0}$  and  $\hat{\tau}_{R,f} = \sum_{m \in \mathcal{A}_f} (n_{[m]}/n_f) \hat{\tau}_{R,[m]}$ . Then,  $\sigma_{\mathrm{lasso}}^2$  can be estimated by:

$$\hat{\sigma}_{lasso}^{2} = \frac{n}{n - \hat{s}} \left[ \sum_{m \in \mathcal{A}_{c}} \pi_{[m]} \left\{ \frac{s_{[m]R(1)}^{2}}{e_{[m]}} + \frac{s_{[m]R(0)}^{2}}{1 - e_{[m]}} \right\} + \left( \frac{n_{f}}{n} \right)^{2} \frac{n}{n_{f} + \sum_{m \in \mathcal{A}_{f}} \omega_{[m]}} \sum_{m \in \mathcal{A}_{f}} \omega_{[m]} (\hat{\tau}_{R,[m]} - \hat{\tau}_{R,f})^{2} \right],$$

where  $\hat{s} = ||\hat{\gamma}_{\text{lasso}}||_0$ . The factor  $n/\{n - \hat{s}\}$  adjusts for the degrees of freedom of the residuals to achieve better finite sample performance. Define  $\hat{\sigma}_{\text{unadj}}^2$  similarly to  $\hat{\sigma}_{\text{lasso}}^2$  with  $R_i = Y_i - (\boldsymbol{x}_i - \bar{\boldsymbol{x}}_{[m]})^{\text{T}} \hat{\gamma}_{\text{lasso}}$  replaced by  $Y_i$ .

Remark 2 (Connection to Liu & Yang (2020)). The Lasso-adjusted estimator  $\hat{\tau}_{lasso}$  is a generalization of the OLS-adjusted estimator proposed by Liu & Yang (2020) to high-dimensional settings, but we use different weights to ensure an efficiency gain in cases of heterogeneous propensity scores across blocks or the presence of fine blocks, i.e.,  $n_{[m]z} = 1$  for some m = 1, ..., M and z = 0, 1.

Remark 3 (Non-linear adjustments). The proposed Lasso-adjusted estimator is motivated by a linear projection, which implicitly restricts the class of estimators to  $\hat{\tau}_{\text{unadj}} - \hat{\tau}_{\boldsymbol{x}}^{\text{T}} \boldsymbol{\gamma}$  where  $\boldsymbol{\gamma} \in \mathbb{R}^p$  and  $\boldsymbol{\gamma}_{\mathcal{S}^c} = \mathbf{0}$ . It is possible to further improve efficiency by using non-linear adjustments. In practice, we can include non-linear transformations of the original covariates to  $\boldsymbol{X}$  before using the Lasso for performing non-linear adjustments. As a demonstration, we include quadratic terms of the continuous covariates and two-way interactions in the real data analysis; see Section 5.

### 3.3 Theoretical properties

To investigate the asymptotic properties of  $\hat{\tau}_{lasso}$ , we decompose the original potential outcomes and define the approximation error  $\varepsilon_i^*(z)$  as follows:

$$Y_i(z) = \bar{Y}_{[m]}(z) + (\boldsymbol{x}_i - \bar{\boldsymbol{x}}_{[m]})^{\mathrm{T}} \boldsymbol{\gamma}_{\text{proj}} + \varepsilon_i^*(z), \quad i \in [m], \quad z = 0, 1.$$

We require the following regularity conditions to guarantee the asymptotic normality of  $\hat{\tau}_{\text{lasso}}$ .

Condition 1. There exists a constant  $c \in (0, 0.5)$  independent of n such that  $c \leqslant e_{[m]} \leqslant 1 - c$  for m = 1, ..., M.

Condition 2. There exists a constant  $L < \infty$  independent of n such that for z = 0, 1 and j = 1, ..., p,

$$\frac{1}{n} \sum_{m=1}^{M} \sum_{i \in [m]} (x_{ij} - \bar{x}_{[m],j})^4 \leqslant L, \quad \frac{1}{n} \sum_{m=1}^{M} \sum_{i \in [m]} \{\varepsilon_i^*(z)\}^4 \leqslant L,$$

$$\frac{1}{n} \sum_{m=1}^{M} \sum_{i \in [m]} [Y_i^{\omega}(z) - \bar{Y}^{\omega}(z) - \{\boldsymbol{x}_i^{\omega}(z) - \bar{\boldsymbol{x}}^{\omega}(z)\}^{\mathrm{T}} \boldsymbol{\gamma}(z)]^4 \leqslant L,$$

where  $\bar{Y}^\omega(z)=n^{-1}\sum_{i=1}^n Y_i^\omega(z)$  and  $\bar{m{x}}^\omega(z)=n^{-1}\sum_{i=1}^n m{x}_i^\omega(z).$ 

Condition 3. The weighted variances  $\sum_{m=1}^{M} \pi_{[m]} S_{[m]\varepsilon^*(1)}^2 / e_{[m]}$ ,  $\sum_{m=1}^{M} \pi_{[m]} S_{[m]\varepsilon^*(0)}^2 / (1 - e_{[m]})$ , and  $\sum_{m=1}^{M} \pi_{[m]} S_{[m]\{\varepsilon^*(1)-\varepsilon^*(0)\}}^2$  tend to finite limits, with positive values for the first two terms. The limit of

$$\sum_{m=1}^{M} \pi_{[m]} S_{[m]\varepsilon^*(1)}^2 / e_{[m]} + \sum_{m=1}^{M} \pi_{[m]} S_{[m]\varepsilon^*(0)}^2 / (1 - e_{[m]}) - \sum_{m=1}^{M} \pi_{[m]} S_{[m]\{\varepsilon^*(1) - \varepsilon^*(0)\}}^2$$

is strictly positive.

Condition 4. There exist constants C > 0 and  $\xi > 1$  independent of n such that  $||\mathbf{h}_{\mathcal{S}}||_1 \leqslant Cs||V_{XX}\mathbf{h}||_{\infty}$ ,  $\forall \mathbf{h} \in \{\mathbf{h} : ||\mathbf{h}_{\mathcal{S}^c}||_1 \leqslant \xi||\mathbf{h}_{\mathcal{S}}||_1\}$ , where  $V_{XX} = \sum_{m=1}^M \pi_{[m]} S_{[m]X}^2 / \{e_{[m]}(1 - e_{[m]})\}$ 

 $e_{[m]})$ .

Condition 5. There exist constants C > 0 and  $0 < \eta < (\xi - 1)/(\xi + 1)$  such that the tuning parameters of Lasso satisfy

$$s\sqrt{\log p}\lambda_z \to 0$$
 and  $\lambda_z \geqslant \frac{1}{\eta} \left\{ C\sqrt{\frac{\log p}{n}} + \delta_n \right\}, \quad z = 0, 1,$ 

where  $\delta_n = \max_{z=0,1} \| \sum_{m=1}^{M} (\pi_{[m]} - n^{-1}) e_{[m]z} S_{[m]X^{\omega}(z)\{Y^{\omega}(z) - X^{\omega}(z)\gamma(z)\}} \|_{\infty}$ .

Condition 6. The weighted covariances  $\sum_{m=1}^{M} \pi_{[m]} S_{[m]\boldsymbol{X}_{\mathcal{K}}}^2 / e_{[m]}$ ,  $\sum_{m=1}^{M} \pi_{[m]} S_{[m]\boldsymbol{X}_{\mathcal{K}}}^2 / (1 - e_{[m]})$ ,  $\sum_{m=1}^{M} \pi_{[m]} S_{[m]\boldsymbol{X}_{\mathcal{K}}\varepsilon^*(1)} / (1 - e_{[m]})$  tend to finite limits, and the limit of  $V_{\boldsymbol{X}_{\mathcal{K}}} \boldsymbol{X}_{\mathcal{K}} = \sum_{m=1}^{M} \pi_{[m]} S_{[m]\boldsymbol{X}_{\mathcal{K}}}^2 / \{e_{[m]} (1 - e_{[m]})\}$  is strictly positive definite.

Remark 4. Conditions 1 and 3 are required for deriving the asymptotic normality of low-dimensional regression-adjusted treatment effect estimators (Freedman 2008a, Lin 2013). Condition 2 assumes the bounded fourth moment for both covariates and residuals, which is stronger than the maximum second moment condition in Liu & Yang (2020). Conditions 2, 4 and 5 are similar to the typical conditions for deriving the  $l_1$  convergence rate of Lasso under complete randomization, with treated units being sampled without replacement from the finite population (Bloniarz et al. 2016).

Remark 5. When  $s = o_p(\sqrt{n}/\log p)$ ,  $\lambda_z \propto \sqrt{\log p/n}$ , and  $\delta_n = O_p(\sqrt{\log p/n})$  are satisfied, Condition 5 holds. Sparsity scaling  $s = o_p(\sqrt{n}/\log p)$  is also required for the de-biased Lasso in high-dimensional inference (Zhang & Zhang 2014, Van de Geer et al. 2014, Javanmard & Montanari 2014). The tuning parameter  $\lambda_z$  is typically assumed to scale as  $\sqrt{\log p/n}$  for the Lasso. A sufficient condition for  $\delta_n = O_p(\sqrt{\log p/n})$  is the existence of s transformed covariates that can perfectly predict the transformed potential outcomes. Specifically, perfect prediction means  $Y_i^{\omega}(z) - \bar{Y}^{\omega}(z) - \{x_i^{\omega}(z) - \bar{x}^{\omega}(z)\}^{\mathrm{T}} \{\gamma(z)\}_{\mathcal{S}} = 0$  for all i and z, which implies  $\delta_n = 0$ . In practice, perfect prediction is nearly impossible, so we allow  $\delta_n$  to scale

as 
$$O_p(\sqrt{\log p/n})$$
.

**Theorem 1.** Suppose that Conditions 1-6 hold. Under stratified rerandomization  $\mathcal{M}_a$  with a fixed a > 0,  $\sqrt{n}(\hat{\tau}_{lasso} - \tau)$  is asymptotically normal, that is,  $\{\sqrt{n}(\hat{\tau}_{lasso} - \tau) \mid \mathcal{M}_a\} \xrightarrow{d} N(0, \sigma_{lasso}^2)$ , where

$$\sigma_{\text{lasso}}^2 = \lim_{n \to \infty} \sum_{m=1}^{M} \pi_{[m]} \left\{ \frac{S_{[m]\varepsilon^*(1)}^2}{e_{[m]}} + \frac{S_{[m]\varepsilon^*(0)}^2}{1 - e_{[m]}} - S_{[m]\{\varepsilon^*(1) - \varepsilon^*(0)\}}^2 \right\}.$$

Furthermore,  $\hat{\tau}_{lasso}$  is asymptotically more efficient than  $\hat{\tau}_{unadj}$  under stratified rerandomization, as implied by  $\sigma_{lasso}^2 \leq \sigma_{unadj|\mathcal{M}_a}^2 \leq \sigma_{unadj}^2$ .

Theorem 1 shows that the asymptotic distribution of  $\hat{\tau}_{lasso}$  in the stratified rerandomization case is normal. Moreover, the asymptotic variance of  $\hat{\tau}_{lasso}$  is no greater than that of  $\hat{\tau}_{unadj}$  in the stratified randomization and stratified rerandomization scenarios, even for cases involving unequal propensity scores or fine blocks. Thus, the efficiency achieved using  $\hat{\tau}_{lasso}$  is never lower than that achieved using  $\hat{\tau}_{unadj}$ .

Subsequently, we outline the theoretical results regarding variance estimators within the general framework of stratified rerandomization.

Condition 7. There exists a constant  $C < \infty$  such that  $\Lambda_{\max}(V_{\boldsymbol{X}\boldsymbol{X}}) \leqslant C$  and  $n^{-1} \sum_{i=1}^n \{Y_i(z) - (\boldsymbol{x}_i - \bar{\boldsymbol{x}}_{[m]})^{\mathrm{T}} \boldsymbol{\gamma}_{\mathrm{proj}}\}^2 \leqslant C$ , z = 0, 1.

**Theorem 2.** Suppose that Conditions 1–7 hold. Under stratified rerandomization  $\mathcal{M}_a$  with a fixed a > 0,  $\hat{\sigma}_{lasso}^2$  converges in probability to

$$\sigma_{\text{lasso}}^2 + \lim_{n \to \infty} \left\{ \sum_{m \in \mathcal{A}_c} \pi_{[m]} S_{[m]\{\varepsilon^*(1) - \varepsilon^*(0)\}}^2 + \left(\frac{n_f}{n}\right)^2 \frac{n}{n_f + \sum_{m \in \mathcal{A}_f} \omega_{[m]}} \sum_{m \in \mathcal{A}_f} \omega_{[m]} (\tau_{[m]} - \tau_f)^2 \right\},$$

which is no less than  $\sigma_{\text{lasso}}^2$ . Moreover,  $\hat{\sigma}_{\text{lasso}}^2 \leqslant \hat{\sigma}_{\text{unadj}|\mathcal{M}_a}^2 \leqslant \hat{\sigma}_{\text{unadj}}^2$  holds in probability.

If the treatment effects within each coarse block are constant; that is,  $\tau_i = \tau_{[m]}$  for all

 $i \in [m]$ , then we have  $S^2_{[m]\{\varepsilon^*(1)-\varepsilon^*(0)\}} = 0$ . If further the average treatment effects across fine blocks are constants, i.e.,  $\tau_{[m]} = \tau_f$  for all  $m \in \mathcal{A}_f$ ,  $\hat{\sigma}^2_{lasso}$  is a consistent estimator of  $\sigma^2_{lasso}$ . In general,  $\hat{\sigma}^2_{lasso}$  is a conservative variance estimator. Given  $0 < \alpha < 1$ , let  $q_{\alpha/2}$  denote the upper  $\alpha/2$  quantile of the standard normal distribution. Based on Theorems 1 and 2, we can construct an asymptotically valid  $1 - \alpha$  confidence interval for  $\tau$ :  $[\hat{\tau}_{lasso} - q_{\alpha/2}\hat{\sigma}_{lasso}/\sqrt{n}, \hat{\tau}_{lasso} + q_{\alpha/2}\hat{\sigma}_{lasso}/\sqrt{n}]$ , whose asymptotic coverage rate is greater than or equal to  $1 - \alpha$ . The length of this confidence interval is less than or equal to that based on the estimated asymptotic distributions of  $\hat{\tau}_{unadj}$  in the stratified randomization and stratified rerandomization cases. Therefore,  $\hat{\tau}_{lasso}$  is the most efficient estimator for all the considered scenarios. We provide remarks for discussions and connections to the existing literature.

Remark 6 (Optimality). Because  $\sigma_{\text{lasso}}^2 = \lim_{n \to \infty} E\{\hat{\tau}_{\text{unadj}} - \tau - \hat{\tau}_{\boldsymbol{x}}^{\text{T}} \boldsymbol{\gamma}_{\text{proj}}\}^2$ , Theorem 1 indicates that  $\hat{\tau}_{\text{lasso}}$  is not only feasible but also has the same asymptotic distribution as  $\check{\tau}_{\text{proj}}$  even for unequal propensity scores. In other words,  $\hat{\tau}_{\text{lasso}}$  has the smallest asymptotic variance among the estimators that have the same asymptotic distribution as  $\hat{\tau}_{\text{unadj}} - \hat{\tau}_{\boldsymbol{x}}^{\text{T}} \boldsymbol{\gamma}$  for  $\boldsymbol{\gamma} \in \mathbb{R}^p$  with  $\boldsymbol{\gamma}_{\mathcal{S}^c} = \mathbf{0}$ .

Remark 7 (Distributions of  $\hat{\tau}_{unadj}$  and  $\hat{\tau}_{lasso}$  under rerandomization). The asymptotic distribution of the unadjusted estimator under rerandomization,  $\{\sqrt{n}(\hat{\tau}_{unadj} - \tau) \mid \mathcal{M}_a\}$ , is typically a convolution of a normal distribution and a truncated normal distribution (Li et al. 2018). In contrast, the asymptotic distribution of the OLS-adjusted estimator under rerandomization is normal if the covariates used in the design stage are included in the regression adjustment (Li & Ding 2020). Because the Lasso-adjusted estimator uses all covariates in  $\mathcal{K}$ , the set of covariates used in the rerandomization, the asymptotic distribution of  $\hat{\tau}_{lasso}$  under stratified rerandomization is normal.

Remark 8 (Special cases). When M=1, stratified rerandomization becomes rerandomization. Therefore, Theorem 1 extends the results from Li & Ding (2020) to high-dimensional

settings. When  $a = \infty$ , stratified rerandomization becomes stratified randomization. Our method and theory also apply to this important special case without the need for Condition 6. The corresponding theory is provided in the Supplemental Materials.

**Remark 9** (Finite sample gain from rerandomization). In comparison to stratified randomization, the asymptotic efficiency in the stratified rerandomization scenario does not increase when  $\hat{\tau}_{lasso}$  is used in the analysis stage. Similar conclusions were derived by Li& Ding (2020), who examined the combination of rerandomization and OLS adjustment. However, our simulation results indicate that stratified rerandomization can decrease the mean squared error (MSE) of  $\hat{\tau}_{lasso}$  in finite samples and is thus recommended. The distinction between the asymptotic theory and finite sample performance may be due to the following two reasons: (1) the asymptotic results for a fixed threshold a do not accurately represent the finite sample behavior when  $p_a$  is close to zero (Wang & Li 2022), and (2) from an asymptotic point of view, Lasso is expected to have adjusted all covariates such that using rerandomization to balance any covariates in advance makes no difference, reqardless of how much balance is achieved or how small the fixed threshold a is. However, in finite samples, Lasso may not always be consistent for variable selection. As a result, some relevant covariates, especially those in K, may not be selected and adjusted by the Lasso (resulting in corresponding Lasso-adjusted coefficients being zero due to regularization). In contrast, rerandomization always ensures the balancing of those covariates, leading to better finite sample performance. We can also force Lasso to adjust covariates in K by setting their corresponding  $l_1$  penalties as 0. The simulation in the Supplementary Materials shows that the Lasso with forced adjustment could reduce the MSE, but it is not as efficient as the Lasso with rerandomization in the design stage.

Remark 10 (Power issue). When considering testing  $H_0: \tau = 0$  versus  $H_1: \tau \neq 0$ . We reject  $H_0$  if and only if  $\tau_0$  does not belong to  $\left[\hat{\tau}_{lasso} - q_{\alpha/2}\hat{\sigma}_{lasso}/\sqrt{n}, \hat{\tau}_{lasso} + q_{\alpha/2}\hat{\sigma}_{lasso}/\sqrt{n}\right]$ .

By Theorems 1 and 2, this test is asymptotically valid (conservative) under  $H_0$ . Due to conservative inference, the power of the proposed test may be less than the power of the test based on  $(\hat{\tau}_{unadj}, \hat{\sigma}_{unadj}^2)$  when the true  $\tau$  is small. A similar conclusion regarding the conservative inference for rerandomization is also obtained in Branson et al. (2024). The simulation results in the Supplementary Materials show that the proposed test could increase power compared to the test based on  $(\hat{\tau}_{unadj}, \sigma_{unadj}^2)$  provided that the true  $\tau$  is not very small.

Remark 11 (Proof techniques). The proof of Theorem 1 relies on novel concentration inequalities for the weighted sample mean and covariance under stratified randomization. These inequalities are crucial for deriving the  $l_1$  convergence rate of the Lasso estimator in a finite population and randomization-based inference framework. We obtain these inequalities in general asymptotic regimes, including the cases of (1) M tending to infinity with fixed  $n_{[m]}$  and (2)  $n_{[m]}$  tending to infinity with fixed M. These inequalities are of independent interest in other fields where stratified sampling without replacement is performed. This aspect is discussed extensively in the Supplementary Material.

# 4 Simulation

This section describes simulation studies performed to examine the finite-sample performance of the proposed methods. We set the sample size as n=300 and 600. We consider four types of blocks: two large coarse blocks with  $n_{[m]}=150$  or 300 and M=2, many small coarse blocks with  $n_{[m]}=10$  and M=30 or 60, hybrid coarse blocks with  $n_{[m]}^S=10$ ,  $M^S=10$  or 20,  $n_{[m]}^L=100$  or 200, and  $M^L=2$ , where the superscripts "S" and "L" denote small and large blocks, respectively, and many triplet fine blocks with  $n_{[m]}=3$  and M=100 or 200. For the first three types of blocks, we consider equal propensity scores with  $e_{[m]}$  equal to 0.5 and unequal propensity scores with  $e_{[m]}$  evenly spaced in values between 0.3 and 0.7. For the last type of block, we set  $e_{[m]}$  to be 2/3 or evenly spaced in values

between 0.3 and 0.7. The number of treated units in each block is equal to round( $e_{[m]}n_{[m]}$ ). We also consider a scenario without blocking and set  $n_1 = \sum_{i=1}^n Z_i = 0.5n$ . The potential outcomes are generated as follows:  $Y_i(z) = (B_i/M)^{2z+1} + \boldsymbol{x}_i^T\boldsymbol{\beta}(z) - 2\boldsymbol{x}_{bc,i}^T\boldsymbol{\beta}(z) + \varepsilon_i(z)$ , i = 1, ..., n, z = 0, 1, where  $\boldsymbol{x}_i$  is generated from a p-dimensional multivariate normal distribution  $N(0, \Sigma)$  with  $\Sigma_{ij} = \rho^{|i-j|}$ ,  $\boldsymbol{x}_{bc,i}$  is generated by centering  $\boldsymbol{x}_i$  in each block, the first s elements of  $\boldsymbol{\beta}(z)$  are generated from the uniform distribution on [0, 1], the remaining elements are zero, and  $\varepsilon_i(z)$  is generated from a normal distribution with a mean of zero and variance of  $\sigma^2$  such that the signal-to-noise ratio is equal to 5. We set p = 400, s = 10, and  $\rho = 0.6$ . The potential outcomes and covariates are generated once and then kept fixed.

For each scenario, we consider two designs (with/without rerandomization) and two estimators (unadjusted and Lasso-adjusted estimators). We set  $x_{i,K}$  as the first k=5 dimensions of  $x_i$  and  $p_a=0.001$  for rerandomization. We use the R package "glmnet" to fit the solution path of Lasso. We choose the tuning parameter in Lasso via 10-fold cross validation with the default option "lambda.1se." We replicate the randomization/rerandomization 1000 times to evaluate the repeated sampling properties. We employ a bootstrap approach to evaluate the variability across simulations. Specifically, subsequent to obtaining 1000 sets of inferential results (point estimates and confidence intervals), we resample with replacement from them to construct new bootstrap samples of inferential results. These bootstrap samples are utilized to compute bootstrap versions of summary statistics, such as the coverage probability. Through the iterative resampling process conducted 500 times, we obtain 500 bootstrap versions of summary statistics. Finally, we utilize the standard error associated with these 500 bootstrap versions to provide an approximation of the Monte Carlo standard error corresponding to summary statistics.

Figure 1 shows the distributions (violin plots) of different estimators for n = 300. All distributions are symmetric around the true value of the average treatment effect.

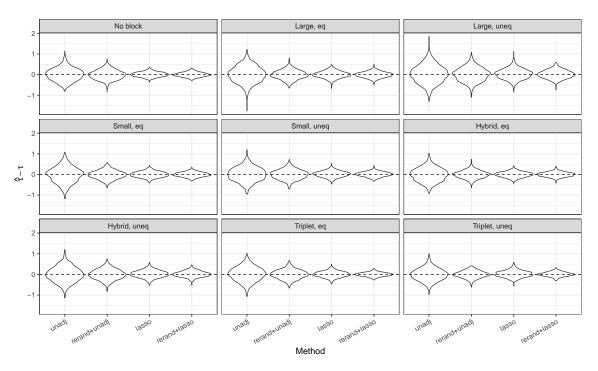


Figure 1: Distributions of the average treatment effect estimators minus the true value of the average treatment effect for different scenarios when n = 300.

The distributions of the Lasso-adjusted estimator are more concentrated than those of the unadjusted estimator under both randomization and rerandomization. Table 1 presents several summary statistics for different estimators when n=300. The simulation results for n=600 are similar and relegated to the Supplementary Material. First, for all designs, the absolute value of the bias of each estimator is considerably smaller than the standard deviation (SD). Second, compared with the unadjusted estimator without rerandomization, the Lasso-adjusted estimator with rerandomization reduces the standard deviation and root mean squared error (RMSE) by 54%–77%. Third, the empirical coverage probabilities (CP) of all estimators reach the nominal level 95% (in a few cases, the coverage probabilities are less than 95% but very close to 95%). Fourth, compared to the unadjusted estimator without rerandomization, the Lasso-adjusted estimator with rerandomization decreases the mean confidence interval length (Length) by 37%–58%. Finally, given using the Lasso-adjusted estimator in the analysis stage, compared to stratified randomization, stratified rerandomization can further decrease the root mean squared error. Thus, based on the

simulation results, our final recommendation is to implement stratified rerandomization in the design stage and to use the Lasso-adjusted estimator in the analysis stage.

### 5 Real data illustration

In this section, we consider a randomized block experiment with heterogeneous propensity scores across blocks and a matched observational study with fine blocks.

### 5.1 "Opportunity Knocks" experiment

In this part, we use experimental data to illustrate the merits of the combination of stratified rerandomization and the Lasso adjustment. The "Opportunity Knocks" (OK) randomized experiment aimed at evaluating the effect of academic achievement awards on the academic performance of college students (Angrist et al. 2014). Based on sex and discretized high school grades, n = 506 second-year college students were stratified into M = 8 blocks, with sizes ranging from 42 to 90. In each block, only approximately 25 students were assigned to the treatment group (receiving incentives); thus, the propensity scores were significantly different across blocks.

We consider the grade point average (GPA) at the end of the fall semester as the outcome. There were 23 baseline covariates, such as demographic variables, GPA in the previous year, and whether the students correctly answered tests about the scholarship formula. We adjust for the main effect, quadratic terms of the continuous covariates, and two-way interactions. The design matrix X contains p=253 columns (covariates) and n=506 rows (observations). Based on the unadjusted estimator, the average treatment effect estimate is 0.032 and the 95% confidence interval is [-0.099, 0.163]. Based on the Lasso-adjusted estimator, which selects two covariates ("gpapreviousyear" and "gpapreviousyear:test1correct") into the model, the average treatment effect estimate is 0.038 and the

Table 1: Simulation results for different scenarios when n = 300.

Scenario	Rerand.	Est.	Bias	SD	RMSE	CP	Length
No block	no	unadj	0.6 (1.0)	30.7 (0.7)	30.6 (0.7)	96.6 (0.6)	130.5 (0.1)
	yes	unadj	-0.8(0.7)	22.7(0.5)	22.7(0.5)	97.1 (0.5)	98.2(0.1)
	no	lasso	0.4(0.4)	11.5(0.3)	11.5 (0.3)	99.6 (0.2)	66.9(0.1)
	yes	lasso	-0.2 (0.3)	10.6 (0.2)	10.6 (0.2)	100.0 (0.0)	$67.0\ (0.1)$
Large, equal	no	unadj	1.2 (1.2)	39.4 (0.9)	39.4 (0.9)	96.0 (0.6)	161.2 (0.1)
	yes	unadj	-1.1 (0.7)	$22.0\ (0.5)$	$22.0\ (0.5)$	97.5 (0.5)	99.0(0.1)
	no	lasso	-0.3(0.5)	16.4 (0.4)	16.4 (0.4)	98.7(0.3)	81.6 (0.1)
	yes	lasso	-0.7 (0.4)	14.2 (0.3)	14.2 (0.3)	99.2 (0.3)	81.8 (0.1)
Large, unequal	no	unadj	2.8 (1.3)	43.5 (1.0)	43.5 (1.0)	96.4 (0.6)	182.8 (0.3)
	yes	unadj	0.7(1.1)	32.9(0.7)	32.9(0.7)	96.5(0.6)	139.9(0.2)
	no	lasso	2.6 (0.8)	24.8 (0.6)	25.0(0.6)	98.0 (0.4)	115.1 (0.3)
	yes	lasso	1.3 (0.6)	20.0 (0.4)	20.0 (0.4)	99.6 (0.2)	115.2 (0.2)
Small, equal	no	unadj	-1.8 (1.2)	37.9 (0.8)	37.9 (0.8)	95.7 (0.6)	154.9 (0.1)
	yes	unadj	-1.3(0.7)	20.4(0.4)	20.4(0.4)	$97.1\ (0.5)$	90.0(0.1)
	no	lasso	-0.0 (0.4)	13.9(0.3)	13.8 (0.3)	99.4(0.2)	72.0(0.1)
	yes	lasso	-0.4 (0.4)	$11.1\ (0.2)$	$11.1\ (0.2)$	100.0 (0.0)	72.2(0.1)
Small, unequal	no	unadj	1.0 (1.1)	33.8 (0.7)	33.8 (0.7)	95.3 (0.6)	137.0 (0.2)
	yes	unadj	-0.5 (0.7)	23.2(0.5)	23.2(0.5)	94.7(0.7)	$93.1\ (0.2)$
	no	lasso	1.7 (0.5)	14.8 (0.3)	14.9(0.3)	97.4(0.5)	65.7(0.1)
	yes	lasso	0.9(0.4)	11.8 (0.3)	11.8 (0.3)	99.3 (0.3)	65.6 (0.1)
Hybrid, equal	no	unadj	-1.1 (1.1)	32.6 (0.7)	32.6 (0.7)	97.2 (0.5)	144.5 (0.1)
	yes	unadj	-0.1 (0.6)	18.6 (0.5)	18.6 (0.5)	98.7(0.3)	94.3 (0.1)
	no	lasso	-0.4 (0.4)	$13.4\ (0.3)$	$13.4\ (0.3)$	99.8 (0.2)	82.6 (0.1)
	yes	lasso	0.0(0.4)	11.5 (0.3)	11.5 (0.3)	99.9(0.1)	82.8 (0.1)
Hybrid, unequal	no	unadj	-0.2 (1.2)	36.2 (0.8)	36.2 (0.8)	96.3 (0.6)	149.3 (0.1)
	yes	unadj	-0.2(0.7)	24.8(0.6)	24.8 (0.6)	96.6 (0.6)	106.0 (0.2)
	no	lasso	1.8 (0.5)	17.3(0.4)	17.3(0.4)	98.0 (0.4)	80.2 (0.2)
	yes	lasso	1.3 (0.5)	14.3 (0.3)	14.3 (0.3)	99.2 (0.3)	80.3 (0.2)
Triplet, equal	no	unadj	1.1 (1.0)	34.3 (0.7)	34.3 (0.7)	95.1 (0.7)	135.7 (0.2)
	yes	unadj	-0.1 (0.7)	$22.0\ (0.5)$	$22.0\ (0.5)$	93.8 (0.8)	86.4 (0.4)
	no	lasso	0.2(0.5)	14.5 (0.3)	14.5 (0.3)	96.2(0.6)	$60.0\ (0.2)$
	yes	lasso	-0.2(0.3)	9.4(0.2)	9.4(0.2)	100.0 (0.0)	59.5 (0.2)
Triplet, unequal	no	unadj	-0.9 (1.0)	29.7 (0.7)	29.7 (0.7)	95.1 (0.7)	118.9 (0.2)
	yes	unadj	-0.7(0.6)	$17.1\ (0.4)$	$17.1\ (0.4)$	93.9(0.8)	$67.1\ (0.3)$
	no	lasso	1.7(0.5)	$16.4\ (0.4)$	$16.4\ (0.4)$	95.6(0.7)	66.5(0.2)
	yes	lasso	0.5(0.3)	$10.8 \ (0.3)$	$10.8 \ (0.3)$	99.9 (0.1)	$67.0\ (0.2)$
				<u> </u>			

Note: The numbers in brackets are the corresponding standard errors estimated using the bootstrap with 500 replications. Bias, SD, RMSE, CP, Length, and their standard errors are multiplied by 100.

95% confidence interval is [-0.069, 0.146]. Both confidence intervals contain zero, which means that there is insufficient evidence to support the effectiveness of the scholarship program. The Lasso-adjusted estimator appears to be more efficient than the unadjusted estimator because it shortens the interval length by 18%.

### 5.2 An observational study of fish consumption

The second dataset was obtained from the US National Health and Nutrition Examination Survey (NHANES) 2013–2014. Zhao et al. (2018) investigated the effect of high-level fish consumption on biomarkers based on this dataset. We use this dataset to illustrate the application of the proposed Lasso-adjusted estimator in the matched observational study. There were 88 people with high fish consumption and 663 with low fish consumption. We use the blood cadmium level on the log scale as the outcome. Many covariates were available, such as demographic variables, disability, and history of drugs, alcohol, and smoking. As in Pashley & Miratrix (2021), we match for age, sex, race, income, education, and smoking. We fit the propensity score model using the R package "brglm" and perform full matching using the R package "optmatch," which produces 88 fine blocks, each consisting of one treated unit and a range of one to eight control units.

After full matching, we could analyze the data as a finely stratified experiment (Bind & Rubin 2019, Pashley & Miratrix 2021). In contrast to Pashley & Miratrix (2021), where inference is based on the weighted difference-in-means estimator, we perform covariate adjustment to improve efficiency. Thirty baseline covariates were included in the initial dataset. We perform feature engineering and include the main effect, quadratic terms of the continuous covariates, and two-way interactions, which generate a design matrix X with p = 390 columns (covariates) and n = 751 rows (observations). Based on the unadjusted estimator, the average treatment effect estimate is 0.139 and the 95% confidence interval is [-0.052, 0.330]. Based on the Lasso-adjusted estimator, which selects 16 covariates into

the model, the average treatment effect estimate is 0.129 and the 95% confidence interval is [-0.046, 0.305]. Both methods indicate that there is insufficient evidence to support the hypothesis that high fish consumption affects blood cadmium level. Notably, the Lasso-adjusted estimator shortens the confidence interval length by 8% and is thus more efficient than the unadjusted estimator.

# 6 Discussion

This study aimed to enhance the estimation and inference efficiencies of the average treatment effect in randomized experiments when many baseline covariates are available. We propose a Lasso-adjusted average treatment effect estimator in randomized block experiments based on a projection perspective. Under mild conditions, we obtain the asymptotic distribution of the proposed estimator when blocking, rerandomization, or both are implemented in the design stage. We demonstrate that the proposed estimator enhances, or at least does not deteriorate, the precision compared with that associated with the unadjusted estimator. Our results are design-based and robust to model misspecification as long as the relationship between the potential outcomes and covariates can be approximated well by a sparse linear projection. Our results are also robust to heterogeneous block sizes, propensity scores, and treatment effects. In addition, we propose a conservative variance estimator to construct asymptotically conservative confidence intervals or tests for the average treatment effect. Based on the simulation results, we recommend using blocking and rerandomization in the design stage to balance a subset of covariates that are most predictive to the potential outcomes and then implementing regression adjustment using the Lasso in the analysis stage to adjust for the remaining covariate imbalances. Similar to the findings reported by Li & Ding (2020), when rerandomization or the combination of blocking and rerandomization is used in the design stage, the Lasso adjustment should consider all of the covariates used in the rerandomization to ensure efficiency gains.

To render the theory and methods more intuitive, we focus on inferring the average treatment effect for a binary treatment. Our analysis can be generalized to multiple value treatments, including factorial experiments (Fisher 1935, Li et al. 2020, Liu et al. 2024). Moreover, it may be interesting to extend our results to other complicated settings, such as binary outcomes based on penalized logistic regression (Freedman 2008b, Zhang et al. 2008) and the use of other machine learning methods such as random forest (Wager et al. 2016),  $L_2$ -boosting (Kueck et al. 2023), and neural networks (Farrell et al. 2021).

In practice, some experimental units may not comply with their treatment assignment; that is, the actual treatments received by the experimental units may be different from the treatments assigned (Imbens & Angrist 1994, Angrist et al. 1996). When there is noncompliance, investigators often use the two-stage least squares to estimate the complier average treatment effect (Angrist & Pischke 2008). It would be interesting to extend our methods to noncompliance settings.

# Acknowledgement

Dr. Liu is supported by the National Natural Science Foundation of China (Grant No. 12071242). Dr. Yang is supported by the National Natural Science Foundation of China (Grant No. 12001557, 12371281), the Emerging Interdisciplinary Project, Program for Innovation Research, and the Disciplinary Funding in Central University of Finance and Economics. The authors thank the editor, associate editor and reviewers for their valuable suggestions.

# Supplementary Material

The Supplementary Material provides concentration inequalities under stratified randomization, proofs and additional simulation results.

# References

- Angrist, J. D., Imbens, G. W. & Rubin, D. B. (1996), 'Identification of causal effects using instrumental variables', *Journal of the American Statistical Association* **91**(434), 444–455.
- Angrist, J. D., Oreopoulos, P. & Williams, T. (2014), 'When opportunity knocks, who answers? new evidence on college achievement awards', *Journal of Human Resources* **49**(3), 572–610.
- Angrist, J. D. & Pischke, J.-S. (2008), Mostly Harmless Econometrics: An Empiricist's Companion, Princeton: Princeton University Press.
- Athey, S. & Imbens, G. W. (2017), 'The state of applied econometrics: causality and policy evaluation', *Journal of Economic Perspectives* **31**(2), 3–32.
- Bai, Y., Romano, J. P. & Shaikh, A. M. (2022), 'Inference in experiments with matched pairs', *Journal of the American Statistical Association* **117**(540), 1726–1737.
- Bind, M.-A. C. & Rubin, D. B. (2019), 'Bridging observational studies and randomized experiments by embedding the former in the latter', *Statistical Methods in Medical Research* **28**(7), 1958–1978.
- Bloniarz, A., Liu, H., Zhang, C. H., Sekhon, J. S. & Yu, B. (2016), 'Lasso adjustments of treatment effect estimates in randomized experiments', *Proceedings of the National Academy of Sciences of the United States of America* **113**(27), 7383–7390.

- Bobkov, S. G. (2004), 'Concentration of normalized sums and a central limit theorem for noncorrelated random variables', *Annals of Probability* **32**(4), 2884–2907.
- Box, G. E. P., Hunter, J. S. & Hunter, W. G. (2005), Statistics for Experimenters: Design, Innovation and Discovery, New York: Wiley-Interscience.
- Branson, Z., Li, X. & Ding, P. (2024), 'Power and sample size calculations for rerandomization', *Biometrika* **111**(1), 355–363.
- Bugni, F. A., Canay, I. A. & Shaikh, A. M. (2018), 'Inference under covariate-adaptive randomization', *Journal of the American Statistical Association* **113**(524), 1784–1796.
- Bugni, F. A., Canay, I. A. & Shaikh, A. M. (2019), 'Inference under covariate-adaptive randomization with multiple treatments', *Quantitative Economics* **10**(4), 1747–1785.
- Farrell, M. H., Liang, T. & Misra, S. (2021), 'Deep neural networks for estimation and inference', *Econometrica* **89**(1), 181–213.
- Fisher, R. A. (1926), 'The arrangement of field experiments', Journal of Ministry of Agriculture of Great Britain 33, 503–513.
- Fisher, R. A. (1935), The Design of Experiments, 1st edn, Oliver and Boyd, Edinburgh.
- Fogarty, C. B. (2018a), 'On mitigating the analytical limitations of finely stratified experiments', Journal of the Royal Statistical Society: Series B (Statistical Methodology) 80(5), 1035–1056.
- Fogarty, C. B. (2018b), 'Regression-assisted inference for the average treatment effect in paired experiments', *Biometrika* **105**(4), 994–1000.
- Freedman, D. A. (2008a), 'On regression adjustments to experimental data', Advances in Applied Mathematics 40(2), 180-193.

- Freedman, D. A. (2008b), 'Randomization does not justify logistic regression', *Statistical Science* **23**(2), 237–249.
- Hansen, B. B. (2004), 'Full matching in an observational study of coaching for the sat',

  Journal of the American Statistical Association 99(467), 609–618.
- Higgins, M. J., Sävje, F. & Sekhon, J. S. (2015), 'Blocking estimators and inference under the Neyman–Rubin model', arXiv preprint arXiv:1510.01103.
- Hoerl, A. E. & Kennard, R. W. (1970), 'Ridge regression: Biased estimation for nonorthogonal problems', *Technometrics* **12**(1), 55–67.
- Imai, K. (2008), 'Variance identification and efficiency analysis in randomized experiments under the matched-pair design', *Statistics in Medicine* **27**(24), 4857–4873.
- Imai, K., King, G. & Stuart, E. A. (2008), 'Misunderstandings between experimentalists and observationalists about causal inference', *Journal of the Royal Statistical Society:*Series A (Statistics in Society) 171(2), 481–502.
- Imbens, G. W. & Angrist, J. D. (1994), 'Identification and estimation of local average treatment effects', *Econometrica* **62**(2), 467–475.
- Imbens, G. W. & Rubin, D. B. (2015), Causal Inference for Statistics, Social, and Biomedical Sciences: An Introduction, Cambridge University Press.
- Javanmard, A. & Montanari, A. (2014), 'Confidence intervals and hypothesis testing for high-dimensional regression', *The Journal of Machine Learning Research* **15**(1), 2869–2909.
- Jiang, L., Linton, O. B., Tang, H. & Zhang, Y. (2024), 'Improving estimation efficiency via regression-adjustment in covariate-adaptive randomizations with imperfect compliance', Review of Economics and Statistics in press.

- Jiang, L., Phillips, P. C., Tao, Y. & Zhang, Y. (2023), 'Regression-adjusted estimation of quantile treatment effects under covariate-adaptive randomizations', *Journal of Econometrics* **234**(2), 758–776.
- Johansson, P. & Schultzberg, M. (2020), 'Rerandomization strategies for balancing covariates using pre-experimental longitudinal data', *Journal of Computational and Graphical Statistics* **29**(4), 798–813.
- Johansson, P. & Schultzberg, M. (2022), 'Rerandomization: A complement or substitute for stratification in randomized experiments?', *Journal of Statistical Planning and Inference* **218**, 43–58.
- Krieger, A. M., Azriel, D. & Kapelner, A. (2019), 'Nearly random designs with greatly improved balance', *Biometrika* **106**(3), 695–701.
- Kueck, J., Luo, Y., Spindler, M. & Wang, Z. (2023), 'Estimation and inference of treatment effects with  $l_2$ -boosting in high-dimensional settings', *Journal of Econometrics* **234**(2), 714–731.
- Lei, L. & Ding, P. (2021), 'Regression adjustment in completely randomized experiments with a diverging number of covariates', *Biometrika* **108**(4), 815–828.
- Li, X. & Ding, P. (2017), 'General forms of finite population central limit theorems with applications to causal inference', *Journal of the American Statistical Association* **112**(520), 1759–1769.
- Li, X. & Ding, P. (2020), 'Rerandomization and regression adjustment', Journal of the Royal Statistical Society: Series B (Statistical Methodology) 82(1), 241–268.
- Li, X., Ding, P. & Rubin, D. B. (2018), 'Asymptotic theory of rerandomization in treatment-

- control experiments', Proceedings of the National Academy of Sciences of the United States of America 115(37), 9157–9162.
- Li, X., Ding, P. & Rubin, D. B. (2020), 'Rerandomization in  $2^k$  factorial experiments', The Annals of Statistics 48(1), 43-63.
- Lin, W. (2013), 'Agnostic notes on regression adjustments to experimental data: reexamining Freedman's critique', *The Annals of Applied Statistics* **7**(1), 295–318.
- Liu, H., Ren, J. & Yang, Y. (2024), 'Randomization-based joint central limit theorem and efficient covariate adjustment in randomized block 2<sup>k</sup> factorial experiments', *Journal of the American Statistical Association* **119**(545), 136–150.
- Liu, H., Tu, F. & Ma, W. (2023), 'Lasso-adjusted treatment effect estimation under covariate-adaptive randomization', *Biometrika* **110**(2), 431–447.
- Liu, H. & Yang, Y. (2020), 'Regression-adjusted average treatment effect estimators in stratified randomized experiments', *Biometrika* **107**(4), 935–948.
- Ma, W., Tu, F. & Liu, H. (2022), 'Regression analysis for covariate-adaptive randomization: a robust and efficient inference perspective', *Statistics in Medicine* **41**(29), 5645–5661.
- Massart, P. (1986), Rates of convergence in the central limit theorem for empirical processes, in X. Fernique, B. Heinkel, P.-A. Meyer & M. B. Marcus, eds, 'Geometrical and Statistical Aspects of Probability in Banach Spaces', Vol. 1193, Springer, Berlin, Heidelberg, pp. 73–109.
- Miratrix, L. W., Sekhon, J. S. & Yu, B. (2013), 'Adjusting treatment effect estimates by post-stratification in randomized experiments', *Journal of the Royal Statistical Society:*Series B (Statistical Methodology) **75**(2), 369–396.

- Morgan, K. L. & Rubin, D. B. (2012), 'Rerandomization to improve covariate balance in experiments', *The Annals of Statistics* **40**(2), 1263–1282.
- Mukerjee, R., Dasgupta, T. & Rubin, D. B. (2018), 'Using standard tools from finite population sampling to improve causal inference for complex experiments', *Journal of the American Statistical Association* **113**(522), 868–881.
- Pashley, N. E. & Miratrix, L. W. (2021), 'Insights on variance estimation for blocked and matched pairs designs', *Journal of Educational and Behavioral Statistics* **46**(3), 271–296.
- Rosenbaum, P. R. (1991), 'A characterization of optimal designs for observational studies',

  Journal of the Royal Statistical Society: Series B (Methodological) 53(3), 597–610.
- Rosenberger, W. F. & Lachin, J. M. (2015), Randomization in clinical trials: theory and practice, 2nd edn, John Wiley & Sons.
- Rubin, D. B. (1974), 'Estimating causal effects of treatments in randomized and nonrandomized studies', *Journal of Educational Psychology* **66**(5), 688–701.
- Rubin, D. B. (1980), 'Randomization analysis of experimental data: the Fisher randomization test comment', *Journal of the American Statistical Association* **75**(371), 591–593.
- Schochet, P. Z. (2016), Statistical theory for the RCT-YES software: design-based causal inference for the RCTs (2nd ed.), Technical report, Washington, DC: U.S. Department of Education, Institute of Education Sciences, National Center for Education Evaluation and Regional Assistance, Analytic Technical Assistance and Development.
- Spława-Neyman, J., Dabrowska, D. M. & Speed, T. P. (1990), 'On the application of probability theory to agricultural experiments', *Statistical Science* **5**(4), 465–472.
- Student (1938), 'Comparison between balanced and random arrangements of field plots', Biometrika 29(3-4), 363–379.

- Tabord-Meehan, M. (2023), 'Stratification trees for adaptive randomization in randomized controlled trials', *The Review of Economic Studies* **90**(5), 2646–2673.
- Tibshirani, R. J. (1996), 'Regression shrinkage and selection via the lasso', Journal of the Royal Statistical Society, Series B (Methodological) 58(1), 267–288.
- Tolstikhin, I. (2017), 'Concentration inequalities for samples without replacement', *Theory* of Probability & Its Applications **61**(3), 462–481.
- Van de Geer, S., Bühlmann, P., Ritov, Y. & Dezeure, R. (2014), 'On asymptotically optimal confidence regions and tests for high-dimensional models', *The Annals of Statistics* **42**(3), 1166–1202.
- Wager, S., Du, W., Taylor, J. & Tibshirani, R. J. (2016), 'High-dimensional regression adjustments in randomized experiments', *Proceedings of the National Academy of Sciences of the United States of America* **113**(45), 12673–12678.
- Wang, B., Susukida, R., Mojtabai, R., Amin-Esmaeili, M. & Rosenblum, M. (2023), 'Model-robust inference for clinical trials that improve precision by stratified randomization and covariate adjustment', *Journal of the American Statistical Association* **118**(542), 1152–1163.
- Wang, X., Wang, T. & Liu, H. (2023), 'Rerandomization in stratified randomized experiments', Journal of the American Statistical Association 118(542), 1295–1304.
- Wang, Y. & Li, X. (2022), 'Rerandomization with diminishing covariate imbalance and diverging number of covariates', *The Annals of Statistics* **50**(6), 3439–3465.
- Yue, L., Li, G., Lian, H. & Wan, X. (2019), 'Regression adjustment for treatment effect with multicollinearity in high dimensions', *Computational Statistics & Data Analysis* 134, 17–35.

- Zhang, C.-H. & Zhang, S. S. (2014), 'Confidence intervals for low dimensional parameters in high dimensional linear models', *Journal of the Royal Statistical Society Series B:*Statistical Methodology **76**(1), 217–242.
- Zhang, M., Tsiatis, A. A. & Davidian, M. (2008), 'Improving efficiency of inferences in randomized clinical trials using auxiliary covariates', *Biometrics* **64**(3), 707–715.
- Zhang, Y., Wu, H. & Cheng, L. (2012), Some new deformation formulas about variance and covariance, in '2012 Proceedings of International Conference on Modelling, Identification and Control', IEEE, pp. 987–992.
- Zhao, Q., Small, D. S. & Rosenbaum, P. R. (2018), 'Cross-screening in observational studies that test many hypotheses', *Journal of the American Statistical Association* **113**(523), 1070–1084.
- Zou, H. & Hastie, T. (2005), 'Regularization and variable selection via the elastic net',

  Journal of the Royal Statistical Society Series B: Statistical Methodology 67(2), 301–320.

Supplementary Material for "Design-based theory for Lasso adjustment in randomized block experiments and rerandomized experiments"

Section A provides bounds for sampling without replacement, concentration inequalities under stratified randomization, and asymptotic results of  $\hat{\tau}_{\text{unadj}}$  under stratified randomization and stratified rerandomization. Section B provides proofs of Propositions S3 and S4 and Theorems 1 and 2. Section C provides additional simulation results. We collect notations in the main text into Tables S1 and S2: one for notations related to blocking and rerandomization, another for notations related to covariate adjustment.

Table S1: Summary of notations for blocking and rerandomization

Notation	Definition
M	Number of blocks
$n_{[m]}$	Number of units in block $m$
$\pi_{[m]}$	Proportion of block size for block $m$ : $\pi_{[m]} = n_{[m]}/n$
$n_{[m]1} \ (n_{[m]0})$	treatment (control) group size in block $m$
$e_{[m]}$	Propensity score in block $m$ : $e_{[m]} = n_{[m]1}/n_{[m]}$
$ar{H}_{[m]}$	Block-specific finite population mean: $\bar{H}_{[m]} = n_{[m]}^{-1} \sum_{i \in [m]} H_i$
$ar{H}_{[m]z}$	Block-specific sample mean: $\bar{H}_{[m]z} = n_{[m]z}^{-1} \sum_{i \in [m]} I(Z_i = z) H_i$
$S_{[m]HQ}$	Block-specific finite population covariance: $S_{[m]HQ} = (n_{[m]} - 1)^{-1} \sum_{i \in [m]} (H_i - \bar{H}_{[m]}) (Q_i - \bar{Q}_{[m]})^{\mathrm{T}}$
$S^2_{[m]H}$	$S_{[m]H}^2 = S_{[m]HH}$
$S_{[m]HQ}$	Block-specific sample covariance: $s_{[m]HQ} = (n_{[m]z} - 1)^{-1} \sum_{i \in [m]} I(Z_i = z) (H_i - \bar{H}_{[m]z}) (Q_i - \bar{Q}_{[m]z})^T$
$s_{[m]H}^2$	$s_{[m]H}^2 = s_{[m]HH}$
$ au_{[m]}$	Block-specific ATE: $\tau_{[m]} = \bar{Y}_{[m]}(1) - \bar{Y}_{[m]}(0)$
$\hat{\tau}_{[m]}$	Block-specific difference-in-means: $\hat{\tau}_{[m]} = \bar{Y}_{[m]1} - \bar{Y}_{[m]0}$
au	Overall ATE: $\tau = n^{-1} \sum_{i=1}^{n} \{Y_i(1) - Y_i(0)\} = \sum_{m=1}^{M} \pi_{[m]} \tau_{[m]}$
$\hat{ au}_{ ext{unadj}}$	Weighted difference-in-means estimator: $\hat{\tau}_{\text{unadj}} = \sum_{m=1}^{M} \pi_{[m]} \hat{\tau}_{[m]}$
$\hat{\sigma}_{\mathrm{unadj}}^{2}$	Variance estimator for $\hat{\tau}_{\text{unadj}}$
$\boldsymbol{X}_{\mathcal{K}}$	Covariates that are balanced in the design stage
$\hat{ au}_{m{x},\mathcal{K}}$	Weighted difference-in-means of $\boldsymbol{X}_{\mathcal{K}}$ : $\hat{\tau}_{\boldsymbol{x},\mathcal{K}} = \sum_{m=1}^{M} \pi_{[m]} \{ (\bar{\boldsymbol{x}}_{[m]1})_{\mathcal{K}} - (\bar{\boldsymbol{x}}_{[m]0})_{\mathcal{K}} \}$
$\mathrm{Ma}(oldsymbol{Z},oldsymbol{X}_{\mathcal{K}})$	Mahalanobis distance
a	Rerandomization threshold

Note: H and Q could be potential outcomes, adjusted potential outcomes, or covariates.

Table S2: Summary of notations for covariate adjustment

Notation	Definition
$ au_{m{x}}$	Average treatment effect of $m{X}$ : $ au_{m{x}} = \sum_{m=1}^M \pi_{[m]} \{ \bar{m{x}}_{[m]} - \bar{m{x}}_{[m]} \} = m{0}$
$\hat{\tau}_{\boldsymbol{x}}$	Weighted difference-in-means of $\boldsymbol{X}$ : $\hat{\tau}_{\boldsymbol{x}} = \sum_{m=1}^{M} \pi_{[m]} (\bar{\boldsymbol{x}}_{[m]1} - \bar{\boldsymbol{x}}_{[m]0})$
$oldsymbol{\gamma}_{ ext{proj}}$	Projection coefficient vector: $\boldsymbol{\gamma}_{\text{proj}} = \arg\min_{\boldsymbol{\gamma}} E(\hat{\tau}_{\text{unadj}} - \tau - \hat{\tau}_{\boldsymbol{x}}^{\text{T}} \boldsymbol{\gamma})^2$
$\check{ au}_{ m proj}$	Oracle projection estimator: $\check{\tau}_{\text{proj}} = \hat{\tau}_{\text{unadj}} - \hat{\tau}_{x}^{\text{T}} \boldsymbol{\gamma}_{\text{proj}}$
$oldsymbol{\gamma}(z)$	Projection coefficient vector: $\gamma_{\text{proj}} = \gamma(0) + \gamma(1)$
$\widetilde{s}^2_{[m] \boldsymbol{X}(z)}$	Unbiased estimators for $S^2_{[m]X}$
$\widetilde{S}[m] oldsymbol{X} Y(z)$	Unbiased estimators for $S_{[m]XY(z)}$
$\hat{oldsymbol{\gamma}}_{{ m ols},z}$	Plug-in estimator of $\gamma(z)$ ; $\hat{\gamma}_{\text{ols},z}$ could also be obtained through a weighted regression
$Y_i^{\omega}(z)$	Weighted potential outcomes: $Y_i^{\omega}(z) = \sqrt{\omega_i(z)\omega_{i,Y}(z)} Y_i(z)$
$oldsymbol{x}_i^\omega(z)$	Weighted covariates: $\boldsymbol{x}_{i}^{\omega}(z) = \sqrt{\omega_{i}(z)\omega_{i,\boldsymbol{X}}(z)} \left(\boldsymbol{x}_{i} - \bar{\boldsymbol{x}}_{[m]}\right)$
$Y_i^\omega$	Observed weighted outcome: $Y_i^{\omega} = Z_i Y_i^{\omega}(1) + (1 - Z_i) Y_i^{\omega}(0)$
$\boldsymbol{x}_i^\omega$	Observed weighted covariates: $\boldsymbol{x}_{i}^{\omega} = Z_{i}\boldsymbol{x}_{i}^{\omega}(1) + (1 - Z_{i})\boldsymbol{x}_{i}^{\omega}(0)$
$\bar{\boldsymbol{x}}_{z}^{\omega}$	Sample mean of $\boldsymbol{x}_i^\omega$ : $\bar{\boldsymbol{x}}_z^\omega = n_z^{-1} \sum_{i:Z_i=z} \boldsymbol{x}_i^\omega$
$\hat{oldsymbol{\gamma}}_{ ext{ols}}$	Estimator of $\boldsymbol{\gamma}_{\text{proj}}$ : $\hat{\boldsymbol{\gamma}}_{\text{ols}} = \hat{\boldsymbol{\gamma}}_{\text{ols},1} + \hat{\boldsymbol{\gamma}}_{\text{ols},0}$
$\hat{\tau}_{\rm proj}$	Regression-adjusted ATE estimator: $\hat{\tau}_{\text{proj}} = \hat{\tau}_{\text{unadj}} - \hat{\tau}_{\boldsymbol{x}}^{\text{T}} \hat{\boldsymbol{\gamma}}_{\text{ols}}$
${\mathcal S}$	Set of relevant covariates that are predictive to the outcomes
$\hat{oldsymbol{\gamma}}_{\mathrm{lasso},z}$	Lasso estimator of $\gamma(z)$
$\hat{oldsymbol{\gamma}}_{\mathrm{lasso}}$	Lasso estimator of $\gamma_{\text{proj}}$ : $\hat{\gamma}_{\text{lasso}} = \hat{\gamma}_{\text{lasso},1} + \hat{\gamma}_{\text{lasso},0}$
$\hat{ au}_{\mathrm{lasso}}$	Lasso-adjusted ATE estimator: $\hat{\tau}_{lasso} = \hat{\tau}_{unadj} - \hat{\tau}_{x}^{T} \hat{\gamma}_{lasso}$
$\mathcal{A}_c$	sets of coarse blocks: $A_c = \{1 \leqslant m \leqslant M : n_{[m]1} > 1, n_{[m]0} > 1\}$
$\mathcal{A}_f$	sets of fine blocks: $A_f = \{1 \leqslant m \leqslant M : n_{[m]1} = 1 \text{ or } n_{[m]0} = 1\}$
$n_f$	Total number of units in fine blocks: $n_f = \sum_{m \in A_f} n_{[m]}$
$R_i$	Adjusted outcome: $R_i = Y_i - (\boldsymbol{x}_i - \bar{\boldsymbol{x}}_{[m]})^{\mathrm{T}} \hat{\boldsymbol{\gamma}}_{\mathrm{lasso}}$
$\hat{\tau}_{R,[m]}$	Block-specific difference-in-means of $R_i$ : $\hat{\tau}_{R,[m]} = \bar{R}_{[m]1} - \bar{R}_{[m]0}$
$\hat{ au}_{R,f}$	Weighted difference-in-means of $R_i$ in fine blocks: $\hat{\tau}_{R,f} = \sum_{m \in \mathcal{A}_f} (n_{[m]}/n_f) \hat{\tau}_{R,[m]}$
$\hat{\sigma}_{\mathrm{lasso}}^2$	Variance estimator for Lasso-adjusted ATE estimator $\hat{\tau}_{\rm lasso}$
$\hat{s}$	Sparsity of $\hat{\gamma}_{\text{lasso}}$ : $\hat{s} =   \hat{\gamma}_{\text{lasso}}  _0$

## A Some preliminary results

#### A.1 Bounds for sampling without replacement

The connection between randomized experiments and survey sampling has been discussed in depth by many scholars (Lin 2013, Li & Ding 2017, Mukerjee et al. 2018, Lei & Ding 2021). Both of them are based on a probability model of sampling without replacement from a finite population. We start by introducing Bobkov's inequality, a powerful tool to prove concentration inequalities for sampling without replacement. In this section, we consider completely randomized experiments; that is,

$$P(\mathbf{Z} = \mathbf{z}) = \frac{n_1! n_0!}{n!}, \quad \sum_{i=1}^n I(z_i = 1) = n_1, \quad z_i = 0, 1.$$

We denote the propensity score by  $e_c = n_1/n$ . The value space of  $\mathbf{Z}$  is defined as

$$\mathcal{G} = \{ \boldsymbol{z} = (z_1, \dots, z_n) \in \{0, 1\}^n : z_1 + \dots + z_n = n_1 \}.$$

For every  $z \in \mathcal{G}$ , we pick a pair of units (i,j) such that  $z_i = 1$  and  $z_j = 0$ , and switch the value of  $z_i$  and  $z_j$  to obtain a "neighbour" of z, denoted by  $z^{i,j}$ . Clearly, for different (i,j), z has totally  $n_1(n-n_1)$  neighbours. For every real-valued function f on  $\mathcal{G}$ , we define the discrete gradient as follows:  $\nabla f(z) = (f(z) - f(z^{i,j}))_{i,j}$ , which is an  $n_1(n-n_1)$  dimensional vector. We define the  $\ell_2$  norm of  $\nabla f(z)$  as

$$\|
abla f(oldsymbol{z})\|_2^2 = \sum_{i:z_i=1} \sum_{j:z_i=0} \left| f(oldsymbol{z}) - f\left(oldsymbol{z}^{i,j}
ight) 
ight|^2.$$

**Lemma S1** (Bobkov (2004)). For every real-valued function f on  $\mathcal{G}$ , if  $\|\nabla f(z)\|_2 \leqslant \sigma$  for

all  $z \in \mathcal{G}$ , then

$$E \exp\left[t\left\{f(\mathbf{Z}) - Ef(\mathbf{Z})\right\}\right] \leqslant \exp\left\{\sigma^2 t^2 / (n+2)\right\}, \quad t \in \mathbb{R}.$$

Consider two sequences of real numbers  $(a_1, \ldots, a_n)$  and  $(b_1, \ldots, b_n)$ , we denote

$$\bar{a} = \frac{1}{n} \sum_{i=1}^{n} a_i, \quad \bar{a}_1 = \bar{a}_1(\mathbf{Z}) = \frac{1}{n_1} \sum_{i=1}^{n} Z_i a_i,$$

$$S_{ab} = \frac{1}{n-1} \sum_{i=1}^{n} (a_i - \bar{a})(b_i - \bar{b}), \quad s_{ab} = s_{ab}(\mathbf{Z}) = \frac{1}{n_1 - 1} \sum_{i=1}^{n} Z_i(a_i - \bar{a}_1)(b_i - \bar{b}_1).$$

The following result from Zhang et al. (2012) is useful to bound  $\|\nabla f(z)\|_2^2$ .

Lemma S2 (Zhang et al. (2012)). We have

$$\sum_{i=1}^{n} (a_i - \bar{a})(b_i - \bar{b}) = \frac{1}{n} \sum_{1 \le i < j \le n} (a_i - a_j) (b_i - b_j).$$

Next, we apply Bobkov's inequality to derive the bounds for the sample mean and sample covariance, respectively.

**Lemma S3.** For  $t \in \mathbb{R}$ , we have

$$E \exp\left\{t\left(\bar{a}_1 - \bar{a}\right)\right\} \leqslant \exp\left\{\sigma_{\text{mean}}^2 t^2 / (n+2)\right\},\,$$

where  $\sigma_{\text{mean}}^2 = e_c^{-2} n^{-1} \sum_{i=1}^n (a_i - \bar{a})^2$ .

*Proof.* By definition and simple calculation, we have

$$\|\nabla \bar{a}_1(\boldsymbol{z})\|_2^2 = \sum_{i:z_i=1} \sum_{j:z_j=0} |\bar{a}_1(\boldsymbol{z}) - \bar{a}_1(\boldsymbol{z}^{i,j})|^2 = \frac{1}{n_1^2} \sum_{i:z_i=1} \sum_{j:z_j=0} |a_i - a_j|^2.$$
 (S1)

Then, by Lemma S2, we have

$$\frac{1}{n_1^2} \sum_{i:z_i=1} \sum_{j:z_j=0} |a_i - a_j|^2 \leqslant \frac{1}{n_1^2} \sum_{1 \leqslant i < j \leqslant n} |a_i - a_j|^2 = \frac{n}{n_1^2} \sum_{i=1}^n (a_i - \bar{a})^2 =: \sigma_{\text{mean}}^2.$$
 (S2)

Combining (S1) and (S2), Lemma S3 follows from Lemma S1.  $\Box$ 

**Lemma S4.** If  $n_{[m]1} \ge 2$  for all m, then, for  $t \in \mathbb{R}$ ,

$$E \exp\left\{t\left(s_{ab} - S_{ab}\right)\right\} \leqslant \exp\left\{\sigma_{\text{cov}}^2 t^2/(n+2)\right\},\,$$

where

$$\sigma_{\text{cov}}^2 = \left\{ \sqrt{\frac{1}{e_c^2 n} \sum_{i=1}^n (a_i - \bar{a})^2 (b_i - \bar{b})^2} + \sqrt{\frac{8}{e_c^3 n^2} \sum_{i=1}^n (a_i - \bar{a})^2 \sum_{i=1}^n (b_i - \bar{b})^2} \right\}^2.$$

*Proof.* We start by examining  $s_{ab}(z) - s_{ab}(z^{i,j})$ . By Lemma S2 and some simple calculation, we have

$$s_{ab}(\mathbf{z}) - s_{ab}(\mathbf{z}^{i,j})$$

$$= \frac{1}{n_1(n_1 - 1)} \sum_{1 \leq i' < j' \leq n} \{ z_{i'} z_{j'} (a_{i'} - a_{j'}) (b_{i'} - b_{j'}) - z_{i'}^{i,j} z_{j'}^{i,j} (a_{i'} - a_{j'}) (b_{i'} - b_{j'}) \}$$

$$= \frac{1}{n_1(n_1 - 1)} \sum_{l \neq i} z_l \{ (a_l - a_i) (b_l - b_i) - (a_l - a_j) (b_l - b_j) \}$$

$$= \frac{1}{n_1(n_1 - 1)} \sum_{l \neq i} z_l \{ a_i b_i - a_j b_j + (a_j - a_i) b_l + a_l (b_j - b_i) \}$$

$$= \frac{1}{n_1(n_1 - 1)} \sum_{l \neq i} z_l \{ (a_i b_i - a_i \bar{b} - \bar{a}b_i + \bar{a}\bar{b}) - (a_j b_j - a_j \bar{b} - \bar{a}b_j + \bar{a}\bar{b})$$

$$+ (a_j - a_i) (b_l - \bar{b}) + (a_l - \bar{a}) (b_j - b_i) \}$$

$$= \frac{1}{n_1} (U_{ij} + V_{ij}),$$

where

$$U_{ij} := (a_i - \bar{a})(b_i - \bar{b}) - (a_j - \bar{a})(b_j - \bar{b}),$$

$$V_{ij} := \frac{(a_j - a_i)}{n_1 - 1} \sum_{l \neq i} z_l (b_l - \bar{b}) + \frac{(b_j - b_i)}{n_1 - 1} \sum_{l \neq i} z_l (a_l - \bar{a}).$$

By Cauchy-Schwarz inequality, we have

$$V_{ij} \leq |a_{j} - a_{i}| \sqrt{\frac{1}{n_{1} - 1} \sum_{l=1}^{n} (b_{l} - \bar{b})^{2}} + |b_{j} - b_{i}| \sqrt{\frac{1}{n_{1} - 1} \sum_{l=1}^{n} (a_{l} - \bar{a})^{2}}$$

$$\leq |a_{j} - a_{i}| \sqrt{\frac{2}{e_{c}n} \sum_{l=1}^{n} (b_{l} - \bar{b})^{2}} + |b_{j} - b_{i}| \sqrt{\frac{2}{e_{c}n} \sum_{l=1}^{n} (a_{l} - \bar{a})^{2}}.$$
(S3)

Then, we can bound  $\|\nabla s_{ab}(z)\|_2^2$ . By definition and Minkowski's inequality, we have

$$\|\nabla s_{ab}(\boldsymbol{z})\|_{2}^{2} = \sum_{i:z_{i}=1} \sum_{j:z_{j}=0} \left| s_{ab}(\boldsymbol{z}) - s_{ab}(\boldsymbol{z}^{i,j}) \right|^{2}$$

$$= \sum_{i:z_{i}=1} \sum_{j:z_{j}=0} \left| U_{ij} / n_{1} + V_{ij} / n_{1} \right|^{2}$$

$$\leq \sum_{1 \leq i < j \leq n} \left| U_{ij} / n_{1} + V_{ij} / n_{1} \right|^{2}$$

$$\leq (\sqrt{U} + \sqrt{V})^{2}, \tag{S4}$$

where

$$U := \frac{1}{n_1^2} \sum_{1 \leqslant i < j \leqslant n} U_{ij}^2, \quad V := \frac{1}{n_1^2} \sum_{1 \leqslant i < j \leqslant n} V_{ij}^2.$$

We bound U and V separately. By Lemma S2, we have

$$U = \frac{1}{n_1^2} \sum_{1 \le i < j \le n} \{ (a_i - \bar{a})(b_i - \bar{b}) - (a_j - \bar{a})(b_j - \bar{b}) \}^2$$

$$= \frac{n}{n_1^2} \sum_{i=1}^n \left\{ (a_i - \bar{a})(b_i - \bar{b}) - \frac{1}{n} \sum_{j=1}^n (a_j - \bar{a})(b_j - \bar{b}) \right\}^2$$

$$\leq \frac{n}{n_1^2} \sum_{i=1}^n \{ (a_i - \bar{a})(b_i - \bar{b}) \}^2$$

$$= \frac{1}{e_c^2 n} \sum_{i=1}^n (a_i - \bar{a})^2 (b_i - \bar{b})^2.$$
(S5)

By (S3), Minkowski's inequality, and Lemma S2, we have

$$V \leqslant \frac{1}{n_1^2} \sum_{1 \leqslant i < j \leqslant n} \left( |a_j - a_i| \sqrt{\frac{2}{e_c n}} \sum_{i=1}^n (b_i - \bar{b})^2 + |b_j - b_i| \sqrt{\frac{2}{e_c n}} \sum_{i=1}^n (a_i - \bar{a})^2 \right)^2$$

$$\leqslant \frac{1}{n_1^2} \left( \sqrt{\frac{2}{e_c n}} \sum_{i=1}^n (b_i - \bar{b})^2 \sum_{1 \leqslant i < j \leqslant n} (a_i - a_j)^2 + \sqrt{\frac{2}{e_c n}} \sum_{i=1}^n (a_i - \bar{a})^2 \sum_{1 \leqslant i < j \leqslant n} (b_i - b_j)^2 \right)^2$$

$$= \frac{8}{e_c^3 n^2} \sum_{i=1}^n (a_i - \bar{a})^2 \sum_{i=1}^n (b_i - \bar{b})^2. \tag{S6}$$

Combining (S4), (S5), and (S6), we have

$$\|\nabla s_{ab}(\boldsymbol{z})\|_{2}^{2} \leqslant \left\{ \sqrt{\frac{1}{e_{c}^{2}n} \sum_{i=1}^{n} (a_{i} - \bar{a})^{2} (b_{i} - \bar{b})^{2}} + \sqrt{\frac{8}{e_{c}^{3}n^{2}} \sum_{i=1}^{n} (a_{i} - \bar{a})^{2} \sum_{i=1}^{n} (b_{i} - \bar{b})^{2}} \right\}^{2} =: \sigma_{\text{cov}}^{2}.$$

Then, the conclusion follows from Lemma S1.

#### A.2 Concentration inequalities for stratified randomization

Massart (1986), Bloniarz et al. (2016), and Tolstikhin (2017) established concentration inequalities for the sample mean under simple random sampling without replacement. We apply Lemmas S3 and S4 in each block to obtain concentration inequalities for the weighted

sample mean and sample covariance under stratified random sampling without replacement.

These novel inequalities hold for a wide range of number of blocks, block sizes, and propensity scores.

**Theorem S1.** Consider a sequence of real numbers  $\{a_1, \ldots, a_n\}$ . For any t > 0,

$$P\left(\sum_{m=1}^{M} \pi_{[m]}(\bar{a}_{[m]1} - \bar{a}_{[m]}) \geqslant t\right) \leqslant \exp\left\{-\frac{nt^2}{4\sigma_a^2}\right\},$$

where 
$$\sigma_a^2 = (1/n) \sum_{m=1}^{M} \sum_{i \in [m]} (a_i - \bar{a}_{[m]})^2 / e_{[m]}^2$$
.

*Proof.* For any  $\lambda > 0$  and t > 0, by Markov's inequality, we have

$$P\Big(\sum_{m=1}^{M} \pi_{[m]}(\bar{a}_{[m]1} - \bar{a}_{[m]}) \geqslant t\Big) \leqslant \exp\{-\lambda t\} \cdot E \exp\Big\{\lambda \sum_{m=1}^{M} \pi_{[m]}(\bar{a}_{[m]1} - \bar{a}_{[m]})\Big\}$$
$$= \exp\{-\lambda t\} \cdot \prod_{m=1}^{M} E \exp\Big\{\lambda \pi_{[m]}(\bar{a}_{[m]1} - \bar{a}_{[m]})\Big\}.$$

By Lemma S3, we have

$$\begin{split} \prod_{m=1}^{M} E \exp \left\{ \lambda \pi_{[m]} (\bar{a}_{[m]1} - \bar{a}_{[m]}) \right\} &\leqslant \prod_{m=1}^{M} \exp \left\{ \frac{\lambda^{2} \pi_{[m]}^{2}}{e_{[m]}^{2} n_{[m]}^{2}} \sum_{i \in [m]} (a_{i} - \bar{a}_{[m]})^{2} \right\} \\ &= \exp \left\{ \frac{\lambda^{2}}{n^{2}} \sum_{m=1}^{M} \sum_{i \in [m]} (a_{i} - \bar{a}_{[m]})^{2} / e_{[m]}^{2} \right\} \\ &= \exp \left\{ \frac{\lambda^{2}}{n} \sigma_{a}^{2} \right\}. \end{split}$$

Thus,

$$P\left(\sum_{m=1}^{M} \pi_{[m]}(\bar{a}_{[m]1} - \bar{a}_{[m]}) \geqslant t\right) \leqslant \exp\left\{-\lambda t + \frac{\lambda^2}{n}\sigma_a^2\right\}.$$

The conclusion follows by taking  $\lambda = nt/(2\sigma_a^2)$ .

**Theorem S2.** Consider two sequences of real numbers  $\{a_1, \ldots, a_n\}$  and  $\{b_1, \ldots, b_n\}$ . If  $n_{[m]1} \ge 2$  for all m, then, for any t > 0,

$$P\left(\sum_{m=1}^{M} \pi_{[m]}(s_{[m]ab} - S_{[m]ab}) \geqslant t\right) \leqslant \exp\left\{-\frac{nt^2}{60(\kappa_a^4 \kappa_b^4)^{1/2}}\right\},\,$$

where  $\kappa_a^4 = (1/n) \sum_{m=1}^M \sum_{i \in [m]} (a_i - \bar{a}_{[m]})^4 / e_{[m]}^3$  and  $\kappa_b^4 = (1/n) \sum_{m=1}^M \sum_{i \in [m]} (b_i - \bar{b}_{[m]})^4 / e_{[m]}^3$ .

*Proof.* We denote

$$\sigma_{[m]cov}^{2} = \left\{ \sqrt{\frac{1}{e_{[m]}^{2} n_{[m]}} \sum_{i \in [m]} (a_{i} - \bar{a}_{[m]})^{2} (b_{i} - \bar{b}_{[m]})^{2}} + \sqrt{\frac{8}{e_{[m]}^{3} n_{[m]}^{2}} \sum_{i \in [m]} (a_{i} - \bar{a}_{[m]})^{2} \sum_{i \in [m]} (b_{i} - \bar{b}_{[m]})^{2}} \right\}^{2}.$$

For any  $\lambda > 0$  and t > 0, by Markov's inequality and Lemma S4, we have

$$P\left(\sum_{m=1}^{M} \pi_{[m]}(s_{[m]ab} - S_{[m]ab}) \geqslant t\right) \leqslant \exp\{-\lambda t\} \cdot E \exp\left\{\lambda \sum_{m=1}^{M} \pi_{[m]}(s_{[m]ab} - S_{[m]ab})\right\}$$

$$= \exp\{-\lambda t\} \cdot \prod_{m=1}^{M} E \exp\left\{\lambda \pi_{[m]}(s_{[m]ab} - S_{[m]ab})\right\}$$

$$\leqslant \exp\{-\lambda t\} \cdot \prod_{m=1}^{M} \exp\left\{\frac{\lambda^{2} \pi_{[m]}^{2}}{n_{[m]}} \sigma_{[m]cov}^{2}\right\}$$

$$= \exp\left\{-\lambda t + \frac{\lambda^{2}}{n} \sum_{m=1}^{M} \pi_{[m]} \sigma_{[m]cov}^{2}\right\}. \tag{S7}$$

By Minkowski's inequality, we have

$$\sum_{m=1}^{M} \pi_{[m]} \sigma_{[m] \text{cov}}^{2} = \sum_{m=1}^{M} \left\{ \sqrt{\frac{\pi_{[m]}}{e_{[m]}^{2} n_{[m]}}} \sum_{i \in [m]} (a_{i} - \bar{a}_{[m]})^{2} (b_{i} - \bar{b}_{[m]})^{2} \right\} 
+ \sqrt{\frac{8\pi_{[m]}}{e_{[m]}^{3} n_{[m]}^{2}}} \sum_{i \in [m]} (a_{i} - \bar{a}_{[m]})^{2} \sum_{i \in [m]} (b_{i} - \bar{b}_{[m]})^{2} \right\}^{2} 
\leq \left\{ \sqrt{\frac{1}{n}} \sum_{m=1}^{M} \sum_{i \in [m]} (a_{i} - \bar{a}_{[m]})^{2} (b_{i} - \bar{b}_{[m]})^{2} / e_{[m]}^{2} \right\} 
+ \sqrt{\frac{8}{n}} \sum_{m=1}^{M} \sum_{i \in [m]} (a_{i} - \bar{a}_{[m]})^{2} \sum_{i \in [m]} (b_{i} - \bar{b}_{[m]})^{2} / (e_{[m]}^{3} n_{[m]}) \right\}^{2}.$$
(S8)

Then, we deal with the two terms in (S8) separately. By Cauchy-Schwarz inequality,

$$\frac{1}{n} \sum_{m=1}^{M} \sum_{i \in [m]} (a_i - \bar{a}_{[m]})^2 (b_i - \bar{b}_{[m]})^2 / e_{[m]}^2 \\
\leq \left\{ \frac{1}{n} \sum_{m=1}^{M} \sum_{i \in [m]} (a_i - \bar{a}_{[m]})^4 / e_{[m]}^2 \right\}^{1/2} \left\{ \frac{1}{n} \sum_{m=1}^{M} \sum_{i \in [m]} (b_i - \bar{b}_{[m]})^4 / e_{[m]}^2 \right\}^{1/2} \\
\leq \left\{ \frac{1}{n} \sum_{m=1}^{M} \sum_{i \in [m]} (a_i - \bar{a}_{[m]})^4 / e_{[m]}^3 \right\}^{1/2} \left\{ \frac{1}{n} \sum_{m=1}^{M} \sum_{i \in [m]} (b_i - \bar{b}_{[m]})^4 / e_{[m]}^3 \right\}^{1/2}.$$
(S9)

Applying Cauchy–Schwarz inequality twice, we have

$$\frac{8}{n} \sum_{m=1}^{M} \left[ \sum_{i \in [m]} (a_i - \bar{a}_{[m]})^2 \sum_{i \in [m]} (b_i - \bar{b}_{[m]})^2 / (e_{[m]}^3 n_{[m]}) \right] \\
\leq \frac{8}{n} \left\{ \sum_{m=1}^{M} \left[ \sum_{i \in [m]} (a_i - \bar{a}_{[m]})^2 \right]^2 / (e_{[m]}^3 n_{[m]}) \right\}^{1/2} \left\{ \sum_{m=1}^{M} \left[ \sum_{i \in [m]} (b_i - \bar{b}_{[m]})^2 \right]^2 / (e_{[m]}^3 n_{[m]}) \right\}^{1/2} \\
\leq 8 \left\{ \frac{1}{n} \sum_{m=1}^{M} \sum_{i \in [m]} (a_i - \bar{a}_{[m]})^4 / e_{[m]}^3 \right\}^{1/2} \left\{ \frac{1}{n} \sum_{m=1}^{M} \sum_{i \in [m]} (b_i - \bar{b}_{[m]})^4 / e_{[m]}^3 \right\}^{1/2}. \tag{S10}$$

Recall that

$$\kappa_a^4 = \frac{1}{n} \sum_{m=1}^M \sum_{i \in [m]} (a_i - \bar{a}_{[m]})^4 / e_{[m]}^3, \quad \kappa_b^4 = \frac{1}{n} \sum_{m=1}^M \sum_{i \in [m]} (b_i - \bar{b}_{[m]})^4 / e_{[m]}^3.$$

Combining (S8), (S9), and (S10), we have

$$\sum_{m=1}^{M} \pi_{[m]} \sigma_{[m]cov}^2 \leqslant (1 + 2\sqrt{2})^2 (\kappa_a^4 \kappa_b^4)^{1/2} \leqslant 15(\kappa_a^4 \kappa_b^4)^{1/2}.$$
 (S11)

Combining (S7) and (S11), we have

$$P\left(\sum_{m=1}^{M} \pi_{[m]}(s_{[m]ab} - S_{[m]ab}) \geqslant t\right) \leqslant \exp\left\{-\lambda t + \frac{15\lambda^2}{n} (\kappa_a^4 \kappa_b^4)^{1/2}\right\}.$$

The conclusion follows by taking  $\lambda = nt/\{30(\kappa_a^4\kappa_b^4)^{1/2}\}.$ 

**Theorem S3.** Consider two sequences of real numbers  $\{a_1, \ldots, a_n\}$  and  $\{b_1, \ldots, b_n\}$ . We denote  $U_m = (\bar{a}_{[m]1} - \bar{a}_{[m]}) (\bar{b}_{[m]1} - \bar{b}_{[m]})$ . For any t > 0,

$$P\left(\sum_{m=1}^{M} \pi_{[m]} \left(U_m - EU_m\right) \geqslant t\right) \leqslant \exp\left\{-nt^2/(4\sigma_U^2)\right\},\,$$

where  $\sigma_U^2 = \sum_{m=1}^M \pi_{[m]} (4/e_{[m]}^3) (S_{[m]a}^2 + S_{[m]b}^2)^2$ .

*Proof.* Let  $A_m = A_m(z) = \bar{a}_{[m]1} - \bar{a}_{[m]}$ . By Cauchy–Schwarz inequality, we have

$$|A_m| \le \frac{1}{n_{[m]1}} \sum_{i \in [m]} Z_i |a_i - \bar{a}_{[m]}| \le \sqrt{\frac{S_{[m]a}^2}{e_{[m]}}}.$$

Let  $A'_m = A_m(z^{i,j}) = \bar{a}'_{[m]1} - \bar{a}_{[m]}$ . Similarly, we define  $B_m$  and  $B'_m$ . We have

$$\begin{split} |\nabla U_m|^2 &= \sum_{i:z_i=1} \sum_{j:z_j=0} \left\{ A_m B_m - A_m' B_m' \right\}^2 \\ &= \sum_{i:z_i=1} \sum_{j:z_j=0} \left\{ A_m (B_m - B_m') - (A_m' - A_m) B_m' \right\}^2 \\ &\leqslant \frac{S_{[m]a}^2 + S_{[m]b}^2}{e_{[m]}} \sum_{i:z_i=1} \sum_{j:z_j=0} \left\{ |B_m - B_m'| + |A_m' - A_m| \right\}^2 \\ &= \frac{S_{[m]a}^2 + S_{[m]b}^2}{e_{[m]} n_{[m]1}^2} \sum_{i:z_i=1} \sum_{j:z_j=0} \left( |a_i - a_j| + |b_i - b_j| \right)^2 \\ &\leqslant \frac{S_{[m]a}^2 + S_{[m]b}^2}{e_{[m]} n_{[m]1}^2} \sum_{1 \leqslant i < j \leqslant n_{[m]}} \left( |a_i - a_j| + |b_i - b_j| \right)^2 \\ &\leqslant \frac{S_{[m]a}^2 + S_{[m]b}^2}{e_{[m]} n_{[m]1}^2} \left( \sqrt{\sum_{1 \leqslant i < j \leqslant n_{[m]}} (a_i - a_j)^2} + \sqrt{\sum_{1 \leqslant i < j \leqslant n_{[m]}} (b_i - b_j)^2} \right)^2 \\ &= \frac{S_{[m]a}^2 + S_{[m]b}^2}{e_{[m]} n_{[m]1}^2} \left( \sqrt{n_{[m]} (n_{[m]} - 1) S_{[m]a}^2} + \sqrt{n_{[m]} (n_{[m]} - 1) S_{[m]b}^2} \right)^2 \\ &\leqslant \frac{4}{e_{[m]}^3} (S_{[m]a}^2 + S_{[m]b}^2)^2 =: \sigma_{[m]U}^2. \end{split}$$

For any  $\lambda > 0$  and t > 0, by Markov's inequality and Bobkov's inequality, we have

$$P\left(\sum_{m=1}^{M} \pi_{[m]} \left(U_m - EU_m\right) \geqslant t\right) \leqslant e^{-\lambda t} \cdot \prod_{m=1}^{M} E \exp\left\{\lambda \pi_{[m]} \left(U_m - EU_m\right)\right\}$$
$$\leqslant e^{-\lambda t} \cdot \prod_{m=1}^{M} \exp\left\{\lambda^2 \pi_{[m]}^2 \frac{\sigma_{[m]U}^2}{n_{[m]}}\right\}$$
$$= \exp\left\{-\lambda t + \sigma_U^2 \lambda^2 / n\right\},$$

where the last equality is due to  $\sigma_U^2 = \sum_{m=1}^M \pi_{[m]} \sigma_{[m]U}^2$ . Taking  $\lambda = nt/(2\sigma_U^2)$ , we have

$$P\left(\sum_{m=1}^{M} \pi_{[m]} \left(U_m - EU_m\right) \geqslant t\right) \leqslant \exp\left\{-nt^2/(4\sigma_U^2)\right\}.$$

# A.3 Asymptotic theory of $\hat{\tau}_{\mathrm{unadj}}$ under stratified randomization and stratified rerandomization

In this section, we review some useful results on the asymptotic distributions of  $\hat{\tau}_{\text{unadj}}$  under stratified randomization (Liu & Yang 2020) and stratified rerandomization (Wang, Wang & Liu 2023), respectively. The maximum second moment condition (Conditions S1 and S3) used in this section is weaker than the bounded fourth moment condition (Condition 2) used in the main text.

Condition S1. The maximum block-specific squared distance of the potential outcomes satisfies  $n^{-1} \max_{m=1,...,M} \max_{i \in [m]} \{Y_i(z) - \bar{Y}_{[m]}(z)\}^2 \to 0$ , for z = 0, 1.

Condition S2. The weighted variances  $\sum_{m=1}^{M} \pi_{[m]} S_{[m]Y(1)}^2 / e_{[m]}$ ,  $\sum_{m=1}^{M} \pi_{[m]} S_{[m]Y(0)}^2 / (1 - e_{[m]})$ , and  $\sum_{m=1}^{M} \pi_{[m]} S_{[m]\{Y(1)-Y(0)\}}^2$  tend to finite limits, positive for the first two, and the limit of  $\sum_{m=1}^{M} \pi_{[m]} \left[ S_{[m]Y(1)}^2 / e_{[m]} + S_{[m]Y(0)}^2 / (1 - e_{[m]}) - S_{[m]\{Y(1)-Y(0)\}}^2 \right]$  is strictly positive.

**Proposition S1** (Liu & Yang (2020)). If Conditions 1, S1, and S2 hold, then  $\sqrt{n}(\hat{\tau}_{\text{unadj}} - \tau) \xrightarrow{d} N(0, \sigma_{\text{unadj}}^2)$ . Moreover, if Conditions 1 and S1 hold and  $n_{[m]z} \ge 2$  for  $m = 1, \ldots, M$  and z = 0, 1, then

$$\sum_{m=1}^{M} \pi_{[m]} \Big\{ \frac{s_{[m]Y(z)}^2}{e_{[m]}} \Big\} - \sum_{m=1}^{M} \pi_{[m]} \Big\{ \frac{S_{[m]Y(z)}^2}{e_{[m]}} \Big\} \stackrel{p}{\longrightarrow} 0, \quad z = 0, 1.$$

By Wang, Wang & Liu (2023, Proposition 2), the covariance of  $\sqrt{n}(\hat{\tau}_{\text{unadj}}, \hat{\tau}_{\boldsymbol{x},\mathcal{K}}^{\text{T}})^{\text{T}}$  under stratified randomization is

$$V\{Y, \boldsymbol{X}_{\mathcal{K}}\} = \begin{pmatrix} V_{YY} & V_{Y\boldsymbol{X}_{\mathcal{K}}} \\ V_{\boldsymbol{X}_{\mathcal{K}}Y} & V_{\boldsymbol{X}_{\mathcal{K}}\boldsymbol{X}_{\mathcal{K}}} \end{pmatrix},$$

where

$$V_{YY} = \sigma_{\text{unadj}}^2 = \sum_{m=1}^{M} \pi_{[m]} \left\{ \frac{S_{[m]Y(1)}^2}{e_{[m]}} + \frac{S_{[m]Y(0)}^2}{1 - e_{[m]}} - S_{[m]\{Y(1) - Y(0)\}}^2 \right\},\,$$

$$V_{\boldsymbol{X}_{\mathcal{K}}\boldsymbol{X}_{\mathcal{K}}} = \sum_{m=1}^{M} \pi_{[m]} \left\{ \frac{S_{[m]\boldsymbol{X}_{\mathcal{K}}}^{2}}{e_{[m]}(1 - e_{[m]})} \right\},$$

$$V_{\boldsymbol{X}_{\mathcal{K}}Y} = V_{Y\boldsymbol{X}_{\mathcal{K}}}^{T} = \sum_{m=1}^{M} \pi_{[m]} \left\{ \frac{S_{[m]\boldsymbol{X}_{\mathcal{K}}Y(1)}}{e_{[m]}} + \frac{S_{[m]\boldsymbol{X}_{\mathcal{K}}Y(0)}}{1 - e_{[m]}} \right\}.$$

The asymptotic distribution of  $\hat{\tau}_{\text{unadj}}$  under stratified rerandomization depends on the squared multiple correlation between  $\hat{\tau}_{\text{unadj}}$  and  $\hat{\tau}_{\boldsymbol{x},\mathcal{K}}$ ,

$$R_{Y,\boldsymbol{X}_{\mathcal{K}}}^{2} = \lim_{n \to \infty} (V_{Y\boldsymbol{X}_{\mathcal{K}}} V_{\boldsymbol{X}_{\mathcal{K}}}^{-1} V_{\boldsymbol{X}_{\mathcal{K}}Y}) / V_{YY}.$$

Since  $V_{YY} = \sigma_{\text{unadj}}^2$ , we can conservatively estimate  $V_{YY}$  by  $\hat{\sigma}_{\text{unadj}}^2$ . In addition, we can consistently estimate  $V_{\boldsymbol{X}_{\mathcal{K}}Y}$  by  $\hat{V}_{\boldsymbol{X}_{\mathcal{K}}Y} = \sum_{m=1}^{M} \pi_{[m]} \left\{ s_{[m]\boldsymbol{X}_{\mathcal{K}}Y(1)}/e_{[m]} + s_{[m]\boldsymbol{X}_{\mathcal{K}}Y(0)}/(1-e_{[m]}) \right\}$  and directly calculate  $V_{\boldsymbol{X}_{\mathcal{K}}\boldsymbol{X}_{\mathcal{K}}}$  based on  $\boldsymbol{x}_i$ . Then, we can estimate  $R_{Y,\boldsymbol{X}_{\mathcal{K}}}^2$  by

$$\hat{R}_{Y,\boldsymbol{X}_{\mathcal{K}}}^{2} = (\hat{V}_{\boldsymbol{X}_{\mathcal{K}}Y}^{\mathsf{\scriptscriptstyle T}} V_{\boldsymbol{X}_{\mathcal{K}}\boldsymbol{X}_{\mathcal{K}}}^{-1} \hat{V}_{\boldsymbol{X}_{\mathcal{K}}Y})/\hat{\sigma}_{\mathrm{unadj}}^{2}.$$

**Remark S1.** When  $n_{[m]z} = 1$ , we define

$$s_{[m]\boldsymbol{X}_{\mathcal{K}}Y(z)} = \frac{n_{[m]}}{n_{[m]z}(n_{[m]} - 1)} \sum_{i \in [m]} I(Z_i = z)(\boldsymbol{x}_{i,\mathcal{K}} - \bar{\boldsymbol{x}}_{[m],\mathcal{K}})Y_i.$$

Recall that  $\varepsilon_0, D_1, \ldots, D_k$  are independent standard normal random variables and  $L_{k,a} \sim D_1 \mid \sum_{i=1}^k D_i^2 \leqslant a$ . Let  $v_{k,a} = P(\chi_{k+2}^2 \leqslant a)/P(\chi_k^2 \leqslant a) \in (0,1)$ . We can conservatively estimate the variance of  $\hat{\tau}_{\text{unadj}}$  under stratified rerandomization by

$$\hat{\sigma}_{\mathrm{unadj}|\mathcal{M}_a}^2 = \hat{\sigma}_{\mathrm{unadj}}^2 \left\{ 1 - (1 - v_{k,a}) \hat{R}_{Y,\mathbf{X}_K}^2 \right\}.$$

Condition S3. The maximum block-specific squared distance of the covariates  $\mathbf{x}_i$  satisfies  $n^{-1} \max_{m=1,\dots,M} \max_{i \in [m]} ||\mathbf{x}_i - \bar{\mathbf{x}}_{[m]}||_{\infty}^2 \to 0.$ 

Condition S4. The weighted covariances  $\sum_{m=1}^{M} \pi_{[m]} S_{[m]\boldsymbol{X}_{\mathcal{K}}}^2 / e_{[m]}$ ,  $\sum_{m=1}^{M} \pi_{[m]} S_{[m]\boldsymbol{X}_{\mathcal{K}}}^2 / (1 - e_{[m]})$ ,  $\sum_{m=1}^{M} \pi_{[m]} S_{[m]\boldsymbol{X}_{\mathcal{K}}Y(1)} / e_{[m]}$ , and  $\sum_{m=1}^{M} \pi_{[m]} S_{[m]\boldsymbol{X}_{\mathcal{K}}Y(0)} / (1 - e_{[m]})$  tend to finite limits, and the limit of  $V_{\boldsymbol{X}_{\mathcal{K}}\boldsymbol{X}_{\mathcal{K}}}$  is strictly positive definite.

Condition S5. There exists a constant C such that  $n^{-1} \sum_{i=1}^{n} Y_i^2(z) \leqslant C$ , z = 0, 1.

**Proposition S2** (Wang, Wang & Liu (2023)). If Conditions 1, S1-S4 hold, then, for fixed a > 0,  $P(\mathcal{M}_a) \to P(\chi_k^2 \leq a)$ ,

$$\{\sqrt{n}(\hat{\tau}_{\mathrm{unadj}} - \tau) \mid \mathcal{M}_a\} \xrightarrow{d} \sigma_{\mathrm{unadj}} \{\sqrt{1 - R_{Y, X_{\mathcal{K}}}^2} \varepsilon_0 + \sqrt{R_{Y, X_{\mathcal{K}}}^2} L_{k, a}\},$$

and the asymptotic variance of  $\sqrt{n}(\hat{\tau}_{unadj} - \tau) \mid \mathcal{M}_a$  is

$$\sigma_{\text{unadj}|\mathcal{M}_a}^2 = \sigma_{\text{unadj}}^2 \{ 1 - (1 - v_{k,a}) R_{Y,\mathbf{X}_K}^2 \} \leqslant \sigma_{\text{unadj}}^2$$

Furthermore, if Condition S5 holds, then

$$\hat{\sigma}_{\text{unadj}|\mathcal{M}_a}^2 \xrightarrow{p} \sigma_{\text{unadj}|\mathcal{M}_a}^2 + \lim_{n \to \infty} \left\{ \sum_{m \in \mathcal{A}_c} \pi_{[m]} S_{[m]\{Y(1) - Y(0)\}}^2 + \left( \frac{n_f}{n} \right)^2 \frac{n}{n_f + \sum_{m \in \mathcal{A}_f} \omega_{[m]}} \sum_{m \in \mathcal{A}_f} \omega_{[m]} (\tau_{[m]} - \tau_f)^2 \right\}.$$

Proposition S2 shows that the asymptotic distribution of  $\hat{\tau}_{unadj}$  under stratified rerandomization is a convolution of a normal distribution and a truncated normal distribution, and its asymptotic variance is less than or equal to that of  $\hat{\tau}_{unadj}$  under stratified randomization. Moreover, we can conservatively estimate the asymptotic variance.

## B Proofs of Theorems

We first prove theoretical results under the special case of stratified randomization (Propositions S3 and S4). Then we extend the proofs to the general scenario of stratified rerandomization (Theorems 1 and 2).

**Proposition S3.** Suppose that Conditions 1–5 hold. Under stratified randomization, we have  $\sqrt{n}(\hat{\tau}_{lasso} - \tau) \stackrel{d}{\longrightarrow} N(0, \sigma_{lasso}^2)$ . Furthermore,  $\hat{\tau}_{lasso}$  is asymptotically more efficient than  $\hat{\tau}_{unadj}$ , that is,

$$\sigma_{\text{lasso}}^2 - \sigma_{\text{unadj}}^2 = -\lim_{n \to \infty} \boldsymbol{\gamma}_{\text{proj}}^{\text{T}} \bigg\{ \sum_{m=1}^{M} \pi_{[m]} \frac{S_{[m]\boldsymbol{X}}^2}{e_{[m]}(1 - e_{[m]})} \bigg\} \boldsymbol{\gamma}_{\text{proj}} \leqslant 0.$$

**Proposition S4.** Suppose that Conditions 1–5 and 7 hold. Under stratified randomization,  $\hat{\sigma}_{lasso}^2$  converges in probability to

$$\sigma_{\text{lasso}}^2 + \lim_{n \to \infty} \left\{ \sum_{m \in \mathcal{A}_c} \pi_{[m]} S_{[m]\{\varepsilon^*(1) - \varepsilon^*(0)\}}^2 + \left(\frac{n_f}{n}\right)^2 \frac{n}{n_f + \sum_{m \in \mathcal{A}_f} \omega_{[m]}} \sum_{m \in \mathcal{A}_f} \omega_{[m]} (\tau_{[m]} - \tau_f)^2 \right\},$$

which is no less than  $\sigma_{lasso}^2$  and no greater than the probability limit of  $\hat{\sigma}_{unadj}^2$ .

## B.1 Proof of Proposition S3

*Proof.* We first prove the asymptotic normality of  $\hat{\tau}_{lasso}$ . By definition, we have

$$\begin{split} \hat{\tau}_{\text{lasso}} - \tau = & \hat{\tau}_{\text{unadj}} - \tau - \hat{\tau}_{\boldsymbol{x}}^{\text{T}} \hat{\boldsymbol{\gamma}}_{\text{lasso}} \\ = & \sum_{m=1}^{M} \pi_{[m]} \Bigg[ \Big\{ \bar{Y}_{[m]1} - \bar{Y}_{[m]}(1) - \left( \bar{\boldsymbol{x}}_{[m]1} - \bar{\boldsymbol{x}}_{[m]} \right)^{\text{T}} \hat{\boldsymbol{\gamma}}_{\text{lasso}} \Big\} \\ & - \Big\{ \bar{Y}_{[m]0} - \bar{Y}_{[m]}(0) - \left( \bar{\boldsymbol{x}}_{[m]0} - \bar{\boldsymbol{x}}_{[m]} \right)^{\text{T}} \hat{\boldsymbol{\gamma}}_{\text{lasso}} \Big\} \Bigg]. \end{split}$$

Recall the decomposition of the potential outcomes,

$$Y_i(z) = \bar{Y}_{[m]}(z) + (\bar{x}_i - \bar{x}_{[m]})^{\mathrm{T}} \gamma_{\text{proj}} + \varepsilon_i^*(z), \quad i \in [m], \quad z = 0, 1,$$
 (S12)

we have

$$\hat{\tau}_{\text{lasso}} - \tau = \sum_{m=1}^{M} \pi_{[m]} \left( \bar{\varepsilon}_{[m]1}^* - \bar{\varepsilon}_{[m]0}^* \right) + \sum_{m=1}^{M} \pi_{[m]} \left( \bar{\boldsymbol{x}}_{[m]1} - \bar{\boldsymbol{x}}_{[m]} \right)^{\text{T}} \left( \boldsymbol{\gamma}_{\text{proj}} - \hat{\boldsymbol{\gamma}}_{\text{lasso}} \right) \\ - \sum_{m=1}^{M} \pi_{[m]} \left( \bar{\boldsymbol{x}}_{[m]0} - \bar{\boldsymbol{x}}_{[m]} \right)^{\text{T}} \left( \boldsymbol{\gamma}_{\text{proj}} - \hat{\boldsymbol{\gamma}}_{\text{lasso}} \right).$$

Applying Proposition S1 to  $\varepsilon_i^*(z)$ , we have

$$\sqrt{n} \sum_{m=1}^{M} \pi_{[m]} \left( \bar{\varepsilon}_{[m]1}^* - \bar{\varepsilon}_{[m]0}^* \right) \stackrel{d}{\longrightarrow} N(0, \sigma_{\text{lasso}}^2). \tag{S13}$$

It suffices for the asymptotic normality of  $\hat{\tau}_{lasso}$  to show that

$$\sqrt{n} \sum_{m=1}^{M} \pi_{[m]} (\bar{\boldsymbol{x}}_{[m]1} - \bar{\boldsymbol{x}}_{[m]})^{\mathrm{T}} (\boldsymbol{\gamma}_{\mathrm{proj}} - \hat{\boldsymbol{\gamma}}_{\mathrm{lasso}}) \xrightarrow{p} 0, \tag{S14}$$

$$\sqrt{n} \sum_{m=1}^{M} \pi_{[m]} (\bar{\boldsymbol{x}}_{[m]0} - \bar{\boldsymbol{x}}_{[m]})^{\mathrm{T}} (\boldsymbol{\gamma}_{\mathrm{proj}} - \hat{\boldsymbol{\gamma}}_{\mathrm{lasso}}) \xrightarrow{p} 0.$$
 (S15)

By Hölder inequality,

$$\Big|\sum_{m=1}^{M} \pi_{[m]} \big(\bar{\boldsymbol{x}}_{[m]1} - \bar{\boldsymbol{x}}_{[m]}\big)^{\mathrm{\scriptscriptstyle T}} \big(\boldsymbol{\gamma}_{\mathrm{proj}} - \hat{\boldsymbol{\gamma}}_{\mathrm{lasso}}\big) \Big| \leqslant \Big\| \sum_{m=1}^{M} \pi_{[m]} \big(\bar{\boldsymbol{x}}_{[m]1} - \bar{\boldsymbol{x}}_{[m]}\big) \Big\|_{\infty} \cdot \Big\| \boldsymbol{\gamma}_{\mathrm{proj}} - \hat{\boldsymbol{\gamma}}_{\mathrm{lasso}} \Big\|_{1}.$$

To bound  $\|\sum_{m=1}^{M} \pi_{[m]} (\bar{\boldsymbol{x}}_{[m]1} - \bar{\boldsymbol{x}}_{[m]})\|_{\infty}$  and  $\|\boldsymbol{\gamma}_{\text{proj}} - \hat{\boldsymbol{\gamma}}_{\text{lasso}}\|_{1}$ , we have the following two lemmas with their proofs given later.

Lemma S5. If Conditions 1 and 2 hold, then

$$\left\| \sum_{m=1}^{M} \pi_{[m]} \left( \bar{\boldsymbol{x}}_{[m]1} - \bar{\boldsymbol{x}}_{[m]} \right) \right\|_{\infty} = O_p \left( \sqrt{\frac{\log p}{n}} \right).$$

**Lemma S6.** If Conditions 1, 2, 4, and 5 hold, then  $\|\gamma(z) - \hat{\gamma}_{lasso,z}\|_1 = O_p(s\lambda_z)$ , z = 0, 1.

By Lemma S6,  $\|\boldsymbol{\gamma}_{\text{proj}} - \hat{\boldsymbol{\gamma}}_{\text{lasso}}\|_{1} = O_{p}(s\lambda_{1} + s\lambda_{0})$ . Therefore,

$$\sqrt{n} \left| \sum_{m=1}^{M} \pi_{[m]} (\bar{\boldsymbol{x}}_{[m]1} - \bar{\boldsymbol{x}}_{[m]})^{\mathrm{T}} (\boldsymbol{\gamma}_{\text{proj}} - \hat{\boldsymbol{\gamma}}_{\text{lasso}}) \right| \\
\leq \sqrt{n} \left\| \sum_{m=1}^{M} \pi_{[m]} (\bar{\boldsymbol{x}}_{[m]1} - \bar{\boldsymbol{x}}_{[m]}) \right\|_{\infty} \cdot \left\| \boldsymbol{\gamma}_{\text{proj}} - \hat{\boldsymbol{\gamma}}_{\text{lasso}} \right\|_{1} \\
= O_{p} \left( \sqrt{n} \cdot \sqrt{\frac{\log p}{n}} \right) \cdot O_{p} (s\lambda_{1} + s\lambda_{0}) \\
= o_{p}(1),$$

where the last equality is because of Condition 5. Thus, Statement (S14) holds. Similarly, Statement (S15) holds. Combining (S13)–(S15), we obtain the asymptotic normality of  $\hat{\tau}_{lasso}$ .

Next, we compare the asymptotic variances  $\sigma_{\text{unadj}}^2$  and  $\sigma_{\text{lasso}}^2$ . By the decomposition in (S12), we have

$$S_{[m]\varepsilon^*(1)}^2 = S_{[m]Y(1)}^2 + \gamma_{\text{proj}}^{\text{T}} S_{[m]\boldsymbol{X}}^2 \gamma_{\text{proj}} - 2S_{[m]\boldsymbol{X}Y(1)}^{\text{T}} \gamma_{\text{proj}}.$$
 (S16)

Similarly, we have

$$S_{[m]\varepsilon^*(0)}^2 = S_{[m]Y(0)}^2 + \boldsymbol{\gamma}_{\text{proj}}^{\text{T}} S_{[m]\boldsymbol{X}}^2 \boldsymbol{\gamma}_{\text{proj}} - 2S_{[m]\boldsymbol{X}Y(0)}^{\text{T}} \boldsymbol{\gamma}_{\text{proj}}, \tag{S17}$$

and

$$\begin{split} S_{[m]\{\varepsilon^*(1)-\varepsilon^*(0)\}}^2 = & S_{[m]\{Y(1)-Y(0)\}}^2 + (\boldsymbol{\gamma}_{\text{proj}} - \boldsymbol{\gamma}_{\text{proj}})^{\text{T}} S_{[m]\boldsymbol{X}}^2 (\boldsymbol{\gamma}_{\text{proj}} - \boldsymbol{\gamma}_{\text{proj}}) \\ & - 2\{S_{[m]\boldsymbol{X}Y(1)} - S_{[m]\boldsymbol{X}Y(0)}\}^{\text{T}} (\boldsymbol{\gamma}_{\text{proj}} - \boldsymbol{\gamma}_{\text{proj}}) \\ = & S_{[m]\{Y(1)-Y(0)\}}^2. \end{split}$$

Thus,

$$\begin{split} \sigma_{\text{unadj}}^2 &= \lim_{n \to \infty} \sum_{m=1}^{M} \pi_{[m]} \left[ \frac{S_{[m]Y(1)}^2}{e_{[m]}} + \frac{S_{[m]Y(0)}^2}{1 - e_{[m]}} - S_{[m]\{Y(1) - Y(0)\}}^2 \right] \\ &= \sigma_{\text{lasso}}^2 - \lim_{n \to \infty} \left[ \gamma_{\text{proj}}^{\text{T}} \left\{ \sum_{m=1}^{M} \pi_{[m]} \frac{S_{[m]X}^2}{e_{[m]}(1 - e_{[m]})} \right\} \gamma_{\text{proj}} \right. \\ &+ 2 \sum_{m=1}^{M} \pi_{[m]} \left\{ \frac{S_{[m]XY(1)}}{e_{[m]}} + \frac{S_{[m]XY(0)}}{1 - e_{[m]}} \right\}^{\text{T}} \gamma_{\text{proj}} \right] \\ &= \sigma_{\text{lasso}}^2 + \lim_{n \to \infty} \gamma_{\text{proj}}^{\text{T}} \left\{ \sum_{m=1}^{M} \pi_{[m]} \frac{S_{[m]X}^2}{e_{[m]}(1 - e_{[m]})} \right\} \gamma_{\text{proj}}, \end{split}$$

where the last equality is because of the definition of  $\gamma_{\text{proj}}$ :

$$(\boldsymbol{\gamma}_{\text{proj}})_{\mathcal{S}} = \left\{ \sum_{m=1}^{M} \pi_{[m]} \frac{S_{[m]\boldsymbol{X}_{\mathcal{S}}}^{2}}{e_{[m]}(1 - e_{[m]})} \right\}^{-1} \left\{ \sum_{m=1}^{M} \pi_{[m]} \frac{S_{[m]\boldsymbol{X}_{\mathcal{S}}Y(1)}}{e_{[m]}} + \sum_{m=1}^{M} \pi_{[m]} \frac{S_{[m]\boldsymbol{X}_{\mathcal{S}}Y(0)}}{1 - e_{[m]}} \right\},$$
and  $(\boldsymbol{\gamma}_{\text{proj}})_{\mathcal{S}^{c}} = \mathbf{0}.$ 

## B.2 Proof of Proposition S4

*Proof.* We first introduce a lemma that bounds the number of the covariates selected by Lasso and will be proved in Section B.7.

**Lemma S7.** If Conditions 1, 2, and 4–7 hold, then there exists a constant C independent of n, such that the following holds with probability tending to one,

$$\|\hat{\gamma}_{\text{lasso},1}\|_0 \leqslant Cs, \quad \|\hat{\gamma}_{\text{lasso},0}\|_0 \leqslant Cs.$$

By Lemma S7, we have

$$\hat{s} = \|\hat{\gamma}_{\text{lasso},1} + \hat{\gamma}_{\text{lasso},0}\|_{0} = O_p(s).$$

Then,  $n/(n-\hat{s}) \stackrel{p}{\longrightarrow} 1$ . Thus, we only need to derive the probability limit of

$$\sum_{m \in \mathcal{A}_c} \pi_{[m]} \left\{ \frac{s_{[m]R(1)}^2}{e_{[m]}} + \frac{s_{[m]R(0)}^2}{1 - e_{[m]}} \right\} + \left( \frac{n_f}{n} \right)^2 \frac{n}{n_f + \sum_{m \in \mathcal{A}_f} \omega_{[m]}} \sum_{m \in \mathcal{A}_f} \omega_{[m]} (\hat{\tau}_{R,[m]} - \hat{\tau}_{R,f})^2.$$
 (S18)

Step 1 (Coarse blocks): We derive the probability limit of the first term in (S18). By the definition of  $R_i = Y_i - (\boldsymbol{x}_i - \bar{\boldsymbol{x}}_{[m]})^{\mathrm{T}} \hat{\boldsymbol{\gamma}}_{\mathrm{lasso}}$  and the decomposition (S12), we have

$$s_{[m]R(1)}^2 = \frac{1}{n_{[m]1} - 1} \sum_{i \in [m]} Z_i \left\{ Y_i(1) - \bar{Y}_{[m]1} - (\boldsymbol{x}_i - \bar{\boldsymbol{x}}_{[m]1})^{\mathrm{T}} \hat{\boldsymbol{\gamma}}_{\mathrm{lasso}} \right\}^2$$

$$= s_{[m]\varepsilon^*(1)}^2 + \left( \boldsymbol{\gamma}_{\mathrm{proj}} - \hat{\boldsymbol{\gamma}}_{\mathrm{lasso}} \right)^{\mathrm{T}} s_{[m]\boldsymbol{X}}^2 \left( \boldsymbol{\gamma}_{\mathrm{proj}} - \hat{\boldsymbol{\gamma}}_{\mathrm{lasso}} \right) + 2s_{[m]\boldsymbol{X}\varepsilon^*(1)}^{\mathrm{T}} \left( \boldsymbol{\gamma}_{\mathrm{proj}} - \hat{\boldsymbol{\gamma}}_{\mathrm{lasso}} \right),$$

where  $s_{[m]X}^2 = s_{[m]X(1)}^2$  stands for the sample covariance of X under treatment. In the following, we will use this simplified notation if there is no exceptional clarity. Therefore,

$$\sum_{m \in \mathcal{A}_c} \pi_{[m]} \frac{s_{[m]R(1)}^2}{e_{[m]}} = \sum_{m \in \mathcal{A}_c} \pi_{[m]} \frac{s_{[m]\varepsilon^*(1)}^2}{e_{[m]}} + \left(\boldsymbol{\gamma}_{\text{proj}} - \hat{\boldsymbol{\gamma}}_{\text{lasso}}\right)^{\text{T}} \left(\sum_{m \in \mathcal{A}_c} \pi_{[m]} \frac{s_{[m]\boldsymbol{X}}^2}{e_{[m]}}\right) \left(\boldsymbol{\gamma}_{\text{proj}} - \hat{\boldsymbol{\gamma}}_{\text{lasso}}\right) + 2\sum_{m \in \mathcal{A}_c} \pi_{[m]} \frac{s_{[m]\boldsymbol{X}\varepsilon^*(1)}^T}{e_{[m]}} \left(\boldsymbol{\gamma}_{\text{proj}} - \hat{\boldsymbol{\gamma}}_{\text{lasso}}\right). \tag{S19}$$

For the first term on the right hand of (S19), applying Proposition S1 to  $\varepsilon_i^*(1)$ , we have

$$\sum_{m \in \mathcal{A}_c} \pi_{[m]} \frac{s_{[m]\varepsilon^*(1)}^2}{e_{[m]}} - \sum_{m \in \mathcal{A}_c} \pi_{[m]} \frac{S_{[m]\varepsilon^*(1)}^2}{e_{[m]}} \stackrel{p}{\longrightarrow} 0.$$

For the second term on the right-hand side of (S19), by Condition 1, we have

$$(\boldsymbol{\gamma}_{\text{proj}} - \hat{\boldsymbol{\gamma}}_{\text{lasso}})^{\text{T}} \left( \sum_{m \in \mathcal{A}_c} \pi_{[m]} \frac{s_{[m]\boldsymbol{X}}^2}{e_{[m]}} \right) (\boldsymbol{\gamma}_{\text{proj}} - \hat{\boldsymbol{\gamma}}_{\text{lasso}})$$

$$\leq \frac{1}{c} (\boldsymbol{\gamma}_{\text{proj}} - \hat{\boldsymbol{\gamma}}_{\text{lasso}})^{\text{T}} \left( \sum_{m \in \mathcal{A}_c} \pi_{[m]} s_{[m]\boldsymbol{X}}^2 \right) (\boldsymbol{\gamma}_{\text{proj}} - \hat{\boldsymbol{\gamma}}_{\text{lasso}})$$

$$\leq \frac{1}{c} \|\boldsymbol{\gamma}_{\text{proj}} - \hat{\boldsymbol{\gamma}}_{\text{lasso}}\|_{1}^{2} \cdot \|\sum_{m \in \mathcal{A}_c} \pi_{[m]} s_{[m]\boldsymbol{X}}^2 \|_{\infty},$$

where  $||H||_{\infty} = \max_{ij} |h_{ij}|$  denotes the max norm of matrix H. By the fourth moment condition of the covariates (see Condition 2), we have  $||\sum_{m \in \mathcal{A}_c} \pi_{[m]} S^2_{[m]\mathbf{X}}||_{\infty} \leq C$  for some constant C. Similar to the proof of Lemma S8, we can show that

$$\left\| \sum_{m \in \mathcal{A}_c} \pi_{[m]} s_{[m]\mathbf{X}}^2 - \sum_{m \in \mathcal{A}_c} \pi_{[m]} S_{[m]\mathbf{X}}^2 \right\|_{\infty} = O_p(\sqrt{(\log p)/n}).$$

Thus,  $\|\sum_{m\in\mathcal{A}_c} \pi_{[m]} s_{[m]\mathbf{X}}^2\|_{\infty} = O_p(1)$ . By Lemma S6 and Condition 5, we have  $\|\boldsymbol{\gamma}_{\text{proj}} - \hat{\boldsymbol{\gamma}}_{\text{lasso}}\|_1 = o_p(1)$ . Therefore,

$$(\boldsymbol{\gamma}_{\mathrm{proj}} - \hat{\boldsymbol{\gamma}}_{\mathrm{lasso}})^{\mathrm{\scriptscriptstyle T}} \bigg( \sum_{m \in A_{\circ}} \pi_{[m]} \frac{s_{[m]X}^2}{e_{[m]}} \bigg) (\boldsymbol{\gamma}_{\mathrm{proj}} - \hat{\boldsymbol{\gamma}}_{\mathrm{lasso}}) \stackrel{p}{\longrightarrow} 0.$$

The third term on the right-hand side of (S19) tends to zero in probability by Cauchy-Schwarz inequality. Therefore,

$$\sum_{m \in \mathcal{A}_c} \pi_{[m]} \frac{s_{[m]R(1)}^2}{e_{[m]}} - \sum_{m \in \mathcal{A}_c} \pi_{[m]} \frac{S_{[m]\varepsilon^*(1)}^2}{e_{[m]}} \stackrel{p}{\longrightarrow} 0.$$

Similarly,

$$\sum_{m \in A_{-}} \pi_{[m]} \frac{s_{[m]R(0)}^{2}}{e_{[m]}} - \sum_{m \in A_{-}} \pi_{[m]} \frac{S_{[m]\varepsilon^{*}(0)}^{2}}{e_{[m]}} \stackrel{p}{\longrightarrow} 0.$$

Step 2 (Fine blocks): We derive the probability limit of the second term in (S18).

By the definition of  $R_i = Y_i - (\boldsymbol{x}_i - \bar{\boldsymbol{x}}_{[m]})^{\mathrm{T}} \hat{\boldsymbol{\gamma}}_{\mathrm{lasso}}$  and the decomposition (S12), we have

$$\begin{split} \frac{1}{n_{[m]z}} \sum_{i \in [m], Z_i = z} R_i = & \frac{1}{n_{[m]z}} \sum_{i \in [m], Z_i = z} \{ Y_i - (\boldsymbol{x}_i - \bar{\boldsymbol{x}}_{[m]})^{\mathrm{T}} \hat{\boldsymbol{\gamma}}_{\mathrm{lasso}} \} \\ = & \frac{1}{n_{[m]z}} \sum_{i \in [m], Z_i = z} \{ \bar{Y}_{[m]}(z) + (\boldsymbol{x}_i - \bar{\boldsymbol{x}}_{[m]})^{\mathrm{T}} (\boldsymbol{\gamma}_{\mathrm{proj}} - \hat{\boldsymbol{\gamma}}_{\mathrm{lasso}}) + \varepsilon_i^*(z) \} \\ = & \bar{Y}_{[m]}(z) + (\bar{\boldsymbol{x}}_{[m]z} - \bar{\boldsymbol{x}}_{[m]})^{\mathrm{T}} (\boldsymbol{\gamma}_{\mathrm{proj}} - \hat{\boldsymbol{\gamma}}_{\mathrm{lasso}}) + \bar{\varepsilon}_{[m]z}^*. \end{split}$$

Then, we obtain a key decomposition:

$$\hat{\tau}_{R,[m]} = \left[ \left\{ \bar{\varepsilon}_{[m]1}^* + \bar{Y}_{[m]}(1) \right\} - \left\{ \bar{\varepsilon}_{[m]0}^* + \bar{Y}_{[m]}(0) \right\} \right] + (\bar{\boldsymbol{x}}_{[m]1} - \bar{\boldsymbol{x}}_{[m]0})^{\mathrm{T}} (\boldsymbol{\gamma}_{\text{proj}} - \hat{\boldsymbol{\gamma}}_{\text{lasso}}) \\
= (\bar{R}_{[m]1}^* - \bar{R}_{[m]0}^*) + (\bar{\boldsymbol{x}}_{[m]1} - \bar{\boldsymbol{x}}_{[m]0})^{\mathrm{T}} (\boldsymbol{\gamma}_{\text{proj}} - \hat{\boldsymbol{\gamma}}_{\text{lasso}}),$$

where  $R_i^*(z) = \varepsilon_i^*(z) + \bar{Y}_{[m]}(z)$ . We denote

$$\begin{split} \phi_{[m]} = & \frac{1}{\pi_{[m]}} \left( \frac{n_f}{n} \right)^2 \frac{n}{n_f + \sum_{m \in \mathcal{A}_f} \omega_{[m]}} \omega_{[m]} \\ = & \frac{1}{\pi_{[m]}} \left( \frac{n_f}{n} \right)^2 \frac{n}{n_f + \sum_{m \in \mathcal{A}_f} \{n_{[m]}^2 / (n_f - 2n_{[m]})\}} \cdot \frac{n_{[m]}^2}{(n_f - 2n_{[m]})}. \end{split}$$

By the above decomposition and definition, we have

$$\left(\frac{n_{f}}{n}\right)^{2} \frac{n}{n_{f} + \sum_{m \in \mathcal{A}_{f}} \omega_{[m]}} \sum_{m \in \mathcal{A}_{f}} \omega_{[m]} (\hat{\tau}_{R,[m]} - \hat{\tau}_{R,f})^{2}$$

$$= \sum_{m \in \mathcal{A}_{f}} \phi_{[m]} \pi_{[m]} (\hat{\tau}_{R,[m]} - \hat{\tau}_{R,f})^{2}$$

$$= \sum_{m \in \mathcal{A}_{f}} \phi_{[m]} \pi_{[m]} (\hat{\tau}_{R^{*},[m]} - \hat{\tau}_{R^{*},f})^{2} + \sum_{m \in \mathcal{A}_{f}} \phi_{[m]} \pi_{[m]} \left\{ (\bar{\boldsymbol{x}}_{[m]1} - \bar{\boldsymbol{x}}_{[m]0})^{\mathrm{T}} (\boldsymbol{\gamma}_{\text{proj}} - \hat{\boldsymbol{\gamma}}_{\text{lasso}}) \right.$$

$$- \sum_{m \in \mathcal{A}_{f}} \frac{n_{[m]}}{n_{f}} (\bar{\boldsymbol{x}}_{[m]1} - \bar{\boldsymbol{x}}_{[m]0})^{\mathrm{T}} (\boldsymbol{\gamma}_{\text{proj}} - \hat{\boldsymbol{\gamma}}_{\text{lasso}}) \right\}^{2}$$

$$+ 2 \sum_{m \in \mathcal{A}_{f}} \phi_{[m]} \pi_{[m]} (\hat{\tau}_{R^{*},[m]} - \hat{\tau}_{R^{*},f}) \left\{ (\bar{\boldsymbol{x}}_{[m]1} - \bar{\boldsymbol{x}}_{[m]0})^{\mathrm{T}} (\boldsymbol{\gamma}_{\text{proj}} - \hat{\boldsymbol{\gamma}}_{\text{lasso}}) \right.$$

$$- \sum_{m \in \mathcal{A}_{f}} \frac{n_{[m]}}{n_{f}} (\bar{\boldsymbol{x}}_{[m]1} - \bar{\boldsymbol{x}}_{[m]0})^{\mathrm{T}} (\boldsymbol{\gamma}_{\text{proj}} - \hat{\boldsymbol{\gamma}}_{\text{lasso}}) \right\}.$$

Since  $\bar{\varepsilon}_{[m]}^*(z) = 0$ , we have  $\tau_{R^*,[m]} = \tau_{[m]}$  and  $\tau_{R^*,f} = \tau_f$ . By replacing  $Y_i(z)$  with  $R_i^*(z)$ , we apply Proposition S2 with  $a = \infty$  and obtain

$$\sum_{m \in \mathcal{A}_f} \phi_{[m]} \pi_{[m]} (\hat{\tau}_{R^*,[m]} - \hat{\tau}_{R^*,f})^2 \xrightarrow{p} \lim_{n \to \infty} \left[ \sum_{m \in \mathcal{A}_f} \pi_{[m]} \left\{ \frac{S_{[m]\varepsilon^*(1)}^2}{e_{[m]}} + \frac{S_{[m]\varepsilon^*(0)}^2}{1 - e_{[m]}} - S_{[m]\{\varepsilon^*(1) - \varepsilon^*(0)\}}^2 \right\} + \left( \frac{n_f}{n} \right)^2 \frac{n}{n_f + \sum_{m \in \mathcal{A}_f} \omega_{[m]}} \sum_{m \in \mathcal{A}_f} \omega_{[m]} (\tau_{[m]} - \tau_f)^2 \right].$$

Next, we show that the following term converges to zero in probability:

$$\sum_{m \in \mathcal{A}_{f}} \phi_{[m]} \pi_{[m]} \Big\{ (\bar{\boldsymbol{x}}_{[m]1} - \bar{\boldsymbol{x}}_{[m]0})^{\mathrm{T}} (\boldsymbol{\gamma}_{\mathrm{proj}} - \hat{\boldsymbol{\gamma}}_{\mathrm{lasso}}) - \sum_{m \in \mathcal{A}_{f}} \frac{n_{[m]}}{n_{f}} (\bar{\boldsymbol{x}}_{[m]1} - \bar{\boldsymbol{x}}_{[m]0})^{\mathrm{T}} (\boldsymbol{\gamma}_{\mathrm{proj}} - \hat{\boldsymbol{\gamma}}_{\mathrm{lasso}}) \Big\}^{2}$$

$$= \sum_{m \in \mathcal{A}_{f}} \phi_{[m]} \pi_{[m]} \Big\{ (\bar{\boldsymbol{x}}_{[m]1} - \bar{\boldsymbol{x}}_{[m]0})^{\mathrm{T}} (\boldsymbol{\gamma}_{\mathrm{proj}} - \hat{\boldsymbol{\gamma}}_{\mathrm{lasso}}) \Big\}^{2}$$

$$+ \sum_{m \in \mathcal{A}_{f}} \phi_{[m]} \pi_{[m]} \Big\{ \sum_{m \in \mathcal{A}_{f}} \frac{n_{[m]}}{n_{f}} (\bar{\boldsymbol{x}}_{[m]1} - \bar{\boldsymbol{x}}_{[m]0})^{\mathrm{T}} (\boldsymbol{\gamma}_{\mathrm{proj}} - \hat{\boldsymbol{\gamma}}_{\mathrm{lasso}}) \Big\}^{2}$$

$$- 2 \sum_{m \in \mathcal{A}_{f}} \phi_{[m]} \pi_{[m]} \Big\{ (\bar{\boldsymbol{x}}_{[m]1} - \bar{\boldsymbol{x}}_{[m]0})^{\mathrm{T}} (\boldsymbol{\gamma}_{\mathrm{proj}} - \hat{\boldsymbol{\gamma}}_{\mathrm{lasso}}) \Big\} \Big\{ \sum_{m \in \mathcal{A}_{f}} \frac{n_{[m]}}{n_{f}} (\bar{\boldsymbol{x}}_{[m]1} - \bar{\boldsymbol{x}}_{[m]0})^{\mathrm{T}} (\boldsymbol{\gamma}_{\mathrm{proj}} - \hat{\boldsymbol{\gamma}}_{\mathrm{lasso}}) \Big\}$$

$$\equiv A_{1} + A_{2} + A_{12}.$$

By Cauchy–Schwarz inequality, we only need to show that  $A_1$  and  $A_2$  converge to zero in probability. Note that  $(\bar{\boldsymbol{x}}_{[m]1} - \bar{\boldsymbol{x}}_{[m]0}) = (\bar{\boldsymbol{x}}_{[m]1} - \bar{\boldsymbol{x}}_{[m]})/(1 - e_{[m]})$ . For  $m \in \mathcal{A}_f$ , by Condition 1,  $n_{[m]}$  is bounded, which leads to that  $\phi_{[m]}$  has the same order as a constant. By Lemma S6, Conditions 1, 2, and 5, we have

$$A_{1} = (\boldsymbol{\gamma}_{\text{proj}} - \hat{\boldsymbol{\gamma}}_{\text{lasso}})^{\text{T}} \left\{ \sum_{m \in \mathcal{A}_{f}} \phi_{[m]} \pi_{[m]} (\bar{\boldsymbol{x}}_{[m]1} - \bar{\boldsymbol{x}}_{[m]0}) (\bar{\boldsymbol{x}}_{[m]1} - \bar{\boldsymbol{x}}_{[m]0})^{\text{T}} \right\} (\boldsymbol{\gamma}_{\text{proj}} - \hat{\boldsymbol{\gamma}}_{\text{lasso}})$$

$$= (\boldsymbol{\gamma}_{\text{proj}} - \hat{\boldsymbol{\gamma}}_{\text{lasso}})^{\text{T}} \left\{ \sum_{m \in \mathcal{A}_{f}} \frac{\phi_{[m]}}{(1 - e_{[m]})^{2}} \pi_{[m]} (\bar{\boldsymbol{x}}_{[m]1} - \bar{\boldsymbol{x}}_{[m]}) (\bar{\boldsymbol{x}}_{[m]1} - \bar{\boldsymbol{x}}_{[m]})^{\text{T}} \right\} (\boldsymbol{\gamma}_{\text{proj}} - \hat{\boldsymbol{\gamma}}_{\text{lasso}})$$

$$= o_{p}(1).$$

By Lemmas S5 and S6, Conditions 1, 2, and 5, we have

$$A_2 = \left(\sum_{m \in \mathcal{A}_f} \phi_{[m]} \pi_{[m]}\right) \cdot \left\{\sum_{m \in \mathcal{A}_f} \frac{n_{[m]}}{n_f (1 - e_{[m]})} (\bar{\boldsymbol{x}}_{[m]1} - \bar{\boldsymbol{x}}_{[m]})^{\mathrm{T}} (\boldsymbol{\gamma}_{\mathrm{proj}} - \hat{\boldsymbol{\gamma}}_{\mathrm{lasso}})\right\}^2 = o_p(1).$$

Combining Step 1 and Step 2, (S18) converges in probability to

$$\sigma_{\text{lasso}}^2 + \lim_{n \to \infty} \left\{ \sum_{m \in \mathcal{A}_c} \pi_{[m]} S_{[m]\{\varepsilon^*(1) - \varepsilon^*(0)\}}^2 + \left(\frac{n_f}{n}\right)^2 \frac{n}{n_f + \sum_{m \in \mathcal{A}_f} \omega_{[m]}} \sum_{m \in \mathcal{A}_f} \omega_{[m]} (\tau_{[m]} - \tau_f)^2 \right\}.$$

Step 3 ( $\hat{\sigma}_{lasso}^2$  is conservative): We compare the limits of  $\hat{\sigma}_{lasso}^2$  and  $\sigma_{lasso}^2$ . By definition and the above proof, it is easy to see that

$$\begin{split} &\lim_{n\to\infty} (\hat{\sigma}_{\text{lasso}}^2 - \sigma_{\text{lasso}}^2) \\ &= \lim_{n\to\infty} \left\{ \sum_{m\in\mathcal{A}_c} \pi_{[m]} S_{[m]\{\varepsilon^*(1) - \varepsilon^*(0)\}}^2 + \left(\frac{n_f}{n}\right)^2 \frac{n}{n_f + \sum_{m\in\mathcal{A}_f} \omega_{[m]}} \sum_{m\in\mathcal{A}_f} \omega_{[m]} (\tau_{[m]} - \tau_f)^2 \right\} \\ \geqslant &0. \end{split}$$

Step 4 (Improved efficiency): We compare the limits of  $\hat{\sigma}_{lasso}^2$  and  $\hat{\sigma}_{unadj}^2$ . By Proposition S2 with  $a = \infty$ ,

$$\hat{\sigma}_{\text{unadj}}^2 \xrightarrow{p} \sigma_{\text{unadj}}^2 + \lim_{n \to \infty} \left\{ \sum_{m \in \mathcal{A}_c} \pi_{[m]} S_{[m]\{Y(1) - Y(0)\}}^2 + \left( \frac{n_f}{n} \right)^2 \frac{n}{n_f + \sum_{m \in \mathcal{A}_f} \omega_{[m]}} \sum_{m \in \mathcal{A}_f} \omega_{[m]} (\tau_{[m]} - \tau_f)^2 \right\}.$$

Sine  $S^2_{[m]\{Y(1)-Y(0)\}} = S^2_{[m]\{\varepsilon^*(1)-\varepsilon^*(0)\}}$ , then

$$\lim_{n \to \infty} (\hat{\sigma}_{\text{lasso}}^2 - \hat{\sigma}_{\text{unadj}}^2) = \lim_{n \to \infty} \Big\{ \sum_{m=1}^M \pi_{[m]} \frac{S_{[m]\varepsilon^*(1)}^2 - S_{[m]Y(1)}^2}{e_{[m]}} + \sum_{m=1}^M \pi_{[m]} \frac{S_{[m]\varepsilon^*(0)}^2 - S_{[m]Y(0)}^2}{1 - e_{[m]}} \Big\}.$$

We have shown in (S16) and (S17) that

$$S_{[m]\varepsilon^*(z)}^2 = S_{[m]Y(z)}^2 + \boldsymbol{\gamma}_{\text{proj}}^{\text{\tiny T}} S_{[m]\boldsymbol{X}}^2 \boldsymbol{\gamma}_{\text{proj}} - 2S_{[m]\boldsymbol{X}Y(z)}^{\text{\tiny T}} \boldsymbol{\gamma}_{\text{proj}}, \quad z = 0, 1.$$

Therefore,

$$\begin{split} &\lim_{n \to \infty} (\hat{\sigma}_{\text{lasso}}^2 - \hat{\sigma}_{\text{unadj}}^2) \\ &= \lim_{n \to \infty} \Big[ \pmb{\gamma}_{\text{proj}}^{\text{\tiny T}} \sum_{m=1}^{M} \pi_{[m]} \cdot \frac{S_{[m]\mathbf{X}}^2}{e_{[m]}(1 - e_{[m]})} \pmb{\gamma}_{\text{proj}} - 2 \sum_{m=1}^{M} \pi_{[m]} \Big\{ \frac{S_{[m]\mathbf{X}Y(1)}}{e_{[m]}} + \frac{S_{[m]\mathbf{X}Y(0)}}{1 - e_{[m]}} \Big\}^{\text{\tiny T}} \pmb{\gamma}_{\text{proj}} \Big] \\ &= -\lim_{n \to \infty} \pmb{\gamma}_{\text{proj}}^{\text{\tiny T}} \Big\{ \sum_{m=1}^{M} \pi_{[m]} \frac{S_{[m]\mathbf{X}}^2}{e_{[m]}(1 - e_{[m]})} \Big\} \pmb{\gamma}_{\text{proj}} \leqslant 0, \end{split}$$

where the second equality is because of the definition of  $\gamma_{\text{proj}}$ .

B.3 Proof of Theorem 1

*Proof.* First, we prove the result on the asymptotic distribution of  $\hat{\tau}_{lasso}$  under stratified rerandomization. In the proof of Proposition S3, we have shown that

$$\begin{split} \hat{\tau}_{\text{lasso}} - \tau &= \sum_{m=1}^{M} \pi_{[m]} \big( \bar{\varepsilon}_{[m]1}^* - \bar{\varepsilon}_{[m]0}^* \big) + \sum_{m=1}^{M} \pi_{[m]} \big( \bar{\boldsymbol{x}}_{[m]1} - \bar{\boldsymbol{x}}_{[m]} \big)^{\text{T}} \big( \boldsymbol{\gamma}_{\text{proj}} - \hat{\boldsymbol{\gamma}}_{\text{lasso}} \big) \\ &- \sum_{m=1}^{M} \pi_{[m]} \big( \bar{\boldsymbol{x}}_{[m]0} - \bar{\boldsymbol{x}}_{[m]} \big)^{\text{T}} \big( \boldsymbol{\gamma}_{\text{proj}} - \hat{\boldsymbol{\gamma}}_{\text{lasso}} \big). \end{split}$$

Applying Proposition S2 to  $\varepsilon_i^*(z)$ , we have

$$\left\{\sqrt{n}\sum_{m=1}^{M}\pi_{[m]}\left(\varepsilon_{[m]1}^{*}-\varepsilon_{[m]0}^{*}\right)\mid\mathcal{M}_{a}\right\}\stackrel{d}{\longrightarrow}\sigma_{\mathrm{lasso}}\left(\sqrt{1-R_{\varepsilon^{*},\boldsymbol{X}_{\mathcal{K}}}^{2}}\varepsilon_{0}+\sqrt{R_{\varepsilon^{*},\boldsymbol{X}_{\mathcal{K}}}^{2}}L_{k,a}\right),$$

where

$$R_{\varepsilon^*, \boldsymbol{X}_{\mathcal{K}}}^2 = \lim_{n \to \infty} \left( V_{\varepsilon^* \boldsymbol{X}_{\mathcal{K}}} V_{\boldsymbol{X}_{\mathcal{K}} \boldsymbol{X}_{\mathcal{K}}}^{-1} V_{\boldsymbol{X}_{\mathcal{K}} \varepsilon^*} \right) / V_{\varepsilon^* \varepsilon^*},$$

$$V_{\mathbf{X}_{\mathcal{K}}\varepsilon^*} = \sum_{m=1}^{M} \pi_{[m]} \left( \frac{S_{[m]\mathbf{X}_{\mathcal{K}}\varepsilon^*(1)}}{e_{[m]}} + \frac{S_{[m]\mathbf{X}_{\mathcal{K}}\varepsilon^*(0)}}{1 - e_{[m]}} \right).$$

Recall the definition of  $\gamma_{\text{proj}}$ :

$$(\boldsymbol{\gamma}_{\text{proj}})_{\mathcal{S}} = \bigg\{ \sum_{m=1}^{M} \pi_{[m]} \frac{S_{[m]\boldsymbol{X}_{\mathcal{S}}}^{2}}{e_{[m]}(1 - e_{[m]})} \bigg\}^{-1} \bigg\{ \sum_{m=1}^{M} \pi_{[m]} \frac{S_{[m]\boldsymbol{X}_{\mathcal{S}}Y(1)}}{e_{[m]}} + \sum_{m=1}^{M} \pi_{[m]} \frac{S_{[m]\boldsymbol{X}_{\mathcal{S}}Y(0)}}{1 - e_{[m]}} \bigg\},$$

 $(\boldsymbol{\gamma}_{\text{proj}})_{\mathcal{S}^c} = \mathbf{0}$ , and the decomposition  $Y_i(z) = \bar{Y}_{[m]}(z) + (\boldsymbol{x}_i - \bar{\boldsymbol{x}}_{[m]})^{\text{T}} \boldsymbol{\gamma}_{\text{proj}} + \varepsilon_i^*(z)$ , we have

$$\sum_{m=1}^{M} \pi_{[m]} \left\{ \frac{S_{[m] \mathbf{X}_{\mathcal{S}} \varepsilon^{*}(1)}}{e_{[m]}} + \frac{S_{[m] \mathbf{X}_{\mathcal{S}} \varepsilon^{*}(0)}}{1 - e_{[m]}} \right\} = \mathbf{0}.$$

Since  $\mathcal{K} \subset \mathcal{S}$ , we have

$$\sum_{m=1}^{M} \pi_{[m]} \left\{ \frac{S_{[m] \mathbf{X}_{\mathcal{K}} \varepsilon^{*}(1)}}{e_{[m]}} + \frac{S_{[m] \mathbf{X}_{\mathcal{K}} \varepsilon^{*}(0)}}{1 - e_{[m]}} \right\} = \mathbf{0}.$$

Therefore,  $V_{\boldsymbol{X}_{\mathcal{K}}\varepsilon^*}=0$ . Then,  $R^2_{\varepsilon^*,\boldsymbol{X}_{\mathcal{K}}}=0$  and

$$\sqrt{n} \sum_{m=1}^{M} \pi_{[m]} \left( \bar{\varepsilon}_{[m]1}^* - \bar{\varepsilon}_{[m]0}^* \right) \mid \mathcal{M}_a \stackrel{d}{\longrightarrow} N(0, \sigma_{\text{lasso}}^2).$$

It suffices for the asymptotic normality of  $\hat{\tau}_{lasso}$  to show that,

$$\sqrt{n} \sum_{m=1}^{M} \pi_{[m]} \left( \bar{\boldsymbol{x}}_{[m]z} - \bar{\boldsymbol{x}}_{[m]} \right)^{\mathrm{T}} \left( \boldsymbol{\gamma}_{\mathrm{proj}} - \hat{\boldsymbol{\gamma}}_{\mathrm{lasso}} \right) \mid \mathcal{M}_a \xrightarrow{p} 0, \quad z = 0, 1.$$
 (S20)

By Proposition S2,  $P(\mathcal{M}_a) \longrightarrow P(\chi_k^2 < a) > 0$ . Thus, it suffices for (S20) to show that, under stratified randomization,

$$\sum_{m=1}^{M} \pi_{[m]} (\bar{\boldsymbol{x}}_{[m]z} - \bar{\boldsymbol{x}}_{[m]})^{\mathrm{T}} (\boldsymbol{\gamma}_{\text{proj}} - \hat{\boldsymbol{\gamma}}_{\text{lasso}}) \stackrel{p}{\longrightarrow} 0, \quad z = 0, 1,$$

which hold as shown in the proof of Proposition S3.

Next, we compare the asymptotic variances. By Proposition S2,  $\sigma_{\text{unadj}|\mathcal{M}_a}^2 \leqslant \sigma_{\text{unadj}}^2$ .

Thus, it suffices to show  $\sigma_{\text{lasso}}^2 \leqslant \sigma_{\text{unadj}|\mathcal{M}_a}^2$ . By Proposition S2, we have

$$\sigma_{\text{unadj}|\mathcal{M}_{a}}^{2} = \sigma_{\text{unadj}}^{2} \left[ 1 - \left\{ 1 - v_{k,a} \right\} R_{Y,\mathbf{X}_{\mathcal{K}}}^{2} \right]$$

$$\geqslant \sigma_{\text{unadj}}^{2} (1 - R_{Y,\mathbf{X}_{\mathcal{K}}}^{2})$$

$$= \lim_{n \to \infty} \left[ \text{var}(\hat{\tau}_{\text{unadj}}) - \text{var} \left\{ \text{proj}(\hat{\tau}_{\text{unadj}} \mid \hat{\tau}_{\mathbf{x},\mathcal{K}}) \right\} \right]$$

$$= \lim_{n \to \infty} \text{var} \left\{ \hat{\tau}_{\text{unadj}} - \text{proj}(\hat{\tau}_{\text{unadj}} \mid \hat{\tau}_{\mathbf{x},\mathcal{K}}) \right\},$$

where  $\operatorname{proj}(\hat{\tau}_{\operatorname{unadj}} \mid \hat{\tau}_{\boldsymbol{x},\mathcal{K}})$  denote the projection (minimizing the variance) of  $\hat{\tau}_{\operatorname{unadj}}$  onto  $\hat{\tau}_{\boldsymbol{x},\mathcal{K}}$ , and the last but one equality holds because (see Li & Ding (2020)):

$$R_{Y,\boldsymbol{X}_{\mathcal{K}}}^{2} = \lim_{n \to \infty} \frac{\operatorname{var}\left\{\operatorname{proj}\left(\hat{\tau}_{\operatorname{unadj}} \mid \hat{\tau}_{\boldsymbol{x},\mathcal{K}}\right)\right\}}{\operatorname{var}\left(\hat{\tau}_{\operatorname{unadj}}\right)} = \lim_{n \to \infty} \frac{\operatorname{var}\left\{\operatorname{proj}\left(\hat{\tau}_{\operatorname{unadj}} \mid \hat{\tau}_{\boldsymbol{x},\mathcal{K}}\right)\right\}}{\sigma_{\operatorname{unadj}}^{2}}.$$

By definition and the above proof for the asymptotic normality, we have

$$\sigma_{\text{lasso}}^{2} = \lim_{n \to \infty} \sum_{m=1}^{M} \pi_{[m]} \left\{ \frac{S_{[m]\varepsilon^{*}(1)}^{2}}{e_{[m]}} + \frac{S_{[m]\varepsilon^{*}(0)}^{2}}{1 - e_{[m]}} - S_{[m]\{\varepsilon^{*}(1) - \varepsilon^{*}(0)\}}^{2} \right\}$$

$$= \lim_{n \to \infty} E \left\{ \hat{\tau}_{\text{unadj}} - \tau - \hat{\tau}_{\boldsymbol{x}}^{T} \boldsymbol{\gamma}_{\text{proj}} \right\}^{2}$$

$$= \lim_{n \to \infty} \text{var} \left\{ \hat{\tau}_{\text{unadj}} - \text{proj} \left( \hat{\tau}_{\text{unadj}} \mid \hat{\tau}_{\boldsymbol{x}, \mathcal{S}} \right) \right\}$$

$$\leq \lim_{n \to \infty} \text{var} \left\{ \hat{\tau}_{\text{unadj}} - \text{proj} \left( \hat{\tau}_{\text{unadj}} \mid \hat{\tau}_{\boldsymbol{x}, \mathcal{K}} \right) \right\}$$

$$\leq \sigma_{\text{unadj}|\mathcal{M}_{a}}^{2},$$

where the first inequality is due to  $\mathcal{K} \subset \mathcal{S}$ .

#### B.4 Proof of Theorem 2

*Proof.* By Proposition S4, under stratified randomization,

$$\hat{\sigma}_{\text{lasso}}^{2} \xrightarrow{p} \sigma_{\text{lasso}}^{2} + \lim_{n \to \infty} \left\{ \sum_{m \in \mathcal{A}_{c}} \pi_{[m]} S_{[m]\{\varepsilon^{*}(1) - \varepsilon^{*}(0)\}}^{2} + \left( \frac{n_{f}}{n} \right)^{2} \frac{n}{n_{f} + \sum_{m \in \mathcal{A}_{f}} \omega_{[m]}} \sum_{m \in \mathcal{A}_{f}} \omega_{[m]} (\tau_{[m]} - \tau_{f})^{2} \right\}.$$

Since  $P(\mathcal{M}_a) \to P(\chi_k^2 \leqslant a) > 0$ , then the above statement also holds under stratified rerandomization, i.e., conditional on  $\mathcal{M}_a$ .

Next, we show that  $\hat{\sigma}_{\text{unadj}|\mathcal{M}_a}^2 \leqslant \hat{\sigma}_{\text{unadj}}^2$  holds in probability under stratified rerandomization. By Proposition S2,

$$\hat{\sigma}_{\text{unadj}}^{2}$$

$$\xrightarrow{p} \sigma_{\text{unadj}}^{2} + \lim_{n \to \infty} \left\{ \sum_{m \in \mathcal{A}_{c}} \pi_{[m]} S_{[m]\{Y(1) - Y(0)\}}^{2} + \left(\frac{n_{f}}{n}\right)^{2} \frac{n}{n_{f} + \sum_{m \in \mathcal{A}_{f}} \omega_{[m]}} \sum_{m \in \mathcal{A}_{f}} \omega_{[m]} (\tau_{[m]} - \tau_{f})^{2} \right\},$$

$$\hat{\sigma}_{\text{unadj}|\mathcal{M}_{a}}^{2} \xrightarrow{p} \sigma_{\text{unadj}|\mathcal{M}_{a}}^{2} + \lim_{n \to \infty} \left\{ \sum_{m \in \mathcal{A}_{c}} \pi_{[m]} S_{[m]\{Y(1) - Y(0)\}}^{2} + \left(\frac{n_{f}}{n}\right)^{2} \frac{n}{n_{f} + \sum_{m \in \mathcal{A}_{f}} \omega_{[m]}} \sum_{m \in \mathcal{A}_{f}} \omega_{[m]} (\tau_{[m]} - \tau_{f})^{2} \right\} \\
= \sigma_{\text{unadj}}^{2} \left[ 1 - \left\{ 1 - v_{k,a} \right\} R_{Y,\mathbf{X}_{K}}^{2} \right] + \lim_{n \to \infty} \left\{ \sum_{m \in \mathcal{A}_{c}} \pi_{[m]} S_{[m]\{Y(1) - Y(0)\}}^{2} + \left(\frac{n_{f}}{n}\right)^{2} \frac{n}{n_{f} + \sum_{m \in \mathcal{A}_{f}} \omega_{[m]}} \sum_{m \in \mathcal{A}_{f}} \omega_{[m]} (\tau_{[m]} - \tau_{f})^{2} \right\} \\
= \sigma_{\text{unadj}}^{2} - \left\{ 1 - v_{k,a} \right\} \sigma_{\text{unadj}}^{2} R_{Y,\mathbf{X}_{K}}^{2} + \lim_{n \to \infty} \left\{ \sum_{m \in \mathcal{A}_{c}} \pi_{[m]} S_{[m]\{Y(1) - Y(0)\}}^{2} + \left(\frac{n_{f}}{n}\right)^{2} \frac{n}{n_{f} + \sum_{m \in \mathcal{A}_{f}} \omega_{[m]}} \sum_{m \in \mathcal{A}_{f}} \omega_{[m]} (\tau_{[m]} - \tau_{f})^{2} \right\}.$$

Therefore, with probability tending to one,  $\hat{\sigma}_{\text{unadj}|\mathcal{M}_a}^2 \leqslant \hat{\sigma}_{\text{unadj}}^2$ .

Finally, we show that  $\hat{\sigma}_{\text{lasso}}^2 \leqslant \hat{\sigma}_{\text{unadj}|\mathcal{M}_a}^2$  holds in probability under stratified rerandom-

ization. Under stratified rerandomization, the probability limit of  $\hat{\sigma}_{\text{unadj}|\mathcal{M}_a}^2$  satisfies:

$$\lim_{n \to \infty} \hat{\sigma}_{\text{unadj}|\mathcal{M}_{a}}^{2} = \sigma_{\text{unadj}|\mathcal{M}_{a}}^{2} + \lim_{n \to \infty} \left\{ \sum_{m \in \mathcal{A}_{c}} \pi_{[m]} S_{[m]\{Y(1) - Y(0)\}}^{2} + \left(\frac{n_{f}}{n}\right)^{2} \frac{n}{n_{f} + \sum_{m \in \mathcal{A}_{f}} \omega_{[m]}} \sum_{m \in \mathcal{A}_{f}} \omega_{[m]} (\tau_{[m]} - \tau_{f})^{2} \right\}.$$

$$\geqslant \sigma_{\text{lasso}}^{2} + \lim_{n \to \infty} \left\{ \sum_{m \in \mathcal{A}_{c}} \pi_{[m]} S_{[m]\{Y(1) - Y(0)\}}^{2} + \left(\frac{n_{f}}{n}\right)^{2} \frac{n}{n_{f} + \sum_{m \in \mathcal{A}_{f}} \omega_{[m]}} \sum_{m \in \mathcal{A}_{f}} \omega_{[m]} (\tau_{[m]} - \tau_{f})^{2} \right\}.$$

In the proof of Proposition S3, we have shown that  $S^2_{[m]\{\varepsilon^*(1)-\varepsilon^*(0)\}} = S^2_{[m]\{Y(1)-Y(0)\}}$ . Therefore,  $\hat{\sigma}^2_{lasso} \leqslant \hat{\sigma}^2_{unadj|\mathcal{M}_a}$  holds in probability under stratified rerandomization.

B.5 Proof of Lemma S5

*Proof.* For any t > 0, we have

$$P\Big(\Big\|\sum_{m=1}^{M}\pi_{[m]}\big(\bar{\boldsymbol{x}}_{[m]1}-\bar{\boldsymbol{x}}_{[m]}\big)\Big\|_{\infty}\geqslant t\Big)\leqslant p\cdot\max_{1\leqslant j\leqslant p}P\Big(\Big|\sum_{m=1}^{M}\pi_{[m]}\big(\bar{\boldsymbol{x}}_{[m]1,j}-\bar{\boldsymbol{x}}_{[m],j}\big)\Big|\geqslant t\Big).$$

Applying Theorem S1 to the jth covariate  $X_j$  (and  $-X_j$ ), we have

$$P\Big(\Big\|\sum_{m=1}^{M}\pi_{[m]}\big(\bar{\boldsymbol{x}}_{[m]1}-\bar{\boldsymbol{x}}_{[m]}\big)\Big\|_{\infty}\geqslant t\Big)\leqslant 2p\cdot\max_{1\leqslant j\leqslant p}\exp\Big\{-\frac{nt^2}{4\sigma_{x,j}^2}\Big\},$$

where  $\sigma_{x,j}^2 = (1/n) \sum_{m=1}^M \sum_{i \in [m]} (x_{ij} - \bar{x}_{[m],j})^2 / e_{[m]}^2$ . By Conditions 1–2 and Cauchy-Schwarz inequality, we have,

$$\sigma_{x,j}^2 \leqslant \frac{1}{c^2} \cdot \frac{1}{n} \sum_{m=1}^M \sum_{i \in [m]} \left( x_{ij} - \bar{x}_{[m],j} \right)^2 \leqslant \frac{1}{c^2} \cdot \left\{ \frac{1}{n} \sum_{m=1}^M \sum_{i \in [m]} \left( x_{ij} - \bar{x}_{[m],j} \right)^4 \right\}^{1/2} \leqslant \frac{L^{1/2}}{c^2}.$$

Therefore,

$$P\Big(\Big\|\sum_{m=1}^{M} \pi_{[m]} (\bar{\boldsymbol{x}}_{[m]1} - \bar{\boldsymbol{x}}_{[m]})\Big\|_{\infty} \geqslant t\Big) \leqslant 2 \exp\Big(\log p - \frac{c^2 n t^2}{4L^{1/2}}\Big).$$

Taking  $t = \sqrt{8L^{1/2}/c^2} \cdot \sqrt{(\log p)/n}$  gives the result.

#### B.6 Proof of Lemma S6

Before proving Lemma S6, we first prove two useful lemmas. Define

$$\varepsilon_i^{\omega}(z) = Y_i^{\omega}(z) - \bar{Y}^{\omega}(z) - \{\boldsymbol{x}_i^{\omega}(z) - \bar{\boldsymbol{x}}^{\omega}(z)\}^{\mathrm{T}}\boldsymbol{\gamma}(z), \quad z = 0, 1,$$

$$V_{XX} = \sum_{m=1}^{M} \pi_{[m]} \frac{S_{[m]X}^2}{e_{[m]}(1 - e_{[m]})}, \quad \tilde{\Sigma}_{X\varepsilon^{\omega}(1)}^{\omega} = \sum_{m=1}^{M} (\pi_{[m]} - n^{-1}) e_{[m]} S_{[m]X^{\omega}(1)\varepsilon^{\omega}(1)},$$

$$\hat{\Sigma}_{\boldsymbol{X}\boldsymbol{X}}^{\omega} = \frac{1}{n} \sum_{m=1}^{M} \sum_{i \in [m]} Z_i(\boldsymbol{x}_i^{\omega} - \bar{\boldsymbol{x}}_1^{\omega})(\boldsymbol{x}_i^{\omega} - \bar{\boldsymbol{x}}_1^{\omega})^{\mathrm{T}}, \quad \hat{\Sigma}_{\boldsymbol{X}\varepsilon^{\omega}(1)}^{\omega} = \frac{1}{n} \sum_{m=1}^{M} \sum_{i \in [m]} Z_i(\boldsymbol{x}_i^{\omega} - \bar{\boldsymbol{x}}_1^{\omega}) \{\varepsilon_i^{\omega}(1) - \bar{\varepsilon}_1^{\omega}\}.$$

**Lemma S8.** Suppose that Conditions 1 and 2 hold, then there exists a constant C, such that for the event

$$\mathcal{L}_{XX}^{\omega} = \left\{ \left\| \hat{\Sigma}_{XX}^{\omega} - V_{XX} \right\|_{\infty} \leqslant C \sqrt{(\log p)/n} \right\},\,$$

we have  $P(\mathcal{L}_{\boldsymbol{X}\boldsymbol{X}}^{\omega}) \to 1$ .

*Proof.* Since

$$\hat{\Sigma}_{\boldsymbol{X}\boldsymbol{X}}^{\omega} = \frac{1}{n} \sum_{m=1}^{M} \sum_{i \in [m]} Z_i(\boldsymbol{x}_i^{\omega} - \bar{\boldsymbol{x}}_1^{\omega})(\boldsymbol{x}_i^{\omega} - \bar{\boldsymbol{x}}_1^{\omega})^{\mathrm{T}} = \frac{1}{n} \sum_{m=1}^{M} \sum_{i \in [m]} Z_i(\boldsymbol{x}_i^{\omega})(\boldsymbol{x}_i^{\omega})^{\mathrm{T}} - \frac{n_1}{n}(\bar{\boldsymbol{x}}_1^{\omega})(\bar{\boldsymbol{x}}_1^{\omega})^{\mathrm{T}},$$

we have

$$\|\hat{\Sigma}_{\boldsymbol{X}\boldsymbol{X}}^{\omega} - V_{\boldsymbol{X}\boldsymbol{X}}\|_{\infty} \leqslant \|\frac{1}{n} \sum_{m=1}^{M} \sum_{i \in [m]} Z_{i}(\boldsymbol{x}_{i}^{\omega})(\boldsymbol{x}_{i}^{\omega})^{\mathrm{T}} - V_{\boldsymbol{X}\boldsymbol{X}}\|_{\infty} + \|\frac{n_{1}}{n}(\bar{\boldsymbol{x}}_{1}^{\omega})(\bar{\boldsymbol{x}}_{1}^{\omega})^{\mathrm{T}}\|_{\infty}.$$
 (S21)

Thus, we only need to bound the above two terms.

To bound the first term in (S21), we have

$$E\left\{\frac{1}{n}\sum_{m=1}^{M}\sum_{i\in[m]}Z_{i}(\boldsymbol{x}_{i}^{\omega})(\boldsymbol{x}_{i}^{\omega})^{\mathrm{T}}\right\}$$

$$=E\left\{\frac{1}{n}\sum_{m=1}^{M}\sum_{i\in[m]}Z_{i}\omega_{i}(1)\omega_{i,\boldsymbol{X}}(1)\left\{\boldsymbol{x}_{i}-\bar{\boldsymbol{x}}_{[m]}\right\}\left\{\boldsymbol{x}_{i}-\bar{\boldsymbol{x}}_{[m]}\right\}^{\mathrm{T}}\right\}$$

$$=\frac{1}{n}\sum_{m=1}^{M}\sum_{i\in[m]}\frac{n_{[m]1}}{n_{[m]}}\frac{n_{[m]1}^{2}}{e_{[m]}n_{[m]1}(n_{[m]}-1)}\frac{1}{1-e_{[m]}}\left\{\boldsymbol{x}_{i}-\bar{\boldsymbol{x}}_{[m]}\right\}\left\{\boldsymbol{x}_{i}-\bar{\boldsymbol{x}}_{[m]}\right\}^{\mathrm{T}}$$

$$=\sum_{m=1}^{M}\pi_{[m]}\frac{S_{[m]\boldsymbol{X}}^{2}}{e_{[m]}(1-e_{[m]})}$$

$$=V_{\boldsymbol{X}\boldsymbol{X}}.$$

For any t>0, applying Theorem S1 to  $a_i=(n_{[m]1}/n_{[m]})x_{ij}^{\omega}x_{il}^{\omega}$ , we have

$$P\left(\left\|\frac{1}{n}\sum_{m=1}^{M}\sum_{i\in[m]}Z_{i}(\boldsymbol{x}_{i}^{\omega})(\boldsymbol{x}_{i}^{\omega})^{\mathsf{T}}-V_{\boldsymbol{X}\boldsymbol{X}}\right\|_{\infty}\geqslant t\right)$$

$$=P\left(\left\|\sum_{m=1}^{M}\pi_{[m]}\frac{1}{n_{[m]1}}\sum_{i\in[m]}Z_{i}\left\{\frac{n_{[m]1}}{n_{[m]}}(\boldsymbol{x}_{i}^{\omega})(\boldsymbol{x}_{i}^{\omega})^{\mathsf{T}}\right\}-V_{\boldsymbol{X}\boldsymbol{X}}\right\|_{\infty}\geqslant t\right)$$

$$\leqslant p^{2}\max_{1\leqslant j,l\leqslant p}P\left(\left|\sum_{m=1}^{M}\pi_{[m]}\frac{1}{n_{[m]1}}\sum_{i\in[m]}Z_{i}\left(\frac{n_{[m]1}}{n_{[m]}}\boldsymbol{x}_{ij}^{\omega}\boldsymbol{x}_{il}^{\omega}\right)-\sum_{m=1}^{M}\pi_{[m]}\frac{S_{[m]X_{j}X_{l}}}{e_{[m]}(1-e_{[m]})}\right|\geqslant t\right)$$

$$\leqslant 2p^{2}\exp\left\{-\frac{c^{6}nt^{2}}{16L}\right\},$$

where the last inequality is due to Condition 2.

To bound the second term in (S21), we have

$$E\left\{\bar{\boldsymbol{x}}_{1}^{\omega}\right\} = E\left\{\sum_{m=1}^{M} \pi_{[m]} \frac{1}{n_{[m]1}} \sum_{i \in [m]} Z_{i}\left(\frac{n}{n_{1}} \frac{n_{[m]1}}{n_{[m]}} \boldsymbol{x}_{i}^{\omega}\right)\right\} = \sum_{m=1}^{M} \pi_{[m]} \frac{1}{n_{[m]1}} \sum_{i \in [m]} \left(\frac{n}{n_{1}} \frac{n_{[m]1}^{2}}{n_{[m]}^{2}} \boldsymbol{x}_{i}^{\omega}\right) = \mathbf{0},$$

where the last equality is due to  $\sum_{i \in [m]} \boldsymbol{x}_i^{\omega} = \mathbf{0}$ . Applying Theorem S1 to  $a_i = (n/n_1)(n_{[m]1}/n_{[m]})x_{ij}^{\omega}$ , we have  $\|\bar{\boldsymbol{x}}_1^{\omega}\|_{\infty} = O_p(\sqrt{(\log p)/n})$ . Thus,  $\|(n_1/n)(\bar{\boldsymbol{x}}_1^{\omega})(\bar{\boldsymbol{x}}_1^{\omega})^{\mathrm{T}}\|_{\infty} = o_p(\sqrt{(\log p)/n})$ .

The conclusion follows from (S21) and the above bounds for the two terms in (S21).  $\square$ 

Lemma S9. Suppose that Conditions 1, 2, 4, and 5 hold, then for the event

$$\mathcal{L}_{\boldsymbol{X}\varepsilon}^{\omega} = \left\{ \| \hat{\Sigma}_{\boldsymbol{X}\varepsilon^{\omega}(1)}^{\omega} \|_{\infty} \leqslant \eta \lambda_{1} \right\},\,$$

we have  $P(\mathcal{L}_{X\varepsilon}^{\omega}) \to 1$ .

Proof. Since

$$\hat{\Sigma}_{\boldsymbol{X}\varepsilon^{\omega}(1)}^{\omega} = \frac{1}{n} \sum_{m=1}^{M} \sum_{i \in [m]} Z_{i}(\boldsymbol{x}_{i}^{\omega} - \bar{\boldsymbol{x}}_{1}^{\omega}) \{ \varepsilon_{i}^{\omega}(1) - \bar{\varepsilon}_{1}^{\omega} \}$$

$$= \frac{1}{n} \sum_{m=1}^{M} \sum_{i \in [m]} Z_{i} \boldsymbol{x}_{i}^{\omega} \varepsilon_{i}^{\omega}(1) - \frac{n_{1}}{n} \bar{\boldsymbol{x}}_{1}^{\omega} \bar{\varepsilon}_{1}^{\omega},$$

we have

$$\|\hat{\Sigma}_{\boldsymbol{X}\varepsilon^{\omega}(1)}^{\omega}\|_{\infty} \leqslant \|\frac{1}{n}\sum_{m=1}^{M}\sum_{i\in[m]} Z_{i}\boldsymbol{x}_{i}^{\omega}\varepsilon_{i}^{\omega}(1)\|_{\infty} + \|\frac{n_{1}}{n}\bar{\boldsymbol{x}}_{1}^{\omega}\bar{\varepsilon}_{1}^{\omega}\|_{\infty}.$$
 (S22)

We bound the above two terms separately.

To bound the first term in (S22), we have

$$E\left\{\frac{1}{n}\sum_{m=1}^{M}\sum_{i\in[m]}Z_{i}\boldsymbol{x}_{i}^{\omega}\varepsilon_{i}^{\omega}(1)\right\} = \frac{1}{n}\sum_{m=1}^{M}\sum_{i\in[m]}e_{[m]}\boldsymbol{x}_{i}^{\omega}(1)\varepsilon_{i}^{\omega}(1) = \sum_{m=1}^{M}(\pi_{[m]}-n^{-1})e_{[m]}S_{[m]\boldsymbol{X}^{\omega}(1)\varepsilon^{\omega}(1)}$$
$$= \tilde{\Sigma}_{\boldsymbol{X}\varepsilon^{\omega}(1)}^{\omega}.$$

For any t > 0, by triangle inequality, we have

$$P(\|\frac{1}{n}\sum_{m=1}^{M}\sum_{i\in[m]}Z_{i}\boldsymbol{x}_{i}^{\omega}\varepsilon_{i}^{\omega}(1)\|_{\infty} \geq t)$$

$$=P(\|\frac{1}{n}\sum_{m=1}^{M}\sum_{i\in[m]}Z_{i}\boldsymbol{x}_{i}^{\omega}\varepsilon_{i}^{\omega}(1)-\tilde{\Sigma}_{\boldsymbol{X}\varepsilon^{\omega}(1)}^{\omega}+\tilde{\Sigma}_{\boldsymbol{X}\varepsilon^{\omega}(1)}^{\omega}\|_{\infty} \geq t)$$

$$\leq P(\|\frac{1}{n}\sum_{m=1}^{M}\sum_{i\in[m]}Z_{i}\boldsymbol{x}_{i}^{\omega}\varepsilon_{i}^{\omega}(1)-\tilde{\Sigma}_{\boldsymbol{X}\varepsilon^{\omega}(1)}^{\omega}\|_{\infty} \geq t-\|\tilde{\Sigma}_{\boldsymbol{X}\varepsilon^{\omega}(1)}^{\omega}\|_{\infty})$$

$$\leq P(\|\frac{1}{n}\sum_{m=1}^{M}\sum_{i\in[m]}Z_{i}\boldsymbol{x}_{i}^{\omega}\varepsilon_{i}^{\omega}(1)-\tilde{\Sigma}_{\boldsymbol{X}\varepsilon^{\omega}(1)}^{\omega}\|_{\infty} \geq t-\delta_{n})$$

$$\leq P(\|\frac{1}{n}\sum_{m=1}^{M}\sum_{i\in[m]}Z_{i}\boldsymbol{x}_{i}^{\omega}\varepsilon_{i}^{\omega}(1)-\tilde{\Sigma}_{\boldsymbol{X}\varepsilon^{\omega}(1)}^{\omega}\|_{\infty} \geq t-\delta_{n}).$$

Applying Theorem S1 to  $a_i = (n_{[m]1}/n_{[m]})x_{ij}^{\omega}\varepsilon_i^{\omega}(1)$ , we have

$$P\left(\left|\frac{1}{n}\sum_{m=1}^{M}\sum_{i\in[m]}Z_{i}x_{ij}^{\omega}\varepsilon_{i}^{\omega}(1)-\Sigma_{X_{j}\varepsilon^{\omega}(1)}^{\omega}\right|\geqslant t-\delta_{n}\right)\leqslant 2\exp\left\{-\frac{c^{3}n(t-\delta_{n})^{2}}{8L}\right\},\,$$

where the inequality is due to Condition 2. Let  $t = 4\sqrt{L(\log p)/(c^3n)} + \delta_n$ , we have

$$P(\|\frac{1}{n}\sum_{m=1}^{M}\sum_{i\in[m]}Z_{i}\boldsymbol{x}_{i}^{\omega}\varepsilon_{i}^{\omega}(1)\|_{\infty} \geqslant 4\sqrt{L(\log p)/(c^{3}n)} + \delta_{n}) \leqslant \frac{2}{p} \to 0.$$
 (S23)

To bound the second term in (S22), we have

$$E\left\{\bar{\boldsymbol{x}}_{1}^{\omega}\right\} = E\left\{\sum_{m=1}^{M} \pi_{[m]} \frac{1}{n_{[m]1}} \sum_{i \in [m]} Z_{i}\left(\frac{n}{n_{1}} \frac{n_{[m]1}}{n_{[m]}} \boldsymbol{x}_{i}^{\omega}\right)\right\} = \sum_{m=1}^{M} \pi_{[m]} \frac{1}{n_{[m]1}} \sum_{i \in [m]} \left(\frac{n}{n_{1}} \frac{n_{[m]1}^{2}}{n_{[m]}^{2}} \boldsymbol{x}_{i}^{\omega}\right) = \mathbf{0},$$

where the last equality is due to  $\sum_{i \in [m]} \boldsymbol{x}_i^{\omega} = \mathbf{0}$ . Applying Theorem S1 to  $a_i = (n/n_1)(n_{[m]1}/n_{[m]})x_{ij}^{\omega}$ , we have

$$P(\|\bar{\boldsymbol{x}}_1^{\omega}\|_{\infty} \le C_1 \sqrt{(\log p)/n}) \to 1$$

for some constant  $C_1 > 0$ . Moreover, by Condition 2,

$$|\bar{\varepsilon}_1^{\omega}| \le \frac{1}{n_1} \sum_{i=1}^n |\varepsilon_i^{\omega}(1)| \le \frac{n}{n_1} L^{1/4}.$$

Therefore,

$$P\left(\|\frac{n_1}{n}\bar{\boldsymbol{x}}_1^{\omega}\bar{\varepsilon}_1^{\omega}\|_{\infty} \le L^{1/4}C_1\sqrt{(\log p)/n}\right) \to 1. \tag{S24}$$

Combining (S22), (S23), and (S24), there exists a constant C > 0, such that for  $\eta \lambda_1 \geqslant C\sqrt{(\log p)/n} + \delta_n$ , we have  $P\left(\|\hat{\Sigma}_{\boldsymbol{X}\varepsilon^{\omega}(1)}^{\omega}\|_{\infty} \leqslant \eta \lambda_1\right) \to 1$ .

Now, we can prove Lemma S6.

Proof of Lemma S6. We will only prove the result for z=1, as the proof for z=0 is similar. Define  $\mathbf{h} = \hat{\gamma}_{\text{lasso},1} - \gamma(1)$ . By KKT condition, we have

$$\frac{1}{n_1} \sum_{i:Z_i=1} (\boldsymbol{x}_i^{\omega} - \bar{\boldsymbol{x}}_1^{\omega}) [Y_i^{\omega} - \bar{Y}_1^{\omega} - (\boldsymbol{x}_i^{\omega} - \bar{\boldsymbol{x}}_1^{\omega})^{\mathrm{T}} \hat{\boldsymbol{\gamma}}_{\mathrm{lasso},1}] = \lambda_1 \kappa, \tag{S25}$$

where  $\kappa$  is the sub-gradient of  $\|\gamma\|_1$  taking value at  $\gamma = \hat{\gamma}_{lasso,1}$ , i.e.,

$$\kappa \in \partial \|\boldsymbol{\gamma}\|_1 \bigg|_{\boldsymbol{\gamma} = \hat{\boldsymbol{\gamma}}_{\text{lasso},1}} \quad \text{with} \quad \left\{ \begin{array}{l} \kappa_j = \text{sign}((\hat{\boldsymbol{\gamma}}_{\text{lasso},1})_j) \text{ for } j \text{ such that } (\hat{\boldsymbol{\gamma}}_{\text{lasso},1})_j \neq 0 \\ \\ \kappa_j \in [-1,1], \quad \text{otherwise.} \end{array} \right.$$

Define

$$\varepsilon_i^{\omega}(1) = Y_i^{\omega}(1) - \bar{Y}^{\omega}(1) - (\boldsymbol{x}_i^{\omega} - \bar{\boldsymbol{x}}^{\omega})^{\mathrm{T}} \boldsymbol{\gamma}(1).$$

Then,

$$Y_i^{\omega}(1) - \bar{Y}_1^{\omega} = \{\boldsymbol{x}_i^{\omega} - \bar{\boldsymbol{x}}_1^{\omega}\}^{\mathrm{T}} \boldsymbol{\gamma}(1) + \{\varepsilon_i^{\omega}(1) - \bar{\varepsilon}_1^{\omega}\}.$$

Plugging in to (S25), we have

$$\hat{\Sigma}_{XX}^{\omega} \{ \gamma(1) - \hat{\gamma}_{\text{lasso},1} \} + \hat{\Sigma}_{X\varepsilon^{\omega}(1)}^{\omega} = \lambda_1 \kappa.$$
 (S26)

Multiplying both sides of (S26) by  $-\boldsymbol{h}^{\scriptscriptstyle \mathrm{T}} = \{ \boldsymbol{\gamma}(1) - \hat{\boldsymbol{\gamma}}_{\mathrm{lasso},1} \}^{\scriptscriptstyle \mathrm{T}},$  we have

$$\boldsymbol{h}^{\mathrm{T}} \hat{\Sigma}_{\boldsymbol{X}\boldsymbol{X}}^{\omega} \boldsymbol{h} - \boldsymbol{h}^{\mathrm{T}} \hat{\Sigma}_{\boldsymbol{X}\varepsilon^{\omega}(1)}^{\omega} = \lambda_{1} (-\boldsymbol{h})^{\mathrm{T}} \kappa \leqslant \lambda_{1} (\|\boldsymbol{\gamma}(1)\|_{1} - \|\hat{\boldsymbol{\gamma}}_{\mathrm{lasso},1}\|_{1}),$$

where the last inequality holds because

$$\{ \boldsymbol{\gamma}(1) \}^{\mathrm{T}} \kappa \leqslant \| \boldsymbol{\gamma}(1) \|_1 \| \kappa \|_{\infty} \leqslant \| \boldsymbol{\gamma}(1) \|_1 \text{ and } \hat{\boldsymbol{\gamma}}_{\mathrm{lasso},1}^{\mathrm{T}} \kappa = \| \hat{\boldsymbol{\gamma}}_{\mathrm{lasso},1} \|_1.$$

Rearranging and by Hölder inequality, we have

$$\boldsymbol{h}^{\mathrm{T}} \hat{\Sigma}_{\boldsymbol{X}\boldsymbol{X}}^{\omega} \boldsymbol{h} \leqslant \lambda_{1} \{ \| \boldsymbol{\gamma}(1) \|_{1} - \| \hat{\boldsymbol{\gamma}}_{\mathrm{lasso},1} \|_{1} \} + \| \boldsymbol{h} \|_{1} \cdot \| \hat{\Sigma}_{\boldsymbol{X}\varepsilon^{\omega}(1)}^{\omega} \|_{\infty}.$$
 (S27)

By the definition of h and several applications of the triangle inequality, we have

$$\begin{split} \|\boldsymbol{\gamma}(1)\|_{1} - \|\hat{\boldsymbol{\gamma}}_{\text{lasso},1}\|_{1} &= \|\{\boldsymbol{\gamma}(1)\}_{\mathcal{S}}\|_{1} - \|\{\hat{\boldsymbol{\gamma}}_{\text{lasso},1}\}_{\mathcal{S}}\|_{1} + \|\{\boldsymbol{\gamma}(1)\}_{\mathcal{S}^{c}}\|_{1} - \|\{\hat{\boldsymbol{\gamma}}_{\text{lasso},1}\}_{\mathcal{S}^{c}}\|_{1} \\ &\leq \|\boldsymbol{h}_{\mathcal{S}}\|_{1} + \|\{\boldsymbol{\gamma}(1)\}_{\mathcal{S}^{c}}\|_{1} - \|\boldsymbol{h}_{\mathcal{S}^{c}}\|_{1} - \|\{\boldsymbol{\gamma}(1)\}_{\mathcal{S}^{c}}\|_{1} \\ &= \|\boldsymbol{h}_{\mathcal{S}}\|_{1} - \|\boldsymbol{h}_{\mathcal{S}^{c}}\|_{1} + 2\|\{\boldsymbol{\gamma}(1)\}_{\mathcal{S}^{c}}\|_{1}. \end{split}$$

Therefore, conditional on  $\mathcal{L}_{X\varepsilon}^{\omega}$  with  $P(\mathcal{L}_{X\varepsilon}^{\omega}) \to 1$  (Lemma S9), we have

$$0 \leqslant \boldsymbol{h}^{\mathrm{T}} \hat{\Sigma}_{\boldsymbol{X}\boldsymbol{X}}^{\omega} \boldsymbol{h} \leqslant \lambda_{1} \Big( \|\boldsymbol{h}_{\mathcal{S}}\|_{1} - \|\boldsymbol{h}_{\mathcal{S}^{c}}\|_{1} + 2\|\{\boldsymbol{\gamma}(1)\}_{\mathcal{S}^{c}}\|_{1} + \eta\|\boldsymbol{h}\|_{1} \Big)$$
$$\leqslant \lambda_{1} \Big\{ (\eta - 1)\|\boldsymbol{h}_{\mathcal{S}^{c}}\|_{1} + (1 + \eta)\|\boldsymbol{h}_{\mathcal{S}}\|_{1} + 2\|\{\boldsymbol{\gamma}(1)\}_{\mathcal{S}^{c}}\|_{1} \Big\}.$$

Then,

$$(1-\eta)\|\boldsymbol{h}_{\mathcal{S}^c}\|_1 \leqslant (1+\eta)\|\boldsymbol{h}_{\mathcal{S}}\|_1 + 2\|\{\boldsymbol{\gamma}(1)\}_{\mathcal{S}^c}\|_1 \leqslant (1+\eta)\|\boldsymbol{h}_{\mathcal{S}}\|_1 + 2s\lambda_1.$$
 (S28)

Recall that  $\xi > 1$  and  $0 < \eta < (\xi - 1)/(\xi + 1) < 1$ , thus  $(1 - \eta)\xi - (1 + \eta) > 0$ . To proceed,

consider the following two cases:

(1) If 
$$\|\boldsymbol{h}_{\mathcal{S}}\|_{1} \leq 2s\lambda_{1}/\{(1-\eta)\xi - (1+\eta)\}$$
, then by (S28):

$$\|\boldsymbol{h}\|_{1} = \|\boldsymbol{h}_{\mathcal{S}}\|_{1} + \|\boldsymbol{h}_{\mathcal{S}^{c}}\|_{1}$$

$$\leq \|\boldsymbol{h}_{\mathcal{S}}\|_{1} + \frac{1+\eta}{1-\eta}\|\boldsymbol{h}_{\mathcal{S}}\|_{1} + \frac{2s\lambda_{1}}{1-\eta}$$

$$= \frac{1}{1-\eta} \Big\{ 2\|\boldsymbol{h}_{\mathcal{S}}\|_{1} + 2s\lambda_{1} \Big\}$$

$$\leq \frac{2s\lambda_{1}}{1-\eta} \Big\{ \frac{2}{(1-\eta)\xi - (1+\eta)} + 1 \Big\}.$$

Then,

$$\|\boldsymbol{h}\|_1 = \|\hat{\boldsymbol{\gamma}}_{\text{lasso, 1}} - \boldsymbol{\gamma}(1)\|_1 = O_p(s\lambda_1).$$

(2) If 
$$2s\lambda_1 < \{(1-\eta)\xi - (1+\eta)\}\|\mathbf{h}_{\mathcal{S}}\|_1$$
, then by (S28), we have

$$\|m{h}_{\mathcal{S}^c}\|_1 \leqslant \frac{1+\eta}{1-\eta} \|m{h}_{\mathcal{S}}\|_1 + \frac{(1-\eta)\xi - (1+\eta)}{1-\eta} \|m{h}_{\mathcal{S}}\|_1 = \xi \|m{h}_{\mathcal{S}}\|_1.$$

By Condition 4, we have

$$\|\boldsymbol{h}\|_{1} = \|\boldsymbol{h}_{\mathcal{S}}\|_{1} + \|\boldsymbol{h}_{\mathcal{S}^{c}}\|_{1} \leqslant (1+\xi)\|\boldsymbol{h}_{\mathcal{S}}\|_{1} \leqslant (1+\xi)Cs\|V_{\boldsymbol{X}\boldsymbol{X}}\boldsymbol{h}\|_{\infty}.$$
 (S29)

Taking the  $l_{\infty}$ -norm on both sides of the KKT condition (S26), we have, conditional on the event  $\mathcal{L}_{\mathbf{X}\varepsilon}^{\omega}$ ,

$$\|\hat{\Sigma}_{\boldsymbol{X}\boldsymbol{X}}^{\omega}\boldsymbol{h}\|_{\infty} \leqslant \lambda_{1} + \|\hat{\Sigma}_{\boldsymbol{X}\varepsilon^{\omega}(1)}^{\omega}\|_{\infty} \leqslant (1+\eta)\lambda_{1}.$$
 (S30)

By triangle inequality and Hölder inequality, and conditional on the event  $\mathcal{L}_{X\varepsilon}^{\omega} \cap \mathcal{L}_{XX}^{\omega}$ , we

have

$$s\|V_{\boldsymbol{X}\boldsymbol{X}}\boldsymbol{h}\|_{\infty} \leqslant s\|\hat{\Sigma}_{\boldsymbol{X}\boldsymbol{X}}^{\omega} - V_{\boldsymbol{X}\boldsymbol{X}}\|_{\infty}\|\boldsymbol{h}\|_{1} + s\|\hat{\Sigma}_{\boldsymbol{X}\boldsymbol{X}}^{\omega}\boldsymbol{h}\|_{\infty}$$

$$\leqslant sC\sqrt{(\log p)/n}\|\boldsymbol{h}\|_{1} + s\|\hat{\Sigma}_{\boldsymbol{X}\boldsymbol{X}}^{\omega}\boldsymbol{h}\|_{\infty}$$

$$\leqslant sC\sqrt{(\log p)/n}\|\boldsymbol{h}\|_{1} + s(1+\eta)\lambda_{1}$$

$$= o(1)\|\boldsymbol{h}\|_{1} + s(1+\eta)\lambda_{1},$$

where the third inequality is because of inequality (S30) and the last equality is because of Condition 5. Combining above inequality and (S29), we obtain

$$\|\boldsymbol{h}\|_1 = \|\hat{\boldsymbol{\gamma}}_{lasso,1} - \boldsymbol{\gamma}(1)\|_1 = O_p(s\lambda_1).$$

## B.7 Proof of Lemma S7

Proof. We will only prove that  $\|\hat{\gamma}_{lasso,1}\|_0 \leqslant Cs$  holds in probability for some constant C; the proof for  $\|\hat{\gamma}_{lasso,0}\|_0 \leqslant Cs$  is similar. First, we bound  $\|\hat{\Sigma}_{XX}^{\omega}\{\gamma(1) - \hat{\gamma}_{lasso,1}\}\|_2^2$  from below. Specifically, we consider the jth element of  $\hat{\Sigma}_{XX}^{\omega}\{\gamma(1) - \hat{\gamma}_{lasso,1}\}$ ; that is,  $e_j^{\mathrm{T}}\hat{\Sigma}_{XX}^{\omega}\{\gamma(1) - \hat{\gamma}_{lasso,1}\}$ , where  $e_j$  is a p-dimensional vector with one on its jth entry and zero on other entries. By KKT condition, we have shown that (see (S26))

$$\hat{\Sigma}_{\boldsymbol{X}\boldsymbol{X}}^{\omega} \{ \boldsymbol{\gamma}(1) - \hat{\boldsymbol{\gamma}}_{\text{lasso},1} \} + \hat{\Sigma}_{\boldsymbol{X}\varepsilon^{\omega}(1)}^{\omega} = \lambda_1 \kappa.$$

For any  $j \in \{1, 2, ..., p\}$  such that  $(\hat{\gamma}_{lasso,1})_j \neq 0$ , we have

$$\left| \boldsymbol{e}_{i}^{\mathrm{\scriptscriptstyle T}} \hat{\Sigma}_{\boldsymbol{X}\boldsymbol{X}}^{\omega} \left\{ \boldsymbol{\gamma}(1) - \hat{\boldsymbol{\gamma}}_{\mathrm{lasso},1} \right\} + \boldsymbol{e}_{i}^{\mathrm{\scriptscriptstyle T}} \hat{\Sigma}_{\boldsymbol{X}\varepsilon^{\omega}(1)}^{\omega} \right| = \lambda_{1}.$$

Conditional on  $\mathcal{L}_{\boldsymbol{X}\varepsilon}^{\omega} = \left\{ \|\hat{\Sigma}_{\boldsymbol{X}\varepsilon^{\omega}(1)}^{\omega}\|_{\infty} \leqslant \eta \lambda_{1} \right\}$  with  $P(\mathcal{L}_{\boldsymbol{X}\varepsilon}^{\omega}) \to 1$  (Lemma S9), and by triangle inequality, we have,

$$\left| \boldsymbol{e}_{j}^{\mathrm{T}} \hat{\Sigma}_{\boldsymbol{X}\boldsymbol{X}}^{\omega} \left\{ \boldsymbol{\gamma}(1) - \hat{\boldsymbol{\gamma}}_{\mathrm{lasso},1} \right\} \right| \geqslant \lambda_{1} - \left| \boldsymbol{e}_{j}^{\mathrm{T}} \hat{\Sigma}_{\boldsymbol{X}\varepsilon^{\omega}(1)}^{\omega} \right| \geqslant \lambda_{1} - \|\hat{\Sigma}_{\boldsymbol{X}\varepsilon^{\omega}(1)}^{\omega}\|_{\infty} \geqslant (1 - \eta)\lambda_{1}.$$

Then, summing up the square of the elements of  $\hat{\Sigma}_{XX}^{\omega} \{ \gamma(1) - \hat{\gamma}_{lasso,1} \}$ , we have

$$\|\hat{\Sigma}_{\boldsymbol{X}\boldsymbol{X}}^{\omega} \{\boldsymbol{\gamma}(1) - \hat{\boldsymbol{\gamma}}_{\text{lasso},1}\}\|_{2}^{2} = \sum_{j=1}^{p} \left| \boldsymbol{e}_{j}^{\mathrm{T}} \hat{\Sigma}_{\boldsymbol{X}\boldsymbol{X}}^{\omega} \{\boldsymbol{\gamma}(1) - \hat{\boldsymbol{\gamma}}_{\text{lasso},1}\} \right|^{2}$$

$$\geqslant \sum_{j:(\hat{\boldsymbol{\gamma}}_{\text{lasso},1})_{j} \neq 0} \left| \boldsymbol{e}_{j}^{\mathrm{T}} \hat{\Sigma}_{\boldsymbol{X}\boldsymbol{X}}^{\omega} \{\boldsymbol{\gamma}(1) - \hat{\boldsymbol{\gamma}}_{\text{lasso},1}\} \right|^{2}$$

$$\geqslant (1 - \eta)^{2} \lambda_{1}^{2} \|\hat{\boldsymbol{\gamma}}_{\text{lasso},1}\|_{0}. \tag{S31}$$

Second, we bound  $\|\hat{\Sigma}_{XX}^{\omega}\{\gamma(1) - \hat{\gamma}_{\text{lasso},1}\}\|_2^2$  from above:

$$\|\hat{\Sigma}_{\boldsymbol{X}\boldsymbol{X}}^{\omega} \{\boldsymbol{\gamma}(1) - \hat{\boldsymbol{\gamma}}_{\text{lasso},1} \}\|_{2}^{2} \leqslant \Lambda_{\text{max}} (\hat{\Sigma}_{\boldsymbol{X}\boldsymbol{X}}^{\omega}) \cdot \|(\hat{\Sigma}_{\boldsymbol{X}\boldsymbol{X}}^{\omega})^{1/2} \{\boldsymbol{\gamma}(1) - \hat{\boldsymbol{\gamma}}_{\text{lasso},1} \}\|_{2}^{2}$$

$$= \Lambda_{\text{max}} (\hat{\Sigma}_{\boldsymbol{X}\boldsymbol{X}}^{\omega}) \cdot \{\boldsymbol{\gamma}(1) - \hat{\boldsymbol{\gamma}}_{\text{lasso},1} \}^{\mathrm{T}} \hat{\Sigma}_{\boldsymbol{X}\boldsymbol{X}}^{\omega} \{\boldsymbol{\gamma}(1) - \hat{\boldsymbol{\gamma}}_{\text{lasso},1} \}$$

$$= \Lambda_{\text{max}} (\hat{\Sigma}_{\boldsymbol{X}\boldsymbol{X}}^{\omega}) \cdot \boldsymbol{h}^{\mathrm{T}} \hat{\Sigma}_{\boldsymbol{X}\boldsymbol{X}}^{\omega} \boldsymbol{h}. \tag{S32}$$

We deal with  $\boldsymbol{h}^{\mathrm{T}}\hat{\Sigma}_{\boldsymbol{X}\boldsymbol{X}}^{\omega}\boldsymbol{h}$  and  $\Lambda_{\mathrm{max}}(\hat{\Sigma}_{\boldsymbol{X}\boldsymbol{X}}^{\omega})$  separately. To bound  $\boldsymbol{h}^{\mathrm{T}}\hat{\Sigma}_{\boldsymbol{X}\boldsymbol{X}}^{\omega}\boldsymbol{h}$ , we have shown that (see (S27)),

$$\boldsymbol{h}^{\mathrm{T}} \hat{\Sigma}_{\boldsymbol{X}\boldsymbol{X}}^{\omega} \boldsymbol{h} \leqslant \lambda_{1} \{ \| \boldsymbol{\gamma}(1) \|_{1} - \| \hat{\boldsymbol{\gamma}}_{\mathrm{lasso},1} \|_{1} \} + \| \boldsymbol{h} \|_{1} \| \hat{\Sigma}_{\boldsymbol{X}_{\varepsilon}^{\omega}(1)}^{\omega} \|_{\infty}.$$

Conditional on  $\mathcal{L}_{\boldsymbol{X}\varepsilon}^{\omega} = \left\{ \|\hat{\Sigma}_{\boldsymbol{X}\varepsilon^{\omega}(1)}^{\omega}\|_{\infty} \leqslant \eta \lambda_{1} \right\}$  with  $P(\mathcal{L}_{\boldsymbol{X}\varepsilon}^{\omega}) \to 1$  (Lemma S9), and by triangle inequality, we have

$$\boldsymbol{h}^{\mathrm{T}} \hat{\Sigma}_{\boldsymbol{X}\boldsymbol{X}}^{\omega} \boldsymbol{h} \leqslant \lambda_{1} (1 + \eta) \|\boldsymbol{h}\|_{1}.$$

According to the proof of Lemma S6, with probability tending to one, there exists a constant C, such that

$$\|\boldsymbol{h}\|_1 = \|\boldsymbol{\gamma}(1) - \hat{\boldsymbol{\gamma}}_{\text{lasso},1}\|_1 \leqslant C\lambda_1 s.$$

Therefore, we have

$$\boldsymbol{h}^{\mathrm{T}}\hat{\Sigma}_{\boldsymbol{X}\boldsymbol{X}}^{\omega}\boldsymbol{h} \leqslant C(1+\eta)\lambda_{1}^{2}s.$$
 (S33)

To bound  $\Lambda_{\max}(\hat{\Sigma}_{\boldsymbol{X}\boldsymbol{X}}^{\omega})$ , we expand its expression as follows:

$$\Lambda_{\max}(\hat{\Sigma}_{\boldsymbol{X}\boldsymbol{X}}^{\omega}) = \max_{\boldsymbol{u}:\|\boldsymbol{u}\|_{2}=1} \boldsymbol{u}^{\mathrm{T}} \hat{\Sigma}_{\boldsymbol{X}\boldsymbol{X}}^{\omega} \boldsymbol{u}. \tag{S34}$$

By expanding  $\hat{\Sigma}_{\boldsymbol{X}\boldsymbol{X}}^{\omega}$ , we have

$$egin{aligned} oldsymbol{u}^{ ext{T}} \hat{\Sigma}_{oldsymbol{X}oldsymbol{X}oldsymbol{X}}^{\omega} oldsymbol{u} &\leqslant rac{1}{n} \sum_{m=1}^{M} \sum_{i \in [m]}^{M} Z_{i} oldsymbol{u}^{ ext{T}} (oldsymbol{x}_{i}^{\omega})^{ ext{T}} oldsymbol{u} \ &\leqslant rac{1}{n} \sum_{m=1}^{M} oldsymbol{u}^{ ext{T}} (oldsymbol{x}_{i}^{\omega})^{ ext{T}} oldsymbol{u} \ &\leqslant rac{1}{c^{3}} oldsymbol{u}^{ ext{T}} \left\{ \sum_{m=1}^{M} \pi_{[m]} rac{S_{[m]oldsymbol{X}}^{2}}{e_{[m]}^{2}(1-e_{[m]})} 
ight\} oldsymbol{u} \ &\leqslant rac{1}{c^{3}} oldsymbol{u}^{ ext{T}} \left\{ \sum_{m=1}^{M} \pi_{[m]} S_{[m]oldsymbol{X}}^{2} 
ight\} oldsymbol{u}, \end{aligned}$$

where the last inequality is due to Condition 1. Plugging above inequality into (S34), and by Condition 7, we have

$$\Lambda_{\max}(\hat{\Sigma}_{\boldsymbol{X}\boldsymbol{X}}^{\omega}) \leqslant \frac{1}{c^3} \max_{\boldsymbol{u}: \|\boldsymbol{u}\|_2 = 1} \boldsymbol{u}^{\mathrm{T}} \sum_{m=1}^{M} \pi_{[m]} S_{[m]\boldsymbol{X}}^2 \boldsymbol{u} \leqslant \frac{1}{c^3} \Lambda_{\max}(\Sigma_{\boldsymbol{X}\boldsymbol{X}}) \leqslant \frac{C}{c^3}.$$
 (S35)

Combining (S32), (S33), and (S35), the following inequality holds in probability:

$$\|\hat{\Sigma}_{XX}^{\omega}\{\gamma(1) - \hat{\gamma}_{\text{lasso 1}}\}\|_{2}^{2} \leqslant C^{2}(1+\eta)\lambda_{1}^{2}s/c^{3}.$$
 (S36)

Finally, combining (S31) and (S36), we have, with probability tending to one,

$$\|\hat{\gamma}_{\text{lasso},1}\|_0 \leqslant \frac{C^2(1+\eta)}{c^3(1-\eta)^2}s =: \widetilde{C}s.$$

# C Additional simulation results

## C.1 Comparison of methods

## C.1.1 Lasso, ridge, and elastic net

In this section, we examine the performance of the proposed methods in scenarios with highly correlated covariates and a dense coefficient vector. We set s = 200, p = 400, and n = 300. Using a setting similar to that in Yue et al. (2019), we generate  $\mathbf{x}_i$  as follows:

$$x_{it} = Z_1 + \varepsilon_{it}^x, \quad Z_1 \sim N(0,1), \quad t = 1, 2, 3$$
 $x_{it} = Z_2 + \varepsilon_{it}^x, \quad Z_2 \sim N(0,1), \quad t = 4, 5, 6,$ 
...
 $x_{it} = Z_{66} + \varepsilon_{it}^x, \quad Z_{66} \sim N(0,1), \quad t = 196, 197, 198,$ 
 $x_{it} \stackrel{i.i.d.}{\sim} N(0,1)$ 
 $t = 199, \dots, 400,$ 

where  $\varepsilon_{it}^x \sim N(0,0.1)$ . We generate potential outcomes by  $Y_i(1) = Y_i(0) = B_i/M + \boldsymbol{x}_i^{\mathrm{T}}\boldsymbol{\beta} - 2\boldsymbol{x}_{bc,i}^{\mathrm{T}}\boldsymbol{\beta} + \varepsilon_i$ , where the first s elements of  $\boldsymbol{\beta}$  are generated from U[-0.1,0.1] and the remaining elements are zero. The setups for blocking are similar to those in Section 4.

We also consider ridge (Hoerl & Kennard 1970) and elastic net (Zou & Hastie 2005) methods for estimating  $\gamma(z)$ . Therefore, there are four estimators, denoted as unadj, lasso, ridge, and enet. We employ 10-fold cross-validation to select the tuning parameters.

Tables S3 and S4 display the simulation results. First, in most cases, all methods demonstrate negligible biases and desirable coverage probabilities, except for three instances where the elastic net produces approximately 87% coverage. Second, when compared to the unadjusted estimator, the Lasso exhibits reductions ranging from 3%–28% in standard deviation (SD) and 4%–25% in interval length. Additionally, compared to the Lasso, the elastic net can achieve further reductions of 2%–8% in SD and 8%–27% in interval length while selecting more covariates for the working model. Overall, in this simulation setting, while the proposed Lasso-adjusted ATE estimator may not exhibit a significant efficiency improvement, it continues to deliver reasonable performance. Compared to the Lasso method, the ridge method does not exhibit any advantages, while the elastic net shows the potential for further enhancing precision.

Table S3: Simulation results for highly correlated covariates.

Scenario	Rerand.	Est.	Bias	SD	RMSE	CP	Length	$\hat{s}$
	no	unadj	0.2 (0.3)	10.1 (0.2)	10.1 (0.2)	95.2 (0.7)	40.0 (0.0)	0
	yes	unadj	$0.0\ (0.3)$	$9.1\ (0.2)$	$9.1\ (0.2)$	95.6 (0.6)	36.9 (0.0)	0
	no	lasso	0.2(0.3)	7.7(0.2)	7.7(0.2)	94.6 (0.7)	30.2 (0.0)	82
No	yes	lasso	$-0.1\ (0.2)$	7.3(0.2)	7.3(0.2)	96.3 (0.6)	30.1 (0.0)	82
block	no	ridge	0.2(0.3)	8.3(0.2)	8.3~(0.2)	92.4 (0.8)	28.9(0.0)	400
	yes	ridge	$-0.1\ (0.2)$	7.6(0.2)	7.6(0.2)	94.5 (0.8)	28.8 (0.0)	400
	no	enet	0.2(0.2)	7.2(0.2)	7.2(0.2)	87.8 (1.0)	$22.1\ (0.1)$	322
	yes	enet	-0.2 (0.2)	6.7(0.1)	6.7(0.1)	90.2 (0.9)	$22.0\ (0.1)$	324
	no	unadj	-0.4 (0.3)	10.7 (0.2)	10.7 (0.2)	93.8 (0.8)	39.8 (0.0)	0
	yes	unadj	-0.2(0.3)	10.3 (0.2)	10.3 (0.2)	94.2(0.7)	39.3(0.0)	0
	no	lasso	-0.3(0.3)	$9.1\ (0.2)$	$9.1\ (0.2)$	$93.1\ (0.8)$	33.6(0.1)	65
Large,	yes	lasso	-0.2(0.3)	8.6(0.2)	8.6(0.2)	95.2(0.6)	33.7(0.1)	64
equal	no	ridge	-0.3(0.3)	8.8(0.2)	8.8(0.2)	$90.1\ (0.9)$	29.0(0.0)	400
	yes	ridge	-0.1 (0.3)	8.4(0.2)	8.4(0.2)	90.9(0.9)	28.9(0.0)	400
	no	enet	-0.2(0.2)	8.3(0.2)	8.3 (0.2)	88.4 (1.0)	26.5(0.1)	331
	yes	enet	-0.1 (0.3)	8.0 (0.2)	8.0 (0.2)	89.7 (1.0)	26.5 (0.1)	331
	no	unadj	0.8 (0.3)	10.1 (0.2)	10.1 (0.2)	95.7 (0.6)	40.9 (0.0)	0
	yes	unadj	0.4(0.3)	9.8(0.2)	9.8(0.2)	94.3 (0.7)	$39.0\ (0.0)$	0
	no	lasso	0.1(0.3)	9.8(0.2)	9.8(0.2)	96.2(0.6)	39.4(0.1)	19
Large,	yes	lasso	-0.4(0.3)	9.6(0.2)	9.6(0.2)	95.3(0.7)	39.5(0.1)	21
unequal	no	ridge	0.2(0.3)	9.6(0.2)	9.6(0.2)	95.8 (0.6)	38.2(0.1)	400
	yes	ridge	-0.2(0.3)	9.4(0.2)	9.4(0.2)	94.9(0.7)	38.3(0.1)	400
	no	enet	-0.4(0.3)	9.4(0.2)	9.4(0.2)	94.2(0.7)	$36.1\ (0.1)$	353
	yes	enet	-0.8 (0.3)	9.2 (0.2)	9.2 (0.2)	93.9 (0.8)	36.1 (0.1)	348
	no	unadj	-0.7(0.4)	11.6 (0.3)	11.6 (0.3)	94.5(0.7)	45.1 (0.0)	0
	yes	unadj	0.1(0.3)	$11.0 \ (0.2)$	$11.0 \ (0.2)$	95.7(0.6)	44.6 (0.0)	0
	no	lasso	-0.6 (0.3)	10.0 (0.2)	10.0 (0.2)	94.9(0.7)	38.8 (0.1)	45
Small,	yes	lasso	0.1 (0.3)	9.7(0.2)	9.7 (0.2)	95.6 (0.6)	38.8 (0.1)	45
equal	no	ridge	-0.5 (0.3)	10.0 (0.2)	10.0 (0.2)	91.2 (0.8)	34.4 (0.0)	400
	yes	ridge	$0.1\ (0.3)$	9.5 (0.2)	9.5 (0.2)	92.6 (0.9)	34.5 (0.0)	400
	no	enet	-0.5 (0.3)	9.5(0.2)	9.5 (0.2)	90.6 (0.9)	$32.1\ (0.1)$	278
	yes	enet	0.1 (0.3)	9.2 (0.2)	9.2 (0.2)	91.1 (0.9)	32.2 (0.1)	278
	no	unadj	-0.1 (0.3)	9.4(0.2)	9.4(0.2)	94.6 (0.7)	36.3(0.0)	0
	yes	unadj	0.1(0.3)	9.2(0.2)	9.2(0.2)	94.9(0.7)	35.9(0.0)	0
	no	lasso	0.5(0.3)	8.7(0.2)	8.7(0.2)	94.8(0.7)	33.3(0.1)	24
Small,	yes	lasso	0.5 (0.3)	8.4(0.2)	8.4(0.2)	95.4(0.7)	33.4(0.1)	22
unequal	no	ridge	0.5(0.3)	8.7(0.2)	8.8(0.2)	93.7(0.8)	32.3(0.1)	400
	yes	ridge	0.5 (0.3)	8.5 (0.2)	8.5 (0.2)	94.3 (0.8)	32.4(0.0)	400
	no	enet	0.8(0.3)	8.4 (0.2)	8.5(0.2)	$93.1\ (0.8)$	30.5(0.1)	312
	yes	enet	0.8 (0.3)	8.1 (0.2)	8.2 (0.2)	94.0 (0.8)	30.7 (0.1)	321

Table S4: Simulation results for highly correlated covariates.

Scenario	Rerand.	Est.	Bias	SD	RMSE	CP	Length	$\hat{s}$
	no	unadj	0.4(0.3)	10.4 (0.2)	10.4 (0.2)	94.5 (0.7)	39.6 (0.0)	0
	yes	unadj	-0.1 (0.3)	$10.0\ (0.2)$	$10.0\ (0.2)$	94.6 (0.7)	39.0 (0.0)	0
	no	lasso	0.2(0.3)	9.0~(0.2)	9.0~(0.2)	94.9(0.7)	34.6(0.1)	45
Hybrid,	yes	lasso	-0.2 (0.3)	8.8 (0.2)	8.8 (0.2)	95.7 (0.6)	34.6 (0.1)	45
equal	no	ridge	0.3(0.3)	8.9 (0.2)	8.9 (0.2)	91.7(0.9)	30.5(0.0)	400
	yes	ridge	-0.1 (0.3)	8.6(0.2)	8.6(0.2)	92.7(0.8)	30.5(0.0)	400
	no	enet	0.2(0.3)	8.5 (0.2)	8.5 (0.2)	90.4(0.9)	28.4(0.1)	308
	yes	enet	-0.2 (0.3)	8.2 (0.2)	8.2 (0.2)	91.3 (0.9)	28.4 (0.1)	306
	no	unadj	0.0(0.3)	10.6 (0.2)	10.6 (0.2)	93.6 (0.7)	40.5(0.0)	0
	yes	unadj	0.6 (0.3)	$10.1\ (0.2)$	$10.1\ (0.2)$	94.4 (0.8)	38.8 (0.0)	0
	no	lasso	0.4(0.3)	$10.1\ (0.2)$	$10.1\ (0.2)$	93.5 (0.8)	38.7(0.1)	25
Hybrid,	yes	lasso	1.0 (0.3)	9.6 (0.2)	9.7(0.2)	$95.1\ (0.7)$	38.7(0.1)	25
unequal	no	ridge	0.4(0.3)	10.2 (0.2)	10.2 (0.2)	92.7(0.9)	37.7(0.1)	400
	yes	ridge	1.0 (0.3)	9.7(0.2)	9.8(0.2)	94.8 (0.7)	37.6(0.1)	400
	no	enet	0.7(0.3)	9.9(0.2)	9.9(0.2)	91.4(0.9)	35.6(0.1)	310
	yes	enet	1.3 (0.3)	9.4(0.2)	9.5(0.2)	93.3 (0.8)	35.5(0.1)	317
	no	unadj	-0.3 (0.3)	11.2 (0.2)	11.2 (0.2)	96.1 (0.6)	44.7 (0.1)	0
	yes	unadj	0.2(0.3)	10.8 (0.2)	10.8 (0.2)	93.8(0.7)	$42.0\ (0.1)$	0
	no	lasso	-0.3 (0.3)	10.2 (0.2)	10.2 (0.2)	94.3 (0.8)	39.7(0.1)	28
Triplet,	yes	lasso	0.3(0.3)	10.2 (0.2)	10.2 (0.2)	93.9(0.8)	39.7(0.1)	28
equal	no	$\operatorname{ridge}$	-0.3 (0.3)	9.9(0.2)	9.9(0.2)	91.2(0.9)	35.2(0.1)	400
	yes	$\operatorname{ridge}$	0.2(0.3)	9.7(0.2)	9.7(0.2)	91.8 (0.8)	35.3(0.1)	400
	no	enet	-0.2(0.3)	9.7(0.2)	9.7(0.2)	90.5(0.9)	$33.1\ (0.1)$	298
	yes	enet	0.3(0.3)	9.6 (0.2)	9.6 (0.2)	90.6 (0.9)	32.9(0.2)	296
	no	unadj	-0.0 (0.3)	11.1 (0.3)	11.1 (0.3)	94.8 (0.7)	43.7 (0.1)	0
	yes	unadj	-0.7(0.3)	10.8 (0.3)	10.8 (0.3)	93.5 (0.8)	$42.1\ (0.1)$	0
	no	lasso	1.0 (0.3)	10.6 (0.3)	10.6 (0.3)	94.0 (0.8)	40.3(0.1)	18
Triplet,	yes	lasso	0.2(0.3)	10.4 (0.3)	10.4 (0.3)	94.3 (0.8)	40.3(0.1)	17
unequal	no	ridge	0.6(0.3)	10.5 (0.3)	10.5 (0.3)	93.7(0.8)	39.9(0.1)	400
	yes	ridge	-0.0 (0.3)	10.3 (0.2)	10.3 (0.2)	94.4(0.7)	39.8(0.1)	400
	no	enet	1.3(0.3)	10.2 (0.2)	10.3(0.2)	92.7(0.8)	36.8(0.1)	321
	yes	enet	0.6(0.3)	10.0 (0.2)	10.0 (0.2)	92.9(0.8)	36.7(0.1)	311

#### C.1.2 OLS, Lasso, and Lasso + OLS

In this section, we explore the bias of the Lasso-adjusted ATE estimator in dense scenarios. We set s = 40, 200, 400, p = 400, and n = 300. We generate potential outcomes by  $Y_i(1) = Y_i(0) = B_i/M + \boldsymbol{x}_i^{\mathrm{T}}\boldsymbol{\beta} - 2\boldsymbol{x}_{bc,i}^{\mathrm{T}}\boldsymbol{\beta} + \varepsilon_i$ , where the first s elements of  $\boldsymbol{\beta}$  are generated from U[-0.1, 0.1] and the remaining elements are zero. The other setups are similar to those in Section 4.

Furthermore, we use OLS and Lasso + OLS methods for estimating  $\gamma(z)$ . For OLS, we adjust solely for the first 5 covariates. For Lasso + OLS, we employ Lasso for covariate selection and then refit the model using OLS. This simulation is repeated 20,000 times.

Figure S1 illustrates the bias of all methods in various scenarios. Tables S5 to S10 show the detailed summary statistics. First, the biases of all methods are negligible compared to the standard deviation. In cases where propensity scores are equal across blocks, the biases of all methods are similar. However, when propensity scores differ across blocks, the biases of Lasso and Lasso + OLS are larger than those arising from unpenalized regression. Additionally, these biases tend to increase with the value of sparsity s. Second, the coverage probabilities of all methods are close to the confidence level. Third, Lasso + OLS achieves the best efficiency with reductions of up to 43% in standard deviation and up to 50% in mean confidence interval length compared to the unadjusted estimator.

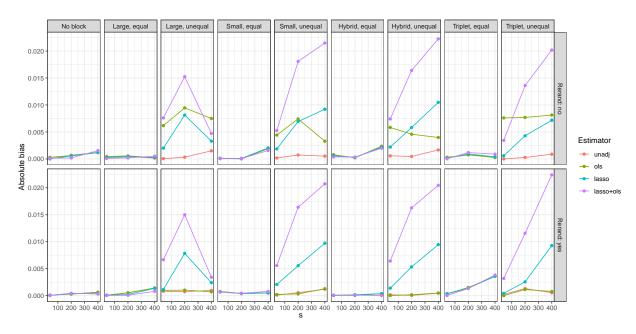


Figure S1: Absolute bias of unadjusted, OLS, Lasso, and Lasso + OLS estimator, when s=40,200,400.

### C.1.3 Choice of tuning parameter

In this section, we examine the performance of the Lasso-adjusted ATE estimator for different choices of the tuning parameter  $\lambda$ . We consider a scenario where s=40 is not very small. We also set p=400 and n=300. We generate potential outcomes by  $Y_i(1) = Y_i(0) = B_i/M + \boldsymbol{x}_i^{\mathrm{T}}\boldsymbol{\beta} - 2\boldsymbol{x}_{bc,i}^{\mathrm{T}}\boldsymbol{\beta} + \varepsilon_i$ , where the first s elements of  $\boldsymbol{\beta}$  are generated from U[-0.1, 0.1] and the remaining elements are zero. The other setups closely resemble those described in Section 4.

For each data set, we utilize 100 values of  $\lambda$  determined by the R function glmnet() as tuning parameters for the Lasso. Additionally, we employ the "1se" criterion in the R function cv.glmnet() to select the optimal tuning parameter for the Lasso. For each  $\lambda$ , we conduct 1000 simulations, perform inference, and calculate the corresponding RMSE, interval length, and coverage probability.

Figure S2 displays the results. The RMSE and coverage probability are not sensitive to the choice of the tuning parameter  $\lambda$  around the value selected by the "1se" criterion, while the interval length is more sensitive to the choice of  $\lambda$ . Using the "1se" criterion to select  $\lambda$  could ensure nominal coverage and reasonable efficiency.

Table S5: Simulation results for OLS, Lasso, and Lasso + OLS, when s = 40.

yes         unadj         -0.010 (0.036)         4.9 (0.0)         4.9 (0.0)         94.7 (0.2)           No         ols         -0.030 (0.035)         4.9 (0.0)         4.9 (0.0)         94.6 (0.2)           No         yes         ols         -0.009 (0.034)         4.9 (0.0)         4.9 (0.0)         94.9 (0.2)           block         no         lasso         0.004 (0.023)         3.3 (0.0)         3.3 (0.0)         94.4 (0.2)           yes         lasso +ols         0.004 (0.022)         3.2 (0.0)         3.2 (0.0)         95.1 (0.1)           no         lasso+ols         0.014 (0.020)         3.0 (0.0)         3.0 (0.0)         90.8 (0.2)           yes         lasso+ols         0.006 (0.021)         2.9 (0.0)         2.9 (0.0)         91.4 (0.2)           no         unadj         -0.036 (0.031)         4.4 (0.0)         4.4 (0.0)         95.0 (0.1)           yes         unadj         0.009 (0.029)         4.1 (0.0)         4.1 (0.0)         94.6 (0.2)           no         ols         -0.044 (0.027)         4.2 (0.0)         4.2 (0.0)         94.8 (0.2)           equal         no         lasso         -0.025 (0.027)         3.8 (0.0)         3.8 (0.0)         94.9 (0.2)           yes	20.0 (0.0) 18.9 (0.0) 19.0 (0.0) 19.0 (0.0) 12.7 (0.0) 12.7 (0.0) 10.1 (0.0) 10.1 (0.0) 17.4 (0.0) 15.9 (0.0) 16.1 (0.0) 14.8 (0.0) 14.8 (0.0) 12.1 (0.0)
$\begin{array}{cccccccccccccccccccccccccccccccccccc$	19.0 (0.0) 19.0 (0.0) 12.7 (0.0) 12.7 (0.0) 10.1 (0.0) 10.1 (0.0) 17.4 (0.0) 15.9 (0.0) 16.1 (0.0) 14.8 (0.0) 14.8 (0.0) 12.1 (0.0)
No yes ols -0.009 (0.034) 4.9 (0.0) 4.9 (0.0) 94.9 (0.2) block no lasso 0.004 (0.023) 3.3 (0.0) 3.3 (0.0) 94.4 (0.2) yes lasso -0.004 (0.022) 3.2 (0.0) 3.2 (0.0) 95.1 (0.1) no lasso+ols 0.014 (0.020) 3.0 (0.0) 3.0 (0.0) 90.8 (0.2) yes lasso+ols 0.006 (0.021) 2.9 (0.0) 2.9 (0.0) 91.4 (0.2) no ols -0.036 (0.031) 4.4 (0.0) 4.4 (0.0) 95.0 (0.1) yes unadj 0.009 (0.029) 4.1 (0.0) 4.1 (0.0) 94.6 (0.2) no ols -0.044 (0.027) 4.2 (0.0) 4.2 (0.0) 94.4 (0.2) large, yes ols 0.007 (0.029) 4.1 (0.0) 4.1 (0.0) 94.8 (0.2) equal no lasso -0.025 (0.027) 3.8 (0.0) 3.8 (0.0) 94.9 (0.2) yes lasso 0.008 (0.024) 3.5 (0.0) 3.5 (0.0) 96.2 (0.1) no lasso+ols -0.010 (0.022) 3.3 (0.0) 3.3 (0.0) 93.6 (0.2)	19.0 (0.0) 12.7 (0.0) 12.7 (0.0) 10.1 (0.0) 10.1 (0.0) 17.4 (0.0) 15.9 (0.0) 16.1 (0.0) 14.8 (0.0) 14.8 (0.0) 12.1 (0.0)
block  no lasso 0.004 (0.023) 3.3 (0.0) 3.3 (0.0) 94.4 (0.2) yes lasso -0.004 (0.022) 3.2 (0.0) 3.2 (0.0) 95.1 (0.1) no lasso+ols 0.014 (0.020) 3.0 (0.0) 3.0 (0.0) 90.8 (0.2) yes lasso+ols 0.006 (0.021) 2.9 (0.0) 2.9 (0.0) 91.4 (0.2)  no unadj -0.036 (0.031) 4.4 (0.0) 4.4 (0.0) 95.0 (0.1) yes unadj 0.009 (0.029) 4.1 (0.0) 4.1 (0.0) 94.6 (0.2) no ols -0.044 (0.027) 4.2 (0.0) 4.2 (0.0) 94.4 (0.2)  Large, yes ols 0.007 (0.029) 4.1 (0.0) 4.1 (0.0) 94.8 (0.2) equal no lasso -0.025 (0.027) 3.8 (0.0) 3.8 (0.0) 94.9 (0.2) yes lasso 0.008 (0.024) 3.5 (0.0) 3.5 (0.0) 96.2 (0.1) no lasso+ols -0.010 (0.022) 3.3 (0.0) 3.3 (0.0) 93.6 (0.2)	12.7 (0.0) 12.7 (0.0) 10.1 (0.0) 10.1 (0.0) 17.4 (0.0) 15.9 (0.0) 16.1 (0.0) 14.8 (0.0) 14.8 (0.0) 12.1 (0.0)
$\begin{array}{c ccccccccccccccccccccccccccccccccccc$	12.7 (0.0) 10.1 (0.0) 10.1 (0.0) 17.4 (0.0) 15.9 (0.0) 16.1 (0.0) 16.1 (0.0) 14.8 (0.0) 14.8 (0.0) 12.1 (0.0)
$\begin{array}{c ccccccccccccccccccccccccccccccccccc$	10.1 (0.0) 10.1 (0.0) 17.4 (0.0) 15.9 (0.0) 16.1 (0.0) 16.1 (0.0) 14.8 (0.0) 14.8 (0.0) 12.1 (0.0)
$\begin{array}{c ccccccccccccccccccccccccccccccccccc$	10.1 (0.0) 17.4 (0.0) 15.9 (0.0) 16.1 (0.0) 16.1 (0.0) 14.8 (0.0) 14.8 (0.0) 12.1 (0.0)
$\begin{array}{c ccccccccccccccccccccccccccccccccccc$	17.4 (0.0) 15.9 (0.0) 16.1 (0.0) 16.1 (0.0) 14.8 (0.0) 14.8 (0.0) 12.1 (0.0)
$\begin{array}{cccccccccccccccccccccccccccccccccccc$	15.9 (0.0) 16.1 (0.0) 16.1 (0.0) 14.8 (0.0) 14.8 (0.0) 12.1 (0.0)
no ols -0.044 (0.027) 4.2 (0.0) 4.2 (0.0) 94.4 (0.2)  Large, yes ols 0.007 (0.029) 4.1 (0.0) 4.1 (0.0) 94.8 (0.2)  equal no lasso -0.025 (0.027) 3.8 (0.0) 3.8 (0.0) 94.9 (0.2)  yes lasso 0.008 (0.024) 3.5 (0.0) 3.5 (0.0) 96.2 (0.1)  no lasso+ols -0.010 (0.022) 3.3 (0.0) 3.3 (0.0) 93.6 (0.2)	16.1 (0.0) 16.1 (0.0) 14.8 (0.0) 14.8 (0.0) 12.1 (0.0)
$\begin{array}{cccccccccccccccccccccccccccccccccccc$	16.1 (0.0) 14.8 (0.0) 14.8 (0.0) 12.1 (0.0)
equal no lasso $-0.025 (0.027) 3.8 (0.0) 3.8 (0.0) 94.9 (0.2)$ yes lasso $0.008 (0.024) 3.5 (0.0) 3.5 (0.0) 96.2 (0.1)$ no lasso+ols $-0.010 (0.022) 3.3 (0.0) 3.3 (0.0) 93.6 (0.2)$	14.8 (0.0) 14.8 (0.0) 12.1 (0.0)
yes lasso $0.008 (0.024)$ $3.5 (0.0)$ $3.5 (0.0)$ $96.2 (0.1)$ no lasso+ols $-0.010 (0.022)$ $3.3 (0.0)$ $3.3 (0.0)$ $93.6 (0.2)$	14.8 (0.0) 12.1 (0.0)
no lasso+ols $-0.010 \ (0.022) \ 3.3 \ (0.0) \ 3.3 \ (0.0) \ 93.6 \ (0.2)$	$12.1\ (0.0)$
	` /
yes lasso+ols $0.003 (0.022) 3.1 (0.0) 3.1 (0.0) 94.5 (0.1)$	10 1 (0 0)
	12.1 (0.0)
	18.5 (0.0)
	17.9(0.0)
	18.4(0.0)
	18.4 (0.0)
	17.7(0.0)
	17.8 (0.0)
	16.2(0.0)
yes lasso+ols $-0.666 (0.032) 4.2 (0.0) 4.3 (0.0) 93.7 (0.2)$	16.2 (0.0)
	18.8 (0.0)
	18.3 (0.0)
	18.4(0.0)
	18.4 (0.0)
	$17.1\ (0.0)$
	$17.1\ (0.0)$
	14.4 (0.0)
yes lasso+ols $0.065 (0.026) 3.7 (0.0) 3.7 (0.0) 94.8 (0.2)$	14.4 (0.0)
	16.0 (0.0)
	15.5 (0.0)
	15.8(0.0)
	15.8 (0.0)
-	14.8 (0.0)
	14.8 (0.0)
	$13.1\ (0.0)$
yes lasso+ols $0.558 (0.025) 3.5 (0.0) 3.5 (0.0) 93.3 (0.2)$	13.1(0.0)

Table S6: Simulation results for OLS, Lasso, and Lasso + OLS, when s=40.

Scenario	Rerand.	Est.	Bias	SD	RMSE	CP	Length
	no	unadj	-0.070 (0.032)	4.7 (0.0)	4.7 (0.0)	94.9 (0.2)	18.3 (0.0)
	yes	$\operatorname{unadj}$	-0.005 (0.031)	4.4(0.0)	4.4(0.0)	$94.6\ (0.2)$	16.9(0.0)
	no	ols	-0.079 (0.032)	4.4(0.0)	4.4 (0.0)	94.6 (0.2)	$17.0\ (0.0)$
Hybrid,	yes	ols	-0.008 (0.032)	4.4(0.0)	4.4(0.0)	94.8 (0.2)	$17.0\ (0.0)$
equal	no	lasso	-0.059 (0.027)	$4.0\ (0.0)$	4.0(0.0)	94.8 (0.1)	15.6(0.0)
	yes	lasso	-0.004 (0.025)	3.8(0.0)	3.8(0.0)	96.0 (0.1)	15.6(0.0)
	no	lasso+ols	-0.038 (0.025)	3.3(0.0)	3.3(0.0)	$93.1\ (0.2)$	$12.0\ (0.0)$
	yes	lasso+ols	-0.009 (0.023)	3.2(0.0)	3.2(0.0)	93.8 (0.2)	12.0 (0.0)
	no	unadj	$0.058 \ (0.033)$	4.6 (0.0)	4.6 (0.0)	94.8 (0.2)	18.0 (0.0)
	yes	unadj	-0.017 (0.031)	4.4(0.0)	4.4(0.0)	94.8(0.1)	17.2 (0.0)
	no	ols	$0.584 \ (0.032)$	4.5(0.0)	4.6(0.0)	94.4(0.2)	17.5 (0.0)
Hybrid,	yes	ols	-0.001 (0.032)	4.4(0.0)	4.4(0.0)	95.2(0.2)	17.5 (0.0)
unequal	no	lasso	$0.220 \ (0.029)$	4.1(0.0)	4.1(0.0)	94.9(0.2)	16.2 (0.0)
	yes	lasso	$0.138 \ (0.029)$	3.9(0.0)	3.9(0.0)	$96.1\ (0.1)$	16.2(0.0)
	no	lasso+ols	$0.741 \ (0.026)$	3.7(0.0)	3.8(0.0)	92.8(0.2)	13.9(0.0)
	yes	lasso+ols	$0.642 \ (0.025)$	3.5(0.0)	3.6(0.0)	94.3 (0.2)	13.9(0.0)
	no	unadj	-0.019 (0.033)	4.4 (0.0)	4.4 (0.0)	94.6 (0.2)	17.3 (0.0)
	yes	unadj	$0.035 \ (0.028)$	4.2(0.0)	4.2(0.0)	93.6(0.2)	15.7(0.0)
	no	ols	$0.031 \ (0.031)$	4.3(0.0)	4.3(0.0)	93.8(0.2)	16.3(0.0)
Triplet,	yes	ols	$0.032 \ (0.030)$	4.2(0.0)	4.2(0.0)	94.7(0.2)	16.3 (0.0)
equal	no	lasso	-0.013 (0.030)	4.2(0.0)	4.2(0.0)	94.2(0.2)	$16.1\ (0.0)$
	yes	lasso	$0.035 \ (0.026)$	3.9(0.0)	3.9(0.0)	95.8(0.1)	$16.1\ (0.0)$
	no	lasso+ols	$0.005 \ (0.028)$	3.9(0.0)	3.9(0.0)	92.5(0.2)	14.2 (0.0)
	yes	lasso+ols	$0.003 \ (0.027)$	3.6(0.0)	3.6(0.0)	94.5 (0.2)	14.2 (0.0)
	no	unadj	0.001 (0.034)	4.8 (0.0)	4.8 (0.0)	94.7 (0.2)	19.0 (0.0)
	yes	unadj	-0.023 (0.032)	4.3(0.0)	4.3(0.0)	92.2(0.2)	15.7(0.0)
	no	ols	$0.761 \ (0.030)$	4.4(0.0)	4.4(0.0)	$94.1\ (0.2)$	16.9(0.0)
Triplet,	yes	ols	-0.000 (0.029)	4.3(0.0)	4.3(0.0)	94.7(0.2)	16.8 (0.0)
unequal	no	lasso	$0.060 \ (0.032)$	4.6(0.0)	4.6(0.0)	94.6 (0.2)	18.0 (0.0)
	yes	lasso	$0.042 \ (0.030)$	4.1(0.0)	4.1(0.0)	96.7(0.1)	18.0 (0.0)
	no	lasso+ols	$0.345 \ (0.033)$	4.6(0.0)	4.6(0.0)	92.5(0.2)	16.6 (0.0)
	yes	lasso+ols	$0.319 \ (0.032)$	4.3(0.0)	4.3(0.0)	94.5 (0.2)	16.6 (0.0)

Table S7: Simulation results for OLS, Lasso, and Lasso + OLS, when s = 200.

Scenario	Rerand.	Est.	Bias	SD	RMSE	СР	Length
	no	unadj	0.069 (0.079)	11.3(0.1)	11.3(0.1)	94.8 (0.2)	44.0(0.0)
	yes	unadj	-0.029 (0.080)	11.2(0.1)	11.2(0.1)	94.7(0.2)	43.7(0.0)
	no	ols	$0.062 \ (0.084)$	11.5 (0.1)	11.5(0.1)	94.4(0.2)	44.1 (0.0)
No	yes	ols	-0.030 (0.083)	11.2(0.1)	11.2(0.1)	94.9(0.2)	44.1 (0.0)
block	no	lasso	$0.056 \ (0.066)$	9.3(0.0)	9.3(0.0)	94.6(0.2)	35.8(0.0)
	yes	lasso	-0.038 (0.064)	9.2(0.0)	9.2(0.0)	94.8 (0.2)	35.8(0.0)
	no	lasso+ols	$0.019 \ (0.058)$	8.6(0.0)	8.6(0.0)	90.3(0.2)	28.8(0.0)
	yes	lasso+ols	-0.044 (0.062)	8.7(0.0)	8.7(0.0)	90.1 (0.2)	28.8(0.0)
	no	unadj	-0.043 (0.078)	11.1 (0.1)	11.1 (0.1)	95.0 (0.2)	43.8 (0.0)
	yes	unadj	$-0.052 \ (0.074)$	$11.1\ (0.1)$	$11.1\ (0.1)$	94.6 (0.2)	$43.1\ (0.0)$
	no	ols	$-0.056 \ (0.082)$	$11.1\ (0.1)$	$11.1\ (0.1)$	94.9(0.2)	43.5 (0.0)
Large,	yes	ols	-0.053 (0.081)	$11.1\ (0.1)$	$11.1\ (0.1)$	94.8 (0.2)	43.5 (0.0)
equal	no	lasso	$-0.042 \ (0.067)$	9.4(0.0)	9.4(0.0)	94.8 (0.2)	$37.0\ (0.0)$
	yes	lasso	$-0.022 \ (0.067)$	9.5 (0.0)	9.5 (0.0)	94.9(0.1)	$37.0\ (0.0)$
	no	lasso+ols	-0.020 (0.063)	8.6 (0.0)	8.6 (0.0)	91.0 (0.2)	29.4(0.0)
	yes	lasso+ols	0.008 (0.062)	8.7 (0.0)	8.7 (0.0)	90.7 (0.2)	29.4 (0.0)
	no	unadj	$0.033\ (0.085)$	12.7(0.1)	12.7(0.1)	94.8 (0.2)	49.7(0.0)
	yes	unadj	$0.074 \ (0.089)$	12.5 (0.1)	12.5 (0.1)	94.5 (0.2)	48.4 (0.0)
	no	ols	$0.947 \ (0.092)$	12.6 (0.1)	12.6 (0.1)	94.5 (0.2)	48.9(0.0)
Large,	yes	ols	$0.103\ (0.096)$	12.5 (0.1)	12.5 (0.1)	94.8 (0.2)	48.9(0.0)
unequal	no	lasso	$-0.814 \ (0.084)$	11.9(0.1)	$12.0\ (0.1)$	94.8 (0.2)	46.8 (0.0)
	yes	lasso	$-0.784 \ (0.085)$	11.8 (0.1)	11.8 (0.1)	95.2 (0.2)	46.8 (0.0)
	no	lasso+ols	$-1.524 \ (0.085)$	11.6 (0.1)	11.7 (0.1)	93.5(0.2)	$43.4\ (0.0)$
	yes	lasso+ols	-1.500 (0.081)	11.4 (0.1)	11.5 (0.1)	94.0 (0.2)	43.4 (0.0)
	no	unadj	$0.009 \ (0.079)$	10.6 (0.1)	10.6 (0.1)	95.0 (0.2)	41.8 (0.0)
	yes	unadj	$0.041 \ (0.079)$	10.7(0.1)	10.7(0.1)	94.8 (0.2)	41.5 (0.0)
~	no	ols	-0.002 (0.080)	10.8 (0.1)	10.8 (0.1)	94.8 (0.2)	41.9 (0.0)
Small,	yes	ols	$0.043 \ (0.077)$	10.7 (0.0)	10.7(0.0)	95.1 (0.1)	41.9(0.0)
equal	no	lasso	0.008 (0.071)	10.3 (0.1)	10.3 (0.1)	95.0 (0.2)	40.5 (0.0)
	yes	lasso	0.038 (0.070)	10.4 (0.0)	10.4 (0.0)	94.9 (0.2)	40.5 (0.0)
	no	lasso+ols	0.006 (0.069)	10.0 (0.0)	10.0 (0.0)	93.5 (0.2)	37.2 (0.0)
	yes	lasso+ols	0.043 (0.074)	10.0 (0.0)	10.0 (0.0)	93.3 (0.2)	37.1 (0.0)
	no	unadj	$0.073 \ (0.067)$	10.2 (0.0)	10.2 (0.0)	94.9 (0.2)	40.0 (0.0)
	yes	unadj	-0.055 (0.070)	10.1 (0.0)	10.1 (0.0)	94.5 (0.2)	38.9 (0.0)
O 11	no	ols	$0.742 \ (0.073)$	10.2 (0.0)	10.2 (0.0)	94.6 (0.2)	39.5 (0.0)
Small,	yes	ols	-0.033 (0.070)	10.1 (0.0)	10.1 (0.0)	94.8 (0.2)	39.4 (0.0)
unequal	no	lasso	0.693 (0.069)	10.0 (0.0)	10.0 (0.0)	94.8 (0.2)	38.7 (0.0)
	yes	lasso	0.555 (0.070)	9.9 (0.0)	9.9(0.0)	95.0 (0.2)	38.7 (0.0)
	no	lasso+ols	1.809 (0.074)	9.9(0.0)	10.1 (0.1)	92.8 (0.2)	36.4 (0.0)
	yes	lasso+ols	$1.640 \ (0.072)$	9.8 (0.1)	9.9 (0.1)	92.8 (0.2)	36.3 (0.0)

Table S8: Simulation results for OLS, Lasso, and Lasso + OLS, when s = 200.

Scenario	Rerand.	Est.	Bias	SD	RMSE	СР	Length
	no	unadj	0.027 (0.068)	10.0 (0.0)	10.0 (0.0)	94.9 (0.1)	39.1 (0.0)
	yes	unadj	-0.007 (0.073)	9.8(0.1)	9.8(0.1)	94.5(0.2)	37.7(0.0)
	no	ols	$0.021 \ (0.071)$	9.8(0.0)	9.8(0.0)	94.7 (0.2)	38.0 (0.0)
Hybrid,	yes	ols	-0.005 (0.067)	9.8(0.0)	9.8(0.0)	94.8(0.2)	$38.0\ (0.0)$
equal	no	lasso	$0.030 \ (0.065)$	9.4(0.0)	9.4(0.0)	94.9(0.2)	36.7(0.0)
	yes	lasso	-0.018 (0.066)	9.3(0.0)	9.3(0.0)	95.0 (0.2)	36.7(0.0)
	no	lasso+ols	$0.035 \ (0.063)$	$9.1\ (0.0)$	$9.1\ (0.0)$	91.9(0.2)	31.8 (0.0)
	yes	lasso+ols	$-0.010 \ (0.065)$	$9.1\ (0.0)$	9.1 (0.0)	91.8 (0.2)	31.7(0.0)
	no	unadj	0.047 (0.077)	10.9 (0.1)	10.9 (0.1)	94.7 (0.2)	42.6 (0.0)
	yes	unadj	$0.005 \ (0.075)$	10.8 (0.1)	10.8 (0.1)	94.6 (0.2)	42.1 (0.0)
	no	ols	0.458 (0.081)	$11.1 \ (0.1)$	11.1 (0.1)	94.5 (0.2)	42.5(0.0)
Hybrid,	yes	ols	$0.016 \ (0.075)$	10.8(0.1)	10.8(0.1)	94.8 (0.2)	42.5 (0.0)
unequal	no	lasso	$0.582 \ (0.069)$	10.2(0.0)	10.2(0.0)	95.2(0.1)	40.9(0.0)
	yes	lasso	$0.533 \ (0.071)$	$10.1\ (0.1)$	$10.1\ (0.1)$	95.6(0.1)	40.9(0.0)
	no	lasso+ols	$1.641 \ (0.071)$	9.9(0.0)	10.0 (0.0)	92.5(0.2)	$37.0\ (0.0)$
	yes	lasso+ols	$1.627 \ (0.069)$	9.8(0.1)	10.0 (0.1)	92.9(0.2)	36.9(0.0)
	no	unadj	-0.077 (0.074)	10.7 (0.1)	10.7 (0.1)	94.6 (0.2)	41.5 (0.0)
	yes	unadj	$0.149 \ (0.072)$	10.6 (0.0)	10.6 (0.0)	94.2 (0.2)	40.3(0.0)
	no	ols	-0.076 (0.077)	10.8 (0.1)	10.8 (0.1)	93.8(0.2)	40.9(0.0)
Triplet,	yes	ols	$0.151 \ (0.074)$	10.6 (0.1)	10.6 (0.1)	94.6 (0.2)	40.8 (0.0)
equal	no	lasso	-0.093 (0.075)	10.5 (0.1)	10.5 (0.1)	94.0 (0.2)	40.3(0.0)
	yes	lasso	$0.138 \ (0.078)$	10.5 (0.1)	10.5 (0.1)	94.4 (0.2)	40.2(0.0)
	no	lasso+ols	-0.118 (0.073)	10.6 (0.1)	10.6 (0.1)	92.0 (0.2)	38.3 (0.0)
	yes	lasso+ols	$0.133 \ (0.075)$	10.6 (0.1)	10.6 (0.1)	92.2(0.2)	38.3(0.0)
	no	unadj	0.027 (0.074)	10.7 (0.1)	10.7 (0.1)	94.7 (0.2)	41.9 (0.0)
	yes	unadj	-0.132 (0.070)	10.2(0.0)	10.2(0.0)	94.1 (0.2)	38.8(0.0)
	no	ols	0.769 (0.071)	10.3(0.0)	10.3(0.0)	94.2(0.2)	39.6(0.0)
Triplet,	yes	ols	-0.114 (0.069)	10.1 (0.1)	10.1 (0.1)	94.6 (0.2)	39.6(0.0)
unequal	no	lasso	$0.429 \ (0.076)$	10.5 (0.1)	10.5 (0.1)	94.3(0.2)	40.9(0.0)
	yes	lasso	$0.256 \ (0.071)$	10.0(0.1)	10.0(0.1)	95.7(0.1)	40.9(0.0)
	no	lasso+ols	$1.360 \ (0.077)$	10.6 (0.1)	10.7(0.1)	92.6 (0.2)	39.2(0.0)
	yes	lasso+ols	1.155 (0.071)	10.2 (0.1)	10.3 (0.1)	93.7 (0.2)	39.2 (0.0)

Table S9: Simulation results for OLS, Lasso, and Lasso + OLS, when s = 400.

Scenario	Rerand.	Est.	Bias	SD	RMSE	СР	Length
	no	unadj	-0.123 (0.113)	16.2 (0.1)	16.2 (0.1)	95.2 (0.1)	63.6 (0.0)
	yes	unadj	$0.062 \ (0.117)$	16.3(0.1)	16.3(0.1)	94.6 (0.2)	63.3(0.0)
	no	ols	-0.118 (0.111)	16.5(0.1)	16.5(0.1)	95.0(0.2)	63.9(0.0)
No	yes	ols	$0.063 \ (0.116)$	16.4(0.1)	16.4(0.1)	94.8 (0.2)	63.9(0.0)
block	no	lasso	-0.118 (0.096)	14.6 (0.1)	14.6 (0.1)	95.4(0.1)	57.6(0.0)
	yes	lasso	$0.040 \ (0.107)$	14.7(0.1)	14.7(0.1)	95.0(0.1)	57.6(0.0)
	no	lasso+ols	-0.155 (0.100)	14.2 (0.1)	14.2 (0.1)	91.4(0.2)	49.0(0.0)
	yes	lasso+ols	$0.030 \ (0.097)$	14.3(0.1)	14.3 (0.1)	91.3(0.2)	$49.0\ (0.0)$
	no	unadj	-0.016 (0.094)	13.5 (0.1)	13.5 (0.1)	94.8 (0.2)	52.8 (0.0)
	yes	unadj	$0.140 \ (0.094)$	13.3 (0.1)	13.3 (0.1)	94.8 (0.2)	51.8 (0.0)
	no	ols	-0.026 (0.100)	13.5 (0.1)	13.5 (0.1)	94.6 (0.2)	52.3(0.0)
Large,	yes	ols	$0.142 \ (0.093)$	13.3(0.1)	13.3(0.1)	95.0 (0.1)	52.3(0.0)
equal	no	lasso	-0.029 (0.093)	13.0 (0.1)	13.0 (0.1)	94.9(0.2)	50.8 (0.0)
	yes	lasso	$0.135 \ (0.085)$	12.8 (0.1)	12.8 (0.1)	95.0 (0.2)	50.8(0.0)
	no	lasso+ols	$-0.051 \ (0.093)$	12.8 (0.1)	12.8 (0.1)	92.3(0.2)	45.5(0.0)
	yes	lasso+ols	$0.080 \ (0.088)$	12.6 (0.1)	12.6 (0.1)	92.6 (0.2)	45.5 (0.0)
	no	unadj	-0.150 (0.111)	15.5(0.1)	15.5 (0.1)	94.9(0.2)	61.0 (0.0)
	yes	unadj	-0.097 (0.108)	15.5 (0.1)	15.5 (0.1)	94.3 (0.2)	59.6(0.0)
	no	ols	$0.750 \ (0.114)$	15.5 (0.1)	15.5 (0.1)	94.6 (0.2)	60.3(0.0)
Large,	yes	ols	-0.071 (0.115)	15.5 (0.1)	15.5 (0.1)	94.6 (0.2)	60.3(0.0)
unequal	no	lasso	-0.330 (0.108)	15.1 (0.1)	15.1 (0.1)	94.9(0.2)	59.2(0.0)
	yes	lasso	-0.241 (0.106)	15.0 (0.1)	15.0 (0.1)	94.9(0.2)	59.2(0.0)
	no	lasso+ols	-0.472 (0.108)	14.9(0.1)	14.9(0.1)	94.0 (0.2)	56.7(0.0)
	yes	lasso+ols	-0.341 (0.103)	14.9 (0.1)	14.9 (0.1)	94.0 (0.2)	56.7 (0.0)
	no	unadj	-0.204 (0.112)	15.8 (0.1)	15.8 (0.1)	95.0 (0.1)	62.7 (0.0)
	yes	unadj	$0.048 \; (0.118)$	15.9(0.1)	15.9(0.1)	94.7 (0.2)	61.9(0.0)
	no	ols	-0.190 (0.110)	15.9(0.1)	15.9(0.1)	94.8 (0.2)	62.5 (0.0)
Small,	yes	ols	$0.049 \ (0.117)$	15.9(0.1)	15.9(0.1)	94.9(0.2)	62.5 (0.0)
equal	no	lasso	-0.203 (0.110)	14.9(0.1)	14.9(0.1)	94.9(0.2)	58.8 (0.0)
	yes	lasso	$0.050 \ (0.102)$	$15.1\ (0.1)$	$15.1\ (0.1)$	$95.0\ (0.2)$	58.8 (0.0)
	no	lasso+ols	-0.157 (0.104)	14.6 (0.1)	14.6 (0.1)	91.5(0.2)	50.7(0.0)
	yes	lasso+ols	0.079 (0.110)	14.6 (0.1)	14.6 (0.1)	91.5 (0.2)	50.8 (0.0)
	no	unadj	0.052 (0.114)	16.3 (0.1)	16.3 (0.1)	94.9 (0.2)	64.0 (0.0)
	yes	unadj	$0.118 \ (0.116)$	16.4(0.1)	16.4(0.1)	94.2 (0.2)	63.2(0.0)
	no	ols	0.329 (0.118)	16.5(0.1)	16.5(0.1)	94.8(0.2)	$64.0\ (0.0)$
Small,	yes	ols	$0.128 \ (0.118)$	16.4(0.1)	16.4(0.1)	94.5 (0.2)	64.0 (0.0)
unequal	no	lasso	$0.922 \ (0.110)$	15.4(0.1)	15.5(0.1)	95.0(0.2)	60.4(0.0)
	yes	lasso	0.972(0.109)	15.6(0.1)	15.6(0.1)	94.3 (0.2)	60.4(0.0)
	no	lasso+ols	2.149 (0.104)	15.2(0.1)	15.3(0.1)	92.3(0.2)	55.1 (0.0)
	yes	lasso+ols	2.072(0.111)	$15.4\ (0.1)$	$15.5\ (0.1)$	$92.0\ (0.2)$	$55.1\ (0.0)$

Table S10: Simulation results for OLS, Lasso, and Lasso + OLS, when s=400.

Scenario	Rerand.	Est.	Bias	SD	RMSE	CP	Length
	no	unadj	-0.210 (0.097)	14.0 (0.1)	14.0 (0.1)	94.7 (0.2)	54.9 (0.0)
	yes	unadj	-0.036 (0.096)	$14.1\ (0.1)$	$14.1\ (0.1)$	94.5(0.2)	54.1 (0.0)
	no	ols	-0.236 (0.100)	14.1 (0.1)	14.1 (0.1)	94.4(0.2)	54.6(0.0)
Hybrid,	yes	ols	-0.035 (0.098)	14.1 (0.1)	14.1 (0.1)	94.7(0.2)	54.6 (0.0)
equal	no	lasso	-0.218 (0.102)	13.7(0.1)	13.7(0.1)	94.7(0.2)	53.3(0.0)
	yes	lasso	-0.036 (0.101)	13.7(0.1)	13.7(0.1)	94.8 (0.2)	53.3(0.0)
	no	lasso+ols	-0.199 (0.098)	13.6 (0.1)	13.6 (0.1)	92.6(0.2)	$49.0\ (0.0)$
	yes	lasso+ols	-0.003 (0.093)	13.5 (0.1)	13.5 (0.1)	92.7(0.2)	$49.0\ (0.0)$
	no	unadj	0.167 (0.119)	17.3 (0.1)	17.3 (0.1)	94.9 (0.2)	67.5 (0.0)
	yes	unadj	0.046(0.117)	16.9(0.1)	16.9(0.1)	94.5 (0.2)	65.6(0.0)
	no	ols	$0.398 \ (0.128)$	17.2(0.1)	17.2(0.1)	94.6 (0.2)	66.4(0.0)
Hybrid,	yes	ols	0.049 (0.121)	16.9(0.1)	16.9(0.1)	94.7(0.1)	66.3(0.0)
unequal	no	lasso	1.049 (0.120)	16.6 (0.1)	16.6 (0.1)	94.2(0.2)	63.9(0.0)
	yes	lasso	$0.946 \ (0.112)$	16.3(0.1)	16.3(0.1)	94.5(0.2)	63.8(0.0)
	no	lasso+ols	2.225 (0.118)	16.5 (0.1)	16.7(0.1)	91.0 (0.2)	57.8(0.1)
	yes	lasso+ols	2.045 (0.115)	16.2(0.1)	16.3(0.1)	91.3(0.2)	57.8(0.1)
	no	unadj	-0.040 (0.104)	15.4 (0.1)	15.4 (0.1)	94.8 (0.2)	59.9 (0.0)
	yes	unadj	-0.359 (0.100)	15.1 (0.1)	15.1 (0.1)	$94.1\ (0.2)$	57.6 (0.0)
	no	ols	$0.026 \ (0.110)$	15.5(0.1)	15.5(0.1)	94.0 (0.2)	58.5 (0.0)
Triplet,	yes	ols	-0.359 (0.111)	$15.1\ (0.1)$	15.1 (0.1)	94.6 (0.2)	58.5 (0.0)
equal	no	lasso	-0.038 (0.111)	15.3(0.1)	15.3(0.1)	94.3 (0.2)	58.7 (0.0)
	yes	lasso	$-0.358 \ (0.097)$	15.0 (0.1)	15.0 (0.1)	94.7(0.2)	58.7 (0.0)
	no	lasso+ols	-0.088 (0.115)	15.5 (0.1)	15.5 (0.1)	$93.0\ (0.2)$	$57.1\ (0.0)$
	yes	lasso+ols	-0.383 (0.110)	15.2(0.1)	15.2 (0.1)	93.2 (0.2)	$57.1\ (0.0)$
	no	unadj	-0.088 (0.118)	16.6 (0.1)	16.6 (0.1)	94.5 (0.2)	64.9 (0.0)
	yes	unadj	0.054 (0.119)	16.6(0.1)	16.6(0.1)	94.0(0.2)	63.5(0.0)
	no	ols	$0.814 \ (0.118)$	16.8(0.1)	16.8(0.1)	94.2(0.2)	64.3(0.0)
Triplet,	yes	ols	$0.078 \ (0.122)$	16.6 (0.1)	16.6 (0.1)	94.3 (0.2)	64.3 (0.0)
unequal	no	lasso	$0.718 \ (0.112)$	16.3(0.1)	16.3(0.1)	93.9(0.2)	62.2(0.0)
	yes	lasso	0.927 (0.112)	16.2(0.1)	16.3(0.1)	94.0 (0.2)	$62.1\ (0.0)$
	no	lasso+ols	$2.018 \ (0.117)$	16.3(0.1)	16.4(0.1)	91.6 (0.2)	58.6(0.1)
	yes	lasso+ols	$2.238 \ (0.116)$	16.3(0.1)	16.5 (0.1)	91.3(0.2)	58.7(0.1)

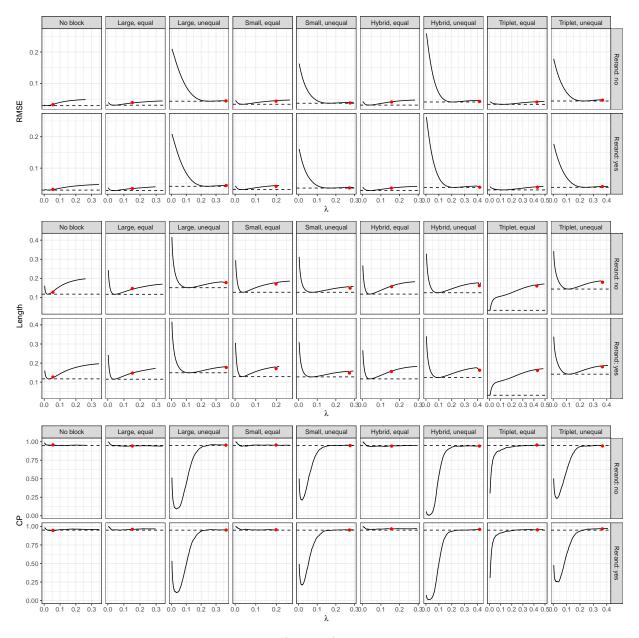


Figure S2: Root Mean Squared Error (RMSE) of the Lasso-adjusted ATE estimator for various  $\lambda$  values. The red point denotes the  $\lambda$  chosen by the "1se" criterion.

### C.1.4 Lasso with forced adjustment for covariates in K

In this section, we consider the same settings as those in Section 4, while examining another approach to improve the finite sample performance of Lasso. Specifically, we force Lasso to adjust all covariates in  $\mathcal{K}$  by setting their corresponding  $l_1$  penalties as 0. Table S11 shows the results. The Lasso with forced adjustment does reduce 3%-10% RMSE compared to the Lasso alone. However, it is not as efficient as the Lasso with rerandomization in the design stage, which reduces 9%-33% RMSE compared to the Lasso alone.

Table S11: Simulation results for forcing Lasso to adjust all covariates in K by setting their corresponding  $l_1$  penalties as 0.

Scenario	Rerand.	Est.	Bias	SD	RMSE	CP	Length
	no	lasso	0.1(0.4)	11.5 (0.2)	11.5 (0.2)	99.8 (0.1)	65.9 (0.1)
No	yes	lasso	-0.1 (0.3)	10.4 (0.2)	10.4 (0.2)	99.6 (0.2)	66.0 (0.1)
block	no	lasso (force)	0.2(0.3)	11.0 (0.2)	11.0 (0.2)	99.5 (0.2)	64.3(0.1)
	yes	lasso (force)	-0.2(0.3)	11.1 (0.3)	11.1 (0.3)	99.4 (0.2)	64.4 (0.1)
	no	lasso	0.7(0.5)	16.4 (0.4)	16.5 (0.4)	98.2 (0.4)	81.6 (0.1)
Large,	yes	lasso	0.5 (0.5)	14.4 (0.3)	14.4 (0.3)	99.9(0.1)	81.7 (0.1)
equal	no	lasso (force)	0.5 (0.5)	15.5 (0.3)	15.5 (0.3)	99.0 (0.3)	$79.1\ (0.1)$
	yes	lasso (force)	0.6 (0.5)	15.2 (0.3)	15.2 (0.3)	99.5 (0.2)	79.2 (0.1)
	no	lasso	1.3(0.8)	25.1 (0.6)	25.1 (0.6)	$97.1\ (0.5)$	115.2 (0.3)
Large,	yes	lasso	$0.1\ (0.6)$	20.1 (0.5)	$20.1\ (0.5)$	99.4(0.2)	114.8 (0.2)
unequal	no	lasso (force)	0.9(0.7)	$23.1\ (0.5)$	$23.1\ (0.5)$	98.1 (0.4)	109.9(0.2)
	yes	lasso (force)	0.1(0.7)	22.9(0.5)	22.9(0.5)	97.7(0.5)	109.4 (0.2)
	no	lasso	0.2(0.4)	14.4 (0.3)	14.4 (0.3)	98.8 (0.3)	73.0 (0.1)
Small,	yes	lasso	0.5(0.4)	11.4 (0.2)	11.4(0.2)	100.0 (0.0)	73.2(0.1)
equal	no	lasso (force)	0.1 (0.4)	14.0 (0.3)	14.0 (0.3)	98.9(0.3)	72.0(0.1)
	yes	lasso (force)	0.4(0.4)	13.6 (0.3)	13.6 (0.3)	99.1 (0.3)	$72.1\ (0.1)$
	no	lasso	0.9 (0.5)	15.1 (0.3)	15.1 (0.3)	97.2 (0.5)	66.7 (0.1)
Small,	yes	lasso	0.8(0.4)	11.8 (0.3)	11.8 (0.3)	99.3 (0.3)	66.8(0.1)
unequal	no	lasso (force)	0.7(0.4)	13.9(0.3)	13.9(0.3)	97.3(0.5)	63.2(0.1)
	yes	lasso (force)	0.4(0.5)	13.7(0.3)	13.7(0.3)	96.9(0.6)	63.2(0.1)
	no	lasso	0.3 (0.4)	13.5 (0.3)	13.5 (0.3)	99.7 (0.2)	81.9 (0.1)
Hybrid,	yes	lasso	0.2(0.3)	11.4 (0.2)	11.4 (0.2)	100.0 (0.0)	81.7(0.1)
equal	no	lasso (force)	0.1 (0.4)	12.8 (0.3)	12.8 (0.3)	99.9(0.1)	81.3(0.1)
	yes	lasso (force)	0.2(0.4)	12.8 (0.3)	12.8 (0.3)	99.7(0.2)	81.2 (0.1)
	no	lasso	2.6(0.5)	16.9 (0.4)	17.1 (0.4)	97.0 (0.5)	79.4 (0.1)
Hybrid,	yes	lasso	1.1 (0.4)	13.3 (0.3)	13.4(0.3)	99.5(0.2)	79.4(0.1)
unequal	no	lasso (force)	2.7(0.5)	15.9(0.4)	16.2(0.3)	98.3 (0.4)	77.6(0.2)
	yes	lasso (force)	0.8 (0.5)	15.4 (0.4)	15.4 (0.4)	98.4 (0.4)	77.6 (0.1)
	no	lasso	0.9 (0.4)	13.3 (0.4)	13.3 (0.4)	97.7 (0.5)	59.8 (0.2)
Triplet,	yes	lasso	0.4(0.3)	9.6(0.3)	9.6(0.3)	99.9(0.1)	59.7(0.2)
equal	no	lasso (force)	1.1 (0.4)	13.0 (0.3)	13.0 (0.3)	97.0 (0.5)	56.0 (0.2)
	yes	lasso (force)	0.5(0.4)	12.5 (0.3)	12.5 (0.3)	97.6 (0.5)	55.7 (0.2)
	no	lasso	1.7 (0.5)	16.5 (0.3)	16.5 (0.3)	96.0 (0.6)	66.8 (0.2)
Triplet,	yes	lasso	1.2(0.4)	11.1 (0.3)	11.1 (0.3)	99.7(0.2)	67.3(0.2)
unequal	no	lasso (force)	1.4(0.5)	14.8 (0.3)	14.9(0.3)	95.6 (0.7)	60.8(0.2)
	yes	lasso (force)	0.4 (0.5)	14.9 (0.3)	14.9 (0.3)	95.3 (0.6)	60.9 (0.2)

## C.2 Performance under various setups

## C.2.1 Block-specific coefficients

In this section, we consider block-specific coefficients for the relationship between potential outcomes and covariates in the data-generating process. Specifically, the potential outcomes are generated by the following equation:  $Y_i(z) = (B_i/M)^{2z+1} + \boldsymbol{x}_i^{\scriptscriptstyle T}\boldsymbol{\beta}_{[m]}(z) - 2\boldsymbol{x}_{bc,i}^{\scriptscriptstyle T}\boldsymbol{\beta}_{[m]}(z) + \varepsilon_i(z), i = 1, ..., n, z = 0, 1, i \in [m]$ . Here, the first s elements of  $\boldsymbol{\beta}_{[m]}(z)$  are generated from U(0,1) and the remaining elements are zero. We set n=300. The remaining configurations are the same as those detailed in Section 4. Table S12 shows the simulation results. All methods yield consistent and rational results, supporting the same conclusion presented in the main text.

#### C.2.2 Constant treatment effect

In this section, we investigate the finite sample performance of the proposed variance estimator. Our theoretical analysis indicates that the proposed variance estimator is generally conservative. It is consistent when the treatment effects within each coarse block remain constant, and the average treatment effects across fine blocks also remain constant. These conditions are satisfied when  $Y_i(0) = Y_i(1)$  for all i. Therefore, we set  $Y_i(0) = Y_i(1)$  for all i, while maintaining the other settings consistent with those in Section 4. Table S13 displays the results. The empirical coverage probabilities of all methods closely align with the nominal level of 95%. In some instances, when rerandomization is employed, the coverage may slightly exceed 95%, reaching around 97%.

### C.2.3 Larger sample size

In this section, we consider a larger sample size n = 600, while keeping the other settings same as those in Section 4. Figure S3 and Table S14 show the simulation results for n = 600.

Table S12: Simulation results for block-specific coefficients.

Scenario	Rerand.	Est.	Bias	SD	RMSE	CP	Length
	no	unadj	-0.5 (1.0)	31.6 (0.8)	31.6 (0.8)	96.6 (0.6)	135.6 (0.1)
No	yes	unadj	-0.1 (0.5)	16.8(0.4)	16.8 (0.4)	98.4 (0.4)	82.9(0.1)
block	no	lasso	0.2(0.4)	12.5 (0.3)	12.5 (0.3)	99.6(0.2)	73.7(0.1)
	yes	lasso	-0.4(0.3)	11.1 (0.3)	11.2 (0.3)	99.9(0.1)	74.0 (0.1)
	no	unadj	-1.4 (0.8)	27.9 (0.6)	27.9 (0.6)	96.0 (0.6)	118.1 (0.1)
Large,	yes	unadj	0.7 (0.7)	20.7(0.5)	20.7(0.5)	97.5 (0.5)	$89.1\ (0.1)$
equal	no	lasso	-1.3 (0.4)	11.9(0.3)	$12.0\ (0.3)$	99.0 (0.3)	62.6 (0.1)
	yes	lasso	0.0 (0.3)	10.5 (0.2)	10.5 (0.2)	99.8 (0.1)	62.5 (0.1)
	no	unadj	1.0(1.2)	41.7 (1.0)	41.7(1.0)	$97.1\ (0.5)$	186.8 (0.4)
Large,	yes	unadj	-0.9(1.0)	31.6 (0.6)	31.6 (0.6)	96.5(0.6)	134.7 (0.3)
unequal	no	lasso	2.1 (0.8)	25.5(0.6)	25.6(0.6)	97.6(0.5)	$123.4\ (0.3)$
	yes	lasso	-0.0 (0.7)	22.2(0.5)	22.2 (0.5)	99.9 (0.1)	123.5 (0.3)
	no	unadj	1.0 (1.1)	34.9 (0.8)	34.9 (0.8)	95.5 (0.6)	142.7 (0.1)
Small,	yes	unadj	0.1(0.7)	21.2(0.5)	21.2(0.5)	96.9(0.5)	92.6(0.1)
equal	no	lasso	0.8(0.5)	16.5(0.4)	16.6(0.4)	98.5(0.4)	77.8(0.1)
	yes	lasso	0.0(0.4)	14.0 (0.3)	14.0 (0.3)	99.4(0.2)	77.7(0.1)
	no	unadj	-1.2 (1.2)	36.6 (0.8)	36.6 (0.8)	94.6 (0.7)	149.0 (0.2)
Small,	yes	unadj	0.6 (0.8)	24.3(0.6)	24.3(0.6)	94.7(0.7)	100.0 (0.2)
unequal	no	lasso	1.3 (0.6)	18.9(0.4)	19.0 (0.4)	96.9(0.5)	84.2(0.1)
	yes	lasso	1.3 (0.5)	15.0 (0.4)	15.0 (0.4)	99.4(0.2)	84.2 (0.2)
	no	unadj	0.7 (1.2)	38.2 (0.8)	38.2 (0.8)	97.1 (0.5)	162.3 (0.1)
Hybrid,	yes	unadj	-0.7 (0.8)	23.7(0.5)	23.7(0.5)	97.3(0.5)	104.8 (0.1)
equal	no	lasso	0.2 (0.5)	16.2 (0.3)	16.2 (0.3)	98.7 (0.4)	83.5 (0.1)
	yes	lasso	-0.1 (0.4)	14.1 (0.3)	14.1 (0.3)	99.2(0.3)	83.4(0.1)
	no	unadj	1.4 (1.3)	40.2 (0.9)	40.3 (0.9)	95.9 (0.6)	166.0 (0.2)
Hybrid,	yes	unadj	1.6 (0.8)	27.7(0.6)	27.7(0.6)	95.5(0.7)	114.3 (0.2)
unequal	no	lasso	2.7(0.7)	20.3(0.4)	20.5(0.4)	97.8(0.4)	93.4(0.2)
	yes	lasso	2.2 (0.5)	$17.1\ (0.4)$	17.2 (0.4)	99.4 (0.3)	93.4(0.2)
	no	unadj	-1.6 (1.3)	41.2 (0.9)	41.2 (0.9)	94.2 (0.7)	158.2 (0.3)
Triplet,	yes	unadj	-0.1 (0.8)	25.8(0.6)	25.8(0.6)	$94.1\ (0.8)$	$102.1\ (0.4)$
equal	no	lasso	-1.0 (0.6)	20.1 (0.5)	20.1(0.5)	94.7(0.7)	80.0 (0.2)
	yes	lasso	0.1 (0.5)	15.0 (0.4)	15.0 (0.4)	98.9(0.3)	79.9(0.2)
	no	unadj	0.7 (1.2)	37.3 (0.8)	37.2 (0.8)	94.4 (0.7)	147.2 (0.3)
Triplet,	yes	unadj	1.0(0.7)	22.2(0.5)	22.2(0.5)	93.7(0.7)	87.8 (0.5)
unequal	no	lasso	1.7(0.7)	23.8(0.6)	23.9(0.6)	95.7(0.7)	96.2(0.3)
	yes	lasso	1.4 (0.5)	16.5 (0.4)	16.5 (0.4)	99.5 (0.2)	96.3 (0.3)

Table S13: Simulation results in scenarios where  $Y_i(1) = Y_i(0)$  for all i.

Scenario	Rerand.	Est.	Bias	SD	RMSE	CP	Length
	no	unadj	-0.1 (1.2)	38.8 (0.9)	38.7 (0.9)	94.7 (0.7)	149.6 (0.0)
No	yes	unadj	-0.4(0.7)	22.7(0.5)	22.7(0.5)	$94.1\ (0.8)$	$85.1\ (0.0)$
block	no	lasso	0.5(0.6)	17.9(0.4)	17.9(0.4)	94.3(0.8)	69.6(0.0)
	yes	lasso	-0.2(0.5)	16.8 (0.4)	16.8 (0.4)	97.2(0.5)	69.7(0.0)
	no	unadj	-0.7 (1.0)	32.2 (0.7)	32.2 (0.7)	95.1 (0.7)	129.4 (0.0)
Large,	yes	unadj	0.9(0.7)	22.6(0.5)	22.6(0.5)	94.6(0.7)	85.7(0.0)
equal	no	lasso	-0.1 (0.5)	16.3(0.4)	16.3(0.4)	94.3(0.7)	$62.1\ (0.0)$
	yes	lasso	0.8(0.5)	15.1 (0.3)	$15.1 \ (0.3)$	95.7 (0.7)	62.1 (0.0)
	no	unadj	-0.6 (1.0)	34.7 (0.8)	34.7 (0.8)	94.0 (0.8)	135.2 (0.2)
Large,	yes	unadj	-0.6(1.0)	31.6(0.7)	31.6(0.7)	94.2(0.8)	119.7(0.1)
unequal	no	lasso	0.1(0.6)	$19.0\ (0.4)$	$19.0\ (0.4)$	94.4 (0.8)	74.1 (0.2)
	yes	lasso	-0.3 (0.5)	16.9(0.3)	16.9(0.3)	97.3(0.5)	74.6 (0.2)
	no	unadj	0.3 (1.3)	41.3 (0.9)	41.3 (0.9)	95.2 (0.7)	163.4 (0.1)
Small,	yes	unadj	-0.1(0.9)	27.0(0.6)	27.0(0.6)	94.6(0.7)	104.5(0.1)
equal	no	lasso	-0.4(0.5)	16.7(0.4)	16.7(0.4)	95.5(0.7)	67.9(0.1)
	yes	lasso	-0.5(0.5)	16.1 (0.4)	$16.1\ (0.4)$	95.9(0.6)	67.8(0.1)
	no	unadj	-0.5 (1.3)	40.6 (0.9)	40.6 (0.9)	96.2 (0.6)	165.1 (0.2)
Small,	yes	unadj	0.5(0.8)	27.5(0.6)	27.5(0.6)	92.6(0.8)	$101.1\ (0.3)$
unequal	no	lasso	-0.5(0.6)	$19.3\ (0.4)$	$19.3\ (0.4)$	96.0 (0.6)	$76.1\ (0.1)$
_	yes	lasso	0.2(0.5)	$17.0\ (0.4)$	$17.0\ (0.4)$	97.3(0.5)	$76.0\ (0.1)$
	no	unadj	0.6 (1.3)	39.6 (0.9)	39.6 (0.9)	93.6 (0.8)	153.7 (0.1)
Hybrid,	yes	unadj	0.4(0.9)	25.5(0.6)	25.5(0.6)	94.9(0.7)	97.6(0.1)
equal	no	lasso	0.3(0.5)	17.7(0.4)	17.7(0.4)	95.5(0.7)	68.8(0.1)
	yes	lasso	0.4 (0.5)	16.7(0.4)	16.7 (0.4)	95.8(0.6)	68.8 (0.1)
	no	unadj	1.6 (1.6)	49.3 (1.0)	49.3 (1.0)	96.2 (0.6)	200.7 (0.2)
Hybrid,	yes	unadj	0.8(1.1)	$38.1\ (0.9)$	$38.0\ (0.9)$	94.5(0.7)	144.8 (0.2)
unequal	no	lasso	1.8 (0.8)	25.4(0.6)	25.5(0.6)	94.4(0.7)	98.6(0.2)
	yes	lasso	1.0 (0.7)	22.7(0.4)	22.7(0.5)	96.6 (0.6)	98.8 (0.2)
	no	unadj	0.8 (0.9)	31.6 (0.7)	31.6 (0.7)	94.4 (0.7)	121.4 (0.2)
Triplet,	yes	unadj	-0.1 (0.7)	21.8(0.4)	21.7(0.4)	92.7(0.8)	81.8 (0.3)
equal	no	lasso	0.2(0.4)	13.9(0.3)	13.9(0.3)	93.7(0.7)	51.4(0.2)
	yes	lasso	0.0(0.3)	$10.2 \ (0.2)$	10.1 (0.2)	98.4 (0.4)	$51.6\ (0.2)$
	no	unadj	1.3 (1.2)	40.0 (1.0)	40.0 (1.0)	94.6 (0.8)	158.4 (0.2)
Triplet,	yes	unadj	0.6(0.7)	22.7(0.5)	22.7(0.5)	91.5(0.9)	82.9(0.5)
unequal	no	lasso	3.2(0.6)	20.7(0.5)	20.9(0.5)	95.5(0.7)	81.4 (0.3)
	yes	lasso	1.8 (0.5)	14.0 (0.3)	14.1 (0.3)	99.2 (0.3)	81.3 (0.3)
						_	

The findings align closely with those discussed in the main text.

### C.2.4 Two semi-synthetic data sets

To evaluate the repeated sampling properties of different estimators on the data set in Section 5.1, which depend on all the potential outcomes, we generate synthetic data based on the experimental data. We use Lasso to fit two sparse linear models for the treatment and control groups, respectively, and impute the unobserved potential outcomes using the fitted models. We use the same blocking and propensity scores for each block as those in the original experiment and implement either stratified randomization or stratified rerandomization in the design stage. For rerandomization, we use the following covariates: age, high school grades, and whether the students correctly answered two tests about the scholarship formula. We replicate the simulation 1000 times on this semi-synthetic data set. Table S15 shows the results. Rerandomization is the preferable strategy, and the Lasso-adjusted estimator is superior to the unadjusted one. Specifically, the combination of rerandomization and Lasso adjustment reduces the standard deviation by 30% and decreases the mean confidence interval lengths by 19%.

To further examine the repeated sampling properties of the Lasso-adjusted estimator on the data set in Section 5.2, we use the same approach as the last paragraph to impute the unobserved potential outcomes. We use the same blocking and propensity scores for each block as those in the matched data set and implement stratified randomization 1000 times on this semi-synthetic data set. Table S15 shows the results. The distribution of the Lasso-adjusted estimator is more concentrated than that of the unadjusted estimator. Moreover, the Lasso-adjusted estimator reduces the standard deviation by 32% and decreases the mean confidence interval length by 9%. Thus, the Lasso-adjusted estimator improves both the estimation and inference efficiencies.

Table S14: Simulation results for different scenarios when n = 600.

Scenario F	Rerand.	Est.	Bias	SD	RMSE	CP	Length
	no	unadj	-1.0 (0.7)	21.8 (0.5)	21.8 (0.5)	97.0 (0.6)	93.7 (0.1)
No	yes	unadj	0.5 (0.5)	15.1 (0.3)	15.1 (0.3)	97.5 (0.5)	68.4 (0.0)
block	no	lasso	-0.4 (0.3)	7.7 (0.2)	7.7 (0.2)	$100.0\ (0.0)$	47.6 (0.0)
	yes	lasso	0.2 (0.2)	7.2 (0.2)	7.2 (0.2)	99.6 (0.2)	47.5 (0.0)
	no	unadj	0.3(0.8)	25.7(0.6)	25.7(0.6)	96.8 (0.5)	109.3 (0.0)
Large,	yes	unadj	-0.4 (0.5)	17.6 (0.4)	17.6 (0.4)	96.9(0.5)	76.7 (0.0)
equal	no	lasso	0.4 (0.3)	9.3 (0.2)	9.3 (0.2)	99.2 (0.3)	52.3 (0.0)
	yes	lasso	0.0 (0.3)	8.5 (0.2)	8.5 (0.2)	99.6 (0.2)	52.4 (0.0)
	no	unadj	0.3(0.9)	26.5(0.6)	26.4(0.6)	94.1 (0.8)	105.7(0.1)
Large,	yes	unadj	1.4 (0.5)	16.2 (0.3)	16.2 (0.3)	97.7(0.5)	70.9(0.1)
unequal	no	lasso	1.3 (0.4)	$12.0\ (0.3)$	$12.1\ (0.3)$	97.4 (0.5)	55.6 (0.1)
	yes	lasso	1.6 (0.3)	9.6 (0.2)	9.7(0.2)	99.2 (0.3)	55.7 (0.1)
	no	unadj	0.0 (0.7)	20.5 (0.4)	20.5 (0.4)	95.9 (0.6)	83.1 (0.0)
Small,	yes	unadj	0.2(0.4)	12.3(0.2)	12.3(0.2)	97.6 (0.5)	$53.0\ (0.0)$
equal	no	lasso	0.1(0.2)	6.7(0.1)	6.7(0.1)	99.8(0.1)	$37.1\ (0.0)$
	yes	lasso	-0.2 (0.2)	6.2(0.1)	6.2(0.1)	99.9(0.1)	$37.1\ (0.0)$
	no	unadj	0.3 (0.8)	27.4 (0.6)	27.4 (0.6)	96.2 (0.7)	115.5 (0.1)
Small,	yes	unadj	1.2 (0.6)	18.7(0.4)	18.7(0.4)	97.0 (0.5)	80.7(0.1)
unequal	no	lasso	0.8(0.3)	10.7(0.2)	10.8 (0.2)	98.8 (0.3)	55.9(0.1)
	yes	lasso	0.7(0.3)	8.7(0.2)	8.8 (0.2)	99.9(0.1)	55.8(0.1)
	no	unadj	0.6(0.9)	26.6 (0.6)	26.6 (0.6)	95.9(0.6)	108.6 (0.0)
Hybrid,	yes	unadj	0.3 (0.5)	16.4 (0.4)	16.4 (0.4)	96.6 (0.6)	69.5(0.1)
equal	no	lasso	0.3(0.3)	9.3(0.2)	9.3 (0.2)	99.5(0.2)	48.4 (0.0)
	yes	lasso	0.1(0.3)	8.4 (0.2)	8.4(0.2)	99.4(0.2)	48.5 (0.0)
	no	unadj	-1.2 (0.9)	29.0 (0.6)	29.0 (0.6)	96.2 (0.6)	117.6 (0.1)
Hybrid,	yes	unadj	0.2(0.6)	19.4 (0.4)	19.4 (0.4)	94.7(0.7)	79.9(0.1)
unequal	no	lasso	0.3(0.4)	11.9(0.3)	11.9(0.3)	97.7(0.5)	55.5(0.1)
	yes	lasso	0.6(0.3)	10.0 (0.2)	10.0 (0.2)	99.9(0.1)	55.6 (0.1)
	no	unadj	0.3 (0.7)	20.6 (0.5)	20.5 (0.5)	95.7 (0.7)	82.4 (0.1)
Triplet,	yes	unadj	-0.2(0.4)	11.1 (0.2)	11.1 (0.2)	95.3(0.7)	46.8(0.2)
equal	no	lasso	-0.0 (0.2)	7.1(0.2)	7.1 (0.2)	98.2 (0.4)	34.4 (0.1)
	yes	lasso	-0.2 (0.1)	4.6(0.1)	4.6 (0.1)	100.0 (0.0)	34.6 (0.1)
	no	unadj	0.7 (1.0)	30.2 (0.6)	30.2 (0.6)	95.2 (0.7)	118.6 (0.1)
Triplet,	yes	unadj	-0.4(0.5)	15.4(0.3)	15.4(0.3)	93.3(0.8)	59.8(0.3)
unequal	no	lasso	0.6(0.4)	13.0 (0.3)	13.0 (0.3)	96.5 (0.6)	53.7(0.1)
	yes	lasso	0.1 (0.2)	8.0 (0.2)	8.0 (0.2)	100.0 (0.0)	53.8 (0.1)

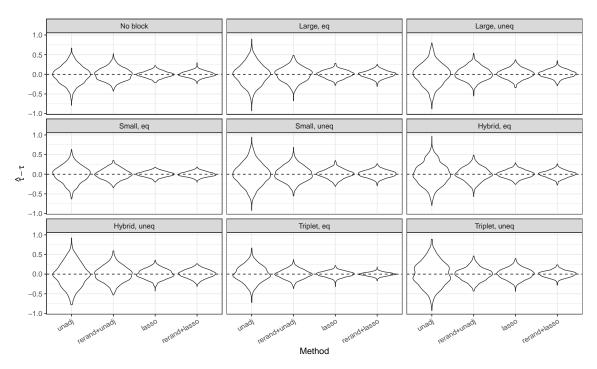


Figure S3: Distributions of the average treatment effect estimators minus the true value of the average treatment effect for different scenarios when n = 600.

Table S15: Simulation results for two semi-synthetic data sets

Rerand.	Est.	Bias	SD	RMSE	CP	Length
OK data						
no	unadj	-0.12(0.15)	4.61 (0.11)	4.61 (0.11)	97.40 (0.51)	21.03(0.03)
yes	unadj	0.26(0.14)	4.38(0.10)	4.39(0.10)	97.90 (0.43)	20.43 (0.03)
no	lasso	-0.31 (0.11)	3.42(0.08)	3.43(0.08)	98.40 (0.41)	17.25 (0.04)
yes	lasso	-0.01 (0.10)	3.21 (0.07)	3.21 (0.07)	99.40 (0.23)	$17.14\ (0.04)$
Fish data						
-	unadj	0.12(0.14)	4.31(0.09)	4.31(0.09)	98.30 (0.41)	19.94 (0.07)
-	lasso	0.15 (0.11)	3.68 (0.08)	3.68 (0.08)	98.80 (0.33)	$18.02 \ (0.07)$

### C.2.5 Power issue

In this section, we consider the same settings as those in Section 4, except we set different values for  $\tau$  to examine the power of various methods. Figure S4 shows the results. The proposed Lasso-adjusted estimator may lose power when the true  $\tau$  is small. However, when the true  $\tau$  is moderately large, the proposed Lasso-adjusted estimator demonstrates increased power compared to the unadjusted estimator.

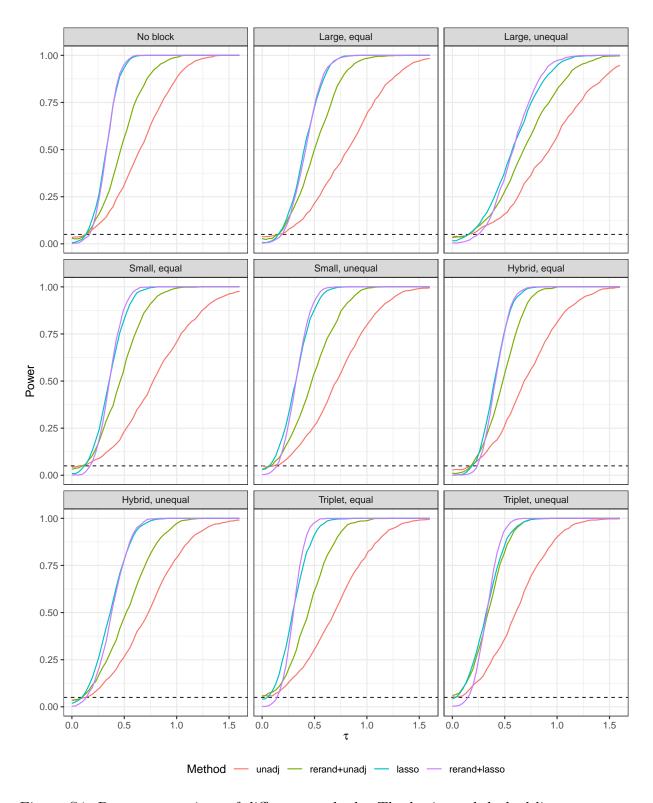


Figure S4: Power comparison of different methods. The horizontal dashed line represents the significance level of 0.05.