Energy-energy correlation in hadronic Higgs decays: analytic results and phenomenology at NLO

Jun Gao,^{*a,b*} Vladyslav Shtabovenko,^{*c,e*} Tong-Zhi Yang,^{*d,e*}

ABSTRACT: In this work we complete the investigation of the recently introduced energyenergy correlation (EEC) function in hadronic Higgs decays at next-to-leading order (NLO) in fixed-order perturbation theory in the limit of vanishing light quark masses. The full analytic NLO result for the previously unknown EEC in the $H \rightarrow q\bar{q} + X$ channel is given in terms of classical polylogarithms and cross-checked against a numerical calculation. In addition to that, we discuss further corrections to predictions of the Higgs EEC event shape variable, including quark mass corrections, effects of parton shower and hadronization. We also estimate the statistical error on the measurements of the Higgs EEC at future Higgs factories and compare with the current perturbative uncertainty.

^a INPAC, Shanghai Key Laboratory for Particle Physics and Cosmology, School of Physics and Astronomy, Shanghai Jiao Tong University, Shanghai 200240, China

^bCenter for High Energy Physics, Peking University, Beijing 100871, China

^c Institut für Theoretische Teilchenphysik, Karlsruher Institut für Technologie (KIT), 76128 Karlsruhe, Germany

^dDepartment of Physics, University of Zürich, CH-8057 Zürich, Switzerland

^eZhejiang Institute of Modern Physics, Department of Physics, Zhejiang University, Hangzhou 310027, China

E-mail: jung49@sjtu.edu.cn, v.shtabovenko@kit.edu, tongzhi.yang@physik.uzh.ch

Contents

1	Introduction	1
2	Technical framework	4
3	Analytic results at NLO	7
4	Phenomenological applications	11
5	Summary	14
A	Asymptotics of the NLO color components	15
	A.1 Collinear limit	15
	A.2 Back-to-back limit	15
в	Identical-quark interference contributions	16

1 Introduction

In the era of the Large Electron Positron (LEP) collider [1–4] at CERN and the Stanford Linear Collider (SLC) [5] at SLAC, energy-energy correlation function (EEC) [6] never enjoyed the same amount of popularity as the six famous event shape variables, which are thrust [7, 8], heavy jet mass [9], wide and total jet broadening [10–12], C parameter [13, 14] and the jet transition variable Y_{23} [15].

Nonetheless, we are currently experiencing an unprecedented amount of theoretical work directed towards a better understanding of this observable in the context of perturbative QCD. One could even go as far as claiming that we are now living in the "golden age of EEC". Analytic results obtained for EEC in $\mathcal{N} = 4$ Supersymmetric Yang-Mills (SYM) and QCD evolve hand in hand, with the former making maximal use of exceptional amount of symmetries encoded in the $\mathcal{N} = 4$ SYM Lagrangian and the latter relying on more conventional calculational techniques. The relevance of $\mathcal{N} = 4$ SYM calculations for QCD and collider physics is thoroughly explained in [16].

A casual bystander might wonder what makes EEC and EEC-like observables so exceptionally well suited for higher-order analytic investigations, including, but not limited to, fixed-order calculations. After all, as of now none of the six famous event shape variables is known analytically at NLO, while in the case of EEC we already have two QCD NLO [17, 18] and one $\mathcal{N} = 4$ SYM NNLO [19–22] fixed-order results. Collinear and back-to-back regions of EEC in $\mathcal{N} = 4$ SYM were investigated in [23, 24], while [25] introduced a formalism for the subleading power resummation of rapidity logarithms. Furthermore, it is

worth noting that by making use of the AdS/CFT duality in $\mathcal{N} = 4$ SYM one can also obtain a strong-coupling limit result for the EEC [26, 27]. In QCD, the collinear limit of EEC can be understood by using the recently available factorization theorem [28], which also improves the resummation beyond the leading logarithmic (LL) accuracy [29, 30]. The back-to-back limit features an all-order factorization formula [31] that makes use of the transverse-momentum dependent (TMD) factorization [32–34]. In this limit, resummed predictions are currently known at the N³LL' accuracy [31, 35–37].

The answer to the question raised in the above paragraph lies in the very definition of the energy-energy correlator. As we will see below, the Dirac delta that introduces correlations between energies of partons or final state hadrons can be straightforwardly converted to a loop-momentum dependent (albeit nonlinear) propagator and subjected to the standard methods of computing higher-order corrections, such as integration-by-parts (IBP) reduction [38, 39] and differential equations [40–45]. Moreover, these steps can be carried out using off-the-shelf software packages for loop computations: the specifics of our observable (e.g. custom IBP equations for loop integrals with nonlinear propagators) can be encoded in the MATHEMATICA scripts used to invoke the existing tools, so that the tools themselves do not require any modifications. The existence of numerical NNLO results [36, 46] (making use of the CoLoRFulNNLO method [47–49]) as well as the availability of public codes (e.g. EVENT 2 [50, 51], NLOJET++ [52, 53], EERAD3 [54]) capable of evaluating the EEC numerically greatly facilitate the cross-checks of new analytic results.

It is important to stress that when speaking of "EEC" we do not limit ourselves to the original definition of this event shape variable for electron-positron annihilation to partons via the reaction $e^+e^- \rightarrow q\bar{q} + X$. For example, Transverse-Energy-Energy Correlations (TEEC) [55] have already been studied in the context of proton-proton [56] and electron-proton [57] collisions. The back-to-back limit of TEEC can be investigated using recently obtained factorization theorems for hadron-hadron [58] and electron-hadron [59] colliders.

Recent considerations of the three-point [60, 61], four-point [62] and multi-point energy correlators [63, 64] as well as two-point gravitational energy correlators [65] represent further exciting extensions of the original EEC concept and signalize an increased interest of the theorist community in such novel event shape variables.

For phenomenological purposes, EEC can be employed as a tool to determine the value of the strong coupling constant (cf. e.g. [66] for a recent study) by comparing the available theoretical predictions to the existing electron-positron collider measurements. In [18] it was suggested that a new event shape variable, denoted as the Higgs EEC, could provide an intriguing connection between the strong and the Higgs sectors by defining an observable equally accessible to experimentalists analyzing the data from a future Higgs factory and to theorists calculating the corresponding predictions. Furthermore, this observable could be potentially used for the purpose of α_s determinations from hadronic Higgs decays. A high-energy lepton collider, be it CEPC [67, 68], ILC [69, 70], FCC-ee [71] or CLIC [72, 73], would be capable of copious production of Higgs bosons in the clean environment of e^+e^- annihilations. It is, therefore, not unreasonable to expect that in the future we might witness a high precision measurement of the Higgs EEC using data collected at a leptonic Higgs factory. The analytic NLO results presented in [18] concerned only the $H \rightarrow gg + X$ channel calculated in the Higgs Effective Theory (HEFT) [74–77] with massless quarks. The goal of this work is to present analytic results also for the channel $H \rightarrow q\bar{q} + X$, thus completing the fixed-order investigation of the Higgs EEC at NLO. Being the largest Higgs decay branching ratio, Higgs decaying into bottom quarks has received much attention from the theory community. For example, the partial decay width of $H \rightarrow q\bar{q}$ has been calculated to N⁴LO [78–80], and the fully differential decay width for the same process is known to N³LO [81–83] for massless quarks and to NNLO [84] for massive quarks. Some interesting results obtained very recently are the calculation of Higgs decaying into two bottom quarks and an additional jet at NNLO [85], the study of the Higgs decay into four bottom quarks at NLO [86] and the investigation of the thrust distribution for Higgs going into a pair of bottom quarks or gluons plus an additional jet at NLO and approximate NNLO [87]. It is also worth mentioning that the NNLL' resummed results are now available for the 2-jettiness distribution describing Higgs decays into $b\bar{b}$ and gg [88].

For the sake of clarity, in the following we will denote the $H \to gg + X$ and $H \to q\bar{q} + X$ contributions as Hgg EEC and $Hq\bar{q}$ EEC respectively. The Higgs EEC is then understood to contain both channels. The original observable from [6] will be referred to as the standard EEC.

Following [18], we define the Higgs EEC as

$$\frac{1}{\Gamma_{\text{tot}}} \frac{d\Sigma_H(\chi)}{d\cos\chi} = \sum_{a,b} \int \frac{2E_a E_b}{m_H^2} \,\delta(\cos\theta_{ab} - \cos\chi) \,d\Gamma_{a+b+X},\tag{1.1}$$

with Γ_{tot} being the total decay width for $H \to \text{hardons}$, whereas $d\Gamma_{a+b+X}$ describes the differential decay rate of a Higgs decaying into two hadrons plus anything else. Furthermore, we have $\cos \theta_{ab} = \hat{p}_a \cdot \hat{p}_b$, where $(E_a, p_a)^T$ and $(E_b, p_b)^T$ denote the 4-vectors of the hadrons a and b respectively. Finally, χ is the angle between two calorimeters measuring the energies of a and b, while m_H stands for the Higgs boson mass. By summing over all available final state hadron pairs (a, b) and weighting their contributions to the energy flow by the product of their energies divided by the square of the Higgs mass, we obtain a differential angular distribution normalized to unit area.

To calculate the Higgs EEC in perturbation theory we replace the hadrons by partons and exclude self-correlations, so that the contributions with a = b are removed from the summation in eq. (1.1). The interacting part of the relevant Lagrangian reads

$$\mathcal{L}_{\rm int} = -\frac{1}{4}\lambda H \text{Tr}(G^{\mu\nu}G_{\mu\nu}) + \sum_{q} \frac{y_q}{\sqrt{2}} H \bar{\psi}_q \psi_q, \qquad (1.2)$$

where the first term stems from the HEFT with λ being the corresponding Wilson coefficient (known up to N⁴LO [89]). The second term is the Standard Model Yukawa interaction for quarks, with y_q being the Yukawa coupling for the quark flavor q.

To facilitate the analytic calculation we choose to work in the massless quark limit, while keeping nonvanishing Yukawa couplings. The top quark contributions are thus omitted and we have only 5 active quark flavors. As has already been observed in [87], the chiral symmetry of massless QCD ensures that in this approximation there is no interference between the $H \rightarrow gg + X$ and $H \rightarrow q\bar{q} + X$ channels. The respective operators also do not mix under the renormalization so that both pieces can be treated separately. Since the gluonic channel has already been computed in [18], our sole remaining task is to calculate the contribution from Higgs decaying to a quark-antiquark pair and one or two additional partons. The 3-parton final state corresponds to the LO result, while the 4-parton states are needed for the NLO.

We normalize the $Hq\bar{q}$ EEC contribution with respect to the total decay width for $H \to q\bar{q}$ given by

$$\Gamma_{\rm tot} = \frac{y_q^2(\mu)m_H C_A}{16\pi} K(\mu), \qquad (1.3)$$

where C_A stands for the number of colors and $K(\mu)$ encodes higher order corrections in α_s . The K-factor for $H \to b\bar{b}$ in the limit where the bottom mass is set to zero is currently known at $\mathcal{O}(\alpha_s^4)$ [78–80], and the full scale dependence up to $\mathcal{O}(\alpha_s^3)$ can be found in [90]. This normalization prescription ensures that $Hq\bar{q}$ EEC does not depend on y_q , while the dependence on m_H enters only through $\log(\mu/m_H)$ and vanishes for the renormalization scale choice $\mu = m_H$.

Our paper is organized as follows. We describe the technical details of our Higgs EEC calculation for the $H \rightarrow q\bar{q} + X$ channel in section 2 and subsequently present the obtained analytic results (including the asymptotic behavior in the collinear and back-to-back limits) in section 3. Section 4 explores the phenomenological implications of the $Hq\bar{q}$ EEC observable. Finally, our conclusions and possible future extensions of this work are summarized in section 5.

2 Technical framework

Our calculation essentially follows the path that has already been outlined in [17] and explained in details in [18], so that we keep the following description short.

First of all, we need to obtain matrix elements squared $|\mathcal{M}(H \to q\bar{q} + X)|^2$ for real, double-real and real-virtual corrections to the Higgs decaying into a quark-antiquark pair. The real and double-real contributions follow directly from squaring the corresponding tree-level amplitudes with 3- or 4-parton final states respectively

$$H(Q) \to q(p_1)\bar{q}(p_2)g(p_3), \qquad (2.1a)$$

$$H(Q) \to q(p_1)\bar{q}(p_2)q'(p_3)\bar{q}'(p_4),$$
 (2.1b)

$$H(Q) \to q(p_1)\bar{q}(p_2)q(p_3)\bar{q}(p_4),$$
 (2.1c)

$$H(Q) \to q(p_1)\bar{q}(p_2)g(p_3)g(p_4).$$
 (2.1d)

A visualization of the double-real contributions using the cut diagram notation is shown in figure 1. Working in the rest frame of the decaying Higgs particle, we have $Q = (m_H, 0, 0, 0)^T$.

The real-virtual piece follows from the interference of the tree-level and 1-loop 3-parton final states. The Higgs EEC observable without the overall normalization factor is obtained

by multiplying $|\mathcal{M}(H \to q\bar{q} + X)|^2$ with the measurement function

$$E_a E_b \,\delta(\cos\theta_{ab} - \cos\chi) = (p_a \cdot Q)^2 (p_b \cdot Q)^2 \delta\left(2z \, p_a \cdot Q \, p_b \cdot Q - p_a \cdot p_b \, Q^2\right),\tag{2.2}$$

where we introduced

$$2z \equiv 1 - \cos\chi. \tag{2.3}$$

Since the real-virtual piece involves only a massless 3-particle phase space, it is sufficiently simple to be integrated directly via HYPERINT [91]. However, the NLO double-real contribution leaves us with a large number of complicated and badly divergent¹ phase-space integrals. We choose to handle them by employing the method of reverse unitarity [92, 93] which effectively trades the measurement function for the following nonlinear cut propagator

$$\frac{1}{2z \, p_a \cdot Q \, p_b \cdot Q - p_a \cdot p_b \, Q^2} \big|_{\text{cut}}.$$
(2.4)

The occurring loop integrals can then be reduced using IBP techniques. The resulting master integrals can be solved via differential equations by finding a canonical form [94] for each of the systems and then determining the integration constants using suitable boundary conditions.

In practice, we generate the Higgs decay amplitudes using QGRAF [95] and FEY-NARTS [96]. FEYNCALC [97–99], FORM [100] and COLOR [101] are used to prepare the squared matrix elements, evaluate them in *d*-dimensions and carry out the color algebra. We also employ FEYNHELPERS [102] and PACKAGE-X [103, 104] for the calculation of the real-virtual matrix element. To avoid dealing with ghost contributions we make use of the axial gauge

$$\sum_{\lambda=1}^{2} \varepsilon^{\mu}(\boldsymbol{p}_{i},\lambda)\varepsilon^{*\nu}(\boldsymbol{p}_{i},\lambda) = -g^{\mu\nu} + \frac{(p_{i}^{\mu}n^{\nu} + p_{i}^{\nu}n^{\mu})}{p_{i}\cdot n} - \frac{n^{2}p_{i}^{\mu}p_{i}^{\nu}}{(p_{i}\cdot n)^{2}},$$
(2.5)

when summing over the gluon polarizations.

The obligatory topology identification step proceeds by considering all possible ways to exchange loop momenta $p_a \leftrightarrow p_b$ or to perform a shift $p_a \rightarrow Q - \sum_{b \neq a} p_b$. Notice that the invariance of the sum of the measurement functions for different partons under these manipulations lead to a significant simplification of this task. In the first step, instead of looking at the full integrand

$$\left(\prod_{k} \delta_{+}(p_{k}^{2})\right) |\mathcal{M}(H \to q\bar{q} + X)|^{2} \sum_{a < b} 2E_{a}E_{b} \,\delta(\cos\theta_{ab} - \cos\chi) \tag{2.6}$$

it is convenient to omit the Dirac delta from the measurement function and enumerate the occurring subtopologies. In the second step we augment each identified subtopology with the corresponding nonlinear cut propagator. In the case of a 4-parton final state, one subtopology gives rise to 6 integral families, stemming from the parton pairs (1, 2),

¹The IR safety of the EEC observable guarantees the absence of $1/\varepsilon_{IR}$ poles in the final result but not in the intermediate results.

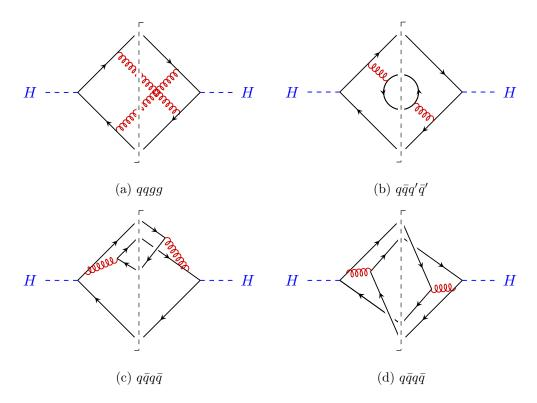


Figure 1. Representative cut diagrams for real corrections to the $Hq\bar{q}$ EEC at NLO.

(1,3), (1,4), (2,3), (2,4) and (3,4). The subprocesses with $q\bar{q}g$, $q\bar{q}q\bar{q}$ and $q\bar{q}q'\bar{q}'$ final states contain only one subtopology each, given by

$$\{p_1, p_2, Q - p_1 - p_2, Q - p_1, Q - p_2\},$$
(2.7)

$$\{p_1, p_2, p_3, Q - p_1 - p_2 - p_3, Q - p_1 - p_2, Q - p_1, Q - p_2, p_1 + p_3, p_2 + p_3\}$$
(2.8)

and

$$\{p_1, p_2, p_3, Q - p_1 - p_2 - p_3, Q - p_1, Q - p_3, p_1 + p_2 + p_3, p_1 + p_2, p_1 + p_3\}$$
(2.9)

respectively. The most complicated double-real piece stemming from the $q\bar{q}gg$ final state involves 3 following subtopologies

$$\{p_1, p_2, p_3, Q - p_1 - p_2 - p_3, Q - p_1 - p_2, Q - p_2, Q - p_1, p_1 + p_3, p_2 + p_3\},$$
 (2.10a)

$$\{p_1, p_2, p_3, Q - p_1 - p_2 - p_3, Q - p_1 - p_3, Q - p_2, Q - p_1, p_1 + p_3, p_1 + p_2\},$$
(2.10b)

$$\{p_1, p_2, p_3, Q - p_1 - p_2 - p_3, Q - p_1 - p_3, Q - p_2 - p_3, Q - p_2, p_1 + p_3, p_2 + p_3\}$$
(2.10c)

that lead to 18 integral families. The search for a minimal set of subtopologies as well as the generation of the final integral families is done using in-house MATHEMATICA scripts. Custom codes written on top of FEYNCALC and LITERED [105] are used to handle linearly dependent propagators via partial fraction decomposition and to derive symbolic equations for the IBP reduction. Then, the IBP-reduction is carried out with FIRE [106, 107], where we submit our custom IBP equations to the program via the variable startinglist and mark all cut propagators through the RESTRICTIONS setting.

Finally, we map the obtained master integrals to the set of integrals that was calculated in [17]. Just as in the case of the Hgg EEC, we find no new master integrals that cannot be expressed as a linear combination of masters from the standard EEC integral basis at NLO.

Upon adding all contributions together and carrying out the UV-renormalization of the real-virtual contribution, we end up with a manifestly finite result, as expected from the IR-safe property of the EEC event shape variables.

3 Analytic results at NLO

The main result of this work is the analytic expression for the $Hq\bar{q}$ EEC at $\mathcal{O}(\alpha_s^2)$ given by

$$\frac{1}{\Gamma_{\text{tot}}} \frac{d\Sigma_{Hq\bar{q}}(\chi)}{d\cos\chi} = \frac{1}{K(\mu)} \left[\frac{\alpha_s(\mu)}{2\pi} A_{Hq\bar{q}}(z) + \left(\frac{\alpha_s(\mu)}{2\pi}\right)^2 \left((\beta_0 + 6\,C_F) \log\frac{\mu}{m_H} A_{Hq\bar{q}}(z) + B_{Hq\bar{q}}(z) \right) \right], \quad (3.1)$$

where $\beta_0 = 11/3C_A - 4/3N_fT_f$ and N_f stands for the number of quark flavors. The QCD color factors read $C_A = N_c = 3$, $C_F = (N_c^2 - 1)/(2N_c) = 4/3$ and $T_f = 1/2$ with N_c being the number of colors. The overall prefactor $1/K(\mu)$ stems from the normalization prescription given in eq. (1.3), while $A_{Hq\bar{q}}(z)$ and $B_{Hq\bar{q}}(z)$ denote the LO and NLO coefficients respectively. One may wonder why the coefficient of $\log \frac{\mu}{m_H}$ in the numerator of eq. (3.1) is proportional to $\beta_0 + 6C_F$. The origin of this term can be traced back to the usual strong coupling constant renormalization and the additional Yukawa renormalization [87, 108],

$$y_q^b = y_q(\mu) \left(1 - \frac{3C_F}{2\epsilon} \frac{\alpha_s}{2\pi} + \mathcal{O}(\alpha_s^2) \right) .$$
(3.2)

Notice that $K(\mu)$ to order $\mathcal{O}(\alpha_s)$ is given by

$$K(\mu) = 1 + \frac{\alpha_s}{2\pi} C_F \left(\frac{17}{2} + 6\log\frac{\mu}{m_H}\right) + \mathcal{O}(\alpha_s^2).$$
(3.3)

Using eq. (3.3), one could expand eq. (3.1) to $\mathcal{O}(\alpha_s^2)$, obtaining a result with the coefficient of log $\frac{\mu}{m_H}$ being exactly proportional to β_0 .

The LO piece is directly proportional to C_F and can be written as

$$A_{Hq\bar{q}}(z) = C_F \left(\frac{-18 + 15z}{4(1-z)z^4} + \frac{(-9 + 12z - 3z^2 - z^3)\log(1-z)}{2(1-z)z^5} \right).$$
(3.4)

The NLO coefficient $B_{Hq\bar{q}}(z)$ can be decomposed into

$$B_{Hq\bar{q}}(z) = C_F^2 B_{Hq\bar{q},lc}(z) + C_F (C_A - 2C_F) B_{Hq\bar{q},nlc}(z) + C_F N_f T_f B_{Hq\bar{q},N_f}(z),$$
(3.5)

where $B_{Hq\bar{q},lc}(z)$, $B_{Hq\bar{q},nlc}(z)$ and $B_{Hq\bar{q},N_f}(z)$ stand for the leading color, next-to-leading color and the N_f pieces respectively. The color structure of the NLO coefficient is identical to the one observed in the standard EEC. This is not surprising, as both observables are quark-initiated quantities.

The analytic structure of the color coefficients precisely follows the pattern known from the standard EEC and the Hgg EEC. We again find the same set of building block functions $g_i^{(j)}$, were j denotes the pure transcendental weight

$$\begin{split} g_{1}^{(1)} &= \log(1-z) \,, \\ g_{2}^{(1)} &= \log(z) \,, \\ g_{1}^{(2)} &= 2(\text{Li}_{2}(z) + \zeta_{2}) + \log^{2}(1-z) \,, \\ g_{2}^{(2)} &= \text{Li}_{2}(1-z) - \text{Li}_{2}(z) \,, \\ g_{3}^{(2)} &= -2 \,\text{Li}_{2} \left(-\sqrt{z}\right) + 2 \,\text{Li}_{2} \left(\sqrt{z}\right) + \log\left(\frac{1-\sqrt{z}}{1+\sqrt{z}}\right) \log(z) \,, \\ g_{4}^{(2)} &= \zeta_{2} \,, \\ g_{1}^{(3)} &= -6 \left[\text{Li}_{3} \left(-\frac{z}{1-z}\right) - \zeta_{3}\right] - \log\left(\frac{z}{1-z}\right) \left(2(\text{Li}_{2}(z) + \zeta_{2}) + \log^{2}(1-z)\right) \,, \\ g_{2}^{(3)} &= -12 \left[\text{Li}_{3}(z) + \text{Li}_{3} \left(-\frac{z}{1-z}\right)\right] + 6 \,\text{Li}_{2}(z) \log(1-z) + \log^{3}(1-z) \,, \\ g_{3}^{(3)} &= 6 \log(1-z) \left(\text{Li}_{2}(z) - \zeta_{2}\right) - 12 \,\text{Li}_{3}(z) + \log^{3}(1-z) \,, \\ g_{4}^{(3)} &= \text{Li}_{3} \left(-\frac{z}{1-z}\right) - 3 \,\zeta_{2} \log(z) + 8 \,\zeta_{3} \,, \\ g_{5}^{(3)} &= -8 \left[\text{Li}_{3} \left(-\frac{\sqrt{z}}{1-\sqrt{z}}\right) + \text{Li}_{3} \left(\frac{\sqrt{z}}{1+\sqrt{z}}\right)\right] + 2 \,\text{Li}_{3} \left(-\frac{z}{1-z}\right) + 4 \zeta_{2} \log(1-z) \,, \\ &+ \log\left(\frac{1-z}{z}\right) \log^{2} \left(\frac{1+\sqrt{z}}{1-\sqrt{z}}\right) \,. \end{split}$$

$$(3.6)$$

The coefficients of these functions (except for some coefficients multiplying $g_3^{(2)}$) are rational polynomials of the form

$$\frac{\sum_{i=1}^{7} c_i z^i}{(1-z)^m z^k}, \text{ with } c_i \in \mathbb{Z}, \quad 0 \le m \le 1, \quad 0 \le k \le 5 \text{ and } m, k \in \mathbb{N}_0.$$
(3.7)

Every color component also contains a term proportional to $1/z^{7/2}g_3^{(2)}$ and those pieces are symmetric under $\sqrt{z} \rightarrow -\sqrt{z}$, which appears to be a universal feature of EEC observables at NLO [17, 18, 21]. On the other hand, it is interesting to observe that the highest power of z in the numerators of the rational polynomials is only 7, at variance with 8 in the case of the Hgg EEC and 9 for the standard EEC at NLO. Furthermore, the largest value of the power k being 5 is true also for the standard EEC, while it can go up to 6 for the HggEEC. Presumably, these small differences between the $Hq\bar{q}$ EEC and the standard EEC can be largely attributed to the different vertex structures of \mathcal{L}_{int} : the former is initiated through a scalar-fermion coupling, while the latter starts via a vector-fermion interaction. The analytic results for the separate color components at NLO read as follows

$$B_{Hq\bar{q},lc}(z) = -\frac{17422 - 15003z - 369z^2 - 304z^3 + 576z^4 - 576z^5}{288(1 - z)z^4} - \frac{(4775 - 9637z + 5189z^2 - 387z^3 + 436z^4 - 1280z^5 + 2016z^6 - 1152z^7)}{144(1 - z)z^5}g_1^{(1)} + \frac{(195 + 321z - 472z^2 + 44z^3 - 352z^4 + 720z^5 - 576z^6)}{72(1 - z)z^4}g_2^{(1)} + \frac{(263 - 195z - 32z^2 + 50z^3 + 33z^4 - 21z^5)}{24(1 - z)z^5}g_1^{(2)} - \frac{(65 + 138z - 94z^2 + 32z^3 + 64z^4 - 96z^5 + 192z^6)}{24z^5}g_2^{(2)} + \frac{(3 + 35z)}{96z^{7/2}}g_3^{(2)} - 2\left(1 - 2z + 2z^2\right)g_1^{(3)} - \frac{(19 - 27z + 10z^2)}{6(1 - z)z^5}g_2^{(3)} + \frac{1}{6(1 - z)}g_3^{(3)} - \frac{(461 - 463z + 168z^2 - 26z^3 + 48z^4)}{24(1 - z)z^5}g_4^{(2)},$$
(3.8a)

$$B_{Hq\bar{q},\mathrm{nlc}}(z) = -\frac{4082 - 4101z + 471z^2 - 137z^3 + 288z^4 - 288z^5}{144(1-z)z^4}$$

$$-\frac{(4610 - 9529z + 5813z^2 - 859z^3 + 775z^4 - 1604z^5 + 2016z^6 - 1152z^7)}{144(1-z)z^5}g_1^{(1)}$$

$$-\frac{(2496 - 4245z + 1207z^2 - 338z^3 + 2056z^4 - 2880z^5 + 2304z^6)}{288(1-z)z^4}g_2^{(1)}$$

$$+\frac{(328 - 435z + 53z^2 + 117z^3 - 9z^4 - 10z^5)}{48(1-z)z^5}g_1^{(2)}$$

$$+\frac{(208 - 213z + 36z^2 - 11z^3 - 118z^4 + 96z^5 - 192z^6)}{24z^5}g_2^{(2)} + \frac{(291 + 175z + 384z^2)}{192z^{7/2}}g_3^{(2)}$$

$$-\frac{(268 - 428z + 169z^2 + 26z^3 - 24z^4)}{12(1-z)z^5}g_4^{(2)}$$

$$+\frac{(6 - 33z + 57z^2 - 64z^3 + 32z^4)}{8(1-z)z}g_1^{(3)} - \frac{(22 - 39z + 25z^2 - 8z^3 + 2z^4 - 4z^5)}{24(1-z)z^5}g_2^{(3)}$$

$$-\frac{(1 - 2z)g_4^{(3)}}{2(1-z)z} - \frac{(3 + 2z^2 + 4z^3)}{8z^4}g_5^{(3)},$$
(3.8b)

$$B_{Hq\bar{q},N_f}(z) = -\frac{10 - 277z + 215z^2 + 16z^3}{48(1-z)z^4} + \frac{(381 - 621z + 321z^2 - 53z^3 - 24z^4)}{72(1-z)z^5}g_1^{(1)} + \frac{(204 - 273z + 101z^2)}{48(1-z)z^4}g_2^{(1)} - \frac{(9 - 12z + 3z^2 + z^3 + z^5)}{6(1-z)z^5}g_1^{(2)} - \frac{(51 - 42z + 16z^2)}{12z^5}g_2^{(2)} - \frac{(1 + 5z)}{32z^{7/2}}g_3^{(2)} + \frac{(87 - 141z + 70z^2 - 12z^3)}{12(1-z)z^5}g_4^{(2)}.$$
(3.8c)

A plot of $B_{Hq\bar{q}}(z)$ showing the size of contributions from the three different color compo-

nents is shown in figure 2.

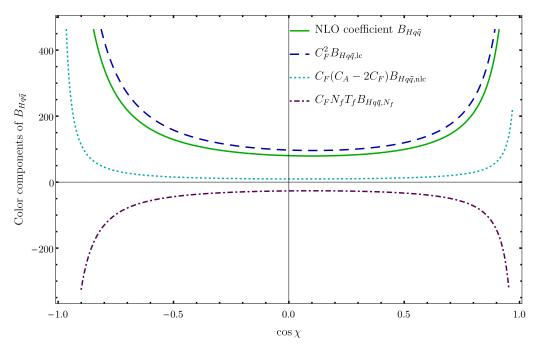


Figure 2. NLO coefficient $B_{Hq\bar{q}}$ and its color components $B_{Hq\bar{q},lc}$, $B_{Hq\bar{q},nlc}$ and $B_{Hq\bar{q},N_f}$ for $N_f = 5$ and $N_c = 3$. Only the N_f piece yields a negative contribution, while both other components contribute positively.

The collinear limit of the $Hq\bar{q}$ EEC is easily obtained by expanding the fixed order result around z = 0. Up to $\mathcal{O}(z)$ this yields

$$A_{Hq\bar{q}}(z) = \frac{1}{z}\frac{3C_F}{8} + \frac{21C_F}{40} + \mathcal{O}(z), \qquad (3.9a)$$

$$B_{Hq\bar{q}}(z) = \frac{1}{z} \left[\log(z) \left(-\frac{107C_AC_F}{120} + \frac{53}{240}C_FN_fT_f + \frac{25C_F^2}{32} \right) + \left(-\frac{25\zeta_2}{12} + \frac{\zeta_3}{2} + \frac{71677}{10800} \right) C_AC_F - \frac{1217}{900}C_FN_fT_f + \left(\frac{43\zeta_2}{12} - \zeta_3 - \frac{4051}{1728} \right) C_F^2 \right] + \log(z) \left[\left(\frac{21\zeta_2}{4} - \frac{32089}{3360} \right) C_AC_F + \frac{803C_FN_fT_f}{2520} + \left(\frac{2029}{180} - \frac{13\zeta_2}{2} \right) C_F^2 \right] + \left(\frac{151\zeta_2}{24} - \frac{65\zeta_3}{4} + \frac{20108803}{1411200} \right) C_AC_F + \left(-\frac{\zeta_2}{3} - \frac{90047}{66150} \right) C_FN_fT_f + \left(-\frac{33\zeta_2}{4} + \frac{41\zeta_3}{2} - \frac{319489}{43200} \right) C_F^2 + \mathcal{O}(z). \qquad (3.9b)$$

In the same manner we can also explore the back-to-back limit. Notice that the presence of large logarithms from soft and collinear emissions signals the necessity of a proper resummation using the existing techniques [31, 32, 58, 109]. Expanding around z = 1 we find

$$A_H(z) = \frac{1}{1-z} \left[-\frac{1}{2} C_F \log(1-z) - \frac{3C_F}{4} \right] - 4C_F \log(1-z) - \frac{27C_F}{4} + \mathcal{O}(1-z), \quad (3.10a)$$

$$B_{H}(z) = \frac{1}{1-z} \left[\frac{1}{2} C_{F}^{2} \log^{3}(1-z) + \log^{2}(1-z) \left(\frac{11C_{A}C_{F}}{12} - \frac{1}{3}C_{F}N_{f}T_{f} + \frac{9C_{F}^{2}}{4} \right) \right. \\ \left. + \log(1-z) \left(\left(\frac{\zeta_{2}}{2} - \frac{35}{72} \right) C_{A}C_{F} + \frac{1}{18}C_{F}N_{f}T_{f} + \left(\zeta_{2} + \frac{5}{4} \right) C_{F}^{2} \right) \right. \\ \left. + \left(\frac{11\zeta_{2}}{4} + \frac{3\zeta_{3}}{2} - \frac{35}{16} \right) C_{A}C_{F} + \left(\frac{3}{4} - \zeta_{2} \right) C_{F}N_{f}T_{f} + \left(3\zeta_{2} - \zeta_{3} - \frac{27}{16} \right) C_{F}^{2} \right] \right. \\ \left. + \log^{3}(1-z) \left[\frac{13C_{A}C_{F}}{24} + \frac{7C_{F}^{2}}{4} \right] + \log^{2}(1-z) \left[\frac{37C_{A}C_{F}}{6} - \frac{4}{3}C_{F}N_{f}T_{f} + \frac{25C_{F}^{2}}{2} \right] \right. \\ \left. + \log(1-z) \left[\left(\frac{41\zeta_{2}}{4} - \frac{727}{72} \right) C_{A}C_{F} + \frac{103}{36}C_{F}N_{f}T_{f} + \left(\frac{\zeta_{2}}{2} + \frac{47}{2} \right) C_{F}^{2} \right] \right. \\ \left. + \left(\frac{3259\zeta_{2}}{96} - \frac{23\zeta_{3}}{8} - \frac{27}{2}\zeta_{2}\log(2) - \frac{871}{24} \right) C_{A}C_{F} + \left(\frac{15\zeta_{2}}{16} + \frac{115}{16} \right) C_{F}N_{f}T_{f} \right. \\ \left. + \left(\frac{83\zeta_{2}}{24} + \frac{111\zeta_{3}}{4} + 27\zeta_{2}\log(2) - \frac{2111}{96} \right) C_{F}^{2} + \mathcal{O}(1-z), \right.$$
 (3.10b)

where the leading power terms can be also obtained using the formalism of [31].

4 Phenomenological applications

In the following we present a brief discussion on phenomenological applications of the $Hq\bar{q}$ EEC event shape variable in Higgs boson decays.

We verify our analytic formulas by comparing them to a numerical result that was obtained using Monte Carlo (MC) integration. In the numerical calculation we used independent matrix elements that were automatically generated with GOSAM 2.0 [110], while the real corrections were treated using the dipole subtraction method [111]. We set the strong coupling constant to $\alpha_s(M_Z) = 0.1181$ in the calculations. Analytic and numerical results for the $Hq\bar{q}$ EEC at LO and NLO are shown in figure 3, where the underlying process is the decay of the Higgs into massless quarks and all distributions are normalized to the total partial width at LO. To simplify the comparison and improve the visual quality of the plot, we choose slightly different $\cos \chi$ values for the curves describing the analytical and numerical distributions. As can be inferred from the plot, within the MC errors we find a perfect agreement between our analytic and numerical predictions both at LO and NLO.

A direct comparison to the future experimental data requires additional corrections to the fixed-order theory prediction, which we discuss below.

First of all, the effect of the finite bottom-quark mass m_b can be nonnegligible in a fixed-order calculation. Since bottom quarks are treated as massless in our analytic result, it is important to estimate the impact of this simplification. To this end, we performed another NLO numerical calculation of the $Hq\bar{q}$ EEC, where the bottom-quark was treated as massive with $m_b = 4.78$ GeV. The ratio of the $Hq\bar{q}$ EEC results with massive and massless quarks is shown in the upper panel of figure 4. We observe that in the range of $|\cos \chi| < 0.95$ the bottom-quark mass corrections reduce the distribution by about 4% in the bulk region and can reach 10% to 20% in the back-to-back and collinear regions. The

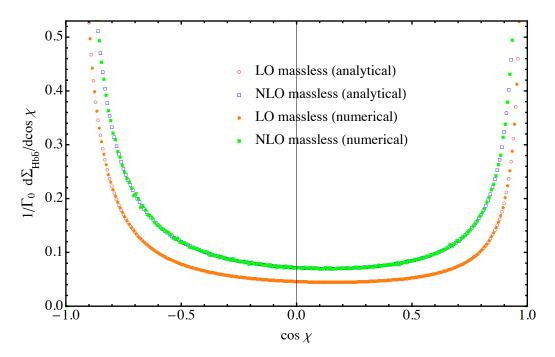


Figure 3. Comparisons between full analytic LO and NLO results for the $Hq\bar{q}$ EEC and the corresponding numerical calculations using MC integrations. We consider only Higgs bosons decaying into massless quarks and normalize each distribution to the total partial width at LO. The MC errors are much smaller than the size of the markers.

latter is not surprising, as it is well known that collinear radiations are suppressed due to the finite quark mass.

Second, for a meaningful Higgs EEC prediction we must also include parton shower and hadronization corrections. To account for that, we match our NLO calculation with massive bottom quarks to parton shower using POWHEG-BOX-V2 [112, 113] and PYTHIA 8.2 [114]. In the PYTHIA setup we use the Monash tune [115] and, for the sake of simplicity, force all *B* hadrons to be stable. Figure 4 shows that the parton shower can substantially enhance the EEC distribution in the whole $\cos \chi$ range, with the corrections amounting to almost 40% in the collinear region. This observation hints that fixed-order NNLO QCD corrections to the $Hq\bar{q}$ EEC could be potentially large. Furthermore, the hadronization corrections are equally significant and can reach more than 10%.

Finally, we estimate the perturbative uncertainty of the matched NLO predictions by varying the renormalization scale and the square of the parton shower scale independently by a factor of two around their nominal values, chosen as m_H for the renormalization scale and k_T^2 for the square of the shower scale. We add the two scale variations in quadrature and plot the uncertainty band in the lower panel of figure 4. The total uncertainty from the scale variations lies between 5% and 10% in the plotted region. Given the existence of NNLO numerical calculations for massless bottom quarks [85], we expect that this uncertainty can be, in principle, significantly reduced in the future.

In addition to that, the lower panel of figure 4 also contains the projected experimental

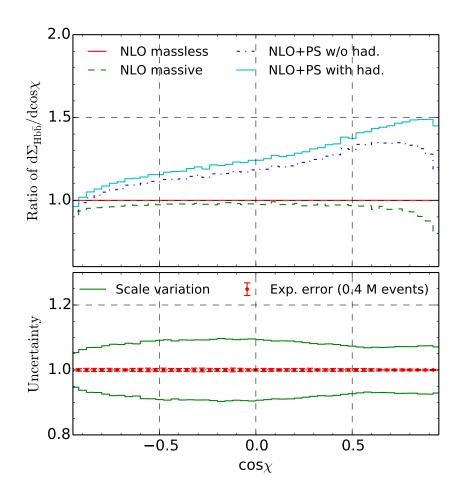


Figure 4. Upper panel: different NLO results for the $Hq\bar{q}$ EEC, where everything is normalized to the fixed-order NLO prediction for massless quarks (solid red curve). The dashed green curve shows the same calculation done with massive quarks, while the dotdashed blue curve also includes matching to parton shower (but no hadronization). The effects of massive quarks, parton shower and hadronization are simultaneously incorporated into the cyan solid curve. Lower panel: scale variations of the NLO prediction with massive bottom quarks matched to parton shower and hadronization and the projected experimental uncertainty. The latter includes only statistical errors assuming a total number of 4×10^5 events.

uncertainties. In this case we incorporate only the statistical errors and assume the total number of events being 4×10^5 , which corresponds to the number of $H \to b\bar{b}$ decays that CEPC [116] is expected to collect during its first 7 year data taking period. We estimate the statistical errors by first generating 40 ensembles of events and then calculating the standard deviation of the EEC in each bin from the values predicted by all ensembles. This procedure is meant to account for the strong statistical correlations among different bins that typically arise when studying EEC-like observables: a single event generates multiple histogram entries, hence simultaneously contributing to many bins. In our case, for all bins the observed uncertainties constitute at most 0.5%.

Experimental systematic errors, that we choose to ignore here, can be attributed to the signal extraction from the SM background as well as event reconstruction and detector resolution. Although they are expected to be dominant over the statistical errors, a thorough estimation of these uncertainties is beyond the scope of the present paper.

5 Summary

Higgs EEC is a novel event shape variable that can be measured by reconstructing 4-vectors of the final state particles originating from hadronic Higgs decays. This observable opens an interesting perspective of α_s determinations from Higgs precision measurements at future Higgs factories and is therefore of great relevance for experimentalists interested in exploring Higgs phenomenology at high-energy lepton colliders.

In this work we employed methods pioneered in [17] to calculate Higgs EEC in the $H \rightarrow q\bar{q} + X$ channel at NLO in the fixed-order perturbation theory. This result can be combined with the already available computation in the $H \rightarrow gg + X$ channel [18] to obtain the full Higgs EEC in the limit of vanishing light quark masses. The analytical structure of the $Hq\bar{q}$ EEC is very similar to that of the Hgg EEC and the standard EEC: all 3 results can be calculated using the same set of master integrals and written in terms of the same building block functions that involve classical polylogarithms up to weight 3.

As far as the phenomenology of the $Hq\bar{q}$ EEC is concerned, we employed numerical methods to study the importance of the effects missing in the analytic calculation: finite bottom-quark mass, parton shower and hadronization. On the one hand, the corrections due to the finite bottom-quark mass turn out to be numerically rather small, apart from the collinear and back-to-back regions. On the other hand, parton shower and hadronization effects can lead to enhancements of tens of percents beyond the NLO fixed-order predictions. The remaining scale variations are at the level of 5% to 10%. At the same time, the projected statistical uncertainties on the measurements of the Higgs EEC at future Higgs factories are at sub-percent level. Therefore, we conclude that improved perturbative calculations and a more accurate modeling of the hadronization are mandatory in order to match the future experimental precision.

Theoretical investigations of EEC-like observables continue to expand our understanding of the mathematical underpinning of perturbative QCD. The multitude of results made available in the recent years corroborate that the study of EEC has become a very active field of research within the phenomenology of the strong interactions at high energies. Even though every new calculation raises the bar a bit higher, there is obviously still a lot of work left to be done. At NLO one could consider other underlying processes that lead to hadronic decays or try to incorporate effects of massive quarks, while at NNLO we still lack the full fixed-order result even for the standard EEC. Taking a broader view, it would be very rewarding to search for techniques that could enable us to obtain NLO analytic results for event shape variables other than the EEC. Given the amount of progress in the field made in the last few years, we may very well expect to witness even more exciting findings in the years to come.

Acknowledgments

We are grateful to Ming-xing Luo and Hua Xing Zhu for collaboration at the early stage of this work and important comments on the manuscript. We thank Han-tian Zhang for useful discussions. The work of J. G. was sponsored by the National Natural Science Foundation of China under the Grant No. 11875189 and No.11835005. The work of V. S. and T. Z. Y. was supported in part by the National Science Foundation of China (11135006, 11275168, 11422544, 11375151, 11535002) and the Zhejiang University Fundamental Research Funds for the Central Universities (2017QNA3007). V. S. also acknowledges the support from the DFG under grant 396021762 – TRR 257 "Particle Physics Phenomenology after the Higgs Discovery. T.Z.Y. also wants to acknowledge the support from the Swiss National Science Foundation (SNF) under contract 200020-175595.

A Asymptotics of the NLO color components

A.1 Collinear limit

$$B_{Hq\bar{q},lc}(z) = \frac{13\zeta_2}{3} - 12\zeta_3 + \frac{1}{z} \left[-\frac{481}{480} \log(z) - \frac{7\zeta_2}{12} + \frac{472141}{43200} \right] + \left[4\zeta_2 - \frac{7891}{1008} \right] \log(z) + \frac{5583931}{264600} + \mathcal{O}(z),$$
(A.1a)

$$B_{Hq\bar{q},\mathrm{nlc}}(z) = \frac{151\zeta_2}{24} - \frac{65\zeta_3}{4} + \frac{1}{z} \left[-\frac{107}{120} \log(z) - \frac{25\zeta_2}{12} + \frac{\zeta_3}{2} + \frac{71677}{10800} \right] \\ + \left[\frac{21\zeta_2}{4} - \frac{32089}{3360} \right] \log(z) + \frac{20108803}{1411200} + \mathcal{O}(z), \tag{A.1b}$$

$$B_{Hq\bar{q},N_f}(z) = \frac{1}{z} \left[\frac{53}{240} \log(z) - \frac{1217}{900} \right] + \frac{803}{2520} \log(z) - \frac{\zeta_2}{3} - \frac{90047}{66150} + \mathcal{O}(z).$$
(A.1c)

A.2 Back-to-back limit

$$B_{Hq\bar{q},lc}(z) = \frac{1}{1-z} \left[\frac{1}{2} \log^3(1-z) + \frac{49}{12} \log^2(1-z) + \left(2\zeta_2 + \frac{5}{18} \right) \log(1-z) + 2\zeta_3 + \frac{17\zeta_2}{2} - \frac{97}{16} \right] + \frac{17}{6} \log^3(1-z) + \frac{149}{6} \log^2(1-z) + \left[21\zeta_2 + \frac{119}{36} \right] \log(1-z) + 22\zeta_3 + \frac{3425\zeta_2}{48} - \frac{9079}{96} + \mathcal{O}(1-z),$$
(A.2a)

$$B_{Hq\bar{q},\mathrm{nlc}}(z) = \frac{1}{1-z} \left[\frac{11}{12} \log^2(1-z) + \left(\frac{\zeta_2}{2} - \frac{35}{72}\right) \log(1-z) + \frac{3\zeta_3}{2} + \frac{11\zeta_2}{4} - \frac{35}{16} \right]$$

$$+\frac{13}{24}\log^{3}(1-z) + \frac{37}{6}\log^{2}(1-z) + \left[\frac{41\zeta_{2}}{4} - \frac{727}{72}\right]\log(1-z) \\ -\frac{23\zeta_{3}}{8} - \frac{27}{2}\zeta_{2}\log(2) + \frac{3259\zeta_{2}}{96} - \frac{871}{24} + \mathcal{O}(1-z),$$
(A.2b)

$$B_{Hq\bar{q},N_f}(z) = \frac{1}{1-z} \left[-\frac{1}{3} \log^2(1-z) + \frac{1}{18} \log(1-z) - \zeta_2 + \frac{3}{4} \right] - \frac{4}{3} \log^2(1-z) + \frac{103}{36} \log(1-z) + \frac{15\zeta_2}{16} + \frac{115}{16} + \mathcal{O}(1-z).$$
(A.2c)

B Identical-quark interference contributions

In this section we provide results for the identical-quark interference contribution to the $Hq\bar{q}$ EEC at NLO. Such results are already available for the standard EEC [17] and the Hgg EEC [18], so that it is useful to have them also for the $Hq\bar{q}$ EEC. The interference terms correspond to the $q\bar{q}q\bar{q}$ cut diagram from figure 1c, which contributes to $B_{Hq\bar{q},nlc}$. In addition to that, $B_{Hq\bar{q},nlc}$ also receives contributions from the $q\bar{q}gg$ cut diagram from figure 1a (denoted as $B_{Hq\bar{q},g}$) and the real-virtual diagrams $B_{Hq\bar{q},V}$. We can, therefore, decompose $B_{Hq\bar{q},nlc}$ as

$$B_{Hq\bar{q},\,\rm nlc}(z) = B_{Hq\bar{q},\,g} + B_{Hq\bar{q},\,\rm V} + B_{Hq\bar{q},\,qq_{\rm int}} \,. \tag{B.1}$$

Since $B_{Hq\bar{q},qq_{\text{int}}}$ receives no virtual corrections at NLO, this piece is separately gauge invariant and IR finite. It can be written as

$$B_{Hq\bar{q},qqint} = \frac{-1726 + 991z + 347z^2 + 136z^3 - 558z^4 + 576z^5}{288(1-z)z^4} \\ + \frac{(373 - 938z + 548z^2 + 28z^3 - 785z^4 + 828z^5 - 1152z^6)}{144z^5} g_1^{(1)} \\ - \frac{(-1398 + 1161z - 589z^2 - 111z^3 + 1055z^4 - 1404z^5 + 1152z^6)}{144(1-z)z^4} g_2^{(1)} \\ + \frac{(-8 + 26z - 47z^2 + 24z^3 + 23z^4)}{48z^5} g_1^{(2)} + \frac{(12 + 16z + 35z^2 + 48z^3)}{24z^{9/2}} g_3^{(2)} \\ - \frac{(-19 + 126z + 7z^2 + 28z^3 + 127z^4 - 90z^5 + 192z^6)}{24z^5} g_2^{(2)} \\ - \frac{(11 - 99z + 52z^2 + 66z^3 - 48z^4)}{24(1-z)z^5} g_4^{(2)} + \frac{2(30 - 25z + 7z^2)}{3\sqrt{1-z}z^{9/2}} g_5^{(2)} \\ + \frac{1}{8} \left(-26 + \frac{6}{z} + 31z - 32z^2\right) g_1^{(3)} - \frac{(1 - 2z)}{2(1-z)z} \left(\frac{1}{6}g_2^{(3)} + g_4^{(3)} + \frac{1}{2}g_5^{(3)}\right) \\ + \frac{(19 - 11z + 2z^2)}{8z^5} \left(-\frac{1}{2}g_2^{(3)} + g_5^{(3)} - \frac{1}{2}g_6^{(3)} + g_7^{(3)}\right) \\ - \frac{(-10 + 15z - 7z^2 + z^3)}{12(1-z)z^5} \left(-3g_5^{(3)} - 33g_8^{(3)} + g_9^{(3)}\right),$$
 (B.2)

where we introduced some additional building block functions beyond those given in eq. (3.6). These functions are defined as follows

$$\begin{split} g_{5}^{(2)} &= \frac{1}{i} \left[\operatorname{Li}_{2}(ir) - \operatorname{Li}_{2}(-ir) - \log(r) \log\left(\frac{1+ir}{1-ir}\right) \right], \\ g_{6}^{(3)} &= \log^{3}(1-z) - 15\zeta_{2} \log(1-z), \\ g_{7}^{(3)} &= \log(1-z) \left(\operatorname{Li}_{2}(z) + \log(1-z) \log(z) - \frac{15\zeta_{2}}{2} \right), \\ g_{8}^{(3)} &= \zeta_{3}, \\ g_{9}^{(3)} &= -12 \left[-\operatorname{Li}_{3}\left(\frac{1}{2}(1-ir)\right) - \operatorname{Li}_{3}\left(\frac{1}{2}(1+ir)\right) + \operatorname{Li}_{3}(-ir) + \operatorname{Li}_{3}(ir) + \operatorname{Li}_{3}\left(-\frac{2r}{i-r}\right) \right. \\ &+ \operatorname{Li}_{3}\left(\frac{2r}{i+r}\right) - \zeta_{3} \right] + 3\operatorname{Li}_{3}\left(-\frac{z}{1-z}\right) + 2 \left[\log^{3}\left(\frac{1}{2}(1-ir)\right) + \log^{3}\left(\frac{1}{2}(1+ir)\right) \right] \\ &- 3 \left(2\log(ir) - i\pi \right) \log^{2}\left(\frac{1-ir}{1+ir}\right) - \pi^{2} \left(\log\left(\frac{1}{2}(1-ir)\right) + \log\left(\frac{1}{2}(1+ir)\right) \right), \end{split}$$
(B.3)

where $r = \sqrt{z}/\sqrt{1-z}$. The function $g_5^{(2)}$ is real-valued in $z = ir, \bar{z} = -ir$ and is known as the Bloch-Wigner function. The building block functions in eq. (B.3) and their specific combinations in eq. (B.2) are identical to those appearing in the $B_{qq_{int}}$ term of the standard EEC [17]. This is not surprising, since both the standard EEC and the $Hq\bar{q}$ EEC are quarkinitiated observables.

As far as the asymptotics is concerned, in the collinear limit $B_{Hq\bar{q},qq_{\text{int}}}$ reads

$$B_{Hq\bar{q},qq_{\text{int}}} = \frac{1}{z} \left(\frac{\zeta_3}{2} - \frac{43\zeta_2}{24} + \frac{8011}{3456} \right) + \left(5\zeta_2 - \frac{59011}{7200} \right) \log(z) - \frac{31\zeta_3}{2} + \frac{727\zeta_2}{120} + \frac{3711491}{432000} + \mathcal{O}(z).$$
(B.4)

We observe that the leading power terms (i.e. the coefficient of 1/z in eq. (B.4)) are the same as the corresponding terms of the standard EEC [17]. These terms can be predicted by the jet calculus approach at the next-to-leading logarithm (NLL) accuracy [117].

Looking at the back-to-back limit by expanding $B_{Hq\bar{q},qqint}$ up to next-to-leading power

$$B_{Hq\bar{q},qq_{\text{int}}} = \frac{1}{1-z} \left(-\frac{\zeta_3}{2} + \frac{3\zeta_2}{4} - \frac{13}{16} \right) + \left(\frac{51\zeta_2}{4} - \frac{137}{8} \right) \log(1-z) + \frac{5}{8} \log^2(1-z) - 34\zeta_3 - 15\zeta_2 \log(2) + \frac{889\zeta_2}{24} + \frac{557}{96} + \mathcal{O}(1-z) ,$$
(B.5)

we again find that the coefficient of 1/(1-z) precisely reproduces the corresponding results for the standard EEC [17].

References

 ALEPH collaboration, Studies of QCD at e⁺e⁻ centre-of-mass energies between 91-GeV and 209-GeV, Eur. Phys. J. C35 (2004) 457.

- [2] DELPHI collaboration, The Measurement of α_s from event shapes with the DELPHI detector at the highest LEP energies, Eur. Phys. J. C37 (2004) 1 [hep-ex/0406011].
- [3] L3 collaboration, Studies of hadronic event structure in e⁺e⁻ annihilation from 30-GeV to 209-GeV with the L3 detector, Phys. Rept. **399** (2004) 71 [hep-ex/0406049].
- [4] OPAL collaboration, Measurement of event shape distributions and moments in e⁺e⁻ → hadrons at 91-GeV - 209-GeV and a determination of alpha(s), Eur. Phys. J. C40 (2005) 287 [hep-ex/0503051].
- [5] SLD collaboration, Measurement of $\alpha_s(M_Z^2)$ from hadronic event observables at the Z0 resonance, Phys. Rev. **D51** (1995) 962 [hep-ex/9501003].
- [6] C. L. Basham, L. S. Brown, S. D. Ellis and S. T. Love, Energy Correlations in electron -Positron Annihilation: Testing QCD, Phys. Rev. Lett. 41 (1978) 1585.
- [7] S. Brandt, C. Peyrou, R. Sosnowski and A. Wroblewski, The Principal axis of jets. An Attempt to analyze high-energy collisions as two-body processes, Phys. Lett. 12 (1964) 57.
- [8] E. Farhi, A QCD Test for Jets, Phys. Rev. Lett. **39** (1977) 1587.
- [9] L. Clavelli and D. Wyler, Kinematical Bounds on Jet Variables and the Heavy Jet Mass Distribution, Phys. Lett. 103B (1981) 383.
- [10] P. E. L. Rakow and B. R. Webber, Transverse Momentum Moments of Hadron Distributions in QCD Jets, Nucl. Phys. B191 (1981) 63.
- [11] R. K. Ellis and B. R. Webber, QCD Jet Broadening in Hadron Hadron Collisions, Conf. Proc. C860623 (1986) 74.
- [12] S. Catani, G. Turnock and B. R. Webber, Jet broadening measures in e⁺e⁻ annihilation, Phys. Lett. B295 (1992) 269.
- [13] G. Parisi, Super Inclusive Cross-Sections, Phys. Lett. 74B (1978) 65.
- [14] J. F. Donoghue, F. E. Low and S.-Y. Pi, Tensor Analysis of Hadronic Jets in Quantum Chromodynamics, Phys. Rev. D20 (1979) 2759.
- [15] S. Catani, Y. L. Dokshitzer, M. Olsson, G. Turnock and B. R. Webber, New clustering algorithm for multi - jet cross-sections in e⁺e⁻ annihilation, Phys. Lett. B269 (1991) 432.
- [16] J. M. Henn, What can we learn about QCD and collider physics from N = 4 super Yang-Mills?, 2006.00361.
- [17] L. J. Dixon, M.-X. Luo, V. Shtabovenko, T.-Z. Yang and H. X. Zhu, Analytical Computation of Energy-Energy Correlation at Next-to-Leading Order in QCD, Phys. Rev. Lett. 120 (2018) 102001 [1801.03219].
- [18] M.-X. Luo, V. Shtabovenko, T.-Z. Yang and H. X. Zhu, Analytic Next-To-Leading Order Calculation of Energy-Energy Correlation in Gluon-Initiated Higgs Decays, JHEP 06 (2019) 037 [1903.07277].
- [19] A. V. Belitsky, S. Hohenegger, G. P. Korchemsky, E. Sokatchev and A. Zhiboedov, From correlation functions to event shapes, Nucl. Phys. B884 (2014) 305 [1309.0769].
- [20] A. V. Belitsky, S. Hohenegger, G. P. Korchemsky, E. Sokatchev and A. Zhiboedov, Event shapes in N = 4 super-Yang-Mills theory, Nucl. Phys. B884 (2014) 206 [1309.1424].
- [21] A. V. Belitsky, S. Hohenegger, G. P. Korchemsky, E. Sokatchev and A. Zhiboedov,

Energy-Energy Correlations in N = 4 Supersymmetric Yang-Mills Theory, Phys. Rev. Lett. **112** (2014) 071601 [1311.6800].

- [22] J. M. Henn, E. Sokatchev, K. Yan and A. Zhiboedov, Energy-energy correlation in N=4 super Yang-Mills theory at next-to-next-to-leading order, Phys. Rev. D100 (2019) 036010 [1903.05314].
- [23] M. Kologlu, P. Kravchuk, D. Simmons-Duffin and A. Zhiboedov, The light-ray OPE and conformal colliders, 1905.01311.
- [24] G. P. Korchemsky, Energy correlations in the end-point region, JHEP 01 (2020) 008 [1905.01444].
- [25] I. Moult, G. Vita and K. Yan, Subleading power resummation of rapidity logarithms: the energy-energy correlator in $\mathcal{N} = 4$ SYM, JHEP **07** (2020) 005 [1912.02188].
- [26] J. M. Maldacena, The Large N limit of superconformal field theories and supergravity, Int. J. Theor. Phys. 38 (1999) 1113 [hep-th/9711200].
- [27] D. M. Hofman and J. Maldacena, Conformal collider physics: Energy and charge correlations, JHEP 05 (2008) 012 [0803.1467].
- [28] L. J. Dixon, I. Moult and H. X. Zhu, Collinear limit of the energy-energy correlator, Phys. Rev. D100 (2019) 014009 [1905.01310].
- [29] K. Konishi, A. Ukawa and G. Veneziano, A Simple Algorithm for QCD Jets, Phys. Lett. 78B (1978) 243.
- [30] K. Konishi, A. Ukawa and G. Veneziano, On the Transverse Spread of QCD Jets, Phys. Lett. 80B (1979) 259.
- [31] I. Moult and H. X. Zhu, Simplicity from Recoil: The Three-Loop Soft Function and Factorization for the Energy-Energy Correlation, JHEP 08 (2018) 160 [1801.02627].
- [32] J. C. Collins and D. E. Soper, Back-To-Back Jets in QCD, Nucl. Phys. B193 (1981) 381.
- [33] J. C. Collins and D. E. Soper, Back-To-Back Jets: Fourier Transform from B to K-Transverse, Nucl. Phys. B197 (1982) 446.
- [34] J. Kodaira and L. Trentadue, Summing Soft Emission in QCD, Phys. Lett. 112B (1982) 66.
- [35] D. de Florian and M. Grazzini, The Back-to-back region in e⁺e⁻ energy-energy correlation, Nucl. Phys. B704 (2005) 387 [hep-ph/0407241].
- [36] Z. Tulipánt, A. Kardos and G. Somogyi, Energy-energy correlation in electron-positron annihilation at NNLL + NNLO accuracy, Eur. Phys. J. C77 (2017) 749 [1708.04093].
- [37] M. A. Ebert, B. Mistlberger and G. Vita, The Energy-Energy Correlation in the back-to-back limit at N³LO and N³LL', 2012.07859.
- [38] K. G. Chetyrkin and F. V. Tkachov, Integration by Parts: The Algorithm to Calculate beta Functions in 4 Loops, Nucl. Phys. B192 (1981) 159.
- [39] F. V. Tkachov, A Theorem on Analytical Calculability of Four Loop Renormalization Group Functions, Phys. Lett. 100B (1981) 65.
- [40] A. V. Kotikov, Differential equation method: The Calculation of N point Feynman diagrams, Phys. Lett. B267 (1991) 123.
- [41] A. V. Kotikov, Differential equations method: New technique for massive Feynman diagrams calculation, Phys. Lett. B254 (1991) 158.

- [42] A. V. Kotikov, Differential equations method: The Calculation of vertex type Feynman diagrams, Phys. Lett. B259 (1991) 314.
- [43] Z. Bern, L. J. Dixon and D. A. Kosower, Dimensionally regulated pentagon integrals, Nucl. Phys. B412 (1994) 751 [hep-ph/9306240].
- [44] E. Remiddi, Differential equations for Feynman graph amplitudes, Nuovo Cim. A110 (1997) 1435 [hep-th/9711188].
- [45] T. Gehrmann and E. Remiddi, Differential equations for two loop four point functions, Nucl. Phys. B580 (2000) 485 [hep-ph/9912329].
- [46] V. Del Duca, C. Duhr, A. Kardos, G. Somogyi and Z. Trócsányi, Three-Jet Production in Electron-Positron Collisions at Next-to-Next-to-Leading Order Accuracy, Phys. Rev. Lett. 117 (2016) 152004 [1603.08927].
- [47] G. Somogyi, Z. Trocsanyi and V. Del Duca, A Subtraction scheme for computing QCD jet cross sections at NNLO: Regularization of doubly-real emissions, JHEP 01 (2007) 070 [hep-ph/0609042].
- [48] G. Somogyi and Z. Trocsanyi, A Subtraction scheme for computing QCD jet cross sections at NNLO: Regularization of real-virtual emission, JHEP 01 (2007) 052 [hep-ph/0609043].
- [49] U. Aglietti, V. Del Duca, C. Duhr, G. Somogyi and Z. Trocsanyi, Analytic integration of real-virtual counterterms in NNLO jet cross sections. I., JHEP 09 (2008) 107 [0807.0514].
- [50] S. Catani and M. H. Seymour, The Dipole formalism for the calculation of QCD jet cross-sections at next-to-leading order, Phys. Lett. B378 (1996) 287 [hep-ph/9602277].
- [51] S. Catani and M. H. Seymour, A General algorithm for calculating jet cross-sections in NLO QCD, Nucl. Phys. B485 (1997) 291 [hep-ph/9605323].
- [52] Z. Nagy, Three jet cross-sections in hadron hadron collisions at next-to-leading order, Phys. Rev. Lett. 88 (2002) 122003 [hep-ph/0110315].
- [53] Z. Nagy, Next-to-leading order calculation of three jet observables in hadron hadron collision, Phys. Rev. D68 (2003) 094002 [hep-ph/0307268].
- [54] A. Gehrmann-De Ridder, T. Gehrmann, E. W. N. Glover and G. Heinrich, *EERAD3:* Event shapes and jet rates in electron-positron annihilation at order α_s^3 , Comput. Phys. Commun. 185 (2014) 3331 [1402.4140].
- [55] A. Ali, E. Pietarinen and W. J. Stirling, Transverse Energy-energy Correlations: A Test of Perturbative QCD for the Proton - Anti-proton Collider, Phys. Lett. 141B (1984) 447.
- [56] A. Ali, F. Barreiro, J. Llorente and W. Wang, Transverse Energy-Energy Correlations in Next-to-Leading Order in α_s at the LHC, Phys. Rev. D86 (2012) 114017 [1205.1689].
- [57] A. Ali, G. Li, W. Wang and Z.-P. Xing, Transverse energy-energy correlations of jets in the electron-proton deep inelastic scattering at HERA, Eur. Phys. J. C80 (2020) 1096 [2008.00271].
- [58] A. Gao, H. T. Li, I. Moult and H. X. Zhu, Precision QCD Event Shapes at Hadron Colliders: The Transverse Energy-Energy Correlator in the Back-to-Back Limit, Phys. Rev. Lett. 123 (2019) 062001 [1901.04497].
- [59] H. T. Li, I. Vitev and Y. J. Zhu, Transverse-Energy-Energy Correlations in Deep Inelastic Scattering, JHEP 11 (2020) 051 [2006.02437].

- [60] H. Chen, M.-X. Luo, I. Moult, T.-Z. Yang, X. Zhang and H. X. Zhu, Three point energy correlators in the collinear limit: symmetries, dualities and analytic results, JHEP 08 (2020) 028 [1912.11050].
- [61] H. Chen, I. Moult and H. X. Zhu, Quantum Interference in Jet Substructure from Spinning Gluons, 2011.02492.
- [62] D. Chicherin, J. M. Henn, E. Sokatchev and K. Yan, From correlation functions to event shapes in QCD, 2001.10806.
- [63] C.-H. Chang, M. Kologlu, P. Kravchuk, D. Simmons-Duffin and A. Zhiboedov, Transverse spin in the light-ray OPE, 2010.04726.
- [64] H. Chen, I. Moult, X. Zhang and H. X. Zhu, Rethinking jets with energy correlators: Tracks, resummation, and analytic continuation, Phys. Rev. D102 (2020) 054012 [2004.11381].
- [65] R. Gonzo and A. Pokraka, Light-ray operators, detectors and gravitational event shapes, 2012.01406.
- [66] A. Kardos, G. Somogyi and A. Verbytskyi, Determination of α_S beyond NNLO using event shape moments, 2009.00281.
- [67] CEPC STUDY GROUP collaboration, CEPC Conceptual Design Report: Volume 1 Accelerator, 1809.00285.
- [68] CEPC STUDY GROUP collaboration, CEPC Conceptual Design Report: Volume 2 -Physics & Detector, 1811.10545.
- [69] T. Behnke, J. E. Brau, B. Foster, J. Fuster, M. Harrison, J. M. Paterson et al., The International Linear Collider Technical Design Report - Volume 1: Executive Summary, 1306.6327.
- [70] H. Baer, T. Barklow, K. Fujii, Y. Gao, A. Hoang, S. Kanemura et al., The International Linear Collider Technical Design Report - Volume 2: Physics, 1306.6352.
- [71] TLEP DESIGN STUDY WORKING GROUP collaboration, First Look at the Physics Case of TLEP, JHEP 01 (2014) 164 [1308.6176].
- [72] M. Aicheler, P. Burrows, M. Draper, T. Garvey, P. Lebrun, K. Peach et al., A Multi-TeV Linear Collider Based on CLIC Technology, .
- [73] R. Franceschini et al., The CLIC Potential for New Physics, 1812.02093.
- [74] F. Wilczek, Decays of Heavy Vector Mesons Into Higgs Particles, Phys. Rev. Lett. 39 (1977) 1304.
- [75] M. A. Shifman, A. I. Vainshtein and V. I. Zakharov, Remarks on Higgs Boson Interactions with Nucleons, Phys. Lett. 78B (1978) 443.
- [76] T. Inami, T. Kubota and Y. Okada, Effective Gauge Theory and the Effect of Heavy Quarks in Higgs Boson Decays, Z. Phys. C18 (1983) 69.
- [77] B. A. Kniehl and M. Spira, Low-energy theorems in Higgs physics, Z. Phys. C69 (1995) 77 [hep-ph/9505225].
- [78] P. A. Baikov, K. G. Chetyrkin and J. H. Kuhn, Scalar correlator at O(α⁴_s), Higgs decay into b-quarks and bounds on the light quark masses, Phys. Rev. Lett. 96 (2006) 012003 [hep-ph/0511063].

- [79] J. Davies, M. Steinhauser and D. Wellmann, Completing the hadronic Higgs boson decay at order α_s^4 , Nucl. Phys. B **920** (2017) 20 [1703.02988].
- [80] F. Herzog, B. Ruijl, T. Ueda, J. Vermaseren and A. Vogt, On Higgs decays to hadrons and the R-ratio at N⁴LO, JHEP 08 (2017) 113 [1707.01044].
- [81] C. Anastasiou, F. Herzog and A. Lazopoulos, The fully differential decay rate of a Higgs boson to bottom-quarks at NNLO in QCD, JHEP 03 (2012) 035 [1110.2368].
- [82] V. Del Duca, C. Duhr, G. Somogyi, F. Tramontano and Z. Trócsányi, Higgs boson decay into b-quarks at NNLO accuracy, JHEP 04 (2015) 036 [1501.07226].
- [83] R. Mondini, M. Schiavi and C. Williams, N³LO predictions for the decay of the Higgs boson to bottom quarks, JHEP 06 (2019) 079 [1904.08960].
- [84] W. Bernreuther, L. Chen and Z.-G. Si, Differential decay rates of CP-even and CP-odd Higgs bosons to top and bottom quarks at NNLO QCD, JHEP 07 (2018) 159 [1805.06658].
- [85] R. Mondini and C. Williams, $H \rightarrow b\bar{b}j$ at next-to-next-to-leading order accuracy, JHEP 06 (2019) 120 [1904.08961].
- [86] J. Gao, Higgs boson decay into four bottom quarks in the SM and beyond, JHEP 08 (2019) 174 [1905.04865].
- [87] J. Gao, Y. Gong, W.-L. Ju and L. L. Yang, Thrust distribution in Higgs decays at the next-to-leading order and beyond, JHEP 03 (2019) 030 [1901.02253].
- [88] S. Alioli, A. Broggio, A. Gavardi, S. Kallweit, M. A. Lim, R. Nagar et al., Resummed predictions for hadronic Higgs boson decays, 2009.13533.
- [89] P. A. Baikov, K. G. Chetyrkin and J. H. Kühn, Five-Loop Running of the QCD coupling constant, Phys. Rev. Lett. 118 (2017) 082002 [1606.08659].
- [90] K. G. Chetyrkin, Correlator of the quark scalar currents and $\Gamma tot(H \to hadrons)$ at $O(\alpha_s^3)$ in pQCD, Phys. Lett. **B390** (1997) 309 [hep-ph/9608318].
- [91] E. Panzer, Algorithms for the symbolic integration of hyperlogarithms with applications to Feynman integrals, Comput. Phys. Commun. 188 (2015) 148 [1403.3385].
- [92] C. Anastasiou and K. Melnikov, Higgs boson production at hadron colliders in NNLO QCD, Nucl. Phys. B646 (2002) 220 [hep-ph/0207004].
- [93] C. Anastasiou, L. J. Dixon, K. Melnikov and F. Petriello, Dilepton rapidity distribution in the Drell-Yan process at NNLO in QCD, Phys. Rev. Lett. 91 (2003) 182002 [hep-ph/0306192].
- [94] J. M. Henn, Multiloop integrals in dimensional regularization made simple, Phys. Rev. Lett. 110 (2013) 251601 [1304.1806].
- [95] P. Nogueira, Automatic Feynman graph generation, J. Comput. Phys. 105 (1993) 279.
- [96] T. Hahn, Generating Feynman diagrams and amplitudes with FeynArts 3, Comput. Phys. Commun. 140 (2001) 418 [hep-ph/0012260].
- [97] R. Mertig, M. Bohm and A. Denner, FEYN CALC: Computer algebraic calculation of Feynman amplitudes, Comput. Phys. Commun. 64 (1991) 345.
- [98] V. Shtabovenko, R. Mertig and F. Orellana, New Developments in FeynCalc 9.0, Comput. Phys. Commun. 207 (2016) 432 [1601.01167].

- [99] V. Shtabovenko, R. Mertig and F. Orellana, FeynCalc 9.3: New features and improvements, Comput. Phys. Commun. 256 (2020) 107478 [2001.04407].
- [100] J. A. M. Vermaseren, New features of FORM, math-ph/0010025.
- [101] T. van Ritbergen, A. N. Schellekens and J. A. M. Vermaseren, Group theory factors for Feynman diagrams, Int. J. Mod. Phys. A14 (1999) 41 [hep-ph/9802376].
- [102] V. Shtabovenko, FeynHelpers: Connecting FeynCalc to FIRE and Package-X, Comput. Phys. Commun. 218 (2017) 48 [1611.06793].
- [103] H. H. Patel, Package-X: A Mathematica package for the analytic calculation of one-loop integrals, Comput. Phys. Commun. 197 (2015) 276 [1503.01469].
- [104] H. H. Patel, Package-X 2.0: A Mathematica package for the analytic calculation of one-loop integrals, Comput. Phys. Commun. 218 (2017) 66 [1612.00009].
- [105] R. N. Lee, Presenting LiteRed: a tool for the Loop InTEgrals REDuction, 1212.2685.
- [106] A. V. Smirnov, FIRE5: a C++ implementation of Feynman Integral REduction, Comput. Phys. Commun. 189 (2015) 182 [1408.2372].
- [107] A. V. Smirnov and F. S. Chuharev, FIRE6: Feynman Integral REduction with Modular Arithmetic, 1901.07808.
- [108] T. Gehrmann and D. Kara, The Hbb form factor to three loops in QCD, JHEP 09 (2014) 174 [1407.8114].
- [109] Y. L. Dokshitzer, G. Marchesini and B. R. Webber, Nonperturbative effects in the energy energy correlation, JHEP 07 (1999) 012 [hep-ph/9905339].
- [110] G. Cullen et al., GOSAM-2.0: a tool for automated one-loop calculations within the Standard Model and beyond, Eur. Phys. J. C74 (2014) 3001 [1404.7096].
- [111] S. Catani, S. Dittmaier, M. H. Seymour and Z. Trocsanyi, The Dipole formalism for next-to-leading order QCD calculations with massive partons, Nucl. Phys. B627 (2002) 189 [hep-ph/0201036].
- [112] S. Frixione, P. Nason and C. Oleari, Matching NLO QCD computations with Parton Shower simulations: the POWHEG method, JHEP 11 (2007) 070 [0709.2092].
- [113] S. Alioli, P. Nason, C. Oleari and E. Re, A general framework for implementing NLO calculations in shower Monte Carlo programs: the POWHEG BOX, JHEP 06 (2010) 043 [1002.2581].
- [114] T. Sjöstrand, S. Ask, J. R. Christiansen, R. Corke, N. Desai, P. Ilten et al., An introduction to PYTHIA 8.2, Comput. Phys. Commun. 191 (2015) 159 [1410.3012].
- [115] P. Skands, S. Carrazza and J. Rojo, Tuning PYTHIA 8.1: the Monash 2013 Tune, Eur. Phys. J. C74 (2014) 3024 [1404.5630].
- [116] F. An et al., Precision Higgs physics at the CEPC, Chin. Phys. C43 (2019) 043002
 [1810.09037].
- [117] J. M. Campbell and E. W. N. Glover, Double unresolved approximations to multiparton scattering amplitudes, Nucl. Phys. B527 (1998) 264 [hep-ph/9710255].