

Acting Selfish for the Good of All: Contextual Bandits for Resource-Efficient Transmission of Vehicular Sensor Data

Benjamin Sliwa

Communication Networks Institute TU Dortmund University, Germany 44227

benjamin.sliwa@tu-dortmund.de

Rick Adam

Communication Networks Institute TU Dortmund University, Germany 44227

rick.adam@tu-dortmund.de

Christian Wietfeld

Communication Networks Institute TU Dortmund University, Germany 44227

christian.wietfeld@tu-dortmund.de

ABSTRACT

In this work, we present Black Spot-aware Contextual Bandit (BS-CB) as a novel client-based method for resource-efficient opportunistic transmission of delay-tolerant vehicular sensor data. BS-CB applies a hybrid approach which brings together all major machine learning disciplines - supervised, unsupervised, and reinforcement learning - in order to autonomously schedule vehicular sensor data transmissions with respect to the expected resource efficiency. Within a comprehensive real world performance evaluation in the public cellular networks of three Mobile Network Operators (MNOs), it is found that 1) The average uplink data rate is improved by 125%-195% 2) The apparently selfish goal of data rate optimization reduces the amount of occupied cell resources by 84%-89% 3) The average transmission-related power consumption can be reduced by 53%-75% 4) The price to pay is an additional buffering delay due to the opportunistic medium access strategy.

CCS CONCEPTS

•Networks → Network resources allocation; Network performance modeling; Network measurement; Mobile networks; •Computing **methodologies** → *Mobile agents; Machine learning; Reinforcement* learning; Classification and regression trees;

1 INTRODUCTION

Vehicular crowdsensing [22] is an emerging data acquisition paradigm which utilizes the various sensing and communication capabilities of modern vehicles and exploits their mobility for achieving dynamic sensor coverage of large regions. While it is expected that vehicular big data will stimulate the development of a multitude of novel data-driven services [23], the increase in massive Machine-type Communication (mMTC) represents a massive challenge for the cellular network where different users compete among the available cell resources. An important observation which motivated our work is the high variance of the resource efficiency of data transmissions along the vehicular trajectories. On the one hand, vehicles encounter periods of high network quality - also referred to as connectivity hotspots - where data transmissions are performed highly resource efficiently. On the other hand, they are also subject to low channel quality periods and encounter network congestion. Here, the mobile User Equipment (UE) applies a low Modulation and Coding Scheme (MCS) in order to avoid packet errors and retransmissions. Moreover, also the power consumption is often highly increased as the mobile UE needs to apply a high transmission power to compensate challenging path loss situations.

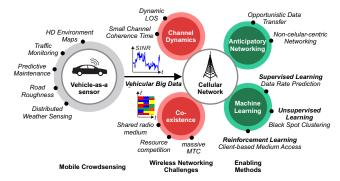


Figure 1: Overview about Applications, Challenges, and Solution Approaches For Vehicular Crowdsensing

Since conventional data transfer methods access the radio medium periodically - without considering the channel conditions - a large amount of resources is spend on improving the reliability of the data transfer.

Non-cellular-centric networking is an emerging research field where client devices become part of the network fabric and participate explicitly or implicitly in network management functions [7]. Client-based opportunistic data transfer for delay-tolerant applications schedule vehicular sensor data transmissions with respect to the expected resource efficiency: Acquired data is buffered locally until the mobility-dependent channel quality is considered sufficient. Due to the buffering-related delaying of the data transfer, this approach cannot be applied for safety-criticial data such as cooperate awareness messaging. However, since many vehicle-asa-sensor applications - such as updates of High Definition (HD) environmental maps and traffic measurements - allow soft Age of Information (AoI) deadlines, opportunistic medium access is a promising candidate for utilizing the existing network resources in a more efficient way. Fig. 1 summarizes the applications, challenges, and solution approaches for vehicular crowdsensing in cellular net-

In this work, we present a novel client-based opportunistic data transmission scheme that relies on a combination of multiple learning models. The contributions are summarized as follows:

- BS-CB is a novel **hybrid machine learning**-enabled transmission scheme for resource efficient transfer of vehicular
- Black spot-aware networking: Exploitation of knowledge about the geospatially-dependent uncertainties of the prediction model.
- **Real world** performance evaluation and comparison of the novel approach to existing methods

The remainder of the paper is structured as follows. After discussing the related work in Sec. 2, we present the proposed BS-CB in Sec. 3. Afterwards, an overview about the methodological aspects is given in Sec. 4. Finally, detailed results of real world experiments and data-driven simulations are provided in Sec. 5.

2 RELATED WORK

Anticipatory networking [6] is a novel communications paradigm which aims to optimize decision processes within mobile communication systems through proactive consideration of *context* information. Due to the inherent interdependency of mobility and radio propagation dynamics, highly mobile systems such as vehicular networks are expected to benefit significantly from this form of network optimization. As pointed out by a recent report of the 5G Automotive Association (5GAA) [2], *predictive Quality of Service (QoS)* along the vehicular trajectories will a key enabler for future connected and automated driving.

Machine learning allows to expose hidden interdependencies between measurable variables and represents a key enabler for anticipatory networking. Machine learning models can be characterized into three major categories: *Supervised learning* techniques train a model f on a training data set X with *labeled* data Y such that $f: X \to Y$. Afterwards, the trained model can be utilized to make *predictions* on unlabeled data sets. *Unsupervised learning* is applied to detect patterns in unlabeled data sets. This allows to cluster data points with similar characteristics, e.g., through application of the popular k-means [4] method. *Reinforcement learning* is an important step towards *zero touch optimization* of wireless communication systems. Hereby, *agents* learn autonomous decision making by performing *actions* within an *environment* through observation of the resulting *rewards*.

A detailed summary about models and applications related to research questions in the wireless communication domain is given by the authors of [21]. Within the emerging 5G networks, the integration of machine learning methods mainly focuses on the network infrastructure side. Manifestations of this development can be seen in the Network Data Analytics Function (NWDAF) [1] for network load assessment (e.g., for dynamic slicing) and in the architectural framework defined by the International Telecommunication Union (ITU) [12] for utilizing machine learning-based network management. It is expected that the trend of replacing mathematical models by machine learning functions will continue further and ultimately lead to *pervasive* machine learning in future networks such as 6G [3].

Different research works (e.g., [10, 19]) have analyzed client-based data rate prediction for mobile networks based on network indicator measurements. An important observation is that Classification and Regression Tree (CART)-based methods such as Random Forests (RFs) [5] often achieve a better prediction accuracy than more complex methods such as *deep learning* which require a significantly higher amount of training data in order to overcome the *curse of dimensionality* [24].

The advancements in machine learning-enabled networking have also catalyzed the emergence of novel performance analysis methods that focus on end-to-end modeling of wireless communication systems. In this work, we apply a corresponding setup for training

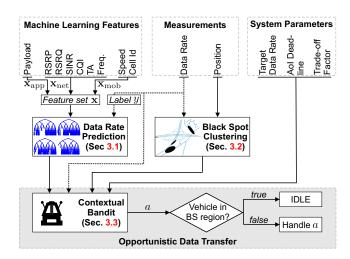


Figure 2: Overall System Architecture Model

and parameterizing the reinforcement learning-based transmission scheme (see Sec. 4): Data-driven Network Simulation (DDNS) [18] is a novel machine learning-enabled simulation method which provides fast and accurate modeling of end-to-end performance indicators in concrete evaluation scenarios by replaying empirical context traces. Hereby, multiple prediction models are applied jointly in order to learn the end-to-end behavior of a target performance indicator as well as the statistical derivations between prediction model and ground truth measurements.

3 PROPOSED HYBRID MACHINE LEARNING APPROACH

The overall system architecture model of the proposed solution approach is shown in Fig. 2. Instead of using a multi-dimensional feature vector of raw context measurements for the autonomous decision making, we use an intermediate supervised learning step to forecast the currently achievable data rate in order to reduce the dimensionality of the learning problem. Moreover, knowledge about the geospatial dependency of the prediction errors is utilized to improve the opportunistic data transfer process. In the following, the different modules are explained in further details.

3.1 Supervised Learning for Data Rate Prediction

The overall feature set \mathbf{x} is composed of measurements from different context domains

- Network features x_{net}: Reference Signal Received Power (RSRP), Reference Signal Received Quality (RSRQ), Signal-to-interference-plus-noise Ratio (SINR), Channel Quality Indicator (CQI), Timing Advance (TA) and carrier frequency
- Mobility features x_{mob}: Speed of the vehicle and cell id of the connected evolved Node B (eNB)
- Application features x_{app}: Payload size of the data packet to be transmitted

Due to the findings of the in-depth comparison of different data rate prediction models in [18], we apply a RF model for predicting the currently achievable data rate as $\tilde{S} = f_{RF}(\mathbf{x})$.

3.2 Unsupervised Learning for Black Spot Clustering

In previous work [20], we have pointed out that the achievable accuracy of prediction models has a geospatial dependency: Artifacts in the observed prediction performance often occur cluster-wise and are mostly related to effects which are not covered by the feature set (e.g., handovers, short term link loss). Although this knowledge does not allow us to compensate the undesired effects, it can be utilized as a measurement of trust into the prediction model in order to strengthen the robustness of the context-aware data transfer. With respect to its usage in traffic safety, where the term black spot corresponds to a geographical region with an increased probability for collisions, we migrate its usage to the wireless communications domain and use it as a description for geographical regions with exceptional high prediction uncertainty.

The black spot-aware approach is divided into two phases:

Offline data analysis: At first, k-means [4] is applied to perform a geo-spatial clustering of the data points into a total amount of N_c clusters. For each cluster c with N cluster points, the Root Mean Squared Error (RMSE) is calculated based on the difference between predictions \tilde{S} and measurements S as

RMSE =
$$\sqrt{\frac{\sum_{i=1}^{N} \left(\tilde{S}_i - S_i\right)^2}{N}}$$
. (1)

If the computed value exceeds a defined threshold RMSE $_{\rm max}$, the cluster c is considered as a *black spot cluster*. Finally, all black spots clusters are fitted to ellipses based on the dominant intra-cluster distance vector. Fig. 3 summarizes different steps for of the black spot cluster determination.

Online application: For the later exploitation of the derived knowledge by the reinforcement learning-based data transmission, a vehicle needs to know if it is currently within a black spot region. For a given cartesian point P, an intersection test for an α -rotated ellipse centered at P_0 is performed as

$$\frac{(c \cdot \mathbf{v}.x + s \cdot \mathbf{v}.y)^2}{a^2} + \frac{(s \cdot \mathbf{v}.x - c \cdot \mathbf{v}.y)^2}{b^2} \le 1$$
 (2)

with $\mathbf{v} = \mathbf{P} - \mathbf{P_0}$, $c = \cos \alpha$, and $s = \sin \alpha$. An example for the black spot regions for *MNO A* on the considered evaluation track is shown in Fig. 4.

3.3 Reinforcement Learning for Opportunistic Data Transfer

The actual opportunistic data transfer process is represented by a Linear Upper Confidence Bound (LinUCB) [13] contextual bandit with two *arms* which correspond to the possible *actions*:

- a_{IDLE} delays the data transfer in favor of an expected resource efficiency improvement in the future. Acquired sensor data is buffered locally.
- $\bullet \;\; a_{TX}$ transmits the whole data buffer.

The context-aware arm selection process is modeled as

$$a_{t} = \underset{a \in A_{t}}{\operatorname{arg max}} \left(\underbrace{\hat{\theta}_{a}^{T} \mathbf{x}_{t,a}}_{\text{Estimated reward}} + \underbrace{\alpha \sqrt{\mathbf{x}_{t,a}^{T} \mathbf{A}_{a}^{-1} \mathbf{x}_{t,a}}}_{\text{UCB } \mathbf{C}_{a}} \right)$$
(3)

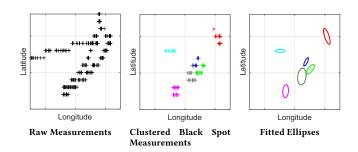


Figure 3: Steps for the Determination of Black Spot Regions

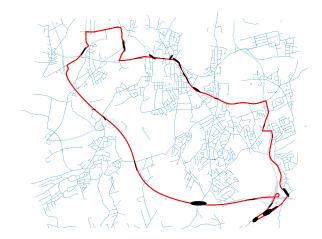


Figure 4: Resulting Black Spot Regions for MNO A on the Evaluation Track (Map: OpenStreetMap contributors, CC BY-SA)

whereas the estimated arm reward is derived through ridge regression with $\hat{\theta}_a$ being the regression coefficients and $\mathbf{x}_{t,a} = \{\tilde{S}(t), \Delta t\}$ being the d-dimensional feature vector for arm a in time step t.

The parameter $\alpha=1+\sqrt{\frac{\ln(2/\delta)}{2}}$ controls the degree of exploration based on the only system parameter δ . For the Upper Confidence Bound (UCB) part, $\mathbf{A}_a=\mathbf{D}_a^T\mathbf{D}_a+\mathbf{I}_a$ consists of a d-dimensional identity matrix \mathbf{I}_a and \mathbf{D}_a as a $m\times d$ matrix that contains the m rows of training inputs.

After performing either the TX or the IDLE action, a real-valued reward r_t is observed and the regression coefficients are updated as:

$$\hat{\theta}_a \leftarrow \mathbf{A}_a^{-1} \mathbf{b}_a \tag{4}$$

with

$$\mathbf{b}_{a_t} \leftarrow \mathbf{b}_{a_t} + r_t \mathbf{x}_{t, a_t} \tag{5}$$

whereas \mathbf{b}_{a_t} is set to a d-dimensional zero vector upon first initialization. The reward is calculated action-specific based on the corresponding reward functions:

$$r_{\text{TX}}(S, \Delta t) = \frac{\omega \cdot (\tilde{S} - S^*)}{S_{\text{max}}} + \frac{\Delta t \cdot (1 - \omega)}{\Delta t_{\text{max}}}$$
(6)

$$r_{\text{IDLE}}(\Delta t) = \begin{cases} \Omega & \Delta t \ge \Delta t_{\text{max}} \\ 0 & \text{else} \end{cases}$$
 (7)

whereas S^* represents an MNO-specific target data rate and $\Delta t_{\rm max}$ corresponds to an application-specific upper bound for the tolerable AoI. w is a trade-off parameter for controlling the focus on either data rate optimization or AoI focus. Ω is a negative number which is used as a *deadline violation punishment* in order to ensure that the TX action is immediately if the deadline is violated.

4 METHODOLOGY

A two-state methodological approach is applied: At first, a DDNS setup (see [18]) is utilized to train the reinforcement learning mechanism. Afterwards, we perform a real world measurement study for comparing the novel approach with different existing methods:

- **Periodic transfer** represents the typical Machine-type Communication (MTC) approach where data is transmitted based on a fixed interval (here $\Delta t = 10s$) without considering the current channel quality.
- Channel-aware Transmission (CAT) [11] is a probabilistic data transmissions scheme which uses the measured SINR for client-side scheduling of sensor data transmissions.
- Machine Learning CAT (ML-CAT) [15] is a machine learning-based extension to CAT. Instead of only using a single network quality indicator for the opportunistic medium access, ML-CAT uses the predicted data rate (similar to Sec. 3)
- Reinforcement Learning CAT (RL-CAT) [20] is a first reinforcement learning-enabled data transfer method which replaces the probabilistic medium access with *Q-learning*based decision making.

For the real world evaluation, we consider a 25 km long evaluation track which consists of highway and suburban parts. For each transmission scheme, five drive tests are performed where sensor is transmitted via Transmission Control Protocol (TCP) in the uplink through the cellular network of three different German MNOs. All transmissions are performed with an Android-based UE (Samsung Galaxy S5 Neo, Model SM-G903F). The applied BS-CB parameters are summarized in Tab. 1.

Table 1: Default parameters of the evaluation setup

Parameter	Value
Maximum buffering time $\Delta t_{ m max}$	120 s
Trade-off factor w	0.9
Deadline violation punishment Ω	-1
Exploration parameter δ	0.1
Number of clusters N_c	100
MNO-specific black spot threshold RMSE $_{\rm max}$	3, 2.25, 2.5

The prediction models are learned with the Waikato Environment for Knowledge Analysis (WEKA)-based [9] Lightweight Machine Learning for IoT Systems (LIMITS) [17] framework which provides automatic generation of C/C++ code for the trained models. For unsupervised learning and the Gaussian Process Regression (GPR) models required for the DDNS setup, the *Statistics and Machine Learning Toolbox* of MATLAB is utilized.

For analyzing the communication-related power consumption of the UE, the most important indicator is the applied transmission

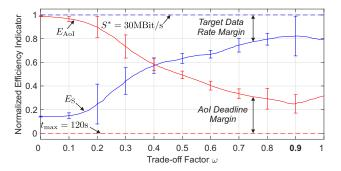


Figure 5: Controllable Trade-off Between Data Rate and AoI Optimization

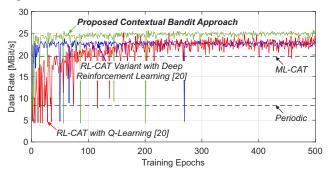


Figure 6: Convergence of the Reinforcement Learning Process

power $P_{\rm TX}$. Although Android-based UEs do not expose this information to the user space, it can be inferred from radio signal measurements due to a significant correlation with distance-dependent indicators such as RSRP [8]. In order to determine the power consumption as a function of the applied transmission power, we utilize laboratory measurements of the device-specific power consumption behavior. A deeper discussion about the applied method can be found in [15].

For calculating the network resource efficiency of the transmission schemes in the post processing, we revert the table lookup procedure described in [14]. Based on the CQI measurements, the required MCS and Transport Block Size (TBS) indices are obtained from a lookup table.

5 RESULTS

In this section, the results for the DDNS-based system optimization as well as for the real world performance evaluation are presented.

5.1 Parameterization and Convergence

As discussed in Sec. 3.3, opportunistic data transfer is subject to a fundamental trade-off between data rate and AoI optimization which can be controlled via the trade-off factor *w*. For the purpose of comparing the performance in both dimensions, we define two efficiency indicators:

- The **data rate efficiency** $E_S = \bar{S}/S^*$ measures how good the average data rate \bar{S} approaches the target data rate S^*
- The **AoI efficiency** $E_{\text{AoI}} = 1 \bar{\Delta}t/\Delta t_{\text{max}}$ is a measure for the margin between the average AoI and the deadline Δt_{max}

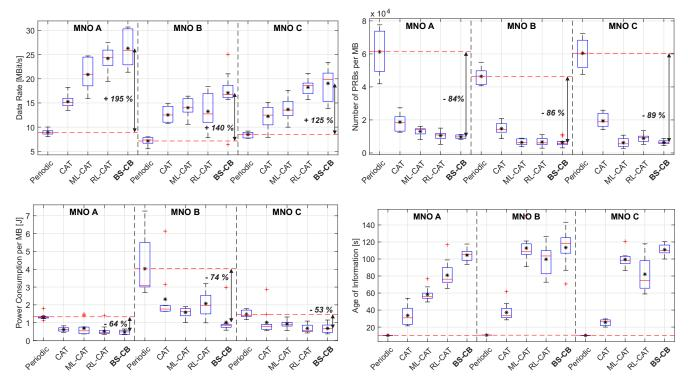


Figure 7: Performance Comparison of Opportunistic Transmission Schemes for Multiple MNOs

Fig. 5 shows the normalized behavior of both indicators for different values of w. Is can be seen that the data rate benefits from larger packets – which correspond to a lower AoI efficiency – in order to achieve a better payload-overhead ratio and a better compensation of the slow start mechanism of TCP. In the following, we focus our analysis on data rate optimization and assume w = 0.9.

Before the novel transmission scheme can be efficiently applied in the real world, the reinforcement learner needs to adjust its decision making through observation of a multitude of performed transmissions. For this purpose, we replay the measurements of [19] offline. Hereby, each *epoch* represents one virtual drive test on the evaluation track within the DDNS. Fig. 6 shows the resulting data rate of the proposed contextual bandit-based transmission scheme. For reference, the convergence behavior of a O-learning approach according to [20] and a deep reinforcement learning variant of the latter are shown. Hereby, the corresponding Artificial Neural Network (ANN) is set up according to [18] with two hidden layers and ten neurons per hidden layer. It can be seen that the proposed contextual bandit-based method achieves the highest absolute data rate and provides an early convergence which is reached after ~200 epochs. For the considered deep reinforcement learning and Q-learning methods, the final data rate of the converged system is significantly lower. Moreover, the Q-learning based approach shows a slow convergence behavior.

5.2 Real World Performance Comparison

The performance of the converged transmission schemes is now analyzed in a real world scenario (see Sec. 4). Fig. 7 shows multiple

performance indicators for the proposed transmission scheme as well as for the considered references. It can be observed that the resulting data rate is continuously improved through the different evolution stages of opportunistic data transfer: While the SINRaware CAT method already outperforms the periodic approach, the introduction of machine learning-based network quality assessment by ML-CAT leads to significant performance improvement. Ultimately, reinforcement learning-based autonomous decision making (RL-CAT and BS-CB) achieves the highest data rate values. For MNO A, BS-CB almost triples the resulting data rate. In addition, it can be seen that the apparently selfish goal of data rate optimization results in a significant reduction of MTC-related resource occupation - 84% to 89% - which contributes to a better overall coexistence of different resource-consuming entities within the network. As a side effect, also the power consumption of the mobile UE is reduced as the opportunistic transmission approaches implicitly prefer higher RSRP values which have a strong correlation with the applied transmission power [8]. For MNO B, it can be seen that the general power consumption level is much higher than for the other MNOs. In this scenario, the average distance to the eNBs is significantly higher for MNO B then for the other MNOs. As a result, a significantly higher transmission power is applied, which causes the mobile UE to be in a less power-efficient amplification stage for most of the time [8]. While the previous results have shown that opportunistic sensor data transfer allows to achieve significant improvements on the client and network side, the price to pay is an increased AoI – about nine times the AoI of the periodic approach - which is the result of the buffering delay. However, the proposed

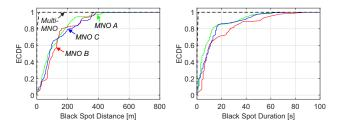


Figure 8: Black Spot Statistics

method allows to specify an upper limit for the acceptable AoI via the parameter Δt_{max} (see Sec. 3.3).

5.3 Side Effects of Black Spot-aware Communication

Since the black spot-aware data transfer avoids transmissions if the UE is within a black spot region, it causes an additional buffering delay. Therefore, we now investigate the times and distances the vehicles spend within the black spot regions. Fig. 8 shows the corresponding Empirical Cumulative Distribution Functions (ECDFs) for the three MNOs. In addition, the behavior of a potential future multi-MNO extension are shown where the vehicle dynamically changes the network if it is within a black spot region. For all MNOs, 50 % of the black spot regions spread no more than 100 m which only results in a slight additional delay. However, within the considered scenario, most of the black spots could be compensated through a multi-MNO approach which massively reduces the side effects of the black spot-aware approach.

6 CONCLUSION

In this paper, we presented BS-CB as a novel approach for opportunistic data transfer for vehicular sensor data. The proposed method makes use of a hybrid machine learning approach: Reinforcement learning is applied to autonomously schedule data transmissions with respect to the network quality based on data rate predictions. In addition, knowledge about geographically clustered black spot regions is utilized for avoiding transmissions with high prediction uncertainties. In a comprehensive real world evaluation, it was shown that the novel method not only achieves significant improvements for the uplink data rate and power consumption of the mobile UE, but also contributes to optimizing the resource efficiency of delay-tolerant MTC applications. In future work, we want to extend BS-CB with a multi-MNO strategy which allows dynamic network selection for compensating black spots regions. In addition, we plan to further analyze cooperative approaches where the network infrastructure actively distributes network load information to the mobile clients [16] - for data rate prediction in order to optimize the resulting accuracy. Moreover, we aim to move another step forward towards zero touch optimization through integration of online learning mechanisms for the data rate prediction. This would then allow the system to self-adapt to the *concept drift* caused by significant changes within the cellular network.

ACKNOWLEDGMENT

This work has been supported by the German Research Foundation (DFG) within the Collaborative Research Center SFB 876 "Providing Information by Resource-Constrained Analysis", project B4.

REFERENCES

- 3GPP. 2019. 3GPP TS 29.520 5G System; Network Data Analytics Services; Stage 3. Technical Report 29.520. 3rd Generation Partnership Project (3GPP).
- [2] 5GAA. 2020. White paper: Making 5G proactive and predictive for the automotive industry. Technical Report. 5G Automotive Association.
- [3] S. Ali, W. Saad, N. Rajatheva, K. Chang, D. Steinbach, B. Sliwa, C. Wietfeld, K. Mei, H. Shiri, H. Zepernick, T. M. C. Chu, I. Ahmad, J. Huusko, J. Suutala, S. Bhadauria, V. Bhatia, R. Mitra, S. Amuru, R. Abbas, B. Shao, M. Capobianco, G. Yu, M. Claes, T. Karvonen, M. Chen, M. Girnyk, and H. Malik. 2020. 6G white paper on machine learning in wireless communication networks.
- [4] D. Arthur and S. Vassilvitskii. 2007. k-means++: The advantages of careful seeding. In In Proceedings of the 18th Annual ACM-SIAM Symposium on Discrete Algorithms.
- [5] L. Breiman. 2001. Random forests. Mach. Learn. 45, 1 (oct, 2001), 5-32.
- [6] N. Bui, M. Cesana, S. A. Hosseini, Q. Liao, I. Malanchini, and J. Widmer. 2017. A survey of anticipatory mobile networking: Context-based classification, prediction methodologies, and optimization techniques. *IEEE Communications Surveys & Tutorials* (2017).
- [7] B. Coll-Perales, J. Gozalvez, and J. L. Maestre. 2019. 5G and beyond: Smart devices as part of the network fabric. *IEEE Network* 33, 4 (July 2019), 170–177.
- [8] R. Falkenberg, B. Sliwa, N. Piatkowski, and C. Wietfeld. 2018. Machine learning based uplink transmission power prediction for LTE and upcoming 5G networks using passive downlink indicators. In 2018 IEEE 88th Vehicular Technology Conference (VTC-Fall). Chicago, USA.
- [9] M. Hall, E. Frank, G. Holmes, B. Pfahringer, P. Reutemann, and I. H. Witten. 2009. The WEKA data mining software: An update. SIGKDD Explorations 11, 1 (2009), 10–18.
- [10] A. Herrera-Garcia, S. Fortes, E. Baena, J. Mendoza, C. Baena, and R. Barco. 2019. Modeling of key quality indicators for end-to-end network management: Preparing for 5G. IEEE Vehicular Technology Magazine 14, 4 (Dec 2019), 76–84.
- [11] C. Ide, B. Dusza, and C. Wietfeld. 2015. Client-based control of the interdependence between LTE MTC and human data traffic in vehicular environments. IEEE Transactions on Vehicular Technology 64, 5 (2015), 1856–1871.
- [12] ITU-T. 2019. Architectural framework for machine learning in future networks including IMT-2020. Recommendation Y.3172. International Telecommunication Union. Recommendation ITU-T Y.3172.
- [13] L. Li, W. Chu, J. Langford, and R. E. Schapire. 2010. A contextual-bandit approach to personalized news article recommendation. In Proceedings of the 19th International Conference on World Wide Web (WWW fi10). Association for Computing Machinery, New York, NY, USA, 661ff?/670.
- [14] K. Satoda, E. Takahashi, T. Onishi, T. Suzuki, D. Ohta, K. Kobayashi, and T. Murase. 2020. Passive method for estimating available throughput for autonomous offpeak data transfer. Wireless Communications and Mobile Computing 2020 (02 2020) 1–12
- [15] B. Sliwa, R. Falkenberg, T. Liebig, N. Piatkowski, and C. Wietfeld. 2019. Boosting vehicle-to-cloud communication by machine learning-enabled context prediction. IEEE Transactions on Intelligent Transportation Systems (Jul 2019).
- [16] B. Sliwa, R. Falkenberg, and C. Wietfeld. 2020. Towards cooperative data rate prediction for future mobile and vehicular 6G networks. In 2nd 6G Wireless Summit (6G SUMMIT). Levi, Finland.
- [17] B. Sliwa, N. Piatkowski, and C. Wietfeld. 2020. LIMITS: Lightweight machine learning for IoT systems with resource limitations. In 2020 IEEE International Conference on Communications (ICC). Dublin, Ireland. Best paper award.
- [18] B. Sliwa and C. Wietfeld. 2019. Data-driven network simulation for performance analysis of anticipatory vehicular communication systems. *IEEE Access* (Nov 2019).
- [19] Benjamin Sliwa and Christian Wietfeld. 2019. Empirical analysis of client-based network quality prediction in vehicular multi-MNO networks. In 2019 IEEE 90th Vehicular Technology Conference (VTC-Fall). Honolulu, Hawaii, USA.
- [20] B. Sliwa and C. Wietfeld. 2020. A reinforcement learning approach for efficient opportunistic vehicle-to-cloud data transfer. In 2020 IEEE Wireless Communications and Networking Conference (WCNC). Seoul, South Korea.
- [21] J. Wang, C. Jiang, H. Zhang, Y. Ren, K. Chen, and L. Hanzo. 2020. Thirty years of machine learning: The road to pareto-optimal wireless networks. *IEEE Commu*nications Surveys Tutorials (2020), 1–1.
- [22] Tzu-Yang Yu, Xiru Zhu, and Muthucumaru Maheswaran. 2018. Vehicular crowdsensing for smart cities. Springer International Publishing, Cham, 175–204.
- [23] A. Zanella, N. Bui, A. Castellani, L. Vangelista, and M. Zorzi. 2014. Internet of things for smart cities. IEEE Internet of Things Journal 1, 1 (2014), 22–32.
- [24] A. Zappone, M. D. Renzo, and M. Debbah. 2019. Wireless networks design in the era of deep learning: Model-based, AI-based, or both? *IEEE Transactions on Communications* 67, 10 (2019), 7331–7376.