Does the First Mover Advantage Exist on GitHub?

A PREPRINT

Aditya Mehta, Arun Paudyal, Atul Sharma, Zyanya Ambros

Ipek Baris, Jun Sun, Oul Han, Akram Sadat Hosseini

Institute for Web Science and Technologies (WeST)
University of Koblenz-Landau
Koblenz 56070, Germany
ibaris, junsun, han, sadathosseini@uni-koblenz.de

ABSTRACT

Collaborative consensus-finding is an integral element of many Web services and greatly determines the quality of information, content, and products that are available through the Web. That also means that the dynamics of democratic consensus-finding strengthen collective resilience against potential threats that attempt to degrade information, content, and products and affect Web data, users, behaviors, and even beyond as well as offline life. Even on Web platforms that are open to all, the influence of some first mover authors may shape future discussion and collaboration, which is comparable to academic citation networks for instance. In a social coding network such as GitHub, activities of a set of users can have influence on other users who can get interested in further actions, possibly contributing to a new project together with influential users. In this paper, we analyze the effect of contribution activities on gaining influence in this and comparable networks that provide users the functionality and aims for reaching collaborative goals on the Web. For this purpose, we present an empirical approach to identify the top influential users by using network features and contribution characteristics, which we find in existing and newly collected data set. We find that early adopter dynamics exist in the GitHub community, where early adopters have more followers in the end as expected. However, we also see counterexamples that arise due to the social networking behavior of late adopters, and due to the aging effect of older repositories and users. We publicly share the source code and the data sets for reproducing our paper.

Keywords Influence Analysis, Software Social Networks, Software Contribution, Network-Based analysis, User Activity-Based Analysis, GitHub

1 Introduction

By testing an established concept of network analysis in the setting of discussion threads on GitHub, we utilize a familiar scenario in order to contribute to an immanent problem of web governance in the age of AI: To enable social, democratic, and equal deliberation among users while preventing clearly harmful statements or behaviors. Thus, by observing how constructive and solution-seeking opinions are exchanged among users towards the aim of finding consensus, and by evaluating which users gain influence over time over other users, we can get closer to best practices of democratic discussions and deliberative processes on social networks. We focus on one specific dynamic among many: Similar to a firm that gains a competitive advantage over its competitors by entering first in the market [1], early discussants may shape future discussions and outcomes on a platform with lasting imprint for the future. This is called the *first mover advantage*. Its dynamics may influence *deliberation*: the process of discussing until reaching mutually improved opinions [2].

As all git-based systems, Github¹ enables multiple users to work collectively and collaboratively on projects, which provides a process of consensus-finding with the aim of eliminating possible flaws and improving the quality of output. In addition, GitHub integrates social network features such as following or starring, which makes it popular among users [3]. Activities by users known as "influencers" can affect the subsequent actions of other users due to closeness to project owner, long-term interaction, status, popularity, value, or participation [4].

The above-mentioned manners of user interaction already induce a positive feedback loop: Users with high influence are more likely to accumulate influence later on. The influence of users, as measured by the number of followers for instance, can thus be described by the preferential attachment mechanism [5] or the *rich-gets-richer* effect, which in this case would naturally favor older users (i.e., first movers) since they have more time to accumulate influence. However, since information technologies are often rapidly changing, repositories and users can suffer greatly from the *aging effect* [6] and quickly lose relevance. This reflects the natural preference for newness. In most real systems, the two effects rich-gets-richer and aging coexist and interact. For GitHub, which of the two is more effective determines whether the first mover advantage exists, and thus determines the deliberative quality and equality of the communities. In the extreme case of deliberative imbalance, the rich-gets-richer effect becomes so dominant that eventually the *winner-takes-all* effect emerges [7], discouraging new users from contributing; or the aging effect becomes so dominant that all contributions get quickly forgotten.

For ideal democratic deliberation, however, every claim should be treated equally and has the same chances to be considered [8]. In this sense, studying influential users on GitHub gives insight into participation, contribution and influence [9] in consensus-seeking deliberative processes via online social networks.

Thus, we focus on the following four, fine grained, research questions in this study.

- RQ1: Which metrics are appropriate to measure users' influence?
- **RQ2:** Do the users who joined GitHub early have the first mover advantage by amassing more followers and influencing others in the network?
- RQ3: Do users with higher follower counts make higher contributions on GitHub?
- RQ4: Can macroscopic observations of the follower network tell whether the first mover advantage exists?

Existing studies have explained the user influence and its dynamics on GitHub to some extent, however some of the research gaps still exist [10]. To systematically tackle these research questions, we present an exploratory analysis to compare different metrics including a) the number of followers [11, 12, 13], b) HITS [13] and PageRank [10] values, and c) user activity metrics such as pull-requests and issues [14]. We also conduct observations at the macroscopic level, such as the in-degree distribution and the growth pattern of the follower network over the years, and compare the result with other networks such as academic citation networks as well as analytical models, where the first mover advantage may or may not exist.

The rest of the paper is organized as follows. In Section 2, we present an overview of existing studies related to the dynamics of influential users on GitHub. In Section 3 we briefly explain our methodology for the analysis. In Section 4, we present the dataset we have used, along with our technical experiments and the corresponding results. Finally, in Section 5, we conclude with some discussions and point to potential improvements and future work. The source code and the dataset are publicly available here².

2 Related Work

The availability of network of millions of repositories and users, and several features have made GitHub a promising platform to conduct several studies and researches [15]. Some of those studies are focused in understanding the dynamics of influential users and repositories on GitHub. Studies based on surveys [16, 4] have attempted to determine the factors that make a user influential on GitHub. Though surveys could trigger possible bias in the conclusions, these studies have nonetheless revealed some traits such as popularity, contribution, value-generation, interaction as factors determining the influence of a user. These traits could be used as metrics for technical and comprehensive studies.

Representing content in the Web as networks has already shown great success in the field of Web Science [17]. Typically, social entities such as individuals and organizations are modelled as nodes in the network, while relations between entities such as friendship and communications are modelled as links. Network models enable us to focus

¹www.github.com

 $^{^2 \}texttt{https://github.com/Institute-Web-Science-and-Technologies/First-Mover-Advantage-on-GitHub}$

on the structural aspects of the Web, and benefit from the abundant tools available in network science and related fields, such as node centrality measures [18] and preferential attachment models [19].

Node centrality measures can be applied to understand the influential behaviour of users. For example, HITS [13] and PageRank [10] are usually the standard to identify influential nodes in a network. In one of such studies, a custom metric called "DevRank" has been devised to mine the influential users based upon their followers count and code commit [12]. A similar study identified the "influence index" for developers, repositories, technologies and programming languages [10]. This study was more comprehensive and was based upon the network analysis of repositories, developers and their followers. Their approach included multiple unexplored metrics like forks and watchers, and also overcomes traditional influence determination based upon followers count.

Preferential attachment refers to the mechanism that nodes have the preference to attach to other influential nodes in the network. It has been used to describe the growth of many systems on the Web [20, 21]. Preferential attachment models bridge this microscopic mechanism and many macroscopic behavior of networks. For instance, the very basic approach, the Barabási-Albert model [5], predicts that the network has a power-law (scale-free) degree distribution [22]. Further generalizations of the model including heterogeneous node fitness [23] and aging [6] can produce broader degree distributions which are found in many real networks.

The "first mover advantage" refers to the phenomenon that a firm will have a competitive advantage over its competitors by entering early in the market [1]. Though this phenomenon is a novel topic to explore in GitHub, similar works have been done for other networks. Newman [24] has suggested that, earlier academic publications in each field gain more citations than late comers. In other words, the first mover advantage exists at the meso-level in citation networks. However, further studies show large deviations in different scenarios. For instance, Sun et al. [25] have observed that papers published in different time period have strikingly similar citation growth patterns, suggesting that the first mover advantage is absent at the macroscopic level in citation networks due to the aging effect [6]. Adamic and Huberman [26] have shown that the first mover advantage is absent in the World Wide Web.

3 Methodology

To systematically approach the research questions, we conduct a node centrality based analysis, a user activity based analysis and a macroscopic analysis of GitHub.

3.1 Node centrality based metrics

The number of followers of a user is a primary indicator of his/her popularity on the platform [16]. Often termed as "degree centrality" [11], this behaviour is commonly exhibited by the users in social networks [12, 27]. Following a user on GitHub helps the follower to be updated with the activities of the followee (commits, pull requests, comments). Therefore, a user with a large number of followers has great coverage since their activities are massively observed. However, rather than relying only on follower count, the better approach is to identify influence by HITS [12] and PageRank algorithms [10].

The HITS (Hyperlink-Induced Topic Search) algorithm [28] was originally devised to rate web pages, and has been applied to find central nodes in a network. This algorithm rates a node based on its hub score and authority score. As stated by Manning et al. [29] "A good hub page is one that points to many good authorities; a good authority page is one that is pointed to by many good hub pages". In network terms, the greater the number of hubs pointing at a node, the higher its authority score. We have applied this notion to find the influential user based on its authority score. Similarly, PageRank [30] is an algorithm based on random walk to find the relevance of a website on the Internet. The PageRank algorithm can be extended to find the relevance of nodes in a directed network. In this context, we also use it to measure the influence of a user on GitHub.

3.2 User activity based metrics

User participation by code contribution and engagement in discussions is typically observed in software social networks. Influence of users can be determined by quantifying such activities [14]. A typical user contribution activities in GitHub would be to create a pull request, to get it merged, to submit an issue [14]. Whenever a user wants to submit his code to the main repository, the user should open a pull request. The accepted pull requests cause merging of proposed code changes into the main repository. The number of pull requests and submission of issues can be considered as influential activities [14]. The inclusion of these user activity metrics will explain the influential behaviour of users from the software perspective. The network-based analysis will be further incorporated to explain the dynamics of the first mover advantage.

3.2.1 Pull request

User can submit a pull request to propose changes in a repository on GitHub. Other users of the project take a decision either to merge the pull request or to close it with comments. The merged requests add new code in the original repository [31]. A merged pull request is an indicator that a participant is influencing the project because other participants accepted their contribution as worthy or useful [14].

3.2.2 Issues

Issues in the repository are offered to report software bugs, to bring enhancements, collect user feedback, and organize tasks. Issues can act as more than just a place to report software bugs since user influence can be related to the submission of an issue [14].

3.3 Observing macro-level behavior

In addition, we can gain insights into GitHub by observing the macroscopic behavior of its user interaction network, in particular, its degree distribution, and the growth pattern of its community over the years.

The original work of preferential attachment model predicts a power-law degree distribution with exponent 3, though empirically this value varies from 2 to 3 for most real world networks [22, 5]. By measuring this exponent we can see the fairness of the distribution of followers among users. Combined with the above-mentioned methods we can also identify whether old or new users have the most followers.

The growth pattern of the GitHub community includes 1) the average degree growth curves of users who join GitHub at different time periods, and 2) how the size of the community grows over the years. By comparing the average degree growth curves from different time periods we can see whether the growth favors old or new users. The growth of the network size also greatly influence the growth of node degrees [25].

4 Experiments and Results

In this section, we first introduce the datasets that we collect and use, and then present the experimental results based on the methodologies described in Section 3.

4.1 Datasets

The experiments were carried in two separate datasets, as shown in Table 2. The GHTorrent dataset [32] was used for the node centrality based analysis and the macroscopic analysis. The other dataset, which was crawled through GitHub API, was used for the user activity based analysis. Below is a detailed description of the two datasets.

4.1.1 GHTorrent

This dataset contains historical data of GitHub from 2007-10-20 to 2018-09-29, including all user profiles and activities such as following, project, pull request and issue history. After preprocessing, we filter out 1) the accounts with no more than 5 followers³, 2) the organizational accounts, and 3) fake or invalid accounts⁴ for some analyses. Furthermore, we build the follower network of GitHub on top of the GHTorrent data, in which each node represents a user, and each directed link from one node to another represents a "follow" relation. Table 1 shows the statistics of the GHTorrent dataset.

Table 1: Statistics of the GHTorrent dataset

	# Users	# Links
Original dataset	5,375,944	29,809,738
After filtering fake, deleted and organization users	5,134,221	27,874,082
After filtering users with ≤ 5 followers	760,467	16,546,310

³The average in-degree of the network is approximately 5.

⁴https://ghtorrent.org/relational.html

4.1.2 Github API

We also collect data by using the GitHub REST API⁵. GitHub has restrictions on the number of API requests that can be made to their servers to ensure proportionate performance. It only allows 50 unauthenticated API requests per hour and when that limit is reached, the API no longer shows results. To overcome this challenge we use authenticated API requests to increase the rate limit from 50 to 5000 per hour. The subsequent response to API request resulted in JSON data to be parsed for further analyses.

The features and datasets used in each analysis are shown in Table 2.

Analysis	Features	Dataset	
Node centrality based	Followers HITS PageRank	GHTorrent	
User activity based	Pull requests Issues	Github API	
Macroscopic	Followers	GHTorrent	

Table 2: Features and datasets for each methodology

4.2 Node centrality based analysis

The top users with the highest number of followers and PageRank are quite similar. This classification is a proven method to identify important users in a network [33] while discarding those that have fake followers [34]. The top 10 influential users based on their PageRank and followers values are shown in Fig. 1.

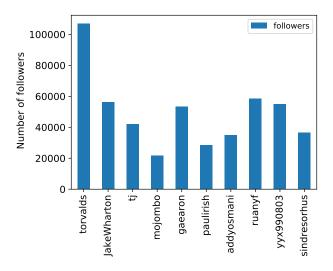


Figure 1: The follower numbers of the users with top 10 PageRank.

The analysis of Fig. 1 reveals that follower count depicts quantitative, but not qualitative influence. For instance, even though the user "tj" has comparatively less number of followers than user "ruanyf", still the user "tj" gets top position due to reason of being followed by influential users in the network.

We also performed analysis for the top 100 users based on PageRank values against their joining date on GitHub. It was observed that, the year 2008 and 2010 witnessed as high as 26% and 25% of influential users joining the platform. Also, less users followed the top influential users after these years. In addition, the early year of joining GitHub does not have significant impact in garnering high number of followers. Fig. 2 further reveals that number of followers of influential users joining early is not monotonically increasing. This illustrates that early joining is not an important factor to be an influencer on GitHub.

⁵https://developer.github.com/v3

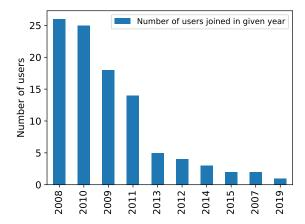


Figure 2: Distribution of the joining years of the top 100 PageRank users.

4.3 User activity based analysis

If we consider the PageRank of the network as the basis of user popularity and check the coding contribution made by such users, we find that equal share of such users have an insignificant contribution (Fig.3a). Still, just due to the high values of their PageRank, they enjoy a high reputation in the network. On the other hand, if we consider the created issues and merged Pull Requests (PR) as metrics to identify influential users [14], we find that five new people out of ten are coming in the list based on their contribution to the software community. This is an interesting insight that contribution is a significant determinant for being an influencer apart from being popular.

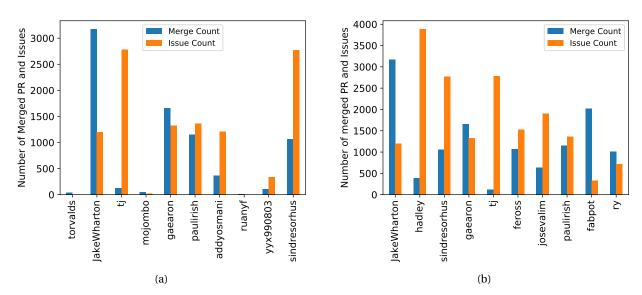


Figure 3: Comparison of the merge counts and issue counts of the top 10 influential users in the software social network perspective, as measured by (a) PageRank, (b) merged PR and issue count.

From Fig. 3a and 3b, it is evident that the user "Torvalds", who enjoyed the top position in previous ranking disappears from this list of top 10 contributors. Also, another user "JakeWharton", who possessed second position in previous ranking rises to the top position in this list. This reveals a fascinating insight that the user "Torvalds" is an influential user, based on only his high number of followers, but the user "JakeWharton" is definitely an influential user based on the high number of followers as well as based on his contributions. From the perspective of software contributions, the latter ranking metrics is more promising and conclusive to identify an influential user in a network. Another metric, the merge ratio, shows the acceptance of a user's coding contribution in the network. However, since it calculates the accepted pull requests as a proportion of submitted pull requests, this can be biased

metric due to the reason that a user can submit a smaller number of requests, the majority of which gets approved and user can be defined an influential. However, if another user makes significant contribution by submitting a high number of requests, and due to the context of the problem, a coding contribution can be rejected even though it was significant. We do not consider the merge ratio for analysis due to this reason.

This indicates to the result that some users are highly popular just based on their high follower count and usually contribute quite less, however other users get to contribute a lot and thus, gain the follower count, and so have high follower count as well as high contribution.

4.4 Correlation among metrics

Based on network and software contribution metrics for the users with top 100 PageRank, we calculated the Pearson correlation values ρ among different metrics, as shown in Table 3. We find that "Issue Count" metric is slightly correlated with "Merged PR Count" measure, with a correlation value of 0.427. This suggests that if the number of merged pull requests by a user is high, there are more chances of the same user contributing by creating and working on the issues. This correlation matrix helped us to narrow down the approach of analysis based on pull requests and issues.

ρ	Followers	Repositories	Merged PR	Issues
Followers	1			
Repositories	-0.03809	1		
Merged PR	0.271839	0.00603	1	
Issues	0.23514	0.05876	0.4271	1

Table 3: Correlation coefficients among parameters

4.5 Macroscopic analysis

In this section we present our analysis based on the macroscopic observations of the follower network of GitHub.

Fig. 4 shows the in-degree (i.e., the number of followers) distribution of GitHub users. The nearly linear curve (especially in the domain of low in-degrees) with a long tail in the log-log plot indicates that the distribution follows power-law approximately, and the network has a scale-free structure: The majority of users have only few followers, whilst a small fraction of users have extremely large numbers of followers, up to the magnitude of 10^5 .

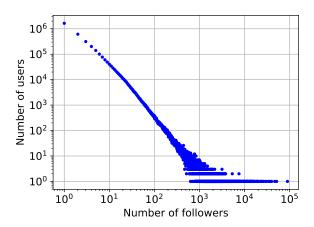


Figure 4: The in-degree distribution of GitHub users. More than five million users have 100 or less followers. In comparison, only 61 users have more than 10,000 followers. Note: this plot uses the log-log scale.

Combined with the analysis shown in the previous subsections, this can be an indication of the presence of the first mover advantage in the GitHub network, as the few users with large numbers of followers are the ones who

have benefited from the rich-gets-richer effect over time. However, possibly due to aging, no evidence of the winner-takes-all effect is present yet.

In Fig. 5a we group the users according to the years they joined GitHub, and plot the average in-degree as a function of their GitHub lifetime separately for users who joined in different periods of time. Users with no followers as well as users who joined later than 2016 are excluded, as they hardly contribute to meaningful observations. As we can see from the plot, given enough period of time (longer than one year) to grow, with the same GitHub lifetime to give a fair comparison, the users who joined earlier have a larger average in-degree than the ones who joined later, despite of the fact that they started with the right opposite situation. This is different to what has been observed from academic citation networks where the average degree growth is time invariant [35, 25], and is a strong indication of the first mover advantage.

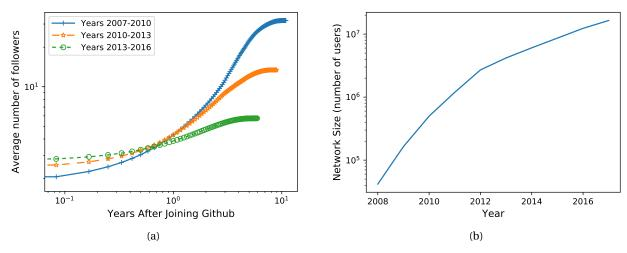


Figure 5: Growth patterns of the GitHub network over the years. Panel (a) shows the average number of followers as a function of user's lifetime in GitHub the log-log scale. Users are grouped by the year they joined GitHub. Panel (b) shows the growth of GitHub user numbers over the years in the linear-log scale.

We also plot the growth curve of the total number of users on GitHub from Year 2008 to 2019 in Fig. 5b. The concave curve in the linear-log plot indicates that the total user number underwent a sub-exponential growth over the years. Although this does not mean the absolute number of new users is declining each year, the growth is still slower than exponential to sustain a time-invariant degree growth which is a required property of the "no first mover advantage" case, according to analytical models [25]. Hence, in GitHub, the preferential attachment process favors old users who have accumulated influences for a longer time, and effectively results in the first mover advantage.

4.6 Comparison with other studies

To consider evaluation and validation of results, we compare our results with existing research works. To identify influential users, analysis was done by Yan et al [36] using dataset of all Github users between April 1, 2008 and January 19, 2017 as fetched from GHtorrent database dump. We find significantly similar results for top influential users list based on followers, HITS and PageRank algorithm. Top users are similar, just the ranking of our results change from their results. Similarly, we find extensive similarity in results by comparison with list of influential users from studies done by Bana et al [10]. However, their data set was crawled through Google BigQuery as well as GitHub API and the approach consisted of creating a developer-developer network, in which a connection is created based on the fact if two developers worked together in any projects on GitHub. This similarity in top results can be attributed to the effect of first mover advantage because they could hold influential position in the network. Different users were ranked in different position when evaluated against different metrics (see appendix A).

5 Conclusion

In this paper, we present the influential behaviors of the users in the GitHub network leveraging node centrality based and user activity based approaches. We observed that early adopter dynamics exist in users who has high

number of followers. The metrics to measure influence are the number of followers which helps to obtain high PageRank values, pull requests and issues which reflect contribution of users. From the macroscopic observation, we observe that early adopters of GitHub are found out to be having higher follower users and with the growth in network size, this phenomenon was grown as well helping them get an influential position in the network. From the perspective of network characteristics as well as the software contribution perspective, few users are just having a large number of followers but rarely contribute actively. On the other hand, many users have less number of followers, however, are quite active in the community as depicted by their contribution in coding activities.

As future work, we plan to add controversy features such as sentiment, stances of issue discussions as user activity metrics. Such and other factors determine the quality of information, content, and products on the social network deliberation. Further study on the dynamics of democratic consensus-finding has the potential to strengthen collective resilience against threats to degrade information, content, and products. Thus, this stream of research relates deeply to Web governance and even offline life.

Acknowledgments

Baris and Hosseini work for the EU Horizon 2020 project Co-Inform (www.coinform.eu) under contract No. 770302. Sun works for the EU Horizon 2020 project CUTLER (www.cutler-h2020.eu) under contract No. 770469.

References

- [1] Fernando Suarez and Gianvito Lanzolla. The half-truth of first-mover advantage. *Harvard business review*, 2005.
- [2] Scott Wright and John Street. Democracy, deliberation and design: the case of online discussion forums. *New media & society*, 9(5):849–869, 2007.
- [3] Yu Wu, Jessica Kropczynski, Patrick C. Shih, and John M. Carroll. Exploring the ecosystem of software developers on github and other platforms. In *Proceedings of the Companion Publication of the 17th ACM Conference on Computer Supported Cooperative Work & Social Computing*, CSCW Companion '14, page 265–268, New York, NY, USA, 2014. Association for Computing Machinery.
- [4] Victor Farias, Igor Wiese, and Rodrigo Santos. What characterizes an influencer in software ecosystems? *IEEE Software*, 36(1):42–47, 2018.
- [5] Réka Albert and Albert-László Barabási. Statistical mechanics of complex networks. *Reviews of Modern Physics*, 74(1):47, 2002.
- [6] Matúš Medo, Giulio Cimini, and Stanislao Gualdi. Temporal effects in the growth of networks. *Physical Review Letters*, 107(23):238701, 2011.
- [7] Ginestra Bianconi and Albert-László Barabási. Bose-einstein condensation in complex networks. *Physical Review Letters*, 86(24):5632, 2001.
- [8] Dennis Friess and Christiane Eilders. A systematic review of online deliberation research. *Policy & Internet*, 7(3):319–339, 2015.
- [9] Ali Sajedi Badashian, Afsaneh Esteki, Ameneh Gholipour, Abram Hindle, and Eleni Stroulia. Involvement, contribution and influence in github and stack overflow. In *Proceedings of 24th Annual International Conference on Computer Science and Software Engineering*, pages 19–33. IBM Corp., 2014.
- [10] Riyu Bana and Anuja Arora. Influence indexing of developers, repositories, technologies and programming languages on social coding community github. In *2018 Eleventh International Conference on Contemporary Computing (IC3)*, pages 1–6. IEEE, 2018.
- [11] Eleni Stroulia Ali Sajedi Badashian. Measuring user influence in github: the million follower fallacy. In *Proceedings of the 3rd International Workshop on CrowdSourcing in Software Engineering*, pages 15–21. ACM, 2016.
- [12] Zhifang Liao, Haozhi Jin, Yifan Li, Benhong Zhao, Jinsong Wu, and Shengzong Liu. Devrank: Mining influential developers in github. In *GLOBECOM 2017-2017 IEEE Global Communications Conference*, pages 1–6. IEEE, 2017
- [13] Naoki Kobayakawa and Kenichi Yoshida. Study on influencers of cryptocurrency follow-network on github. In *Pacific Rim Knowledge Acquisition Workshop*, pages 173–183. Springer, 2019.
- [14] Sean Goggins and Eva Petakovic. Connecting theory to social technology platforms: A framework for measuring influence in context. *American Behavioral Scientist*, 58(10):1376–1392, 2014.

- [15] Georgios Gousios and Diomidis Spinellis. Mining software engineering data from github. In 2017 IEEE/ACM 39th International Conference on Software Engineering Companion (ICSE-C), pages 501–502. IEEE, 2017.
- [16] Kelly Blincoe, Jyoti Sheoran, Sean Goggins, Eva Petakovic, and Daniela Damian. Understanding the popular users: Following, affiliation influence and leadership on github. *Information and Software Technology*, 70:30–39, 2016.
- [17] Andrei Broder, Ravi Kumar, Farzin Maghoul, Prabhakar Raghavan, Sridhar Rajagopalan, Raymie Stata, Andrew Tomkins, and Janet Wiener. Graph structure in the web. *Computer networks*, 33(1):309–320, 2000.
- [18] Kousik Das, Sovan Samanta, and Madhumangal Pal. Study on centrality measures in social networks: a survey. *Social Network Analysis and Mining*, 8(1):13, 2018.
- [19] Jérôme Kunegis, Marcel Blattner, and Christine Moser. Preferential attachment in online networks: Measurement and explanations. In *Proceedings of the 5th Annual ACM Web Science Conference*, pages 205–214, 2013.
- [20] Mark EJ Newman. Clustering and preferential attachment in growing networks. *Physical Review E*, 64(2):025102, 2001.
- [21] Andrea Capocci, Vito DP Servedio, Francesca Colaiori, Luciana S Buriol, Debora Donato, Stefano Leonardi, and Guido Caldarelli. Preferential attachment in the growth of social networks: The internet encyclopedia Wikipedia. *Physical Review E*, 74(3):036116, 2006.
- [22] Albert-László Barabási, Réka Albert, and Hawoong Jeong. Mean-field theory for scale-free random networks. *Physica A: Statistical Mechanics and its Applications*, 272(1-2):173–187, 1999.
- [23] Ginestra Bianconi and Albert-László Barabási. Competition and multiscaling in evolving networks. *EPL* (*Europhysics Letters*), 54(4):436, 2001.
- [24] Mark EJ Newman. The first-mover advantage in scientific publication. *EPL (Europhysics Letters)*, 86(6):68001, 2009.
- [25] Jun Sun, Matúš Medo, and Steffen Staab. Time-invariant degree growth in preferential attachment network models. *Physical Review E*, 101(2):022309, 2020.
- [26] Lada A Adamic and Bernardo A Huberman. Power-law distribution of the world wide web. *science*, 287(5461):2115–2115, 2000.
- [27] Xiaodan Song, Yun Chi, Koji Hino, and Belle Tseng. Identifying opinion leaders in the blogosphere. In Proceedings of the sixteenth ACM conference on Conference on information and knowledge management, pages 971–974. ACM, 2007.
- [28] Maristella Agosti and Luca Pretto. A theoretical study of a generalized version of kleinberg's hits algorithm. *Information Retrieval*, 8(2):219–243, 2005.
- [29] Christopher D Manning, Prabhakar Raghavan, and Hinrich Schütze. *Introduction to information retrieval*. Cambridge university press, 2009.
- [30] Luca Pretto. A theoretical analysis of google's pagerank. In *International Symposium on String Processing and Information Retrieval*, pages 131–144. Springer, 2002.
- [31] Jason Tsay, Laura Dabbish, and James Herbsleb. Let's talk about it: evaluating contributions through discussion in github. In *Proceedings of the 22nd ACM SIGSOFT international symposium on foundations of software engineering*, pages 144–154. ACM, 2014.
- [32] Georgios Gousios. The ghtorrent dataset and tool suite. In *Proceedings of the 10th Working Conference on Mining Software Repositories*, MSR '13, pages 233–236, Piscataway, NJ, USA, 2013. IEEE Press.
- [33] Devakunchari Ramalingam and Valliyammai Chinnaiah. Fake profile detection techniques in large-scale online social networks: A comprehensive review. *Computers & Electrical Engineering*, 65:165–177, 2018.
- [34] Ashish Mehrotra, Mallidi Sarreddy, and Sanjay Singh. Detection of fake twitter followers using graph centrality measures. In 2016 2nd International Conference on Contemporary Computing and Informatics (IC3I), pages 499–504. IEEE, 2016.
- [35] Jun Sun, Steffen Staab, and Fariba Karimi. Decay of relevance in exponentially growing networks. In *Proceedings* of the 10th ACM Conference on Web Science, pages 343–351, 2018.
- [36] Yan Hu, Shanshan Wang, Yizhi Ren, and Kim-Kwang Raymond Choo. User influence analysis for github developer social networks. *Expert Systems with Applications*, 108:108–118, 2018.

A Users ranked on the basis of different metrics

User	PageRank	Authority	Followers	Merged Pull	Number of
Rank		Rank (HITS)	count	Requests	Issues
1	0.00816525	0.00004355	105277	3175	3887
	torvalds	torvalds	torvalds	JakeWharton	hadley
2	0.00242481	0.00004298	58191	2016	2782
	JakeWharton	tj	ruanyf	fabpot	tj
3	0.00215897	0.00003689	56035	1661	2769
	tj	addyosmani	JakeWharton	gaearon	sindresorhus
4	0.00174284	0.00003660	54043	1153	1905
	mojombo	sindresorhus	yyx990803	paulirish	josevalim
5	0.00152582	0.00003521	51842	1075	1523
	gaearon	paulirish	gaearon	feross	feross
6	0.00143539	0.00003092	41876	1062	1361
	paulirish	yyx990803	tj	sindresorhus	paulirish
7	0.00139387	0.00002868	36142	1008	1324
	addyosmani	gaearon	sindresorhus	ry	gaearon
8	0.00138717	0.00002776	36002	812	1307
	ruanyf	defunkt	llSourcell	mitsuhiko	mbostock
9	0.00117444	0.00002750	34824	733	1212
	yyx990803	substack	addyosmani	mitchellh	shiffman
10	0.00116498	0.00002683	29950	660	1207
	sindresorhus	kennethreitz	michaelliao	taylorotwell	addyosmani