# Bounds for the energy of a complex unit gain graph<sup>\*</sup>

Aniruddha Samanta<sup>†</sup> M. Rajesh Kannan<sup>‡</sup>

May 19, 2020

#### Abstract

A T-gain graph,  $\Phi = (G, \varphi)$ , is a graph in which the function  $\varphi$  assigns a unit complex number to each orientation of an edge, and its inverse is assigned to the opposite orientation. The associated adjacency matrix  $A(\Phi)$  is defined canonically. The energy  $\mathcal{E}(\Phi)$  of a T-gain graph  $\Phi$  is the sum of the absolute values of all eigenvalues of  $A(\Phi)$ . We study the notion of energy of a vertex of a T-gain graph, and establish bounds for it. For any T-gain graph  $\Phi$ , we prove that  $2\tau(G) - 2c(G) \leq \mathcal{E}(\Phi) \leq$  $2\tau(G)\sqrt{\Delta(G)}$ , where  $\tau(G), c(G)$  and  $\Delta(G)$  are the vertex cover number, the number of odd cycles and the largest vertex degree of G, respectively. Furthermore, using the properties of vertex energy, we characterize the classes of T-gain graphs for which  $\mathcal{E}(\Phi) = 2\tau(G) - 2c(G)$  holds. Also, we characterize the classes of T-gain graphs for which  $\mathcal{E}(\Phi) = 2\tau(G)\sqrt{\Delta(G)}$  holds. This characterization solves a general version of an open problem. In addition, we establish bounds for the energy in terms of the spectral radius of the associated adjacency matrix.

AMS Subject Classification(2010): 05C50, 05C22, 05C35.

### 1 Introduction

In a simple undirected graph G with vertex set  $V(G) = \{v_1, \ldots, v_n\}$  and edge set E(G), if two vertices  $v_p$  and  $v_q$  are adjacent in G, then we write  $v_p \sim v_q$ , and the edge in between them is denoted by  $e_{p,q}$ . The number of vertices adjacent with the vertex  $v_p$ , the *degree* of  $v_p$ , is denoted by  $d(v_p)$  (or simply  $d_p$ ).  $\Delta(G)$  denotes the maximum vertex degree of G. A *directed graph(or digraph)* X is an order pair (V(X), E(X)), where

<sup>\*</sup>This paper is dedicated to Professor Ravindra Bhalchandra Bapat on the occasion of his 65th birthday with much admiration.

<sup>&</sup>lt;sup>†</sup>Department of Mathematics, Indian Institute of Technology Kharagpur, Kharagpur 721302, India. Email: aniruddha.sam@gmail.com

<sup>&</sup>lt;sup>‡</sup>Department of Mathematics, Indian Institute of Technology Kharagpur, Kharagpur 721302, India. Email: rajeshkannan@maths.iitkgp.ac.in, rajeshkannan1.m@gmail.com

 $V(X) = \{v_1, v_2, \ldots, v_n\}$  is the vertex set and E(X) is the directed edge set. A directed edge from the vertex  $v_p$  to the vertex  $v_q$  is denoted by  $\overrightarrow{e_{p,q}}$ . If  $\overrightarrow{e_{p,q}} \in E(X)$  and  $\overrightarrow{e_{p,q}} \in E(X)$ , then the pair  $\{v_p, v_q\}$  is called a *digon* of X. The *Hermitian adjacency matrix* [4, 9] of a digraph X is denoted by H(X) and is defined as follows:

$$(p,q)th \text{ entry of } H(X) = h_{p,q} = \begin{cases} 1 & \text{if both } \overrightarrow{e_{p,q}} \text{ and } \overrightarrow{e_{q,p}} \in E(X), \\ i & \text{if } \overrightarrow{e_{p,q}} \in E(X) \text{ and } \overrightarrow{e_{q,p}} \notin E(X), \\ -i & \text{if } \overrightarrow{e_{p,q}} \notin E(X) \text{ and } \overrightarrow{e_{q,p}} \in E(X), \\ 0 & \text{otherwise.} \end{cases}$$

The Hermitian adjacency matrix can be thought of as the adjacency matrix of a  $\mathbb{T}$ -gain graph with the gains are from the set  $\{1, \pm i\}$ . A digraph is said to be an *oriented graph* if it has no digons. A graph contains both directed and undirected edges is called a *mixed* graph and it is denoted by  $D_G$ , where G is the underlying simple graph. When we consider Hermitian adjacency matrix,  $H(D_G)$  of a mixed graph  $D_G$ , the undirected edges are treated as digons.

From a simple graph G, by orienting each undirected edge  $e_{p,q} \in E(G)$  in two opposite directions, namely  $\overrightarrow{e_{p,q}}$  and  $\overrightarrow{e_{q,p}}$ , we get a digraph. Let  $\overrightarrow{E(G)} = \{\overrightarrow{e_{p,q}}, \overrightarrow{e_{q,p}} : e_{p,q} \in E(G)\}$  and  $\mathbb{T} = \{z \in \mathbb{C} : |z| = 1\}$ . A complex unit gain graph (simply,  $\mathbb{T}$ -gain graph) on a simple graph G is a pair  $(G, \varphi)$ , where  $\varphi : \overrightarrow{E(G)} \to \mathbb{T}$  is a mapping such that  $\varphi(\overrightarrow{e_{p,q}}) = \varphi(\overrightarrow{e_{q,p}})^{-1}$ . A  $\mathbb{T}$ -gain graph  $(G, \varphi)$  is denoted by  $\Phi$ . For more details about the  $\mathbb{T}$ -gain graphs, we refer to [10, 11, 12, 13, 18].

The *adjacency matrix* of  $\Phi$  is the Hermitian matrix  $A(\Phi) = (a_{p,q})_{n \times n}$  defined as follows:

$$a_{p,q} = \begin{cases} \varphi(\overrightarrow{e_{p,q}}) & \text{if } v_p \sim v_q, \\ 0 & \text{otherwise.} \end{cases}$$

Let  $\{\lambda_1, \ldots, \lambda_n\}$  be the spectrum of  $A(\Phi)$  (or the spectrum of  $\Phi$ ), and is denoted by spec $(\Phi)$ . The energy of  $\Phi$ , denoted by  $\mathcal{E}(\Phi)$ , is defined by  $\sum_{j=1}^{n} |\lambda_j|$ .

For a vertex  $v_j$  of G, the energy of the vertex  $v_j$ , denoted by  $\mathcal{E}_G(v_j)$ , is defined by  $\mathcal{E}_G(v_j) = |A(G)|_{jj}$ , where  $|A(G)| = (A(G)A(G)^*)^{\frac{1}{2}}$  and  $|A(G)|_{jj}$  is the (j, j)-th entry of |A(G)|. Then  $\mathcal{E}(G) = \sum_{j=1}^n \mathcal{E}_G(v_j)$  [1]. In Section 3, we establish bounds for  $\mathcal{E}_{\Phi}(v_j)$ , the vertex energy of a  $\mathbb{T}$ -gain graph, in terms degree of the vertex  $v_j$ , and characterize the classes of graphs for which the bounds are sharp. As a consequence of these bounds, we provide a couple of bounds for the energy of a  $\mathbb{T}$ -gain graph in terms of the energy of the underlying graph and the number of vertices of the graph.

A matching in a graph G is a set of edges of G such that no two edges are incident with the same vertex. The cardinality of a matching with the maximum number of edges is the matching number of G, and is denoted by  $\mu(G)$ . A matching that saturates all the vertices of G is known as a perfect matching of G. A vertex cover U of a graph G is a subset of V(G) such that every edge of G is incident with at least one vertex of U. The cardinality of a vertex cover with the minimum number of vertices is the vertex cover number of G, and is denoted by  $\tau(G)$ . For any T-gain graph  $\Phi = (G, \varphi)$ , the matching number, and the vertex cover number of  $\Phi$  are the matching number and the vertex cover number of the underlying graph G, respectively.

In [15], the authors derived a lower bound for the energy of an undirected graph in terms of the vertex cover number and the number of odd cycles.

**Theorem 1.1** ([15, Theorem 4.2]). If G is a graph with the vertex cover number  $\tau(G)$  and the number of odd cycle c(G), then  $\mathcal{E}(G) \geq 2\tau(G) - 2c(G)$ . Equality occurs if and only if each component of G is a complete bipartite graph with perfect matching together with some isolated vertices.

In [16], the authors extended Theorem 1.1 for Hermitian adjacency matrices of mixed graphs.

**Theorem 1.2** ([16, Theorem 4.5]). Let  $D_G$  be a mixed graph with vertex cover number  $\tau(G)$ and number of odd cycles c(G). Then  $\mathcal{E}_H(D_G) \ge 2\tau(G) - 2c(G)$ . Equality occurs if and only if  $D_G$  is switching equivalent to its underlying graph G, where each component of G is either a complete bipartite graph with equal partition size or isolated vertices.

Further extensions of Theorem 1.1 are discussed in [14, 17].

In Section 4, we obtain lower bounds for  $\mathcal{E}(\Phi)$  in terms of the gains of fundamental cycles [Theorem 4.1 and Theorem 4.4]. We show that a connected T-gain bipartite graph has exactly one positive eigenvalue if and only if it is the balanced complete bipartite graph [Theorem 4.2]. We establish a bound for the energy of a T-gain graph in terms of the spectral radius of  $\Phi$ , and characterize the sharpness of the inequality [Theorem 4.3]. Further, we establish lower bounds for  $\mathcal{E}(\Phi)$  in terms of the vertex cover number, the number of odd cycles, and the matching number [Theorem 4.7 and Theorem 4.8]. After completion of this work, we learned that Theorem 4.7 has been proved in [8] independently. However, our proof uses the properties of vertex energy of T-gain graphs, and hence the proof is different from the proof given in [8]. In [15], the authors established an upper bound of the energy of an undirected graph in terms of the vertex cover number and the largest vertex degree.

**Theorem 1.3.** [15, Theorem 3.1] If G is an undirected graph with vertex cover number  $\tau(G)$ and maximum vertex degree  $\Delta(G)$ , then  $\mathcal{E}(G) \leq 2\tau(G)\sqrt{\Delta(G)}$ . Equality occurs if and only if G is the disjoint union of  $\tau(G)$  copies of  $K_{1,\Delta(G)}$  together with some isolated vertices.

In [16], the authors extended this inequality for a mixed graph and proposed the equality part as an open problem.

**Theorem 1.4** ([16, Theorem 4.9]). Let  $D_G$  be a mixed graph with vertex cover number  $\tau(G)$ and largest vertex degree  $\Delta(G)$ . Then

$$\mathcal{E}_H(D_G) \le 2\tau(G)\sqrt{\Delta(G)}.\tag{1}$$

In Section 5, we extend Theorem 1.4 for the T-gain graphs [Theorem 5.1].

**Problem 1.1** ([16, Problem 4.1]). Characterize all mixed graphs which make the equality in (1) hold.

We solve this problem for the  $\mathbb{T}$ -gain graphs [Theorem 5.2]. The Hermitian adjacency matrices of mixed graphs are particular cases of the adjacency matrices of the  $\mathbb{T}$ -gain graphs. Also, in a recent manuscript [8], the author mentioned the difficulties in extending Theorem 1.4, and characterizing the graphs for which equality hold for the  $\mathbb{T}$ -gain graphs.

This article is organized as follows: In Section 2, we collect needed known definitions and results. In Section 3, we extend the notion of vertex energy for  $\mathbb{T}$ -gain graphs, and establish some of the properties. In Section 4, we establish various lower bounds for the energy of  $\mathbb{T}$ -gain graphs, and Section 5 is devoted to upper bounds for the energy of  $\mathbb{T}$ -gain graphs.

# 2 Definitions, notation and preliminary results

In this section we recall some of the needed graph theory and linear algebra terminologies and some of the basic results. A subgraph H of a graph G is an *induced subgraph* if two vertices of H are adjacent in G, then they are adjacent in H. For an induced subgraph H of G the *complement* of H in G, denoted by G - H, defined as the induced subgraph of G with vertex set  $V(G) \setminus V(H)$ . The subgraphs H and G - H are called *complementary induced subgraphs* in G. If E is any edge set of G, then G - E denotes the spanning subgraph of G with edge set  $E(G) \setminus E$  and vertex set V(G). A *cut* of a graph G is a partition of the vertex set V(G) into two sets U and W. A cut set of G is a set of edges  $\{e_{p,q} \in E(G) : v_p \in U, v_q \in W\}$ , where U and V partition the vertex set V(G). Suppose E is a cut set, then there are two induced subgraphs H and G - H complement to each other such that each edge of E is incident to a vertex of H and to another vertex of G - H [3]. Then we denote  $H \oplus (G - H) = G - E$ .

Let  $e_{p,q} \in E(G)$ . To avoid confusion, we denote  $G - [e_{p,q}]$  as an induced subgraph of Gwhose vertex set is  $V(G) \setminus \{v_p, v_q\}$ . If K is a spanning subgraph of G, then for any edge  $e \in E(G) \setminus E(K), K + e$  denotes a spanning subgraph of G with the edge set  $E(K) \cup \{e\}$ . If G is a connected graph and T is a spanning tree of G, then any edge  $e \in E(G) \setminus E(T)$ induces a unique cycle in T + e. This is called a *fundamental cycle* in G with respect to T.

The adjacency matrix of a simple graph G, denoted by A(G), is the symmetric  $n \times n$  matrix whose (p,q)th entry is defined by  $a_{p,q} = 1$  if  $v_p \sim v_q$ , and  $a_{p,q} = 0$  otherwise. The energy of the graph G, denoted by  $\mathcal{E}(G)$ , is the sum of the absolute values of the eigenvalues of A(G).

**Lemma 2.1** ([3, Theorem 3.6]). Let L and M be two complementary induced subgraph of a graph G and E be the cut set in between them. If E is not empty and all edges in E are incident to one and only one vertex in M, then  $\mathcal{E}(G - E) < \mathcal{E}(G)$ .

Let  $\Phi = (G, \varphi)$  be any T-gain graph, and H be a subgraph of G. We call  $(H, \xi)$  a subgraph of  $\Phi$  if the function  $\xi$  is the restriction of  $\varphi$  on  $\overrightarrow{E(H)}$ , and is denoted by  $(H, \varphi)$  (instead of  $(H, \xi)$ ). If H is an induced subgraph of G and E is any edge set of G, then similar to undirected graphs we can define  $\Phi - H$  and  $\Phi - E$ .

The adjacency matrix of  $\Phi = (G, \varphi)$ , denoted by  $A(\Phi)$ , is defined as the Hermitian matrix whose (p, q)-th element is  $\varphi(\overrightarrow{e_{p,q}})$  if  $v_p \sim v_q$  and, zero otherwise. The spectrum of  $\Phi$ , denoted by spec $(\Phi)$ , is the spectrum of  $A(\Phi)$ . The spectral radius of  $\Phi$  is denoted by  $\rho(\Phi)$ . The energy of  $\Phi$ , denoted by  $\mathcal{E}(\Phi)$ , is defined as  $\mathcal{E}(\Phi) = \sum_{j=1}^{n} |\lambda_j|$ , where  $\lambda_j$  are the eigenvalues of  $\Phi$ . Two  $\mathbb{T}$ -gain graphs  $\Phi = (G, \varphi)$  and  $\Phi' = (G, \varphi')$  are switching equivalent if there exists a unitary diagonal matrix U such that  $A(\Phi') = UA(\Phi)U^*$ . If  $\Phi$  and  $\Phi'$  are switching equivalent, then it is denoted by  $\Phi \sim \Phi'$ .

A directed cycle is called an *oriented cycle* if all of its edges are directed such that each edge is traversed in the same direction. An undirected cycle of k vertices  $C \equiv v_1 - v_2 - \cdots - v_k - v_1$  has two oriented cycles. If one of the orientation, say  $v_1 \to v_2 \to \ldots v_k \to v_1$ , is denoted by  $\overrightarrow{C}$ , then opposite oriented cycle is denoted by  $\overrightarrow{C}^*$ . The gain of an oriented cycle  $\overrightarrow{C}$  is defined as  $\varphi(\overrightarrow{C}) = \varphi(\overrightarrow{e_{1,2}})\varphi(\overrightarrow{e_{2,3}})\cdots\varphi(\overrightarrow{e_{k,1}})$ . Therefore,  $\varphi(\overrightarrow{C}^*) = \left\{\varphi(\overrightarrow{C})\right\}^{-1}$ . For any complex number  $\lambda$ ,  $\operatorname{Re}(\lambda)$  denotes the real part of  $\lambda$ . If  $\varphi(\overrightarrow{C}) = \varphi(\overrightarrow{C}^*) = 1$ , then we simply write  $\varphi(C) = 1$ . Similarly, for any cycle C,  $\operatorname{Re}(\varphi(\overrightarrow{C})) = \operatorname{Re}(\varphi(\overrightarrow{C}^*))$ . Thus, we simple write  $\operatorname{Re}(\varphi(C))$ .

A T-gain graph  $\Phi = (G, \varphi)$  is called *balanced* if  $\varphi(\vec{C}) = 1$ , for any cycle C in G. If  $\Phi$  is balanced, then  $\Phi \sim (G, 1)$ . Some of the properties of T-gain graphs are collected in the next couple of results.

**Theorem 2.1** ( [10, Lemma 4.1, Theorem 4.4]). Let  $\Phi = (G, \varphi)$  be any  $\mathbb{T}$ -gain graph on a connected graph G. Then  $\rho(\Phi) \leq \rho(G)$ . Equality occur if and only if either  $\Phi$  or  $-\Phi$  is balanced.

**Theorem 2.2** ([10, Theorem 4.5]). Let G be a connected graph. Then we have the following:

- 1. If G is bipartite, then whenever  $\Phi$  is balanced implies  $-\Phi$  is balanced.
- 2. If  $\Phi$  is balanced implies  $-\Phi$  is balanced for some gain, then G is bipartite.

**Lemma 2.2** ([13, Corollary 3.2]). Let  $\Phi_1 = (G, \varphi_1)$  and  $\Phi_2 = (G, \varphi_2)$  be two  $\mathbb{T}$ -gain graphs on a connected graph G with n vertices and m edges. Let  $\{C_1, C_2, \ldots, C_{m-n+1}\}$  be the fundamental cycles of G with respect to a normal spanning tree of G. Then  $\Phi_1 \sim \Phi_2$  if and only if  $\varphi_1(\overrightarrow{C_j}) = \varphi_2(\overrightarrow{C_j})$ , for all  $j = 1, 2, \ldots, (m - n + 1)$ .

Let  $C_n$  denote the cycle on n vertices.

**Theorem 2.3** ([11, Theorem 6.1]). Let  $\Phi = (C_n, \varphi)$  be a  $\mathbb{T}$ -gain graph with  $\varphi(\overrightarrow{C_n}) = e^{i\theta}$ . Then

$$\operatorname{spec}(\Phi) = \left\{ 2 \cos\left(\frac{\theta + 2\pi j}{n}\right) : j = 0, 1, \dots, (n-1) \right\}.$$
 (2)

**Lemma 2.3** ( [6, Theorem 1.13]). Let  $\Phi = (G, \varphi)$  be any connected  $\mathbb{T}$ -gain graph. Then

$$2\max_{V_0} \mu(G - V_0) \le r(G, \varphi) \le 2\mu(G) + b(G),$$

where  $V_0$  is any proper subset of V(G) such that  $G - V_0$  is acyclic and b(G) is the minimum integer |U| such that G - U is bipartite,  $U \subset V(G)$ .

In [1], the authors studied the notion of vertex energy of a graph.

**Definition 2.1** ([1, Definition 2.1]). Let G be a graph with vertex set  $V(G) = \{v_1, v_2, \ldots, v_n\}$ . Then the energy of a vertex  $v_j$ , denoted by  $\mathcal{E}_G(v_j)$ , is defined as  $\mathcal{E}_G(v_j) = |A(G)|_{jj}$ , where  $|A(G)| = (A(G)A(G)^*)^{\frac{1}{2}}$ . Next, we recall a few results related to the vertex energy.

**Lemma 2.4** ([1, Lemma 2.2]). Let G be an undirected graph with vertex set  $V(G) = \{v_1, v_2, \ldots, v_n\}$ . Then

$$\mathcal{E}_G(v_i) = \sum_{j=1}^n Q_{ij} |\lambda_j|, \text{ for } i = 1, 2, \dots n.$$
(3)

where  $Q_{ij} = q_{ij}^2$  and  $Q = (q_{ij})$  is the orthogonal matrix whose columns are the eigenvectors of G and  $\lambda_j$  is the *j*-th eigenvalue of G.

**Lemma 2.5** ([1, Theorem 3.3]). If G is a connected graph on n vertices with at least one edge, then

$$\mathcal{E}_G(v_j) \ge \frac{d_j}{\Delta(G)}, \qquad \text{for all } v_j \in V(G).$$
 (4)

Equality occurs if and only if G is a complete bipartite graph with equal partition size.

Let G and  $G_1$  be two simple graphs. Let  $D_G$  be a mixed graph on G. The mixed Kronecker product, denoted by  $D_G \otimes G_1$ , is the Kronecker product of the Hermitian adjacency matrix of G and the adjacency matrix of the simple graph  $G_1$  [16].

**Lemma 2.6** ([16, Lemma 2.7]). Let  $\{\lambda_1, \lambda_2, \ldots, \lambda_s\}$  be the spectrum of  $G_1$ , and  $\{\gamma_1, \gamma_2, \ldots, \gamma_t\}$ be the spectrum of  $D_G$  (with respect to the Hermitian adjacency matrix), then the spectrum of a mixed Kronecker product  $D_G \otimes G_1$  is  $\{\lambda_i \gamma_j : 1 \leq i \leq s, 1 \leq j \leq t\}$ 

The Hermitian energy of a mixed graph  $D_G$  is the sum of the absolute values of the eigenvalues of  $H(D_G)$ , and is denoted by  $\mathcal{E}_H(D_G)$ .

Let us collect a few results on energy in terms of matching number.

**Lemma 2.7** ([15, Lemma 4.1]). For any bipartite graph G,  $\mathcal{E}(G) \geq 2\mu(G)$ . Equality occur if and only if each component of G is complete bipartite graph with perfect matching together with some isolated vertices.

**Theorem 2.4** ([17, Theorem 1.1]). Let G be a graph with matching number  $\mu(G)$ . Then  $\mathcal{E}(G) \geq 2\mu(G)$ . If all cycles (if any) of G are pairwise vertex disjoint, then equality holds if and only if each component of G is either an edge or 4-cycle or an isolated vertices.

**Theorem 2.5** ([16, Theorem1.1, Theorem 1.2]). Let  $D_G$  be a mixed graph with matching number  $\mu(G)$ , then  $\mathcal{E}_H(D_G) \ge 2\mu(G)$ . Equality occur if and only if  $D_G$  is switching equivalent to its underlying graph G, where each component of G is either a complete bipartite graph with equal partition size or isolated vertices. **Lemma 2.8** ([16, Lemma 3.8]). Let  $D_G$  be a mixed graph on a connected non bipartite graph G. Then  $\mathcal{E}_H(D_G) > 2\mu(G)$ .

**Lemma 2.9** ([16, Lemma 3.6]). Let  $D_G$  be a mixed graph without isolated vertices. If  $\mathcal{E}_H(D_G) = 2\mu(G)$ , then G has a perfect matching.

A graph G is bipartite graph if its vertex set V(G) can be partitioned into two sets, X and Y such that every edge of G joins a vertex of X with a vertex of Y. If every vertex in X is adjacent to every vertex in Y, then the graph G is called a *complete bipartite graph*. If G is a complete bipartite graph with |X| = p and |Y| = q, then G is denoted by  $K_{p,q}$ . For instance,  $K_{p,p}$  is a complete bipartite graph with a perfect matching. A graph G is called an r-regular graph ( or regular graph ) if every vertex of G has the same degree r. A graph G is called a semiregular bipartite graph with parameter  $(n_a, n_b, r_a, r_b)$  if G is a bipartite graph with  $|X| = n_a$  and  $|Y| = n_b$  such that all the vertices of X have the same degree  $r_a$ , and the vertices of Y have the same degree  $r_b$ .

**Theorem 2.6** ([5, Theorem 3]). If G is a d-regular graph of n vertices, then  $\mathcal{E}(G) \geq n$ . Equality holds if and only if each component is isomorphic to  $K_{d,d}$ .

Let G be a semiregular bipartite graph with partition size  $n_a$  and  $n_b$ , and the vertex degree of each vertex of first and second partition is  $r_a$  and  $r_b$ , respectively. The next result provides a bound of  $\mathcal{E}(G)$ .

**Theorem 2.7** ([5, Theorem 5]). If G is a semiregular graph with the parameter  $(n_a, n_b, r_a, r_b)$ . Then  $\mathcal{E}(G) \ge n_a \sqrt{\frac{r_a}{r_b}} + n_b \sqrt{\frac{r_b}{r_a}}$  and equality occur if and only if every component of G is  $K_{r_a,r_b}$ .

For an  $n \times n$  complex square matrix A, trace(A) denotes the trace of the matrix A. The next result is known as the von Neumann's trace theorem.

**Theorem 2.8** ([7]). Let A and B be two square complex matrices with singular values  $\lambda_1(A) \ge \lambda_2(A) \ge \cdots \ge \lambda_n(A)$  and  $\lambda_1(B) \ge \lambda_2(B) \ge \cdots \ge \lambda_n(B)$ , respectively. Then

$$\operatorname{Re}(\operatorname{trace}(AB)) \le \sum_{j=1}^{n} \lambda_j(A)\lambda_j(B).$$
(5)

**Theorem 2.9** ([3, Corollary 2.4.]). If  $A = \begin{bmatrix} B & X \\ Y & C \end{bmatrix}$  is any partition matrix with A and B are the square matrices, then  $\mathcal{E}(A) \ge \mathcal{E}(B)$ . Equality occurs if and only if X, Y and C are all zero matrices.

**Theorem 2.10** ([3, Theorem 2.2]). Let  $A = \begin{bmatrix} A_{11} & A_{12} \\ A_{21} & A_{22} \end{bmatrix}$  be a complex block matrix such that both the diagonal blocks are square matrices. Then  $\mathcal{E}(A_{11}) + \mathcal{E}(A_{22}) \leq \mathcal{E}(A)$ , where  $\mathcal{E}(A)$  is the sum of the singular values of A. Equality occurs if and only if there exist unitary matrices U and V such that  $\begin{bmatrix} UA_{11} & UA_{12} \\ VA_{21} & VA_{22} \end{bmatrix}$  is positive semidefinite.

**Theorem 2.11.** [2] Let  $C, C_1$  and  $C_2$  be three square complex matrices of order n such that  $C = C_1 + C_2$ . If  $S_j(\cdot)$  is the *j*-th singular value of corresponding matrix, then  $\sum_p S_p(C) \leq \sum_p S_p(C_1) + \sum_p S_p(C_2)$ .

## **3** Energy of a vertex of T-gain graphs

The energy of a vertex in an undirected graph is studied in [1]. In this section, first we extend this notion for the T-gain graphs, and establish some of the properties.

**Definition 3.1.** The energy of a vertex  $v_i$  of a  $\mathbb{T}$ -gain graph  $\Phi$  is denoted by  $\mathcal{E}_{\Phi}(v_i)$  and is defined by

$$\mathcal{E}_{\Phi}(v_i) = |A(\Phi)|_{ii}, \text{ for } i = 1, 2..., n,$$

where  $|A(\Phi)|_{ii}$  is the (i,i)-th entry of  $(A(\Phi)A(\Phi)^*)^{\frac{1}{2}}$ .

It is easy to see that, the energy of a  $\mathbb{T}$ -gain graph can be expressed as the sum of the energies of vertices of  $\Phi$ . That is,

$$\mathcal{E}(\Phi) = \mathcal{E}_{\Phi}(v_1) + \mathcal{E}_{\Phi}(v_2) + \dots + \mathcal{E}_{\Phi}(v_n).$$
(6)

Energy of a vertex of a  $\mathbb{T}$ -gain graph can be obtained from the eigenvalues and the eigenvectors of  $\Phi$ . This is done in the next Lemma, and this result is an extension of Lemma 2.4 for the  $\mathbb{T}$ -gain graphs.

**Lemma 3.1.** Let  $\Phi$  be a  $\mathbb{T}$ -gain graph with the vertex set  $\{v_1, v_2, \ldots, v_n\}$ . Then

$$\mathcal{E}_{\Phi}(v_i) = \sum_{j=1}^n Q_{ij} |\lambda_j|, \text{ for } i = 1, 2, \dots n.$$

where  $Q_{ij} = |q_{ij}|^2$  and  $Q = (q_{ij})$  is the unitary matrix whose columns are the eigenvectors of  $\Phi$  and  $\lambda_j$  is the *j*-th eigenvalue of  $\Phi$ .

Proof. Since  $A(\Phi)$  is Hermitian, so there exists a unitary matrix  $Q = (q_{ij})$  such that  $A(\Phi) = QDQ^*$ , where  $D = \text{diag}(\lambda_1, \lambda_2, \ldots, \lambda_n)$ . Therefore, the columns of Q are eigenvectors of  $A(\Phi)$ . Now, it is easy to see that

$$\mathcal{E}_{\Phi}(v_i) = \sum_{j=1}^n Q_{ij} |\lambda_j|, \text{ for } i = 1, 2, \dots n.$$

where  $Q_{ij} = |q_{ij}|^2$ .

Let  $\mathbb{C}_{n \times n}$  denote the set of all  $n \times n$  complex matrices. Consider the function  $\Omega_i$ :  $\mathbb{C}_{n \times n} \to \mathbb{C}$  such that  $\Omega_i(B) = b_{i,i}$ , for i = 1, 2, ..., n, where  $b_{i,i}$  is the (i, i)-th entry of B. Let  $\Phi = (G, \varphi)$  be a  $\mathbb{T}$ -gain graph on n vertices with adjacency matrix  $A(\Phi)$ . Then,  $\Omega_i(|A(\Phi)|) = \mathcal{E}_{\Phi}(v_i), i = 1, 2, ..., n$ . Now, it is clear that, for any two complex matrices B and C,  $|\Omega_i(BC)| \leq \Omega_i(|BC|)$ . Since  $\Omega_i$  is a positive linear functional, so the Hölder inequality holds, see [1]. That is, if  $0 < s, t \leq \infty$  with  $1 = \frac{1}{s} + \frac{1}{t}$ , then

$$\Omega_i(|BC|) \le \Omega_i(|B|^s)^{\frac{1}{s}} \Omega_i(|C|^t)^{\frac{1}{t}}.$$
(7)

**Lemma 3.2.** Let  $\Phi = (G, \varphi)$  be a  $\mathbb{T}$ -gain graph on G of n vertices and at least one edge. If  $r \geq 2, \ 0 < s, t < \infty$  such that  $\frac{1}{s} + \frac{1}{t} = 1$ , then

$$\frac{\left(\Omega_p\left(|A(\Phi)|^r\right)\right)^t}{\left(\Omega_p\left(|A(\Phi)|^{s(r-1)+1}\right)\right)^{\frac{t}{s}}} \le \mathcal{E}_{\Phi}(v_p), \qquad p = 1, 2, \dots, n.$$
(8)

*Proof.* Let  $B = |A(\Phi)|^{r-\frac{1}{t}}$  and  $C = |A(\Phi)|^{\frac{1}{t}}$ . Then, by the Hölder inequality (7), we have

$$\Omega_p(|A(\Phi)|^r) = \Omega_p(|A(\Phi)|^{r-\frac{1}{t}}|A(\Phi)|^{-\frac{1}{t}}) \le \left(\Omega_p(|A(\Phi)|^{sr-\frac{s}{t}})^{\frac{1}{s}}\right)\Omega_p(|A(\Phi)|)^{\frac{1}{t}}$$

That is,

$$\left(\Omega_p(|A(\Phi)|^r)\right)^t \le \left(\Omega_p(|A(\Phi)|^{sr-\frac{s}{t}})^{\frac{t}{s}}\right)\Omega_p(|A(\Phi)|)$$

Since  $0 < s, t < \infty$ , and  $\frac{1}{s} + \frac{1}{t} = 1$ , so  $rs - \frac{s}{t} = s(r-1) + 1$ . Therefore,

$$\frac{\left(\Omega_p(|A(\Phi)|^r)\right)^t}{\left(\Omega_p(|A(\Phi)|^{s(r-1)+1})\right)^{\frac{t}{s}}} \le \Omega_p(|A(\Phi)|) = \mathcal{E}_{\Phi}(v_p), \qquad p = 1, 2 \cdots, n.$$

Let  $M_k(\Phi, p)$  denote the sum of the gains of directed k-walk from the vertex  $v_p$  to itself, in the T-gain graph  $\Phi$ . In the next result, we establish a bound of the vertex energy  $\mathcal{E}_{\Phi}(v_p)$ in terms of  $M_k(\Phi, p)$  and the vertex degree.

**Lemma 3.3.** Let  $\Phi = (G, \varphi)$  be any  $\mathbb{T}$ -gain graph of n vertices with at least one edge. Then

$$\frac{d_p^{\frac{3}{2}}}{M_4(\Phi, p)^{\frac{1}{2}}} \le \mathcal{E}_{\Phi}(v_p), \text{ for all } p = 1, 2, \dots, n$$

*Proof.* In the Inequality (8), we substitute r = 2, s = 3 and  $t = \frac{3}{2}$ . Then we get

$$\frac{\Omega_p(A(\Phi)^2)^{\frac{3}{2}}}{\Omega_p(A(\Phi)^4)^{\frac{1}{2}}} \le \mathcal{E}_{\Phi}(v_p), \qquad p = 1, 2, \dots, n.$$

Since  $\Omega_p(A(\Phi)^4) = M_4(\Phi, p)$  and  $\Omega_p(A(\Phi)^2) = d_p$ , So the corollary follows.

Now, we establish a bound for  $\mathcal{E}_{\Phi}(v_j)$  for  $\mathbb{T}$ -gain graph in terms of vertex degree of  $v_j$ and the largest vertex degree  $\Delta(G)$ . For undirected graph G, these results are presented in [1].

**Theorem 3.1.** Let  $\Phi = (G, \varphi)$  be any connected  $\mathbb{T}$ -gain graph with at least one edge. Then

$$\mathcal{E}_{\Phi}(v_j) \ge \sqrt{\frac{d_j}{\Delta(G)}}, \quad \text{for all } v_j \in V(G).$$
 (9)

Equality holds if and only if  $\Phi \sim (K_{d_j,\Delta(G)}, 1)$ .

*Proof.* Let  $V(G) = \{v_1, v_2, \ldots, v_n\}$  be the vertex set of G. Let the degree of the vertex  $v_j$  be  $d_j$ . Set  $d_j = d$ . Then the following three types of directed 4-walks, starting from the vertex  $v_j$  to itself, are possible:

- 1.  $v_j \rightarrow v_i \rightarrow v_j \rightarrow v_k \rightarrow v_j;$
- 2.  $v_j \rightarrow v_i \rightarrow v_s \rightarrow v_i \rightarrow v_j$ , where  $v_j \neq v_s$ ;
- 3.  $v_j \rightarrow v_i \rightarrow v_s \rightarrow v_k \rightarrow v_j$ , where four vertices are mutually distinct.

Now the maximum value of the sum of the gains of the walks of type 1 is  $d^2$ . Similarly, for the type 2, the maximum value is  $d(\Delta(G) - 1)$ , and for the type 3, the maximum value is  $2\sum_{t=1}^{p} \cos(\theta_t)$ , where  $p \leq \frac{d(\Delta(G)-1)(d-1)}{2}$  and  $\varphi(\overrightarrow{C_m}) = e^{i\theta_m}$ ,  $\overrightarrow{C_m}$  is a 4-cycle formed by this

walk. Thus the maximum value is  $d(\Delta(G) - 1)(d - 1)$ , and hence  $M_4(\Phi, j) \leq d^2 \Delta(G)$ . Now, by Lemma 3.3, we have  $\mathcal{E}_{\Phi}(v_j) \geq \sqrt{\frac{d_j}{\Delta(G)}}$ .

If equality occurs in (9), then  $M_4(\Phi, j) = d^2 \Delta(G)$ . Therefore,  $G = K_{d,\Delta(G)}$ . Again from the equality  $M_4(\Phi, j) = d^2 \Delta(G)$ , we have  $\varphi(\overrightarrow{C_m}) = 1$ , for all cycle passing through the vertex  $v_j$ . Thus, by the Lemma 4.1,  $\Phi$  is balanced. Hence  $\Phi \sim (K_{d,\Delta(G)}, 1)$ . Converse is easy to verify.

**Corollary 3.1.** Let  $\Phi = (G, \varphi)$  be any connected  $\mathbb{T}$ -gain graph on a r-regular graph G. Then,

$$\mathcal{E}_{\Phi}(v_i) \geq 1$$
, for all  $v_i \in V(G)$ .

Equality occurs if and only if  $\Phi = (K_{r,r}, 1)$ .

Proof. Since G is a connected r-regular graph with vertex set  $V(G) = \{v_1, v_2, \ldots, v_n\}$ , so the degree of each vertex is same. For  $i = 1, 2, \cdots, n, d_i = r = \Delta(G)$ . Then by the Theorem 3.1, we have  $\mathcal{E}_{\Phi}(v_i) \geq 1$ , for all  $v_i \in V(G)$ . Equality occur if and only if  $\Phi \sim (K_{r,r}, 1)$ 

In the next lemma, we show that the energy of a vertex is invariant under the switching equivalence of  $\mathbb{T}$ -gain graphs.

**Lemma 3.4.** Let  $\Phi_1$  and  $\Phi_2$  be any two switching equivalent  $\mathbb{T}$ -gain graphs on a graph G with the vertex set  $V(G) = \{v_1, v_2, \ldots, v_n\}$ . Then for each i,

$$\mathcal{E}_{\Phi_1}(v_i) = \mathcal{E}_{\Phi_2}(v_i).$$

Proof. Since  $\Phi_1 \sim \Phi_2$ , so spec $(\Phi_1) = \text{spec}(\Phi_2)$  and there is a diagonal unitary matrix U such that  $A(\Phi_1) = UA(\Phi_2)U^*$ . Hence, by the Lemma 3.1, we have  $\mathcal{E}_{\Phi_1}(v_i) = \mathcal{E}_{\Phi_2}(v_i)$  for each i.

In the next lemma, we provide a sufficient condition for the vertex energy of a  $\mathbb{T}$ -gain graph equals to the vertex energy of its underlying graph.

**Lemma 3.5.** Let  $\Phi = (G, \varphi)$  be any  $\mathbb{T}$ -gain graph such that either  $\Phi$  is balanced or  $-\Phi$  is balanced. Then  $\mathcal{E}_{\Phi}(v_i) = \mathcal{E}_{-\Phi}(v_i) = \mathcal{E}_G(v_i)$ .

Proof. If  $\Phi$  is balanced, then  $\Phi \sim G$ . Thus by the Lemma 3.4,  $\mathcal{E}_{\Phi}(v_i) = \mathcal{E}_G(v_i)$ , for  $i = 1, 2, \ldots, n$ . Let  $\{\lambda_1, \lambda_2, \cdots, \lambda_n\}$  be the spectrum of  $\Phi$ . Let  $D = diag(\lambda_1, \lambda_2, \cdots, \lambda_n)$ . Then there exist an unitary matrix Q such that  $A(\Phi) = QDQ^*$ . Thus  $A(-\Phi) = -A(\Phi) = Q(-D)Q^*$ . Therefore, by the Lemma 3.1,  $\mathcal{E}_{\Phi}(v_i) = \mathcal{E}_{-\Phi}(v_i)$ , for  $i = 1, 2, \ldots, n$ . Thus  $\mathcal{E}_{\Phi}(v_i) = \mathcal{E}_{-\Phi}(v_i) = \mathcal{E}_G(v_i)$ . If  $-\Phi$  is balanced then we can prove the statement similarly.  $\Box$  In the next Theorem, we provide a lower bound for the vertex energy of a T-gain graph in terms of the degree of the vertex and the maximum vertex degree of the underlying graph.

**Theorem 3.2.** Let  $\Phi = (G, \varphi)$  be any connected  $\mathbb{T}$ -gain graph with at least one edge. Then

$$\mathcal{E}_{\Phi}(v_i) \ge \frac{d_i}{\Delta(G)}, \quad \text{for all } v_i \in V(G).$$

Equality occurs if and only if  $\Phi \sim (K_{d,d}, 1)$ , for some d.

Proof. Let  $\Phi = (G, \varphi)$  be any T-gain graph on G. Let  $\lambda_n \leq \lambda_{n-1} \leq \cdots \leq \lambda_1$  be the eigenvalues of  $\Phi$ . By Theorem 2.1,  $\max\{\lambda_1, -\lambda_n\} = \rho(\Phi) \leq \rho(G) \leq \Delta(G)$ . Hence  $\lambda_i \in [-\Delta(G), \Delta(G)]$  for all i. Therefore,  $\left|\frac{\lambda_i}{\Delta(G)}\right| \leq 1$ . Then  $\left|\frac{\lambda_i}{\Delta(G)}\right| \geq \left(\frac{\lambda_i}{\Delta(G)}\right)^2$  and equality occur if and only if  $\lambda_i \in \{-\Delta(G), 0, \Delta(G)\}$ . Using Lemma 3.1, we have

$$\mathcal{E}_{\Phi}(v_i) = \sum_{j=1}^n |q_{ij}|^2 |\lambda_j| \ge \sum_{j=1}^n |q_{ij}|^2 \frac{\lambda_j^2}{\Delta(G)} = \frac{d_i}{\Delta(G)}, \text{ for all } v_i \in V(G),$$

where  $Q = (q_{ij})$  is the unitary matrix whose columns are eigenvectors of  $\Phi$ . Since G has at least one edge so there is a vertex  $v_j$  such that  $\mathcal{E}_{\Phi}(v_j) > 0$ . Therefore, if equality occur then either  $\Delta(G)$  or  $-\Delta(G)$  must be an eigenvalue of  $\Phi$ .

Now  $\Delta(G) = \rho(\Phi) \leq \rho(G) \leq \Delta(G)$ , so  $\rho(G) = \rho(\Phi)$ . Thus, by Theorem 2.1, either  $\Phi$  is balanced or  $-\Phi$  is balanced.

**Case-I:** If  $\Phi$  is balanced, then by Lemma 3.4,  $\mathcal{E}_{\Phi}(v_i) = \mathcal{E}_G(v_i)$  for all  $v_i \in V(G)$ . Then  $\mathcal{E}_G(v_i) = \frac{d_i}{\Delta(G)}$ . Therefore, by Lemma 2.5, G is isomorphic to  $K_{d,d}$ , for some d. Hence  $\Phi \sim (K_{d,d}, 1)$ .

**Case-II:** If  $-\Phi$  is balanced, then, similar to case-I,  $-\Phi \sim (K_{d,d}, 1)$ . Since the underlying graph is bipartite and  $-\Phi$  is balanced, so, by Theorem 2.2,  $\Phi$  is balanced. Thus  $\Phi \sim (K_{d,d}, 1)$ .

Using the above theorem, we prove that the energy of the complete bipartite  $\mathbb{T}$ -gain graph  $K_{n,n}$  is always greater than or equal to the energy of the underlying graph.

**Theorem 3.3.** If  $\Phi = (K_{n,n}, \varphi)$  is any  $\mathbb{T}$ -gain graph on the complete bipartite graph  $K_{n,n}$ , then  $\mathcal{E}(\Phi) \geq \mathcal{E}(K_{n,n}) = 2n$ , and equality holds if and only if  $\Phi \sim (K_{n,n}, 1)$ .

*Proof.* Let  $V(G) = \{v_1, v_2, \ldots, v_{2n}\}$  be the set of vertices of  $\Phi$ . Then,  $\mathcal{E}(\Phi) = \mathcal{E}_{\Phi}(v_1) + \mathcal{E}_{\Phi}(v_2) + \cdots + \mathcal{E}_{\Phi}(v_{2n})$ . By Theorem 3.2, we have

$$\mathcal{E}(\Phi) = \sum_{j=1}^{2n} \mathcal{E}_{\Phi}(v_j) \ge \sum_{j=1}^{2n} \frac{d_j}{\Delta(G)} = 2n = \mathcal{E}(K_{n,n}).$$

It is easy to see that, equality occur if and only if  $\Phi$  is balanced.

If G is a r-regular graph of n vertices, then  $\mathcal{E}(G) \geq n$  and equality occur if and only if each component of G is  $K_{r,r}$  [Theorem 2.6]. Next corollary is an extension of the above result for the T-gain graph.

**Corollary 3.2.** Let  $\Phi = (G, \varphi)$  be any r-regular  $\mathbb{T}$ -gain graph on n vertices, where r > 0. Then  $\mathcal{E}(\Phi) \ge n$  and equality occur if and only if each component of  $\Phi$  is switching equivalent to  $(K_{r,r}, 1)$ .

Proof. Let  $G_1, G_2, \ldots, G_k$  be the connected components of G. Then  $\mathcal{E}(\Phi) = \sum_{j=1}^{k} \mathcal{E}((G_j, \varphi))$ . By the definition 3.1 and the equation (6),  $\mathcal{E}((G_j, \varphi)) = \sum_{v \in V(G_j)} \mathcal{E}_{(G_j, \varphi)}(v)$ , for each  $j = 1, 2, \ldots, k$ . Now, by Corollary 3.1,  $\mathcal{E}_{(G_j, \varphi)}(v) \geq 1$ , for any  $v \in V(G_j)$ . Then  $\mathcal{E}(G_j, \varphi) \geq |V(G_j)|$ , for all  $j = 1, 2, \ldots, k$ . Thus  $\mathcal{E}(\Phi) \geq n$ . If  $\mathcal{E}(\Phi) = n$ , then  $\mathcal{E}_{\Phi}(u) = 1$ , for all  $u \in V(G)$ . Therefore, by Corollary 3.1, each component of  $\Phi$  is switching equivalent to  $(K_{r,r}, 1)$ .

Let G be a semiregular bipartite graph with parameter  $(n_a, n_b, r_a, r_b)$ . A semi regular bipartite  $\mathbb{T}$ -gain graph with parameter  $(n_a, n_b, r_a, r_b)$  is a  $\mathbb{T}$ -gain graph whose underlying graph is a semiregular bipartite graph of parameter  $(n_a, n_b, r_a, r_b)$ . The next bound is the generalization of a Theorem 2.7 for the  $\mathbb{T}$ -gain graphs.

**Corollary 3.3.** Let  $\Phi = (G, \varphi)$  be any semiregular bipartite  $\mathbb{T}$ -gain graph with parameter  $(n_a, n_b, r_a, r_b)$ . Then  $\mathcal{E}(\Phi) \geq n_a \sqrt{\frac{r_a}{r_b}} + n_b \sqrt{\frac{r_b}{r_a}}$ . Equality occur if and only if each component is switching equivalent to  $(K_{r_a,r_b}, 1)$ .

*Proof.* Let  $G_1, G_2, \ldots, G_k$  be the connected components of G. Then each  $G_j$  is connected semiregular bipartite graph. Now, by applying Theorem 3.1 to each component  $(G_j, \varphi)$ , we get the result.

**Remark 3.1.** Hermitian adjacency matrices of mixed graphs are particular case of adjacency matrices of  $\mathbb{T}$ -gain graphs. Therefore all the above results for energy of a vertex holds true for mixed graphs.

## 4 Lower bounds of energy of T-gain graphs

In this section, we establish several lower bounds for the energy of  $\mathbb{T}$ -gain graphs. We begin this section with the following theorem which gives a lower bound for the energy of a  $\mathbb{T}$ -gain graph in terms of the gain of the real parts of the fundamental cycles. **Theorem 4.1.** Let  $\Phi = (G, \varphi)$  be any connected  $\mathbb{T}$ -gain graph on n vertices. Let T be a normal spanning tree of G, and  $\{C_1, C_2, \ldots, C_l\}$  be the collection of all fundamental cycles in G with respect to T. Then,

$$\mathcal{E}(\Phi) \ge 2\sum_{j=1}^{l} \operatorname{Re}\left(\varphi(C_j)\right) + (5n - n^2 - 4).$$
(10)

The inequality is sharp.

Proof. Let  $\Phi = (G, \varphi)$  be any connected T-gain graph. Let T be a normal spanning tree of G, and  $\{C_1, C_2, \ldots, C_l\}$  be the collection of all fundamental cycles in G with respect to T. Define a new T-gain graph  $\Phi'$  on G such that  $\varphi'(\overrightarrow{e}) = 1$  for all  $e \in E(T)$  and  $\varphi(C_i) = \varphi'(C_i)$  for all i. So, by Lemma 2.2, the T-gain graphs  $\Phi$  and  $\Phi'$  are switching equivalent. Therefore,

$$\sum_{i,j} \varphi'(\overrightarrow{e_{i,j}}) = \sum_{j=1}^{l} \{ \varphi'(\overrightarrow{C}_j) + \varphi'(\overrightarrow{C}_j)^{-1} \} + 2(n-1) = 2 \sum_{j=1}^{l} \operatorname{Re} \left( \varphi(C_j) \right) + 2(n-1).$$
(11)

Now, Re  $\left(\operatorname{trace}(A(K_n)A(\Phi'))\right) = \sum_{i,j} \varphi'(\overrightarrow{e_{i,j}})$ . Let  $|\lambda_1| \ge |\lambda_2| \ge \cdots \ge |\lambda_n|$  be the singular values of  $\Phi'$ . Since spec $(K_n) = \{-1^{(n-1)}, (n-1)^{(1)}\}$ , by Theorem 2.8, we have Re $\left(\operatorname{trace}(A(K_n)A(\Phi')) \le (n-1)|\lambda_1| + \sum_{j=2}^{n-1} |\lambda_j|, \text{ and hence } \sum_{i,j} \varphi'(\overrightarrow{e_{i,j}}) \le (n-2)|\lambda_1| + \mathcal{E}(\Phi').$ 

So, by equation (11), we have  $2\sum_{j=1}^{l} \operatorname{Re} \left( \varphi(C_j) \right) + 2(n-1) \leq (n-2)|\lambda_1| + \mathcal{E}(\Phi')$ . Now, using Theorem 2.1, we get  $|\lambda_1| = \rho(\Phi') = \rho(\Phi) \leq \rho(G) \leq \Delta \leq (n-1)$ . Thus

$$\sum_{j=1}^{l} \operatorname{Re}\left(\varphi(C_j)\right) + 2(n-1) \le (n-2)(n-1) + \mathcal{E}(\Phi),$$

and hence

$$\mathcal{E}(\Phi) \ge 2\sum_{j=1}^{l} \operatorname{Re}\left(\varphi(C_j)\right) + (5n - n^2 - 4).$$

Now, if  $\Phi \sim (K_n, 1)$ , then  $2\sum_{j=1}^{l} \operatorname{Re} \left(\varphi(C_j)\right) = n^2 - 3n + 2$  and hence equality holds in equation (10).

If G is a complete bipartite graph, then A(G) has exactly one positive eigenvalue. Also, if G is any non-complete bipartite graph on more than 4 vertices, then it contains  $P_4$  as an induced subgraph, and hence A(G) has at least two positive eigenvalues. So, if G is a bipartite graph on more than 4 vertices, then G is complete bipartite if and only if A(G) has exactly one positive eigenvalue. Our next objective is to study the counter part of this property for the  $\mathbb{T}$ -gain graphs. The following lemma is a key in the proof of Theorem 4.2. This gives a sufficient condition a  $\mathbb{T}$ -gain graph to be balanced.

**Lemma 4.1.** Let  $\Phi = (G, \varphi)$  be any  $\mathbb{T}$ -gain graph on a complete bipartite graph G. If every 4-cycle which passes through the vertex v, for some vertex v of G, has gain 1, then  $\Phi$  is balanced.

Proof. Let  $\Phi = (G, \varphi)$  be any T-gain graph on a complete bipartite graph G. Let v be a vertex in G such that the gain of any 4-cycle passing through the vertex v is 1. First let us show that gain of any four cycle in G is 1. Let  $C_4 \equiv v_1 - v_2 - v_3 - v_4 - v_1$  be any 4-cycle in  $\Phi$  such that  $C_4$  does not contain the vertex v. Without loss of generality, let us assume that  $v_2 \sim v$ . Now, consider the two 4-cycles:  $C_4(v) \equiv v_1 - v_2 - v_3 - v_4 - v_1$  and  $C'_4(v) \equiv v - v_2 - v_3 - v_4 - v$ . Then  $\varphi(\overrightarrow{C_4}) = \varphi(\overrightarrow{C_4(v)})\varphi(\overrightarrow{C'_4(v)}) = 1$ .

Let  $C_{2p}$  be any cycle in G on 2p vertices. Without loss of generality, let us assume that  $C_{2p} \equiv v_1 - v_2 - v_3 - v_4 - \cdots - v_{(2p-1)} - v_{2p} - v_1$ . Then

$$\begin{split} \varphi(\overrightarrow{C_{2p}}) &= \varphi(\overrightarrow{e_{1,2}})\varphi(\overrightarrow{e_{2,3}})\varphi(\overrightarrow{e_{3,4}})\dots\varphi(\overrightarrow{e_{(2p-1),2p}})\varphi(\overrightarrow{e_{2p,1}}) \\ &= \{\varphi(\overrightarrow{e_{1,2}})\varphi(\overrightarrow{e_{2,3}})\varphi(\overrightarrow{e_{3,4}})\varphi(\overrightarrow{e_{4,1}})\} \\ &\{\varphi(\overrightarrow{e_{1,4}})\varphi(\overrightarrow{e_{4,5}})\varphi(\overrightarrow{e_{5,6}})\varphi(\overrightarrow{e_{6,1}})\} \\ &\vdots \\ &\{\varphi(\overrightarrow{e_{1,(2p-2)}})\varphi(\overrightarrow{e_{(2p-2),(2p-1)}})\varphi(\overrightarrow{e_{(2p-1),2p}})\varphi(\overrightarrow{e_{2p,1}})\} \\ &= 1. \end{split}$$

Thus  $\Phi$  is balanced.

**Theorem 4.2.** Let  $\Phi = (G, \varphi)$  be any  $\mathbb{T}$ -gain graph on a connected bipartite graph G. Then  $\Phi$  has exactly one positive eigenvalue if and only if  $\Phi$  is a balanced complete bipartite graph.

Proof. Let  $\Phi = (G, \varphi)$  have exactly one positive eigenvalue. If the number of vertices of G is two or three, then G must be  $K_2$  or  $K_{1,2}$ , respectively. Therefore, in both the cases,  $\Phi$  is a balanced compete bipartite graph. Now we consider a graph G with  $|V(G)| \ge 4$ . Suppose that  $P_4$  is an induced subgraph of G. So  $(P_4, \varphi)$  is an induced  $\mathbb{T}$ -gain subgraph of  $\Phi$ . As  $P_4$  is a tree, so the spectrum of  $P_4$  with respect to  $\varphi$  is same as that of spec $(P_4)$ . Thus  $P_4$  has two positive eigenvalue with respect to  $\varphi$ . Therefore, by the interlacing theorem,  $\Phi$  has at least two positive eigenvalue, a contradiction. Thus G can not have  $P_4$  as an induced subgraph,

and hence the diameter of G is at most 2. Now it is easy to see that any two non adjacent vertices have the same neighbors. Thus G is complete multipartite. But G is bipartite, so G is complete bipartite.

Now we consider the following two cases to show that  $\Phi$  is balanced.

**Case 1:** If G does not contain any cycles, then G must be a star, and hence  $\Phi$  is balanced. **Case 2:** If G contains cycles, then it must contains an induced  $C_4$ . Let  $\varphi(\overrightarrow{C_4}) = e^{i\theta}, \theta \in [0, 2\pi)$ .

Let  $C = (C_4, \varphi)$  be an induced subgraph of  $\Phi$  whose underlying graph is  $C_4$ . Therefore, by Theorem 2.3, we have

$$\operatorname{spec}(C) = \left\{ 2\cos\left(\frac{\theta}{4}\right), 2\cos\left(\frac{\theta}{4} + \frac{\pi}{2}\right), 2\cos\left(\frac{\theta}{4} + \pi\right), 2\cos\left(\frac{\theta}{4} + \frac{3\pi}{2}\right) \right\}$$

Let  $x = \frac{\theta}{4} \in [0, \frac{\pi}{2})$ . It is easy to see that  $\operatorname{spec}(C)$  has two positive and two negative eigenvalues if and only if  $x \in (0, \frac{\pi}{2})$ . Hence  $\operatorname{spec}(C)$  has exactly one positive eigenvalue if and only if x = 0. Now, by interlacing theorem,  $\Phi$  cannot have any induced 4-cycle  $C_4$  such that  $\varphi(\overrightarrow{C_4}) = e^{i\theta}$ , where  $\theta \in (0, 2\pi)$ . Therefore, for any induced 4-cycle C in G, we have  $\varphi(C) = 1$ . Thus, by Lemma 4.1,  $\Phi$  is balanced. Conversely, if  $\Phi$  is a balanced complete bipartite  $\mathbb{T}$ -gain graph, then  $\Phi$  has exactly one positive eigenvalue.

Next result gives a lower bound of energy of T-gain graph in terms of spectral radius.

**Theorem 4.3.** If  $\Phi = (G, \varphi)$  be any  $\mathbb{T}$ -gain graph on a connected graph G. Then  $\mathcal{E}(\Phi) \geq 2\rho(\Phi)$ . If G is bipartite then equality occurs if and only if  $\Phi \sim (K_{p,q}, 1)$  for some p, q.

*Proof.* Let  $\{\lambda_1, \lambda_2, \dots, \lambda_n\}$  be the spectrum of  $\Phi$  such that  $\lambda_1 \geq \lambda_2 \geq \cdots \geq \lambda_n$ . Now  $\lambda_1 + \lambda_2 + \cdots + \lambda_n = 0$ . Therefore,  $2|\lambda_1| \leq |\lambda_1| + |\lambda_2| + \cdots + |\lambda_n|$ . Thus  $\mathcal{E}(\Phi) \geq 2\rho(\Phi)$ .

Let G be bipartite. Since  $|\lambda_1| = |\lambda_2| + \cdots + |\lambda_n|$  holds if and only if all of  $\lambda'_j s$ , for  $j = 2, 3, \ldots, n$  are of the same sign. Therefore, equality occur if and only if  $\Phi$  has only one positive eigenvalue. Hence, by the Theorem 4.2, equality holds if and only if  $\Phi \sim (K_{p,q}, 1)$ .

Let J denote the all 1's matrix of appropriate size. The following two theorems provide a lower bound for energy of  $\mathbb{T}$ -gain graph in terms of the number of vertices and the gains of fundamental cycles.

**Theorem 4.4.** Let  $\Phi = (G, \varphi)$  be any connected  $\mathbb{T}$ -gain graph with n vertices and  $\{C_1, C_2, \ldots, C_l\}$  be the collection of all fundamental cycles in G with respect to a normal spanning tree T. Then

$$\mathcal{E}(\Phi) \ge 4 + \frac{4}{n} \left\{ \sum_{j=1}^{l} \operatorname{Re}(\varphi(C_j)) - 1 \right\}.$$
(12)

#### The inequality is sharp.

Proof. Let  $\{\lambda_1, \lambda_2, \ldots, \lambda_n\}$  be the spectrum of  $\Phi$  such that  $|\lambda_1| \ge |\lambda_2| \ge \cdots \ge |\lambda_n|$ . Define a new T-gain  $\Phi'$  on G such that  $\varphi'(\overrightarrow{e}) = 1$  for all  $e \in E(T)$  and  $\varphi(C_i) = \varphi'(C_i)$  for all i. So, by Lemma 2.2, the T-gain graphs  $\Phi$  and  $\Phi'$  are switching equivalent. Then  $\sum_{i,j} \varphi'(\overrightarrow{e_{ij}}) = 2 \sum_{j=1}^{l} \operatorname{Re}(\varphi(C_j)) + 2(n-1)$ . By Theorem 2.8, we have

$$\operatorname{Re}(\operatorname{trace}(A(\Phi)J)) \le n|\lambda_1|,$$

and hence

$$2(n-1) + 2\sum_{j=1}^{l} \operatorname{Re}(\varphi(C_j)) \le n|\lambda_1|$$

As  $|\lambda_1| \leq |\lambda_2| + \dots + |\lambda_n|$ , so  $|\lambda_1| \leq \frac{\mathcal{E}(\Phi)}{2}$ . Therefore,

$$\mathcal{E}(\Phi) \ge 4 + \frac{4}{n} \left\{ \sum_{j=1}^{l} \operatorname{Re}(\varphi(C_j)) - 1 \right\}.$$

Let us take  $\Phi \sim (G, 1)$ , where  $G = K_{r,r,\dots,r}$  is a connected complete *p*-partite graph on *m* edges and *n* vertices. Then the right hand side expression (12) becomes  $4 + \frac{4}{n}(m - n + 1 - 1)$ , which is  $\frac{4m}{n}$ . Since *G* is a complete multipartite graph, *G* has exactly one positive eigenvalue. Thus, if  $\lambda_1, \ldots, \lambda_n$  are the eigenvalues of  $\Phi$ , then  $|\lambda_1| = |\lambda_2| + \cdots + |\lambda_n|$ , and hence  $\mathcal{E}(\Phi) = 2|\lambda_1| = 2\lambda_1$ . Also the spectral radius of  $\Phi$  is (r - 1), the degree of each vertex in *G*, and the degree of each vertex of *G* is  $\frac{2m}{n}$ . Therefore,  $\mathcal{E}(\Phi) = \frac{4m}{n}$ . Hence the inequality is sharp.  $\Box$ 

If the underlying graph is a bipartite graph, then we can completely characterize the classes for which equality holds in (12).

**Corollary 4.1.** Let  $\Phi = (G, \varphi)$  be any connected  $\mathbb{T}$ -gain graph on a bipartite graph G with n vertices. Then

$$\mathcal{E}(\Phi) \ge 4 + \frac{4}{n} \left\{ \sum_{j=1}^{l} \operatorname{Re}(\varphi(C_j)) - 1 \right\}.$$

Equality occurs if and only if  $\Phi \sim (K_{\frac{n}{2},\frac{n}{2}}, 1)$ .

Proof. Let  $\Phi = (G, \varphi)$  be any connected T-gain graph on a bipartite graph G with m edges and n vertices. Let  $\{\lambda_1, \lambda_2, \dots, \lambda_n\}$  be the spectrum of  $\Phi$  such that  $|\lambda_1| \ge |\lambda_2| \dots \ge |\lambda_n|$ . Let  $\{C_1, C_2, \dots, C_l\}$  be the fundamental cycles of G with respect to a normal spanning tree T. Now the inequality is clear from the Theorem 4.4. Let us consider the equality,

$$\mathcal{E}(\Phi) = 4 + \frac{4}{n} \left\{ \sum_{j=1}^{l} \operatorname{Re}(\varphi(C_j)) - 1 \right\}.$$

Then from the proof of the Theorem 4.4, we have

$$\mathcal{E}(\Phi) \ge 2|\lambda_1| \ge 4 + \frac{4}{n} \left\{ \sum_{j=1}^l \operatorname{Re}(\varphi(C_j)) - 1 \right\}.$$

Since  $\Phi$  is a bipartite T-gain graph , so  $\Phi$  must satisfy the following equality.

(i) 
$$\mathcal{E}(\Phi) = 2|\lambda_1| = 2\rho(\Phi)$$

(ii) 
$$2\lambda_1 = 2|\lambda_1| = 4 + \frac{4}{n} \left\{ \sum_{j=1}^l \operatorname{Re}(\varphi(C_j)) - 1 \right\}$$

Now by the Theorem 4.3, the equation (i) is satisfied if and only if  $\Phi \sim (K_{p,q}, 1)$ , for some p and q. Then  $\Phi$  is balanced, so from equation (ii), we have  $\lambda_1 = \frac{2m}{n}$ . Since  $\Phi \sim (K_{p,q}, 1)$ , so  $\lambda_1 = \sqrt{pq}$ , n = p + q and m = pq. Therefore, we have  $\sqrt{pq} = \frac{2pq}{p+q}$ . That is  $p = q = \frac{n}{2}$ . Thus  $\Phi \sim (K_{\frac{n}{2},\frac{n}{2}}, 1)$ . Converse is easy to verify.

The following lemma is about the change in the energy of a graph obtained from a graph by removing a cut set. This will be useful in the proof of some of the following results.

**Lemma 4.2.** Let  $\Phi = (G, \varphi)$  be a  $\mathbb{T}$ -gain graph and E be a cut set of  $\Phi$ . Then  $\mathcal{E}(\Phi - E) \leq \mathcal{E}(\Phi)$ .

Proof. For any cut set E of G, there exist two induced sub graphs L and M complement to each other in G such that  $G - E = L \oplus M$ . Then  $\Phi - E = (L, \varphi) \oplus (M, \varphi)$ . Now  $A(\Phi)$ can be expressed as  $\begin{bmatrix} A((L, \varphi)) & X \\ X^* & A((M, \varphi)) \end{bmatrix}$ . Therefore by the Theorem 2.10,  $\mathcal{E}(\Phi) \geq \mathcal{E}(A(L, \varphi)) + \mathcal{E}(A(M, \varphi)) = \mathcal{E}(\Phi - E)$ .

In the next result, we establish a connection between the gain energy and the matching number of a graph. This result is a counter part (for the  $\mathbb{T}$ -gain graphs) of Lemma 2.7 and Theorem 2.4 for undirected graph, a main result in [14] for skew energy of oriented graph, and Theorem 2.5 for mixed graph.

**Theorem 4.5.** Let  $\Phi = (G, \varphi)$  be a  $\mathbb{T}$ -gain graph, and let  $\mu(G)$  be the matching number of G. Then  $\mathcal{E}(\Phi) \geq 2\mu(G)$ .

Proof. Let  $\Phi = (G, \varphi)$  be any T-gain graph with matching number  $\mu(G)$ . We prove the result by induction on  $\mu(G)$ . If  $\mu(G) = 0$ , then  $\mathcal{E}(\Phi) = 2\mu(G) = 0$ . If  $\mu(G) = 1$ , then G must be  $K_{1,p}$ , for some p, together with some isolated vertices. Therefore,  $\Phi \sim (G, 1)$ . Thus  $\mathcal{E}(\Phi) = 2\sqrt{p} \geq 2 = 2\mu(G)$ . Let us assume that for any T-gain graph  $\Psi = (H, \psi)$  with matching number  $\mu(H) < \mu(G), \mathcal{E}(\Psi) \ge 2\mu(H)$ . Let M be a maximum matching of G and  $e \in M$ . Now consider an induced subgraph G - [e]. Then  $\mu(G - [e]) = \mu(G) - 1$ . By induction, we have  $\mathcal{E}((G - [e], \varphi)) \ge 2\mu(G - [e])$ . Let E be the set of edges in G which are incident with the edge e. Then E is a cut set, and  $(G - E) = (G - [e]) \oplus K_2$ . By the Lemma 4.2,  $\mathcal{E}(\Phi) \ge \mathcal{E}(\Phi - E)$ . Now  $\mathcal{E}(\Phi) \ge \mathcal{E}(\Phi - E) = \mathcal{E}((G - [e], \varphi)) + \mathcal{E}((K_2, \varphi)) \ge 2\mu(G) - 2 + 2 = 2\mu(G)$ . Hence the result.

We shall discuss the sharpness of the inequality in the above bound in Theorem 4.7. The following lemma is the counter part of Lemma 2.1 for the  $\mathbb{T}$ -gain graphs.

**Lemma 4.3.** Let  $\Phi = (G, \varphi)$  be a T-gain graph. If E is a cut set in G such that  $V(G) = V_1 \cup V_2$  and all the edges of E are from the vertices of  $V_1$  to a fixed vertex of  $V_2$ , then  $\mathcal{E}(\Phi - E) < \mathcal{E}(\Phi)$ .

 $\begin{array}{l} Proof. \mbox{ Let } E \mbox{ be a cut set, and } L \mbox{ and } M \mbox{ be two complementary induced subgraphs in } G \mbox{ corresponding to } E. \mbox{ Let us assume that the edges of } E \mbox{ are incidence with a single vertex } v \mbox{ of } M. \mbox{ After a suitable relabeling of vertices, we can express } A(\Phi) = \left[\begin{array}{c} A((L,\varphi)) & X \\ X^* & A((M,\varphi)) \end{array}\right] \mbox{ such that the first column of the matrix } X, \mbox{ sup } y, \mbox{ corresponds to the vertex } v. \mbox{ Hence all the entries of the matrix } X \mbox{ are zero, except the first column. Now, by Lemma 4.2, } \\ \mathcal{E}(\Phi-E) \leq \mathcal{E}(\Phi). \mbox{ Suppose that } \mathcal{E}(\Phi-E) = \mathcal{E}(\Phi). \mbox{ Then, by Theorem 2.10, there exists two unitary matrices } P \mbox{ and } Q, \mbox{ such that } \left[\begin{array}{c} PA((L,\varphi)) & PX \\ QX^* & QA((M,\varphi)) \end{array}\right] \mbox{ is positive semi definite. } \mbox{ As } (PX)^* = QX^*, \mbox{ we have } Q = \left[\begin{array}{c} \beta & 0 \\ 0 & Q_1 \end{array}\right] \mbox{ with } |\beta| = 1, \mbox{ and } Q_1 \mbox{ is unitary matrix. Let } \mbox{ } A((M,\varphi)) = \left[\begin{array}{c} 0 & \beta z^* \\ Q_1 z & Q_1 N \end{array}\right] \mbox{ is positive semi definite. } \mbox{ So } \mbox{ So } Q_1 z = 0 \mbox{ and } \beta z^* = 0. \mbox{ That is } z = 0. \mbox{ Hence } A((M,\varphi)) = \left[\begin{array}{c} 0 & 0 \\ 0 & N \end{array}\right]. \mbox{ Therefore } A(\Phi) = \left[\begin{array}{c} A((L,\varphi)) & y & 0 \\ Q^* & 0 & 0 \\ 0 & 0 & N \end{array}\right]. \mbox{ Now } \mathcal{E}(A((L,\varphi))) + \mathcal{E}(N) = \mathcal{E}(A((L,\varphi))) + \mathcal{E}(A(M,\varphi))) = \mathcal{E}(\Phi - E) = \mathcal{E}(\Phi) = \mathcal{E}\left(\left[\begin{array}{c} A((L,\varphi)) & y \\ Q^* & 0 \end{array}\right]\right) + \mathcal{E}(N). \mbox{ That is } \mathcal{E}\left(\left[\begin{array}{c} A((L,\varphi)) & y \\ Q^* & 0 \end{array}\right]\right) = \mathcal{E}(A((L,\varphi)))) + \mathcal{E}(A((L,\varphi))) + \mathcal{E}(A((L,\varphi)))) = \mathcal{E}(A((L,\varphi)))). \mbox{ Hence, by Lemma 2.9, } y = 0. \mbox{ Thus } E \mbox{ is empty. Which is a contradiction.} \end{tabular}$ 

The following lemma provides a (spectral) sufficient condition for a graph to have perfect matching. This is a counter part of Lemma 2.9 for the  $\mathbb{T}$ -gain graphs.

**Lemma 4.4.** If  $\Phi = (G, \varphi)$  is a connected  $\mathbb{T}$ -gain graph and  $\mathcal{E}(\Phi) = 2\mu(G)$ , then G has a perfect matching

Proof. Suppose that G has no perfect matching. Let M be any maximum matching of G. Since G is a connected graph, so there exist a vertex u which is not adjacent with any edges in M. Then  $\mu(G) = \mu(G - u)$ . Let  $K_1$  be the graph which is an isolated vertex u. Let E be the set of all edges incident with the vertex u in G. Then, E is a cut set, and  $\Phi - E = (\Phi - u) \oplus K_1$ . Therefore, by Lemma 4.3 and Theorem 4.5,  $\mathcal{E}(\Phi) > \mathcal{E}(\Phi - E) =$  $\mathcal{E}(\Phi - u) + 0 \ge 2\mu(G - u) = 2\mu(G)$ . That is,  $\mathcal{E}(\Phi) > 2\mu(G)$ , a contradiction. Thus G has a perfect matching.

Now, let us establish a couple of lemmas about the energy of a  $\mathbb{T}$ -gain graph in terms of the matching number of the underlying graph.

**Lemma 4.5.** Let  $\Phi = (G, \varphi)$  be a connected  $\mathbb{T}$ -gain graph with a pendant vertex. If G is not  $K_2$ , then  $\mathcal{E}(\Phi) > 2\mu(G)$ .

Proof. Let v be a pendent vertex of G, u be its unique neighbor vertex, and e be the edge between them. Then the induced subgraphs (G - [e]) and  $K_2$  are complement to each other in G. Let E be the collection of all edges between the vertex u and the vertices of  $G - \{u, v\}$ . Then  $G - E = (G - [e]) \oplus K_2$ . By Lemma 4.3,  $\mathcal{E}(\Phi) > \mathcal{E}(\Phi - E) = \mathcal{E}((G - [e], \varphi)) + \mathcal{E}((K_2, \varphi))$ . Also  $\mu(G - [e]) = \mu(G) - 1$ . Therefore, by Theorem 4.5,  $\mathcal{E}(\Phi) > 2\mu(G)$ .

**Lemma 4.6.** Let  $\Phi = (G, \varphi)$  be a connected  $\mathbb{T}$ -gain graph and L be an induced subgraph of G. If  $\mathcal{E}((L, \varphi)) > 2\mu(L)$  and  $\mu(G) = \mu(L) + \mu(G - L)$ . Then  $\mathcal{E}(\Phi) > 2\mu(G)$ .

Proof. Since L is an induced subgraph of G, so (G - L) is the complementary induced subgraph of G. Let E be a cut set of G such that  $(G - E) = (G - L) \oplus L$ . Then  $(\Phi - E) = (G - L, \varphi) \oplus (L, \varphi)$ . Since E is a cut set of G, so, by Lemma 4.2,  $\mathcal{E}(\Phi) \geq \mathcal{E}(\Phi - E) = \mathcal{E}((L, \varphi)) + \mathcal{E}((G - L, \varphi))$ . Now, by Theorem 4.5 and the hypothesis, we have  $\mathcal{E}(\Phi) > 2\mu(L) + 2\mu(G - L) = 2\mu(G)$ .  $\Box$ 

**Lemma 4.7.** Let  $\Phi = (G, \varphi)$  be any  $\mathbb{T}$ -gain graph on a connected graph G which is given in the figure 1. Then  $\mathcal{E}(\Phi) > 2\mu(G)$ .

Proof. Let E be the cut set consist of the set of edges which are incidence with the edge e in Figure 1. Then  $G - E = K_2 \oplus P_4$ . Now, by Lemma 4.2,  $\mathcal{E}(\Phi) \geq \mathcal{E}(\Phi - E) = \mathcal{E}((K_2, \varphi)) + \mathcal{E}((P_4, \varphi))$ . Since  $(K_2, \varphi) \sim (K_2, 1)$  and  $(P_4, \varphi) \sim (P_4, 1)$ , so by the Lemma 4.5, we have  $\mathcal{E}(\Phi) > 2 + 2\mu(P_4) = 2\mu(G)$ .

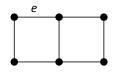


Figure 1: Graph G

In the next theorem, we characterize the class of bipartite  $\mathbb{T}$ -graphs for which equality holds in Theorem 4.5. Define  $N(u) = \{x \in V(G) : u \sim x\}.$ 

**Theorem 4.6.** Let  $\Phi = (G, \varphi)$  be any connected  $\mathbb{T}$ -gain bipartite graph with n vertices. Then  $\mathcal{E}(\Phi) = 2\mu(G)$  if and only if  $\Phi \sim (K_{\frac{n}{2},\frac{n}{2}}, 1)$ .

Proof. First let us show that G is complete bipartite using induction on the number of vertices. Let |V(G)| = 2. If  $\mathcal{E}(\Phi) = 2\mu(G)$ , then it is clear that  $G = K_{1,1}$ . Let us assume that for any connected bipartite T-gain graph  $(H, \psi)$  with |V(H)| < n, if  $\mathcal{E}((H, \psi)) = 2\mu(H)$ , then H is a complete bipartite graph with same partition size. Let  $\Phi = (G, \varphi)$  be any connected bipartite T-gain graph with n vertices such that  $\mathcal{E}(\Phi) = 2\mu(G)$ . By the Lemma 4.4, G has perfect matching, M (say). Let X and Y be the vertex partition of G such that  $|X| = |Y| = \frac{n}{2}$ .

Claim 1: For any vertex  $u \in X$ , N(u) = Y.

Suppose that N(u) is a proper subset of Y. Let  $v' \in Y \setminus N(u)$ . Then there exists vertices  $u' \in X$  and  $v \in Y$  such that the edges (u, v) and (u', v') are in M.

Let P be an induced subgraph formed by the vertices  $\{u, v, u', v'\}$ . The vertices u' and v are not adjacent in G. Suppose they are adjacent. Then P is isomorphic to  $P_4$ . If |V(G)| = 4, then, by Lemma 4.5,  $\mathcal{E}(\Phi) > 2\mu(G)$ , a contradiction. Thus  $G = K_{2,2}$ .

If |V(G)| > 4, then it is clear that  $\mu(G) = \mu(P) + \mu(G - P)$ . By Lemma 4.5,  $\mathcal{E}((P, \varphi)) > 2\mu(P)$ . Then, by Lemma 4.6,  $\mathcal{E}(\Phi) > 2\mu(G)$ , which is again a contradiction. Thus  $u' \not\sim v$ .

Let Q = (G - P). Then Q is the complementary induced subgraph of P in G. Therefore,  $\mu(G) = \mu(P) + \mu(Q) = 2 + \mu(Q)$ . Now, we have  $2\mu(G) = \mathcal{E}(\Phi) \ge \mathcal{E}((P,\varphi)) + \mathcal{E}((Q,\varphi)) \ge 2(2 + \mu(Q)) = 2\mu(G)$ . Thus,  $\mathcal{E}((Q,\varphi)) = 2\mu(Q)$ . Then, by induction hypothesis, Q is complete bipartite graph with partition X' and Y' such that |X'| = |Y'|. Then  $X = X' \cup \{u, u'\}$  and  $Y = Y' \cup \{v, v'\}$ .

**sub claim:** For every  $x \in X'$  the vertices x and v are adjacent, and for every  $y \in Y'$  the vertices y and u are adjacent.

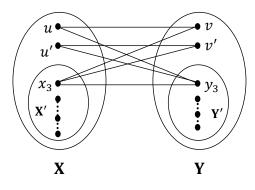


Figure 2: Graph G

Since G is connected, so at least one of the vertices of u or v is adjacent with the vertices in Y' or X', respectively. Without loss of generalities, let us assume that  $u \sim y$  for some  $y \in Y'$ . Now, every vertex of X' is adjacent with v. Otherwise, there is a vertex  $x \in X'$ such that  $x \nsim v$ . Then the induced underlying subgraph  $H_1(say)$  formed by the vertices  $\{u, v, y, x\}$  is isomorphic to  $P_4$  and  $\mu(G) = \mu(H_1) + \mu(G - H_1)$ . Therefore, by Lemma 4.6,  $\mathcal{E}(\Phi) > 2\mu(G)$ , a contradiction. Thus every vertex in X' is adjacent with v.

Suppose u is not adjacent to some of the vertices of Y'. Let  $y_1 \in Y'$  such that  $y_1 \not\sim u$ . Let  $x_1 \in X'$ . Then the induced subgraph formed by the vertices  $\{y_1, x_1, u, v\}$  is isomorphic to  $P_4$ . Then by an argument similar to above, we can show that  $\mathcal{E}(\Phi) > 2\mu(G)$ . Again we get a contradiction. Therefore,  $X' \subset N(v)$  and  $Y' \subset N(u)$ . Consider  $x_3 \in X'$  and  $y_3 \in Y'$ . Take the induced subgraph  $H_2$  formed by the vertices  $\{u, v, u', v', x_3, y_3\}$  which is given in the Figure 2 and of the form shown in Figure 1. Then  $\mu(G) = \mu(H_2) + \mu(G - H_2)$ . Also by the Lemma 4.7,  $\mathcal{E}((H_2, \varphi)) > 2\mu(H_2)$ . Therefore, by the Lemma 4.6,  $\mathcal{E}(\Phi) > 2\mu(G)$ . Which is a contradiction. Thus N(u) = Y. Therefore,  $G = K_{\frac{n}{2}, \frac{n}{2}}$ . Claim 2:  $\varphi = 1$ .

Since  $G = K_{\frac{n}{2},\frac{n}{2}}$ , so  $\mu(G) = \frac{n}{2}$ . Then  $\Phi = (K_{\frac{n}{2},\frac{n}{2}},\varphi)$  with  $\mathcal{E}(\Phi) = n = \mathcal{E}(K_{\frac{n}{2},\frac{n}{2}})$ . Therefore, by the Theorem 3.3,  $\Phi \sim (K_{\frac{n}{2},\frac{n}{2}},1)$ .

A k-walk (or simply walk) in an undirected graph G with vertex set  $V(G) = \{v_1, v_2, \ldots, v_s\}$ is an alternative sequence of vertices and edges. We simply denote  $v_{i_1} - v_{i_2} - \cdots - v_{i_r}$  as a r-walk from the vertex  $v_{i_1}$  to  $v_{i_r}$ , where the vertices and edges in this walk may or may not be distinct. We call a walk  $v_{i_1} - v_{i_2} - \cdots - v_{i_r}$ , a path if all the edges in this walk are distinct. If there is a path in between the vertices  $v_x$  and  $v_y$ , then we call  $v_x$  and  $v_y$  is connected and denoted by  $v_x \leftrightarrow v_y$ . Let  $G_1$  and  $G_2$  be two undirected graph with  $V(G_1) = \{v_1, v_2, \ldots, v_s\}$  and  $V(G_2) = \{u_1, u_2, \ldots, u_t\}$ . To avoid the confusion, in definition of Kronecker product, we use the following notation. If  $v_i \sim v_j$ , then the undirected edge in between them is denoted by  $v_i v_j$  and the oriented edge from the vertex  $v_i$  to  $v_j$  is denoted by  $(\overrightarrow{v_i v_j})$ . Let  $\Phi = (G_1, \varphi)$  be any T-gain graph. A T-gain Kronecker product of  $\Phi$  and a simple graph  $G_2$  is defined as a T-gain graph,  $\Phi \otimes G_2 = (G_1 \otimes G_2, \psi)$  on an underlying graph  $G_1 \otimes G_2$  with vertex set  $V(G_1 \otimes G_2) = \{(v_p, u_q) : p = 1, 2, \ldots, s, \text{ and } q = 1, 2, \ldots, t\}$  and edge set  $E(G_1 \otimes G_2) = \{(v_p, u_q)(v_a, u_b) : v_p \sim v_a$  and  $u_q \sim u_b\}$  such that  $\psi((v_p, u_q)(v_a, u_b)) = \varphi(\overrightarrow{v_p v_a})$ . The T-gain graph  $\Phi \otimes K_2$  is called T-gain bipartite double, where  $K_2$  is a complete graph of 2 vertices. We illustrate the following example of a T-gain bipartite double.

**Example 4.1.** Let G be a triangle with vertex set  $V(G) = \{v_1, v_2, v_3\}$  and  $V(K_2) = \{x, y\}$ . Let  $\Phi = (G, \varphi)$  be a  $\mathbb{T}$ -gain graph. Then  $\Phi \otimes K_2$  is a  $\mathbb{T}$ -gain bipartite double. See Figure 3.

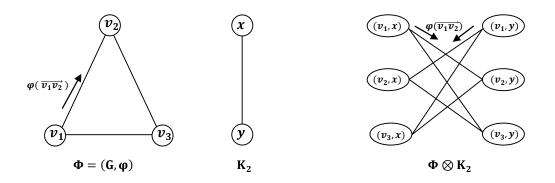


Figure 3:  $\mathbb{T}$ -gain bipartite double of  $\Phi$  and  $K_2$ 

For any two matrices  $P = (p_{ij})_{r_1 \times r_2}$  and  $Q = (q_{st})_{s_1 \times s_2}$ , the Kronecker product of the matrices P and Q are defined as  $P \otimes Q = (p_{ij}Q)_{r_1s_1 \times r_2s_2}$ . Now, it is easy to see that  $A(\Phi \otimes G_2) = A(\Phi) \otimes A(G_2)$ .

The following lemma is an extension of Lemma 2.6 for the  $\mathbb{T}$ -gain graphs.

**Lemma 4.8.** Let  $\Phi \otimes G$  be a  $\mathbb{T}$ -gain Kronecker product of a  $\mathbb{T}$ -gain graph  $\Phi = (G_1, \varphi)$  and an undirected graph G. If  $\operatorname{spec}(\Phi) = \{\lambda_1, \lambda_2, \ldots, \lambda_s\}$  and  $\operatorname{spec}(G) = \{\gamma_1, \gamma_2, \ldots, \gamma_t\}$ . Then  $\operatorname{spec}(\Phi \otimes G) = \{\lambda_i \gamma_j : i = 1, 2, \ldots, s, j = 1, 2, \ldots, t\}.$ 

The following lemma is an extension of Lemma 2.8 for the T-gain graphs.

**Lemma 4.9.** If  $\Phi = (G, \varphi)$  be any connected  $\mathbb{T}$ -gain graph on a non bipartite graph G, then  $\mathcal{E}(\Phi) > 2\mu(G)$ .

Proof. Let  $\Phi = (G, \varphi)$  be a connected T-gain graph on a non bipartite graph G with vertex set  $V(G) = \{v_1, v_2, \ldots, v_n\}$  and m edges. If possible let  $\mathcal{E}(\Phi) = 2\mu(G)$ . Then, by Lemma 4.4, G has perfect matching, say M. Let  $v_i v_j$  denote the edge between the vertices  $v_i$  and  $v_j$ , if it exists. Let  $M = \{v_1 v_2, v_3 v_4, \ldots, v_{n-1} v_n\}$  be a perfect matching in G. Then  $\mu(G) = |M| = \frac{n}{2}$ . Therefore,  $\mathcal{E}(\Phi) = 2\mu(G) = n$ . Let  $V(K_2) = \{x, y\}$ . Now we consider a T-gain Kronecker product  $\Phi \otimes K_2$ . Then  $|V(\Phi \otimes K_2)| = 2n$  and  $|E(\Phi \otimes K_2)| = 2m$ . It is easy to see that  $\Phi \otimes K_2$  is a bipartite graph with a perfect matching  $\{(v_1, x)(v_2, y), (v_1, y)(v_2, x), \ldots, (v_{n-1}, x)(v_n, y), (v_{n-1}, y)(v_n, x)\}$ . Then  $\mu(\Phi \otimes K_2) = n$ . Now, by Lemma 4.8,  $\mathcal{E}(\Phi \otimes K_2) = 2\mathcal{E}(\Phi) = 2n = 2\mu(\Phi \otimes K_2)$ . That is,  $\mathcal{E}(\Phi \otimes K_2) = 2\mu(\Phi \otimes K_2)$ . Claim:  $\Phi \otimes K_2$  is connected.

The vertex set of  $\Phi \otimes K_2$  is  $V(\Phi \otimes K_2) = \{(v_1, x), (v_2, x), \dots, (v_n, x), (v_1, y), (v_2, y), \dots, (v_n, y)\}$ . Since G is connected, so for any pair of vertices  $v_i$  and  $v_j$ , there is a path in between them,  $v_i = v_{i_0} - v_{i_1} - \dots - v_{i_t} = v_j$ , (say). Now  $v_i$  and  $v_j$  is corresponds with the four vertices,  $S = \{(v_i, x), (v_i, y), (v_j, x), (v_j, y)\}$  in  $V(\Phi \otimes K_2)$ . We show that any pair of two vertices in that four vertices set is connected. If t is even, then we have two paths in  $(\Phi \otimes K_2), (v_i, x) =$  $(v_{i_0}, x) - (v_{i_1}, y) - \dots - (v_{i_t}, x) = (v_j, x)$  and  $(v_i, y) = (v_{i_0}, y) - (v_{i_1}, x) - \dots - (v_{i_t}, y) = (v_j, y)$ . Thus  $(v_i, x) \leftrightarrow (v_j, x)$  and  $(v_i, y) \leftrightarrow (v_j, y)$ . If t is odd then similarly,  $(v_i, x) \leftrightarrow (v_j, y)$  and  $(v_i, y) \leftrightarrow (v_j, x)$ . Therefore, it is enough to show that  $(v_i, x) \leftrightarrow (v_i, y)$ . Since G is connected non bipartite graph, so we can always find a walk from  $v_i$  to  $v_i$  of odd length (walk travels an odd cycle). Then similar to above,  $(v_i, x) \leftrightarrow (v_i, y)$ . Therefore,  $(v_i, x)$  is connected with other three vertices of S. Since  $v_i$  and  $v_j$  are arbitrary pair of vertices of G, so any two vertices of  $\Phi \otimes K_2$  are connected. Thus  $\Phi \otimes K_2$  is connected.

Since  $\Phi \otimes K_2$  is a connected bipartite  $\mathbb{T}$ -gain graph of 2n vertices with  $\mathcal{E}(\Phi \otimes K_2) = 2\mu(\Phi \otimes K_2)$ , so by Lemma 4.8,  $\Phi \otimes K_2 \sim (K_{n,n}, 1)$ . Thus  $2m = |K_{n,n}| = n^2$ . That is,  $|E(G)| = m = \frac{n^2}{2} > \frac{n(n-1)}{2} = |E(K_n)|$ . Which is a contradiction. Hence the result.  $\Box$ 

**Lemma 4.10.** Let  $\Phi = (G, \varphi)$  be any connected  $\mathbb{T}$ -gain graph on n vertices with the matching number  $\mu(G)$ . If  $\mathcal{E}(\Phi) = 2\mu(G)$ , then  $\Phi \sim (K_{\frac{n}{2},\frac{n}{2}}, 1)$ .

Proof. Since  $\mathcal{E}(\Phi) = 2\mu(G)$ , so by the Lemma 4.9, G must be bipartite. Therefore,  $\Phi = (G, \varphi)$  is a connected bipartite  $\mathbb{T}$ -gain graph. Now, applying the Theorem 4.6 we have  $\Phi \sim (K_{\frac{n}{2}, \frac{n}{2}}, 1)$ .

Let  $A_1, A_2, \ldots, A_t$  be t square complex matrices. Then we denote  $A_1 \oplus A_2 \oplus \cdots \oplus A_t$  as a block diagonal matrix with diagonal blocks are  $A_1, A_2, \ldots, A_t$ . That is,  $\bigoplus_{j=1}^t A_j = diag(A_1, A_2, \ldots, A_t)$ .

In the next theorem, we characterize the class of  $\mathbb{T}$ - gain graphs for which equality holds in Theorem 4.5.

**Theorem 4.7.** Let  $\Phi = (G, \varphi)$  be any  $\mathbb{T}$ -gain graph with matching number  $\mu(G)$ . Then  $\mathcal{E}(\Phi) = 2\mu(G)$  if and only if each component of  $\Phi$  is a balanced complete bipartite  $\mathbb{T}$ -gain graph with a perfect matching together with some isolated vertices.

Proof. Let  $G_1, G_2, \ldots, G_p, G_{p+1}, \ldots, G_{p+r}$  be the connected components of G. Without loss of generality, let us assume that the last r components are the only isolated vertices. Then  $\mu(G) = \mu(G_1) + \cdots + \mu(G_p)$ . It is clear that  $A(\Phi) = \bigoplus_{j=1}^{p+r} A((G_j, \varphi))$ , So  $\mathcal{E}(\Phi) = \sum_{j=1}^{p} \mathcal{E}((G_j, \varphi))$ . Therefore, by the Theorem 4.5, we have,

$$2\mu(G) = \mathcal{E}(\Phi) = \sum_{j=1}^{p} \mathcal{E}((G_j, \varphi)) \ge 2\sum_{j=1}^{p} \mu(G_j) = 2\mu(G)$$
(13)

Thus  $\mathcal{E}((G_j, \varphi)) = 2\mu(G_j)$ , for each j = 1, 2, ..., s. Now, using the Lemma 4.10, we can derive the result.

As an application of the above theorem, we can establish a relationship among the energy of  $\mathbb{T}$ -gain graph, the vertex cover number and the number of odd cycles. This result generalizes one of the main results of [16]. Let  $\Phi = (G, \varphi)$  be a  $\mathbb{T}$ -gain graph with vertex set V(G). Let  $u \in V(G)$ . Then  $(\Phi - u)$  denotes an induced subgraph of  $\Phi$  with vertex set  $V(G) \setminus \{u\}$ .

**Theorem 4.8.** Let  $\Phi = (G, \varphi)$  be any  $\mathbb{T}$ -gain graph on G with c(G) number of odd cycles and vertex cover number  $\tau(G)$ . Then

$$\mathcal{E}(\Phi) \ge 2\tau(G) - 2c(G).$$

Equality occurs if and only if each component of  $\Phi$  is a balanced complete bipartite  $\mathbb{T}$ -gain graph with a perfect matching together with some isolated vertices.

Proof. Let  $\Phi = (G, \varphi)$  be any T-gain graph with c(G) number of odd cycles. Let us prove the bound using induction on the number of odd cycles c(G). If c(G) = 0, then G is bipartite. Therefore  $\mu(G) = \tau(G)$ . Now, by Theorem 4.5, we have  $\mathcal{E}(\Phi) \ge 2\mu(G) = 2\tau(G) - 2c(G)$ .

Assume that the statement is true for any T-gain graph with the number of odd cycles is at most (c(G) - 1). Consider  $\Phi$  with  $c(G) \ge 1$  number of odd cycles. Let u be a vertex in an odd cycle of G. Then the number of odd cycles, say c', of  $\Phi - u$  is at most (c(G) - 1). Thus, by induction hypothesis,  $\mathcal{E}(\Phi - u) \ge 2\tau(G - u) - 2c'$ . Since u is an isolated vertex, so, by Lemma 4.3,  $\mathcal{E}(\Phi) > \mathcal{E}(\Phi - u)$ .

It is easy to see that  $\tau(G-u) \ge \tau(G) - 1$ . Therefore,  $\mathcal{E}(\Phi) > \mathcal{E}(\Phi-u) \ge 2\tau(G) - 2c(G)$ .

Now, let  $\mathcal{E}(\Phi) = 2\tau(G) - 2c(G)$ . If  $c(G) \ge 1$ , then, by the above observation,  $\mathcal{E}(\Phi) > 2\tau(G) - 2c(G)$ . which is a contradiction. That is c(G) = 0. Therefore, G is bipartite and  $\mu(G) = \tau(G)$ . Thus  $\mathcal{E}(\Phi) = 2\mu(G)$ . Now, by Theorem 4.6,  $\Phi$  is the disjoint union of some balanced complete bipartite T-gain graphs with a perfect matching together with some isolated vertices.

# 5 Upper bound of energy of T-gain graph in terms of vertex cover number and largest vertex degree

In this section, our main objective is to obtain an upper bound for the energy of a  $\mathbb{T}$ -gain graph in terms of the vertex cover number and the largest vertex degree. This result is the counter part of the corresponding known result about undirected graph [Theorem 1.3] and mixed graph [Theorem 1.4]. Furthermore, we characterize all  $\mathbb{T}$ -gain graphs for which the upper bound is attained. This characterization completely solve one of the open problem [16].

**Theorem 5.1.** Let  $\Phi = (G, \varphi)$  be any  $\mathbb{T}$ -gain graph with the vertex cover number  $\tau(G)$ , and maximum vertex degree  $\Delta(G)$ . Then,

$$\mathcal{E}(\Phi) \le 2\tau(G)\sqrt{\Delta(G)}.\tag{14}$$

Proof. Let  $\Phi = (G, \varphi)$  be any T-gain graph with vertex cover number  $\tau(G)$ . We prove the result by induction on  $\tau(G)$ . If  $\tau(G) = 1$ , then G must be  $K_{1,r}$ , for some r together with some isolated vertices. Therefore,  $\Phi$  is balanced. Now  $\mathcal{E}(\Phi) = \mathcal{E}(K_{1,r}) = 2\sqrt{r} = 2\tau(G)\sqrt{\Delta(K_{1,r})}$ .

Let us assume that for any T-gain graph  $\Psi = (G_1, \psi)$  with  $\tau(G_1) < \tau(G)$ , we have  $\mathcal{E}(\Psi) \leq 2\tau(G_1)\sqrt{\Delta(G_1)}$ . Let U be a minimum vertex cover of G. Then  $|U| = \tau(G) \geq 2$ . Let  $x \in U$ . Let S be an induced subgraph of G which is formed by removing the vertex x, and the edges incident with x from G. That is S = G - x. Then  $\tau(S) = \tau(G) - 1$ . Therefore, by the induction hypothesis,  $\mathcal{E}(\Phi - x) = \mathcal{E}((S, \varphi)) \leq 2\tau(S)\sqrt{\Delta(S)}$ . After a suitable relabeling

of vertices, we can express  $A(\Phi)$  as

$$A(\Phi) = \begin{bmatrix} 0 & \mathbf{v}^* & \mathbf{0} \\ \mathbf{v} & A_1 & Y^* \\ \mathbf{0} & Y & A_2 \end{bmatrix} = \begin{bmatrix} 0 & \mathbf{v}^* & \mathbf{0} \\ \mathbf{v} & \mathbf{0} & \mathbf{0} \\ \mathbf{0} & \mathbf{0} & \mathbf{0} \end{bmatrix} + \begin{bmatrix} 0 & \mathbf{0} & \mathbf{0} \\ \mathbf{0} & A_1 & Y^* \\ \mathbf{0} & Y & A_2 \end{bmatrix}$$

Here the first column and the first row are associated with the vertex x. Let the degree of x be d. Then  $\begin{bmatrix} 0 & \mathbf{v}^* \\ \mathbf{v} & \mathbf{0} \end{bmatrix}$  and  $\begin{bmatrix} A_1 & Y^* \\ Y & A_2 \end{bmatrix}$  are the adjacency matrices of the  $\mathbb{T}$ -gain subgraphs  $(K_{1,d}, \varphi)$  and  $(S, \varphi)$ , respectively. By Theorem 2.11, we have

$$\mathcal{E}(\Phi) \le \mathcal{E}(K_{1,d}) + \mathcal{E}((S,\varphi)) \le 2\sqrt{d} + 2\tau(S)\sqrt{\Delta(S)} \le 2\tau(G)\sqrt{\Delta(G)}.$$
 (15)

**Theorem 5.2.** Let  $\Phi = (G, \varphi)$  be any  $\mathbb{T}$ -gain graph on G with vertex cover number  $\tau(G)$ and maximum vertex degree  $\Delta(G)$ . Then

$$\mathcal{E}(\Phi) = 2\tau(G)\sqrt{\Delta(G)} \tag{16}$$

if and only if  $\Phi$  is the disjoint union of  $\tau(G)$  copies of balanced  $\mathbb{T}$ -gain graph  $(K_{1,\Delta(G)}, 1)$  together with some isolated vertices.

Proof. First let us show that all the vertices of U have the same vertex degree,  $\Delta(G)$ . Let  $x \in U$  be any vertex in U (as in Theorem 5.1). Since  $\mathcal{E}(\Phi) = 2\tau(G)\sqrt{\Delta(G)}$ , so all the inequalities of (15) become equations. So  $\mathcal{E}((S,\varphi)) = 2\tau(S)\sqrt{\Delta(S)}$ , and  $d = \Delta(S) = \Delta(G)$ . As x is arbitrary, so all the vertices of U are of degree  $\Delta(G)$ .

Now we claim that the underlying graph G is bipartite. Let  $W = V(G) \setminus U$ . It is clear that  $U \setminus \{x\}$  is a minimum vertex cover of the induced subgraph S. Also, we have  $\mathcal{E}((S,\varphi)) = 2\tau(S)\sqrt{\Delta(S)}$ . Now, applying the argument

to S. Therefore, all the vertices of  $U \setminus \{x\}$  in S is of degree  $\Delta(S)$ . Also we know that  $\Delta(S) = \Delta(G)$ . Since  $d = \Delta(G)$ , so there is no edge between the vertex x and the vertices of  $U \setminus \{x\}$ . As x is arbitrary, so we get no two vertices of U are adjacent. Now U is a minimum vertex cover of G, so no two vertices of W are adjacent. Hence G is a bipartite graph with vertex partition sets U and W.

Let  $G_1, G_2, \ldots, G_p$  be the only nontrivial components of G (That is components contain at least one edge). Then,

$$2\tau(G)\sqrt{\Delta(G)} = \mathcal{E}(\Phi) = \sum_{j=1}^{p} \mathcal{E}((G_j, \varphi)) \le \sum_{j=1}^{p} 2\tau(G_j)\sqrt{\Delta(G_j)} \le 2\tau(G)\sqrt{\Delta(G)}$$

From the above expression, we get  $\mathcal{E}((G_j, \varphi)) = 2\tau(G_j)\sqrt{\Delta(G_j)}$  and  $\Delta(G_j) = \Delta(G)$ , for  $j = 1, 2, \ldots, p$ .

Now let us show that the rank of each component  $(G_j, \varphi)$  is 2. Let  $r_j$  be the rank of  $(G_j, \varphi)$ . Since  $(G_j, \varphi)$  is bipartite, so its spectrum is symmetric with respect to origin. Thus  $r_j$  is an even number and  $r_j \geq 2$ . Let  $\lambda_1 \geq \lambda_2 \geq \cdots \geq \lambda_{r_j}$  be the nonzero eigenvalues of  $(G_j, \varphi)$ . Suppose that  $r_j > 2$ . Then  $\lambda_1 > \lambda_2 > 0$ . Therefore, by the Cauchy-Schwartz inequality

$$\mathcal{E}((G_j,\varphi)) = \sum_{t=1}^j |\lambda_t| < \sqrt{r_j} \sqrt{\sum_{t=1}^j \lambda_t^2} = \sqrt{2|E(G_j)|r_j}.$$

For any T-gain graph  $\Psi = (B, \psi)$  on a bipartite graph B, we know that  $|E(B)| \leq \tau(B)\Delta(B)$ . By Lemma 2.3, we have rank $(\Psi) \leq 2\mu(B) = 2\tau(B)$ . Hence  $\mathcal{E}((G_j, \varphi)) < 2\tau(G_j)\sqrt{\Delta(G_j)}$ , a contradiction (as for each component,  $\mathcal{E}((G_j, \varphi)) = 2\tau(G_j)\sqrt{\Delta(G_j)}$ ). Hence the rank of  $(G_j, \varphi)$  is 2 for  $j = 1, 2, \cdots, p$ .

Since each nontrivial component  $(G_j, \varphi)$  is bipartite and of rank 2. Now  $(G_j, \varphi)$  is of rank 2 if and only if it has exactly one positive eigenvalue. Therefore, by Lemma 4.2,  $(G_j, \varphi) \sim (K_{a,b}, 1)$ . Without loss of generality, consider  $a \leq b$ . Then  $\tau(G_j) = a$  and  $\Delta(G_j) = b$ . Now  $\mathcal{E}((G_j, \varphi)) = 2\tau(G_j)\sqrt{\Delta(G_j)} = 2\tau(G_j)\sqrt{\Delta(G_j)} = 2a\sqrt{b}$ . On the other hand  $\mathcal{E}((G_j, \varphi)) = \mathcal{E}((K_{a,b}, 1)) = 2\sqrt{ab}$ . Thus  $2a\sqrt{b} = 2\sqrt{ab}$ . Thus a = 1, and hence  $b = \Delta(G_j) = \Delta(G)$ . Therefore, for each  $j = 1, 2, \ldots, p, (G_j, \varphi) \sim (K_{1,\Delta(G)}, 1)$ .

### Acknowledgments

Aniruddha Samanta thanks University Grants Commission(UGC) for the financial support in the form of the Senior Research Fellowship (Ref.No: 19/06/2016(i)EU-V; Roll No. 423206). M. Rajesh Kannan would like to thank the SERB, Department of Science and Technology, India, for financial support through the projects MATRICS (MTR/2018/000986) and Early Career Research Award (ECR/2017/000643).

### References

Octavio Arizmendi, Jorge Fernandez Hidalgo, and Oliver Juarez-Romero, *Energy of a vertex*, Linear Algebra Appl. 557 (2018), 464–495. MR 3848283

- [2] Che-Man Cheng, Roger A. Horn, and Chi-Kwong Li, Inequalities and equalities for the cartesian decomposition of complex matrices, Linear Algebra and its Applications 341 (2002), no. 1, 219 – 237, Special issue dedicated to Professor T. Ando.
- [3] Jane Day and Wasin So, *Graph energy change due to edge deletion*, Linear Algebra and its Applications **428** (2008), no. 8, 2070 2078.
- [4] Krystal Guo and Bojan Mohar, Hermitian adjacency matrix of digraphs and mixed graphs, J. Graph Theory 85 (2017), no. 1, 217–248. MR 3634484
- [5] I. Gutman, S.Z. Firoozabadi, J.A. De La Pea, and J. Rada, On the energy of regular graphs, Match 57 (2007), no. 2, 435–442, cited By 50.
- [6] Shengjie He, Rong-Xia Hao, and Fengming Dong, The rank of a complex unit gain graph in terms of the matching number, Linear Algebra and its Applications 589 (2020), 158 - 185.
- [7] Roger A. Horn and Charles R. Johnson, *Matrix analysis*, second ed., Cambridge University Press, Cambridge, 2013. MR 2978290
- [8] Yuxuan Li, Lower bound of the energy of a complex unit gain graph in terms of the matching number of its underlying graph, arXiv preprint arXiv:2005.01998 [math.CO] (2020).
- [9] Jianxi Liu and Xueliang Li, Hermitian-adjacency matrices and Hermitian energies of mixed graphs, Linear Algebra Appl. 466 (2015), 182–207. MR 3278246
- [10] Ranjit Mehatari, M Rajesh Kannan, and Aniruddha Samanta, On the adjacency matrix of complex unit gain graph, arXiv preprint arXiv:1812.03747 [math.CO] (2018).
- [11] Nathan Reff, Spectral properties of complex unit gain graphs, Linear Algebra Appl. 436 (2012), no. 9, 3165–3176. MR 2900705
- [12] \_\_\_\_\_, Oriented gain graphs, line graphs and eigenvalues, Linear Algebra Appl. 506 (2016), 316–328. MR 3530682
- [13] Aniruddha Samanta and M. Rajesh Kannan, On the spectrum of complex unit gain graph, arXiv preprint arXiv:1908.10668 (2019).

- [14] Fenglei Tian and Dein Wong, Relation between the skew energy of an oriented graph and its matching number, Discrete Applied Mathematics 222 (2017), 179 – 184.
- [15] Long Wang and Xiaobin Ma, Bounds of graph energy in terms of vertex cover number, Linear Algebra Appl. 517 (2017), 207–216. MR 3592020
- [16] W. Wei and S. Li, Relation between the hermitian energy of a mixed graph and the matching number of its underlying graph, Linear and Multilinear Algebra (2018), cited By 1; Article in Press.
- [17] Dein Wong, Xinlei Wang, and Rui Chu, Lower bounds of graph energy in terms of matching number, Linear Algebra and its Applications 549 (2018), 276 – 286.
- [18] Thomas Zaslavsky, Signed graphs, Discrete Appl. Math. 4 (1982), no. 1, 47–74. MR 676405