X17: New force or evidence for a hard $\gamma + \gamma$ process?

Benjamin Koch^{1, 2, *}

¹Pontificia Universidad Católica de Chile Instituto de Física, Pontificia Universidad Católica de Chile, Casilla 306, Santiago, Chile ²Institut für Theoretische Physik, Technische Universität Wien, Wiedner Hauptstrasse 8-10, A-1040 Vienna, Austria

It is pointed out that the "X17 puzzle" is likely to be explained by a nuclear decay chain and a conversion of the two resulting highly energetic γ s into an electron-positron pair. This would be the first experimental evidence for inelastic scattering of two highly energetic photons.

1

CONTENTS

I. Introduction

Inclustic example seattoning

	A. melastic yy scattering	1
	B. X17 experimental result	1
	C. X17 in the literature	1
	D. X17 alternative	2
II.	Cascade trough a broad nuclear resonance	2
	A. Broad intermediate state	2
	B. Angular spectrum	2
	C. Kinematics	3
	D. Conversion of $\gamma + \gamma$ to $e^+ + e^-$	3
III.	Results and Discussion	4
	A. Results	4
	B. Comments	5
IV.	Conclusion	5
V.	Acknowledgements	5
	Appendix: Data fit	5
	References	6

INTRODUCTION

Inelastic $\gamma\gamma$ scattering

The laws of classical physics do not allow for direct interaction between two electromagnetic waves. In contrast, in quantum theory, such processes arise due to the contributions of virtual states. Soon after the discovery of quantum electrodynamics, as the best theory describing the quantum nature of electromagnetic interactions, it became clear that the production of electron-positron pairs from photon interactions is possible [1–4]. Over the years, inelastic light-light interactions have been the subject of numerous theoretical studies and successful experimental tests [5–12]. However, up to now, all such tests involved at least one low energetic light quantum, which was provided by electromagnetic background fields or by intense laser beams. The scattering of two highly energetic γ s has, not yet been observed. In this paper, it is pointed out that this status might have been changed since the experimental results, known as the "X17 puzzle", came out.

X17 experimental result

Since 2015 the particle physics community faces an unexpected signature, which throughout this article will be called the "X17 puzzle". This puzzle comes from an experiment which measured the angular correlations and the kinematics of electron-positron pairs, which were emitted during the relaxation of excited ${}^8Be^*$ nuclear states [13]. In the angular distribution, they found an unexpected peak at a relatively large opening angle $(\theta \approx 144^{\circ})$. Taking the energy, the asymmetry, and the angle θ of the lepton pair on an event by event basis, the corresponding invariant energy was calculated. In this observable, a highly significant resonance at about 17 MeV was discovered. This result was unexpected because it does not seem to fit into the standard picture of nuclear and fundamental physics.

Recently, the same group announced a similar finding from an experiment with excited ${}^{4}He^{*}$ [14]. This second excess, which appears at similar energy, but at significantly different angle, will not be discussed in this paper.

X17 in the literature

Internal formation of electron-positron pairs is a known effect in nuclear physics [16–19]. In this process, an emitted high energy γ interacts non-perturbatively with the mostly Coulomb-like background field of the nucleus such that it converts into an electron-positron pair. This reaction is similar to the Bethe-Heitler (BH) process, only that it differs in the initial state [15]. This type of process was taken into account in the background analysis

^{*} bkoch@fis.puc.cl

of the experimental studies. However, this background is strongly increased towards small angles, and it shows no peak in the resulting invariant mass spectrum. For the case of 8Be a more detailed study improved the nuclear physics understanding of the observables by considering various additional effects such as the initial production process and interference in an effective field theory approach like the one used in [20]. It was shown that there are important additional effects that might reduce the significance of the reported observation, but it was also shown that these effects can not account for the reported experimental signature.

Given these inconsistencies with our current understanding of nuclear physics, different explanations were proposed. An incomplete list of these explanations includes new forces [21–30], new and dark matter [31–41], and axion-like particles [42, 43]. For a critical revision of these ideas, see [44]. A common feature of these models is that they invoke a new mediator particle, which couples to the nuclear states and leptonic states.

D. X17 alternative

The "new particle" hypothesis should confirmed by complementary observables such the cross sections in as direct production experiments $(e^+ + e^- \to X)$. There are numerous such complementary experiments that are currently planned or operating [45–54]. However, it is possible that these experiments will not see any new fundamental resonance.

In this case, one has to consider alternative explanations for the X17 puzzle. In this paper, one of the intermediate nuclear states in the decay chain of the excited 8Be is studied. These nuclear states would not show up in a direct production experiment like $(e^+ + e^- \to X)$. It is shown below that such states can produce a signal pattern that is very similar to the one observed and reported in [13].

II. CASCADE TROUGH A BROAD NUCLEAR RESONANCE

It is proposed to study a modified Bethe-Heitler (MBH) process shown in figure 1. Note that the original Bethe-Heitker transition is not a perturbative process [18]. All calculations will be done in natural units, where $\hbar=c=1.$ In these transitions, angular momentum is changed by up to N due to N-pole radiation. Further, parity is changed by powers of $(-1)^N$ in electric, and by powers of $(-1)^{N+1}$ in magnetic multipole radiation. There are two main differences between this process and the usual Bethe-Heitler process. The first one is that the incoming γ is provided by excited 8Be and not by external radiation. The second difference is that the second γ is provided by another decay of the same nucleus and not by a background field.

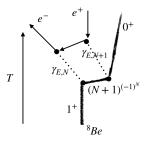


FIG. 1. Modified Bethe-Heitler transition [15] for the 8Be process. The process is also possible under a symmetric interchange of electric and magnetic radiation $E \leftrightarrow M$.

It will now be argued that the processes sketched in figure 1 can give experimental signatures like the ones observed in [13]. In order to show this, one needs to consider three ingredients:

- A broad intermediate state,
- orientation of the nuclear multipole coefficients due to the emission of one of the γs,
- conservation of energy and momentum.

These ingredients will now shortly be explained in an on shell approximation of the process shown in figure 1, before they are applied to the specific experiment.

A. Broad intermediate state

For the MBH process to have non-vanishing probability for the conversion $\gamma + \gamma \rightarrow e^+ + e^-$, the two γ s need to conspire in a very small cross section area A. However, the area covered by two subsequently emitted on shell γ s grows as

$$A \approx \pi t^2 \approx \frac{\pi}{\Gamma^2},$$
 (2.1)

where t is the time passing in the center of mass frame of the intermediate nuclear state and Γ is the width of this state. Thus, a large width is needed to minimize the area A and to maximize the probability of $\gamma+\gamma\to e^++e^-$ conversion.

B. Angular spectrum

A complete first principle description of the excited 8Be states goes beyond the scope of this paper. Instead it will be shown how under relatively straight forward assumptions the emission of two MeV gammas can come at a preferred relative angle θ_{rel} . In the diagram 1, one emitted γ is from an electric N-pole with $|\Delta J| = N$ and $\Delta \pi = (-1)^N$. Another emitted γ is from electric N+1-pole radiation $|\Delta J| = N+1$ and $\Delta \pi = (-1)^{N+1}$. Thus,

it is reasonable to assume that the two subsequent emissions originate to some extend from a superposition of two different multipole moments with the quantum numbers (l_i, m_i) . Here, (l_1, m_1) is responsible for the first emission and (l_2, m_2) is responsible for the second emission. The combination of these quantum numbers gives the total quantum numbers (l, m) of the initial excite state. As shown later, the nuclear states that are relevant for the excited 8Be suggest

$$l_1 = 3, l_2 = 4, \text{ and } m_1 = m_2 = 0.$$
 (2.2)

Thus, their total angular momentum allows for

$$l = |l_1 - l_2| = 1; \quad m = m_1 + m_2 = 0.$$
 (2.3)

Note that antiparallel configurations of spin are energetically favorable.

As first approximation, one can describe the angular probabilities of each emission with electromagnetic multipole radiation from the multipole coefficients a_{l_i,m_i} . For these coefficients and in the classical limit [55] each of the emissions will have the angular distribution

$$\frac{dP_{l_i0}}{d\theta} \sim \sin(\theta_i)|a_{l_i0}|^2 |\vec{X}_{l_i0}(\theta_i, \phi_i)|^2, \qquad (2.4)$$

where $\vec{X}_{l_i0}(\theta_i, \phi_i)$ is proportional to the angular momentum operator acting on a spherical harmonic function Y_{l_i0} and where (θ_i, ϕ_i) are the (polar, azimuthal) angles describing the direction of each emission. The most likely large angles $\theta_{i,max}$ are

$$\theta_{i,max} \pm \delta\theta_{i,max} = \begin{cases} (144 \pm 14)^o & \text{for } N = 3\\ (152 \pm 11)^o & \text{for } N = 4 \end{cases}$$
 (2.5)

One realizes that for $m_i \neq 0$ there are no such maxima at large angles, which is the main reason, why this example works with the configuration $m_i = 0$. The angles ϕ_i are homogeneously distributed. Fixing the azimuthal orientation of the coordinate system allows to set ϕ_1 to any angle, for example $\phi_1 = 0$. Averaging then over the angle ϕ_2 one can calculate the most likely relative angle between both emissions

$$\bar{\theta}_{rel} = \int_0^{2\pi} d\phi_2 \frac{\cos^{-1}(\cos(\theta_1)\cos(\theta_2) + \cos(\phi_2)\sin(\theta_1)\sin(\theta_2))}{2\pi}$$
$$= (140 \pm 20)^o. \tag{2.6}$$

This relative angle is based on the assumption that the excited initial state contained the moments with the quantum numbers (2.2), which triggered the two emissions.

C. Kinematics

The four momenta in figure 1 are p_1^{μ} for 8Be in the initial state, p_2^{μ} for the intermediate nuclear state, p_3^{μ} final nuclear state, k_1^{μ} for the first γ , k_2^{μ} for the second

 γ , q_1^{μ} for the outgoing positron, q_2^{μ} for the intermediate lepton, and q_3^{μ} the outgoing electron. The kinematics of the experiment allows for the approximations

$$p_i^2 \gg (p_i - p_j)|_{i \neq j}^2 \gg m^2,$$
 (2.7)

where m is the electron mass and where all particles are approximated to be on shell. For the nuclear part of the reaction, this approximation is justified if the widths of the involved states do not overlap. Within these approximations the relative angle between the leptons and between the γ s is is the same. The primary signal in [14] was found for small asymmetries -0.5 < y < 0.5, thus we will work in the center of mass frame of a very heavy nucleus with $y \approx 0$. The approximations (2.7) are reasonable since the nuclear masses are several GeV, which is much larger than the energies in the signal region which are of the order of 20 MeV, and the electron mass is 1/2 MeV. In these approximations, one finds that the square of the invariant mass of the electron-positron pair in figure 1 is given by

$$m_X^2 = (q_1 + q_3)^2 = 4(\Delta M_{12})(E_{13} - \Delta M_{12})\sin\left(\frac{\theta}{2}\right),$$
(2.8)

where θ is the angle between the leptons and $\Delta M_{12} = \sqrt{p_1^2 - \sqrt{p_2^2}}$ and $\Delta M_{23} = \sqrt{p_2^2 - \sqrt{p_3^2}} = E_{13} - \Delta M_{12}$. This result can get corrections, when one considers virtual particles in the intermediate states, which will be discussed in the next subsection.

D. Conversion of $\gamma + \gamma$ to $e^+ + e^-$

The on-shell result (2.8), relies strongly on the approximation that the angle between \vec{k}_1 and \vec{q}_1 vanishes $\delta \alpha \approx 0$, just as the angle between \vec{k}_2 and \vec{q}_3 . The validity of this approximation can be checked by evaluating the production process depicted in terms of the Feynman diagram shown in figure 2. The unpolarized squared transition

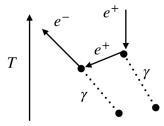


FIG. 2. Feynman diagram for the production of e^+ , e^- from a γ pair by the interchange of a virtual positron/electron.

amplitude for this process, without the approximations (2.7) is

$$|\mathcal{M}|^2 = \frac{32e^4}{(q_2^2 - m^2)^2} \left[16(q_1 \cdot q_2)(q_3 \cdot q_2) - 8(q_1 \cdot q_3)(q_2^2 - m^2) - m^2(2(q_2^2 - m^2) - 2(q_1 \cdot q_2) + (q_3 \cdot q_2)) \right]. \tag{2.9}$$

From (2.9) one realizes that the process is enhanced at very small momentum interchange as assumed when deriving (2.8). Off-shell contributions and finite m^2/q_i^0 corrections, will induce a non vanishing distribution of the relative angle $\delta\alpha$. This will, induce an additional width widening $\delta'\theta_{rel}$ of a given maximal relative angle $\bar{\theta}_{rel}$ between \vec{q}_1 and \vec{q}_3 .

It is an important consistency check that the combined angular width, arising from the initial emission $\delta\theta_{rel}$ and the kinematical widening $\delta'\theta_{rel}$, is in the ballpark of the measured width (see 5.1) of the distribution of the relative lepton angles

$$\sqrt{(2\delta\theta_{rel})^2 + (2\delta'\theta_{rel})^2} \approx \Gamma_{\theta}. \tag{2.10}$$

From (2.9) one calculates differential production cross section in the CM frame

$$\frac{d\sigma}{d\Omega_1} = \frac{1}{8(k_1^0)^2} \frac{|\vec{q}_1|}{2(2\pi)^2 |k_1^0|} |\mathcal{M}|^2.$$
 (2.11)

This is integrated to give the total cross section σ . The two initial γ s are emitted with a time separation of $t \approx \frac{1}{\Gamma}$. During this time the γ s span an area (2.1). One can compare this area with the cross section area σ in order to get an estimate of the $\gamma + \gamma \rightarrow e^+ + e^-$ conversion probability

$$p_{\gamma+\gamma\to e^++e^-} \approx \frac{\sigma}{A} \approx \frac{\sigma}{\pi} \Gamma^2.$$
 (2.12)

The conversion rate (2.12) turns out to be of the order of one percent. Thus, the MBH process also produces an enhancement of γ pairs in the signal region.

There are also off-shell contributions from the other virtual particles, in particular the γs . These, are obtained from the box diagram in figure 1. In order to perform this calculation one would need an effective model for the nuclear states, which goes beyond the scope of this paper. Kinematically one can expect that the virtual γs introduce effects of the same order of magnitude as (2.10). The virtuality of the very heavy nuclear state will be negligible.

III. RESULTS AND DISCUSSION

The X17 anomaly was measured in an experiment with excited 8Be states [13]. The excited states had an overlap of the transitions $(J^{\pi}=1^+,T=1) \rightarrow (J^{\pi}=0^+,T=0)$ at $E_{13}=17.6$ MeV and $(J^{\pi}=1^+,T=0) \rightarrow (J^{\pi}=0^+,T=0)$ at $E_{13}=18.2$ MeV. A MBH transition is only possible for the latter process which conserves the isospin quantum number $\Delta T=0$. This process will be considered and discussed below.

A. Results

There are three known intermediate states with vanishing isospin quantum number T=0 between the excited $(J^{\pi}=1^{+},T=0)$ and the $(J^{\pi}=0^{+},T=0)$

ground state [57]. These are a $(J^{\pi} = 2^+, T = 0)$ state at $\Delta M_{23} = 3.03$ MeV above the ground state, a $(J^{\pi} = 2^+, T = 0)$ state at $\Delta M_{23} = 16.63$ MeV above the ground state, and a $(J^{\pi} = 4^+, T = 0)$ state at $\Delta M_{23} = 11.35$ MeV above the ground state. Thus, there are, in principle, multiple transitions that could provide a contribution to the proposed modified Bethe-Heitler transition. However, the broadest of these states is $(J^{\pi} = 4^+, T = 0)$ at $\Delta M_{23} = 11.35$ MeV with a width of $\Gamma_{4+} = 3.5$ MeV [44, 57]. Thus, by virtue of (2.1) the transition

$$\mathbf{1}^{+} \xrightarrow{\Delta M_{12} = 6.8 MeV} \mathbf{4}^{+} \xrightarrow{\Delta M_{23} = 11.35 MeV} \mathbf{0}^{+}$$

$$\Delta N = 3 \qquad \Delta N = 4 \qquad (3.1)$$

will be the dominant process in this channel. These quantum numbers were chosen in (2.2). With the energy differences for this intermediate state one can plot the leptonic invariant energy $m_X = \sqrt{(q_1 + q_3)^2}$ of (2.8) as function of the relative angle θ_{rel} . This relation is shown by the blue curve in figure 3. One notes that this curve

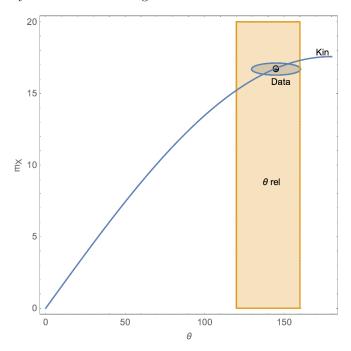


FIG. 3. m_X as a function of the relative angle θ_{rel} . The elliptic contour shows the experimental result within the given uncertainties [13]. The blue curve is obtained from the kinematic relation (2.8) for $\Delta M_{23} = 11.35$ MeV. The vertical region is the compatible angle $\theta_{rel} \pm \delta \theta_{rel}$.

crosses the observed data point almost perfectly, supporting the kinematic relation (2.8). This is a highly non trivial agreement because there is no parameter tuned in this curve.

As sanity check one can contrast the observed Γ_{θ} with the widening of $\delta\theta_{rel}$ derived from (2.9) and see whether (2.10) is fulfilled. The normalized squared amplitude (2.9) in terms of the relative angle $\delta\alpha$, as mea-

sured in the center of mass frame of the lepton pair gives $\delta\alpha_{CM}=3.5^{o}$. Transforming this back to the laboratory frame one obtains a widening of $\delta\theta_{rel}=\pm8^{o}$, which is sufficiently smaller than the $\Gamma_{\theta}=26^{o}$ obtained from (5.1). Thus, the condition (2.10) holds.

B. Comments

The above result deserves some comments.

- Systematics of angular peaks: The classical multipole formula (2.4), is a first approximation to the underlying quantum processes. It is planned improve this by using an effective
 - proximation to the underlying quantum processes. It is planned improve this by using an effective field theory description for the nuclear states in the spirit of [20, 44, 58].
- Possible peaks at small angles: The classical multipole formula allows also for peaks at small angles. These are likely to be invisible due to the large background at small angles (see 4).
- A smoking gun:
 - Not all highly energetic γ s are converted to electron-positron pairs through the MBH process. The conversion probability can be estimated from (2.12). This turns out to be about 1%. Thus, most γ s leave the nucleus without conversion. Measuring their angular distribution would provide a smoking gun signal for the MBH process.
- There is another experimental result with a peak at about 17 MeV [14]. However, it has been questioned that both results originate from the same physical process [59] because they appear at different relative angle θ_{rel} . Further, the paper is still unpublished. The idea presented in the previous sections does not aim to explain this "preliminar" result.

IV. CONCLUSION

This paper explored a new possibility of explaining the observed X17 anomaly reported in [13]. The study focused on a modified Bethe-Heitler transition, depicted in figure 1. For this process, one needs to consider a broad intermediate nuclear resonance, the presence of certain quantum numbers (2.2) in the excited initial state, and standard conservation of energy and momentum (2.8). The intermediate resonance is provided by the ${}^8Be^*(J^\pi=4^+,T=0)$ state with a large width of $\Gamma=3.5$ MeV at 11.35 MeV above the ground state. One finds an almost perfect agreement with the kinematic relation (2.8). This is the main result of this paper, which

is summarized in figure 3. There is further a good agreement between the measured relative angle and the relation (2.6), but this angular estimate is subject to larger theoretical uncertainties.

One can test the hypothesis of this paper by measuring the angular distribution in the two γ final state. If this, or other similar tests, give positive results, it would mean that the "X17" is not a new fundamental force particle, but rather the first measurement of an inelastic scattering of two high energy γ s in the laboratory frame.

V. ACKNOWLEDGEMENTS

Many thanks to J. Schaffner-Bielich, H. Stoecker, C. Greiner, A. Hoang, H. Skarke, P. Arias, and C. Diaz for helpful remarks. This work was supported by Fondecyt 1181694.

APPENDIX: DATA FIT

By using [56] one can extract information on the angular distributions of the electron-positron pairs reported in [13], as shown in figure 4.

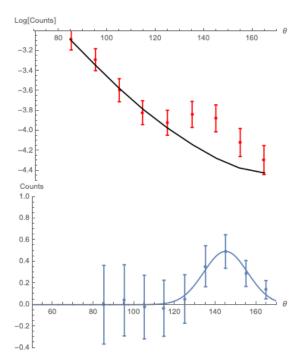


FIG. 4. Angular distribution of the lepton final state [14]. The upper figure shows the signal in red and the interpolated background in black. The lower figure shows signal minus background and the Gaussian fit. The error bars in the upper figure are smoothly approximated to [14], in the lower figure they are scaled due to the change in the signal to background ratio.

This distribution is fitted by a Gaussian

 $N_{\theta} = 0.49e^{-\frac{(\theta - \theta_{rel})^2}{2\sigma_{\theta}}}$, peaked at the angle $\theta_{rel} = 145^{\circ}$, with a halfwidth

 $\Gamma_{\theta} = 2\sqrt{2\ln(2)}\sigma_{\theta} = 26^{\circ}. \tag{5.1}$

With a statistical error of 18%.

- W. Heisenberg, Z. Phys. 90, no. 3-4, 209 (1934)
 Erratum: [Z. Phys. 92, no. 9-10, 692 (1934)].
 doi:10.1007/BF01340782, 10.1007/978-3-642-70078-1 6,
 10.1007/978-3-642-70078-1 8, 10.1007/BF01333516
- [2] F. Sauter, Z. Phys. 69, 742 (1931). doi:10.1007/BF01339461
- [3] W. Heisenberg and H. Euler, Z. Phys. $\bf 98$, no. 11-12, 714 (1936) doi:10.1007/BF01343663, 10.1007/978-3-642-70078-1 9 [physics/0605038].
- [4] J. S. Schwinger, Phys. Rev. 82, 664 (1951). doi:10.1103/PhysRev.82.664
- [5] D. L. Burke et al., Phys. Rev. Lett. 79, 1626 (1997). doi:10.1103/PhysRevLett.79.1626
- [6] C. Bamber et al., Phys. Rev. D 60, 092004 (1999). doi:10.1103/PhysRevD.60.092004
- [7] G. A. Mourou, T. Tajima and S. V. Bulanov, Rev. Mod. Phys. 78, 309 (2006). doi:10.1103/RevModPhys.78.309
- [8] M. Marklund and P. K. Shukla, Rev. Mod. Phys. 78, 591 (2006) doi:10.1103/RevModPhys.78.591 [hep-ph/0602123].
- [9] A. R. Bell and J. G. Kirk, Phys. Rev. Lett. 101, 200403 (2008). doi:10.1103/PhysRevLett.101.200403
- [10] R. Schutzhold, H. Gies and G. Dunne, Phys. Rev. Lett. 101, 130404 (2008) doi:10.1103/PhysRevLett.101.130404 [arXiv:0807.0754 [hep-th]].
- [11] R. Ruffini, G. Vereshchagin and S. S. Xue, Phys. Rept. 487, 1 (2010) doi:10.1016/j.physrep.2009.10.004 [arXiv:0910.0974 [astro-ph.HE]].
- [12] A. Di Piazza, C. Muller, K. Z. Hatsagortsyan and C. H. Keitel, Rev. Mod. Phys. 84, 1177 (2012) doi:10.1103/RevModPhys.84.1177 [arXiv:1111.3886 [hep-ph]].
- [14] A. J. Krasznahorkay et al., arXiv:1910.10459 [nucl-ex].
- [15] H. Bethe and W. Heitler, Proc. Roy. Soc. Lond. A 146, 83 (1934). doi:10.1098/rspa.1934.0140
- [16] G. K. Horton, Proc Phys. Soc. 61 3, 296 Corrections to 1948 Proc. Phys. Soc. 60 457, (1948)
- [17] M. E. Rose, Phys. Rev. 76, 678 (1949) Erratum: [Phys. Rev. 78, 184 (1950)]. doi:10.1103/PhysRev.76.678, 10.1103/PhysRev.78.184
- [18] A. Blinne, arXiv:1701.00743 [physics.plasm-ph].
- [19] C. Hofmann, J. Reinhardt, W. Greiner, P. Schluter and G. Soff, Phys. Rev. C 42, 2632 (1990). doi:10.1103/PhysRevC.42.2632
- [20] X. Zhang and G. A. Miller, Phys. Lett. B 773, 159 (2017) doi:10.1016/j.physletb.2017.08.013 [arXiv:1703.04588 [nucl-th]].
- [21] J. L. Feng, B. Fornal, I. Galon, S. Gardner, J. Smolinsky,
 T. M. P. Tait and P. Tanedo, Phys. Rev. Lett. 117, no.
 7, 071803 (2016) doi:10.1103/PhysRevLett.117.071803
 [arXiv:1604.07411 [hep-ph]].
- [22] J. L. Feng, B. Fornal, I. Galon, S. Gardner, J. Smolin-

- sky, T. M. P. Tait and P. Tanedo, Phys. Rev. D **95**, no. 3, 035017 (2017) doi:10.1103/PhysRevD.95.035017 [arXiv:1608.03591 [hep-ph]].
- [23] P. H. Gu and X. G. He, Nucl. Phys. B 919, 209 (2017) doi:10.1016/j.nuclphysb.2017.03.023 [arXiv:1606.05171 [hep-ph]].
- [24] P. Fayet, Eur. Phys. J. C 77, no. 1, 53 (2017) doi:10.1140/epjc/s10052-016-4568-9 [arXiv:1611.05357 [hep-ph]].
- [25] M. J. Neves and J. A. Helael?Neto, Annalen Phys. 530, no. 3, 1700112 (2018) doi:10.1002/andp.201700112 [arXiv:1609.08471 [hep-ph]].
- [26] Y. Kahn, G. Krnjaic, S. Mishra-Sharma and T. M. P. Tait, JHEP 1705, 002 (2017) doi:10.1007/JHEP05(2017)002 [arXiv:1609.09072 [hep-ph]].
- [27] J. A. Dror, R. Lasenby and M. Pospelov, Phys. Rev. D 96, no. 7, 075036 (2017) doi:10.1103/PhysRevD.96.075036 [arXiv:1707.01503 [hep-ph]].
- [28] J. Kozaczuk, Phys. Rev. D 97, no. 1, 015014 (2018) doi:10.1103/PhysRevD.97.015014 [arXiv:1708.06349 [hep-ph]].
- [29] L. Delle Rose, S. Khalil and S. Moretti, Phys. Rev. D 96, no. 11, 115024 (2017) doi:10.1103/PhysRevD.96.115024 [arXiv:1704.03436 [hep-ph]].
- [30] B. Pulie, arXiv:1911.10482 [hep-ph].
- [31] J. Alexander et al., arXiv:1608.08632 [hep-ph].
- [32] U. Ellwanger and S. Moretti, JHEP 1611, 039 (2016) doi:10.1007/JHEP11(2016)039 [arXiv:1609.01669 [hep-ph]].
- [33] T. Kitahara and Y. Yamamoto, Phys. Rev. D 95, no. 1, 015008 (2017) doi:10.1103/PhysRevD.95.015008 [arXiv:1609.01605 [hep-ph]].
- [34] J. Kozaczuk, D. E. Morrissey and S. R. Stroberg, Phys. Rev. D 95, no. 11, 115024 (2017) doi:10.1103/PhysRevD.95.115024 [arXiv:1612.01525 [hep-ph]].
- [35] L. B. Jia and X. Q. Li, Eur. Phys. J. C 76, no. 12, 706 (2016) doi:10.1140/epjc/s10052-016-4561-3 [arXiv:1608.05443 [hep-ph]].
- [36] C. S. Chen, G. L. Lin, Y. H. Lin and F. Xu, Int. J. Mod. Phys. A 32, no. 31, 1750178 (2017) doi:10.1142/S0217751X17501780 [arXiv:1609.07198 [hep-ph]].
- [37] Y. Liang, L. B. Chen and C. F. Qiao, Chin. Phys. C 41, no. 6, 063105 (2017) doi:10.1088/1674-1137/41/6/063105 [arXiv:1607.08309 [hep-ph]].
- [38] M. Battaglieri et al., arXiv:1707.04591 [hep-ph].
- [39] J. A. Dror, R. Lasenby and M. Pospelov, Phys. Rev. Lett. **119**, no. 14, 141803 (2017) doi:10.1103/PhysRevLett.119.141803 [arXiv:1705.06726 [hep-ph]].
- [40] A. J. Krasznahorkay et al., EPJ Web Conf. 142, 01019 (2017). doi:10.1051/epjconf/201714201019

- [41] L. Delle Rose, S. Khalil, S. J. D. King and S. Moretti, Front. in Phys. 7, 73 (2019) doi:10.3389/fphy.2019.00073 [arXiv:1812.05497 [hep-ph]].
- [42] M. Bauer, M. Neubert and A. Thamm, JHEP 1712, 044 (2017) doi:10.1007/JHEP12(2017)044 [arXiv:1708.00443 [hep-ph]].
- [43] D. S. M. Alves and N. Weiner, JHEP 1807, 092 (2018) doi:10.1007/JHEP07(2018)092 [arXiv:1710.03764 [hep-ph]].
- [44] B. Fornal, Int. J. Mod. Phys. A 32, 1730020 (2017) doi:10.1142/S0217751X17300204 [arXiv:1707.09749 [hep-ph]].
- [45] A. Denig, EPJ Web Conf. 130, 01005 (2016). doi:10.1051/epjconf/201613001005
- [46] The ATLAS collaboration [ATLAS Collaboration], ATLAS-CONF-2016-042.
- [47] I. Alikhanov and E. A. Paschos, Phys. Rev. D 97, no. 11, 115004 (2018) doi:10.1103/PhysRevD.97.115004 [arXiv:1710.10131 [hep-ph]].
- [48] L. B. Chen, Y. Liang and C. F. Qiao, arXiv:1607.03970 [hep-ph].
- [49] V. Kozhuharov, EPJ Web Conf. 142, 01018 (2017). doi:10.1051/epjconf/201714201018
- [50] E. Nardi, C. D. R. Carvajal, A. Ghoshal, D. Meloni

- and M. Raggi, Phys. Rev. D $\bf 97$, no. 9, 095004 (2018) doi:10.1103/PhysRevD.97.095004 [arXiv:1802.04756 [hep-ph]].
- [51] D. Banerjee et al. [NA64 Collaboration], Phys. Rev. Lett. 120, no. 23, 231802 (2018) doi:10.1103/PhysRevLett.120.231802 [arXiv:1803.07748 [hep-ex]].
- [52] L. Marsicano et al., Phys. Rev. D 98, no. 1, 015031 (2018) doi:10.1103/PhysRevD.98.015031 [arXiv:1802.03794 [hep-ex]].
- [53] C. Taruggi [PADME Collaboration], "Searching for dark Photons with the PADME Experiment,"
- [54] V. Kozhuharov, EPJ Web Conf. 212, 06001 (2019). doi:10.1051/epjconf/201921206001
- [55] J. D. Jackson http://cdsweb.cern.ch/record/490457 (1999).
- [56] Ankit Rohatgi; https://automeris.io/WebPlotDigitizer.
- [57] Sukhoruchkin, & Soroko(2008)]2008LanB..19C...55S Sukhoruchkin, S. I., & Soroko, Z. N. 2008, Landolt Börnstein, 19C, 55.
- [58] H.-W. Hammer, S. Knig and U. van Kolck, arXiv:1906.12122 [nucl-th].
- [59] E. Siegel, Forbes science section, 26.11.2019.