# Independent Sets of Dynamic Rectangles: Algorithms and Experiments

#### Sujoy Bhore •

Algorithms and Complexity Group, TU Wien, Vienna, Austria sujoy@ac.tuwien.ac.at

#### 

Algorithms and Complexity Group, TU Wien, Vienna, Austria guangping@ac.tuwien.ac.at

#### Martin Nöllenburg

Algorithms and Complexity Group, TU Wien, Vienna, Austria noellenburg@ac.tuwien.ac.at

#### Abstract

We study the maximal independent set (MIS) and maximum independent set (MAX-IS) problems on dynamic sets of O(n) axis-parallel rectangles, which can be modeled as dynamic rectangle intersection graphs. We consider the fully dynamic vertex update (insertion/deletion) model for two types of rectangles: (i) uniform height and width and (ii) uniform height and arbitrary width. These types of dynamic vertex update problems arise, e.g., in interactive map labeling. We present the first deterministic algorithm for maintaining a MIS (and thus a 4-approximate MAX-IS) of a dynamic set of uniform rectangles with amortized sub-logarithmic update time. This breaks the natural barrier of  $O(\Delta)$  update time (where  $\Delta$  is the maximum degree in the graph) for vertex updates presented by Assadi et al. (STOC 2018). We continue by investigating MAX-IS and provide a series of deterministic dynamic approximation schemes. For uniform rectangles, we first give an algorithm that maintains a 4-approximate MAX-IS with O(1) update time. In a subsequent algorithm, we establish the trade-off between approximation quality  $2(1+\frac{1}{k})$  and update time  $O(k^2\log n)$  for  $k \in \mathbb{N}$ . We conclude with an algorithm that maintains a 2-approximate MAX-IS for dynamic sets of uniform height and arbitrary width rectangles with  $O(\omega \log n)$  update time, where  $\omega$  is the largest number of maximal cliques stabbed by any axis-parallel line. We have implemented our algorithms and report the results of an experimental comparison exploring the trade-off between solution size and update time for synthetic and real-world map labeling data sets.

**2012 ACM Subject Classification** Theory of computation  $\rightarrow$  Computational geometry; Theory of computation  $\rightarrow$  Dynamic graph algorithms

**Keywords and phrases** Independent Sets, Dynamic Algorithms, Rectangle Intersection Graphs, Approximation Algorithms, Experimental Evaluation

Acknowledgements Research supported by the Austrian Science Fund (FWF), grant P 31119

## 1 Introduction

The independent set problem is a fundamental graph problem in theoretical computer science with a close relationship to the vertex cover problem and a wide range of applications. Given a graph G = (V, E), a set of vertices  $L \subset V$  is independent if no two vertices in L are adjacent in G (therefore, the complement  $V \setminus L$  of an independent set L is a vertex cover). A maximal independent set (MIS) is an independent set that is not a proper subset of any other independent set. A maximum independent set (Max-IS) is a maximum cardinality independent set. While Max-IS is one of Karp's 21 classic NP-complete problems [30], computing a MIS can easily be done by a simple greedy algorithm in O(|E|) time. The MIS problem has been studied in the context of several other prominent problems, e.g., graph coloring [33], maximum matching [29], and vertex cover [37]. Moreover, this problem has

been studied extensively in parallel and distributed algorithms (see, e.g., [4,34]). On the other hand, Max-IS serves as a natural model for many real-life optimization problems, and finds applications across fields, e.g., map-labeling [3], computer vision [7], information retrieval [38], and scheduling [39].

Dynamic graphs are graphs that are subject to discrete changes over time, i.e., insertions or deletions of vertices or edges [19]. A dynamic graph algorithm solves a computational problem, such as the independent set problem, on a dynamic graph by updating efficiently the previous solution as the graph changes over time, rather than recomputing it from scratch. Dynamic graph algorithms are called fully dynamic if they allow both insertions and deletions, and partially dynamic if only insertions or only deletions are allowed. There has been a lot of work on dynamic graphs algorithms in the last decade and dynamic algorithms still receive considerable attention in theoretical computer science. We point out to some of these works, e.g., spanners [10], vertex cover [11], set cover [1], graph coloring [12], and maximal matching [23]. In particular, the maximal independent set problem on dynamic graphs with edge updates has attracted significant attention in the last two years [5,6,9,16,18].

We study independent sets for dynamic rectangles, which correspond to independent sets in the associated rectangle intersection graph. We consider fully dynamic algorithms for maintaining MISs under insertions and deletions of rectangles, i.e., vertex insertions and deletions in the intersection graph. While the general dynamic MIS algorithms can obviously also be applied to rectangle intersection graphs, our goal is to exploit the geometric properties of this special graph class to obtain more efficient algorithms and also to use MIS algorithms for approximating the Max-IS problem. Stronger results for independent set problems in geometric intersection graphs in comparison to general graphs are known for the static version of the problem. For instance, it is known that MAX-IS on general graphs cannot be approximated better than  $n^{1-\epsilon}$  in polynomial time for any  $\epsilon > 0$  unless NP=ZPP [27]. In contrast, a randomized polynomial-time algorithm is known that computes for rectangle intersection graphs an  $O(\log \log n)$ -approximate solution to MAX-IS with high probability [13], as well as QPTASs [2, 17]. Moreover, the MAX-IS problem admits a polynomial-time approximation scheme (PTAS) for unit square intersection graphs [20] and pseudo disks [14]. In a similar way, we want to use geometric properties of the restricted rectangle intersection graph classes to dynamically maintain an MIS more efficiently than using the general, non-geometric dynamic MIS algorithms. Moreover, for rectangles with either uniform size or at least uniform height and bounded aspect ratio, the size of an MIS is not arbitrarily worse than the size of a Max-IS. For instance, any MIS of a set of uniform rectangles is a 4-approximate solution to the Max-IS problem, since each rectangle can have at most four independent neighbors; for unit-height rectangles with bounded aspect ratio, an MIS yields at least a constant-factor approximation to MAX-IS. Therefore, it is evident that maintaining an MIS for these graph classes essentially dynamically maintains a good approximate solution for MAX-IS as well. Indeed, such connections have been exploited for approximating other dynamic graph problems, e.g., for vertex cover [11]. However, most of these dynamic algorithms are randomized and provide update times in an amortized sense.

Rectangle intersection graphs are not only a very natural class of geometric intersection graphs, they also appear in various application problems, from data mining [22,31] to map labeling [3,21]. Our work is particularly motivated by the latter application. In map labeling, a key task is in fact to select an independent (i.e., overlap-free) set of labels from a given set of candidate labels. Commonly the optimization goal is related to maximizing the number of labels. The labels are typically modeled as the bounding boxes of short names, which correspond precisely to unit height, but arbitrary width rectangles, or, alternatively,

labels can be standardized icons or symbols, which correspond to rectangles of uniform size. Past research has mostly considered static label sets in static maps [3,21,40] and in dynamic maps allowing zooming [8] or rotations [25], but no dynamic label updates. Recently, Klute et al. [32] proposed a framework for semi-automatic label placement, where users can interactively insert and delete labels in a map. Another scenario for dynamic updates to label sets are maps, in which features and labels appear and disappear over time, e.g., based on shop opening hours or in a stream of geotagged photos posted on social media.

#### 1.1 Results and Organization

We study MIS and MAX-IS problems for dynamic sets of O(n) axis-parallel rectangles of two types: (i) congruent rectangles of uniform height and width (which can be mapped to an equivalent set of unit squares by an affine transformation) and (ii) rectangles of uniform height and arbitrary width. First of all, note that for both classes of rectangles a MIS can be maintained in  $O(\Delta)$  update time by using the recent algorithm of Assadi et al. [5], where  $\Delta$  is the maximum degree of the intersection graph. A  $(1 + \epsilon)$ -approximate MAX-IS can be maintained for unit squares in  $O(n^{1/\epsilon^2})$  time [20], and a  $(1 + \frac{1}{k})$ -approximate MAX-IS can be maintained for unit height and arbitrary width rectangles in  $O(n^{2k-1})$  update time [3] for any integer  $k \geq 1$ . In this paper we design and implement algorithms for dynamic MIS and MAX-IS that demonstrate the trade-off between update time and approximation, both from a theoretical perspective and in an experimental evaluation. In contrast to the recent dynamic MIS algorithms, which are randomized [5, 6, 9, 16], our algorithms are deterministic.

In Section 2 we present an algorithm that maintains a MIS of a dynamic set of unit squares in amortized  $O(\log^{2/3+o(1)}n)$  update time, improving the best known update time  $O(\Delta)$  [5]. A major, but generally unavoidable bottleneck of that algorithm is that the entire graph is stored explicitly, and thus insertions/deletions of vertices take  $O(\Delta)$  time. We use structural geometric properties of the unit squares along with a dynamic orthogonal range searching data structure to break this bottleneck.

In Section 3, we study the Max-IS problem. For dynamic unit squares, we give an algorithm that maintains a 4-approximate Max-IS with O(1) update time. We then generalize this algorithm and improve the approximation factor to  $2(1+\frac{1}{k})$ , but this increases the update time to  $O(k^2 \log n)$ . We conclude with an algorithm that maintains a 2-approximate Max-IS for a dynamic set of unit height and arbitrary width rectangles (in fact, for a dynamic interval graph, which is of independent interest) with  $O(\omega \log n)$  update time, where  $\omega$  is the largest number of maximal cliques stabbed by any axis-parallel line.

Finally, Section 4 provides an experimental evaluation of the proposed MAX-IS approximation algorithms for unit squares, exploring the trade-off between solution size and update time for synthetic and real-world map labeling data sets.

#### 1.2 Model and Notation

Let  $\mathcal{R} = \{r_1, \dots, r_{\nu}\}$  be a set of  $\nu$  axis-parallel rectangles in the plane. If the rectangles are of uniform height and width, we can use an affine transformation to map  $\mathcal{R}$  to a set of unit squares  $\mathcal{S} = \{s_1, \dots, s_{\nu}\}$  instead. Otherwise, we restrict our attention in this paper to rectangles of uniform height but arbitrary width. We state the following definitions in terms of rectangles, but they apply equally to the case of squares. We use the notation  $[n] = \{1, 2, \dots, n\}$  to denote the set of the first n positive integers. In our setting we assume that the set of rectangles is dynamically updated by a sequence of  $N \in \mathbb{N}$  insertions and deletions. We denote the set of rectangles at step  $i \in [N]$  as  $\mathcal{R}_i$ . For a set of unit

#### 4 Independent Set on Dynamic Rectangles: Algorithms and Experiments

squares  $S_i = \{s_1, \ldots, s_{\nu}\}$  at step  $i \in [N]$  we further define the set  $C_i = \{c_1, \ldots, c_{\nu}\}$  of the corresponding square centers. Let  $n = |\bigcup_{i=1}^N \mathcal{R}_i|$  be the total number of rectangles in the sequence of input sets. Then obviously for each set  $\mathcal{R}_i$  we have that  $|\mathcal{R}_i| = O(n)$ . The rectangle intersection graph defined by  $\mathcal{R}_i$  at time step i is denoted as  $G_i = (\mathcal{R}_i, E_i)$ , where two rectangles  $r, r' \in \mathcal{R}_i$  are connected by an edge  $\{r, r'\} \in E_i$  if and only if  $r \cap r' \neq \emptyset$ . We use  $M_i$  to denote a maximal independent set in  $G_i$ , and  $OPT_i$  to denote a maximum independent set in  $G_i$ . For a graph G = (V, E) and a vertex  $v \in V$ , we use N(v) to denote the set of neighbors of v in G. This notation also extends to any subset  $U \subseteq V$  by defining  $N(U) = \bigcup_{v \in U} N(v)$ . We use  $\deg(v)$  to denote the degree of a vertex  $v \in V$ , i.e.,  $\deg(v) = |N(v)|$ . For any vertex  $v \in V$ , let  $N^r(v)$  be the r-neighborhood of v, i.e., the set of vertices that are within distance at most r from v (excluding v).

### **2** Dynamic MIS with Sub-Logarithmic Update Time

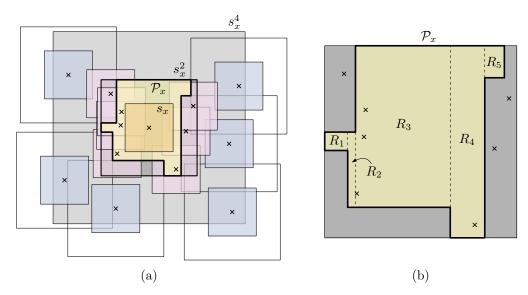
In this section, we study the MIS problem for dynamic uniform rectangles. As stated before we can assume w.l.o.g. that the rectangles are unit squares. We design an algorithm that maintains a MIS for a dynamic set of O(n) unit squares in sub-logarithmic update time. Assadi et al. [5] presented an algorithm for maintaining a MIS on general dynamic graphs with  $O(\Delta)$  update time, where  $\Delta$  is the maximum degree in the graph. In the worst case, however, that algorithm takes O(n) update time. In fact, it seems unavoidable for an algorithm that explicitly maintains the (intersection) graph to perform a MIS update in less than  $O(\deg(v))$  time for an insertion/deletion of a vertex v. In contrast, our proposed algorithm in this section does not explicitly maintain the intersection graph  $G_i = (S_i, E_i)$  (for any  $i \in [N]$ ), but rather only the set of squares  $S_i$  in a suitable dynamic data structure. For the ease of explanation, however, we do use graph terms at times.

Let  $i \in [N]$  be any time point in the sequence of updates. For each square  $s_v \in \mathcal{S}_i$ , let  $s_v^a$  be a square of side length a concentric with  $s_v$ . Further, let  $M_i$  denote the MIS that we compute for  $G_i = (\mathcal{S}_i, E_i)$ , and let  $\mathcal{C}(M_i) \subseteq \mathcal{C}_i$  be their corresponding square centers. We maintain two fully dynamic orthogonal range searching data structures throughout: (i) a dynamic range tree  $T(\mathcal{C}_i)$  for the entire point set  $\mathcal{C}_i$  and (ii) a dynamic range tree  $T(\mathcal{C}(M_i))$  for the point set  $\mathcal{C}(M_i)$  corresponding to the centers of  $M_i$ . They can be implemented with dynamic fractional cascading [35], which yields  $O(\log n \log \log n)$  update time and  $O(k + \log n \log \log n)$  query time for reporting k points. The currently best fully dynamic data structure for orthogonal range reporting requires  $O(\log^{2/3 + o(1)} n)$  amortized update time and  $O(k + \frac{\log n}{\log \log n})$  amortized query time [15].

We compute the initial MIS  $M_1$  for  $G_1 = (\mathcal{S}_1, E_1)$  by using a simple linear time greedy algorithm. First we initialize the range tree  $T(\mathcal{C}_i)$ . Then we iterate through the set  $\mathcal{S}_1$  as long as it is not empty, select a square  $s_v$  for  $M_1$  and insert its center into  $T(\mathcal{C}(M_i))$ , find its neighbors  $N(s_v)$  by a range query in  $T(\mathcal{C}_i)$  with the concentric square  $s_v^2$ , and delete  $N(s_v)$  from  $\mathcal{S}_1$ . It is clear that once this process terminates,  $M_1$  is a MIS.

When we move in the next step from  $G_i = (S_i, E_i)$  to  $G_{i+1} = (S_{i+1}, E_{i+1})$ , either a square is inserted into  $S_i$  or deleted from  $S_i$ . Let  $S_i$  be the square that is inserted or deleted. In what follows, we describe the INSERTION and DELETION operations.

INSERTION: When we insert a square  $s_x$  into  $S_i$  to obtain  $S_{i+1}$ , we do the following operations. First, we obtain  $T(C_{i+1})$  by inserting the center of  $s_x$  into  $T(C_i)$ . Next, we have to detect whether  $s_x$  can be included in  $M_{i+1}$ . If there exists a square  $s_u$  from  $M_i$  intersecting  $s_x$ , we should not include  $s_x$ ; otherwise we will add it to the MIS. To check this, we search with the range  $s_x^2$  in  $T(C(M_i))$ . By a simple packing argument, we know that no more than four



**Figure 1** Example for the deletion of a square  $s_x$ . (a) Square  $s_x$ , its neighborhood with centers in  $s_x^4$ , its 2-neighborhood with centers in  $s_x^4$ , and the polygon  $\mathcal{P}_x$ . (b) Vertical slab partition of  $\mathcal{P}_x$ .

points (the centers of four independent squares) of  $C(M_i)$  can be in the range  $s_x^2$ . If the query returns such a point, then  $s_x$  would intersect with another square in  $M_i$  and we set  $M_{i+1} = M_i$ . Otherwise, we insert  $s_x$  into  $T(C(M_i))$  to get  $T(C(M_{i+1}))$ .

<u>DELETION:</u> When we delete a square  $s_x$  from  $S_i$ , it is possible that  $s_x \in M_i$ . In this case we may have to add squares from  $N(s_x)$  into  $M_{i+1}$  to keep it maximal. Since any square can have at most four independent neighbors, we can add in this step up to four squares to  $M_{i+1}$ .

First, we check if  $s_x \in M_i$ . If not, then we simply delete  $s_x$  from  $T(\mathcal{C}_i)$  to get  $T(\mathcal{C}_{i+1})$  and set  $M_{i+1} = M_i$ . Otherwise, we delete again  $s_x$  from  $T(\mathcal{C}_i)$  and also from  $T(\mathcal{C}(M_i))$ . In order to detect which neighbors of  $s_x$  can be added to  $M_i$ , we use suitable queries in the data structures  $T(\mathcal{C}(M_i))$  and  $T(\mathcal{C}_i)$ . Figure 1(a) illustrates the next observations. The centers of all neighbors in  $N(s_x)$  must be contained in the square  $s_x^2$ . But some of these neighbors may intersect other squares in  $M_i$ . In fact, these squares would by definition belong to the 2-neighborhood, i.e., be in the set  $Q_x = N^2(s_x) \cap M_i$ . We can obtain  $Q_x$  by querying  $T(\mathcal{C}(M_i))$  with the range  $s_x^4$ . Since  $s_x \in M_i$ , we know that  $Q_x \cap s_x^2 = \emptyset$  and hence the center points of the squares in  $Q_x$  lie in the annulus  $s_x^4 - s_x^2$ . A simple packing argument implies that  $|Q_x| \leq 12$  and therefore querying  $T(\mathcal{C}(M_i))$  will return at most 12 points.

Next we define the rectilinear polygon  $\mathcal{P}_x = s_x^2 - \bigcup_{s_y \in Q_x} s_y^2$ , which contains all possible center points of squares that are neighbors of  $s_x$  but do not intersect any square  $s_y \in M_i \setminus \{s_x\}$ .

#### ▶ **Observation 1.** The polygon $\mathcal{P}_x$ has at most 28 corners.

**Proof.** We know that  $Q_x$  contains at most 12 squares  $s_y$ , for each of which we subtract  $s_y^2$  from  $s_x^2$ . Since all squares have the same side length, at most two new corners can be created in  $\mathcal{P}_x$  when subtracting a square  $s_y^2$ . Initially  $\mathcal{P}_x$  had four corners, which yields the claimed bound of at most 28 corners.

Next we want to query  $T(C_i)$  with the range  $\mathcal{P}_x$ , which we do by vertically partitioning  $\mathcal{P}_x$  into rectangular slabs  $R_1, \ldots, R_c$  for some  $c \leq 28$  (see Figure 1(b)). For each slab  $R_j$ , where  $1 \leq j \leq c$ , we perform a range query in  $T(C_i)$ . If a center p is returned, we can add the corresponding square  $s_p$  into  $M_{i+1}$  and p into  $T(\mathcal{C}(M_i))$ . Moreover, we have to update

 $\mathcal{P}_x \leftarrow \mathcal{P}_x - s_p$ , refine the slab partition and continue querying  $T(\mathcal{C}_i)$  with the slabs of  $\mathcal{P}_x$ . We know that the deleted square  $s_x$  can have at most four independent neighbors. So after adding at most four new squares to  $M_{i+1}$  we know that  $\mathcal{P}_x = \emptyset$  and we can stop searching.

▶ **Lemma 2.** The set  $M_i$  is a maximal independent set of  $G_i = (S_i, E_i)$  for each step  $i \in [N]$ .

**Proof.** The correctness proof is inductive. By construction the initial set  $M_1$  is a MIS for  $G_1$ . Let us consider some step i > 1 and assume by induction that  $M_{i-1}$  is a MIS for  $G_{i-1}$ . If a new square  $s_x$  is inserted in step i, we add it to  $M_i$  if it does not intersect any other square in  $M_{i-1}$ ; otherwise we keep  $M_{i-1}$ . In either case  $M_i$  is a MIS of  $G_i$ . If a square  $s_x$  is deleted in step i and  $s_x \notin M_{i-1}$ , then  $M_i = M_{i-1}$  is a MIS of  $G_i$ . Finally, let  $s_x \in M_{i-1}$ . Assume for contradiction that  $M_i$  is not a MIS, i.e., some square  $s_q$  could be added to  $M_i$ . Since  $M_{i-1}$  was a MIS,  $s_q \in N(s_x)$  and thus its center must lie in the region  $\mathcal{P}_x$ . But then we would have found  $s_q$  in our range queries with the slabs of  $\mathcal{P}_x$ . Hence  $M_i$  is indeed a MIS of  $G_i$ .

Running Time: At each step i we perform either an INSERTION or a DELETION operation. Let us first discuss the update time for the insertion of a square. As described above, an insertion performs one or two insertions of the center of the square into the range trees and one range query in  $T(\mathcal{C}(M_{i-1}))$ , which will return at most four points. Using dynamic fractional cascading [35], this requires  $O(\log n \log \log n)$  time; with the data structure of Chan and Tsakalidis [15], the amortized update time for inserting a square is  $O(\log^{2/3+o(1)} n)$ , which is the time for inserting a new point into their range searching data structure; this dominates the query time. The deletion of a square triggers either just a single deletion from the range tree  $T(\mathcal{C}_{i-1})$  or, if it was contained in the MIS  $M_{i-1}$ , two deletions, up to four insertions, and a sequence of range queries: one query in  $T(\mathcal{C}(M_{i-1}))$ , which can return at most 12 points and a constant number of queries in  $T(\mathcal{C}_{i-1})$  with the slab partition of  $\mathcal{P}_x$ . Note that while the number of points in  $\mathcal{P}_x$  can be large, for our purpose it is sufficient to return a single point in each query range if it is not empty. Therefore, the update time for a deletion is again  $O(\log n \log \log n)$  with dynamic fractional cascading [35] or amortized  $O(\log^{2/3+o(1)} n)$  [15], depending on the selected data structure.

▶ **Theorem 3.** We can maintain a maximal independent set of a dynamic set of unit squares, deterministically, in amortized  $O(\log^{2/3+o(1)} n)$  update time.

For unit square intersection graphs, recall that any square in a MIS can have at most four mutually independent neighbors. Therefore, maintaining a dynamic MIS immediately implies maintaining a dynamic 4-approximate MAX-IS.

▶ Corollary 4. We can maintain a 4-approximate maximum independent set of a dynamic set of unit squares, deterministically, in amortized  $O(\log^{2/3+o(1)} n)$  update time.

## 3 Approximation Algorithms for Dynamic Maximum Independent Set

In this section, we study the Max-IS problem for dynamic unit squares as well as for unit height and arbitrary width rectangles. In a series of dynamic schemes proposed in this section, we establish the trade-off between the update time and the solution size, i.e., the approximation factors. First, we design a 4-approximation algorithm with O(1) update time for Max-IS on dynamic unit squares (Section 3.1). We improve this to an algorithm that maintains  $2(1+\frac{1}{k})$ -approximate Max-IS with  $O(k^2 \log n)$  update time (Section 3.2). Finally, we conclude with an algorithm that deterministically maintains a 2-approximate Max-IS

with  $O(\omega)$  update time, where  $\omega$  is largest number of maximal cliques of rectangles stabbed by any axis-parallel line (Section 3.3).

Let  $\mathcal{B}$  be a bounding square of the dynamic set of  $1 \times 1$ -unit squares  $\bigcup_{i \in [N]} \mathcal{S}_i$  of side length  $\kappa \times \kappa$ ; we assume that  $\kappa = O(n)$ . Let  $H = \{h_1, \ldots, h_\kappa\}$  and  $L = \{l_1, \ldots, l_\kappa\}$  be a set of top-to-bottom and left-to-right ordered equidistant horizontal and vertical lines partitioning  $\mathcal{B}$  into a square grid of side-length-1 cells, see Figure 2. Let  $E_H = \{h_i \in H \mid i = 0 \pmod{2}\}$  and  $O_H = \{h_i \in H \mid i = 1 \pmod{2}\}$  be the set of even and odd horizontal lines, respectively.

#### 3.1 4-Approximation Algorithm with Constant Update Time

We design a 4-approximation algorithm for the MAX-IS problem on dynamic unit square intersection graphs with constant update time. Our algorithm is based on a grid partitioning approach. Consider the square grid on  $\mathcal{B}$  induced by the sets H and L of horizontal and vertical lines. We denote the grid points as  $g_{p,q}$  for  $p,q \in [\kappa]$ , where  $g_{p,q}$  is the intersection point of line  $h_p$  and  $l_q$ . Under a general position assumption, each unit square in any set  $\mathcal{S}_i$ , for  $i \in [N]$  contains exactly one grid point. For each  $g_{p,q}$ , we store a Boolean activity value 1 or 0 based on its intersection with  $\mathcal{S}_i$  (for any step  $i \in [N]$ ). If  $g_{p,q}$  intersects at least one square of  $S_i$ , we say that it is active and set the value to 1; otherwise, we set the value to 0. Observe that for each grid point  $g_{p,q}$  and each time step i at most one square of  $\mathcal{S}_i$  intersecting  $g_{p,q}$  can be chosen in any MAX-IS. This holds because all squares that intersect the same grid point form a clique in  $G_i$ , and at most one square from a clique can be chosen in any independent set. Our objective is to exploit this fact in order to maintain a good approximate solution in the dynamic settings with constant update time.

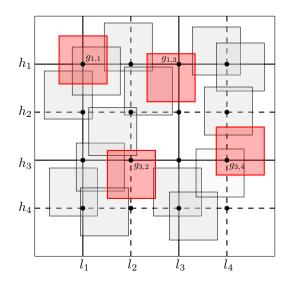
We first describe how to obtain an independent set  $M_1$  for  $G_1 = (\mathcal{S}_1, E_1)$  with  $|M_1| \geq |OPT_1|/4$ . For each horizontal line  $h_j \in H$ , we compute two independent sets  $M_{h_j}^1$  and  $M_{h_j}^2$ . The set  $M_{h_j}^1$  is computed by choosing randomly one square from the set of squares intersecting each  $g_{j,k}$  for  $k \in [\kappa]$  and  $k = 1 \pmod{2}$  (unless it is empty). The set  $M_{h_j}^2$  is computed analogously, but considering the grid points  $g_{j,k}$  for  $k \in [\kappa]$  and  $k = 0 \pmod{2}$ . We observe that two squares intersecting two grid points of  $h_j$  at distance at least 2 do not intersect each other. Let  $M(h_j) = \arg\max\{|M_{h_j}^1|, |M_{h_j}^2|\}$  be the larger of the two independent sets. The cardinalities of  $M_{h_j}^1$  and  $M_{h_j}^2$  are stored as a pair of integers  $(p(h_j), q(h_j))$ , where  $p(h_j) = |M_{h_j}^1|$  and  $q(h_j) = |M_{h_j}^2|$ . Additionally, we keep a counter  $c(h_j) = |M(h_j)|$ .

We construct the independent set  $I(E_H) = \bigcup_{j=1}^{\left\lfloor \frac{\kappa}{2} \right\rfloor} (M(h_{2j}))$  for  $E_H$ , where  $|I(E_H)| = \sum_{j=1}^{\left\lfloor \frac{\kappa}{2} \right\rfloor} (c(h_{2j}))$ . Similarly, we construct the independent set  $I(O_H) = \bigcup_{j=1}^{\left\lfloor \frac{\kappa}{2} \right\rfloor} (M(h_{2j-1}))$  for  $O_H$ , where  $|I(O_H)| = \sum_{j=1}^{\left\lfloor \frac{\kappa}{2} \right\rfloor} (c(h_{2j-1}))$ . We return  $M_1 = \arg\max\{|I(E_H)|, |I(O_H)|\}$  as the independent set for  $G_1 = (S_1, E_1)$ . See Figure 2 for an illustration. The initialization of all  $O(n^2)$  variables and the computation of the first set  $M_1$  take  $O(n^2)$  time.

▶ **Lemma 5.** The set  $M_1$  is an independent set of  $G_1 = (S_1, E_1)$  with  $|M_1| \ge |OPT_1|/4$  and can be computed in  $O(n^2)$  time.

**Proof.** By construction, each set  $M(h_j)$  for  $j \in [\kappa]$  is already an independent set for the subset of squares stabbed by the line  $h_j$ . In  $M_1$  we either choose the solution from all even horizontal lines (i.e.,  $I(E_H)$ ) or from all odd horizontal lines (i.e.,  $I(O_H)$ ). Therefore no two squares  $s_i$  and  $s_j$  stabbed by different horizontal lines in  $M_1$  can intersect vertically. Hence,  $M_1$  is indeed a feasible independent set of  $G_1$  that can be computed in  $O(n^2)$  time.

Since  $S_1$  is partitioned into the squares stabbed by the set of even lines  $E_H$  and those stabbed by the set of odd lines  $O_H$  and we choose the larger of the two independent sets



**Figure 2** Example instance with bounding square  $\mathcal{B}$  partitioned into a  $5 \times 5$  grid. Red squares represent the computed 4-approximate solution, which here is I(O(H)).

 $I(E_H)$  and  $I(O_H)$ , the solution  $M_1$  would contain at least  $|OPT_1|/2$  squares if  $I(E_H)$  and  $I(O_H)$  were maximum independent sets of  $E_H$  and  $O_H$ , respectively. Recall, however, that for each horizontal line  $h_j$  we took the maximum of the independent sets  $M_{h_j}^1$  and  $M_{h_j}^2$  restricted to the odd and even vertical lines. This means that for each  $h_j$  the chosen set  $M(h_j)$  contains at least half as many elements as a Max-IS of the squares stabbed by  $h_j$ . This implies that  $|M_1| \geq |OPT_1|/4$ .

When we move in the next step from  $G_i$  to  $G_{i+1}$  (for some  $1 \leq i < N$ ), we either insert a new square into  $S_i$  or delete one square from  $S_i$ . Let  $s_x$  be the square that is inserted or deleted and let  $g_{u,v}$  (for some  $u,v \in [\kappa]$ ) be the grid point that intersects  $s_x$ . We next describe how to maintain a 4-approximate Max-IS with constant update time. We distinguish between the two operations Insertion and Deletion. Next, we describe the Insertion and the Deletion operations.

INSERTION: If  $g_{u,v}$  is active for  $S_i$ , this means there is at least one square intersecting  $g_{u,v}$  that was considered while computing  $M_i$ . Hence, even if we would include  $s_x$  in a modified independent set  $M_{i+1}$ , it would not make any impact on its cardinality. Hence, we simply set  $M_{i+1} \leftarrow M_i$ . Otherwise, we perform a series of update operations: (1) Change the activity value of  $g_{u,v}$  from 0 to 1. (2) Include  $s_x$  in  $M_{h_u}^1$  (resp.  $M_{h_u}^2$ ) if v is odd (resp. even), and increase the value of  $p(h_u)$  (resp.  $q(h_u)$ ) by 1. This lets us reevaluate the cardinality  $c(h_u)$  of  $M(h_u)$  in constant time. (3) Reevaluate  $I(E_H)$  and  $I(O_H)$  and their cardinalities based on the updated value of  $c(h_u)$ . Note that none of these operations takes more than O(1) time.

<u>DELETION:</u> There are two cases: either  $s_x \in M_i$  or  $s_x \notin M_i$ .

(i)  $s_x \in M_i$ : If there is no other square intersecting  $g_{u,v}$  then we perform the following three steps. (1) Exclude  $s_x$  from  $M_{i+1}$  and reset the activity value of  $g_{u,v}$  to 0. (2) Decrease the value of  $p(h_u)$  (resp.  $q(h_u)$ ) by 1 if v is odd (resp. even). (3) Reevaluate  $I(E_H)$  and  $I(O_H)$ . Else, there is at least one other square  $s_\ell \neq s_x$  intersecting  $g_{u,v}$ . (1) Replace  $s_x$  by  $s_\ell$  in  $M_{i+1}$ . This makes no impact on the calculations of  $I(E_H)$ ,  $I(O_H)$  and their cardinalities, therefore no further effort is needed.

(ii)  $s_x \notin M_i$ : If there is a square other than  $s_x$  intersecting  $g_{u,v}$ ,  $g_{u,v}$  stays active, else we

reset its activity to 0. We do not need to reevaluate  $I(E_H)$ ,  $I(O_H)$  and their cardinalities in this situation.

▶ Lemma 6. The set  $M_i$  is an independent set of  $G_i = (S_i, E_i)$  for each  $i \in [N]$  and  $|M_i| \ge |OPT_i|/4$ .

**Proof.** We prove the lemma by induction. Let us first argue that  $M_i$  is indeed an independent set for  $G_i$  assuming by induction that  $M_{i-1}$  is an independent set for  $G_{i-1}$  of size  $|M_{i-1}| \ge |OPT_{i-1}|/4$ . This is easy to argue because the set  $M_i$  is still composed of a set of squares intersecting grid points that are at least 2 units apart horizontally and vertically and hence cannot intersect each other. If  $s_x$  is a newly inserted square in  $S_i$  then by construction it is only considered for a solution if no other square previously intersected its grid point in  $S_{i-1}$ .

It remains to show the approximation ratio. Let  $g_{u,v}$  be the grid point intersecting  $s_x$ . While due to the update some of the cardinalities of the independent sets  $M_{h_u}^1$  or  $M_{h_u}^2$ , and consequently  $M(h_u)$ ,  $I(E_H)$ , and  $I(O_H)$ , can change, the update procedure described above makes sure that the respective cardinality maximizations for  $M(h_u)$  and finally for  $M_i$  are reevaluated and updated. Accordingly, as in the proof of Lemma 5, we obtain that  $|M_i| \geq |OPT_i|/4$ .

Running Time: We perform either an insertion or a deletion operation at every step  $i \in [N]$ . Both of theses operations perform only local operations: (i) compute the grid point intersecting the updates square and check its activity value; (ii) reevaluate the values  $p(h_j)$  and  $q(h_j)$  of the horizontal line  $h_j$  intersecting the square — this may or may not flip the independent set  $M(h_j)$  and its cardinality from  $p(h_j)$  to  $q(h_j)$ , or vice versa; (iii) finally, if the cardinality of  $M(h_j)$  changes, we reevaluate the sets  $I(E_H)$  and  $I(O_H)$ . All these operations possibly change one activity value, increase or decrease at most three variables by 1 and perform at most two comparison operation. Therefore, the overall update process takes O(1) time in each step. Recall that the process to initialize the data structures for the set  $S_1$  and to compute  $M_1$  for  $G_1$  takes  $O(n^2)$  time.

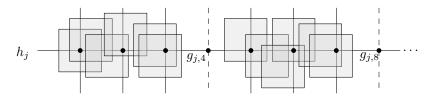
Lemmas 5 and 6 and the above discussion of the O(1) update time yield the following theorem.

▶ **Theorem 7.** We can maintain a 4-approximate maximum independent set in a dynamic unit square intersection graph, deterministically, in O(1) update time.

## 3.2 $2(1+\frac{1}{k})$ -Approximation Algorithm with O(k) Update Time

Next, we improve the approximation factor from 4 to  $2(1+\frac{1}{k})$ , for any  $k \geq 1$ , by combining the shifting technique [28] with the insights gained from Section 3.1. This comes at the cost of an increase of the update time to  $O(k^2 \log n)$ , which illustrates the trade-off between solution quality and update time. We reuse the grid partition and some notations from Section 3.1. We will first describe how to obtain a solution  $M_1$  for the initial graph  $G_1$  that is of size at least  $|OPT_1|/2(1+\frac{1}{k})$  and then discuss how to maintain this under dynamic updates.

Let  $h_j \in H$  be a horizontal stabbing line and let  $\mathcal{S}(h_j) \subseteq \mathcal{S}$  be the set of squares stabbed by  $h_j$ . Since they are all stabbed by  $h_j$ , the intersection graph of  $\mathcal{S}(h_j)$  is in fact equivalent to the unit interval intersection graph obtained by projecting each unit square  $s_x \in \mathcal{S}(h_j)$ to a unit interval  $i_x$  on the line  $h_j$ ; we denote this set of unit intervals as  $I(h_j)$ . First, we sort the intervals in  $I(h_j)$  from left to right. Next we define k+1 groups with respect to  $h_j$ that are formed by deleting those squares and their corresponding intervals from  $S(h_j)$  and  $I(h_j)$ , respectively, that intersect every k+1-th grid point on  $h_j$ , starting from some  $g_{j,\alpha}$ 



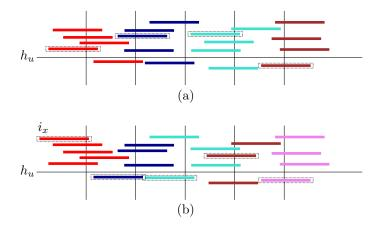
**Figure 3** Illustration of a group on line  $h_j$  for k=3 with the two subgroups  $I_1^3(h_j)$  and  $I_5^3(h_j)$ .

with  $\alpha \in [k+1]$  (see Figure 3). Now consider the k consecutive grid points on  $h_j$  between two deleted grid points in one such group, say,  $\{g_{j,\ell},\ldots,g_{j,\ell+k-1}\}$  for some  $\ell \in [\kappa]$ . Let  $I_\ell^k(h_j) \subseteq I(h_j)$  be the set of unit intervals intersecting the k grid points  $g_{j,\ell}$  to  $g_{j,\ell+k-1}$ . We refer to them as subgroups. Observe that, the number of maximal cliques in each such subgroup  $I_\ell^k(h_j)$  is at most k. Let  $\mathcal{K} = \{K_1,\ldots,K_r\}$  (for some  $r \leq k$ ) be the set of maximal cliques in  $I_\ell^k(h_j)$  obtained in a left to right traversal, see Figure 4 for an illustration. Clearly, any independent set of  $I_\ell^k(h_j)$  can choose at most k independent intervals. This is a crucial point for us to get the desired approximation factor and update time.

We compute  $M_1$  for  $G_1$  in the following manner. For each horizontal line  $h_j \in H$ , we form the k+1 different groups of  $I(h_j)$ . For each group, a Max-IS is computed optimally inside each subgroup, separately. Since any two subgroups are horizontally separated and thus independent, we can then take the union of the independent sets of the subgroups to get an independent set for the entire group. This computation is done by using the linear-time greedy algorithm to compute maximum independent sets for interval graphs [26]. Let  $\{M_{h_j}^1,\ldots,M_{h_j}^{k+1}\}$  be k+1 independent sets for k+1 different groups. Let  $M(h_j) = \arg\max\{|M_{h_j}^1|,|M_{h_j}^2|,\ldots,|M_{h_j}^{k+1}|\}$ . We select the one with maximum size and store its cardinality in a counter  $c(h_j) = \max\{|M_{h_j}^i| \mid i \in [k+1]\}$ . Next, we compute an independent set for  $E_H$ , denoted by  $I(E_H)$ , by composing it from the best solutions  $M(h_j)$  from the even stabbing lines, i.e.,  $I(E_H) = \bigcup_{j=1}^{\lfloor \frac{\kappa}{2} \rfloor} M(h_{2j})$  and its cardinality  $|I(E_H)| = \sum_{j=1}^{\lfloor \frac{\kappa}{2} \rfloor} c(h_{2j})$ . Similarly, we compute an independent set for  $O_H$ , denoted by  $I(O_H)$  as  $I(O_H) = \bigcup_{j=1}^{\lfloor \frac{\kappa}{2} \rfloor} M(h_{2j-1})$  and its cardinality  $|I(E_H)| = \sum_{j=1}^{\lfloor \frac{\kappa}{2} \rfloor} c(h_{2j-1})$ . Finally, we return  $M_1 = \arg\max\{|I(E_H)|, |I(O_H)|\}$  as the solution for  $G_1$ .

▶ **Lemma 8.** The independent set  $M_1$  of  $G_1 = (S_1, E_1)$  can be computed in  $O(n \log n + kn)$  time and  $|M_1| \ge |OPT_1|/2(1 + \frac{1}{k})$ .

**Proof.** Let us begin with the analysis for one horizontal line, say,  $h_j$ . The objective is to show that for  $h_j$ , the size of our solution is least the optimum solution size for  $h_j$  divided by  $(1+\frac{1}{k})$ . Recall that, a group of  $\mathcal{S}(h_j)$  and  $I(h_j)$  is formed by deleting the squares and their corresponding intervals from  $S(h_j)$  and  $I(h_j)$ , respectively, which intersect every k+1-th grid point on  $h_j$ , starting at some index  $\alpha \in [k+1]$ . Now consider a hypothetical MAX-IS  $OPT(h_j)$  on  $h_j$ . By the pigeonhole principle, for at least one of the k+1 groups of  $\mathcal{S}(h_j)$  we deleted at most  $|OPT(h_j)|/(k+1)$  squares from  $OPT(h_j)$ . Assume that this group corresponds to the independent set  $M_{h_j}^\ell$  for some  $\ell \in [k+1]$ , which is maximum within each subgroup. Then we know that  $|M(h_j)| \geq |M_{h_j}^\ell| \geq |OPT(h_j)| - |OPT(h_j)|/(k+1) = |OPT(h_j)|/(1+\frac{1}{k})$ . Since this is true for each individual stabbing line  $h_j$  and since any two lines in  $E_H$  (or  $O_H$ ) are independent, this implies that  $|I(E_H)| \geq |OPT(E_H)|/(1+\frac{1}{k})$  and  $|I(O_H)| \geq |OPT(O_H)|/(1+\frac{1}{k})$ . Again by pigeonhole principle, if we choose  $M_1$  as the larger of the two independent sets  $I(E_H)$  and  $I(O_H)$ , then we lose by at most another factor of 2, i.e.,  $|M_1| \geq |OPT_1|/2(1+\frac{1}{k})$ .



**Figure 4** (a) Illustration of a clique partition  $\mathcal{K}$  for k=5 inside one subgroup on a line  $h_j$ . Seeds are marked by dotted bounding boxes. (b) Result of the clique-shifting operation after inserting  $i_x$ .

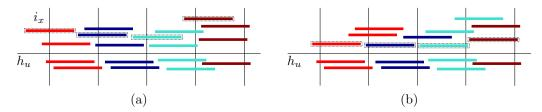
The algorithm requires  $O(n \log n)$  time to sort all intervals and then computes MAX-IS for the different subgroups with the linear time greedy algorithm. Since each square belongs to at most k different subgroups, this takes O(kn) time in total.

Next we describe a pre-processing step, which is required for the dynamic updates.

PRE-PROCESSING: For each horizontal line  $h_j \in H$ , consider a group. For each subgroup  $I_\ell^k(h_j)$  (for some  $\ell \in [k+1]$ ), we construct a balanced binary tree  $T(I_\ell^k(h_j))$  storing the intervals of  $I_\ell^k(h_j)$  in left-to-right order (indexed by their left endpoints) in the leaves. This process is done for each group of every horizontal line  $h_j \in H$ . From the above discussion we know there can be at most k maximal cliques denoted by  $\mathcal{K} = \{K_1, \ldots, K_r\}$  (for some  $r \leq k$ ) in each subgroup  $I_\ell^k(h_j)$ . For each clique  $K_i$  (for  $1 \leq i \leq r$ ), we use two pointers: a left pointer  $l(K_i)$  and a right pointer  $r(K_i)$ , which point to the leftmost and rightmost intervals of  $K_i$  in  $T(I_\ell^k(h_j))$ , respectively. This tree lets us quickly identify the location of an interval that is inserted or deleted. The leftmost interval in each clique  $K_i$  is referred to as the seed interval of  $K_i$  (see Figure 4). In fact, while we run the greedy algorithm on  $I_\ell^k(h_j)$ , we have chosen precisely these seed intervals for the independent set. This completes the pre-processing.

When we perform the update step from  $G_i = (S_i, E_i)$  to  $G_{i+1} = (S_{i+1}, E_{i+1})$ , either a square is inserted into  $S_i$  or deleted from  $S_i$ . Let  $s_x$  and  $i_x$  be the square and its corresponding interval that are inserted or deleted at this step. Let  $g_{u,v}$  (for some  $u,v \in [\kappa]$ ) be the grid point that intersects  $s_x$ . We proceed with the description of the Insertion and the Deletion operations.

INSERTION: The insertion of  $i_x$  affects all but one of the groups on line  $h_u$ . We describe the procedure for one such group on  $h_u$ ; it is then repeated for the other groups. In each group,  $i_x$  appears in exactly one subgroup and the other subgroups remain unaffected. This subgroup, say  $I_\ell^k(h_u)$ , is determined by the index v of the grid point  $g_{u,v}$  intersecting  $i_x$ . First, we locate  $i_x$  in the sorted list of intervals of  $I_\ell^k(h_u)$ , which can be done in  $O(\log n)$  time by searching in the associated tree  $T(I_\ell^k(h_u))$ . If  $i_x$  is immediately left of a seed interval, but does not intersect the seed interval of the clique of its left neighbor, then  $i_x$  becomes a new seed interval and we have to update the maximal cliques. Let us first consider the case that  $i_x$  is not a new seed interval. Then we simply insert  $i_x$  into  $T(I_\ell^k(h_u))$  in  $O(\log n)$  time. Otherwise,  $i_x$  will be the new seed interval of some clique  $K_j$  (for some  $j \in [r]$ ). We change



**Figure 5** Illustration of the clique-shifting operations triggered by the deletion of an interval; seeds are marked by a dotted bounding box. (a) Before deletion of  $i_x$ , (b) after deletion of  $i_x$ .

the left pointer  $l(K_j)$  from the previous seed interval  $i_y$  of  $K_j$  to the interval  $i_x$ . Since  $i_x$  is left of  $i_y$  it may not intersect all the intervals of  $K_j$ . This triggers a series of so-called *clique-shifting* operations.

We update  $K_j$  by excluding the intervals that do not intersect  $i_x$  and shifting them to the next clique  $K_{j+1}$ . The left endpoints of these intervals are to the right of the right endpoint of  $i_x$ . Hence, we can identify the first of these intervals, say  $i_z$ , by locating the right endpoint of  $i_x$  in  $T(I_\ell^k(h_u))$ , which takes  $O(\log n)$  time. We exclude these intervals from  $K_j$  by re-assigning the right pointer  $r(K_j)$  to the rightmost interval still intersecting  $i_x$ . The interval  $i_z$  will become the seed of the subsequent clique  $K_{j+1}$  and triggers another clique shift as  $i_x$  did before. See Figure 4(b) for an illustration. We perform these shift operations as long as necessary, but at most k times. Each clique shift re-assigns two pointers and performs one search in  $T(I_\ell^k(h_u))$ . Hence the entire clique shifting takes  $O(k \log n)$  time for each affected group and  $O(k^2 \log n)$  in total.

While doing the clique-shifting operations, we collect the new seed intervals as the MAX-IS for the subgroup  $I_{\ell}^k(h_u)$ . For all groups affected by the insertion of  $i_x$  we update the corresponding independent sets  $M_{h_u}^p$  for  $p \in [k+1]$ , whenever some clique-shifting operations were necessary. Then we select the largest independent set of all k+1 groups as  $M(h_j)$  and update its new cardinality in the counter  $c(h_j)$ . Finally, we update the independent sets  $I(E_H)$  and  $I(O_H)$  and their cardinalities and return  $M_{i+1} = \arg \max\{|I(E_H)|, |I(O_H)|\}$  as the solution for  $G_{i+1} = (S_{i+1}, E_{i+1})$ .

<u>DELETION</u>: Similar to the INSERTION operation, deleting  $i_x$  affects all but one of the groups defined on  $h_u$ . As before, we describe the procedure for one such group on  $h_u$ ; it is then repeated for the other groups. In that group,  $i_x$  appears in the interval set of exactly one subgroup, say  $I_{\ell}^k(h_u)$ ; the other subgroups remain unaffected. We use the tree  $T(I_{\ell}^k(h_u))$  to locate  $i_x$  and check whether it is a seed interval.

If it is not a seed interval, we can simply delete it in  $O(\log n)$  time from  $T(I_\ell^k(h_u))$  and no further updates are necessary. Otherwise, we need to replace  $i_x$  by a new seed interval, namely by its right neighbor  $i_y$ . If the clique of  $i_x$  is  $K_j$  for some  $j \in [r]$  then we set the left pointer  $l(K_j)$  to  $i_y$ . Since this seed interval is right of  $i_x$ , it may intersect some more intervals from the next clique  $K_{j+1}$ . We can find the rightmost neighbor of  $i_y$  by locating the right endpoint of  $i_y$  in  $T(I_\ell^k(h_u))$  and taking the interval  $i_w$  immediately left of it; we let the right pointer  $r(K_j)$  point to  $i_w$ . This means that we potentially need to assign in turn a new seed to  $K_{j+1}$ , namely the interval  $i_z$  that is the successor of  $i_w$  in the sorted list of intervals. Figure 5 illustrates the clique shifting triggered by the deletion of  $i_x$ .

We proceed with the clique-shifting operations as long as necessary, which is at most k times. As for the INSERTION, a single clique shift requires  $O(\log n)$  time and the whole chain of shifts for one group takes  $O(k \log n)$  time. The total update time for all k affected groups is thus  $O(k^2 \log n)$ . The newly selected seeds form the Max-IS for  $I_\ell^k(h_u)$  and we update accord-

ingly the independent sets and their cardinalities of all k affected groups. Finally, we update  $I(E_H)$  and  $I(O_H)$  and their cardinalities and return  $M_{i+1} = \arg \max\{|I(E_H)|, |I(O_H)|\}$  as the solution for  $G_{i+1} = (S_{i+1}, E_{i+1})$ .

▶ **Lemma 9.** The set  $M_i$  is an independent set of  $G_i = (S_i, E_i)$  for each  $i \in [N]$  and  $|M_i| \ge |OPT_i|/2(1 + \frac{1}{k})$ .

**Proof.** The fact that  $M_i$  is an independent set follows directly from the construction: The seeds forming the independent set of each subgroup are disjoint by definition, any two subgroups in one group are horizontally sufficiently separated and thus independent, and finally in  $M_i$  either all selected stabbing lines are even or all are odd, and thus vertically sufficiently separated and independent.

It remains to show the approximation ratio, which we do by induction. By Lemma 8 the claim is true for  $M_1$ . So let us assume the lemma holds for  $M_{i-1}$  and let  $s_x$  be the square inserted or deleted in step  $i \geq 2$ . Let  $g_{u,v}$  be the grid point intersecting  $s_x$  and let  $i_x$  be its corresponding unit interval.

For all unaffected stabbing lines  $h_j$  we know by induction that their computed independent sets  $M(h_i)$  are  $(1+\frac{1}{k})$ -approximate. We need to show that this remains true for  $M(h_u)$  as well, for which it is sufficient to prove that in all affected subgroups on  $h_u$  we maintain a MAX-IS when doing the clique-shifting operations. Assume for contradiction that for some subgroup  $I_{\ell}^{k}(h_{u})$  there exists an independent set that contains at least one interval more than the set of seeds selected by our update algorithm. An independent set of this cardinality will also be computed when running from scratch the greedy MAX-IS algorithm on the set  $I_{\ell}^{k}(h_{u})$ , which builds a left-to-right partition into maximal cliques. But in fact, our update algorithm constructs the same set of maximal cliques. Those cliques that are entirely left of  $i_x$  are unaffected by our updates and thus are maximal cliques by induction. If  $i_x$  becomes a new seed of the clique  $K_j$  or is a seed that is deleted from  $K_j$ , then the set of intervals in  $K_i$  must be updated. But since all the intervals are sorted and of unit length, the clique  $K_i$  and all subsequent cliques that would be found when running the greedy algorithm, are defined precisely by starting with the new seed  $i_z$  and ending with the rightmost of its neighbors—which we find by locating the right endpoint of  $i_z$  in  $T(I_{\ell}^k(h_u))$ . The next seed, as it would also be computed by the greedy algorithm, is the successor of  $i_z$  in the sorted sequence of intervals for which we repeat our update until all new maximal cliques are found. So the set of seeds is indeed a MAX-IS for  $I_{\ell}^{k}(h_{u})$ .

The remaining arguments for the claimed approximation ratio of  $M_{i+1}$  are exactly the same as in the proof of Lemma 8.

**Running Time:** At every step, we perform either an INSERTION or a DELETION operation. Recall from the description of these two operations that an update affects a single stabbing line, say  $h_u$ , for which we have defined k+1 groups. Of those groups, k are affected by the update, but only inside a single subgroup. Updating a subgroup can trigger up to k clique shifts, each taking  $O(\log n)$  time. In total this yields an update time of  $O(k^2 \log n)$ .

Lemma 9 and the above update time discussion yield the following theorem.

▶ **Theorem 10.** We can maintain a  $2(1+\frac{1}{k})$ -approximate maximum independent set in a dynamic unit square intersection graph, deterministically, in  $O(k^2 \log n)$  update time.

#### 3.3 2-Approximation Algorithm with $O(\omega \log n)$ Update Time

We design a 2-approximation algorithm for the MAX-IS problem on dynamic axis-aligned unit height, but arbitrary width rectangles. Let  $\mathcal{B}$  be the bounding box of the dynamic set of

**Figure 6** Example instance with four horizontal lines. Red rectangles represent the computed 2-approximate solution, which here is I(E(H)).

rectangles  $\widetilde{\mathcal{R}} = \bigcup_{i \in [N]} \mathcal{R}_i$ . We begin by dividing  $\mathcal{B}$  into horizontal strips of height 1 defined by the set  $H = \{h_1, \dots, h_\kappa\}$  of  $\kappa = O(n)$  horizontal lines. We assume, w.l.o.g., that every rectangle in  $\widetilde{\mathcal{R}}$  is stabbed by exactly one line in H. For a set of rectangles  $\mathcal{R}$ , we denote the subset stabbed by a line  $h_j$  as  $\mathcal{R}(h_j) \subseteq \mathcal{R}$ .

We first describe how to obtain an independent set  $M_1$  for the initial graph  $G_1 = (\mathcal{R}_1, E_1)$  such that  $|M_1| \geq |OPT_1|/2$  by using the following algorithm of Agarwal et al. [3]. For each horizontal line  $h_j \in H$ , we compute a maximum independent set for  $\mathcal{R}_1(h_j)$ . As observed for the case of unit squares before, the set  $\mathcal{R}_i(h_j)$  (for any  $i \in [N]$  and  $j \in [\kappa]$ ) behaves as an interval graph. For a set of k intervals, a Max-IS can be computed by a left-to-right greedy algorithm visiting the intervals in the order of their right endpoints in  $O(k \log k)$  time. So for each horizontal line  $h_j \in H$ , let  $M(h_j)$  be a Max-IS of  $\mathcal{R}_1(h_j)$ , and let  $c(h_j) = |M(h_j)|$ . Then we construct the independent set  $I(E_H) = \bigcup_{j=1}^{\left \lfloor \frac{\kappa}{2} \right \rfloor} (M(h_{2j}))$  for  $E_H$ , where  $|I(E_H)| = \sum_{j=1}^{\left \lfloor \frac{\kappa}{2} \right \rfloor} (c(h_{2j}))$ . Similarly, we construct the independent set  $I(O_H) = \bigcup_{j=1}^{\left \lfloor \frac{\kappa}{2} \right \rfloor} (M(h_{2j-1})$  for  $O_H$ , where  $|I(O_H)| = \sum_{j=1}^{\left \lfloor \frac{\kappa}{2} \right \rfloor} (c(h_{2j-1}))$ . We return  $M_1 = \arg \max\{|I(E_H)|, |I(O_H)|\}$  as the independent set for  $G_1 = (\mathcal{S}_1, E_1)$ . See Figure 6 for an illustration.

▶ **Lemma 11** (Theorem 2, [3]). The set  $M_1$  is an independent set of  $G_1 = (\mathcal{R}_1, E_1)$  with  $|M_1| \ge |OPT_1|/2$  and can be computed in  $O(n \log n)$  time.

The dynamic update problem in this section is of similar flavor as the  $2(1+\frac{1}{k})$ -approximation from the previous section. But since we are dealing with non-uniform (not necessarily proper) intervals on each stabbing line, it requires more involved pre-processing and data structures for maintaining a Max-IS on each stabbing line. Here, we point to the work of Gavruskin et al. [24] who gave a dynamic algorithm for maintaining a Max-IS on proper interval graphs. Their algorithm runs in amortized time  $O(\log^2 n)$  for insertion and deletion, and  $O(\log n)$  for element-wise decision queries. However, the complexity to report a Max-IS J is  $\Theta(|J|)$ . Whether the same result holds for general interval graphs, however, was posed as an open problem [24]. Our algorithm in fact solves the Max-IS problem on dynamic interval graphs, which is of independent interest. Moreover, it explicitly maintains a Max-IS at every step. In what follows, ee describe the following pre-processing step to initialize in  $O(n \log n)$  time the data structures that are required for the subsequent dynamic updates.

<u>Pre-Processing:</u> Consider a stabbing line  $h_j$  and the stabbed set of rectangles  $\mathcal{R}_i(h_j)$  for some  $i \in [N]$ . We denote the corresponding set of intervals as  $I(h_j)$ . First, we sort the intervals in  $I(h_j)$  from left to right by their right endpoints and build a balanced binary tree  $T_r(I(h_j))$ , for each  $h_j \in H$ , storing the intervals in  $I(h_j)$  in this order. We call  $T_r(I(h_j))$  the

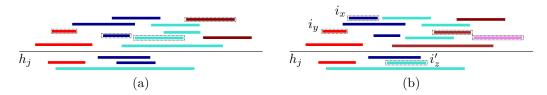
right tree of  $I(h_i)$ . Secondly, we build another balanced binary search tree  $T_l(I(h_i))$ , storing the intervals in  $I(h_i)$  in left-to-right order based on their left endpoints. This is called the left tree of  $I(h_i)$ . We augment the left tree such that each tree node additionally stores a pointer to the interval with leftmost right endpoint in its subtree. This pointer structure can easily be computed by a bottom-up pass through  $T_l(I(h_i))$ . Note that a leaf update in  $T_l(I(h_i))$  takes  $O(\log n)$  time as for standard binary search trees, but we can in the same  $O(\log n)$  time propagate the change that potentially affects the leftmost right endpoints of the tree nodes along the path to the root. For each  $I(h_i)$ , let  $\mathcal{K}(h_i) = \{K_1, \ldots, K_r\}$ (for some  $r \in [n]$ ) be the set of maximal cliques of  $I(h_j)$  obtained by the greedy MAX-IS algorithm in the left-to-right order, where each visited interval either becomes a new seed if it does not intersect the current seed, or otherwise it is assigned to the clique of the current seed. For each clique  $K_i$ , let  $l(K_i)$  point to the seed of  $K_i$ . Conversely, for a seed  $i_x$  let  $K(i_x)$ denote its clique  $K_{\ell}$  for some  $\ell \in [r]$ . We additionally store the set of (mutually disjoint) seed intervals sorted from left to right in a balanced binary tree  $T_s(I(h_i)$  (the so-called seed tree). With this clique partition we have the property that a clique is a contiguous set of intervals in the order stored in  $T_r(I(h_i))$ . Let  $\omega$  be the maximum number of cliques in the clique partitions of all sets  $I(h_i)$  for  $j \in [\kappa]$ 

When we move from  $G_i$  to  $G_{i+1}$  (for some  $1 \le i < N$ ), either we insert a new rectangle into  $\mathcal{R}_i$  or delete one rectangle from  $\mathcal{R}_i$ . Let  $r_x$  be the rectangle that is inserted or deleted, let  $i_x$  be its corresponding interval, and let  $h_j$  (for some  $j \in [\kappa]$ ) be the horizontal line that intersects  $r_x$ . In what follows, we describe how to maintain a 2-approximate MAX-IS with  $O(\omega \log n)$  update time. We distinguish INSERTION and DELETION.

INSERTION: We first determine whether  $i_x$  should be a new seed interval or not. Because the greedy algorithm for constructing the MAX-IS visits the intervals in left-to-right order based on the right endpoints, we need to reconstruct the state of the algorithm when it would visit  $i_x$ . We query the seed tree  $T_s(I(h_j))$  with both endpoints of  $i_x$  in  $O(\log \omega)$  time. If and only if both search paths end up between the same two leaves belonging to two consecutive seed intervals  $i_y$  and  $i_z$ , then  $i_x$  would have been chosen as the next seed interval after  $i_y$  and before  $i_z$  in the greedy algorithm. This implies that  $i_y$  and  $i_x$  are independent, but  $i_x$  and  $i_z$  may or may not intersect each other.

If the two search paths in the seed tree are different, then  $i_x$  does not become a new seed, and we simply insert it into  $T_r(I(h_i))$  and  $T_l(I(h_i))$  in  $O(\log n)$  time. Else we also insert  $i_x$  into  $T_r(I(h_i))$  and  $T_l(I(h_i))$ , but we also have to perform a sequence of clique update operations, which are more involved for intervals of arbitrary length compared to the clique shifting in Section 3.2. Figure 7 shows an example. Let  $K(i_y) = K_\ell$  be the clique of seed  $i_y$ . The new interval  $i_x$  will be the seed of the next clique  $K_{\ell+1}$ . We reassign the pointer  $l(K_{\ell+1})$  to the new seed  $i_x$ . Now we need to identify the next seed right of  $i_x$  that would have been found by the greedy algorithm. We use the left tree  $T_l(I(h_j))$  to search in  $O(\log n)$  time for the interval  $i'_{z}$  with leftmost right endpoint, whose left endpoint is right of the right endpoint p of  $i_x$ . More precisely, we search for p in  $T_l(I(h_i))$  and whdenever the search path branches into the left subtree, we compare whether the leftmost right endpoint stored in the root of the right subtree is left of the right endpoint of the current candidate interval. Once a leaf is reached, the leftmost found candidate interval is the desired interval  $i_x'$ . This interval  $i_x'$  is precisely the first interval after  $i_x$  in the order considered by the greedy algorithm that is independent of  $i_x$  and thus must form the next seed. Then we repeat the seed insertion process for  $i'_z$  and its clique  $K_{\ell+2}$  until eventually the rightmost interval in  $T_r(I(h_i))$  is reached.

For each clique update, we perform one search in  $T_l(I(h_j))$  in  $O(\log n)$  time and update



**Figure 7** Illustration of the clique and seed updates triggered by the insertion of an interval; seeds are marked by a dotted bounding box. (a) Before insertion of  $i_x$ , (b) after insertion of  $i_x$ .

one pointer. There are at most  $\omega$  clique updates, so the update time is  $O(\omega \log n)$ . Finally, we need to delete  $O(\omega)$  old seeds from and insert  $O(\omega)$  new seeds into the seed tree  $T_s(I(h_j))$ , which takes  $O(\log \omega)$  time for each insertion and deletion. We now re-evaluate the new Max-IS  $M(h_j)$  and its cardinality  $c(h_j)$ , which possibly affects  $I(E_H)$  or  $I(O_H)$ . We obtain the new independent set  $M_{i+1} = \arg \max\{|I(E_H)|, |I(O_H)|\}$  for  $G_{i+1} = (\mathcal{R}_{i+1}, E_{i+1})$ .

<u>DELETION:</u> If the interval  $i_x$  to be deleted is not a seed interval, it is sufficient to delete it from the left tree  $T_l(I(h_j))$  and the right tree  $T_r(I(h_j))$  in  $O(\log n)$  time. Otherwise, if  $i_x$  is a seed interval, let  $i_y$  be the seed interval preceding  $i_x$  in the seed tree  $T_s(I(h_j))$ . Let further  $K(i_x) = K_\ell$  be the clique of  $i_x$ . We first delete  $i_x$  from  $T_l(I(h_j))$ ,  $T_r(I(h_j))$ , and  $T_s(I(h_j))$ . Then we need to find a new seed for  $K_\ell$ , which should be, according to the greedy MAX-IS algorithm, the interval  $i_z$  whose right endpoint is leftmost among all intervals that are completely to the right of  $i_y$ . We find this interval  $i_z$  again by a search in the left tree  $T_l(I(h_j))$  with the right endpoint of  $i_y$  as the query point. We make  $i_z$  the seed of  $K_\ell$  and use the right endpoint of  $i_z$  as the query point for finding the next seed interval for  $K_{\ell+1}$  in  $T_l(I(h_j))$ . We repeat this process until we have reached the last interval of  $I(h_j)$ .

As for the INSERTION step, each clique update requires  $O(\log n)$  time due to the query for the new seed in  $T_l(I(h_j))$ . There are  $O(\omega)$  clique updates. Further, we need to update the seed tree  $T_s(I(h_j))$  by performing  $O(\omega)$  insertions and deletions of seeds, each in  $O(\log \omega)$  time. Once all updates to the seeds and the data structures for  $I(h_j)$  are done, we re-evaluate the new Max-IS  $M(h_j)$  and its cardinality  $c(h_j)$ , which possibly affects  $I(E_H)$  or  $I(O_H)$ . This yields the new independent set  $M_{i+1} = \arg \max\{|I(E_H)|, |I(O_H)|\}$  for  $G_{i+1} = (\mathcal{R}_{i+1}, E_{i+1})$ .

▶ Lemma 12. The set  $M_i$  is an independent set of  $G_i = (\mathcal{R}_i, E_i)$  for each  $i \in [N]$  and  $|M_i| \geq |OPT_i|/2$ .

**Proof.** We prove the lemma by induction. From Lemma 11 we know that  $M_1$  satisfies the claim, and in particular each set M(h) for  $h \in H$  is a Max-IS of the interval set I(h). So let us consider the set  $M_i$  for  $i \geq 2$  and assume that  $M_{i-1}$  satisfies the claim by the induction hypothesis. Let  $r_x$  and  $i_x$  be the updated rectangle and its interval, and assume that it belongs to the stabbing line  $h_j$ . Then we know that for each  $h_k \in H$  with  $k \neq j$  the set  $M(h_k)$  is not affected by the update to  $r_x$  and thus is a Max-IS by the induction hypothesis. It remains to show that the update operations described above restore a Max-IS  $M(h_j)$  for the set  $I(h_j)$ . But in fact the updates are designed in such a way that the resulting set of seeds is identical to the set of seeds that would be found by the greedy Max-IS algorithm for  $I(h_j)$ . Therefore  $M(h_j)$  is a Max-IS for  $I(h_j)$  and by the pigeonhole principle  $|M_i| \geq |OPT_i|/2$ .

Running Time: Each update of a rectangle  $r_x$  (and its interval  $i_x$ ) triggers either an INSERTION or a DELETION operation on the unique stabbing line of  $r_x$ . As we have argued in the description of these two update operations, the insertion or deletion of  $i_x$  requires one

 $O(\log n)$ -time update in each of the three tree data structures. If  $i_x$  is a seed, the update further triggers at most  $\omega$  clique updates, each of which requires  $O(\log n)$  time. Hence the update time is bounded by  $O(\omega \log n)$ .

Lemma 12 and the above discussion about the update time yield the following theorem.

▶ Theorem 13. We can maintain a 2-approximate maximum independent set in a dynamic unit height arbitrary width rectangle intersection graph, deterministically, in  $O(\omega \log n)$  time, where  $\omega$  is the largest number of maximal cliques stabled by an axis-parallel line.

#### 4 Experiments

We implemented all our Max-IS approximation algorithms presented in Sections 2 and 3 in order to empirically evaluate their trade-offs in terms of solution quality, i.e., the cardinality of the computed independent sets, and update time measured on a set of suitable synthetic and real-world map-labeling benchmark instances with unit squares. The goal is to identify those algorithms that best balance the two performance criteria. Moreover, for smaller benchmark instances with up to 2000 squares, we compute exact Max-IS solutions using a MaxSAT model by Klute et al. [32] that we solve with the MaxSAT-solver MaxHS 3.0 (see www.maxhs.org). The exact solutions allow us to evaluate the empirical optimality gaps of the different approximation algorithms and compare the performance to their worst-case approximation guarantees. Finally, we investigate the speed-ups gained by using our dynamic update algorithms compared to recomputing new solutions from scratch with their respective static algorithm after each update.

#### 4.1 Experimental Setup

**Implemented Algorithms.** We have implemented the following five algorithms in C++.

- MIS-ORS: The dynamic MIS algorithm based on orthogonal range searching (Section 2); this algorithm provides a 4-approximation. In the implementation we used the dynamic orthogonal range searching data structure implemented in CGAL (version 4.11.2), which is based on a dynamic Delaunay triangulation [36, Chapter 10.6]. We note that this implementation does not provide the sub-logarithmic worst-case update time of Theorem 3.
- MIS-graph: A graph-based dynamic MIS algorithm, explicitly maintaining the square intersection graph and a MIS [5, Sec. 3].
- grid: The grid-based 4-approximation algorithm (Section 3.1).
- **grid-**k: The group-shifting based  $2(1+\frac{1}{k})$ -approximation algorithm (Section 3.2). In the experiments we use k=2 (3-approximation) and k=4 (2.5-approximation).
- line: The stabbing-line based 2-approximation algorithm (Section 3.3).

Since the algorithms *grid*, *grid-k*, and *line* are based on partitioning the set of squares and considering only sufficiently segregated subsets, they produce a lot of empty space in practice. For instance, they ignore the squares stabbed by either all the even or all the odd stabbing lines completely in order to create isolated subinstances. In practice, it is therefore interesting to augment the computed approximate Max-IS by greedily adding independent, but originally discarded squares. We have also implemented the greedy variants of these algorithms, which are denoted as *g-grid*, *g-grid-k*, and *g-line*.

**System Specifications:** The experiments were run on a server equipped with two Intel Xeon E5-2640 v4 processors (2.4 GHz 10-core) and 160GB RAM. The machine ran the 64-bit version of Ubuntu Bionic (18.04.2 LTS). The code was compiled with g++7.4.0.

	post-CH	peaks-AT	hotels-CH	hotels-AT	peaks-CH	hamlets-CH
features $(n)$	646	652	1,788	2,209	4,320	4,326
overlaps $(m)$	5,376	5,418	28,124	68,985	107,372	159,270
density $(m/n)$	8.32	8.31	15.73	31.23	24.85	36.92

**Table 1** Specification of the six OSM instances.

**Benchmark Data.** We created three types of benchmark instances. The synthetic data sets consist of n unit squares of size  $30 \times 30$  placed inside a bounding rectangle  $\mathcal{B}$  of size  $1080 \times 720$ , which also yields instances of different densities. The real-world data use squares of the same size, but geographic feature distributions. For the dynamic updates we consider three models: *insertion-only*, *deletion-only*, and *mixed*, where the latter selects insertion or deletion uniformly at random.

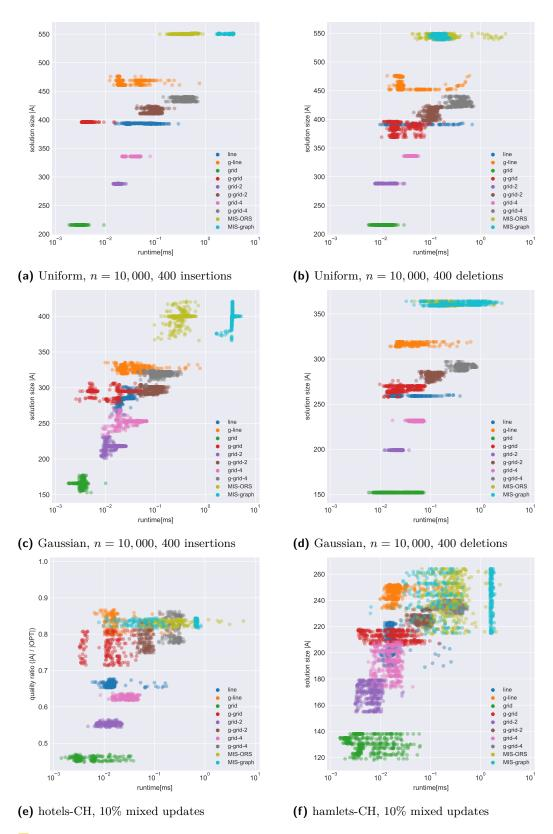
- **Uniform**: In the uniform model, we generate n squares in  $\mathcal{B}$  uniformly at random. The average degree of each vertex is uniform.
- Gaussian: In the Gaussian model, we generate n squares randomly in  $\mathcal{B}$  according to an overlay of three Gaussian distributions, where 70% of the squares are from the first distribution, 20% from the second one, and 10% from the third one. The means are sampled uniformly at random in  $\mathcal{B}$  and the standard deviation is 100 in both dimensions. Here the vertex degrees vary from low degree outside the cluster centers to very high degree inside.
- **Real-world**: We created six real-world data sets by extracting point features from OpenStreetMap (OSM), see Table 1 for their properties.

#### 4.2 Results

For our first set of experiments we compare the five implemented algorithms, including their greedy variants, in terms of update time and size of the computed independent sets. Figure 8 shows scatter plots of runtime vs. solution size on all three benchmark types. Notice that in these scatter plots algorithms with dots in the top-left corner perform well in both measures.

We first consider the results for the uniform instances with 10,000 squares in Figures 8a and 8b. Each algorithm performed 400 updates and each update is shown as one point in the respective color. In order to understand the updates more closely, Figure 8a shows only insertions and Figure 8b only deletions. Both plots show that the two MIS algorithms compute the best solutions with almost the same size and well ahead of the rest. While MIS-ORS is clearly faster than MIS-graph on insertions, they are comparably fast for deletions, with some slower outliers of MIS-ORS. The approximation algorithms grid, grid-2, grid-4, and line (without the greedy optimizations) show their predicted relative behavior: The better the solution quality, the worse the update times. Algorithms line and q-line show a wide range of update times, spanning almost two orders of magnitude. Adding the greedy optimization drastically improves the solution quality in all cases, but typically at the cost of higher runtimes. For g-grid-k the algorithms get slower by an order of magnitude and increase the solution size by 30–50%. For g-grid, the additional runtime is not as significant (but deletions are slower than insertions), and the solution size almost doubles. Finally, g-line is nearly as fast as line, and reaches the best quality among the approximation algorithms with about 80% of the MIS solutions, but faster by one or two orders of magnitude.

For the results of the Gaussian instances with 10,000 squares and 400 updates plotted in Figures 8c (insertions) and 8d (deletions) we observe the same ranking between the different



**Figure 8** Time-quality scatter plots for synthetic benchmark instances (a)–(d) and for two OSM instances (e)–(f). The x-axis (log-scale) shows runtime. The y-axis shows the solution size, except for subfigure (e), which shows the quality ratio compared to an optimal Max-IS solution.

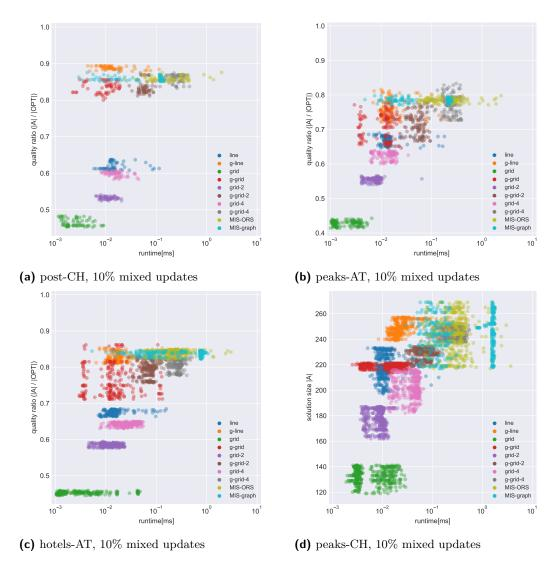


Figure 9 Time-quality scatter plots for the remaining four OSM instances. The x-axis (log-scale) shows runtime. The y-axis shows the quality ratio compared to an optimal MAX-IS solution, except for subfigure (d), which shows the solution size.

algorithms. However, due to the non-uniform distribution of squares, the solution sizes are more varying, especially for the insertions. For the deletions it is interesting to see that grid and MIS-graph have more strongly varying runtimes, which is in contrast to the deletions in the uniform instance, possibly due to the dependence on the vertex degree. The best solutions are computed by MIS-ORS and MIS-graph, which show similar deletion times, but the insertion times of MIS-ORS are one order of magnitude faster than MIS-graph. Algorithm g-line again reaches more than 80% of the quality of the MIS algorithms, with a speed-up between one and two orders of magnitude.

Finally, let us look at the results of two real-world instances in detail (see Figure 9 for the other four). Figure 8e is based on a data set of 1,788 hotels and hostels in Switzerland with mixed updates of 10% of the squares. These instances were small enough so that we could compute each Max-IS exactly with MaxHS and compare the solutions of the approximation

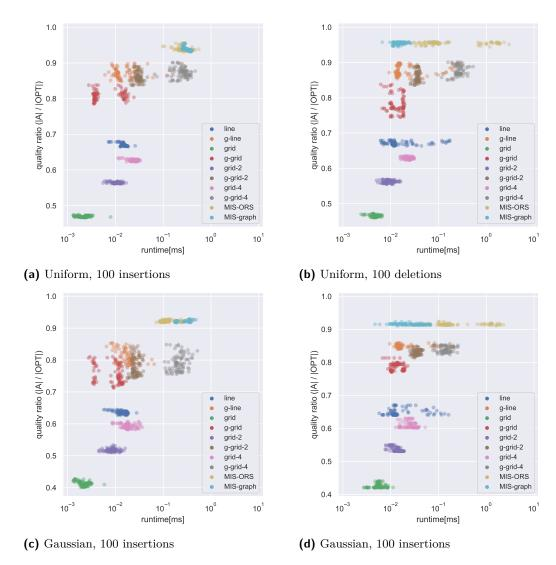
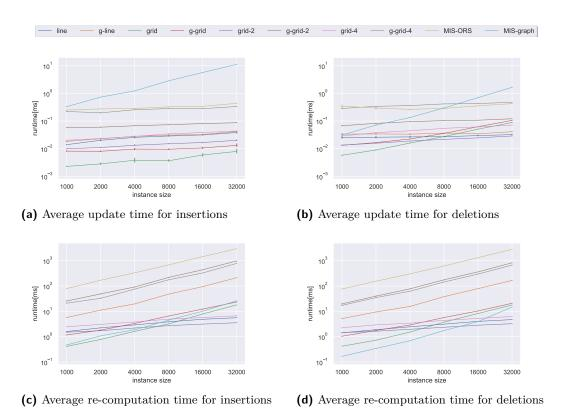


Figure 10 Time-quality scatter plots for uniform and Gaussian instances with n = 1000 squares. The x-axis (log-scale) shows runtime. The y-axis shows the quality ratio compared to an optimal Max-IS solution.

algorithms with the optimum on the y-axis. Generally speaking, the results of the different algorithms are much more overlapping in terms of quality than for the synthetic instances. The plot shows that the MIS algorithms reach consistently between 80% and 85% of the optimum, but are sometimes outperformed by g-grid-4 and g-line. Regarding the runtime, MIS-ORS has more homogeneous update times ranging between the extrema of MIS-graph, which suffers from the rather slow insertions. The original approximations are well above their respective worst-case ratios, but stay between 45% and 65% of the optimum. The greedy extensions push this towards larger solutions, at the cost of higher runtimes. However, g-line seems to provide a very good balance between quality and speed. We point out that because the updates comprise insertions and deletions, the marks for algorithms that are sensitive to the update type, such as g-grid and MIS-graph form two separate runtime clusters.

The second instance from Figure 8f reflects the same findings from the hotel-CH data. It

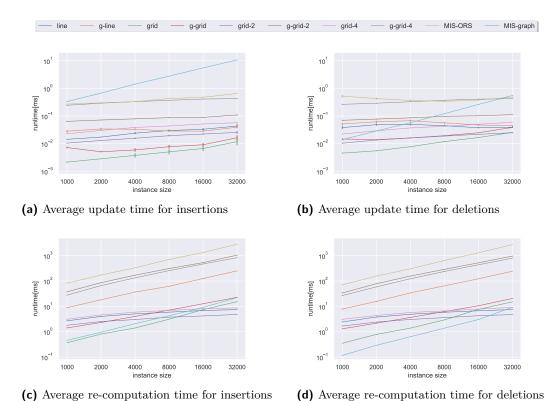


**Figure 11** Log-log runtime plots for dynamic updates (a)–(b) and re-computation (c)–(d) on Gaussian instances, averaged over 100n updates. Error bars indicate the standard deviation.

consists of 4,326 hamlets in Switzerland and is denser by a factor of about 2.3. There is quite some overlap of the different algorithms in terms of the solution size, yet the algorithms form the same general ranking pattern as in the previous results. Interestingly, while the MIS algorithms contribute some of the best solutions, they also show a variance of  $\pm 40$  squares. In contrast, g-line, the best of the approximation algorithms, is competing well and is more stable in terms of solution size and again about an order of magnitude faster than the MIS algorithms. The update-type dependent behavior of MIS-graph with its significantly slower insertions is observed once more, making MIS-ORS the better choice for a mixed update

Figure 10 shows the optimality ratio of the algorithms for small uniform and Gaussian instances with n = 1,000 squares. They confirm our earlier observations, but also show that for these small instances, MIS-graph is generally faster than MIS-ORS. This is because the graph size and vertex degrees do not yet influence the running time of MIS-graph strongly. Yet, as the next experiment shows, this changes drastically, as the instance size grows.

In our second experiment, we explore in more detail the scalability of the algorithms for larger instances, both relative to each other and in comparison to the re-computation times of their corresponding static algorithms. We generated one random uniform instance with 1000n squares for each  $n \in \{1, 2, 4, 8, 16, 32\}$  and measured the average update times over 100n insertions or deletions. The results for the Gaussian model are plotted in Figure 11. For the same analysis in the uniform model see Figure 12. Considering the update times for insertions, we confirm the observations from the scatter plots in terms of the performance ranking. Most algorithms grow only very slowly in terms of their running time, with the



**Figure 12** Log-log runtime plots for dynamic updates (a)–(b) and re-computation (c)–(d) on uniform instances, averaged over 100n updates. Error bars indicate the standard deviation.

notable exception of MIS-graph, but that was to be expected. For deletions, MIS-graph is faster than for insertions, but again shows the steepest increase in runtime. Deletions also affect the runtime of grid and g-grid quite noticeably, yet one order of magnitude below MIS-graph.

In the comparison with their non-dynamic versions, i.e., re-computing solutions after each update, we see that the dynamic algorithms indeed show a significant speed-up in practice, already for small instance sizes of n=1,000, and even more so as n grows. For some algorithms, including MIS-ORS and g-line, this can be as high as 3–4 orders of magnitude for n=32,000. It clearly confirms that the investigation of algorithms for dynamic MIS and MAX-IS problems for rectangles is well justified also from a practical point of view.

#### 4.3 Discussion

Our experimental evaluation provides several interesting insights into the practical performance of the different algorithms. First of all, both MIS-based algorithms generally showed the best solution quality in the field, reaching 85% of the exact Max-IS size, where we could compare against optimal solutions. This is in strong contrast to the factor-4 worst-case guarantee of only 25%. The graph-based algorithm was quite sensitive to the type of update, with faster deletions and slower insertions. Recall that our algorithm MIS-ORS avoids this issue by not storing the intersection graph explicitly, but rather we restrict ourselves to storing the relevant geometric information in a dynamic data structure and derive edges on demand. Yet, MIS-ORS too, can sometimes show slower deletions, due to the necessary complex range search in some cases. Recall that in our implementation we used a dynamic range

#### 24 Independent Set on Dynamic Rectangles: Algorithms and Experiments

searching data structure from CGAL, which does not provide the sub-logarithmic worst-case update time of Chan et al. [15] used in Theorem 3. Exploring how MIS-ORS can benefit from such a state-of-the-art dynamic data structure in practice remains to be investigated in future work. Notwithstanding, it remains to state that even with the suboptimal data structure, MIS-ORS was able to compute its solutions for up to 32,000 squares in less than 10ms and often even in less than 1ms. So if solution quality is the priority, then the MIS-ORS algorithm is the method of choice. It provides the best solutions (together with MIS-graph), but is significantly more scalable.

An expected observation is that while consistently exceeding their theoretical guarantees, the approximation algorithms do not perform too well in practice due to their pigeonhole choice of too strictly separated subinstances. However, a simple greedy augmentation of the approximate solutions can boost the solution size significantly, and for some algorithms even to almost that of the MIS algorithms. Of course, at the same time this increases the runtime of the algorithms. We want to point out g-line, the greedy-augmented version of the 2-approximation algorithm line, as it computes very good solutions, even comparable or better than MIS-ORS for the real-world instances, and at 80% of the MIS solutions for the synthetic instances. At the same time, g-line is still significantly faster than MIS-ORS and MIS-graph and thus turns out to be a well-balanced compromise between time and quality. It would be our recommended method if MIS-ORS is too slow for an application.

#### 5 Conclusion

We investigated the MIS and Max-IS problems on dynamic sets of uniform rectangles and uniform-height rectangles from an algorithm engineering perspective, providing both theoretical results for maintaining a MIS or an approximate Max-IS and reporting insights from an experimental study. Open problems for future work include (i) finding Max-IS sublinear-update-time approximation algorithms for dynamic unit squares with approximation ratio better than 2, (ii) studying similar questions for dynamic disk graphs, and (iii) implementing improvements such as a sub-logarithmic dynamic range searching data structure to speed-up our algorithm MIS-ORS. Moreover, it would be interesting to design dynamic approximation schemes for Max-IS that implicitly maintains stability in a solution.

#### References

- Amir Abboud, Raghavendra Addanki, Fabrizio Grandoni, Debmalya Panigrahi, and Barna Saha. Dynamic set cover: improved algorithms and lower bounds. In *Symposium on Theory of Computing (STOC'19)*, pages 114–125. ACM, 2019. doi:10.1145/3313276.3316376.
- 2 Anna Adamaszek and Andreas Wiese. Approximation schemes for maximum weight independent set of rectangles. In *Foundations of Computer Science (FOCS'13)*, pages 400–409. IEEE, 2013. doi:10.1109/FOCS.2013.50.
- 3 Pankaj K Agarwal, Marc Van Kreveld, and Subhash Suri. Label placement by maximum independent set in rectangles. *Computational Geometry*, 11(3-4):209–218, 1998.
- 4 Noga Alon, László Babai, and Alon Itai. A fast and simple randomized parallel algorithm for the maximal independent set problem. *Journal of Algorithms*, 7(4):567–583, 1986.
- 5 Sepehr Assadi, Krzysztof Onak, Baruch Schieber, and Shay Solomon. Fully dynamic maximal independent set with sublinear update time. In *Symposium on Theory of Computing (STOC'18)*, pages 815–826, 2018. doi:10.1145/3188745.3188922.
- 6 Sepehr Assadi, Krzysztof Onak, Baruch Schieber, and Shay Solomon. Fully dynamic maximal independent set with sublinear in n update time. In Symposium on Discrete Algorithms (SODA'19), pages 1919–1936. SIAM, 2019. doi:10.1137/1.9781611975482.116.

- 7 Egon Balas and Chang Sung Yu. Finding a maximum clique in an arbitrary graph. SIAM Journal on Computing, 15(4):1054–1068, 1986. doi:10.1137/0215075.
- 8 Ken Been, Martin Nöllenburg, Sheung-Hung Poon, and Alexander Wolff. Optimizing active ranges for consistent dynamic map labeling. *Comput. Geom. Theory Appl.*, 43(3):312–328, 2010. doi:10.1016/j.comgeo.2009.03.006.
- 9 Soheil Behnezhad, Mahsa Derakhshan, MohammadTaghi Hajiaghayi, Cliff Stein, and Madhu Sudan. Fully dynamic maximal independent set with polylogarithmic update time. In Foundations of Computer Science (FOCS'19), pages 382–405. IEEE, 2019. doi:10.1109/FOCS. 2019.00032.
- Aaron Bernstein, Sebastian Forster, and Monika Henzinger. A deamortization approach for dynamic spanner and dynamic maximal matching. In Symposium on Discrete Algorithms (SODA'19), pages 1899–1918. SIAM, 2019. doi:10.1137/1.9781611975482.115.
- 11 Sayan Bhattacharya, Deeparnab Chakrabarty, and Monika Henzinger. Deterministic fully dynamic approximate vertex cover and fractional matching in o(1) amortized update time. In Integer Programming and Combinatorial Optimization (IPCO'17), volume 10328 of LNCS, pages 86–98. Springer, 2017. doi:10.1007/978-3-319-59250-3\_8.
- 12 Sayan Bhattacharya, Deeparnab Chakrabarty, Monika Henzinger, and Danupon Nanongkai. Dynamic algorithms for graph coloring. In *Symposium on Discrete Algorithms (SODA'18)*, pages 1–20. SIAM, 2018. doi:10.1137/1.9781611975031.1.
- Parinya Chalermsook and Julia Chuzhoy. Maximum independent set of rectangles. In Symposium on Discrete Algorithms (SODA'09), pages 892–901. SIAM, 2009.
- 14 Timothy M Chan and Sariel Har-Peled. Approximation algorithms for maximum independent set of pseudo-disks. *Discrete & Computational Geometry*, 48(2):373–392, 2012.
- Timothy M. Chan and Konstantinos Tsakalidis. Dynamic orthogonal range searching on the RAM, revisited. In Boris Aronov and Matthew J. Katz, editors, Computational Geometry (SoCG'17), volume 77 of LIPIcs, pages 28:1–28:13. Schloss Dagstuhl Leibniz-Zentrum für Informatik, 2017. doi:10.4230/LIPIcs.SoCG.2017.28.
- Shiri Chechik and Tianyi Zhang. Fully dynamic maximal independent set in expected poly-log update time. In *Foundations of Computer Science (FOCS'19)*, pages 370–381. IEEE, 2019. doi:10.1109/FOCS.2019.00031.
- Julia Chuzhoy and Alina Ene. On approximating maximum independent set of rectangles. In Foundations of Computer Science (FOCS'16), pages 820–829. IEEE, 2016. doi:10.1109/FOCS.2016.92.
- Graham Cormode, Jacques Dark, and Christian Konrad. Independent sets in vertex-arrival streams. In *International Colloquium on Automata, Languages, and Programming (ICALP'19)*, volume 132 of *LIPIcs*, pages 45:1–45:14. Schloss Dagstuhl Leibniz-Zentrum fuer Informatik, 2019. doi:10.4230/LIPIcs.ICALP.2019.45.
- 19 David Eppstein, Zvi Galil, and Giuseppe F. Italiano. Dynamic graph algorithms. In Mikhail J. Atallah, editor, Algorithms and Theory of Computation Handbook, chapter 8. CRC Press, 1999.
- 20 Thomas Erlebach, Klaus Jansen, and Eike Seidel. Polynomial-time approximation schemes for geometric intersection graphs. SIAM Journal on Computing, 34(6):1302–1323, 2005.
- 21 Michael Formann and Frank Wagner. A packing problem with applications to lettering of maps. In *Symposium on Computational Geometry (SoCG'91)*, pages 281–288. ACM, 1991. doi:10.1145/109648.109680.
- Takeshi Fukuda, Yasuhiko Morimoto, Shinichi Morishita, and Takeshi Tokuyama. Data mining with optimized two-dimensional association rules. *ACM Trans. Database Syst.*, 26(2):179–213, 2001. doi:10.1145/383891.383893.
- Buddhima Gamlath, Michael Kapralov, Andreas Maggiori, Ola Svensson, and David Wajc. Online matching with general arrivals. In *Foundations of Computer Science (FOCS'19)*, pages 26–37, 2019. doi:10.1109/FOCS.2019.00011.

- Alexander Gavruskin, Bakhadyr Khoussainov, Mikhail Kokho, and Jiamou Liu. Dynamic algorithms for monotonic interval scheduling problem. Theoretical Computer Science, 562:227-242, 2015.
- 25 Andreas Gemsa, Martin Nöllenburg, and Ignaz Rutter. Consistent labeling of rotating maps. J. Computational Geometry, 7(1):308-331, 2016. URL: http://jocg.org/v7n1p15.
- U. I. Gupta, D. T. Lee, and Joseph Y.-T. Leung. Efficient algorithms for interval graphs and circular-arc graphs. Networks, 12(4):459-467, 1982. doi:10.1002/net.3230120410.
- Johan Håstad. Clique is hard to approximate within  $n^{1-\epsilon}$ . Acta Mathematica, 182(1):105–142, 27 1999. doi:10.1007/BF02392825.
- 28 Dorit S. Hochbaum and Wolfgang Maass. Approximation schemes for covering and packing problems in image processing and vlsi. J. ACM, 32(1):130-136, 1985. doi:10.1145/2455. 214106.
- John E Hopcroft and Richard M Karp. An  $n^{5/2}$  algorithm for maximum matchings in bipartite 29 graphs. SIAM Journal on Computing, 2(4):225-231, 1973. doi:10.1137/0202019.
- 30 Richard M. Karp. Reducibility among combinatorial problems. In R. E. Miller, J. W. Thatcher, and J. D. Bohlinger, editors, Complexity of Computer Computations, pages 85–103, 1972. doi:10.1007/978-1-4684-2001-2\_9.
- Sanjeev Khanna, S. Muthukrishnan, and Mike Paterson. On approximating rectangle tiling and packing. In Symposium on Discrete Algorithms (SODA'98), pages 384-393. SIAM, 1998.
- 32 Fabian Klute, Guangping Li, Raphael Löffler, Martin Nöllenburg, and Manuela Schmidt. Exploring semi-automatic map labeling. In Advances in Geographic Information Systems (SIGSPATIAL'19), pages 13-22. ACM, 2019. doi:10.1145/3347146.3359359.
- Nathan Linial. Distributive graph algorithms global solutions from local data. In Foundations of Computer Science (SFCS'87), pages 331-335. IEEE, 1987. doi:10.1109/SFCS.1987.20.
- Michael Luby. A simple parallel algorithm for the maximal independent set problem. SIAM Journal on Computing, 15(4):1036-1053, 1986. doi:10.1137/0215074.
- **35** Kurt Mehlhorn and Stefan Näher. Dynamic fractional cascading. Algorithmica, 5(1-4):215-241, 1990. doi:10.1007/BF01840386.
- Kurt Mehlhorn and Stefan Näher. The LEDA Platform of Combinatorial and Geometric Computing. Cambridge University Press, 1999.
- 37 Huy N Nguyen and Krzysztof Onak. Constant-time approximation algorithms via local improvements. In Foundations of Computer Science (FOCS'08), pages 327–336. IEEE, 2008. doi:10.1109/FOCS.2008.81.
- Panos M Pardalos and Jue Xue. The maximum clique problem. Journal of Global Optimization, 38 4(3):301-328, 1994. doi:10.1007/BF01098364.
- René van Bevern, Matthias Mnich, Rolf Niedermeier, and Mathias Weller. Interval scheduling and colorful independent sets. Journal of Scheduling, 18(5):449-469, 2015. doi:10.1007/ s10951-014-0398-5.
- Frank Wagner and Alexander Wolff. A practical map labeling algorithm. Comput. Geom. 40 Theory Appl., 7:387-404, 1997. doi:10.1016/S0925-7721(96)00007-7.