Token Swapping on Trees*

Ahmad Biniaz¹, Kshitij Jain², Anna Lubiw¹, Zuzana Masárová³, Tillmann Miltzow⁴, Debajyoti Mondal⁵, Anurag Murty Naredla¹, Josef Tkadlec³, and Alexi Turcotte⁶

¹University of Waterloo, Waterloo, Canada
ahmad.biniaz@gmail.com, alubiw@uwaterloo.ca

²Borealis AI, Waterloo, Canada
kshitij.jain.1@uwaterloo.ca

³IST Austria, Klosterneuburg, Austria
zuzana.masarova@ist.ac.at,jtkadlec@ist.ac.at

⁴Utrecht University, Utrecht, Netherlands
t.miltzow@googlemail.com

⁵University of Saskatchewan, Saskatoon, Canada
dmondal@cs.usask.ca

⁶Northeastern University, Boston, USA
alexi@ccs.neu.edu

Abstract

The input to the token swapping problem is a graph with vertices v_1, v_2, \ldots, v_n , and n tokens with labels $1, 2, \ldots, n$, one on each vertex. The goal is to get token i to vertex v_i for all $i = 1, \ldots, n$ using a minimum number of swaps, where a swap exchanges the tokens on the endpoints of an edge.

Token swapping on a tree, also known as "sorting with a transposition tree," is not known to be in P nor NP-complete. We present some partial results:

- 1. An optimum swap sequence may need to perform a swap on a leaf vertex that has the correct token (a "happy leaf"), disproving a conjecture of Vaughan.
- 2. Any algorithm that fixes happy leaves—as all known approximation algorithms for the problem do—has approximation factor at least 4/3. Furthermore, the two best-known 2-approximation algorithms have approximation factor exactly 2.
- 3. A generalized problem—weighted coloured token swapping—is NP-complete on trees, but solvable in polynomial time on paths and stars. In this version, tokens and vertices have colours, and colours have weights. The goal is to get every token to a vertex of the same colour, and the cost of a swap is the sum of the weights of the two tokens involved.

^{*}This work was partially supported by NSERC.

${\bf Contents}$

2.1 Reconfiguration 5 2.2 Permutation groups and Cayley graphs 6 2.3 Token swapping on graphs 6 2.4 Token swapping on trees 6 2.5 Token swapping on paths 8 2.6 Token swapping on stars 9 2.7 Transposition trees and interconnection networks 9 2.8 Happy leaves 10 2.9 Coloured token swapping 10 2.10 More general token and pebble games 10 3 Counterexample to the Happy Leaf Conjecture 12 4 Lower Bounds on Approximation 13 5 Weighted Coloured Token Swapping is NP-complete 17 6 Weighted Coloured Token Swapping on paths 21 6.2 Weighted coloured token swapping on stars 21 6.2.1 Weighted token swapping on a star 21 6.2.2 Coloured token swapping on a star 24 6.2.3 Weighted coloured token swapping on a star 24 6.2.3 Weighted coloured token swapping on a star 27 7 Token Swapping on Brooms 29 7.1 Algorithm for token swapping on a broom 30 7.2 Algorithm analysis 30 7.3 Correctness 33	1	Introduction	3
2 Background 5 2.1 Reconfiguration 5 2.2 Permutation groups and Cayley graphs 6 2.3 Token swapping on graphs 6 2.4 Token swapping on trees 6 2.5 Token swapping on paths 8 2.6 Token swapping on stars 9 2.7 Transposition trees and interconnection networks 9 2.8 Happy leaves 10 2.9 Coloured token swapping 10 2.10 More general token and pebble games 10 3 Counterexample to the Happy Leaf Conjecture 12 4 Lower Bounds on Approximation 13 5 Weighted Coloured Token Swapping is NP-complete 17 6 Weighted Coloured Token Swapping on paths 21 6.2 Weighted coloured token swapping on paths 21 6.2.1 Weighted token swapping on a star 21 6.2.2 Coloured token swapping on a star 21 6.2.3 Weighted coloured token swapping on a star 24 6.2.3 Weighted coloured token swapping on a star 27 7 Token Swapping on Brooms 29 7.1 Algorithm for token swapping on a broom 30 7.2 Agorithm analysis 30 7.3 Correctn			
2.1 Reconfiguration 5 2.2 Permutation groups and Cayley graphs 6 2.3 Token swapping on graphs 6 2.4 Token swapping on trees 6 2.5 Token swapping on paths 8 2.6 Token swapping on stars 9 2.7 Transposition trees and interconnection networks 9 2.8 Happy leaves 10 2.9 Coloured token swapping 10 2.10 More general token and pebble games 10 3 Counterexample to the Happy Leaf Conjecture 12 4 Lower Bounds on Approximation 13 5 Weighted Coloured Token Swapping is NP-complete 17 6 Weighted Coloured Token Swapping on paths 20 6.1 Weighted coloured token swapping on stars 21 6.2 Weighted coloured token swapping on a star 21 6.2.1 Weighted token swapping on a star 24 6.2.2 Coloured token swapping on a star 24 6.2.3 Weighted coloured token swapping on a star 24 6.2.3 Weighted coloured token swapping on a broom 30 7.1 Algorithm for token swapping on a broom 30 7.2 Algorithm analysis 30 7.3 Correctness 33 <		1.2 Preliminaries	5
2.2 Permutation groups and Cayley graphs 6 2.3 Token swapping on graphs 6 2.4 Token swapping on trees 6 2.5 Token swapping on paths 8 2.6 Token swapping on stars 9 2.7 Transposition trees and interconnection networks 9 2.8 Happy leaves 10 2.9 Coloured token swapping 10 2.10 More general token and pebble games 10 3 Counterexample to the Happy Leaf Conjecture 12 4 Lower Bounds on Approximation 13 5 Weighted Coloured Token Swapping is NP-complete 17 6 Weighted Coloured Token Swapping on paths 21 6.1 Weighted coloured token swapping on paths 21 6.2 Weighted coloured token swapping on a star 21 6.2.1 Weighted token swapping on a star 21 6.2.2 Coloured token swapping on a star 24 6.2.3 Weighted coloured token swapping on a star 27 7 Token Swapping on Brooms 29 7.1 Algorithm for t	2	Background	5
2.3 Token swapping on graphs 6 2.4 Token swapping on trees 6 2.5 Token swapping on paths 8 2.6 Token swapping on stars 9 2.7 Transposition trees and interconnection networks 9 2.8 Happy leaves 10 2.9 Coloured token swapping 10 2.10 More general token and pebble games 10 3 Counterexample to the Happy Leaf Conjecture 12 4 Lower Bounds on Approximation 13 5 Weighted Coloured Token Swapping is NP-complete 17 6 Weighted Coloured Token Swapping on paths 21 6.2 Weighted coloured token swapping on stars 21 6.2.1 Weighted token swapping on a star 21 6.2.2 Coloured token swapping on a star 24 6.2.3 Weighted coloured token swapping on a star 24 6.2.3 Weighted coloured token swapping on a star 27 7 Token Swapping on Brooms 29 7.1 Algorithm for token swapping on a broom 30 7.2 Algorithm analysis 30 7.3 Correctness 33 8 Conclusions and Open Questions 36		2.1 Reconfiguration	5
2.4 Token swapping on trees 6 2.5 Token swapping on paths 8 2.6 Token swapping on stars 9 2.7 Transposition trees and interconnection networks 9 2.8 Happy leaves 10 2.9 Coloured token swapping 10 2.10 More general token and pebble games 10 3 Counterexample to the Happy Leaf Conjecture 12 4 Lower Bounds on Approximation 13 5 Weighted Coloured Token Swapping is NP-complete 17 6 Weighted Coloured Token Swapping 20 6.1 Weighted coloured token swapping on paths 21 6.2 Weighted coloured token swapping on stars 21 6.2.1 Weighted token swapping on a star 21 6.2.2 Coloured token swapping on a star 24 6.2.3 Weighted coloured token swapping on a star 24 6.2.3 Weighted coloured token swapping on a broom 30 7.1 Algorithm for token swapping on a broom 30 7.2 Algorithm analysis 30 7.3 Correctness 33 8 Conclusions and Open Questions 36		2.2 Permutation groups and Cayley graphs	6
2.5 Token swapping on paths 8 2.6 Token swapping on stars 9 2.7 Transposition trees and interconnection networks 9 2.8 Happy leaves 10 2.9 Coloured token swapping 10 2.10 More general token and pebble games 10 3 Counterexample to the Happy Leaf Conjecture 12 4 Lower Bounds on Approximation 13 5 Weighted Coloured Token Swapping is NP-complete 17 6 Weighted Coloured Token Swapping on paths 20 6.1 Weighted coloured token swapping on stars 21 6.2 Weighted coloured token swapping on a star 21 6.2.1 Weighted token swapping on a star 21 6.2.2 Coloured token swapping on a star 24 6.2.3 Weighted coloured token swapping on a star 24 6.2.3 Weighted coloured token swapping on a star 27 7 Token Swapping on Brooms 29 7.1 Algorithm for token swapping on a broom 30 7.2 Algorithm analysis 30 7.3 Correctness 33 8 Conclusions and Open Questions		2.3 Token swapping on graphs	6
2.6 Token swapping on stars 9 2.7 Transposition trees and interconnection networks 9 2.8 Happy leaves 10 2.9 Coloured token swapping 10 2.10 More general token and pebble games 10 3 Counterexample to the Happy Leaf Conjecture 12 4 Lower Bounds on Approximation 13 5 Weighted Coloured Token Swapping is NP-complete 17 6 Weighted Coloured Token Swapping on paths 20 6.1 Weighted coloured token swapping on paths 21 6.2 Weighted token swapping on a star 21 6.2.1 Weighted token swapping on a star 21 6.2.2 Coloured token swapping on a star 24 6.2.3 Weighted coloured token swapping on a star 27 7 Token Swapping on Brooms 29 7.1 Algorithm for token swapping on a broom 30 7.2 Algorithm analysis 30 7.3 Correctness 33 8 Conclusions and Open Questions 36		11 0	6
2.7 Transposition trees and interconnection networks 9 2.8 Happy leaves 10 2.9 Coloured token swapping 10 2.10 More general token and pebble games 10 3 Counterexample to the Happy Leaf Conjecture 12 4 Lower Bounds on Approximation 13 5 Weighted Coloured Token Swapping is NP-complete 17 6 Weighted Coloured Token Swapping 20 6.1 Weighted coloured token swapping on paths 21 6.2 Weighted coloured token swapping on stars 21 6.2.1 Weighted token swapping on a star 21 6.2.2 Coloured token swapping on a star 24 6.2.3 Weighted coloured token swapping on a star 24 6.2.3 Weighted coloured token swapping on a star 27 7 Token Swapping on Brooms 29 7.1 Algorithm for token swapping on a broom 30 7.2 Algorithm analysis 30 7.3 Correctness 33 8 Conclusions and Open Questions 36			
2.8 Happy leaves 10 2.9 Coloured token swapping 10 2.10 More general token and pebble games 10 3 Counterexample to the Happy Leaf Conjecture 12 4 Lower Bounds on Approximation 13 5 Weighted Coloured Token Swapping is NP-complete 17 6 Weighted Coloured Token Swapping 20 6.1 Weighted coloured token swapping on paths 21 6.2 Weighted coloured token swapping on stars 21 6.2.1 Weighted token swapping on a star 21 6.2.2 Coloured token swapping on a star 24 6.2.3 Weighted coloured token swapping on a star 24 6.2.3 Weighted coloured token swapping on a star 27 7 Token Swapping on Brooms 29 7.1 Algorithm for token swapping on a broom 30 7.2 Algorithm analysis 30 7.3 Correctness 33 8 Conclusions and Open Questions 36		11 0	
2.9 Coloured token swapping 10 2.10 More general token and pebble games 10 3 Counterexample to the Happy Leaf Conjecture 12 4 Lower Bounds on Approximation 13 5 Weighted Coloured Token Swapping is NP-complete 17 6 Weighted Coloured Token Swapping 20 6.1 Weighted coloured token swapping on paths 21 6.2 Weighted coloured token swapping on stars 21 6.2.1 Weighted token swapping on a star 21 6.2.2 Coloured token swapping on a star 24 6.2.3 Weighted coloured token swapping on a star 24 6.2.3 Weighted coloured token swapping on a broom 30 7.1 Algorithm for token swapping on a broom 30 7.2 Algorithm analysis 30 7.3 Correctness 33 8 Conclusions and Open Questions 36			
2.10 More general token and pebble games			
3 Counterexample to the Happy Leaf Conjecture 4 Lower Bounds on Approximation 5 Weighted Coloured Token Swapping is NP-complete 17 6 Weighted Coloured Token Swapping 6.1 Weighted coloured token swapping on paths 6.2 Weighted coloured token swapping on stars 6.2.1 Weighted token swapping on a star 6.2.2 Coloured token swapping on a star 6.2.3 Weighted coloured token swapping on a star 6.2.3 Weighted coloured token swapping on a star 27 7 Token Swapping on Brooms 7.1 Algorithm for token swapping on a broom 7.2 Algorithm analysis 7.3 Correctness 36 8 Conclusions and Open Questions 36			
4 Lower Bounds on Approximation 5 Weighted Coloured Token Swapping is NP-complete 17 6 Weighted Coloured Token Swapping 6.1 Weighted coloured token swapping on paths 6.2 Weighted coloured token swapping on stars 6.2.1 Weighted token swapping on a star 6.2.2 Coloured token swapping on a star 6.2.3 Weighted coloured token swapping on a star 7 Token Swapping on Brooms 7.1 Algorithm for token swapping on a broom 7.2 Algorithm analysis 7.3 Correctness 36 Conclusions and Open Questions 36 Conclusions and Open Questions		2.10 More general token and pebble games	10
5 Weighted Coloured Token Swapping is NP-complete 17 6 Weighted Coloured Token Swapping	3	Counterexample to the Happy Leaf Conjecture	12
5 Weighted Coloured Token Swapping is NP-complete 17 6 Weighted Coloured Token Swapping	1	Lower Rounds on Approximation	19
6 Weighted Coloured Token Swapping 20 6.1 Weighted coloured token swapping on paths 21 6.2 Weighted coloured token swapping on stars 21 6.2.1 Weighted token swapping on a star 21 6.2.2 Coloured token swapping on a star 24 6.2.3 Weighted coloured token swapping on a star 27 7 Token Swapping on Brooms 29 7.1 Algorithm for token swapping on a broom 30 7.2 Algorithm analysis 30 7.3 Correctness 33 8 Conclusions and Open Questions 36	4	Lower Bounds on Approximation	10
6.1 Weighted coloured token swapping on paths 21 6.2 Weighted coloured token swapping on stars 21 6.2.1 Weighted token swapping on a star 21 6.2.2 Coloured token swapping on a star 24 6.2.3 Weighted coloured token swapping on a star 27 7 Token Swapping on Brooms 29 7.1 Algorithm for token swapping on a broom 30 7.2 Algorithm analysis 30 7.3 Correctness 33 8 Conclusions and Open Questions 36	5	Weighted Coloured Token Swapping is NP-complete	17
6.1 Weighted coloured token swapping on paths 21 6.2 Weighted coloured token swapping on stars 21 6.2.1 Weighted token swapping on a star 21 6.2.2 Coloured token swapping on a star 24 6.2.3 Weighted coloured token swapping on a star 27 7 Token Swapping on Brooms 29 7.1 Algorithm for token swapping on a broom 30 7.2 Algorithm analysis 30 7.3 Correctness 33 8 Conclusions and Open Questions 36	6	Weighted Coloured Token Swapping	20
6.2 Weighted coloured token swapping on stars 21 6.2.1 Weighted token swapping on a star 21 6.2.2 Coloured token swapping on a star 24 6.2.3 Weighted coloured token swapping on a star 27 7 Token Swapping on Brooms 29 7.1 Algorithm for token swapping on a broom 30 7.2 Algorithm analysis 30 7.3 Correctness 33 8 Conclusions and Open Questions 36		11 0	21
6.2.2 Coloured token swapping on a star 24 6.2.3 Weighted coloured token swapping on a star 27 7 Token Swapping on Brooms 29 7.1 Algorithm for token swapping on a broom 30 7.2 Algorithm analysis 30 7.3 Correctness 33 8 Conclusions and Open Questions 36		6.2 Weighted coloured token swapping on stars	21
6.2.3 Weighted coloured token swapping on a star 27 7 Token Swapping on Brooms 29 7.1 Algorithm for token swapping on a broom 30 7.2 Algorithm analysis 30 7.3 Correctness 33 8 Conclusions and Open Questions 36		6.2.1 Weighted token swapping on a star	21
7 Token Swapping on Brooms 29 7.1 Algorithm for token swapping on a broom 30 7.2 Algorithm analysis 30 7.3 Correctness 33 8 Conclusions and Open Questions 36		6.2.2 Coloured token swapping on a star	
7.1 Algorithm for token swapping on a broom 30 7.2 Algorithm analysis 30 7.3 Correctness 33 8 Conclusions and Open Questions 36		6.2.3 Weighted coloured token swapping on a star	27
7.1 Algorithm for token swapping on a broom 30 7.2 Algorithm analysis 30 7.3 Correctness 33 8 Conclusions and Open Questions 36	7	Token Swapping on Brooms	29
7.3 Correctness		7.1 Algorithm for token swapping on a broom	30
8 Conclusions and Open Questions 36		7.2 Algorithm analysis	30
• •		7.3 Correctness	33
References 37	8	Conclusions and Open Questions	36
U	R	eferences	37

1 Introduction

Suppose we wish to sort a list of numbers and the only allowable operation is to swap two adjacent elements of the list. It is well known that the number of swaps required is equal to the number of *inversions* in the list, i.e., the number of pairs that are out of order. Many other problems of sorting with a restricted set of operations have been studied, for example, pancake sorting, where the elementary operation is to flip a prefix of the list; finding the minimum number of pancake flips for a given list was recently proved NP-complete [8].

A much more general problem arises when we are given a set of generators of a permutation group, and asked to express a given permutation π in terms of those generators. Although there is a polynomial time algorithm to test if a permutation can be generated, finding a minimum length generating sequence was proved PSPACE-complete in 1985 [21].

This paper is about a problem, known recently in the computer science community as $token\ swapping$, that is intermediate between sorting a list by swaps and general permutation generation. The input is a graph with n vertices v_1, \ldots, v_n . There are n tokens, labelled $1, 2, \ldots, n$, and one token is placed on each vertex. The goal is to "sort" the tokens, which means getting token i on vertex v_i , for all $i = 1, \ldots, n$. The only allowable operation is to swap the tokens at the endpoints of an edge, i.e., if $e = (v_i, v_j)$ is an edge of the graph and token k is at v_i and token l is at v_j , then we can move token k to v_j and token l to v_i . See Figure 1. The $token\ swapping\ problem$ is to find the minimum number of swaps to sort the tokens. In terms of permutation groups, the generators are the transpositions determined by the graph edges, and the permutation is $\pi(i) = j$ if token j is initially at vertex v_i ; we want a minimum length generating sequence for the permutation.

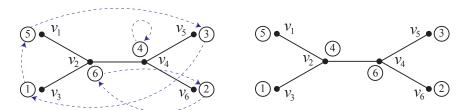


Figure 1: An example of the token swapping problem. Left: a tree of 6 vertices and an initial placement of tokens (in circles) on the vertices. Blue dashed arrows indicate where each token should go. Token 4 is home. The corresponding permutation is $(1\ 5\ 3)(2\ 6)(4)$. Right: the effect of swapping tokens 4 and 6. Now token 6 is closer to its destination but token 4 is further from its destination. One swap sequence that sorts the tokens to their destinations is $(4\ 6)$, $(6\ 2)$, $(2\ 4)$, $(3\ 4)$, $(3\ 2)$, $(3\ 1)$, $(1\ 5)$, $(5\ 2)$, $(5\ 4)$. This sequence has 9 swaps, but there is a swap sequence of length 7.

Our emphasis is on computing the number of swaps, and the actual swap sequence, needed for a given placement of tokens on a graph. Another interesting problem is to bound the worst-case number of swaps for a given graph, where the worst case is taken over all possible token placements. This can be formulated in terms of the *Cayley graph*, which has a vertex for each possible assignment of tokens to vertices, and an edge when the two token

assignments differ by one swap. The worst case number of swaps is equal to the diameter of the Cayley graph. The Cayley graph applies more generally for any permutation group given by a set of generators, where the generators define the edges of the Cayley graph. This is discussed in more detail in Section 2.2.

In the special case when the graph is a path, the token swapping problem is precisely the classic problem of sorting a list using adjacent swaps, see Knuth [25]. Our paper is about token swapping on a tree. This problem is also known as "sorting with a transposition tree," and is of great interest in the area of sorting networks because the Cayley graph of a star (a tree with one non-leaf) is a good alternative to a hypercube. Akers and Krishnamurthy [1] first introduced this idea in 1989, and their paper has been cited more than 1400 times according to Google scholar.

Token swapping on general graphs has been studied by different research communities in math, computer science, and engineering, often unaware of each others' work. We survey all the results we know of in Section 2 below.

The problem of token swapping on graphs was proved NP-complete [3], and even APX-hard [28], in 2016, and further hardness results have appeared since then [7]. There are polynomial time algorithms for paths, cliques [10], cycles [21], and stars [1, 33, 31], and some other special cases, as discussed in more detail below.

Token swapping on a tree is not known to be in P or NP-complete. Several papers have given polynomial time 2-approximation algorithms for trees [1, 42, 46, 28] (details below).

The token swapping problem has been generalized in several ways. In weighted token swapping each token i has a positive weight w(i) and the cost of swapping token k and token l is w(k) + w(l). The goal is to sort the tokens while minimizing the sum of the costs of the swaps. In coloured token swapping [19, 47] the tokens have colours, and we are given an initial and final assignment of coloured tokens to the vertices. Tokens of the same colour are indistinguishable. The goal is to move from the initial to the final token arrangement using the fewest swaps. The original problem is the case where each token has a distinct colour. Coloured token swapping on graphs is NP-hard for 3 colours [47] but solvable in polynomial time for 2 colours. In weighted coloured token swapping we have coloured tokens and each colour has a weight. Such a weighted colored version has been studied for string rearrangements under various cost models, which allows swapping non-adjacent elements [2].

1.1 Our results

A leaf in a tree that already has the correct token is called a *happy leaf*. One feature of all the algorithms for token swapping on trees—both the poly-time algorithms for special cases and the approximation algorithms for the general case—is that they never swap a happy leaf. In 1991 Vaughan [40] conjectured that an optimal swap sequence never needs to swap a token at a happy leaf. We give a 10-vertex counterexample to this "Happy Leaf Conjecture" in Section 3.

Furthermore, we show in Section 4 that any algorithm that fixes the happy leaves has approximation factor at least 4/3, and we show that the two best-known 2-approximation algorithms have approximation factor exactly 2.

These results provide new insight that the difficult aspect of token swapping on trees is knowing when and how to swap happy leaves. Next, we explore whether this difficult aspect can be used to prove NP-hardness. We show in Section 5 that the generalized version of weighted coloured token swapping is NP-complete for trees. Furthermore, we show in Section 6 that this generalized version remains poly-time on paths and stars, which gives further evidence that trees really are harder than paths and stars.

Finally, in an attempt to expand the set of "easy" cases, we devised a polynomial time algorithm for token swapping on a *broom*—a star with an attached path—only to discover that this had been done by Vaughan [41] in 1999, and by Kawahara et al. [22] in 2016. Our simpler proof is in Section 7.

1.2 Preliminaries

We say that a token is *home* if it is at its destination. In a tree, *homing* a token means swapping it along the (unique) path from its current position to its destination.

We defined the token swapping problem as: move token i from its initial vertex to vertex v_i , with associated permutation $\pi(i) = j$ if token j is initially at v_i . An alternative formulation is in terms of an initial and final token assignment. Suppose s is an initial assignment of tokens to vertices, and f is a final assignment of tokens to vertices. The goal then is to move each token i from its initial vertex s(i) to its final vertex f(i). The associated permutation is $\pi(i) = s^{-1}(f(i))$. (Our first formulation just eases notation by assuming that $f(i) = v_i$.)

A solution to a token swapping problem is a sequence of swaps, $\sigma_1, \sigma_2, \ldots, \sigma_k$. Our convention is that, starting with the initial token assignment, we perform the swaps starting with σ_1 and ending with σ_k to get the tokens to their final positions. Equivalently, performing the transpositions starting with σ_k and ending with σ_1 generates the associated permutation.

2 Background

This section contains a thorough summary of results on token swapping and related problems.

2.1 Reconfiguration

Problems of turning one configuration into another using a limited repertoire of steps have a long history, for example in the study of puzzles and permutation groups [10]. Recently, the name "reconfiguration" has been applied to these problems—see the recent surveys by van den Heuvel [39] and Nishimura [29]. Reconfiguration problems can be formulated in terms of a "reconfiguration graph" that has a vertex for each configuration and an edge for each possible reconfiguration step. As discussed below, when the set of moves form a permutation group the reconfiguration graph is the Cayley graph.

The general questions that are considered in reconfiguration problems are: can any configuration be reconfigured to any other (connectivity); what is the worst case number of

steps required (diameter); and what is the complexity of computing the minimum number of steps required to get from one given configuration to another given configuration (distance). In this paper, we concentrate on distance questions, although we will mention some previous work on deciding reconfigurability and on diameter. We return to more general reconfiguration problems in the final subsection.

2.2 Permutation groups and Cayley graphs

Given a group (F, *), a subset S is a generator of F, if every element of F can be expressed as the product of finitely many elements of S and their inverses. Given a group F and a generator S of F, the Cayley graph $\Gamma(F, S)$ has the elements of F as vertices and any two vertices v, w are adjacent, if there exists an element $s \in S$ such that v * s = w. In our context, we are interested in the Cayley graph of the symmetric group S_n that consists of all permutations of the n element set $\{1, \ldots, n\}$. Given an graph G = (V, E) on n vertices, we define the generating set S_G as the set of all transpositions corresponding to edges of E. The Token Swapping problem corresponds to finding the shortest path in the Cayley graph $\Gamma(S_n, S_G)$ from a given permutation π to the identity permutation. Note that this shortest path corresponds to the minimum length generating sequence of π by elements of S_G . The worst case number of swaps corresponds to the diameter of the Cayley graph.

2.3 Token swapping on graphs

Token swapping on a connected graph of n vertices takes at most $O(n^2)$ swaps—take a rooted spanning tree and, for vertices in leaf-first order, successively home the token that goes to that vertex, where homing a token means swapping it along the unique path to its final location. This bound is tight for a path with tokens in reverse order. The token swapping problem on graphs (to compute the minimum number of swaps between two given labellings of the graph) is NP-complete, and in fact, APX-complete, as proved by Miltzow et al. [28]. They complemented these hardness results with a polynomial-time 4-approximation algorithm, and an exact exponential time algorithm that is best possible assuming ETH. These results extend to coloured token swapping. Bonnet at al. [7] showed that token swapping is W[1]-hard parameterized by number of swaps, but fixed parameter tractable for nowhere dense graphs. This result extends to coloured token swapping and even to a further generalization called "subset token swapping".

There are many special classes of graphs on which token swapping can be solved via exact polynomial time algorithms. These include (in historical order): cliques [10], paths [25], cycles [21], stars [1, 33, 31], brooms [41, 23], complete bipartite graphs [46], and complete split graphs [50]. See the survey by Kim [24].

2.4 Token swapping on trees

Various efficient but non-optimal algorithms for token swapping on a tree have been presented in the literature. Most of them are 2-approximations—i.e., they use at most twice the

optimum number of swaps—although this was not always noted. Several of the algorithms are expressed in terms of the paths that tokens should take. For any token i, there is a unique path p(i) from its initial vertex to its final vertex v_i . Let d(i) be the length (the number of edges) of the path p(i), and let $D = \sum_i d(i)$.

Happy swap algorithm. The earliest algorithm we are aware of is due to Akers and Krishnamurthy in 1989 [1]. Their algorithm involves two operations that we will call a "happy swap" and a "shove." Let (u, v) be an edge with token i on u and token j on v. A happy swap exchanges i and j if p(i) includes v and p(j) includes u, i.e., the two tokens want to travel in opposite directions across the edge e as the first steps in their paths. A shove exchanges i and j if p(i) includes v and j is home. Akers and Krishnamurthy show that: (1) one of these operations can always be applied; and (2) both operations decrease M = D - (n - c) where n is the number of vertices and c is the number of cycles in the permutation π defined by $\pi(i) = j$ if token i is initially at v_i . Note that if $\pi(i) = i$ (i.e., i is home) this forms a trivial cycle which counts in c. Both aspects (1) and (2) of the proof are fairly straightforward. For (2) they prove that a shove does not change D but decreases c, whereas a happy swap decreases D by 2 and changes c by at most 1. Their proof implies that M is an upper bound on the minimum number of swaps. They do not claim that Mis at most twice the minimum, but this follows from the easy observation that $M \leq D$ and D/2 is a lower bound on the minimum number of swaps, since a single swap decreases D by at most 2.

Miltzow et al. [28] gave a 4-approximation algorithm for [coloured] token swapping on general graphs. In case the graph is a tree, their algorithm is the same as the one of Akers and Krishnamurthy and they prove that it is a 2-approximation.

Vaughan's algorithm. Independently of the work by Akers and Krishnamuthy, Vaughan [42] in 1995 gave an algorithm for token swapping on a tree that uses a number of swaps between D/2 and D (in her notation D is called "PL"). Her algorithm involves three operations: A, a happy swap; B, a version of a happy swap that alters the final token assignment; and C, a variant of a shove. Her operations construct the swap sequence by adding swaps at the beginning and the end of the sequence, whereas the other algorithms construct the sequence from the start only.

Operation **B** applies when there is an edge (u, v) and tokens i and j such that the destination of i is u and the destination of j is v and p(i) includes v and p(j) includes u, i.e., the two tokens want to travel in opposite directions across the edge e as the last steps in their paths. The operation exchanges the final destinations of i and j, computes a swap sequence for this subproblem, and then the adds the swap of i and j at the end of the sequence.

Operation C applies in the following situation. Suppose there is an edge (u, v) with token i on u and token j on v, where p(i) includes v and token j is home. Suppose furthermore that there is a token k whose destination is u and whose path p(k) includes v. (Note that this is a more restrictive condition than for a shove.) The operation exchanges tokens i and j and exchanges the final destinations of j and k. Recursively solve this subproblem. The swap sequence consists of the swap of i and j, followed by the sequence computed for the subproblem, followed by the swap of j and k.

Vaughan proves that if operations **A** and **B** do not apply, then operation **C** does, and she proves that each operation decreases the sum of the distances by 2.

Cycle algorithm. The first explicit description of a 2-approximation algorithm for token swapping on trees was given by Yamanaka et al. [46], who gave an algorithm that sorts the cycles of the permutation one-by-one. Consider a cycle of tokens $(t_1t_2\cdots t_q)$ in the permutation π . For $i=1,\ldots,q-1$ their algorithm swaps token t_i along the path from its current vertex to the vertex currently containing token t_{i+1} —but stops one short of the destination. Finally, token t_q is swapped from its current vertex to its (original) destination.

We now outline their proof of correctness and the bound on the number of swaps. Suppose that token t_1 is currently at vertex x and that the first edge it wishes to travel along is e = (x, y). Let j be the minimum index, $2 \le j \le q$ such that t_j wishes to travel in the opposite direction along e (and observe that j exists). Then the cycle is equivalent to $(t_1 \cdots t_j)$ followed by $(t_j \cdots t_q)$, where the second cycle is empty if j = q. Also, the algorithm performs the same swaps on these two cycles as on the original. Thus it suffices to prove that their algorithm correctly solves the cycle $(t_1 \cdots t_i)$. This cycle has the special feature that no tokens besides t_1 and t_j wish to traverse edge e. Yamamoto et al. prove that their algorithm "almost" achieves the property that just before step i (the step in which t_i moves) tokens t_1, \ldots, t_{i-1} are at their final destinations and all other tokens, including the non-cycle tokens, are at their initial positions. "Almost" means that there is the following exception. Let z be the vertex containing t_i , and let z' be the next vertex on the path from z to a. All the tokens on the path from z' to a are one vertex away from their desired positions—they should all be one vertex closer to z. With this exception, the property is obvious for i=1and i=2 and can be proved by induction, which implies that the algorithm is correct. Because tokens are only "off-by-one" it can be argued that the number of swaps performed in step i of the algorithm is bounded by the original distance from t_i to its destination. This implies that the total number of swaps is at most the sum of the distances of labels in the cycle, which gives the factor 2 approximation.

Comparisons. None of the algorithms will swap a token at a happy leaf, so there is an instance (see Section 3) where the algorithms are not optimal. The three algorithms differ in how far they allow a token i to stray from its path p(i). In the Happy Swap algorithm no token leaves the set of vertices consisting of its path together with the vertices at distance 1 from its destination. In the Cycle algorithm, no token moves more than distance 1 from its path. In Vaughan's algorithm, a vertex may go further away from its path.

2.5 Token swapping on paths

Token swapping on a path is the classic problem of sorting a list by transposing adjacent pairs. See Knuth [25, Section 5.2.2]. The minimum number of swaps is the number of inversions in the list. Curiously, a swap that decreases the number of inversions need not be a happy swap or a shove (as described above) and, on the other hand, there does not seem to be any measure analogous to the number of inversions that applies to trees more generally, or even to stars.

The diameter of the Cayley graph for token swapping on a path is $\Theta(n^2)$. Researchers have also studied the number of permutations with a given number of inversions [25], and the relationship between the number of inversions and the number of cycles [13, 6].

2.6 Token swapping on stars

A star is a tree with one non-leaf vertex, called the center vertex. We will need the following known result about token swapping on a star, which expresses the number of swaps as a function of the number of cycles in the permutation π . The formula is often written with a delta term whose value depends on whether the center vertex is happy or not, but we will express it more compactly.

Lemma 1 ([1, 33, 31]). The optimum number of swaps to sort an initial placement of tokens on a star is $n_U + \ell$, where n_U is the number of unhappy leaves and ℓ is the number of cycles in the permutation that have length at least 2 and do not involve the center vertex.

Proof sketch. Consider a cycle C of length at least 2 in the permutation of tokens and consider the corresponding vertices of the star. If the center vertex is not in C then the number of swaps to sort C is its number of leaves plus one. If the center vertex is in C then the number of swaps is the number of leaves in C. Because the cycles are independent, we can sum over all non-trivial cycles, which yields the stated formula.

It follows that the diameter of the Cayley graph for a star is $\frac{3}{2}n + O(1)$, which arises when all cycles have length 2. Further properties of Cayley graphs of stars were explored by Qiu et al. [34]. Portier and Vaughan [33] analyzed the number of vertices of the Cayley graph at each distance from the distinguished "sorted" source vertex (see also [43]). Pak [31] gave a formula for the number of shortest paths between two vertices of the Cayley graph.

2.7 Transposition trees and interconnection networks

The network community's interest in token swapping on trees ("transposition trees") stems from the use of the corresponding Cayley graphs as interconnection networks, an idea first explored by Akers and Krishnamurthy [1]. Cayley graphs of transposition trees have the following desirable properties: they are large graphs (n! vertices) that are vertex symmetric, with small degree (n-1), large connectivity (the same as the degree), and small diameter. In particular, the diameter is $\frac{3}{2}n + O(1)$ when the tree is a star. The commonly used hypercube has 2^n vertices and diameter n, so the diameter is logarithmic in the size. By contrast, the Cayley graph of a star has sublogarithmic diameter.

Akers and Krishnamurthy proved a bound on the diameter of the Cayley graph of a transposition tree, specifically, the maximum over all permutations of the bound D - (n - c) which was discussed above. This bound cannot be computed efficiently since it involves the maximum over n! permutations. Vaughan [40] also gave upper and lower bounds on the diameter of the Cayley graph, though neither easy to state nor to prove.

Later papers following up on the work of Akers and Krishnamurthy have lowered the diameter bound and/or the time required to compute the bound. Ganesan [16] gave a non-deterministic algorithm that inputs a tree and constructs a "bad" permutation and an upper bound, β , on the number of swaps required to sort it. Specifically: non-deterministically choose two vertices v_i and v_j that determine the diameter, Δ , of the tree and assign them the labels j and i, respectively, and increment β by $2\Delta - 1$; then remove these two vertices and recurse. Ganesan proved that the maximum value of β is an upper bound on the diameter of the Cayley graph, and conjectured that any β is an upper bound. Computing the maximum value of β still takes exponential time. Further improvements (though no claims of polynomial time, or of an exact bound) were developed by Chitturi [11] and Kraft [27].

2.8 Happy leaves

As mentioned in the introduction above, Vaughan [40] conjectured that a happy leaf in a tree need not be swapped in an optimal swap sequence. In fact she made a stronger conjecture [40, Conjecture 1] that if a tree has an edge (a, b) such that no token wishes to cross (a, b) (i.e., no path from a token to its destination includes edge (a, b)) then there is an optimal swap sequence in which no token swaps across (a, b). The Happy Leaf Conjecture is the special case where b is a leaf.

Smith [37, Theorem 9] claimed something stronger than the happy leaf conjecture: that no optimal swap sequence would ever swap a happy leaf. But later he found an error in the proof [38], and gave an example of a small tree where there is an optimal swap sequence that performs a swap on a happy leaf. In his example, there is also an optimal swap sequence that does not swap the happy leaf so he did not disprove the happy leaf conjecture.

2.9 Coloured token swapping

Many natural reconfiguration problems involve "coloured" elements, where two elements of the same colour are indistinguishable. Token swapping for coloured tokens was considered by Yamanaka et al. [48] (journal version [47]). They proved that the coloured token swapping problem is NP-complete for $c \geq 3$ colours even for planar bipartite graphs of max degree 3, but for c = 2 the problem is solvable in polynomial time, and in linear time for trees. On complete graphs, coloured token swapping is NP-complete [7] but fixed parameter tractable in the number of colours [47]. The complexity of coloured token swapping on trees is open.

2.10 More general token and pebble games

There are many problems similar to token swapping, some of which were studied long ago. We mention some results but do not attempt a complete survey.

The classic 15-puzzle (see [12, 39] for surveys) is a version of token swapping on a 4×4 grid graph where only one special token (the "hole") can be swapped. As a consequence, only half the token configurations (the alternating group) can be reached. Generalizing beyond the 4×4 grid to general graphs, Wilson [44] in 1974 gave a complete characterization of which

token configurations on which graphs can be reached via this more limited set of moves. Minimizing the number of moves is NP-complete [18] even for grid graphs [35]. Recently, a version with coloured tokens has also been considered [45].

Several papers explore generalizations where there is more than one "hole". As in the 15-puzzle, a swap must involve a hole. The tokens may be labelled or unlabelled. For labelled tokens, Kornhauser et al. [26] in 1984 gave a polynomial time algorithm to decide if reconfiguration between two label placements is possible, and proved a tight bound of $O(n^3)$ on the diameter of the associated Cayley graph.

For unlabelled tokens and holes Auletta et al. [4] gave a linear time algorithm to decide reconfigurability on any tree, and this was generalized to linear time for any graph (even for coloured tokens) by Goraly and Hassin [19]. Călinescu et al. [9] gave a polynomial time algorithm to minimize the number of swaps for any graph, but showed that the problem becomes APX-hard if the objective is to minimize the number of times a token moves along a path of holes. Fabila-Monroy et al. [14] showed that the diameter of the Cayley graph (which they call the "token graph") is at most k times the diameter of the original graph.

Papadimitriou et al. [32] considered a "motion planning" version where all the tokens are unlabelled "obstacles" except for one labelled "robot" token which must move from a start vertex to a destination vertex; as before, a swap must involve a hole. They showed that minimizing the number of swaps is NP-complete for planar graphs but solvable in polynomial time for trees. The run time for trees was improved in [5].

A unifying framework is to replace holes by labelled or coloured tokens that are "privileged," and to require that every swap must involve a privileged token.

In another variant, token movement must be carried out by a single robot walking along the graph edges and carrying at most one token at a time. Graf [20] includes a good summary.

Rather than token swapping across an edge, an alternative motion is rotation of tokens around a simple cycle in the graph. This is of interest in the robotics community since it models movement of robots with the restriction that no two robots can travel along the same edge at the same time. When all cycles in a graph may be used, there are polynomial time algorithms to decide if reconfiguration is possible [53, 15]. See also [51] for hardness of optimization and [52] for practical approaches. If rotation is only allowed around the cycles of a cycle basis (e.g., the faces of a planar graph) Scherphuis [36] provided a characterization (similar to Wilson's for the 15-puzzle generalization) of which graph/cycle-basis/token-placement combinations permit reconfiguration (see also Yang [49], who showed that Wilson's result reduces to this result).

Although the term "pebbling" is sometimes used for token swapping, the more standard distinction is that *pebbling games* are played on directed acyclic graphs and involve rules to add and remove pebbles, modelling memory usages or dependencies in computation. Nordström [30] wrote a thorough survey of pebbling games and their relevance to complexity theory.

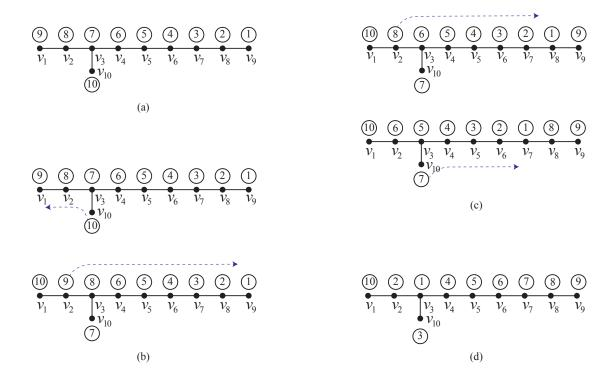


Figure 2: A counter-example to the happy leaf conjecture where an optimum swap sequence involves moving the happy token 10. (a) The initial tokens (in circles). (b) Three swaps move token 10 to v_1 . (Dashed blue arrows show the upcoming moves.) (c) The result of homing tokens 9 and 8. (d) The result of homing tokens 9 through 4. Four additional swaps will sort the tokens.

3 Counterexample to the Happy Leaf Conjecture

In this section we disprove the Happy Leaf Conjecture by giving a tree with initial and final token placements such that any optimal swap sequence must swap a token on a happy leaf (recall that a happy leaf is one that has the correct token). Our counterexample has n = 10 vertices and is shown in Figure 2(a). This is the smallest possible counterexample—we have verified by computer search that all trees on less than 10 vertices satisfy the Happy Leaf Conjecture. Our counterexample can easily be generalized to larger n, and we give more counterexamples in the next section. Our tree consists of a path v_1, \ldots, v_9 and one extra leaf v_{10} joined by an edge to vertex v_3 . The initial token placement has token 10 at v_{10} (so v_{10} is a happy leaf) and tokens $9, 8, \ldots, 1$ in that order along the path v_1, v_2, \ldots, v_9 .

If token 10 does not leave vertex v_{10} (i.e., we fix the happy leaf), then we must reverse the order of the tokens on a path of length 9, which takes $\binom{9}{2} = 36$ swaps. However, as we now show, there is a swap sequence of length 34.

Initially, we perform 3 swaps to move token 10 to v_1 giving the configuration shown in Figure 2(b). Next, we ignore leaf v_1 and perform the sequence of swaps that homes tokens 9, 8, ..., 4. The result of homing tokens 9 and 8 is shown in Figure 2(c), and the result of

homing all of them is shown in Figure 2(d). It is easy to verify that this takes 7 swaps for token 9, 6 for token 8, ..., 2 for token 4, which adds up to $7 + 6 + \cdots + 2 = 27$ swaps.

Finally, we perform the following swaps to complete the sort: home token 10 in 3 swaps, then home token 1 in 1 swap. In total, this uses 3 + 27 + 4 = 34 swaps.

The idea of why this saves swaps is as follows. To reverse the order of edges on a path, every token must swap with every other token. By contrast, the above approach saves swaps whenever two tokens occupy vertices v_2 and v_{10} . For example, tokens 8 and 7 never swap with each other, nor do 7 and 6, etc. We need $n \geq 10$ so that this saving exceeds the cost of the initial set-up and final clean-up.

4 Lower Bounds on Approximation

In this section we prove that if an algorithm for token swapping on a tree never swaps a token on a happy leaf, then it has worst case approximation factor at least $\frac{4}{3}$. In Section 2.4 we described three 2-approximation algorithms for token swapping on a tree: the Happy Swap algorithm, Vaughan's algorithm, and the Cycle algorithm. All three algorithms fix the happy leaves, so the lower bound applies. For the Happy Swap algorithm and the Cycle algorithm we improve the approximation lower bound to 2. To do this we use further properties of those algorithms, in particular, constraints on how far a token may stray from the path between its initial and final positions. It is an open question whether Vaughan's algorithm has an approximation factor better than 2.

Theorem 2. Any algorithm that does not move tokens at happy leaves has an approximation factor of at least $\frac{4}{3}$.

Proof. Define a tree T_k to have a path of 2k+1 vertices, $p_k, p_{k-1}, \ldots, p_1, p_0, p'_1, \ldots, p'_k$ together with a set L of k leaves adjacent to the center vertex, $c = p_0$, of the path. The tokens at c and the vertices of L are already home, i.e., they have the same initial and final positions. The tokens on the path should be reversed, i.e., the token initially at vertex p_i of the path has final position p'_i and vice versa. See Figure 3 for an illustration.

Any algorithm that fixes happy leaves must reverse the path which takes $\binom{2k+1}{2} = 2k^2 + k$ swaps.

We now describe a better swap sequence S. Let t_c denote the token at vertex c, let $A = \{a_1, a_2, \ldots, a_k\}$ denote the tokens initially at p_1, \ldots, p_k , let $X = \{x_1, \ldots, x_k\}$ denote the tokens initially at vertices ℓ_1, \ldots, ℓ_k of L, and let $A' = \{a'_1, \ldots, a'_k\}$ denote the tokens initially at p'_1, \ldots, p'_k . The plan is to perform the following 4 steps: (1) exchange the tokens A with the tokens X; (2) exchange A with A'; (3) exchange A' with X; and (4) adjust the order of tokens X.

For clarity of explanation, we will implement each step in a way that is suboptimal but efficient enough for our purposes. For step (1), we implement the exchange of the two token sets as follows: first move token t_c to p_k using k swaps, then for i = k, ... 1 move token x_i to vertex p_{i-1} using i swaps, and finally, move token t_c from p_k back to c using k swaps. This

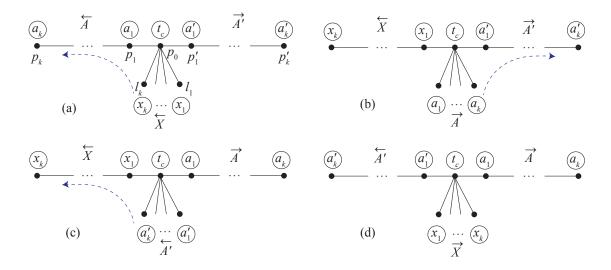


Figure 3: Illustration for Theorem 2. (a) The tree T_k with initial token placement. Notation \overline{A} indicates the order of the labels (in this case right to left). The blue dashed arrow indicates the first move on tokens X in step (1) of swap sequence S. (b) After step (1) A and X are exchanged. Note that A is reversed. (c) After step (2). (d) After step (3). It remains to reverse the tokens X.

places tokens X on the first half of the path in the correct order $(x_i \text{ on } p_i)$, and tokens A on vertices L in reversed order $(a_i \text{ on } \ell_{k+1-i})$. The total number of swaps is $2k + \binom{k+1}{2} = \frac{1}{2}k^2 + \frac{5}{2}k$.

Step (2) acts similarly on A and A', after which tokens A are home, and tokens A' are on vertices L in the correct order $(a'_i \text{ on } \ell_i)$. Finally, after step (3), tokens of A and A' are home, and tokens X are on L but in reverse order. For step (4) we must sort the tokens on X which means solving a tree swapping problem on a star of k leaves, where the permutation consists of k/2 cycles each of length 2 $(x_i$ must be exchanged with x_{k+1-i}). Each cycle takes 3 swaps for a total of $\frac{3}{2}k$ swaps.

The total number of swaps used is $\frac{3}{2}k^2 + 9k$. This is an upper bound on the optimum number of swaps. The ratio of number of swaps used by the algorithm to optimum number of swaps is at least $(2k^2 + k)/(\frac{3}{2}k^2 + 9k) = \frac{4}{3} - o(1)$.

Theorem 3. The Happy Swap and the Cycle algorithms do not have an approximation factor less than 2.

Proof. Our example generalizes the one in the preceding proof to have b paths of k vertices rather than two paths. For every k and every odd b we define a tree $T_{k,b}$ together with initial and final token placements. The tree $T_{k,b}$ consists of b paths of k vertices all joined to a center vertex c. Additionally, there is a set L of k leaf vertices adjacent to c. See Figure 4 for an illustration.

We denote the paths of k vertices by P_1, \ldots, P_b respectively. Let A_i be the tokens initially on path P_i , let X be the tokens initially on L, and let t_c be the token on c.

In the final token placement the tokens A_i are on path P_{i+1} , indices modulo b. Each

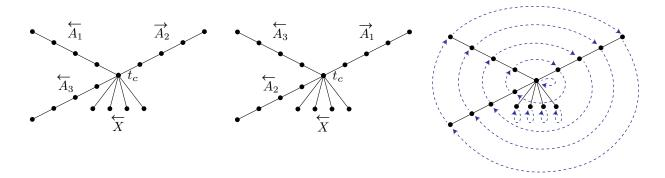


Figure 4: Left: The tree $T_{4,3}$ with initial token placement. Notation \overleftarrow{A} indicates the order of the labels. Middle: The tree with its target token placement. Right: The tree with arrows that indicate for each token the initial and target placement.

token in A_i should have the same distance to c in the initial and final token placements. The tokens X and t_c should stay where they are.

Idea of the proof. Any solution for token swapping on this input has to accomplish two tasks. Each set of tokens A_i has to be moved from its initial path P_i to its final path P_{i+1} . This takes roughly k^2 swaps, as k tokens have to move k steps. But each those swaps could accomplish something else for another token, so only half of those swaps should be charged to this task. The other task is to reverse the order of each set A_i . Now, we know that this takes $\binom{k}{2} \approx k^2/2$ swaps on a path. But if we can use the happy leaves, this can be done with O(k) swaps and thus is asymptotically free.

More precisely, we will first give a clever solution using happy leaves to show that the optimum numer of swaps, S_{OPT} , satisfies $S_{OPT} \leq (b+1)(\binom{k+1}{2}+2k)$. Then we will argue that the number of swaps, S_A , used by either algorithm is at least k^2b .

To complete the proof, observe that for k = b, $S_{OPT} \leq \frac{1}{2}k^3 + o(k^3)$ and $S_A \geq k^3$. Then for every $\varepsilon > 0$ there is a k such that $S_A/S_{OPT} > 2 - \varepsilon$. This shows that the algorithms do not have an approximation factor better than 2.

We now fill in the details of the clever solution, and the analyses of the algorithms.

A Clever Solution. We describe a procedure to swap every token to its target position using only $(b+1)(\binom{k+1}{2}+2k)$ swaps. See Figure 5 for an illustration. As a first step, exchange the tokens A_1 with the tokens X. The exchange is implemented as described in the proof of Theorem 2 and takes $\binom{k+1}{2} + 2k$ swaps. In the second step, exchange the tokens A_1 with the tokens A_2 . This places the tokens of A_1 on path P_2 in the correct order, and again takes $\binom{k+1}{2} + 2k$ swaps. In general, the *i*th step exchanges tokens A_{i-1} (currently on the vertex set L) with the tokens A_i , moving A_{i-1} onto the path P_i in the correct order. In the (b+1)st step, tokens A_b are exchanged with tokens X, moving A_b onto the path P_1 . If b is odd, the tokens X will end up in the correct order on L, and the total number of swaps is $(b+1)(\binom{k+1}{2}+2k)$.

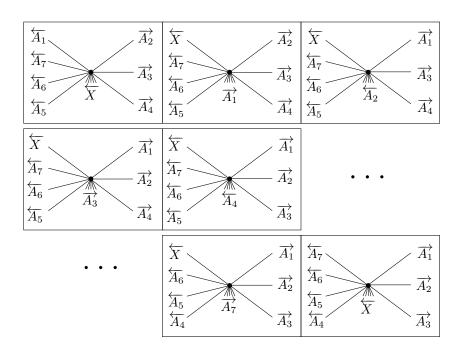


Figure 5: A clever way of swapping all the tokens.

Behavior of the Happy Swap algorithm. We will prove that the Happy Swap algorithm uses at least k^2b swaps. The tokens of A_i must move from path P_i to path P_{i+1} . Suppose P_i has vertices p_1, \ldots, p_k where p_1 is adjacent to c. Suppose P_{i+1} has vertices p'_1, \ldots, p'_k where p'_1 is adjacent to p'_1 is adjacent to p'_2 . Let p'_3 be the token whose initial vertex is p'_3 and whose final vertex is p'_3 . The path from initial to final vertex is p'_3 , p'_4 , p'_4 , p'_4 , and its length is p'_4 . We note the following properties:

(*) Until a_j reaches p'_j , happy swaps and shoves can only move a_j along its path. Once a_j reaches p'_j , a shove can move a_j to p'_{j-1} or to p'_{j+1} , after which it must move back to p'_j . This implies, in particular, that a_j cannot leave $P_i \cup P_{i+1}$.

On the long path $P_i \cup P_{i+1}$ the tokens a_j must reverse their order. Because none of these tokens leave the long path, the algorithm must perform a swap for each of the $\binom{k}{2}$ inversions. The algorithm must also perform some swaps to move tokens from P_i to P_{i+1} . We need a way to count these separately because a single swap can make progress towards both goals. We will use a charging argument.

Each swap involves two tokens, and $pays \frac{1}{2}$ to each of those two tokens. The number of swaps is the sum, over all tokens, of the payments to that token. Now we will charge the work performed to the tokens. Each of the 2j edges of a_j 's path charges $\frac{1}{2}$ to token a_j . Each inversion a_j , a_h , h > j charges 1 to a_j . The amount charged to a_j is j + (k - j) = k.

We will prove below that for every token a_j , the payment is at least the charge. This implies that the total number of swaps is at least bk^2 since there are bk tokens.

Claim 4. The payments to a_j are at least the charges to a_j .

Proof. The first time a_j reaches its destination, it has been paid $\frac{1}{2}$ for each edge on its path. This balances the charges for the path.

It remains to account for the inversions charged to a_j . Consider an inversion $a_j, a_h, j < h$. Some swap must change the order of these tokens in the path $P_i \cup P_{i+1}$, and, in this swap, a_j moves in a direction opposite to the direction of its path from initial to final vertex. Thus, by property (*), this swap can only happen after a_j has reached its destination. In particular, there are two possibilities for this swap: (1) token a_j is home at p'_j and token a_h is at p'_{j-1} and a shove exchanges them; or (2) token a_j is at p'_{j+1} and token a_h is at p'_j and a happy swap exchanges them. In case (1), there must be a subsequent swap where a_j returns to its home. In case (2) there must have been a previous swap where a_j was shoved from its home to p'_{j+1} . In both cases the extra swap moves a_j in the direction of its path, and cannot fix an inversion. Thus in both cases, there are two swaps to pay for the inversion.

Behavior of the Cycle algorithm. We will prove that the Cycle algorithm uses at least k^2b swaps. The Cycle algorithm solves the cycles independently. Each non-trivial cycle has b tokens, one on each path. Consider the action of the algorithm on the cycle of tokens at distance i from c. Let t_j be the token on path P_j at distance i from c. Suppose without loss of generality that the algorithm moves t_1 first. It swaps t_1 along P_1 to the center vertex c, which takes i swaps, and then along P_2 from the center vertex to the vertex just before the one containing t_2 , which takes i-1 swaps. The positions of the other tokens on the cycle have not changed. Thus, each t_j takes 2i-1 swaps, and finally, t_b takes 2i swaps. The total over all cycles is $\sum_{i=1}^k (b(2i-1)+1) = 2b\binom{k+1}{2} - bk + k = bk^2 + k$.

5 Weighted Coloured Token Swapping is NP-complete

In the *coloured* token swapping problem, we have coloured tokens, one on each vertex of the graph, and each vertex has a colour. The goal is to perform a minimum number of swaps to get each token to a vertex that matches its colour. We assume that the number of tokens of each colour is equal to the number of vertices of that colour. The standard token swapping problem is the special case when all colours are distinct.

For general graphs the coloured token swapping problem can be solved in polynomial time for 2 colours, but becomes NP-complete for $k \geq 3$ colours [47]. See Section 2.9 for further background.

In the weighted coloured token swapping problem, each colour c has a weight w(c), and the cost of swapping tokens of colours c and c' is w(c) + w(c'). The goal is to reach the target configuration with minimum total cost.

In this section we prove that weighted coloured token swapping is NP-complete. We reduce from Vertex Cover by constructing a long path with some 'green' tokens initially at the right end of the path. The final configuration has green tokens at the left end of the path. We can save the cost of moving all those green tokens the whole length of the path by dislodging some happy green tokens from a subtree that dangles off the path; we construct

this dangling subtree from the vertex cover instance in such a way that there is a cost savings if and only if there is a small vertex cover.

Theorem 5. Weighted coloured token swapping on trees is NP-complete.

Proof. We will reduce the NP-complete problem vertex cover [17] to weighted coloured token swapping on trees. Let the input to vertex cover be a graph G with n vertices, and a number q. The problem is whether G has a vertex cover of size at most q.

We first construct a tree T with root r and n children of the root corresponding to the vertices of V, e.g., see Figures 6(a)-(b). We will refer to these as the V-vertices of T. For each edge (x,y) of G, we create two vertices in T. We add one of them as a child of the V-vertex corresponding to x and the other as a child of the V-vertex corresponding to y. We will refer to these new leaf vertices as the E-vertices of T.

We place tokens on T as follows. We place a darkgray token on each V-vertex. We set the weight of the darkgray tokens to be n^5 . On the root of T we place a blue token with weight 1. We assign each of the two E-vertices (x, y) the colour xy, and set the weight to 1. In the schematic representation (see Figure 6(c)) the tokens of E-vertices are shown in green, but note that they are in fact a collection of |E| different colours. We will refer to these colours as edge-colours.

We then construct a path P of length $(L_r + |E| + (L_r - 1) + |E|)$ such that

- the first L_r vertices have red tokens of weight 1,
- the next $|E| + (L_r 1)$ vertices have blue tokens,
- the next |E| vertices have tokens of edge-colours,

Let $L_r = n^7$, and identify the root of T with the $(L_r + |E|)^{\text{th}}$ vertex of the path. Let T' be the resulting tree (see Figure 6(d)).

We now define the initial and final token configurations on T' as illustrated in Figures 6(d) and (g), respectively (ignore the intermediate figures for now). Note that the vertices that originally belonged to T are 'happy' vertices.

Let $\beta = L_r(2|E| + (L_r - 1))$ and $\beta' = (|E|^2 + 3|E| - 2n)$. In the following we show that G has a vertex cover of size q if and only if the weighted coloured token swapping problem on T' has a solution of cost at most $\beta + 2\beta' + 2q(1 + n^5)$.

From Vertex cover to Weighted coloured Token Swapping: Assume that G has a vertex cover of size q. We reach the target configuration as follows:

Fig. 6(d)–(e): Move the darkgray tokens from those V-vertices that correspond to the vertex cover to some adjacent leaves. Since each edge of G is incident to a vertex in the vertex cover, we can swap |E| distinct edge-coloured tokens with |E| blue tokens on the path. This costs $q(1+n^5)$ for moving the darkgray tokens, and $\beta' = (|E|^2 + 3|E| - 2n)$ for swapping the edge-coloured tokens with the blue tokens.

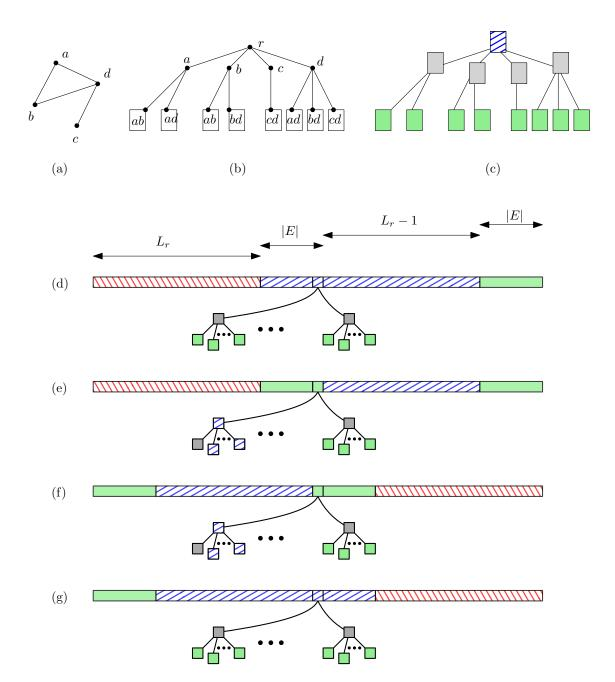


Figure 6: Illustration for the NP-hardness proof: (a) input graph for vertex cover; (b) tree T; (c) initial configuration of coloured tokens on T; (d) tree T' with initial configuration of coloured tokens; (e)–(f) swapping from initial to final configuration of T'; (g) T' with final configuration of coloured tokens. Note that, rather than drawing tokens alongside the vertices as in the other figures, we are simply colouring the vertices by their initial/final/current token colours.

- Fig. 6(e)-(f): Move the red tokens all the way to the right end of P. This costs $\beta = L_r(2|E| + (L_r 1))$.
- Fig. 6(f)-(g): Swap the edge-coloured tokens with the blue tokens that are on the V- and E-vertices, which costs $\beta' = (|E|^2 + 3|E| 2n)$. Finally, move the darkgray tokens back to the V-vertices, which costs $q(1 + n^5)$.

From Weighted coloured Token Swapping to Vertex cover: Assume that the weighted coloured token swapping problem on T' has a solution S of cost at most $\beta + 2q(1 + n^5) + (|E|^2 + 3|E| - 2|V|)$. We now show how to find a vertex cover of size at most q.

Observe first that we need to pay at least a cost of β for moving the red tokens to the right end of P.

If S does not move the tokens of V- and E-vertices, then we still need to move the green tokens, i.e., the edge-coloured tokens, to the left end of P. If we move any such green token to one of the leftmost |E| positions of P, then S would require at least a cost of $\beta + L_r$. Since $L_r = n^7 > 2q(1+n^5) + 2\beta'$ (for every $n \ge 2$), we have $(\beta + L_r) > \beta + 2\beta' + 2q(1+n^5)$. Consequently, all the green tokens that are to the left of P in the final configuration must come from the E-vertices. Since the darkgray tokens are 'blocking' the E-vertices, S must have moved some of these darkgray tokens.

We now claim that S cannot move more than q darkgray tokens. If S moves (q+1) or more darkgray tokens, then the cost would be at least $\beta+2(q+1)(1+n^5)=\beta+2q(1+n^5)+2(1+n^5)$. Since $2(1+n^5)>2\beta'$ (for every $n \geq 2$), we will have a cost of more than $\beta+2\beta'+2q(1+n^5)$.

Let \mathcal{C} be vertices of G that correspond to the darkgray tokens that have been moved by \mathcal{S} . It now suffices to show that \mathcal{C} is a vertex cover. Suppose for a contradiction that there is an edge (x,y) that has not been covered. Then no edge-coloured token with colour xy can move from an E-vertex to the left of P in the final configuration. Thus this edge-coloured token must come from the green block that was initially on P, which implies a cost of at least $(\beta + L_r)$, which is strictly larger than $\beta + 2\beta' + 2q(1+n^5)$. This completes the NP-hardness proof.

6 Weighted Coloured Token Swapping

In this section we give polynomial-time algorithms for weighted coloured token swapping on paths and stars. Recall from the previous section our convention that we have coloured tokens and coloured vertices, with one token at each vertex, and with the number of tokens of each colour equal to the number of vertices of that colour. The goal is to perform swaps to get each token to a vertex that matches its colour. Each colour c has a weight w(c) and the cost (or weight) of performing a swap on two tokens of colour c and c' is w(c) + w(c'). The objective is to minimize the total cost (weight) of the swaps. Note that standard token swapping is the special case where all the colours are distinct and all the weights are $\frac{1}{2}$, since each swap moves two tokens.

The main issue in [weighted] coloured token swapping is to decide which token should go to which vertex. After fixing such a "token-vertex assignmen" the problem becomes [weighted] token swapping without colours. In some situations—including for paths and stars—it turns out that the optimum token-vertex assignment does not depend on the weights. In these situations we can combine an algorithm for coloured token swapping and an algorithm for weighted token swapping to obtain an algorithm for weighted coloured token swapping.

Such a separation of colours and weights does not hold for trees in general, as the NP-hardness proof in the previous section shows. However, when the number of colours is 2, the weights and colours do separate—we should never swap two tokens of the same colour, and therefore every swap costs $w(c_1) + w(c_2)$ where c_1 and c_2 are the two colours. This means that, for 2 colours, weighted coloured token swapping is no harder than coloured token swapping. Yamanaka et al. [47] gave a polynomial-time algorithm for 2-coloured token swapping on general graphs. Thus, weighted 2-coloured token swapping can also be solved in polynomial time.

Our main result in this section is an algorithm for weighted coloured token swapping on stars. Before that, we give a brief solution for paths.

6.1 Weighted coloured token swapping on paths

As mentioned above, we should never swap two tokens of the same colour. As noted by Yamanaka et al. [47], for the case of paths, this constraint imposes a unique assignment of tokens to vertices: the i^{th} token of colour c along the path must be assigned to the the i^{th} vertex of colour c.

It remains to solve the weighted token swapping problem on paths. As in the unweighted case, the required swaps correspond precisely to the inversions, i.e., the pairs of tokens t, t' whose order in the initial token placement differs from their order in the final token placement. The minimum weight of a swap sequence is the sum, over all inversions t, t' of w(t) + w(t').

6.2 Weighted coloured token swapping on stars

In this section we give a polynomial time algorithm for the weighted coloured token swapping problem on a star. As announced above, we will show that weights and colours can be dealt with separately.

6.2.1 Weighted token swapping on a star

In this subsection we assume that every token has a distinct colour so we know exactly which vertex every token must move to. Each token t has a weight w(t) and the cost of swapping tokens t and t' is w(t) + w(t'). Let H and U be the sets of tokens initially on the happy and unhappy leaves, respectively. Let A, the set of *active* tokens, be all tokens except those in H, i.e., A is U plus the token at the center vertex.

In the token permutation, the cycle that contains the token at the center vertex of the star will be called the unlocked cycle, and all other cycles will be called locked cycles. Using this terminology, Lemma 1 states that the optimum number of swaps to solve the unweighted token swapping problem is $n_U + \ell$, where $n_U = |U|$ and ℓ is the number of non-trivial locked cycles. The intuition for the lemma, and the reason for our terminology, is that every locked cycle must be 'unlocked' by an external token, introducing one extra swap per locked cycle.

The number of swaps performed in the weighted case must be at least $n_U + \ell$ and we will show that an optimum solution uses either this lower bound or two extra swaps. The idea is the following: each of the locked cycles must be unlocked by some other token, and we want to use the cheapest possible token for this. Either we will use an active token and perform $n_U + \ell$ swaps, or we will introduce two extra swaps that bring and return a globally cheapest token from an initially happy leaf to the star center and use this token to unlock all the locked cycles.

Notation. The following notation will be used throughout Section 6.

Let X be the unlocked cycle. Let x be a minimum weight token in X, a be a minimum weight token in A, and h be a minimum weight token in H (h might not exist if there are no happy leaves). Observe that $w(a) \leq w(x)$. As above, let ℓ denote the number of non-trivial locked cycles in the input token permutation. Finally, let d(t) be the distance of token t from its home and let $D_w = \sum_{\text{token } t} w(t)d(t)$. Observe that D_w is a lower bound on the cost of weighted token swapping.

Before presenting the algorithm, we give an alternative formula for D_w . We will use this in the forthcoming section on weighted coloured stars. Also, it implies that in the case of unit weights, $D_w = 2n_U$, which will clarify how the present algorithm generalizes the unweighted case. For vertex v, recall our notation that $s^{-1}(v)$ is the initial token at v, and $f^{-1}(v)$ is the final token at v. Thus, a leaf vertex v is happy if and only if $s^{-1}(v) = f^{-1}(v)$.

Claim 6.
$$D_w = \sum \{w(s^{-1}(v)) + w(f^{-1}(v)) : v \text{ is an unhappy leaf}\}.$$

Proof. If t is an unhomed token whose initial and final vertices are both leaves, then it contributes 2w(t) to both sides of the equation. If t is a token whose initial vertex is the center vertex and whose final vertex is a leaf, then it contributes w(t) to both sides. Similarly, a token whose initial vertex is a leaf and whose final vertex is the center, contributes w(t) to both sides. Finally, a token that is home contributes 0 to both sides.

Corollary 7. When the weights are all 1, $D_w = 2n_U$.

We now describe the algorithm for weighted token swapping on a star. The algorithm uses the best of three possible strategies, all of which begin the same way:

1. Stategy 1. Begin solving the unlocked cycle X by repeatedly swapping the token from the star center to its home until the token x is on the star center. Next, use x to unlock and solve all the locked cycles. Finally, complete solving X. The total weight is $D_w + 2w(x)\ell$.

- 2. Strategy 2. This strategy only applies when w(a) < w(x), in which case $a \in U \setminus X$. Begin solving the unlocked cycle X by repeatedly swapping the token from the star center to its home until the token x is on the star center. Then swap x with a. Suppose a was in the locked cycle L. Use a to unlock and solve all the other locked cycles, leaving tokens of X and $L \setminus \{a\}$ fixed. Then use a to solve cycle L, which will return x to the center token. Finally, complete solving X. The effect is that one locked cycle is unlocked by x at a cost of 2w(x) and $\ell 1$ cycles are unlocked by a at a cost of $2w(a)(\ell 1)$, for a total cost of $D_w + 2w(x) + 2w(a)(\ell 1)$.
- 3. Strategy 3. This strategy only applies when h exists. Begin solving the unlocked cycle X by repeatedly swapping the token from the star center to its home until the token x is on the star center. Then swap x with h. Use h to unlock and solve all the locked cycles, leaving tokens of X fixed. Then swap h and x. Finally, complete solving X. The total weight is $D_w + 2w(x) + 2w(h) + 2w(h) = D_w + 2w(x) + 2w(h)(\ell + 1)$.

To decide between the strategies we find the minimum of $w(x)(\ell-1)$, $w(a)(\ell-1)$, $w(h)(\ell+1)$ and use the corresponding strategy 1, 2, or 3, respectively, achieving a total weight of $D_w + 2w(x) + 2\min\{w(a)(\ell-1), w(h)(\ell+1)\}$.

Theorem 8. The above algorithm finds a minimum weight swap sequence and the weight of the swap sequence is:

$$D_w + 2w(x) + 2\min\{w(a)(\ell-1), w(h)(\ell+1)\}.$$

Observe that in the case of unit weights, $D_w = 2n_U$ by Corollary 7, so the theorem says that the minimum number of token moves is $2n_U + 2 + 2(\ell - 1) = 2n_U + 2\ell$, i.e., the number of swaps is $n_U + \ell$, which matches what we know for the unweighted case.

To prove the theorem, we will need the following result about the unweighted star.

Lemma 9. Any swap sequence on an unweighted star that moves a happy leaf does at least two more swaps than an optimal swap sequence.

Proof. By Lemma 1, solving the unweighted problem on a star optimally takes $n_U + \ell$ swaps, where n_U is the number of unhappy leaves and ℓ is the number of non-trivial locked cycles. It suffices to check that after swapping a happy token with the center token the value given by the formula is increased by one. Indeed, the number of non-trivial locked cycles stays the same and the number of unhomed leaves increases by one, hence, the net change is +1. \square

We now prove Theorem 8.

Proof. The swap sequence found by the algorithm realizes the formula given in the theorem. It remains to show that the formula provides a lower bound on the weight of any swap sequence.

To reach its home, each token t must contribute weight at least w(t)d(t), for a total over all tokens of D_w . If $\ell = 0$ then U - X is empty so w(a) = w(x) and the formula

evaluates to D_w , which is a lower bound. Assume from now on that $\ell \geq 1$. In addition to the moves accounted for in D_w , there must be at least 2ℓ other token moves, two for each locked cycle. Furthermore, there must be a first move that swaps some token t of X with a token outside X. This swap can only happen when t is at the center vertex. Since t will then be unhomed, there must be a move that returns token t back to the center vertex. The minimum weight for each of these moves is w(x), and this provides the term 2w(x) in the lower bound. Subtracting these two moves from the required 2ℓ moves leaves $2(\ell-1)$ moves still to be accounted for.

We now consider two cases depending whether a token of H is moved or not. If no token of H is moved in the swap sequence, then the best we can do for the remaining $2(\ell-1)$ moves is to use a minimum weight token from A, so the weight is at least $D_w + 2w(x) + 2(\ell-1)w(a)$.

Next, consider swap sequences that move a token of H. By Lemma 9, the sequence must do at least two extra swaps, i.e., at least 4 extra token moves. Thus the number of moves (beyond those for D_w) is at least $2\ell + 4$. As argued above, we need two moves for a token of X, costing at least w(x) each. We also need two moves for a token of H (to leave its home and then return) costing at least w(h) each. This leaves 2ℓ further moves. This gives weight at least $D_w + 2w(x) + 2w(h) + 2\ell \min\{w(a), w(h)\}$. If $w(h) \geq w(a)$ then this lower bound is higher than the previous ones and becomes irrelevant. If w(h) < w(a), then the bound becomes $D_w + 2w(x) + 2w(h) + 2\ell w(h) = D_w + 2w(x) + 2w(h)(\ell + 1)$.

Thus, combining these possibilities, we have a lower bound of $D_w+2w(x)+2\min\{w(a)(\ell-1),w(h)(\ell+1)\}$, which completes the proof.

6.2.2 Coloured token swapping on a star

Recall that in the coloured token swapping problem, tokens and vertices are assigned colours, possibly with multiple tokens and vertices sharing the same colour, and the aim is to move the tokens to vertices of corresponding colours using a minimum number of swaps.

Our algorithm will find a token-vertex assignment that maps each token t of colour c to a vertex v of colour c, with the interpretation that token t should move to vertex v in the token swapping problem. Such an assignment yields a standard token-swapping problem which, by Lemma 1, requires $n_U + \ell$ swaps, where n_U is the number of unhappy leaves and ℓ is the number of non-trivial locked cycles. Thus, we want a token-vertex assignment that minimizes $n_U + \ell$. Note that minimizing n_U is the same as maximizing n_H , the number of happy leaves since $n_U = n - 1 - n_H$, where n is the number of vertices in the star.

We will find an optimum token-vertex assignment using an auxiliary multigraph G that has a vertex for each colour and one edge for each vertex of the star: for a vertex of colour c with an initial token of colour d, add a directed edge from c to d in G. In case c = d this edge is a loop. See Figure 7 for an example.

Let λ be the number of leaf loops of G—loops corresponding to leaf vertices of the star. Any leaf loop corresponding to leaf vertex v and token t can be turned into a happy leaf by assigning token t to vertex v. This maximizes the number of happy leaves, n_H .

In the input, the number of vertices of colour c is equal to the number of tokens of colour c. Thus, each vertex of G has in-degree equal to out-degree, which implies that any

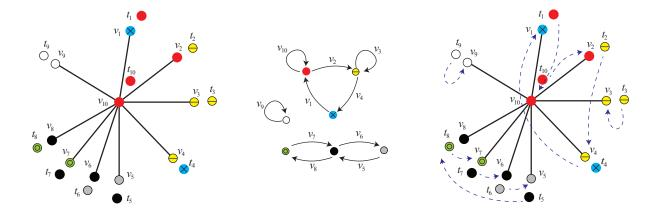


Figure 7: Left: an input for coloured token swapping on a star. The token at a vertex is drawn as a disc near the vertex. A token must move to a vertex of the same colour. Middle: the multi-graph G with edges labelled by the corresponding vertex of the star. There are 3 loops but one of them corresponds to the center vertex of the star, so $\lambda = 2$. There are 3 connected components, but one is trivial, and one contains the edge corresponding to the center vertex so $\kappa = 1$. Right: a token-vertex assignment (shown by the dashed arrows) that minimizes $n_U + \ell$. One may also observe that assigning token t_{10} to the center vertex v_{10} or token t_7 to vertex v_8 are both sub-optimal.

connected component in G is strongly connected and has a directed Eulerian tour. We call a connected component trivial if it has one vertex. Let κ be the number of non-trivial connected components of G not counting the component that contains the edge corresponding to the center vertex of the star.

The algorithm for coloured token swapping on a star is as follows:

1. Find a token-vertex assignment:

- (a) Construct the multigraph G.
- (b) For each of the λ leaf-loops, assign its token to its vertex.
- (c) Remove the leaf-loops from G to obtain G'. Observe that κ is unchanged, and G' is still Eulerian. For each connected component of G' find an Eulerian tour that traverses all the edges of the component. Convert each Eulerian tour to a token-vertex assignment as follows: Suppose the edges of the tour are labelled by vertices v_1, v_2, \ldots, v_b (we are freely re-labelling vertices to ease the notation), and suppose that the edge of G labelled v_i goes from colour c_{i-1} to colour c_i (subscript addition modulo b). Then vertex v_i has colour c_{i-1} and the colour of its initial token, say t_i , is c_i . The next edge in the tour corresponds to vertex v_{i+1} of colour c_i . Assign token t_i to vertex v_{i+1} . Note that both have colour c_i . This assignment is well-defined since the edges of the walk correspond to distinct vertices with distinct initial tokens. Note that this token-vertex assignment introduces a cycle $t_1, t_2, \ldots t_b$ in the corresponding token permutation.

2. Solve the (un-coloured) token swapping problem determined by the computed tokenvertex assignment.

This algorithm produces a token-vertex assignment with λ happy leaves, and κ non-trivial locked cycles, one for each non-trivial connected component of G' except the component that contains the edge corresponding to the center vertex of the star. In other words, $n_H = \lambda$, $n_U = n - 1 - \lambda$ and $\ell = \kappa$. Thus the number of swaps is $(n - 1 - \lambda) + \kappa$ by Lemma 1.

Our goal in the remainder of this subsection is to prove that the algorithm uses the minimum number of swaps which means showing that any token-vertex assignment results in at least $(n-1-\lambda) + \kappa$ swaps. The following lemma will help us do that. (Note: the third statement in the lemma will be useful in the next section.)

Lemma 10. Any token-vertex assignment T has the following properties:

- 1. T has at most λ happy leaves.
- 2. T has at least κ non-trivial locked cycles.
- 3. If T has λ happy leaves then the tokens in the unlocked cycle of T are a subset of X_A , where X_A is the set of tokens that are in the unlocked cycle resulting from the above algorithm.
- *Proof.* 1. Happy leaves only arise from leaf loops so T has at most λ happy leaves.
- 2. The token permutation corresponding to T can be expressed as a set C of cycles. We claim that each cycle $C \in C$ corresponds to a closed walk \bar{C} of the same size in G and that every edge of G is in \bar{C} for some $C \in C$. This will prove property 2, because it implies that we need at least one cycle for each connected component in G, and more precisely, that we need at least one non-trivial locked cycle for each of the components counted in κ .

Consider an edge of G, say the edge corresponding to the vertex whose initial token is t_1 . Token t_1 appears in some cycle $C \in \mathcal{C}$, say (t_1, t_2, \ldots, t_b) . (We are freely re-naming tokens, vertices, and colours in this proof.) Suppose token t_i has colour c_i and is initially at vertex v_i . Then the cycle moves token t_i to vertex v_{i+1} (subscript addition modulo b). Since the token-vertex assignment respects the colours, vertex v_{i+1} has colour c_i . Also, vertex v_{i+1} has initial token t_{i+1} of colour c_{i+1} . Thus there is a corresponding edge c_i , c_{i+1} in G. Therefore, the cycle corresponds to a closed walk in G. Also, this closed walk uses the edge we began with, the one whose initial token is t_1 .

3. The unlocked cycle of T is the one that contains the token t_c initially on the center vertex u. By the argument above, the tokens in the unlocked cycle must come from the connected component of G that contains the edge labelled with u. This set of tokens consists of X_A together with some tokens of leaf-loops. But if T has λ happy leaves, then all the leaf-loops have been turned into happy leaves, so the set of tokens is reduced to X_A . Thus, the tokens of the unlocked cycle are a subset of X_A .

We are now ready to prove that the algorithm is optimal:

Theorem 11. The above algorithm uses $(n-1-\lambda) + \kappa$ swaps and this is the minimum possible.

Proof. As already stated, the algorithm uses $(n-1-\lambda) + \kappa$ swaps.

By Lemma 10 any other token-vertex assignment results in at most λ happy leaves, i.e. at least $n-1-\lambda$ unhappy leaves, and at least κ non-trivial locked cycles, and therefore, by Lemma 1, at least $(n-1-\lambda)+\kappa$ swaps.

6.2.3 Weighted coloured token swapping on a star

Our algorithm for weighted coloured token swapping on a star is as follows:

- 1. Ignore the weights and find a token-vertex assignment as in Step 1 of the algorithm in the previous section.
- 2. Using this token-vertex assignment T and the original token weights, run the algorithm for the (uncoloured) weighted star.

In order to show that this algorithm is correct, we will first show that any optimum token-vertex assignment must turn all leaf-loops into happy leaves. After that we only need to compare the solution found by the algorithm to solutions with this property.

Claim 12. Suppose T is a token-vertex assignment and there is a leaf-loop consisting of a leaf vertex v with token t such that both v and t have colour c, but the token-vertex assignment does not assign t to v. Then T is not optimum for the weighted problem.

Proof. By Theorem 8, the cost of T is

$$F(T) = D_w + 2w(x) + 2\min\{w(a)(\ell - 1), w(h)(\ell + 1)\},\$$

where $D_w, w(x), w(a), w(h)$, and ℓ depend on T. We will construct a new token-vertex assignment T' that assigns t to v and has F(T') < F(T).

Since t is not assigned to v, t must be part of some non-trivial cycle C in the token permutation determined by T. Suppose that the cycle C contains tokens p, t, q in that order (possibly p = q), with initial vertices s(p), s(t) = v, s(q), respectively. Define a new token-vertex assignment T' that assigns t to v, i.e., v becomes a happy leaf, and shortcuts the rest of C by assigning token p to vertex s(q). This is valid because token p and vertex s(q) both have colour c, the same as t. The new cycle C' is formed by deleting t from C. We will compare F(T) and F(T') by looking at the quantities $D_w, w(x), w(a), w(h)$ and ℓ .

First of all, no leaf becomes unhappy, so no token leaves H and w(h) does not increase. Furthermore, v becomes happy, so by Claim 6, D_w decreases by at least 2w(t).

Next we show that w(x) does not increase. That would only happen if t leaves the set X. Then C must be the unlocked cycle. Since t is at a leaf vertex, the token from the center vertex remains in C', so C' is the new unlocked cycle. Furthermore, token p, which is a 'twin' of t in the sense that it has the same colour and weight, remains in C', so w(x) remains the same.

Finally we must consider ℓ and w(a). Here we will separate out one special case—when |C| = 2 and C exchanges two leaf tokens, in which case C' becomes a trivial locked cycle. If we are not in the special case then either C' is a non-trivial locked cycle, or C' is the unlocked cycle. In either case C has the same status, so ℓ is unchanged and t's twin p remains in the active set A so w(a) does not increase. Thus F(T') < F(T) when we are not in the special case.

It remains to consider the special case when C exchanges two leaf tokens. Then C was a non-trivial locked cycle, but C' is a trivial locked cycle. Thus ℓ decreases by 1. Furthermore, by Claim 6, D_w decreases by at least 4w(t) since two leaves become happy. If w(a) does not increase then we are fine. If it does increase then w(a) = w(t) and t was the minimum weight element in A. Because we are in the special case, both t and its twin token p have left A and joined H. If F(T) is determined by $w(h)(\ell+1)$ we are again fine. Hence we only need to provide an additional argument if $F(T) = D_w + 2w(x) + 2w(a)(\ell-1)$. Since we now have a token of weight w(a) = w(t) in H, Strategy 3 gives a swap sequence for T' of weight at most $(D_w - 4w(t)) + 2w(x) + 2w(t)(\ell) = D_w - 2w(t) + 2w(x) + 2w(t)(\ell-1)$. Thus F(T') < F(T) even in the special case.

With this claim in hand, we are ready to prove that the algorithm is correct.

Theorem 13. The above algorithm solves the weighted coloured token swapping problem on a star optimally.

Proof. By Theorem 8, the cost of a token-vertex assignment T is

$$F(T) = D_w + 2w(x) + 2\min\{w(a)(\ell - 1), w(h)(\ell + 1)\},\$$

where $D_w, w(x), w(a), w(h)$, and ℓ depend on T.

We will compare the cost of a token-vertex assignment T_A found by the algorithm to an optimum token-vertex assignment T_{OPT} . By Claim 12, T_{OPT} turns all leaf-loops into happy leaves, so it has λ happy leaves. The algorithm does the same, so T_A and T_{OPT} have the same set H of tokens on happy leaves, and the same set U of tokens on unhappy leaves. This implies that w(a) and w(h) are the same for T_A and T_{OPT} .

Next, we claim that D_w is the same for T_A and T_{OPT} . This follows directly from Claim 6 since the set of unhappy leaves is the same.

It remains to compare ℓ (the number of non-trivial locked cycles) and w(x) between T_A and T_{OPT} . Both values should be as small as possible in T_{OPT} . The algorithm achieves $\ell = \kappa$ and $w(x) = \min\{w(t) : t \in X_A\}$, where X_A is the set of tokens in the unlocked cycle of T_A . By Lemma 10(2) T_{OPT} has at least κ non-trivial locked cycles. By Lemma 10(3), T_{OPT} 's set of tokens in the unlocked cycle is a subset of X_A (here we again use the fact that T_{OPT} has λ happy leaves). Thus T_A and T_{OPT} achieve the same values for ℓ and w(x). This completes the proof that the algorithm achieves the minimum value of F(T).

7 Token Swapping on Brooms

In this section we give a polynomial-time algorithm for token swapping on a broom.

A broom is a tree that consists of a star joined to the endpoint of a path. Suppose that the broom's star has k leaves, v_1, \ldots, v_k and one center vertex, v_{k+1} , and its path has n-k vertices, $v_{k+1}, v_{k+2}, \ldots, v_n$. See Figure 8. We will call vertices v_1, \ldots, v_k the star leaves and call vertices $v_{k+1}, v_{k+2}, \ldots, v_n$ the path vertices. We will call v_{k+1} the center vertex, though we also consider it to be a path vertex. For purposes of identification, we will orient the edges of a broom from lower index vertices to higher index vertices, and we will draw brooms with edges directed to the right as in the figure.

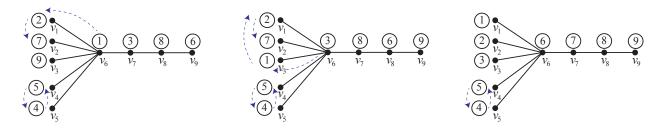


Figure 8: A broom with leaves v_1, v_2, v_3, v_4, v_5 , path v_6, v_7, v_8, v_9 and center vertex v_6 . Left: The initial placement of tokens (drawn in circles). Destinations within the star are indicated by dashed lines. Tokens 4 and 5 form a cycle on the star leaves and will be exchanged by Step 2 of the algorithm. The algorithm begins with token 9. Step 1(b) does not apply, so token 9 is moved to its home. Middle: The token placement after token 9 is homed. Token 8 will be homed next. For token 7, Step 1(b) applies, since the chain starting from token 3 on the center vertex leads to token 7. Right: The token placement after tokens 8 and 7 are homed.

The input to the problem is a broom and an initial assignment of tokens 1, 2, ..., n to the vertices. The problem is to find a minimum length sequence of swaps to "sort" the labels, i.e., to get label i at vertex v_i for all i.

In 1999 Vaughan [41] gave a polynomial-time algorithm for token swapping on a broom. Her algorithm is a bit more complicated than ours and her proof of correctness is long (14 pages). Another polynomial-time algorithm for token swapping on a broom was given by Kawahara et al. [23] (with proof in [22]). They use the term "star-path" instead of "broom" and were unaware of Vaughan's work. Their algorithm is simple, but their proof is again long (11 pages). Our correctness proof is shorter. Further comparisons can be found below. It is interesting that three independently developed algorithms for the problem are similar in nature, and that all three correctness proofs are non-trivial. None of the three manage to give a formula for the number of swaps that is independent of the operation of algorithm (such as the formulas for paths and stars).

We will call the tokens $1, \ldots, k$ —the tokens that want to end up at the star leaves—the star tokens and we will call the other tokens the path tokens. A centered star chain of token t_{m+1} is a sequence of tokens t_1, \ldots, t_{m+1} such that

- t_1 is currently at the center vertex,
- t_2, \ldots, t_{m+1} are currently at star vertices,
- for $1 \le i < m$, t_i 's home currently contains t_{i+1} , i.e., the sequence forms a chain in the token permutation.

For example, in Figure 8(b) token 7 has a centered star chain 3, 1, 2, 7.

7.1 Algorithm for token swapping on a broom

Our algorithm, \mathcal{A} , is as follows.

- 1. While there is a path token that is not home:
 - (a) Let p_{max} be the maximum path token that is not home.
 - (b) If p_{max} is on a star leaf and has a centered star chain $t_1, \ldots, t_m, p_{\text{max}}$ then perform the m swaps that move t_i home for $i = 1, \ldots, m$. The final swap moves p_{max} to the center vertex.
 - (c) Home p_{max} .
- 2. (At this point all path tokens are home.) Solve the star.

Step 2 of the algorithm just involves solving the star at the end, and is well-understood from previous work. Note that the algorithm does not move happy leaves—thus, correctness of the algorithm implies that the Happy Leaf Conjecture is true for brooms.

We begin our analysis of the algorithm by noting that Step 1 has the following nice properties:

- (P1) Every path token moves left for a time (as larger tokens move past it) and then moves right to its home.
- (P2) Every swap performed by the algorithm either moves the largest unhomed path token to the right, or homes a star token. When we are lucky, a single swap does both (the last swap performed in Step 1(b)).

We prove correctness of the algorithm in Section 7.3 below. Before that, we analyze the number of swaps used by the algorithm (this is not needed for the correctness proof) and we compare our algorithm to the others.

7.2 Algorithm analysis

We first consider Step 2. Let ℓ_S be the number of non-trivial cycles in the initial permutation that only involve star tokens on star leaves, and let n_S be the number of tokens that are in these cycles. These tokens are not touched by Step 1, and we claim that, conversely, after Step 1, these are the only unhomed tokens. The reason is that no swap performed by the

algorithm can create a cycle involving star tokens on star leaves—this is precisely what Step 1(b) prevents. Thus, by Lemma 1 the number of swaps performed by Step 2 of the algorithm is $n_S + \ell_S$.

It remains to analyze the number of swaps performed in Step 1. To ease notation, we now assume that n_S is 0. Let W be the number of swaps performed by Step 1 of the algorithm. Write $W = W_P + W_S$ where W_P is the number of swaps that involve a path token and W_S is the number of swaps that involve two star tokens. Then $W_S = S_U - L$, where S_U is the number of unhomed star tokens and L is the number of 'lucky' swaps that move p_{max} to the right AND home a star token. Equivalently, L is the number of times Step 1(b) of the algorithm is performed.

To analyze W_P , we will allocate each of its swaps to the maximum path token involved in the swap. Then $W_P = \sum_p W(p)$ where W(p) is the number of swaps allocated to path token p. For any path token p, define d(p) to be the distance (the number of edges) from a star leaf to p's home. Observe that it does not matter which star leaf we use in this definition. Relative to the initial token placement, let r(p) be the number of tokens smaller than p that occur to the right of p.

Claim 14. W(p) is the minimum of d(p) and r(p).

Proof. By Property (P1), the movement of every path token p during the algorithm consists of some number of steps to the left followed by some number of steps to the right until p reaches its home. The leftward steps are caused by larger tokens moving over p and are allocated to the larger tokens. W(p) counts the rightward steps of token p.

Let C be the configuration of tokens after the algorithm has homed all tokens larger than p. In C, the tokens larger than p take up all the vertices to the right of p's home, so p will be to the left of its home. Let $r_C(p)$ be the number of tokens smaller than p that occur to the right of p in configuration C. Then $W(p) = r_C(p)$. No swap has occurred between p and a smaller token, so $r_C(p) \leq r(p)$. Furthermore, $r_C(p) = r(p)$ unless p is at a star leaf (in which case some of the original r(p) vertices may have moved to other star leaves). We now consider two possibilities:

- If p is at a star leaf in configuration C then its distance from its home is d(p) so $W(p) = d(p) = r_C(p)$, which implies that $d(p) \le r(p)$. Thus $W(p) = \min\{d(p), r(p)\}$.
- If p is not at a star leaf in configuration C then $r(p) = r_C(p) < d(p)$. Then W(p) = r(p), and again $W(p) = \min\{d(p), r(p)\}$.

In either case,
$$W(p) = \min\{d(p), r(p)\}.$$

In summary, the number of swaps, W, performed by Step 1 of the algorithm can be expressed in terms of the initial token placement except for the 'lucky' term L, which is found by running the algorithm:

Lemma 15.
$$W = \sum \{\min\{d(p), r(p)\} : p \text{ a path token}\} + S_U - L.$$

Vaughan's algorithm. The algorithm by Vaughan [41] is similar to our algorithm. We introduce one new concept, generalizing a centered star chain. A *star chain* of token t_{m+1} is a sequence of tokens t_1, \ldots, t_{m+1} such that

- t_1 is not at a star vertex,
- t_2, \ldots, t_{m+1} are currently at star vertices,
- for $1 \le i < m$, t_i 's home currently contains t_{i+1} , i.e., the sequence forms a chain in the token permutation.

Using this terminology, Vaughan's algorithm is as follows.

- 1. While there is a path token on a star leaf:
 - (a) Let p_{max} be the maximum path token on a star leaf.
 - (b) Let t be the leftmost token on a path vertex that is smaller than p_{max} .
 - (c) Swap t leftward along the path to the center vertex. Let $t_1, \ldots, t_m, p_{\text{max}}$ be the star chain of p_{max} . Swap t to the star vertex that is the home of t_1 and continue resolving the star chain (next moving t_2) until p_{max} is swapped to the center vertex. Note that token t will be home only if and only if the star chain was centered.
- 2. Solve the star. Solve the path.

It can be shown that the two algorithms are equivalent. Vaughan proved that her algorithm is correct by transforming any optimal swap sequence to one that matches her algorithm in its first phase. Her proof is difficult because properties (P1) and (P2) do not hold.

Alternate algorithm. The algorithm by Kawahara et al. [22] is very simple:

- 1. While there is a token that is not home:
 - (a) Let t_{max} be the maximum token that is not home.
 - (b) While the center vertex contains a star token, home it.
 - (c) Home t_{max} .

Their algorithm satisfies (P2) but not (P1) (in particular, a path token may bounce around inside the star) which makes their proof difficult.

7.3 Correctness

In order to prove that algorithm \mathcal{A} finds an optimal swap sequence, i.e., a swap sequence with a minimum number of swaps, we will prove that for any input to the token swapping problem on a broom there is an optimal swap sequence with some nice properties, and then apply induction on n. We begin with an easy observation about optimal swap sequences.

Claim 16. An optimal swap sequence does not contain two swaps that swap the same two tokens.

Proof. We prove the contrapositive. Suppose the swap sequence $\sigma = \sigma_1 \sigma_2 \cdots \sigma_m$ sorts the tokens but contains two swaps σ_i and σ_j , i < j, that swap the same two tokens a and b. Modify σ by deleting σ_i and σ_j and, for each k, i < k < j, exchanging the roles of a and b. The result is a shorter swap sequence that sorts the tokens.

Next we show that an optimal swap sequence that minimizes the number of swaps on path edges has some nice properties. For convenience, we will say that a swap sequence is P-optimal if it is an optimal swap sequence and minimizes the number of swaps on path edges.

Lemma 17. A P-optimal swap sequence σ has the following properties:

- 1. No swap of two star tokens occurs on a path edge.
- 2. For every swap on a path edge that involves a path token, the larger of the two tokens moves to the right.
- 3. No token crosses the first path edge, (v_{k+1}, v_{k+2}) , from left to right and later from right to left. (No token "re-enters the star".) In particular, this implies that no star token crosses the first path edge from left to right.
- 4. The path tokens that cross the first path edge from left to right do so in order (the first one that crosses is larger than the others, etc.).
- Proof. (1) Suppose two star tokens s and t swap on a path edge in σ . We will show how to modify σ to obtain an optimal swap sequence with fewer swaps on the path edges. Sometime after the swap of s and t in σ , both s and t must enter the star (perhaps multiple times). Suppose the last time one of them enters the star, it is t that enters. Then in this configuration T, token t is on the center vertex and s is at a star leaf. We will modify σ as follows. Omit the swap of s and t. Then carry out the swap sequence, but with s and t exchanged. Continue until the point in σ where configuration T was reached. Then swap s and t. Now we are back in configuration T. The same number of swaps have been performed, but a swap on a path edge has been replaced by a swap on a star edge, so the number of swaps on path edges has been reduced.
- (2) Call a swap "bad" if it swaps two tokens by moving a path token to the left and a smaller token to the right. Suppose σ has a bad swap on a path edge. As above, we will show how to

modify σ to obtain an optimal swap sequence with fewer swaps on the path edges. Suppose that, in σ , path token p swaps to the left with a smaller token t on a path edge. In the final configuration, p must be to the right of t. They cannot swap directly by Claim 16. So it must happen that p reaches a star leaf, then t reaches a star leaf, then p goes to the center vertex. Call this intermediate configuration T'. We will modify σ as follows. Omit the swap of p and t. Then carry out the swap sequence, but with p and t exchanged. Continue until the point in σ where configuration T' was reached. Then swap p and t. Now we are back in configuration T'. The same number of swaps have been performed, but a swap on a path edge has been replaced by a swap on a star edge, so the number of swaps on path edges has been reduced.

(3) Suppose that in σ there is a swap σ_i where a token t crosses the first path edge from left to right, and a later swap σ_j , j > i where t crosses the first path edge from right to left. Take the minimum possible j > i. Suppose σ_i involves tokens t and a and σ_j involves tokens t and b. We first claim that token b must be on a star leaf when σ_i takes place. Suppose b were on a path edge when σ_i takes place. Then b would be to the right of t. Between σ_i and σ_j , token t may move around on path edges, but not the first path edge (by our assumption on j). Token b cannot swap twice with t in an optimal swap sequence, so b must still be to the right of t when σ_j takes place, a contradiction.

We will modify σ as follows. Just before σ_i , swap t (on the center vertex) and b (on a star leaf). Then carry out the swap sequence $\sigma_i, \ldots, \sigma_{j-1}$, but with t and b exchanged. Then omit swap σ_j . This gives the same result. The same number of swaps have been performed, but a swap on a path edge has been replaced by a swap on a star edge, so the number of swaps on path edges has been reduced.

(4) Suppose a smaller path token s crosses the first path edge from left to right in swap σ_i and later on, say in swap σ_j , j > i, a larger path token t crosses the first path edge from left to right. By property (3), token s does not re-cross the first path edge. Then, after t crosses, tokens s and t are in the wrong order on the path. Since neither token re-enters the star by (3), they must swap on the path during some later swap σ_h , h > j. Now consider where token t is when swap σ_i occurs. If t is on the path, then in order for t to exit the star in swap σ_j , it must first swap with s. But then the two tokens swap twice, which contradicts Claim 16. Therefore, we may assume that t is at a star leaf when σ_i occurs. We will modify σ as follows. Swap s and t just before σ_i , then carry out the swap sequence with s and t exchanged until swap σ_h , and omit σ_h . This gives the same result. The same number of swaps have been performed, but a swap on a path edge has been replaced by a swap on a star edge, so the number of swaps on path edges has been reduced.

Theorem 18. Algorithm A above finds a swap sequence with a minimum number of swaps.

Proof. By induction on the number of tokens in the path, with the base case when the path has no edges and the broom is just a star. For the general induction step it suffices to show that the swaps performed in the first phase of the algorithm when $p_{\text{max}} = n$ are part of an optimal swap sequence. We consider 3 cases depending on the initial position of token n.

Case 1. Token n is initially on a path vertex, not the center vertex. Let σ be a P-optimal swap sequence. By Lemma 17, Property (2) token n only moves to the right in σ . We claim that we can modify σ to do the swaps involving n first. Let σ_i be the swap in σ that homes token n, and let T be the resulting configuration of tokens. Let k be the distance from token n's initial position to its home vertex v_n . Then there are k swaps in $\sigma_1, \ldots, \sigma_i$ that involve token n. Let σ' be the subsequence of $\sigma_1, \ldots, \sigma_i$ consisting of the i-k swaps that do not involve token n. Construct a swap sequence, τ , that first homes token n in k swaps, then performs the swaps σ' , and then proceeds with swaps $\sigma_{i+1}, \ldots, \sigma_m$. Homing token n leaves the remaining tokens in the same relative order along the path and does not alter the tokens in the star. Thus, the swaps σ' can be performed next, and the result is the same configuration T as achieved by σ . This implies that τ is an optimal swap sequence that matches our algorithm in the first phase.

Case 2. Token n is initially on the center vertex. Let σ be a P-optimal swap sequence. Sequence σ must contain a swap, say σ_j that swaps token n along the first path edge $e = (v_{k+1}, v_{k+2})$. By Lemma 17, Property (4) this is the first swap that occurs along edge e. If there are no swaps before σ_j on star edges, then we can just apply the argument from Case 1—home token n first, and then proceed with the swaps that do not involve token n.

Thus it suffices to show that there is a P-optimal swap sequence that does not do any swaps on star edges before swapping token n along the first path edge. We will adjust σ to make this true. Separate the subsequence $\sigma_1, \ldots, \sigma_{j-1}$ into two subsequences: σ' , the swaps that operate on path edges, and σ'' , the swaps that operate on star edges. Observe that we can rearrange $\sigma_1, \ldots, \sigma_j$ to perform σ' and then σ'' , since there is no interaction between the star and the path in this time interval. Observe that σ' does not move token n, and that σ'' returns token n to the center vertex. We will do one more modification. After σ' , perform the swap σ_j , which swaps token n with token n, say. Then perform the sequence n of swaps on star edges but with n in place of n. Clearly this gives the same result, with the same number of swaps, and the same number of swaps on path edges. Thus there is an optimal swap sequence that matches our algorithm in the first phase.

Case 3. Token n is initially on a star leaf. Let the token on the center vertex be t. Consider a P-optimal swap sequence σ with the further property that it does a minimum number of swaps on star edges before the first swap, σ_h , that moves token n to the center vertex. We will show that σ performs the same swaps as our algorithm does up to the point where the algorithm moves token n to the center vertex.

If the situation in Step 1(b) applies, we will say there is a *complete homing cycle* from t to n. Using this terminology, our algorithm does a complete homing cycle if it exists, and otherwise swaps n and t. We must prove that σ does the same. Our proof will have two steps:

- (1) σ either swaps n and t or does a complete homing cycle.
- (2) If there exists a complete homing cycle then σ does it.

To prove (1), suppose that σ does not swap n and t and does not do a complete homing cycle. By Lemma 17, Property (4) applied to σ , the first swap on the first path edge involves token n. Thus, the tokens on the star and the tokens on the path do not interact until after

swap σ_h . Consider the subsequence σ' of $\sigma_1, \ldots, \sigma_h$ that consists of swaps on star edges. They achieve a certain permutation \mathcal{P} of the tokens on the star. By hypothesis, σ' is a minimum length swap sequence effecting the permutation \mathcal{P} . This permutation can be written as a disjoint union of cycles, and—because the token n moves to the star center, which contains token t—one of those cycles, say C has the form $(t_0t_1t_2\cdots t_\ell)$ where $t_0=t$ and $t_\ell=n$. By the known results for token swapping on stars (Lemma 1), σ' then effects the cycle C by swapping t_0 and t_1 , then t_1 and t_2 , and so on, until finally $t_{\ell-1}$ is swapped with t_ℓ . Since this places $t_\ell=n$ on the center vertex, it must complete σ' . Also, since σ does not swap n and t, we have $\ell \geq 2$.

By assumption, σ' is not a complete homing cycle. Therefore, there must be some $i=0,\ldots \ell-1$ such that the swap of t_i and t_{i+1} does not move t_i to its home. We claim that there is a P-optimal sequence with fewer swaps on star edges before n reaches the center vertex, which will be a contradiction. We will modify σ as follows. Modify the cycle C by omitting t_i (or omit t_i in case i=0). In the resulting token placement, t_{i-1} and t_i (or t_0 and t_1) are switched compared to the configuration in σ . Both tokens are on star leaves. Continue the swap sequence σ beyond σ_h until the first time when one of these two tokens is swapped (necessarily to the center vertex). Observe that such a time must exist since token t_i is not home. At this point, one of the two tokens is at the center vertex and the other is at a star leaf. Swap the two tokens at this point. The result is the same, the total number of swaps is the same, and the number of swaps on path edges is the same. Thus we have a P-optimal swap sequence with fewer swaps on star edges before n reaches the center vertex. This completes the proof of (1).

To prove (2), suppose that σ does not do a complete homing cycle. Then, by (1), σ swaps n and t and this is not a complete homing cycle. Suppose, for a contradiction, that there is a complete homing cycle of length $\ell \geq 3$. Then the swap on n and t creates—in the permutation we need to effect—a cycle C of length $\ell - 1$ among the star tokens that lie at star leaves. We now prove that it takes at least ℓ swaps to solve this cycle. (This is the same argument as used for stars.) Each token in C is distance 2 from its home, so the sum of the distances is $2(\ell - 1)$ and we need at least $\ell - 1$ swaps, since one swap can move two of the tokens closer to their homes. Furthermore, the first swap and the last swap that operate on the tokens in the cycle move only one of the cycle tokens. This gives a total of ℓ swaps. Together with the swap on n and t this is $\ell + 1$ swaps. However, doing the complete homing cycle first would take $\ell - 1$ swaps, which is better, a contradiction to σ being optimal. This completes the proof of (2).

8 Conclusions and Open Questions

Although we have not resolved the question of whether token swapping on a tree is in P or NP-complete, we have identified a previously unexplored difficulty—namely that we must decide how and when to move tokens that are at happy leaves. This difficulty does not arise for the cases where poly-time algorithms are known, specifically, paths, stars and brooms.

We showed that any algorithm that fixes tokens at happy leaves cannot achieve better

than a $\frac{4}{3}$ approximation factor, and that this lower bound rises to 2 for two of the three known approximation algorithms, thus providing tight approximation factors for them.

Furthermore, we established a difference in complexity between general trees on the one hand, and paths and stars on the other hand, namely that weighted coloured token swapping is NP-complete for general trees, but poly-time for paths and stars.

We conclude with some open questions.

- 1. Is the token swapping problem on trees NP-complete? in P?
- 2. For hardness, a first step would be to show that the problem is NP-complete with either colours or weights (rather than both, as we proved).
- 3. Characterize the class of trees for which the happy leaf conjecture holds for every token assignment. Certainly the tree should not have the 10-vertex tree of Figure 2 as a subtree.
- 4. Is there a polynomial time algorithm for token swapping on any tree for which the happy leaf conjecture holds? This may not be easy, given the difficulty of correctly solving token swapping on a broom.
- 5. Is there an approximation algorithm for token swapping on a tree with approximation factor better than 2? What is the exact approximation factor of Vaughan's algorithm? We conjecture that it is 2, perhaps even for the same example as used in Theorem 3 for the other approximation algorithms. The proof seems more elusive because a token can stray further from the path between its initial and target vertices.
- 6. The example in Figure 3, which defeats all algorithms that fix happy leaves, consists of a star joined to two paths. Such a two-tailed star is like a broom with an extra handle. We conjecture that there is a polynomial time algorithm for token-swapping on two-tailed stars. This would be a starting point towards solving token swapping when happy leaves must be swapped.
- 7. For general graphs there is a 4-approximation algorithm [28] for token swapping. Is the approximation factor 4 tight?

References

- [1] Sheldon B. Akers and Balakrishnan Krishnamurthy. A group-theoretic model for symmetric interconnection networks. *IEEE transactions on Computers*, 38(4):555–566, 1989.
- [2] Amihood Amir, Tzvika Hartman, Oren Kapah, Avivit Levy, and Ely Porat. On the cost of interchange rearrangement in strings. SIAM J. Comput., 39(4):1444–1461, 2009.

- [3] Amihood Amir and Benny Porat. On the hardness of optimal vertex relabeling and restricted vertex relabeling. In *CPM*, volume 9133 of *Lecture Notes in Computer Science*, pages 1–12. Springer, 2015.
- [4] Vincenzo Auletta, Angelo Monti, Mimmo Parente, and Pino Persiano. A linear-time algorithm for the feasibility of pebble motion on trees. *Algorithmica*, 23(3):223–245, 1999.
- [5] Vincenzo Auletta and Pino Persiano. Optimal pebble motion on a tree. *Information and Computation*, 165(1):42–68, 2001.
- [6] Lajos Balcza. On inversions and cycles in permutations. *Periodica Polytechnica Civil Engineering*, 36(4):369–374, 1992.
- [7] Édouard Bonnet, Tillmann Miltzow, and Paweł Rzążewski. Complexity of token swapping and its variants. *Algorithmica*, pages 1–27, 2017.
- [8] Laurent Bulteau, Guillaume Fertin, and Irena Rusu. Pancake flipping is hard. *Journal of Computer and System Sciences*, 81(8):1556–1574, 2015.
- [9] Gruia Călinescu, Adrian Dumitrescu, and János Pach. Reconfigurations in graphs and grids. SIAM Journal on Discrete Mathematics, 22(1):124–138, 2008.
- [10] Arthur Cayley. LXXVII. Note on the theory of permutations. *Philosophical Magazine Series* 3, 34(232):527–529, 1849.
- [11] Bhadrachalam Chitturi. Upper bounds for sorting permutations with a transposition tree. Discrete Mathematics, Algorithms and Applications, 5(01):1350003, 2013.
- [12] Erik D. Demaine and Robert A. Hearn. Playing games with algorithms: Algorithmic combinatorial game theory. In Michael H. Albert and Richard J. Nowakowski, editors, Games of No Chance 3, volume 56 of Mathematical Sciences Research Institute Publications, pages 3–56. Cambridge University Press, 2009.
- [13] Paul H Edelman. On inversions and cycles in permutations. European Journal of Combinatorics, 8(3):269–279, 1987.
- [14] Ruy Fabila-Monroy, David Flores-Peñaloza, Clemens Huemer, Ferran Hurtado, Jorge Urrutia, and David R Wood. Token graphs. *Graphs and Combinatorics*, 28(3):365–380, 2012.
- [15] Klaus-Tycho Foerster, Linus Groner, Torsten Hoefler, Michael Koenig, Sascha Schmid, and Roger Wattenhofer. Multi-agent pathfinding with n agents on graphs with n vertices: Combinatorial classification and tight algorithmic bounds. In *International Conference on Algorithms and Complexity (CIAC)*, pages 247–259. Springer, 2017.

- [16] Ashwin Ganesan. An efficient algorithm for the diameter of Cayley graphs generated by transposition trees. *International Journal of Applied Mathematics*, 42(4), 2012. Also arXiv preprint arXiv:1202.5888.
- [17] Michael R. Garey and David S. Johnson. Computers and Intractability: A Guide to the Theory of NP-Completeness. W. H. Freeman & Co., New York, NY, USA, 1979.
- [18] Oded Goldreich. Finding the shortest move-sequence in the graph-generalized 15-puzzle is np-hard. In Studies in Complexity and Cryptography. Miscellanea on the Interplay between Randomness and Computation, pages 1–5. Springer, 2011.
- [19] Gilad Goraly and Refael Hassin. Multi-color pebble motion on graphs. *Algorithmica*, 58(3):610–636, 2010.
- [20] Daniel Graf. How to sort by walking and swapping on paths and trees. *Algorithmica*, 78(4):1151–1181, 2017.
- [21] Mark R. Jerrum. The complexity of finding minimum-length generator sequences. Theoretical Computer Science, 36:265–289, 1985.
- [22] Jun Kawahara, Toshiki Saitoh, and Ryo Yoshinaka. The time complexity of permutation routing via matching, token swapping and a variant. arXiv preprint arXiv:1612.02948, 2016.
- [23] Jun Kawahara, Toshiki Saitoh, and Ryo Yoshinaka. The time complexity of the token swapping problem and its parallel variants. In *International Workshop on Algorithms and Computation*, pages 448–459. Springer, 2017.
- [24] Dohan Kim. Sorting on graphs by adjacent swaps using permutation groups. Computer Science Review, 22:89–105, 2016.
- [25] Donald Ervin Knuth. The art of computer programming: sorting and searching, volume 3. Pearson Education, 1997.
- [26] Daniel Kornhauser, Gary Miller, and Paul Spirakis. Coordinating pebble motion on graphs, the diameter of permutation groups, and applications. In *Proceedings of the 25th Annual Symposium on Foundations of Computer Science (FOCS 1984)*, pages 241–250. IEEE Computer Society, 1984.
- [27] Benjamin Kraft. Diameters of Cayley graphs generated by transposition trees. *Discrete Applied Mathematics*, 184:178–188, 2015.
- [28] Tillmann Miltzow, Lothar Narins, Yoshio Okamoto, Günter Rote, Antonis Thomas, and Takeaki Uno. Approximation and hardness of token swapping. In 24th Annual European Symposium on Algorithms (ESA 2016), LIPIcs-Leibniz International Proceedings in Informatics, volume 57. Schloss Dagstuhl-Leibniz-Zentrum fuer Informatik, 2016.

- [29] Naomi Nishimura. Introduction to reconfiguration. Algorithms, 11(4):52, 2018.
- [30] Jakob Nordström. Pebble games, proof complexity, and time-space trade-offs. *Logical Methods in Computer Science*, 9(3):15, 2013.
- [31] Igor Pak. Reduced decompositions of permutations in terms of star transpositions, generalized catalan numbers and k-ary trees. *Discrete Mathematics*, 204(1-3):329–335, 1999.
- [32] Christos H Papadimitriou, Prabhakar Raghavan, Madhu Sudan, and Hisao Tamaki. Motion planning on a graph. In Foundations of Computer Science, 1994 Proceedings., 35th Annual Symposium on, pages 511–520. IEEE, 1994.
- [33] Frederick J Portier and Theresa P Vaughan. Whitney numbers of the second kind for the star poset. *European Journal of Combinatorics*, 11(3):277–288, 1990.
- [34] Ke Qiu, Selim G. Akl, and Henk Meijer. On some properties and algorithms for the star and pancake interconnection networks. *Journal of Parallel and Distributed Computing*, 22(1):16–25, 1994.
- [35] Daniel Ratner and Manfred Warmuth. The $(n^2 1)$ -puzzle and related relocation problems. Journal of Symbolic Computation, 10(2):111–137, 1990.
- [36] J. Scherphuis. Rotational puzzles on graphs. http://www.jaapsch.net/puzzles/graphpuzz.htm.
- [37] John H. Smith. Factoring, into edge transpositions of a tree, permutations fixing a terminal vertex. *Journal of Combinatorial Theory, Series A*, 85(1):92–95, 1999.
- [38] John H. Smith. Corrigendum: Corrigendum to factoring, into edge transpositions of a tree, permutations fixing a terminal vertex [J. Combin. Theory Ser. A 85 (1)(1999) 92-95]. Journal of Combinatorial Theory Series A, 118(2):726-727, 2011.
- [39] Jan van den Heuvel. The complexity of change. Surveys in combinatorics, 409(2013):127–160, 2013.
- [40] Theresa P. Vaughan. Bounds for the rank of a permutation on a tree. *Journal of Combinatorial Mathematics and Combinatorial Computing*, 10:65–81, 1991.
- [41] Theresa P. Vaughan. Factoring a permutation on a broom. *Journal of Combinatorial Mathematics and Combinatorial Computing*, 30:129–148, 1999.
- [42] Theresa P. Vaughan and Frederick J. Portier. An algorithm for the factorization of permutations on a tree. *Journal of Combinatorial Mathematics and Combinatorial Computing*, 18:11–31, 1995.
- [43] Ling Wang, Satishkumar Subramanian, Shahram Latifi, and Pradip K Srimani. Distance distribution of nodes in star graphs. *Applied Mathematics Letters*, 19(8):780–784, 2006.

- [44] Richard M Wilson. Graph puzzles, homotopy, and the alternating group. *Journal of Combinatorial Theory, Series B*, 16(1):86–96, 1974.
- [45] Katsuhisa Yamanaka, Erik D. Demaine, Takashi Horiyama, Akitoshi Kawamura, Shin-Ichi Nakano, Yoshio Okamoto, Toshiki Saitoh, Akira Suzuki, Ryuhei Uehara, and Takeaki Uno. Sequentially swapping colored tokens on graphs. In Sheung-Hung Poon, Md. Saidur Rahman, and Hsu-Chun Yen, editors, WALCOM: Algorithms and Computation, 11th International Conference and Workshops, WALCOM 2017, Hsinchu, Taiwan, March 29-31, 2017, Proceedings., volume 10167 of Lecture Notes in Computer Science, pages 435-447. Springer, 2017.
- [46] Katsuhisa Yamanaka, Erik D. Demaine, Takehiro Ito, Jun Kawahara, Masashi Kiyomi, Yoshio Okamoto, Toshiki Saitoh, Akira Suzuki, Kei Uchizawa, and Takeaki Uno. Swapping labeled tokens on graphs. *Theoretical Computer Science*, 586:81–94, 2015.
- [47] Katsuhisa Yamanaka, Takashi Horiyama, J Mark Keil, David Kirkpatrick, Yota Otachi, Toshiki Saitoh, Ryuhei Uehara, and Yushi Uno. Swapping colored tokens on graphs. Theoretical Computer Science, 729:1–10, 2018.
- [48] Katsuhisa Yamanaka, Takashi Horiyama, David Kirkpatrick, Yota Otachi, Toshiki Saitoh, Ryuhei Uehara, and Yushi Uno. Swapping colored tokens on graphs. In Workshop on Algorithms and Data Structures, pages 619–628. Springer, 2015.
- [49] Chao Yang. Sliding puzzles and rotating puzzles on graphs. *Discrete Mathematics*, 311(14):1290–1294, 2011.
- [50] Gaku Yasui, Kouta Abe, Katsuhisa Yamanaka, and Takashi Hirayama. Swapping labeled tokens on complete split graphs. SIG Tech. Rep., 2015(14):1–4, 2015.
- [51] Jingjin Yu. Intractability of optimal multirobot path planning on planar graphs. *IEEE Robotics and Automation Letters*, 1(1):33–40, 2016.
- [52] Jingjin Yu and Steven M LaValle. Optimal multirobot path planning on graphs: Complete algorithms and effective heuristics. *IEEE Transactions on Robotics*, 32(5):1163–1177, 2016.
- [53] Jingjin Yu and Daniela Rus. Pebble motion on graphs with rotations: Efficient feasibility tests and planning algorithms. In *Algorithmic foundations of robotics XI*, pages 729–746. Springer, 2015.