# Frequency-Resolved Optical Gating Recovery via Smoothing Gradient

Samuel Pinilla, Student Member, IEEE, Tamir Bendory, Yonina C. Eldar, Fellow Member, IEEE, and Henry Arguello, Senior Member, IEEE

Abstract—Frequency-resolved optical gating (FROG) is a popular technique for complete characterization of ultrashort laser pulses. The acquired data in FROG, called FROG trace, is the Fourier magnitude of the product of the unknown pulse with a time-shifted version of itself, for several different shifts. To estimate the pulse from the FROG trace, we propose an algorithm that minimizes a smoothed non-convex least-squares objective function. The method consists of two steps. First, we approximate the pulse by an iterative spectral algorithm. Then, the attained initialization is refined based upon a sequence of block stochastic gradient iterations. The overall algorithm is conceptually simple, numerically scalable, and easy-to-implement. Empirically, our approach outperforms all competitive alternatives under noiseless and noisy scenarios, and when the FROG trace is incomplete, that is, when only few shifts are recorded. In addition, we prove that in the vicinity of the true solution, the algorithm converges to a critical point. The code for all experiments is publicly available at https://github.com/samuelpinilla/FROG.

*Index Terms*—Pulse reconstruction, spectral algorithm, FROG, ultrashort pulse characterization, phase retrieval, smoothing gradient technique.

#### I. INTRODUCTION

**P**HASE retrieval (PR) is the inverse problem of recovering a signal from its Fourier magnitude [1]. PR arises in many fields in science and engineering, such as optics [2], [3], astronomical imaging [4], microscopy [5], and X-ray crystallography [6]. In this work, we focus on a popular technique for full characterization of ultra short pulses, originally developed in 1991, called frequency-resolved optical gating [7], [8]. The acquired data in FROG corresponds to the squared Fourier magnitude of the product of the unknown pulse with its delayed replica, for several different time shifts, in a nonlinear optical medium. This measured data is called the *FROG trace*. In this paper, we focus on the inverse problem of recovering a pulse from its FROG trace.

Recent works have studied conditions under which a pulse can be uniquely identified, up to trivial ambiguities, from its FROG trace [9], [10]. In Section II we present and discuss these results. The most commonly used algorithm to estimate

H. Arguello is with the Department of Computer Science, Universidad Industrial de Santander, Bucaramanga, Santander, 680002 Colombia. e-mail: henarfu@uis.edu.co.

Manuscript received November XX, 201X; revised August XX, 201X.

a pulse from its FROG trace is the principal component generalized projections (PCGP), originally introduced in [11]. PCGP follows classical algorithms in PR based on alternating projections. Specifically, PCGP is initialized by a Guassian pulse with random phases, and then builds an auxiliary matrix by calculating an inverse Fourier transform for each time shift of the FROG trace of the estimated pulse. The pulse is next updated as the leading eigenvector of this matrix. Then, the FROG trace of the updated pulse is constructed and its magnitude is replaced by the acquired phaseless measurements. This procedure is repeated until convergence.

A more recent algorithm called Retrieved-Amplitude N-grid Algorithmic (RANA) [12], exploits the expected continuity of the signal to construct an initial model that is then refined using the PCGP method. This technique provides more accurate estimates than the original PCPG algorithm and converges quicker.

In [13], the authors suggest an alternative strategy, inspired by blind ptychography [1]. This method starts with the integrated measured FROG trace over the frequency dimension as an initial guess. Then, the initialization is refined using a stochastic descent strategy, which involves a single time shift of the FROG trace per iteration to update the estimated pulse. This paper claims to attain better estimation of the pulse compared to PCGP. However, the non-smooth cost function may increase the amount of required measurements (sample complexity) to recover the pulse, which affects the success rate as will be shown in the numerical results. This limitation appears since the non-smoothness of the objective leads to a biased descent direction [14].

In this paper we propose a block stochastic gradient algorithm (BSGA) for FROG recovery, that minimizes a smoothed amplitude-based least-squares empirical loss. Amplitude-based objectives have shown improved results in standard PR [15]. BSGA is initialized by a properly designed initialization that requires only few iterations. This procedure can be seen as a modification of the strategy proposed in [16], that approximates the signal x from the FROG trace as the top eigenvector of a carefully designed matrix. The two stages (initialization and gradient iterations) differ from prior contributions by the new initialization technique and the inclusion of a smoothing function, following [14]. Numerical simulations suggest that BSGA is superior to alternative methods both in noisy scenarios and when only a few number of delay steps are acquired. In particular, in the simulations we compare BSGA to the techniques of [11], [12], [13] and show an improvement of the proposed method to recover both the magnitude and the phase of the pulse, from complete and incomplete data. We

S. Pinilla is with the Department of Electrical Engineering, Universidad Industrial de Santander, Bucaramanga, Santander, 680002 Colombia. e-mail: samuel.pinilla@correo.uis.edu.co.

T. Bendory is with the Program in Applied and Computational Mathematics, Princeton University, Princeton, NJ, USA. e-mail: tamir.bendory@princeton.edu.

Y. C. Eldar is with the Department of Electrical Engineering, Technion University, Haifa, Israel, 32000 Israel. e-mail: yonina@ee.technion.ac.il.

also provide partial theoretical justifications for the success of the algorithm (see Theorem 1).

The paper is organized as follows. We begin in Section II by introducing necessary background on FROG. Section III presents the proposed initialization technique and introduces an iterative procedure to refine the solution by minimizing a smooth least-squares objective. Section V presents numerical results and compares our approach with competitive algorithms. Finally, Section VI concludes the paper.

*Notation:* We denote by  $\mathbb{R}_+ := \{w \in \mathbb{R} : w \geq 0\}$ and  $\mathbb{R}_{++} := \{w \in \mathbb{R} : w > 0\}$  the sets of positive and strictly positive real numbers, respectively. The conjugate and the conjugate transpose of the vector  $\mathbf{w} \in \mathbb{C}^N$  are denoted as  $\overline{\mathbf{w}} \in \mathbb{C}^N$  and  $\mathbf{w}^H \in \mathbb{C}^N$ , respectively. The *n*th entry of a vector  $\mathbf{w}$ , which is assumed to be periodic, is written as to  $\mathbf{w}[n]$ . We denote by  $\tilde{\mathbf{w}}$  and  $\hat{\mathbf{w}}$  the Fourier transform of a vector and its conjugate reflected version (that is,  $\hat{\mathbf{w}}[n] := \overline{\mathbf{w}}[-n]$ ), respectively. The notation diag $(\mathbf{W}, \ell)$  refers to a column vector with entries  $\mathbf{W}[j, (j + \ell) \mod N]$  for  $j = 0, \dots, N - 1$ . For vectors,  $\|\mathbf{w}\|_p$  denotes the  $\ell_p$  norm. Additionally, we use  $\odot$ , and \* for the Hadamard (point-wise) product, and convolution, respectively. Finally,  $\mathbb{E}[\cdot]$  represents the expected value.

#### **II. PROBLEM FORMULATION**

FROG is probably the most commonly-used approach for full characterization of ultrashort optical pulses due to its simplicity and good experimental performance [7]. Experimentally, a FROG apparatus produces a two-dimensional intensity diagram, also known as FROG trace, of an input pulse by interacting the pulse with delayed versions of itself in a nonlinear-optical medium, usually using a second harmonic generation (SHG) crystal [7]. Mathematically, the FROG trace of a signal  $\mathbf{x} \in \mathbb{C}^N$  is defined as

$$\mathbf{Z}[p,k] := \left| \sum_{n=0}^{N-1} \mathbf{x}[n] \mathbf{x}[n+pL] e^{-2\pi i n k/N} \right|^2, k = 0, \cdots, N-1, \ p = 0, \cdots, R-1,$$
(1)

with  $R = \lceil N/L \rceil$  where L < N and  $i := \sqrt{-1}$ . This work assumes that the signal **x** is periodic, that is,  $\mathbf{x}[n] = \mathbf{x}[n+lN]$  for any  $l \in \mathbb{Z}$ .

The FROG trace defined in (1) can be considered as a map  $\mathbb{C}^N \to \mathbb{R}^{\lceil N/L \rceil}_+$  that has three symmetries, usually called *trivial ambiguities* in the PR literature. These ambiguities are summarized in Proposition 1, using the following definition of a bandlimited signal.

**Definition 1.** We say that  $\mathbf{x} \in \mathbb{C}^N$  is a B – bandlimited signal if its Fourier transform  $\tilde{\mathbf{x}} \in \mathbb{C}^N$  contains N - B consecutive zeros. That is, there exits k such that  $\tilde{\mathbf{x}}[k] = \cdots = \tilde{\mathbf{x}}[N + k + B - 1] = 0$ .

**Proposition 1.** ([10]) Let  $\mathbf{x} \in \mathbb{C}^N$  be the underlying signal and let  $\tilde{\mathbf{x}} \in \mathbb{C}^N$  be its Fourier transform. Let  $\mathbf{Z}[p, k]$  be the FROG trace of  $\mathbf{x}$  defined as in (1) for some fixed L. Then, the following signals have the same FROG trace as  $\mathbf{x}$ :

1) the rotated signal  $\mathbf{x}e^{i\phi}$  for some  $\phi \in \mathbb{R}$ ;

 the translated signal x<sup>ℓ</sup> obeying x<sup>ℓ</sup>[n] = x[n-ℓ] for some ℓ ∈ Z (equivalently, a signal with Fourier transform x<sup>ℓ</sup> obeying x<sup>ℓ</sup>[k] = x[k]e<sup>-2πℓk/N</sup> for some ℓ ∈ Z);

3) the reflected signal  $\hat{\mathbf{x}}$  obeying  $\hat{\mathbf{x}}[n] := \overline{\mathbf{x}}[-n]$ .

If **x** is a *B*-bandlimited signal for some  $B \leq N/2$ , the translation ambiguity is continuous. Namely, any signal with a Fourier transform such that  $\tilde{\mathbf{x}}^{\psi}[k] := \tilde{\mathbf{x}}[k]e^{i\psi k}$  for some  $\psi \in \mathbb{R}$ , has the same FROG trace as **x**. Our goal is to estimate the signal **x**, up to ambiguities, from the FROG trace **Z** 

In addition, [10] established that the pulse x can be uniquely identified (up to trivial ambiguities) from the FROG trace under rather mild conditions as summarized in the following proposition.

**Proposition 2.** ([10]) Let  $\mathbf{x} \in \mathbb{C}^N$  be a *B*-bandlimited signal as in Definition 1 for some  $B \leq N/2$ . If  $N/L \geq 4$ , then almost all signals are determined uniquely from their FROG trace  $\mathbf{Z}[p,k]$ , up to trivial ambiguities, from  $m \geq 3B$  measurements. If in addition we have access to the signal's power spectrum and  $N/L \geq 3$ , then  $m \geq 2B$  measurements suffice.

To take the ambiguities into account, we measure the relative error between the true signal  $\mathbf{x}$  and any  $\mathbf{w} \in \mathbb{C}^N$  as

dist
$$(\mathbf{x}, \mathbf{w}) := \frac{\left\|\sqrt{\mathbf{Z}} - \sqrt{\mathbf{W}}\right\|_{\mathrm{F}}}{\left\|\sqrt{\mathbf{Z}}\right\|_{\mathrm{F}}},$$
 (2)

where **Z** is the FROG trace of **x** according to (1),  $\sqrt{\cdot}$  is the point-wise square root, **W** is the FROG trace of **w**, and  $\|\cdot\|_{\text{F}}$  denotes the Frobenius norm. Note that if uniqueness is guaranteed, then dist(**x**, **w**) = 0 implies that indeed **w** is equal to **x** up to trivial ambiguities. Finally, we remark that Proposition 2 has been recently extended to the case of blind ptychography, or blind FROG, in which the goal is to estimate two signals simultaneously [17].

In recent years, many papers have examined the problem of recovering a signal from phaseless quadratic random measurements. A popular approach is to minimize the intensity least-squares objective; see for instance [18]. Recent works have shown that minimizing the amplitude least-squares objective leads to better reconstruction under noisy scenarios [15], [19], [20]. However, the latter cost function is non-smooth and thus may lead to a biased descent direction [14]. To overcome the non-smoothness of the objective function, we follow the smoothing strategy proposed in [14].

The smooth objective to recover the underlying pulse considered in this work is given by

$$\min_{\mathbf{z}\in\mathbb{C}^n} h(\mathbf{z},\mu) = \min_{\mathbf{z}\in\mathbb{C}^n} \frac{1}{NR} \sum_{k=0}^{N-1} \sum_{p=0}^{R-1} \ell_{k,p}(\mathbf{z},\mu), \qquad (3)$$

where the function  $\ell_{k,p}(\mathbf{z},\mu)$  is given by

$$\ell_{k,p}(\mathbf{z},\mu) := \left[\varphi_{\mu}\left(\left|\sum_{n=0}^{N-1} \mathbf{z}[n]\mathbf{z}[n+pL]e^{-2\pi i nk/N}\right|\right) - \sqrt{\mathbf{Z}[p,k]}\right]^{2}$$
(4)

The function  $\varphi_{\mu} : \mathbb{R} \to \mathbb{R}_{++}$  in (4) is defined as

$$\varphi_{\mu}(w) := \sqrt{w^2 + \mu^2},$$

with  $\mu \in \mathbb{R}_{++}$  (a tunable parameter). Notice that if  $\mu = 0$ , then (4) reduces to the non-smooth formulation. In [19], the authors addressed the non-smoothness by introducing truncation parameters into the gradient step in order to eliminate the errors in the estimated descent direction. However, this procedure can modify the search direction and increase the sample complexity of the phase retrieval problem [14].

#### **III. RECONSTRUCTION ALGORITHM**

In order to solve the optimization problem in (3), we develop a gradient-based algorithm, called BSGA. The algorithm is initialized by the outcome of a spectral method approximating the signal x that will be explained in Section IV. Specifically, to refine the initial estimation we use the Wirtinger derivatives as introduced in [21]. Let us define the vector  $\mathbf{f}_{k}^{H}$  as

$$\mathbf{f}_{k}^{H} := \left[\omega^{-0(k-1)}, \omega^{-1(k-1)}, \cdots, \omega^{-(n-1)(k-1)}\right], \quad (5)$$

with  $\omega = e^{\frac{2\pi i}{n}}$  as the *n*th root of unity. Then, the Wirtinger derivative of  $h(\mathbf{z}, \mu)$  in (3) with respect to  $\overline{\mathbf{z}}[\ell]$  is given by

$$\frac{\partial h(\mathbf{z},\mu)}{\partial \overline{\mathbf{z}}[\ell]} := \frac{1}{NR} \sum_{k=0}^{N-1} \sum_{p=1}^{R-1} \left( \mathbf{f}_k^H \mathbf{g}_p - \upsilon_{k,p} \right) \overline{q}_{\ell,p} e^{2\pi i \ell k/N}, \quad (6)$$

where 
$$v_{k,p} := \sqrt{\mathbf{Z}[p,k]} \frac{\mathbf{f}_k^H \mathbf{g}_p}{\varphi_{\mu}(|\mathbf{f}_k^H \mathbf{g}_p|)}$$
, and  
 $\overline{q}_{\ell,p} := \overline{\mathbf{z}}[\ell+p] + \overline{\mathbf{z}}[\ell-p]e^{-2\pi i k p/N},$   
 $\mathbf{g}_p := [\mathbf{z}[0]\mathbf{z}[pL], \cdots, \mathbf{z}[N-1]\mathbf{z}[N-1+pL]]^T.$  (7)

The gradient of  $h(\mathbf{z}, \mu)$  then is given by

$$\frac{\partial h(\mathbf{z},\mu)}{\partial \overline{\mathbf{z}}} := \left[\frac{\partial h(\mathbf{z},\mu)}{\partial \overline{\mathbf{z}}[0]}, \cdots, \frac{\partial h(\mathbf{z},\mu)}{\partial \overline{\mathbf{z}}[N-1]}\right]^{H}.$$
 (8)

Using (8), we define a standard gradient algorithm, taking the form of

$$\mathbf{x}^{(t+1)} := \mathbf{x}^{(t)} - \alpha \frac{\partial h(\mathbf{x}^{(t)}, \mu^{(t)})}{\partial \overline{\mathbf{z}}},\tag{9}$$

where  $\alpha$  is the step size.

In addition, to alleviate the memory requirements and computational complexity required for large N, we suggest a block stochastic gradient descent strategy. Instead of calculating (6), we choose only a random subset of the sum for each iteration t, that is,

$$\mathbf{d}_{\Gamma_{(t)}}[\ell] = \sum_{p,k\in\Gamma_{(t)}} \left( \mathbf{f}_k^H \mathbf{g}_p^{(t)} - \upsilon_{k,p,t} \right) \overline{q}_{\ell,p}^{(t)} e^{2\pi i \ell k/N}, \quad (10)$$

where the set  $\Gamma_{(t)}$  is chosen uniformly and independently at random at each iteration t from the subsets of  $\{1, \cdots, N\} \times \{1, \cdots, R\}$  with cardinality Q. Specifically, the gradient in (8) is uniformly sampled using a minibatch of data, in this case of size Q, for each step update, which in expectation is the true gradient [22].

As mentioned in Section III, choosing  $\mu > 0$  prevents bias in the update direction. Considering that the function h is smooth, we are able to construct a descent rule for  $\mu$  (Line 13

#### Algorithm 1 (BSGA) Recovery from the FROG trace

1: Input: Data  $\{\mathbf{Z}[p,k]: k = 0, \cdots, N-1, p = 0, \cdots, R-1\}.$ Choose constants  $\gamma_1, \gamma, \alpha \in (0, 1), \mu^{(0)} \geq 0$ , cardinality  $Q \in \{1, \dots, NR\}$ , and tolerance  $\epsilon > 0$ .

#### 2: **if** L = 1 **then**

- Initial point  $\mathbf{x}^{(0)} \leftarrow \text{Algorithm } 1(\mathbf{Z}[p, k], T).$ 3:
- 4: **else**
- Initial point  $\mathbf{x}^{(0)} \leftarrow \text{Algorithm } 2(\mathbf{Z}[p,k],T).$ 5:
- 6: end if

1

7: while  $\|\mathbf{d}_{\Gamma_{(t)}}\|_{2} \ge \epsilon$  do Choose  $\Gamma_{(t)}$  uniformly at random from the subsets of  $\{1, \dots, N\} \times \{1 \dots, R\}$  with cardinality Q per iteration  $t \ge 0$ . 8:  $\mathbf{x}^{(t+1)} = \mathbf{x}^{(t)} - \alpha \mathbf{d}_{\Gamma_{(t)}}$ , where

9: 
$$\mathbf{d}_{\Gamma_{(t)}}[\ell] = \sum_{p,k\in\Gamma_{(t)}} \left(\mathbf{f}_k^H \mathbf{g}_p^{(t)} - \upsilon_{k,p,t}\right) \overline{q}_{\ell,p}^{(t)} e^{2\pi i \ell k/N}.$$

10: 
$$v_{k,p,t} = \sqrt{\mathbf{Z}}[p,k] \frac{\mathbf{I}_{k} \mathbf{g}_{p}}{\varphi_{\mu}^{(t)} ([\mathbf{f}_{k}^{H} \mathbf{g}_{p}^{(t)}])}.$$
  
11:  $\mathbf{g}_{p}^{(t)} = \left[\mathbf{x}^{(t)}[0]\mathbf{x}^{(t)}[pL], \cdots, \mathbf{x}^{(t)}[N-1]\mathbf{x}^{(t)}[N-1+pL]\right]^{T}$   
12:  $q_{\ell,p}^{(t)} = \mathbf{x}^{(t)}[\ell+p] + \mathbf{x}^{(t)}[\ell-p]e^{2\pi i k p/N}.$ 

13: **if** 
$$\| \mathbf{d}_{\Gamma_{(t)}} \|_{2} \ge \gamma \mu^{(t)}$$
 **then**  
14:  $\mu^{(t+1)} = \mu^{(t)}$ .  
15: **else**  
16:  $\mu^{(t+1)} = \gamma_{1}\mu^{(t)}$ .  
17: **end if**  
18: **end while**  
19: **refurn:**  $\mathbf{x}^{(T)}$ 

of Algorithm 1) in order to guarantee convergence to a firstorder optimal point, that is, a point with zero gradient, in the vicinity of the solution.

**Theorem 1.** Let x be a *B*-bandlimited for some  $B \leq N/2$ , satisfying dist $(\mathbf{x}, \mathbf{x}^{(t)}) \leq \rho$  for some sufficiently small constant  $\rho > 0$ . Suppose that L = 1 and  $\Gamma_{(t)}$  is sampled uniformly at random from all subsets of  $\{1, \dots, N\} \times \{1, \dots, R\}$  with cardinality Q, independently for each iteration. Then for almost all signals, Algorithm 1 with step size  $\alpha \in (0, \frac{2}{T}]$ satisfies

$$\lim_{t \to \infty} \mu^{(t)} = 0, \text{ and } \lim_{t \to \infty} \left\| \frac{\partial h(\mathbf{x}^{(t)}, \mu^{(t)})}{\partial \overline{\mathbf{z}}} \right\|_2 = 0, \quad (11)$$

for some constant U > 0 depending on  $\rho$ .

Proof. See Appendix A.

#### **IV. INITIALIZATION ALGORITHM**

In this section we devise a method to initialize the gradient iterations. It will be briefly shown that the proposed strategy can be seen as a modification of that introduced in [16], for the PR problem from short-time Fourier transform (STFT) measurements. This strategy approximates the signal x from the FROG trace as the top eigenvector of a carefully designed matrix. We split the exposition of the initialization procedure into two cases, L = 1 and L > 1, explained in Sections IV-A and IV-B, respectively.

#### A. Initialization for L = 1

Instead of directly dealing with the FROG trace as in (1), we consider the acquired data in a transformed domain by taking its 1D DFT with respect to the frequency variable (normalized by 1/N). Our measurement model is then

$$\mathbf{Y}[p,\ell] = \frac{1}{N} \sum_{k=0}^{N-1} \mathbf{Z}[p,k] e^{-2\pi i k \ell/N}$$
$$= \frac{1}{N} \sum_{k=0}^{N-1} \sum_{n=0}^{N-1} \sum_{m=0}^{N-1} \mathbf{x}[n] \overline{\mathbf{x}}[m] \mathbf{x}[n+pL] \overline{\mathbf{x}}[m+pL] e^{-2\pi i k \frac{(m-n-\ell)}{N}}$$
$$= \sum_{n=0}^{N-1} \mathbf{x}[n] \overline{\mathbf{x}}[n+\ell] \mathbf{x}[n+pL] \overline{\mathbf{x}}[n+\ell+pL], \qquad (12)$$

where  $p, \ell = 0, \dots, N-1$ . Observe that for fixed  $p, \mathbf{Y}[p, \ell]$  is the autocorrelation of  $\mathbf{x} \odot \mathbf{x}_{pL}$ , where  $\mathbf{x}_{pL}[n] = \mathbf{x}[n + pL]$ .

Let  $\mathbf{D}_{pL} \in \mathbb{C}^{N \times N}$  be a diagonal matrix composed of the entries of  $\mathbf{x}_{pL}$ , and let  $\mathbf{C}_{\ell}$  be a circulant matrix that shifts the entries of a vector by  $\ell$  locations, namely,  $(\mathbf{C}_{\ell}\mathbf{x})[n] = \mathbf{x}[n+\ell]$ . Then, the matrix  $\mathbf{X} := \mathbf{x}\mathbf{x}^{H}$  is linearly mapped to  $\mathbf{Y}[p, \ell]$  as follows:

$$\mathbf{Y}[p,\ell] = \left(\mathbf{D}_{pL+\ell}\overline{\mathbf{D}}_{pL}\mathbf{C}_{\ell}\mathbf{x}\right)^{H}\mathbf{x} = \mathbf{x}^{H}\mathbf{A}_{p,\ell}\mathbf{x}$$
$$= tr(\mathbf{X}\mathbf{A}_{p,\ell}), \qquad (13)$$

where  $\mathbf{A}_{p,\ell} = \mathbf{C}_{-\ell} \mathbf{D}_{pL} \overline{\mathbf{D}}_{pL+\ell}$ , and  $tr(\cdot)$  denotes the trace function. Observe that  $\mathbf{C}_{\ell}^T = \mathbf{C}_{-\ell}$ . Thus, we have that

$$\mathbf{y}_{\ell} = \mathbf{G}_{\ell} \mathbf{x}_{\ell},\tag{14}$$

for a fixed  $\ell \in \{0, \dots, N-1\}$ , where  $\mathbf{y}_{\ell}[n] = \mathbf{Y}[n, \ell]$ and  $\mathbf{x}_{\ell} = \operatorname{diag}(\mathbf{X}, \ell)$ . The (p, n)th entry of the matrix  $\mathbf{G}_{\ell} \in \mathbb{C}^{\lceil \frac{N}{L} \rceil \times N}$  is given by

$$\mathbf{G}_{\ell}[p,n] := \mathbf{x}_{pL}[n] \overline{\mathbf{x}}_{pL}[n+\ell].$$
(15)

Since L = 1, it follows from (15) that  $\mathbf{G}_{\ell}$  is a circulant matrix. Therefore,  $\mathbf{G}_{\ell}$  is invertible if and only if the DFT of its first column, in this case  $\mathbf{x} \odot (\mathbf{C}_{\ell} \overline{\mathbf{x}})$ , is non-vanishing.

Now, considering (14), we propose a method to estimate the signal  $\mathbf{x}$  from the measurements (1) using an alternate scheme, by fixing  $\mathbf{G}_{\ell}$ , solving for  $\mathbf{x}_{\ell}$ , updating  $\mathbf{G}_{\ell}$  and so forth. It is worth to mention that the methodology proposed in [16] cannot be directly employed since the matrices  $\mathbf{G}_{\ell}$ , in this work, are also unknown. Thus, our method considers an alternate approach to also estimate the matrices  $\mathbf{G}_{\ell}$ .

We start the alternate scheme by the initialization suggested in [13]

$$\mathbf{x}_{init}[r] := \mathbf{v}[r] \exp(i\boldsymbol{\theta}[r]), \tag{16}$$

where  $\theta[r] \in [0, 2\pi)$  is chosen uniformly at random for all  $r \in \{0, \dots, N-1\}$ . The *r*th entry of **v** corresponds to the summation of the measured FROG trace over the frequency axis:

$$\mathbf{v}[r] := \frac{1}{N} \sum_{k=0}^{N-1} \mathbf{Z}[r,k] = \sum_{k=0}^{N-1} \left| \sum_{n=0}^{N-1} \mathbf{x}[n] \mathbf{x}[n+rL] e^{-2\pi i n k/N} \right|^2$$
$$:= \sum_{n=0}^{N-1} |\mathbf{x}[n]|^2 |\mathbf{x}[n+rL]|^2.$$
(17)

Once the vector  $\mathbf{x}_{init}$  is constructed, the vectors  $\mathbf{x}_{\ell}^{(t)}$  at t = 0 can be built as

$$\mathbf{x}_{\ell}^{(0)} = \operatorname{diag}(\mathbf{X}_{0}^{(0)}, \ell), \tag{18}$$

where

$$\mathbf{X}_{0}^{(0)} = \mathbf{x}_{init} \mathbf{x}_{init}^{H}.$$
 (19)

Then, from (18) we proceed with an alternating procedure between estimating the matrix  $\mathbf{G}_{\ell}$ , and updating the vector  $\mathbf{x}_{\ell}$  as follows.

Update rule for G<sub>ℓ</sub>: In order to update G<sub>ℓ</sub>, we update the matrix X<sub>0</sub><sup>(t)</sup> as

$$\operatorname{diag}(\mathbf{X}_{0}^{(t)}, \ell) = \mathbf{x}_{\ell}^{(t)}.$$
(20)

Observe that if  $\mathbf{x}_{\ell}^{(t)}$  is close to  $\mathbf{x}_{\ell}$  for all  $\ell$ , then  $\mathbf{X}_{0}^{(t)}$  is close to  $\mathbf{x}\mathbf{x}^{H}$ . Then, letting  $\mathbf{w}^{(t)}$  be the leading (unit-norm) eigenvector of matrix  $\mathbf{X}_{0}^{(t)}$  as constructed in (20), from (15) each matrix  $\mathbf{G}_{\ell}^{(t)}$  at iteration t is given by

$$\mathbf{G}_{\ell}^{(t)}[p,n] = \mathbf{x}_{pL}^{(t)}[n]\overline{\mathbf{x}}_{pL}^{(t)}[n+\ell], \qquad (21)$$

where  $\mathbf{x}_{pL}^{(t)}[n] = \mathbf{w}^{(t)}[n+pL]$ .

Optimization with respect to x<sub>ℓ</sub>: Fixing G<sub>ℓ</sub><sup>(t-1)</sup>, one can estimate x<sub>ℓ</sub><sup>(t)</sup> at iteration t by solving the linear least-squares (LS) problem

$$\min_{\mathbf{p}_{\ell} \in \mathbb{C}^{N}} \|\mathbf{y}_{\ell} - \mathbf{G}_{\ell}^{(t-1)} \mathbf{p}_{\ell}\|_{2}^{2}.$$
 (22)

From (22), we remark that the relationship between vectors  $\mathbf{x}_{\ell}^{(t)}$  is ignored at this stage. Observe that if  $\mathbf{G}_{\ell}^{(t-1)}$  is invertible, then the solution to this problem is given by  $(\mathbf{G}_{\ell}^{(t-1)})^{-1}\mathbf{y}_{\ell}$ . Since  $\mathbf{G}_{\ell}^{(t-1)}$  is a circulant matrix, it is invertible if and only if the DFT of  $\mathbf{x}^{(t-1)} \odot (\mathbf{C}_{\ell} \overline{\mathbf{x}}^{(t-1)})$  is non-vanishing. This condition cannot be ensured in general. Thus, we propose a surrogate proximal optimization problem to estimate  $\mathbf{x}_{\ell}^{(t)}$  by

$$\min_{\mathbf{p}_{\ell} \in \mathbb{C}^{N}} \| \mathbf{y}_{\ell} - \mathbf{G}_{\ell}^{(t-1)} \mathbf{p}_{\ell} \|_{2}^{2} + \frac{1}{2\lambda} \| \mathbf{p}_{\ell} - \mathbf{x}_{\ell}^{(t-1)} \|_{2}^{2}, \quad (23)$$

where  $\lambda > 0$  is a regularization parameter. In practice  $\lambda$  is a tunable parameter [23]. In particular, for this work the value of  $\lambda$  was determined using a cross-validation strategy such that each simulation uses the value that results in the smallest relative error according to (2). The surrogate optimization problem in (23) is strongly convex [23], and admits the following closed form solution

$$\mathbf{x}_{\ell}^{(t)} = \mathbf{B}_{\ell,t}^{-1} \mathbf{e}_{\ell,t}, \qquad (24)$$

where

$$\mathbf{B}_{\ell,t} = \left(\mathbf{G}_{\ell}^{(t-1)}\right)^{H} \left(\mathbf{G}_{\ell}^{(t-1)}\right) + \frac{1}{2\lambda}\mathbf{I},$$
$$\mathbf{e}_{\ell,t} = \left(\mathbf{G}_{\ell}^{(t)}\right)^{H} \mathbf{y}_{\ell} + \frac{1}{2\lambda}\mathbf{x}_{\ell}^{(t-1)}, \tag{25}$$

with  $\mathbf{I} \in \mathbb{R}^{N \times N}$  the identity matrix. Clearly  $\mathbf{B}_{\ell,t}$  in (25) is always invertible. The update step for each  $\mathbf{x}_{\ell}^{(t)}$  is computed in Line 9 of Algorithm 2.

Finally, in order to estimate x, the (unit-norm) principal eigenvector of  $\mathbf{X}_{0}^{(T)}$  is normalized by

$$\beta = \sqrt{\sum_{n \in \mathcal{S}} \left( \mathbf{B}_{0,T}^{-1} \mathbf{e}_{0,T} \right) [n]},$$
(26)

where  $S := \left\{ n : \left( \mathbf{B}_{0,T}^{-1} \mathbf{e}_{0,T} \right) [n] > 0 \right\}$ . Observe that (26) results from the fact that  $\sum_{n=0}^{N-1} \operatorname{diag}(\mathbf{X}, 0)[n] = \|\mathbf{x}\|_2^2$ .

After few iterations of this two-step procedure, the output is used to initialize the gradient algorithm described in Section III. This alternating scheme is summarized in Algorithm 2.

#### Algorithm 2 Initialization Procedure L = 1

- 1: Input: The measurements  $\mathbf{Z}[p,k]$ , T the number of iterations, and  $\lambda > 0$ . ▷ (1)
- 2: **Output:**  $\mathbf{x}^{(0)}$  (estimation of  $\mathbf{x}$ ).
- 3: Initialize:  $\mathbf{x}_{init}[r] = \mathbf{v}[r] \exp(i\boldsymbol{\theta}[r])$ , and  $\mathbf{v}[r]$ =  $\frac{1}{N}\sum_{r=1}^{N}\mathbf{Z}[r,k], \ \boldsymbol{\theta}[r] \in [0,2\pi)$  is chosen uniformly and
  - independently at random.
- 4: Compute  $\mathbf{Y}[p, \ell]$  the 1D inverse DFT with respect to k of  $\mathbf{Z}[p,k]$ .
- 5:
- 6:
- for  $\mathbf{Z}[p, \kappa]$ . for t = 1 to T do Construct  $\mathbf{G}_{\ell}^{(t)}$  according to (21). Compute  $\mathbf{B}_{\ell,t} = (\mathbf{G}_{\ell}^{(t)})^H (\mathbf{G}_{\ell}^{(t)}) + \frac{1}{2\lambda} \mathbf{I}$ . Compute  $\mathbf{e}_{\ell,t} = (\mathbf{G}_{\ell}^{(t)})^H \mathbf{y}_{\ell} + \frac{1}{2\lambda} \mathbf{x}_{\ell}^{(t-1)}$ . 7:
- 8:
- Construct the matrix  $\mathbf{X}_{0}^{(t)}$  such that Q٠

$$\operatorname{diag}(\mathbf{X}_{0}^{(t)}, \ell) = \mathbf{B}_{\ell, t}^{-1} \mathbf{e}_{\ell, t}, \quad \ell = 0, \cdots, N-1.$$

- Let  $\mathbf{w}^{(t)}$  be the leading (unit-norm) eigenvector of  $\mathbf{X}_0^{(t)}$ . 10:
- Take  $\mathbf{x}_{nL}^{(t)}[n] = \mathbf{w}^{(t)}[n+pL].$ 11:
- 12: end for
- 13: Compute vector  $\mathbf{x}^{(0)}$  as

$$\mathbf{x}^{(0)} := \sqrt{\sum_{n \in S} \left( \mathbf{B}_{0,T}^{-1} \mathbf{e}_{0,T} \right) [n]} \mathbf{w}^{(T)},$$
$$\{n : \left( \mathbf{B}_{0,T}^{-1} \mathbf{e}_{0,T} \right) [n] > 0 \}.$$

14: return:  $\mathbf{x}^{(0)}$ 

where S :=

#### B. FROG initialization step for L > 1

Until now we focused on the case L = 1. Observe that, if L > 1, the linear system in (14) is underdetermined and  $\mathbf{y}_{\ell}$  can be seen as a subsampled version of (12) by a factor L. Therefore, in order to increase the number of equations when L > 1, we up-sample  $y_{\ell}$  by a factor L. Specifically, we follow the proposed scheme in [16] that expands the measurement vector  $\mathbf{y}_{\ell}$  by a low-pass interpolation. Thus, once the measurements are upsampled, we proceed as for L = 1. This initialization, for L > 1, is summarized in Algorithm 3. From Line 3 to Line 5 the low-pass interpolation by a factor L is computed, and then in Line 6, Algorithm 2 generates the initial estimation of the underlying signal.

#### V. NUMERICAL RESULTS

This section evaluates the numerical performance of the proposed block stochastic gradient algorithm (BSGA) and compares the results with the Principal Component Generalized Projections method (PCGP) developed in [11], the

- 1: Input: The measurements  $\mathbf{Z}[p,k]$ , T the number of iterations, and a smooth interpolation filter  $s_L$  that approximates a lowpass filter with bandwidth  $\lceil N/L \rceil$ .
- 2: **Output:**  $\mathbf{x}^{(0)}$  (estimation of  $\mathbf{x}$ ).
- 3: Compute  $\mathbf{Y}[p, \ell]$  as the 1D DFT with respect to kof  $\mathbf{Z}[p,k]$ . 4:
- Expansion:

$$\mathbf{\hat{y}}_{\ell}[n] = \begin{cases} \mathbf{y}_{\ell}[p] & \text{if } n = pL \\ 0 & \text{otherwise} \end{cases}$$

• Interpolation:

$$\mathbf{y}_{\ell}^{(I)} = \mathbf{\check{y}}_{\ell} * \mathbf{s}_{L}.$$

- 5: Compute  $\mathbf{Y}^{(I)}[p, \ell] = \mathbf{y}^{(I)}_{\ell}[p]$ .
- 6: Compute  $\mathbf{Z}^{(I)}[p,k] = |\tilde{\mathbf{Y}}^{(I)}[p,k]|^2$  where  $\tilde{\mathbf{Y}}^{(I)}[p,k]$  is the 1D inverse DFT with respect to  $\ell$  of  $\mathbf{Y}^{(I)}[p,\ell]$ .
- 7: Compute  $\mathbf{x}^{(0)} \leftarrow \text{Algorithm } 1(\mathbf{Z}^{(I)}, T)$
- 8: return:  $x^{(0)}$ .

stochastic gradient algorithm Pytch proposed in [13], and the Retrieved-Amplitude N-grid Algorithmic (RANA) introduced in [12].<sup>1</sup> We used the following parameters for Algorithm 1:  $\gamma_1 = 0.3, \gamma = 0.5, \alpha = 0.6, \mu_0 = 80$ , and  $\epsilon = 1 \times 10^{-10}$ . Also, the number of indices that are chosen uniformly at random is fixed as Q = N. A cubic interpolation was used in Algorithm 3 (see Line 4), and the regularization parameter was fixed to be  $\lambda = 0.5$ .

Three different tests are conducted. First, we show several examples of reconstructed pulses attained with BSGA and the alternative methods. The second test examines the empirical success rate of the proposed method for different values of L. The last experiment assesses the performance of the initialization technique and its impact on the reconstruction quality at different values of Signal-to-Noise-Ratios (SNR), defined as SNR=  $20 \log_{10}(\|\mathbf{Z}\|_{\rm F}/\|\boldsymbol{\sigma}\|_2)$ , where  $\boldsymbol{\sigma}$  is the variance of the noise.

The signals used in the simulations were constructed as follows. For all tests, we built a set of  $\lceil \frac{N-1}{2} \rceil$ -bandlimited pulses that conform to a Gaussian power spectrum centered at 800 nm. The assumed space between adjacent samples is 213 nm. Specifically, each pulse (N = 128 grid points) is produced via the Fourier transform of a complex vector with a Gaussianshaped amplitude with a cut frequency of 150 femtoseconds<sup>-1</sup> (fsec $^{-1}$ ). Next, we multiply the obtained power spectrum by a uniformly distributed random phase. In the experiments we used the inverse Fourier of this signal as the underlying pulse.

#### A. Pulse Reconstruction Examples

In this section we characterize the performance of BSGA to recover a pulse under noisy and noiseless scenarios for different values of L. Fig. 1 presents the performance of all methods when L = 1 and no noise is added. Figs. 2, and 3 illustrate some reconstructions attained for all methods from

<sup>&</sup>lt;sup>1</sup>All simulations were implemented in Matlab R2018a on an Intel Core i7 3.41Ghz CPU with 32 GB RAM. The code for all experiments is publicly available at https://github.com/samuelpinilla/FROG.

noisy incomplete data for  $L \in \{2,4,8\}$  by adding white Gaussian noise to the FROG trace with SNR = 20dB.

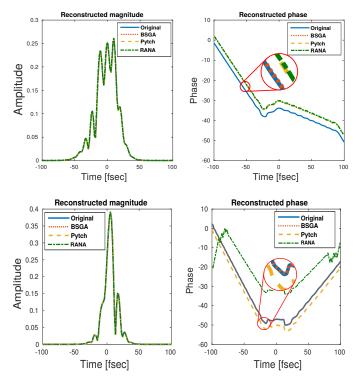


Fig. 1: Reconstructed pulses attained with the proposed and alternative methods from complete FROG data, in the absence of noise with L = 1.

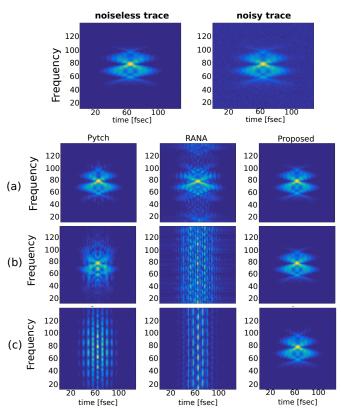


Fig. 2: Reconstruction of full FROG traces from incomplete noisy data for all methods. Top row shows the desirable full FROG trace without and with noise of SNR = 20dB. (a) L = 2, (b) L = 4, and (c) L = 8.

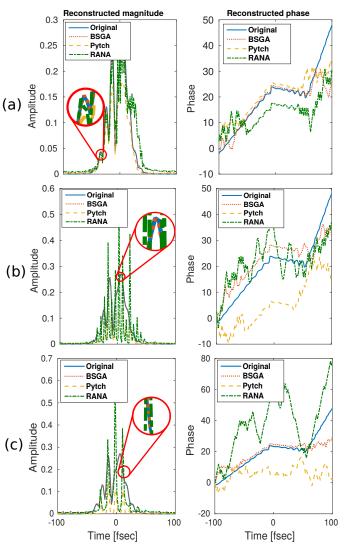


Fig. 3: Reconstructed pulses from incomplete noisy FROG traces (SNR = 20dB) for different values of L. (a) L = 2, (b) L = 4, and (c) L = 8.

Figs. 1, 2 and 3 demonstrate that BSGA outperforms its alternatives for both noisy and noiseless scenarios, in a range values of L.

#### B. Empirical Probability of Success

This section evaluates numerically the success rate of BSGA. To this end, all algorithms are initialized at a point  $\mathbf{x}^{(0)} = \mathbf{x} + \delta \zeta$ , where  $\delta$  is a fixed constant and  $\zeta$  takes the values  $\{-1,1\}$  with equal probability, while L ranges from 1 to 6. A trial is declared successful when the returned estimate attains a relative error as in (2) smaller than  $10^{-6}$ . We numerically determine the empirical success rate among 100 trials. Fig. 4 summarizes these numerical results, and shows that the proposed smoothing methodology performs better than all competitive methods, and is able to retrieve the signal for larger values of L.

#### C. Relative Error of the Initialization Procedure

This section examines the impact of the designed initialization described in Algorithms 2 and 3, under noisy and

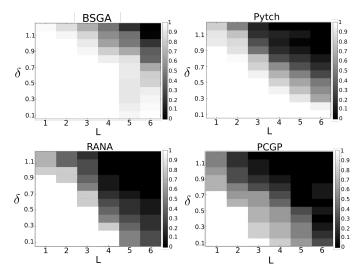


Fig. 4: Empirical success rate comparison between the proposed method and its competitive alternatives as a function of L and  $\delta$  in the absence of noise.

noiseless scenarios. We compare the relative error between the initial guess used by the RANA algorithm, the starting vector  $\mathbf{x}_{init}$ , and the returned solution  $\mathbf{x}^{(0)}$  of the proposed initialization procedure. The number of iterations to attain the vector  $\mathbf{x}^{(0)}$  using the designed initialization was fixed as T = 2, and we numerically determine the relative error averaged over 100 trials. These numerical results are summarized in Fig. 5, and indicate that the proposed initialization algorithm outperforms  $\mathbf{x}_{init}$ , and RANA initial guess.

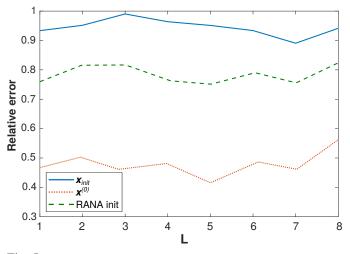


Fig. 5: Relative error comparison between the initial vector  $\mathbf{x}_{init}$  as defined in (16), RANA initialization, and the returned initial guess  $\mathbf{x}^{(0)}$  for different values of *L*. For each value of *L*, an average of the relative error was computed among 100 trials.

In order to illustrate the effect of the initial guess over BSGA in the absence of noise, we ran Algorithm 1 initialized by  $\mathbf{x}_{init}$ , RANA initialization and  $\mathbf{x}^{(0)}$  as initial guesses with L = 4. Fig. 6 shows the attained reconstructions. Notice that the proposed reconstruction algorithm fails on estimating the input pulse, when it was initialized by  $\mathbf{x}_{init}$  and RANA initialization.

Finally, we numerically determine the performance of the

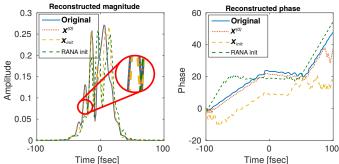


Fig. 6: Reconstructed pulses from the FROG trace with L = 4 using Algorithm 1 initialized by  $\mathbf{x}_{init}$ , RANA initialization and the returned vector  $\mathbf{x}^{(0)}$  using Algorithm 3.

proposed initialization at different SNR levels, with L ranging from 1 to 8. Specifically, we added white noise to the FROG measurements at different SNR levels: SNR = 8dB, 12dB, 16dB and 20dB. Fig. 7 displays the relative error attained by the proposed initialization for different SNR and L.

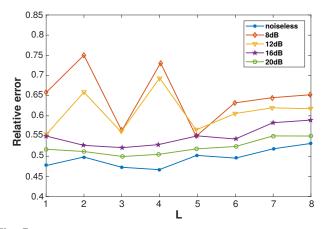


Fig. 7: Performance of the proposed initialization described in Algorithms 2 and 3 at different SNR levels, with L ranging from 1 to 8. For each value of L, the relative error was averaged over 100 trials.

From Fig. 7 we see that the returned initialization at levels of  $SNR \leq 16$ dB is, approximately, independent of the value of L when  $L \leq 6$ . Combining these numerical results with Fig. 4, it can be concluded that BSGA is able to better estimate the underlying pulse (up to trivial ambiguities) if  $L \leq 4$  for both noiseless and noisy scenarios compared with competitive algorithms in the field.

#### VI. CONCLUSION

This paper suggests a new method to fully characterize a pulse from its FROG trace. Our algorithm consists of two steps: a spectral initialization followed by successive refinements based upon a sequence of block stochastic gradient iterations. The principles of the proposed method were adopted from algorithms developed for the problems of recovering a signal from random quadratic measurements, and from the short-time Fourier phaseless data.

Numerical experiments were conducted to evaluate the performance of the proposed method in comparison with competing techniques. The simulations show an improvement in recovering the pulse for both magnitude and phase, from complete and incomplete data. Additionally, the numerical results suggest the effectiveness of the proposed initialization under both noiseless and noisy scenarios. Future work includes implementing the proposed algorithm on real data to validate its performance. Another interesting research direction would be to examine similar strategies for blind FROG in which two signals are estimated simultaneously [7].

## APPENDIX A PROOF THEOREM 1

Let us define the search set as

$$\mathcal{J} := \{ \mathbf{z} \in \mathbb{C}^N, B\text{-bandlimited} : \operatorname{dist}(\mathbf{x}, \mathbf{z}) \le \rho, B \le N/2 \},$$
(27)

for some small constant  $\rho > 0$ . The bandlimit condition guarantees that we have unique solution, according to Proposition 2.

In order to prove Theorem 1, the function  $h(\mathbf{z}, \mu)$  in (3) needs to satisfy the four requirements stated in the following lemma, which are used in the analysis of convergence for stochastic gradient methods [24].

**Lemma 1.** The function  $h(\mathbf{z}, \mu)$  in (3) and its Wirtinger derivative in (8) satisfy the following properties.

- 1) The cost function  $h(\mathbf{z}, \mu)$  in (3) is bounded below.
- 2) The set  $\mathcal{J}$  as defined in (27) is closed and bounded.
- 3) There exists a constant U > 0, such that

$$\left\|\frac{\partial h(\mathbf{z}_{1},\mu)}{\partial \overline{\mathbf{z}}} - \frac{\partial h(\mathbf{z}_{2},\mu)}{\partial \overline{\mathbf{z}}}\right\|_{2} \le U \|\mathbf{z}_{1} - \mathbf{z}_{2}\|_{2}, \quad (28)$$

holds for all  $\mathbf{z}_1, \mathbf{z}_2 \in \mathcal{J}$ .

4) For all  $\mathbf{z} \in \mathcal{J}$ 

$$\mathbb{E}\left[\left\|\mathbf{d}_{\Gamma_{(t)}} - \frac{\partial h(\mathbf{z}, \mu)}{\partial \overline{\mathbf{z}}}\right\|_{2}^{2}\right] \leq \zeta^{2}, \quad (29)$$

for some  $\zeta > 0$ , where  $\mathbf{d}_{\Gamma_{(t)}}$  is as in Line 9 of Algorithm 1.

## Proof. See Appendix B.

To prove Theorem 1, denote the set  $\mathcal{K}_1 := \{t | \mu^{(t+1)} = \gamma_1 \mu^{(t)}\}$  with  $\gamma_1 \in (0, 1)$ . If the set  $\mathcal{K}_1$  is finite, then according to Lines 13-16 in Algorithm 1 there exists an integer t such that for all t > t

$$\left\| \mathbf{d}_{\Gamma_{(t)}} \right\|_2 \ge \gamma \mu^{(t)},\tag{30}$$

with  $\gamma \in (0,1)$ . Taking  $\dot{\mu} = \mu^{(\dot{t})}$ , the optimization problem solved by Algorithm 1 reduces to

$$\min_{\mathbf{z}\in\mathbb{C}^N} h(\mathbf{z},\dot{\mu}). \tag{31}$$

Now, considering the properties stated in Lemma 1, from [24, Theorem 2.1] we get

$$\lim_{t \to \infty} \left\| \frac{\partial h(\mathbf{x}^{(t)}, \mu^{(t)})}{\partial \overline{\mathbf{z}}} \right\|_2 = \lim_{t \to \infty} \left\| \mathbb{E} \left[ \mathbf{d}_{\Gamma_{(t)}} \right] \right\|_2 = 0.$$
(32)

It can be readily seen that (32) contradicts the assumption  $\|\mathbf{d}_{\Gamma_{(t)}}\|_2 \ge \gamma \mu^{(t)}$ , for all t > t. This shows that  $\mathcal{K}_1$  must be infinite and  $\lim_{t \to \infty} \mu^{(t)} = 0$ .

Given that  $\vec{\mathcal{K}}_1^{\infty}$  is infinite, we have that

$$\lim_{t \to \infty} \left\| \frac{\partial h(\mathbf{x}^{(t)}, \mu^{(t)})}{\partial \overline{\mathbf{z}}} \right\|_{2} = \lim_{t \to \infty} \left\| \mathbb{E} \left[ \mathbf{d}_{\Gamma_{(t)}} \right] \right\|_{2} \leq \lim_{t \to \infty} \mathbb{E} \left[ \left\| \mathbf{d}_{\Gamma_{(t)}} \right\|_{2} \right] \leq \gamma \lim_{t \to \infty} \mu^{(t)} = 0,$$
(33)

where the second line follows from the Jensen inequality. Therefore, from (33) the result of Theorem 1 holds.

# APPENDIX B

## PROOF OF LEMMA 1

To prove Lemma 1 need to prove all four requirements. 1) Following from the definition of  $h(\mathbf{z}, \mu)$  in (3) it is clear that  $h(\mathbf{z}, \mu) \ge 0$  and thus bounded below.

2) This holds by definition.

3) From (6) it follows that the  $\ell$ -th entry of  $\frac{\partial h(\mathbf{z},\mu)}{\partial \mathbf{\overline{z}}}$  is given by

$$\frac{\partial h(\mathbf{z},\mu)}{\partial \overline{\mathbf{z}}}[\ell] = \frac{1}{N^2} \sum_{k,p=0}^{N-1} \left( \mathbf{f}_k^H \mathbf{g}_p(\mathbf{z}) - \upsilon_{k,p} \right) \overline{q}_{\ell,p} e^{2\pi i \ell k/N},$$
(34)

where 
$$v_{k,p} = \sqrt{\mathbf{Z}[p,k]} \frac{\mathbf{f}_k^H \mathbf{g}_p(\mathbf{z})}{\varphi_{\mu}(|\mathbf{f}_k^H \mathbf{g}_p(\mathbf{z})|)}$$
, and  
 $\overline{q}_{\ell,p} = \overline{\mathbf{z}}[\ell+p] + \overline{\mathbf{z}}[\ell-p]e^{-2\pi i k p/N},$   
 $\mathbf{g}_p(\mathbf{z}) = [\mathbf{z}[0]\mathbf{z}[pL], \cdots, \mathbf{z}[N-1]\mathbf{z}[N-1+pL]]^T.$ 

Let  $\mathbf{D}_p(\mathbf{z})$  be a diagonal matrix composed of the entries of  $\overline{\mathbf{z}}_{pL}[n] = \overline{\mathbf{z}}[n + pL]$ . Using (5), the term  $\overline{q}_{\ell,p}e^{2\pi i \ell k/N}$  can be rewritten as

$$\overline{q}_{\ell,p}e^{2\pi i\ell k/N} = \left(\mathbf{D}_p(\mathbf{z})\mathbf{f}_k\right)\left[\ell\right] + \omega^{-kp} \left(\mathbf{D}_{-p}(\mathbf{z})\mathbf{f}_k\right)\left[\ell\right].$$
(35)

Thus,

$$\frac{\partial h(\mathbf{z},\mu)}{\partial \overline{\mathbf{z}}} = \frac{1}{N^2} \sum_{p,k=0}^{N-1} f_{k,p}(\mathbf{z}) + g_{k,p}(\mathbf{z}), \qquad (36)$$

where

$$f_{k,p}(\mathbf{z}) = \rho_{k,p}(\mathbf{z})\mathbf{D}_{p}(\mathbf{z})\mathbf{f}_{k},$$
  

$$g_{k,p}(\mathbf{z}) = \omega^{-kp}\rho_{k,p}(\mathbf{z})\mathbf{D}_{-p}(\mathbf{z})\mathbf{f}_{k},$$
(37)

and

$$\rho_{k,p}(\mathbf{z}) = \mathbf{f}_k^H \mathbf{g}_p(\mathbf{z}) - \sqrt{\mathbf{Z}[p,k]} \frac{\mathbf{f}_k^H \mathbf{g}_p(\mathbf{z})}{\varphi_\mu \left( \left| \mathbf{f}_k^H \mathbf{g}_p(\mathbf{z}) \right| \right)}.$$
 (38)

To prove 3) we establish that any  $f_{k,p}(\mathbf{z})$  and  $g_{k,p}(\mathbf{z})$  satisfy

$$\|f_{k,p}(\mathbf{z}_1) - f_{k,p}(\mathbf{z}_2)\|_2 \le r_{k,p} \|\mathbf{z}_1 - \mathbf{z}_2\|_2,$$
(39)

and

$$\|g_{k,p}(\mathbf{z}_1) - g_{k,p}(\mathbf{z}_2)\|_2 \le s_{k,p} \|\mathbf{z}_1 - \mathbf{z}_2\|_2,$$
 (40)

for all  $\mathbf{z}_1, \mathbf{z}_2 \in \mathcal{J}$  and some constants  $r_{k,p}, s_{k,p} > 0$ . In fact, once we prove (39), it can be performed a similar analysis for  $g_{k,p}(\mathbf{z})$ , and thus the result of this third part holds.

From the definition of  $f_{k,p}(\mathbf{z})$ , for any  $\mathbf{z}_1, \mathbf{z}_2 \in \mathcal{J}$  we have Putting together (42) and (45) we obtain that that

$$\frac{1}{\sqrt{N}} \left\| f_{k,p}(\mathbf{z}_1) - f_{k,p}(\mathbf{z}_2) \right\|_2 \le \left\| \rho_{k,p}(\mathbf{z}_1) \overline{\mathbf{z}}_1 - \rho_{k,p}(\mathbf{z}_2) \overline{\mathbf{z}}_2 \right\|_2,$$
(41)

considering that  $\mathbf{D}_p(\mathbf{z}_1)$  and  $\mathbf{D}_p(\mathbf{z}_2)$  are diagonal matrices, and  $\|\mathbf{f}_k\|_2 = \sqrt{N}$ . Observe that from (38) and (41) it can be obtained that

$$\frac{1}{\sqrt{N}} \|f_{k,p}(\mathbf{z}_{1}) - f_{k,p}(\mathbf{z}_{2})\|_{2} \leq \frac{|\mathbf{f}_{k}^{H}\mathbf{g}_{p}(\mathbf{z}_{1})|}{\mu} \left(\varphi_{\mu}\left(|\mathbf{f}_{k}^{H}\mathbf{g}_{p}(\mathbf{z}_{1})|\right) + \sqrt{\mathbf{Z}[p,k]}\right) \|\mathbf{z}_{1} - \mathbf{z}_{2}\|_{2} + \|\mathbf{z}_{2}\|_{2} \underbrace{|\rho_{k,p}(\mathbf{z}_{1}) - \rho_{k,p}(\mathbf{z}_{2})|}_{p_{1}},$$
(42)

where the second inequality comes from the fact that  $\varphi_{\mu}\left(\left|\mathbf{f}_{k}^{H}\mathbf{g}_{p}(\mathbf{z}_{1})\right|\right) \geq \mu$ . The term  $p_{1}$  in (42) can be upper bounded as

$$\begin{aligned} p_{1} &\leq \left| \mathbf{f}_{k}^{H} \mathbf{g}_{p}(\mathbf{z}_{1}) - \mathbf{f}_{k}^{H} \mathbf{g}_{p}(\mathbf{z}_{2}) \right| \\ &+ \sqrt{\mathbf{Z}[p,k]} \left| \frac{\mathbf{f}_{k}^{H} \mathbf{g}_{p}(\mathbf{z}_{1})}{\varphi_{\mu} \left( \left| \mathbf{f}_{k}^{H} \mathbf{g}_{p}(\mathbf{z}_{1}) \right| \right)} - \frac{\mathbf{f}_{k}^{H} \mathbf{g}_{p}(\mathbf{z}_{2})}{\varphi_{\mu} \left( \left| \mathbf{f}_{k}^{H} \mathbf{g}_{p}(\mathbf{z}_{2}) \right| \right)} \right| \\ &\leq \left| \mathbf{f}_{k}^{H} \mathbf{g}_{p}(\mathbf{z}_{1}) - \mathbf{f}_{k}^{H} \mathbf{g}_{p}(\mathbf{z}_{2}) \right| \\ &+ \frac{\sqrt{\mathbf{Z}[p,k]}}{\mu^{2}} \varphi_{\mu} \left( \left| \mathbf{f}_{k}^{H} \mathbf{g}_{p}(\mathbf{z}_{2}) \right| \right) \left| \mathbf{f}_{k}^{H} \mathbf{g}_{p}(\mathbf{z}_{1}) - \mathbf{f}_{k}^{H} \mathbf{g}_{p}(\mathbf{z}_{2}) \right| \\ &+ \frac{\sqrt{\mathbf{Z}[p,k]}}{\mu^{2}} \left| \mathbf{f}_{k}^{H} \mathbf{g}_{p}(\mathbf{z}_{2}) \right| \left| \varphi_{\mu} \left( \left| \mathbf{f}_{k}^{H} \mathbf{g}_{p}(\mathbf{z}_{1}) \right| \right) - \varphi_{\mu} \left( \left| \mathbf{f}_{k}^{H} \mathbf{g}_{p}(\mathbf{z}_{2}) \right| \right) \right|. \end{aligned} \tag{43}$$

Recall that  $\mathcal{J}$  is a closed bounded set, and thus compact. Since  $\varphi_{\mu}(\cdot)$  is a continuous function, there exists a constant  $M_{\varphi_{\mu}}$  such that  $\varphi_{\mu}\left(\left|\mathbf{f}_{k}^{H}\mathbf{g}_{p}(\mathbf{z})\right|\right) \leq M_{\varphi_{\mu}}$  for all  $\mathbf{z} \in \mathcal{J}$ . Also, from Lemma 2 in [14] we have that  $\varphi_{\mu}(\cdot)$  is a 1-Lipschitz function. Combining this with (43) we get

$$p_{1} \leq \left|\mathbf{f}_{k}^{H}\mathbf{g}_{p}(\mathbf{z}_{1}) - \mathbf{f}_{k}^{H}\mathbf{g}_{p}(\mathbf{z}_{2})\right| \\ + \frac{\sqrt{\mathbf{Z}[p,k]}M_{\varphi_{\mu}}}{\mu^{2}} \left|\mathbf{f}_{k}^{H}\mathbf{g}_{p}(\mathbf{z}_{1}) - \mathbf{f}_{k}^{H}\mathbf{g}_{p}(\mathbf{z}_{2})\right| \\ + \frac{\sqrt{\mathbf{Z}[p,k]}}{\mu^{2}} \left|\mathbf{f}_{k}^{H}\mathbf{g}_{p}(\mathbf{z}_{2})\right| \left|\left|\mathbf{f}_{k}^{H}\mathbf{g}_{p}(\mathbf{z}_{1})\right| - \left|\mathbf{f}_{k}^{H}\mathbf{g}_{p}(\mathbf{z}_{2})\right|\right|, \quad (44)$$

and thus

$$p_{1} \leq \left(\frac{\sqrt{\mathbf{Z}[p,k]}M_{\varphi_{\mu}}}{\mu^{2}} + 1\right) \left|\mathbf{f}_{k}^{H}\mathbf{g}_{p}(\mathbf{z}_{1}) - \mathbf{f}_{k}^{H}\mathbf{g}_{p}(\mathbf{z}_{2})\right| + \frac{\sqrt{\mathbf{Z}[p,k]}}{\mu^{2}} \left|\mathbf{f}_{k}^{H}\mathbf{g}_{p}(\mathbf{z}_{2})\right| \left|\mathbf{f}_{k}^{H}\mathbf{g}_{p}(\mathbf{z}_{1}) - \mathbf{f}_{k}^{H}\mathbf{g}_{p}(\mathbf{z}_{2})\right|, \quad (45)$$

where (45) results from applying the triangular inequality.

$$\frac{1}{\sqrt{N}} \|f_{k,p}(\mathbf{z}_{1}) - f_{k,p}(\mathbf{z}_{2})\|_{2} \leq \frac{|\mathbf{f}_{k}^{H}\mathbf{g}_{p}(\mathbf{z}_{1})|}{\mu} \left(M_{\varphi_{\mu}} + \sqrt{\mathbf{Z}[p,k]}\right) \|\mathbf{z}_{1} - \mathbf{z}_{2}\|_{2} + \|\mathbf{z}_{2}\|_{2} \left(\frac{\sqrt{\mathbf{Z}[p,k]}M_{\varphi_{\mu}}}{\mu^{2}} + 1\right) |\mathbf{f}_{k}^{H}\mathbf{g}_{p}(\mathbf{z}_{1}) - \mathbf{f}_{k}^{H}\mathbf{g}_{p}(\mathbf{z}_{2})| + \frac{\|\mathbf{z}_{2}\|_{2}\sqrt{\mathbf{Z}[p,k]}}{\mu^{2}} |\mathbf{f}_{k}^{H}\mathbf{g}_{p}(\mathbf{z}_{2})| |\mathbf{f}_{k}^{H}\mathbf{g}_{p}(\mathbf{z}_{1}) - \mathbf{f}_{k}^{H}\mathbf{g}_{p}(\mathbf{z}_{2})|.$$
(46)

Observe that the upper bound in (46) directly depends on a term of the form  $\mathbf{f}_k^H \mathbf{g}_p(\mathbf{z})$  for some  $\mathbf{z} \in \mathcal{J}$ , which might be zero. However, Lemma 2 proves that  $|\mathbf{f}_k^H \mathbf{g}_p(\mathbf{z})| > 0$  or equivalently  $\mathbf{f}_k^H \mathbf{g}_p(\mathbf{z}) \neq 0$ , for almost all  $\mathbf{z} \in \mathcal{J}$ .

**Lemma 2.** Let  $z \in \mathcal{J}$  where  $\mathcal{J}$  as defined in (27). Then, for almost all  $\mathbf{z} \in \mathcal{J}$  the following holds

$$\left|\mathbf{f}_{k}^{H}\mathbf{g}_{p}(\mathbf{z})\right| > 0, \tag{47}$$

for all  $k, p \in \{0, \dots, N-1\}$ , with  $\mathbf{g}_p(\mathbf{z})$  as in (35).

Proof. We prove this lemma by contradiction. Suppose that  $|\mathbf{f}_k^H \mathbf{g}_p(\mathbf{z})| = 0$ . Then, from (1) we have that

$$\left|\mathbf{f}_{k}^{H}\mathbf{g}_{p}(\mathbf{z})\right|^{2} = \left|\sum_{n=0}^{N-1} \mathbf{z}[n]\mathbf{z}[n+pL]e^{-2\pi i nk/N}\right|^{2}$$
$$= \sum_{n,m=0}^{N-1} \left(\mathbf{z}[n]\overline{\mathbf{z}}[m]\mathbf{z}[n+pL]\overline{\mathbf{z}}[m+pL]\right)e^{\frac{2\pi i (m-n)k}{N}} = 0.$$
(48)

Observe that (48) is a quartic polynomial equation with respect to the entries of z. However, for almost all signals  $z \in \mathcal{J}$  the left hand side of (48) will not be equal to zero which leads to a contradiction [10]. 

Then, proceeding to bound the term  $|\mathbf{f}_k^H \mathbf{g}_p(\mathbf{z})|$ , notice that from (1) we have that

$$\left|\mathbf{f}_{k}^{H}\mathbf{g}_{p}(\mathbf{z})\right| = \left|\sum_{n=0}^{N-1} \mathbf{z}[n]\mathbf{z}[n+pL]e^{-2\pi i nk/N}\right|$$
$$\leq \sum_{n=0}^{N-1} |\mathbf{z}[n]\mathbf{z}[n+pL]| \leq N \|\mathbf{z}\|_{2}, \quad (49)$$

in which the second inequality arises from  $\|\mathbf{z}\|_2 \leq \sqrt{N} \|\mathbf{z}\|_{\infty}$ and  $\|\mathbf{z}\|_1 \leq \sqrt{N} \|\mathbf{z}\|_2$ . Combining (46) and (49) we get

$$\frac{1}{\sqrt{N}} \|f_{k,p}(\mathbf{z}_{1}) - f_{k,p}(\mathbf{z}_{2})\|_{2} \\
\leq \frac{N \|\mathbf{z}_{1}\|_{2}}{\mu} \left( M_{\varphi_{\mu}} + \sqrt{\mathbf{Z}[p,k]} \right) \|\mathbf{z}_{1} - \mathbf{z}_{2}\|_{2} \\
+ \|\mathbf{z}_{2}\|_{2} \left( \frac{\sqrt{\mathbf{Z}[p,k]} M_{\varphi_{\mu}}}{\mu^{2}} + 1 \right) \left| \mathbf{f}_{k}^{H} \mathbf{g}_{p}(\mathbf{z}_{1}) - \mathbf{f}_{k}^{H} \mathbf{g}_{p}(\mathbf{z}_{2}) \right| \\
+ \frac{N \|\mathbf{z}_{2}\|_{2}^{2} \sqrt{\mathbf{Z}[p,k]}}{\mu^{2}} \left| \mathbf{f}_{k}^{H} \mathbf{g}_{p}(\mathbf{z}_{1}) - \mathbf{f}_{k}^{H} \mathbf{g}_{p}(\mathbf{z}_{2}) \right|.$$
(50)

Now, we have to analyze the term  $|\mathbf{f}_k^H \mathbf{g}_p(\mathbf{z}_1) - \mathbf{f}_k^H \mathbf{g}_p(\mathbf{z}_2)|$ in (50). Specifically, from (1) it can be obtained that

$$\begin{aligned} \left| \mathbf{f}_{k}^{H} \mathbf{g}_{p}(\mathbf{z}_{1}) - \mathbf{f}_{k}^{H} \mathbf{g}_{p}(\mathbf{z}_{2}) \right| \\ &\leq \sum_{n=0}^{N-1} \left| \mathbf{z}_{1}[n] \mathbf{z}_{1}[n + pL] - \mathbf{z}_{2}[n] \mathbf{z}_{2}[n + pL] \right| \\ &\leq N \left( \|\mathbf{z}_{1}\|_{2} + \|\mathbf{z}_{2}\|_{2} \right) \|\mathbf{z}_{1} - \mathbf{z}_{2}\|_{2}, \end{aligned}$$
(51)

where the second inequality results from  $\|\mathbf{z}\|_2 \leq \sqrt{N} \|\mathbf{z}\|_{\infty}$ and  $\|\mathbf{z}\|_1 \leq \sqrt{N} \|\mathbf{z}\|_2$ . Combining (50) and (51) we obtain that

$$\|f_{k,p}(\mathbf{z}_1) - f_{k,p}(\mathbf{z}_2)\|_2 \le r_{k,p} \|\mathbf{z}_1 - \mathbf{z}_2\|_2,$$
 (52)

where  $r_{k,p}$  is given by

$$r_{k,p} = \frac{N\sqrt{N} \|\mathbf{z}_{1}\|_{2}}{\mu} \left( M_{\varphi_{\mu}} + \sqrt{\mathbf{Z}[p,k]} \right) + N\sqrt{N} \left( \|\mathbf{z}_{1}\|_{2} + \|\mathbf{z}_{2}\|_{2} \right) \|\mathbf{z}_{2}\|_{2} \left( \frac{\sqrt{\mathbf{Z}[p,k]} M_{\varphi_{\mu}}}{\mu^{2}} + 1 \right) + N^{2}\sqrt{N} \left( \|\mathbf{z}_{1}\|_{2} + \|\mathbf{z}_{2}\|_{2} \right) \frac{\|\mathbf{z}_{2}\|_{2}^{2}\sqrt{\mathbf{Z}[p,k]}}{\mu^{2}}.$$
 (53)

Since the set  $\mathcal{J}$  is bounded, then  $\|\mathbf{z}\|_2 < \infty$  for all  $\mathbf{z} \in \mathcal{J}$ . Therefore,  $0 < r_{k,p} < \infty$ , and from (52) the result holds.

4) We proceed to prove (29). Observe that

$$\mathbb{E}\left[\left\|\mathbf{d}_{\Gamma_{(t)}} - \frac{\partial h(\mathbf{z}, \mu)}{\partial \overline{\mathbf{z}}}\right\|_{2}^{2}\right] \\ \leq \mathbb{E}\left[2\left\|\mathbf{d}_{\Gamma_{(t)}}\right\|_{2}^{2}\right] + 2\left\|\frac{\partial h(\mathbf{z}, \mu)}{\partial \overline{\mathbf{z}}}\right\|_{2}^{2}, \tag{54}$$

in which the inequality comes from the fact that  $\|\mathbf{w}_1 + \mathbf{w}_2\|_2^2 \leq 2\left(\|\mathbf{w}_1\|_2^2 + \|\mathbf{w}_2\|_2^2\right)$  for any  $\mathbf{w}_1, \mathbf{w}_2 \in \mathbb{C}^N$ . Combining (28) and (54) we have that

$$\mathbb{E}\left[\left\|\mathbf{d}_{\Gamma_{(t)}} - \frac{\partial h(\mathbf{z}, \mu)}{\partial \overline{\mathbf{z}}}\right\|_{2}^{2}\right] \leq \mathbb{E}\left[2\left\|\mathbf{d}_{\Gamma_{(t)}}\right\|_{2}^{2}\right] + 2U\left\|\mathbf{z}\right\|_{2}^{2},$$
(55)

for some U > 0. Recall that  $\Gamma_{(t)}$  is sampled uniformly at random from all subsets of  $\{1, \dots, N\} \times \{1 \dots, R\}$  with cardinality Q. From the definition of  $\mathbf{d}_{\Gamma_{(t)}}$  in Line 9 of Algorithm 1, it can be concluded that

$$\mathbb{E}\left[2\left\|\mathbf{d}_{\Gamma_{(t)}}\right\|_{2}^{2}\right] \leq \frac{4Q}{N^{2}} \sum_{p,k=0}^{N-1} \left\|f_{k,p}(\mathbf{z}) + g_{k,p}(\mathbf{z})\right\|_{2}^{2}$$
$$\leq \frac{8Q}{N^{2}} \sum_{p,k=0}^{N-1} \left\|f_{k,p}(\mathbf{z})\right\|_{2}^{2} + \left\|g_{k,p}(\mathbf{z})\right\|_{2}^{2}, \quad (56)$$

using the fact that  $\|\mathbf{w}_1 + \mathbf{w}_2\|_2^2 \leq 2\left(\|\mathbf{w}_1\|_2^2 + \|\mathbf{w}_2\|_2^2\right)$  for any  $\mathbf{w}_1, \mathbf{w}_2 \in \mathbb{C}^N$ . Furthermore, since  $f_{k,p}(\mathbf{z})$  and  $g_{k,p}(\mathbf{z})$ satisfy (39) and (40), respectively, we conclude that

$$\mathbb{E}\left[2\left\|\mathbf{d}_{\Gamma_{(t)}}\right\|_{2}^{2}\right] \leq \frac{8Q\left\|\mathbf{z}\right\|_{2}^{2}}{N^{2}} \sum_{p,k=0}^{N-1} r_{k,p}^{2} + s_{k,p}^{2}, \qquad (57)$$

for some constants  $r_{k,p}$ ,  $s_{k,p} > 0$ . Thus, combining (55) and (57) we obtain that

$$\mathbb{E}\left[\left\|\mathbf{d}_{\Gamma_{(t)}} - \frac{\partial h(\mathbf{z}, \mu)}{\partial \overline{\mathbf{z}}}\right\|_{2}^{2}\right] \leq \zeta^{2},$$
(58)

where  $\zeta$  is defined as

$$\zeta = \|\mathbf{z}\|_2 \sqrt{\frac{8Q}{N^2} \sum_{p,k=0}^{N-1} r_{k,p}^2 + s_{k,p}^2 + 2U.}$$
(59)

Notice  $\zeta < \infty$  because the set  $\mathcal{J}$  is bounded. Thus, from (58) the result holds.

#### REFERENCES

- T. Bendory, R. Beinert, and Y. C. Eldar, "Fourier phase retrieval: Uniqueness and algorithms," in *Compressed Sensing and its Applications*, pp. 55–91, Springer, 2017.
- [2] Y. Xu, Z. Ren, K. K. Wong, and K. Tsia, "Overcoming the limitation of phase retrieval using Gerchberg–Saxton-like algorithm in optical fiber time-stretch systems," *Optics Letters*, vol. 40, no. 15, pp. 3595–3598, 2015.
- [3] Y. Shechtman, Y. C. Eldar, O. Cohen, H. N. Chapman, J. Miao, and M. Segev, "Phase retrieval with application to optical imaging: a contemporary overview," *IEEE signal processing magazine*, vol. 32, no. 3, pp. 87–109, 2015.
- [4] C. Fienup and J. Dainty, "Phase retrieval and image reconstruction for astronomy," *Image Recovery: Theory and Application*, pp. 231–275, 1987.
- [5] S. Mayo, T. Davis, T. Gureyev, P. Miller, D. Paganin, A. Pogany, A. Stevenson, and S. Wilkins, "X-ray phase-contrast microscopy and microtomography," *Optics Express*, vol. 11, no. 19, pp. 2289–2302, 2003.
- [6] R. P. Millane, "Phase retrieval in crystallography and optics," JOSA A, vol. 7, no. 3, pp. 394–411, 1990.
- [7] R. Trebino, Frequency-resolved optical gating: the measurement of ultrashort laser pulses. Springer Science & Business Media, 2012.
- [8] R. Trebino, K. W. DeLong, D. N. Fittinghoff, J. N. Sweetser, M. A. Krumbügel, B. A. Richman, and D. J. Kane, "Measuring ultrashort laser pulses in the time-frequency domain using frequency-resolved optical gating," *Review of Scientific Instruments*, vol. 68, no. 9, pp. 3277–3295, 1997.
- [9] T. Bendory, P. Sidorenko, and Y. C. Eldar, "On the uniqueness of FROG methods," *IEEE Signal Processing Letters*, vol. 24, pp. 722–726, May 2017.
- [10] T. Bendory, D. Edidin, and Y. C. Eldar, "On signal reconstruction from FROG measurements," *Applied and Computational Harmonic Analysis*, 2018.
- [11] D. J. Kane, "Recent progress toward real-time measurement of ultrashort laser pulses," *IEEE Journal of Quantum Electronics*, vol. 35, no. 4, pp. 421–431, 1999.
- [12] R. Jafari, T. Jones, and R. Trebino, "100% reliable algorithm for secondharmonic-generation frequency-resolved optical gating," arXiv preprint arXiv:1811.01470, 2018.
- [13] P. Sidorenko, O. Lahav, Z. Avnat, and O. Cohen, "Ptychographic reconstruction algorithm for frequency-resolved optical gating: superresolution and supreme robustness," *Optica*, vol. 3, no. 12, pp. 1320– 1330, 2016.
- [14] S. Pinilla, J. Bacca, and H. Arguello, "Phase retrieval algorithm via nonconvex minimization using a smoothing function," *IEEE Transactions* on Signal Processing, vol. 66, no. 17, pp. 4574–4584, 2018.
- [15] E. J. R. Pauwels, A. Beck, Y. C. Eldar, and S. Sabach, "On Fienup methods for sparse phase retrieval," *IEEE Transactions on Signal Processing*, vol. 66, no. 4, pp. 982–991, 2018.
- [16] T. Bendory, Y. C. Eldar, and N. Boumal, "Non-convex phase retrieval from STFT measurements," *IEEE Transactions on Information Theory*, vol. 64, no. 1, pp. 467–484, 2018.
- [17] T. Bendory, D. Edidin, and Y. C. Eldar, "Blind phaseless short-time Fourier transform recovery," arXiv preprint arXiv:1808.07414, 2018.
- [18] E. J. Candes, X. Li, and M. Soltanolkotabi, "Phase retrieval via Wirtinger flow: Theory and algorithms," *IEEE Transactions on Information Theory*, vol. 61, no. 4, pp. 1985–2007, 2015.

- [19] G. Wang, G. B. Giannakis, and Y. C. Eldar, "Solving systems of random quadratic equations via truncated amplitude flow," *IEEE Transactions on Information Theory*, vol. 64, no. 2, pp. 773–794, 2018.
- [20] H. Zhang and Y. Liang, "Reshaped Wirtinger flow for solving quadratic system of equations," in *Advances in Neural Information Processing Systems*, pp. 2622–2630, 2016.
- [21] R. Hunger, An introduction to complex differentials and complex differentiability. Munich University of Technology, Inst. for Circuit Theory and Signal Processing, 2007.
- [22] J. C. Spall, Introduction to stochastic search and optimization: estimation, simulation, and control, vol. 65. John Wiley & Sons, 2005.
- [23] N. Parikh and S. Boyd, "Proximal algorithms," *Foundations and Trends in Optimization*, vol. 1, no. 3, pp. 127–239, 2014.
  [24] S. Ghadimi and G. Lan, "Stochastic first-and zeroth-order methods for
- [24] S. Ghadimi and G. Lan, "Stochastic first-and zeroth-order methods for nonconvex stochastic programming," *SIAM Journal on Optimization*, vol. 23, no. 4, pp. 2341–2368, 2013.