CO₂-Activation and Enhanced Capture by C₆Li₆: A Density Functional Approach

Ambrish Kumar Srivastava

Department of Physics, DDU Gorakhpur University, Gorakhpur-273009, Uttar Pradesh, India

Corresponding author

E-mail: ambrishphysics@gmail.com; aks.ddugu@gmail.com;

Tel. No.: +91 9415620016

Abstract

The capture and storage of CO₂, a major component of greenhouse gases, are crucial steps that can positively impact the global carbon balance. The capture of CO₂ has been difficult due to its extremely high stability. In this study, we propose a simple and yet effective approach for capture and storage of CO_2 by C_6Li_6 . C_6Li_6 possesses a planar star-like structure, whose ionization energy is lower than that of Li atom and hence, it behaves as a superalkali. Superalkalis are unusual species possessing lower ionization energies than alkali atoms. We have systematically studied the interaction of successive CO₂ molecules with C₆Li₆ using long-range dispersion corrected density functional $\omega B97xD/6-311+G(d)$ calculations. We notice that these interactions lead to stable C_6Li_6 - nCO_2 complexes (n = 1-6) in which the structure of CO_2 moieties is bent appreciably $(122-125^{\circ})$ due to electron transfer from C₆Li₆, whose planarity is distorted only slightly ($\leq 7^{\circ}$). This clearly suggests that the CO₂ molecules can successfully be activated and captured by C_6Li_6 . We have also analyzed bond-lengths and bond-angle of CO_2 , their charges and adsorption energy as a function of the number of adsorbed $CO_2(n)$. It has been also noticed that the bond-length of CO_2 in C_6Li_6 - nCO_2 complexes increases monotonically whereas adsorption energy decreases, ranging 3.18-2.79 eV per CO_2 with the increase in *n*. These findings not only establish the potential of C₆Li₆ for capture and storage of CO₂ molecules but also provide new insights into CO₂-activation, capture, and storage by systems having low ionization energies.

Keywords: CO_2 -reduction; CO_2 -storage; C_6Li_6 ; density functional calculations, electronic properties.

1. Introduction

The capture and storage of CO₂, a major component of greenhouse gases, are crucial steps that can positively impact the global carbon balance [1, 2]. To address these important issues, a number of methods have been devised to sequestrate [3] and incorporate CO₂ into other molecules [4, 5]. The major challenge in the recycling of CO₂ into usable fuels is that CO₂ is an extremely stable molecule. To convert CO₂ into fuel, it should be first activated or chemically reduced by some catalysts. Due to the negative electron affinity of CO₂ [6], the single-electron reduction of CO₂ has not been easy. Recently, however, it has been suggested [7-9] that a special class of species can be employed to reduce CO₂ into CO₂⁻. These species possess lower ionization energy (IE) than those of alkali metal and therefore, are referred to as superalkalis [10]. Superalkalis have been previously employed in the design of supersalts [11-13], superbases [14, 15], alkalides [16-18], etc. Due to their ever-increasing applications, superalkalis have been subject of continuous investigations to date.

Recently, Zhao *et al.* [7] have proposed a rational design of superalkalis and their role in CO_2 -activation. They have employed novel superalkalis to reduce CO_2 into CO_2^- . Subsequently, the capability of reducing CO_2 by typical superalkalis is verified by Srivastava [8], Park and Meloni [9]. It was noticed that superalkalis can indeed be used to reduce CO_2 into CO_2^- anion. This might open an opportunity to use superalkalis in the capture and storage of CO_2 . However, activation of CO_2 is limited to one molecule per superalkali system, i.e., a superalkali can reduce only one CO_2 molecule as reported by previous works [7-9]. Therefore, the CO_2 -storage capacity of these superalkalis seems too poor to be used for practical applications.

Herein, we report the application of C_6Li_6 for activation and sequential capture of CO_2 . We demonstrate that C_6Li_6 is capable to reduce and capture up to six CO_2 molecules sequentially. Note that C_6Li_6 has been previously studied by several groups [19-22] and its application in the

hydrogen storage has also been reported [23, 24]. The low IE feature of C6Li6 was particularly highlighted only in a recent study [25]. It was noticed [25] that the IE of C_6Li_6 is lower than that of Li atom and consequently, it may be treated as a superalkali. Unlike other superalkalis, however, it possesses a closed-shell structure. Therefore, it seems interesting to study the CO₂reduction by C_6Li_6 . We shall see that C_6Li_6 is not only capable of capturing CO₂ molecules but also effective in their storage.

2. Computational details

All computations were performed using the density functional theory (DFT) approach at ω B97xD level [26] and 6-311+G(d) basis set in Gaussian 09 program [27]. The total energy and geometry have been obtained without any symmetry constraints in the potential energy surface. The vibrational analysis has been performed at the same level of theory to ensure that all frequency values are positive, i.e., the optimized structures belong to true minima in the potential energy surface. The partial charges have been computed by natural bond orbital (NBO) analysis [28] as implemented in Gaussian 09. Although this program offers a variety of functionals, the ω B97xD functional incorporates long-range and dispersion corrections implicitly.

Li *et al.* [29] studied a series of complexes consisting of CO₂ and amines and verified the performance of various density functionals. They noticed that the long-range corrected functionals (with RMS errors of 0.5 kcal/mol) were preferred if the corresponding DFT optimized geometries were adapted for the benchmark. In order to further assess the performance of ω B97xD/6-311+G(d) scheme, we have performed some test calculations on C₆Li₆ and CO₂ as listed in Table 1. We noticed that our computed bond lengths of C₆Li₆ and CO₂ are in good agreement with the corresponding literature values [25, 30]. Furthermore, the ionization energy of C₆Li₆ and electron affinity of CO₂ are also in accordance with their reported values [6, 25].

This suggests the validity of present computational scheme and reliability of the calculated results.

3. Results and discussion

3.1. Equilibrium structures of C₆Li₆-*n*CO₂ complexes

 C_6Li_6 possesses a planar structure having ring bond lengths of 1.418 Å whereas neutral CO₂ is a linear molecule with the bond length of 1.157 Å as displayed in Fig. 1. We have also included the structure of CO₂⁻, which is bent by an angle of 136.9° with the bond length of 1.229 Å. Therefore, single-electron reduction of CO₂ activates it by bending and increasing the bond length. We have studied the interaction of CO₂ with C_6Li_6 , which leads to the formation of complexes *viz*. C_6Li_6 -*n*CO₂ as depicted in Fig. 2. In all complexes, the interaction takes place *via* one C-C and two Li-O bonds between CO₂ and C_6Li_6 . The structural parameters associated with C_6Li_6 -*n*CO₂ complexes such as bond-lengths of C_6Li_6 , bond- angle of CO₂ as well as interaction bond lengths between CO₂ and C_6Li_6 ring. In C₆Li₆-CO₂, C₆Li₆ ring, having bond-lengths in the range 1.412-1.423 Å, is distorted by 7°. The bond-lengths and angle of CO₂ are 1.263 Å and 122.5°, respectively whereas, the interaction bond-lengths R_{Li-O} and R_{C-C} are 1.775 and 1.540 Å, respectively.

 $C_6Li_6-2CO_2$ possesses an almost similar structure as that of $C_6Li_6-CO_2$, although the ringdistortion (δ_{ring}) is significantly reduced to 0.3° . This is evidently due to two CO₂ binding symmetrically to the C_6Li_6 ring. In $C_6Li_6-3CO_2$, on the contrary, the ring is perfectly planar like C_6Li_6 having equal bond-lengths of 1.418 Å. The R_{Li-O} and R_{C-C} in this complex are slightly larger and smaller than those in $C_6Li_6-CO_2$ and $C_6Li_6-2CO_2$, respectively. Although the bondangle of CO₂ moieties is slightly increased to 123.9°, the CO₂ bond-lengths remain unaltered as compared to those in C₆Li₆-CO₂ and C₆Li₆-2CO₂. In both C₆Li₆-4CO₂ and C₆Li₆-5CO₂, C₆Li₆ rings possess bond-lengths in the range 1.407-1.412 Å and 1.403-1.408 Å, respectively. The bond lengths and angle of CO₂ moieties range 1.251-1.261 Å and 123.9-125.3°, respectively. Likewise, $R_{\text{Li-O}}$ and $R_{\text{C-C}}$ in these complexes are 1.781-1.807 Å and 1.519-1.535 Å, respectively. The C₆Li₆ ring in C₆Li₆-6CO₂ is perfectly planar, like C₆Li₆-3CO₂, having equal bond-lengths of 1.400 Å. The bond-length and angle of CO₂ moieties are 1.251 Å and 125.2°, respectively whereas the interaction bond-lengths $R_{\text{Li-O}}$ and $R_{\text{C-C}}$ are 1.799 Å and 1.529 Å, respectively.

To get some insights into the electronic structure of $C_6Li_6-nCO_2$ complexes, we have analyzed their highest occupied molecular orbitals (HOMOs). The HOMOs of $C_6Li_6-nCO_2$ complexes are plotted in Fig. 3. For comparison, the HOMO of C_6Li_6 is also displayed. One can note that the HOMO of $C_6Li_6-nCO_2$ complexes (n = 1-3) are mainly localized on the C_6Li_6 ring. These HOMOs resemble that of C_6Li_6 , with a little or no contribution of CO_2 . For n > 3, however, the contribution of CO_2 in the HOMO increases. The HOMO of $C_6Li_6-6CO_2$, for instance, is significantly contributed by CO_2 moieties (see Fig. 3).

3.2. Activation and sequential adsorption of CO₂ by C₆Li₆

As mentioned earlier, the activation of CO₂ leads to an increase in the bond-length and decrease in the bond-angle by bending. In Fig. 4, we have plotted the average bond-length and bond-angle of CO₂ moieties in C₆Li₆-*n*CO₂ complexes. In the case of C₆Li₆-CO₂, the bond-length and angle of CO₂ 1.263 Å and 122.5° are slightly larger and smaller than the corresponding values of CO₂⁻. The bond-lengths and angle of CO₂ in superalkali-CO₂ complexes have been reported as 1.246 Å and 133°, respectively for FLi₂, OLi₃ and NLi₄ superalkalis [8] and 1.21-1.29 Å and 131-137°, respectively for F₂Li₃ superalkali [9].

As the number of CO₂ increases, the average bond-length decreases monotonically and reaches 1.251 Å for C₆Li₆-6CO₂. On the contrary, the average bond-angle of CO₂ increases with the increase in the number of CO₂ and becomes 125.2° for C₆Li₆-6CO₂. Since CO₂ molecules are captured by the charge transfer from C₆Li₆, we have calculated the partial natural charge (Δq) located at CO₂ moieties and listed in Table 3 (also plotted in Fig. 4). One can note that the Δq of C₆Li₆-*n*CO₂ is approximately -0.83*e* for *n* = 1-3, -0.81*e* for *n* = 4, -0.79*e* for *n* = 5 and -0.77*e* for *n* = 6. Note that the Δq values have been found to be -0.90*e* for FLi₂-CO₂, -0.88*e* for OLi₃-CO₂ and -0.85*e* for NLi₄-CO₂ complexes [8]. Similarly, the Δq value reported for the most stable structure of the F₂Li₃-CO₂ complex is -0.78*e* [9]. These Δq values clearly suggest that the adsorbed CO₂ molecules are reduced to CO₂⁻. Thus, C₆Li₆ can be successfully used for the single-electron reduction, i.e., activation of all CO₂ molecules and consequently, their adsorption.

The adsorption energy (E_{ad}) per CO₂ molecule and consecutive adsorption energy (ΔE_{ad}) are calculated by using the following equations;

$$E_{ad} = [E(C_6Li_6) + n E(CO_2) - E(C_6Li_6 - nCO_2)]/n$$

$$\Delta E_{ad} = E[C_6 Li_6 - (n-1)CO_2] + E[CO_2] - E[C_6 Li_6 - nCO_2]$$

where E[..] represents total (electronic + zero-point) energy of respective species and n = 1-6. The calculated E_{ad} values are listed in Table 3 and also plotted in Fig. 4. One can note that the E_{ad} values are positive, ranging 3.18-2.79 eV per CO₂. The E_{ad} value of C₆Li₆-CO₂ (3.18 eV) is larger than the binding energy value of superalkali-CO₂ complexes reported in previous works [8, 9]. This may suggest that all C₆Li₆-nCO₂ complexes are stable. More interestingly, the highest E_{ad} of 3.31 eV corresponds to C₆Li₆-3CO₂ (see Fig. 4) in which three CO₂ are adsorbed at alternate positions leaving a perfectly planar ring structure as mentioned earlier. The ΔE_{ad} is the energy gained by successive adsorption of CO₂ molecules and an important index for testing the continuous (sequential) adsorption capacity of materials. The adsorption of molecules is difficult if the ΔE_{ad} is negative whereas the positive ΔE_{ad} values suggest that the sequential adsorption can occur between the CO₂ molecule and the C₆Li₆. Both E_{ad} and ΔE_{ad} values clearly reveal the potential of C₆Li₆ to reduce and capture six CO₂ molecules successively. In order to check whether temperature and entropy effects may destabilize C₆Li₆-*n*CO₂ complexes, we have analyzed the Gibbs' free energy change (ΔG_{ad}) during CO₂-adsorption calculated as below:

$$\Delta G_{ad} = \Delta G[C_6 Li_6 - nCO_2] - \Delta G[C_6 Li_6] - n \Delta G[CO_2]$$

The ΔG values of respective species are computed at the room-temperature. From Table 3, one can see that all ΔG_{ad} values are negative. Furthermore, the magnitude of ΔG_{ad} increases with the increase in the number of CO₂ molecules adsorbed by C₆Li₆. These values suggest that C₆Li₆-nCO₂ complexes are thermodynamically stable as the CO₂-adsorption process is exothermic and spontaneous at the room-temperature.

4. Conclusions

A systematic study on the CO₂ activation and capture by C₆Li₆ has been performed using ω B97xD/6-311+G(d) calculations. We have noticed that C₆Li₆ is not only capable of reduction but also effective in the sequential adsorption of six CO₂ molecules. We have obtained the equilibrium structures of C₆Li₆-*n*CO₂ complexes (*n* = 1-6) and noticed that planar C₆Li₆ ring is distorted only slightly ($\leq 7^{\circ}$) by CO₂-adsorption. In all these complexes, the partial charge on CO₂ molecules. These complexes are electronically and thermodynamically stable due to positive adsorption energy and negative Gibbs' free energy change during CO₂-adsorption. We have also analyzed the properties of C₆Li₆-*n*CO₂ complexes as a function of the number of CO₂ (*n*). We

have noticed that the bond-length of CO_2 increases whereas bond angle decreases as *n* increases in these complexes. Similarly, the adsorption energy decreases with the increase in *n*, ranging 3.18-2.79 eV per CO₂. Thus, C₆Li₆ is indeed capable in the capture and storage of CO₂ molecules.

Acknowledgement

Dr. A. K. Srivastava acknowledges Prof. N. Misra, Department of Physics, University of Lucknow, for providing computational support and Prof. S. N. Tiwari, Department of Physics, DDU Gorakhpur University, for helpful discussions.

References

- [1] S. L'Orange Seigo, S. Dohle, M. Siegrist, Renew. Sust. Energ. Rev. 2014, 38, 848-863.
- [2] S. McCulloch, 20 Years of Carbon Capture and Storage: Accelerating Future Deployment, International Energy Agency: Paris, 2016.
- [3] P. H. M. Feron, Absorption-Based Post-Combustion Capture of Carbon Dioxide, Elsevier, Amsterdam, 2016.
- [4] M. Aresta, A. Dibenedetto, E. Quarant, Reaction Mechanisms in Carbon Dioxide Conversion, Springer, Berlin, 2016.
- [5] S. L. Suib, New and Future Developments in Catalysis: Activation of Carbon Dioxide,
- Elsevier, Amsterdam, 2013.
- [6] A. Knapp, O. Echt, D. Kreisle, T. D. Mark, E. Recknagel, Chem. Phys. Lett. 1986, 126, 225.
- [7] T. Zhao, Q. Wang, P. Jena, Nanoscale 2017, 9, 4891.
- [8] A. K. Srivastava, Int. J. Quantum Chem. 2018, 119, e25598.
- [9] H. Park, G. Meloni, Dalton Trans. 2017, 6, 11942.
- [10] G. L. Gutsev, A. I. Boldyrev, Chem. Phys. Lett. 1982, 92, 262.
- [11] Y. Li, D. Wu, Z.-R. Li, Inorg. Chem. 2008, 47, 9773-9778.
- [12] H. Yang, Y. Li, D. Wu, Z.-R. Li, Int. J. Quantum Chem. 2012, 112, 770-778.
- [13] A. K. Srivastava, N. Misra, Mol. Phys. 2014, 112, 2621-2626.
- [14] A. K. Srivastava, N. Misra, New J. Chem. 2015, 39, 6787-6790.
- [15] A. K. Srivastava, N. Misra, Chem. Phys. Lett. 2016, 648, 152-155.
- [16] W. Chen, Z.-R. Li, D. Wu, Y. Li, C.-C. Sun, J. Phys. Chem. A 2005, 109, 2920-2924.
- [17] A. K. Srivastava, N. Misra, Chem. Phys. Lett. 2015, 639, 307-309.
- [18] A. K. Srivastava, N. Misra, Int. J. Quantum Chem. 2017, 117, 208-212.
- [19] Y. Xie, H.F. Schaefer III, Chem. Phys. Lett. 1991, 179, 563.

- [20] B. J. Smith, Chem. Phys. Lett. 1993, 207, 403.
- [21] S. M. Bachrach, J. V. Miller, Jr. J. Org. Chem. 2002, 67, 7389.
- [22] Y.-B. Wu, J.-L. Jiang, R.-W. Zhang, Z.-X. Wang, Chem. Eur. J. 2010, 16, 1271.
- [23] A. Vasquez-Espinal, R. Pino-Rios, P. Fuentealba, W.Orellana, W. Tiznado, Int. J. Hydrog.

Energy 2016, 41, 5709.

- [24] S. Giri, F. Lund, A.S. Nunez, A. Toro-Labbe, J. Phys. Chem. C 2013, 117, 5544.
- [25] A. K. Srivastava, Mol. Phys. 2018, 116, 1642-1649.
- [26] J.-D. Chai, M. Head-Gordon, Phys. Chem. Chem. Phys. 2008, 10, 6615-6620.
- [27] M. J. Frisch, G. W. Trucks, H. B. Schlegel, et al. Gaussian 09, Revision C02; Gaussian,

Inc.: Wallingford, CT (2009).

- [28] A. E. Reed, R. B. Weinstock, F. Weinhold, J. Chem. Phys. 1985, 83, 735.
- [29] H. C. Li, J. D. Chai, M. K. Tsai, Int. J. Quantum Chem. 2014, 114, 805-812.
- [30] M. D. Harmony, V. W. Laurie, R. L. Kuczkowski, R. H. Schwendeman, D. A. Ramsay, F. J.
- Lovas, W. J. Lafferty, A. G. Maki, J. Phys. Chem. Ref. Data 1979, 8, 619.

Parameter	C ₆ Li ₆		CO ₂		
	This work	Literature	This work	Literature	
Bond length (Å)	1.418	1.422 ^a , 1.420 ^b	1.157	1.160 ^c	
Ionization energy (eV)	4.42	4.48 ^b	-	-	
Electron affinity (eV)	-	-	-0.55	-0.60 ^d	
a) Ref [19]					

Table 1. Test calculations performed over C_6Li_6 and CO_2 at $\omega B97xD/6-311+G(d)$ level.

a) Ref. [19]

b) Ref. [25]

c) Ref. [30]

e) Ref. [6]

n	C_6Li_6 ring		CO ₂ moiety		Interaction lengths	
	Bond-length (Å)	$\delta_{ m ring}$ (°)	Bond-length	(Å) Angle (°)	$R_{\text{Li-O}}(\text{\acute{A}})$	$R_{\text{C-C}}(\text{{ m \AA}})$
1	1.412-1.423	7.0	1.263	122.5	1.775	1.540
2	1.418-1.425	0.3	1.262	122.7	1.776	1.540
3	1.416	0	1.261	123.9	1.805	1.535
4	1.407-1.412	3.5	1.261-1.259	123.9-124.9	1.782-1.806	1.535-1.519
5	1.403-1.408	1.7	1.251-1.259	123.9-125.3	1.781-1.807	1.522-1.530
6	1.400	0	1.251	125.2	1.799	1.529

Table 2. Structural parameters of $C_6Li_6-nCO_2$ complexes at $\omega B97xD/6-311+G(d)$ level for various *n* values.

n	$\Delta q\left(e ight)$	$E_{\rm ad}~({\rm eV})$	$\Delta E_{\rm ad} ({\rm eV})$	$\Delta G_{\rm ad}$ (kcal/mol)
1	-0.829	3.18	3.18	-60.4
2	-0.827	3.16	3.11	-138.6
3	-0.826	3.31	3.63	-189.3
4	-0.807 ^a	3.07	2.33	-231.7
5	-0.790^{a}	2.91	2.27	-271.3
6	-0.770	2.79	2.21	-310.2

Table 3. The partial NBO charge on CO_2 (Δq), adsorption energy per CO_2 (E_{ad}), consecutive adsorption energy (ΔE_{ad}) and Gibbs' free energy change (ΔG_{ad}) during CO_2 -adsorption for C_6Li_6 - nCO_2 complexes obtained at $\omega B97xD/6-311+G(d)$ level for various *n* values.

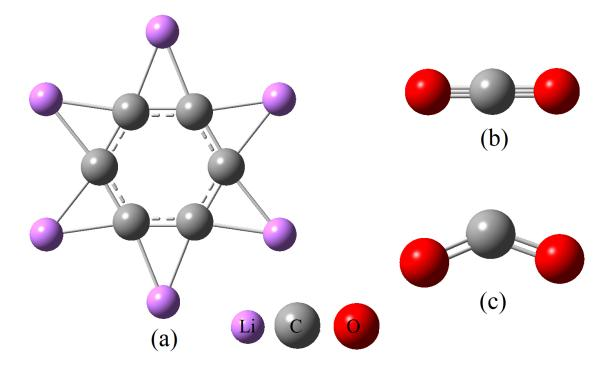


Fig. 1. Equilibrium structures of C_6Li_6 (a), CO_2 molecule (b) and CO_2^- anion (c) obtained at $\omega B97xD/6-311+G(d)$ level.

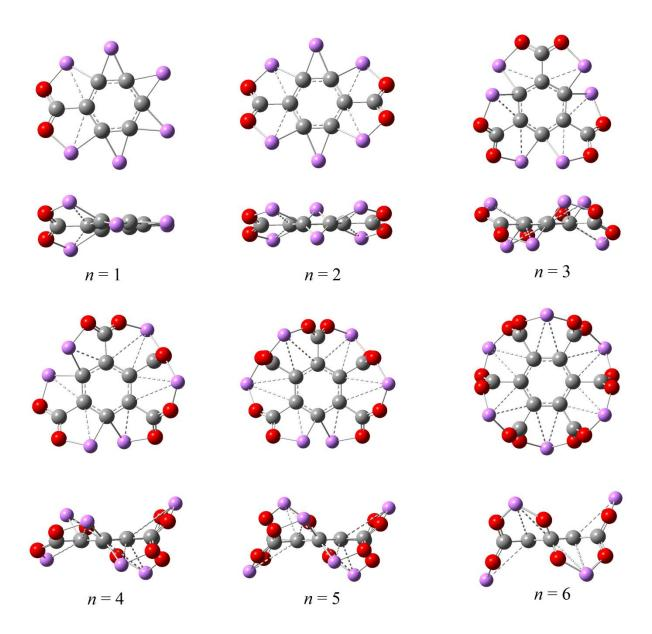


Fig. 2. Equilibrium structure of $C_6Li_6-nCO_2$ complexes for n = 1-6 obtained at $\omega B97xD/6-311+G(d)$ level. Front as well as side views are also displayed.

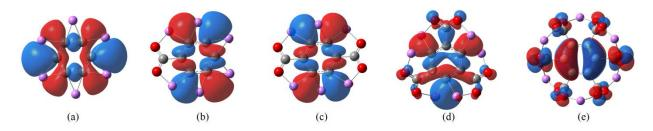


Fig. 3. The highest occupied molecular orbitals of $C_6Li_6-nCO_2$ complexes (n = 1, 2, 3 and 6) along with that of C_6Li_6 with an isovalue of 0.02 a.u.

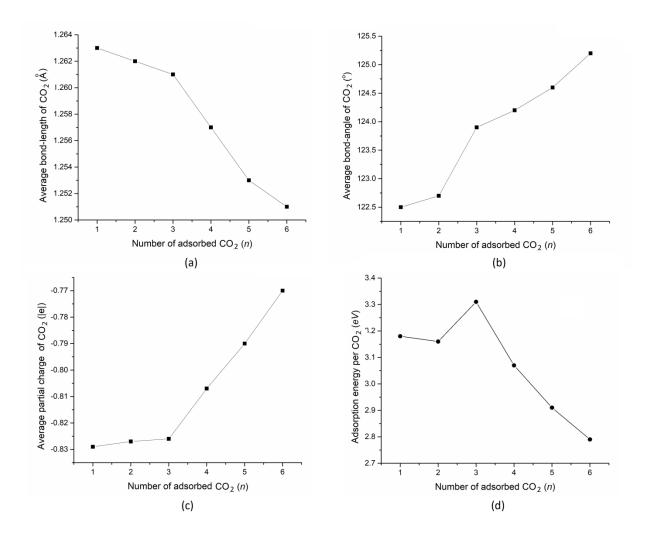


Fig. 4. The bond-lengths (a) and bond-angle (b), average partial charge (c) of adsorbed CO_2 and adsorption energy per CO_2 (d) plotted as a function of the number of CO_2 (n) in C_6Li_6 -n CO_2 complexes.