Empirical Bounds on Linear Regions of Deep Rectifier Networks

Thiago Serra,¹ **Srikumar Ramalingam**²

¹Bucknell University, USA ²The University of Utah, USA thiago.serra@bucknell.edu, srikumar@cs.utah.edu

Abstract

We can compare the expressiveness of neural networks that use rectified linear units (ReLUs) by the number of linear regions, which reflect the number of pieces of the piecewise linear functions modeled by such networks. However, enumerating these regions is prohibitive and the known analytical bounds are identical for networks with same dimensions. In this work, we approximate the number of linear regions through empirical bounds based on features of the trained network and probabilistic inference. Our first contribution is a method to sample the activation patterns defined by Re-LUs using universal hash functions. This method is based on a Mixed-Integer Linear Programming (MILP) formulation of the network and an algorithm for probabilistic lower bounds of MILP solution sets that we call MIPBound, which is considerably faster than exact counting and reaches values in similar orders of magnitude. Our second contribution is a tighter activation-based bound for the maximum number of linear regions, which is particularly stronger in networks with narrow layers. Combined, these bounds yield a fast proxy for the number of linear regions of a deep neural network.

1 Introduction

Neural networks with piecewise linear activations have become increasingly more common along the past decade, in particular since (Nair and Hinton 2010; Glorot, Bordes, and Bengio 2011). The simplest and most commonly used among such forms of activation is the Rectifier Linear Unit (ReLU), which outputs the maximum between 0 and its input argument (Hahnloser et al. 2000; LeCun, Bengio, and Hinton 2015). In the functions modeled by these networks with ReLUs, we can associate each part of the domain in which the network corresponds to an affine function with a particular set of units having positive outputs. We say that those are the active units for that part of the domain. Consequently, over its entire input domain, the network models a piecewise-linear function (Arora et al. 2018). Counting these "pieces" into which the domain is split, which are often denoted as linear regions, is one way to compare the expressiveness of models defined by networks with different configurations or coefficients. The theoretical analysis of the number of input regions in deep learning dates back to

at least (Bengio 2009), and recent experiments have shown that the number of regions relates to the accuracy of similar networks (Serra, Tjandraatmadja, and Ramalingam 2018).

The study of linear regions in different network configurations has led to some interesting observations. For example, in a rectifier network with n ReLUs, we learned that not all configurations – and in some cases none – can reach the ceiling of 2^n regions (the number of possible sets of active units). On the one hand, we can construct networks where the number of regions is exponential on network depth (Pascanu, Montúfar, and Bengio 2014; Montúfar et al. 2014). On the other hand, there is a bottleneck effect by which the number of active units on each layer affects how the regions are partitioned by subsequent layers due to the dimension of the space containing the image of the function, up to the point that even shallow networks define more linear regions than their deeper counterparts as the input dimension approaches n (Serra, Tjandraatmadja, and Ramalingam 2018). Due to the linear local behavior, the size and shape of linear regions have been explored for provable robustness. In that case, one wants to identify large stable regions and move certain points away from their boundaries (Wong and Kolter 2018; Elsayed et al. 2018; Croce, Andriushchenko, and Hein 2019; Guang-He Lee 2019). To some extent, we may regard the number and the geometry of linear regions as complementary. We can also use linear regions of a network to obtain smaller networks that are equivalent or a global approximation (Kumar, Serra, and Ramalingam 2019). However, we need faster methods to count or reasonably approximate the number of linear regions to make such metric practical.

Linear Regions and Network Expressiveness

The literature on counting linear regions has mainly focused on bounding their maximum number. Lower bounds are obtained by constructing networks defining increasingly larger number of linear regions (Pascanu, Montúfar, and Bengio 2014; Montúfar et al. 2014; Arora et al. 2018; Serra, Tjandraatmadja, and Ramalingam 2018). Upper bounds are proven using the theory of hyperplane arrangements (Zaslavsky 1975) along with other analytical insights (Raghu et al. 2017; Montúfar 2017; Serra, Tjandraatmadja, and Ramalingam 2018). So far, these bounds are only identical – and thus tight – in the case of one-dimensional inputs (Serra, Tjandraatmadja, and Ramalingam 2018). Both of these lines have explored deepening connections with polyhedral theory, but some of these results have also been recently revisited using tropical algebra (Zhang, Naitzat, and Lim 2018; Charisopoulos and Maragos 2018). The linear regions of a trained network can be enumerated as the projection of a Mixed-Integer Linear Program (MILP) on the binary variables defining if each unit is active (Serra, Tjandraatmadja, and Ramalingam 2018). Another recent line of work focuses on analytical results for the average number of linear regions in practice (Hanin and Rolnick 2019a; Hanin and Rolnick 2019b).

Other methods to study neural network expressiveness include universal approximation theory (Cybenko 1989), VC dimension (Bartlett, Maiorov, and Meir 1998), and trajectory length (Raghu et al. 2017). A network architecture can be studied and analyzed based on the largest class of functions that it can approximate. For example, it has been shown that any continuous function can be modeled using a single hidden layer of sigmoid activation functions (Cybenko 1989). The popular ResNet architecture (He et al. 2016) with a single ReLU in every hidden layer can be a universal approximator (Lin and Jegelka 2018). Furthermore, a rectifier network with a single hidden layer can be trained to global optimality in polynomial time on the data size, but exponential on the input dimension (Arora et al. 2018). The use of trajectory length for expressiveness is related to linear regions, i.e., by changing the input along a one dimensional path we study the transition across linear regions. Certain critical network architectures using leaky ReLUs are identified to produce connected decision regions (Nguyen, Mukkamala, and Hein 2018). To avoid such degenerate cases, one needs to use sufficiently wide hidden layers. However, this result is mainly applicable to leaky ReLUs and not to standard ReLUs (Beise, Cruz, and Schröder 2018).

Counting and Probabilistic Inference

Approximating the size of a set of binary vectors, such as those units that are active on each linear region of a neural network, has been extensively studied in the context of propositional satisfiability (SAT). A SAT formula on a set V of Boolean variables has to satisfy a set of predicates. Counting solutions of SAT formulas is #P-complete (Toda 1989), but one can approximate the number of solutions by making a relatively small number of solver calls to restricted formulas. This line of work relies on hash functions with good statistical properties to partition the set of solutions S into subsets having approximately half of the solutions each. After restricting a given formula r times to either subset, one can test if the subset is empty. Intuitively, $|S| \geq 2^r$ with some probability if these subsets are more often nonempty, or else $|S| < 2^r$. SAT formulas are often restricted with predicates that encode XOR constraints, which can be interpreted in terms of 0-1 variables as restricting the sum of a subset $U \subset V$ of the variables to be either even or odd. XOR constraints are universal hash functions (Carter and Wegman 1979), which enable approximate counting in polynomial time with an NP-oracle (Sipser 1983; Stockmeyer 1985). Interestingly, formulas with a unique solution are as hard as those with multiple solutions (Valiant and Vazirani 1986). From a theoretical standpoint, such approximations are thus not much harder than obtaining a feasible solution.

In the seminal MBound algorithm (Gomes, Sabharwal, and Selman 2006a), XOR constraints on sets of variables with a fixed size k yield the probability that 2^r is either a lower or an upper bound. The probabilistic lower bounds are always valid but get better as k increases, whereas the probabilistic upper bounds are only valid if k = |V|/2. In practice, these lower bounds can be good for small k (Gomes et al. 2007b). These ideas were later extended to constraint satisfaction problems (Gomes et al. 2007a). Some of the subsequent work has been influenced by uniform sampling results from (Gomes, Sabharwal, and Selman 2006b), where the fixed size k is replaced with an independent probability p of including each variable in each XOR constraint. That includes the ApproxMC and the WISH algorithms (Chakraborty, Meel, and Vardi 2013; Ermon et al. 2013b), which rely on finding more solutions of the restricted formulas but generate (σ, ϵ) certificates by which, with probability $1 - \sigma$, the result is within $(1 \pm \epsilon)|S|$. Later work has provided upper bound guarantees when p < 1/2, showing that the size of those sets can be $\Theta(log(|V|))$ (Ermon et al. 2014; Zhao et al. 2016). Others have tackled this issue differently. One approach limited the counting to any set of variables I for which any assignment leads to at most one solution in V, denoting those as minimal independent supports (Chakraborty, Meel, and Vardi 2014; Ivrii et al. 2016). Another approach broke with the independent probability p by using each variable the same number of times across r XOR constraints (Achlioptas and Jiang 2015; Achlioptas, Hammoudeh, and Theodoropoulos 2018). Related work on MILP has only focused on upper bounds based on relaxations (Jain, Kadioglu, and Sellmann 2010).

Contributions of This Paper

We propose empirical bounds based on the weight and bias coefficients of trained networks, which are the first able to compare networks with same configuration of layers. We also suggest replacing the potential number of linear regions N of an architecture with the *Minimum Activation Pattern Size* (MAPS) $\eta = \log_2 N$. This value can be interpreted as the number of units that any network should have in order to define as many linear regions as another network when adjacent linear regions map to distinct affine functions.

Our main technical contributions are the following:

- (i) We introduce a probabilistic lower bound based on sampling the activation patterns of the trained network. More generally, we can approximate solutions of MILP formulations more efficiently than if directly extending SAT-based methods with the MIPBound algorithm introduced in Section 4. See results in Figure 2.
- (ii) We refine the best known upper bound by further exploring how units partition the input space. With the theory in Section 5, we find that unit activity further contributes to the bottleneck effect caused by narrow layers (those with few units). See results in Table 1.

2 Preliminaries and Notations

We consider feedforward Deep Neural Networks (DNNs) with ReLU activations. Each network has n_0 input variables given by $\boldsymbol{x} = [x_1 \ x_2 \ \dots \ x_{n_0}]^T$ with a bounded domain \mathbb{X} and m output variables given by $\boldsymbol{y} = [y_1 \ y_2 \ \dots \ y_m]^T$. Each hidden layer $l \in \mathbb{L} = \{1, 2, \dots, L\}$ has n_l hidden neurons indexed by $i \in \mathbb{N}_l = \{1, 2, \dots, n_l\}$ with outputs given by $\boldsymbol{h}^l = [h_1^l \ h_2^l \ \dots \ h_{n_l}^l]^T$. For notation simplicity, we may use \boldsymbol{h}^0 for \boldsymbol{x} and \boldsymbol{h}^{L+1} for \boldsymbol{y} . Let \boldsymbol{W}^l be the $n_l \times n_{l-1}$ matrix where each row corresponds to the weights of a neuron of layer l. Let \boldsymbol{b}^l be the bias vector used to obtain the activation functions of neurons in layer l. The output of unit i in layer l consists of an affine transformation $g_i^l = \boldsymbol{W}_i^l \boldsymbol{h}^{l-1} + \boldsymbol{b}_i^l$ to which we apply the ReLU activation $h_i^l = \max\{0, g_i^l\}$.

We regard the DNN as a piecewise linear function $F : \mathbb{R}^{n_0} \to \mathbb{R}^m$ that maps the input $x \in \mathbb{X} \subset \mathbb{R}^{n_0}$ to $y \in \mathbb{R}^m$. Hence, the domain is partitioned into regions within which F corresponds to an affine function, which we denote as linear regions. Following the literature convention (Raghu et al. 2017; Montúfar 2017; Serra, Tjandraatmadja, and Ramalingam 2018), we characterize each linear region by the set of units that are active in that domain. For each layer l, let $\mathbb{S}^l \subseteq \{1, \ldots, n_l\}$ be the activation set in which $i \in S^l$ if and only if $h_i^l > 0$. Let $S = (\mathbb{S}^1, \ldots, \mathbb{S}^l)$ be the activation pattern aggregating those activation sets. Consequently, the number of linear regions defined by the DNN is the number of nonempty sets in x among all possible activation patterns.

3 Counting and MILP Formulations

We can represent each linear region defined by a rectifier network with n hidden units on domain X by a distinct vector in $\{0,1\}^n$, where each element denotes if a unit is active or not. Such vector can be embedded into an MILP formulation mapping network inputs to outputs (Serra, Tjandraatmadja, and Ramalingam 2018). For a neuron *i* in layer *l*, we use such binary variable z_i , vector \mathbf{h}^{l-1} of inputs coming from layer l-1, variable g_i^l for the value of the affine transformation $\mathbf{W}_i^l \mathbf{h}^{l-1} + \mathbf{b}_i^l$, variable $h_i^l = \max\{0, g_i^l\}$ denoting the output of the unit, and a variable $\bar{h}_i^l = max\{0, -g_i^l\}$:

$$\boldsymbol{W}_{i}^{l}\boldsymbol{h}^{l-1} + b_{i}^{l} = g_{i}^{l} \tag{1}$$

$$g_i^l = h_i^l - \bar{h}_i^l \tag{2}$$

$$h_i^l \le H_i^l z_i^l, \qquad \bar{h}_i^l \le \bar{H}_i^l (1 - z_i^l) \tag{3}$$

$$h_i^l \ge 0, \qquad \bar{h}_i^l \ge 0, \qquad z_i^l \in \{0, 1\}$$
 (4)

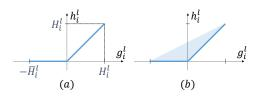


Figure 1: (a) ReLU mapping $h_i^l = \max\{0, g_i^l\}$; and (b) Convex outer approximation on (g_i^l, h_i^l) .

For correctness, constants H_i^l and \bar{H}_i^l should be positive and as large as h_i^l and \bar{h}_i^l can be. In such case, the value of g_i^l determines if the unit or its fictitious complement is active. However, constraints (1)–(4) allow $z_i^l = 1$ when $g_i^l = 0$. To count the number of linear regions, we consider the set of binary variables in the solutions where all active units have positive outputs, i.e., $h_i^l > 0$ if $z_i^l = 1$ (Serra, Tjandraatmadja, and Ramalingam 2018), thereby counting the positive solutions with respect to f on the binary variables of

$$\max f \tag{5}$$

s.t. (1) - (4),
$$f \le h_i^l + (1 - z_i^l)H_i^l$$
 $l \in \mathbb{L}; i \in \mathbb{N}_l$ (6)
 $x \in \mathbb{X}$ (7)

The solutions on z can be enumerated using the one-tree algorithm (Danna et al. 2007), in which the branch-and-bound tree used to obtain the optimal solution of the formulation above is further expanded to collect near-optimal solutions up to a given limit. In general, finding a feasible solution to a MILP is NP-complete (Cook 1971) and thus optimization is NP-hard. However, a feasible solution in our case can be obtained from any valid input (Fischetti and Jo 2018). While that does not directly imply that optimization over neural networks is easy, it hints at good properties to explore.

MILP formulations have been used for network verification (Lomuscio and Maganti 2017; Dutta et al. 2018) and evaluation of adversarial perturbations (Cheng, Nührenberg, and Ruess 2017; Fischetti and Jo 2018; Tjeng, Xiao, and Tedrake 2019; Xiao et al. 2018; Anderson et al. 2019). Other applications relax the binary variables as continuous variables in [0,1] or use the Linear Programming (LP) formulation of a particular linear region (Bastani et al. 2016; Ehlers 2017; Wong and Kolter 2018), which is defined using $W_i^l h^{l-1} + b_i^{\widetilde{l}} \geq 0$ for active units and the complement for inactive units. Although equivalent, these MILP formulations may differ in strength (Fischetti and Jo 2018; Tjeng, Xiao, and Tedrake 2019; Huchette 2018; Anderson et al. 2019). When the binary variables are relaxed, their linear relaxation may be different. We say that an MILP formulation A is stronger than a formulation B if, when projected on common sets of variables, the linear relaxation of A is a subset of the linear relaxation of B. Formulation strength is often used as a proxy for solver performance.

Differences in strength may be due to smaller values for constants such as H_i^l and \bar{H}_i^l , additional valid inequalities to remove fractional values of z, or an extended formulation with more variables. Let us consider the strength of the formulation for each ReLU activation $h_i^l = \max\{0, g_i^l\}$. Ideally, we want the projection on g_i^l and h_i^l to be the convex outer approximation of all possible combined values of those variables (Wong and Kolter 2018), as illustrated in Figure 1.

Lemma 1. If $H_i^l = \arg \max_{g^{l-1}} \{g_i^l\} \ge 0$ and $\bar{H}_i^l = \arg \max_{g^{l-1}} \{-g_i^l\} \ge 0$, then the linear relaxation of (2)–(4) defines the convex outer approximation on (g_i^l, h_i^l) .

Lemma 1 shows that the smallest possible values of H_i^l and \bar{H}_i^l are necessary to obtain a stronger formulation. The proof can be found in Appendix A. A similar claim without proof is found in (Huchette 2018).

When X is defined by a box, and thus the domain of each input variable x_i is an independent continuous interval, then the smallest possible values for H_i^1 and \bar{H}_i^1 can be computed with interval arithmetic by taking element-wise maxima (Cheng, Nührenberg, and Ruess 2017; Serra, Tjandraatmadja, and Ramalingam 2018). When extended to subsequent layers, this approach may overestimate H_i^l and \bar{H}_i^l as the maximum value of the outputs are not necessarily independent. More generally, if X is polyhedral, we can obtain the smallest values for these constants by solving a sequence of MILPs (Fischetti and Jo 2018; Tjeng, Xiao, and Tedrake 2019). We can use $H_i^{l'} = \max \{g_i^{l'} : (1) - (4) \ \forall l \in$ $\{1, \ldots, l'-1\}, i \in \mathbb{N}_l, x \in \mathbb{X}\}$. If $H_i^{l'} \leq 0$, the unit is always inactive, denoted as *stably inactive*, and we can remove such units from the formulation. Similarly, we can use $\bar{H}_i^{l'} = -\min \{g_i^{l'}: (1) - (4) \ \forall l \in \{1, \dots, l'-1\}, i \in \mathbb{N}_l, x \in \mathbb{X}\}.$ If $\bar{H}_i^{l'} < 0$, the unit is always active, denoted as stably active, and we can simply replace constraints (1)-(4) with $h_i^l = g_i^l$. In certain large networks, many units are stable (Tjeng, Xiao, and Tedrake 2019). The remaining units, where activity depends on the input, are denoted *unstable*.

We propose some valid inequalities involving consecutive layers of the network. For unit *i* to be active when $b_i^l \leq 0$, there must be a positive contribution, and thus some unit *j* in layer l - 1 such that $W_{ij}^l > 0$ is also active. Hence, for each layer $l \in \{2, ..., L\}$ and unit $i \in \mathbb{N}_l$ such that $b_i^l \leq 0$,

$$z_i^l \le \sum_{j \in \{1, \dots, n_{l-1}\}: \mathbf{W}_{ij}^l > 0} z_j^{l-1}.$$
(8)

Similarly, unit *i* is only inactive when $b_i^l > 0$ if some unit *j* in layer l-1 such that $W_{ij}^l < 0$ is active. Likewise, for each layer $l \in \{2, ..., L\}$ and unit $i \in \mathbb{N}_l$ such that $b_i^l > 0$,

$$(1 - z_i^l) \le \sum_{j \in \{1, \dots, n_{l-1}\}: \mathbf{W}_{ij}^l < 0} z_j^{l-1}.$$
 (9)

Let us denote unstable units in which $b_i^l \leq 0$, and thus (8) applies, as *inactive leaning*; and those in which $b_i^l > 0$, and thus (9) applies, as *active leaning*. Within linear regions where none among the units of the previous layer in the corresponding inequalities is active, these units can be regarded as stably inactive and stably active, respectively. We will use the same ideas to obtain better bounds in Section 5.

4 Approximate Lower Bound

We can use approximate model counting to estimate the size of the set of binary vectors corresponding to the activation patterns of a neural network. Essentially, we restrict the set of solutions by iteratively adding constraints with good sampling properties, such as XOR, until the problem becomes infeasible. Based on how many constraints it takes to make the formulation infeasible across many runs, we obtain bounds on the number of solutions with a certain probability. We describe in Section 1 how this type of approach has been extensively studied in the SAT literature.

The same ideas have not yet been extended to MILP formulations, where we exploit the specificity of MILP solvers to devise a more efficient algorithm. The assumption in SATbased approaches is that each restricted formula entails a new call to the solver. Hence, obtaining a data point for each number of restrictions takes a linear number of calls. That has been improved to a logarithmic number of calls by orderly applying the same sequence of constraints up to each number of r of XOR constraints, with which one can apply binary search to find the smallest r that makes the formula unsatisfiable (Chakraborty, Meel, and Vardi 2016). In MILP solvers, we can test for all values of r with a single call to the solver by generating parity constraints as lazy cuts, which can be implemented through callbacks. When a new solution is found, a callback is invoked to generate parity constraints. Each constraint may or may not remove the solution just found, since we preserve the independence between the solutions found and the constraints generated, and thus we may need to generate multiple parity constraints before yielding the control back to the solver. Algorithm 1 does that based on MBound (Gomes, Sabharwal, and Selman 2006a).

Algorithm 1 MIPBound computes the probability of some lower bounds on the solutions of a formulation F with nbinary variables by adding parity constraints of size k

1: $i \leftarrow 0$ 2: for $j \leftarrow 0 \rightarrow n$ do $f[j] \leftarrow 0$ 3: 4: end for 5: while Termination criterion not satisfied do $F' \leftarrow F$ 6: 7: $i \leftarrow i + 1$ $r \leftarrow 0$ 8: while F' has some solution s do 9: 10: repeat Generate parity constraint C with k of the variables 11: $F' \leftarrow F' \cap C$ 12: 13: $r \leftarrow r + 1$ until C removes s14: 15: end while 16: for $j \leftarrow 0 \rightarrow r - 1$ do $f[j] \leftarrow f[j] + 1$ 17: 18: end for 19: end while 20: for $j \leftarrow 0 \rightarrow n - 1$ do $\delta \leftarrow f[j+1]/i - 1/2$ 21: 22: if $\delta > 0$ then b > 0 then $P_j \leftarrow 1 - \left(\frac{e^{2.\delta}}{(1+2.\delta)^{1+2.\delta}}\right)^{i/2}$ 23: 24: else 25: break 26: end if 27: end for 28: return Probabilities P

We denote Algorithm 1 as MIPBound. For each repetition of the outer while loop, parity constraints are added to a copy F' of the formulation until it becomes infeasible. Appendix B discusses how to represent parity constraints in MILP using unit hypercube cuts from (Balas and Jeroslow 1972). The inner while loop corresponds to the solver call and the block between repeat and until is implemented as a lazy cut callback, which is invoked when an incumbent solution s is found. After each solver call, the number of constraints r to make F' infeasible is used to increase f[j] for all j < r, which counts the number of times that F' remained feasible after adding j constraints. If F often remained feasible with j constraints, we compute the probability P_{j-1} that $|S| > 2^{j-1}$, which is explained in Appendix C.

5 Analytical Upper Bound

In order to bound the number of linear regions, we use activation hyperplanes and the theory of hyperplane arrangements. For each unit, the activation hyperplane $W_i^l h^{l-1} + b_i^l = 0$ splits the input space h^{l-1} into the regions where the unit is active $(W_i^l h^{l-1} + b_i^l > 0)$ or inactive $(W_i^l h^{l-1} + b_i^l \le 0)$. The number of full-dimensional regions defined by the arrangement of n_l hyperplanes in an n_{l-1} -dimensional space is at most $\sum_{j=0}^{n_{l-1}} {n_l \choose j}$ (Zaslavsky 1975). See Appendix D for related bounds (Raghu et al. 2017; Montúfar 2017; Serra, Tjandraatmadja, and Ramalingam 2018).

We can improve on these previous bounds by leveraging that some units of the trained network are stable for some or all possible inputs. First, note that only units in layer l that can be active in a given linear region produced by layers 1 to l - 1 affect the dimension of the space in which the linear region can be further partitioned by layers l + 1 to L. Second, only the subset of these units that can also be inactive within that region, i.e., the unstable ones, counts toward the number of hyperplanes partitioning the linear region at layer l. Every linear region is contained in the same side of the hyperplane defined by each stable unit. Hence, let $A_l(k)$ be the maximum number of units that can be active in layer l if kunits are active in layer l - 1; and $\mathcal{I}_l(k)$ be the corresponding maximum number of units that are unstable.

Theorem 2. Consider a deep rectifier network with L layers with input dimension n_0 and at most $A_l(k)$ active units and $I_l(k)$ unstable units in layer l for every linear region defined by layers 1 to l - 1 when k units are active in layer l - 1. Then the maximum number of linear regions is at most

$$\sum_{(j_1,\ldots,j_L)\in J}\prod_{l=1}^L \begin{pmatrix} \mathcal{I}_l(k_{l-1})\\ j_l \end{pmatrix}$$

where $J = \{(j_1, \ldots, j_L) \in \mathbb{Z}^L : 0 \leq j_l \leq \zeta_l, \zeta_l = \min\{n_0, k_1, \ldots, k_{l-1}, \mathcal{I}_l(k_{l-1})\}\}$ with $k_0 = n_0$ and $k_l = \mathcal{A}_l(k_{l-1}) - j_{l-1}$ for $l \in \mathbb{L}$.

Proof. We define a recursive recurrence to bound the number of subregions within a region. Let R(l, k, d) bound the maximum number of regions attainable from partitioning a region with dimension at most d among those defined by layers 1 to l-1 in which at most k units are active in layer l-1. For the base case l = L, we have $R(L, k, d) = \sum_{j=0}^{\min\{\mathcal{I}_L(k),d\}} {\mathcal{I}_L(k) \choose j}$ since $\mathcal{I}_l(k) \leq \mathcal{A}_l(k)$. The recurrence groups regions with same number of active units in layer l as $R(l, k, d) = \sum_{j=0}^{\mathcal{A}_l(k)} N_{L(k),d,j}^l R(l+1,j,\min\{j,d\})$ for l = 1 to L-1, where $N_{p,d,j}^l$ is the maximum number of regions with j active units in layer l from partitioning a space of dimension d using p hyperplanes.

Note that there are at most $\binom{\mathcal{I}_l(k)}{j}$ regions defined by layer l when j unstable units are active and there are kactive units in layer l-1, which can be regarded as the subsets of $\mathcal{I}_l(k)$ units of size j. Since layer l defines at most $\sum_{j=0}^{\min\{\mathcal{I}_l(k),d\}} \binom{\mathcal{I}_l(k)}{j}$ regions with an input dimension d and k active units in the layer above, by assuming the largest number of active hyperplanes among the unstable units and also using $\binom{\mathcal{I}_l(k)}{\mathcal{I}_l(k)-j} = \binom{\mathcal{I}_l(k)}{j}$, then we define R(l,k,d) for $1 \leq l \leq L-1$ as the following expression: $\min{\mathcal{I}_l(k),d} \binom{\mathcal{I}_l(k)}{\mathcal{R}(l+1,\mathcal{A}_l(k)-j,\min{\mathcal{A}_l(k)-j,d})}$.

$$\sum_{j=0} \binom{\mathcal{L}_l(k)}{j} R(l+1, \mathcal{A}_l(k) - j, \min\{\mathcal{A}_l(k) - j, d\}).$$

Without loss of generality, we assume that the input is generated by n_0 active units feeding the network, hence implying that the bound can be evaluated as $R(1, n_0, n_0)$: $\sum_{j_1=0}^{\min\{\mathcal{I}_l(k_0), d_1\}} \left(\frac{\mathcal{I}_l(k_0)}{j_1} \right) \cdots \sum_{j_L=0}^{\min\{\mathcal{I}_L(k_{L-1}), d_L\}} \left(\frac{\mathcal{I}_L(k_{L-1})}{j_L} \right),$ where $k_0 = n_0$ and $k_l = \mathcal{A}_l(k_{l-1}) - j_{l-1}$ for $l \in \mathbb{L}$, whereas

where $k_0 = n_0$ and $k_l = \mathcal{A}_l(k_{l-1}) - j_{l-1}$ for $l \in \mathbb{L}$, whereas $d_l = \min\{n_0, k_1, \dots, k_{l-1}\}$. We obtain the final expression by nesting the values of j_1, \dots, j_L .

Theorem 2 improves the result in (Serra, Tjandraatmadja, and Ramalingam 2018) when not all hyperplanes partition every region from previous layers ($\mathcal{I}_l(k_{l-1}) < n_l$) or not all units can be active (smaller intervals for j_l due to $\mathcal{A}_l(k_{l-1})$).

Now we discuss how the parameters that we introduced in this section can be computed exactly, or else approximated. We first bound the value of $\mathcal{I}_l(k)$. Let U_l^- and U_l^+ denote the sets of inactive leaning and active leaning units in layer l, and $U_l = U_l^+ \cup U_l^-$. For a given unit $i \in U_l^-$, we can define a set $J^-(l, i)$ of units from layer l - 1 that, if active, can potentially make i active. In fact, we can use the set in the summation of inequality (8), and therefore let $J^-(l, i) := \{j : 1 \le j \le n_{l-1}, \mathbf{W}_{ij}^l > 0\}$. For a given unit $i \in U_l^+$, we can similarly use the set in inequality (9), and let $J^+(l, i) := \{j : 1 \le j \le n_{l-1}, \mathbf{W}_{ij}^l < 0\}$. Conversely, let $I(l, j) := \{i : i \in U_{l+1}^+, j \in J^+(l+1, i)\} \cup \{i : i \in U_{l+1}^-, j \in J^-(l+1, i)\}$ be the units in layer l + 1 that may be locally unstable if unit j in layer l is active.

Proposition 3.
$$\mathcal{I}_l(k) \leq \max_S \left\{ \left| \bigcup_{j \in S} I(l-1, j) \right| : S \in \mathbb{S}^k \right\},$$

where $\mathbb{S}^k = \{S : S \subseteq \{1, \dots, n_{l-1}\}, |S| \leq k\}.$

Next we bound the value of $\mathcal{A}_l(k)$ by considering a larger subset of the units in layer l that only excludes locally inactive units. Let n_l^+ denote the number of stably active units in layer l, which is such that $n_l^+ \leq n_l - |U_l|$, and let $I^-(l, j) :=$ $\{i : i \in U_{l+1}^-, j \in J^-(l+1, i)\}$ be the inactive leaning units in layer l+1 that can be activated if unit j in layer l is active.

Proposition 4. For
$$\mathbb{S}^k$$
 defined as before, $\mathcal{A}_l(k) \leq n_l^+ + |U_l^+| + \max_S \left\{ \left| \bigcup_{j \in S} I^-(l-1,j) \right| : S \in \mathbb{S}^k \right\}.$

In practice, however, we may only need to inspect a small number of such subsets. In the average-case analysis presented in Appendix E, only $O(n_{l-1})$ subsets are needed. We also observed in the experiments that the minimum value of k to maximize $\mathcal{I}_l(k)$ and $\mathcal{A}_l(k)$ is rather small. If not, we can approximate $\mathcal{I}_l(k)$ and $\mathcal{A}_l(k)$ with strong optimality guarantees $(1 - \frac{1}{e})$ using simple greedy algorithms for submodular function maximization (Nemhauser, Wolsey, and Fisher 1978). We discuss that possibility in Appendix F.

6 Experiments

We tested on rectifier networks trained on the MNIST benchmark dataset (LeCun et al. 1998), consisting of 22 units distributed in two hidden layers and 10 output units, with 10 distinct networks for each distribution of units between the hidden layers. See Appendix G for more details about the networks and the implementation. For each size of parity constraints k, which we denote as XOR-k, we measure the time to find the smallest coefficients H_i^l and \bar{H}_i^l for each unit along with the subsequent time of MIPBound (Algorithm 1). We let MIPBound run for enough steps to obtain a probability of 99.5% in case all tested constraints of a given size preserve the formulation feasible, and we report the largest lower bound with probability at least 95%. We also use the approach in (Serra, Tjandraatmadja, and Ramalingam 2018) to count the exact number of regions for benchmarking. Since counting can be faster than sampling for smaller sets, we define a DNN with $\eta < 12$ as small and large otherwise. We use Configuration Upper Bound (Configuration UB) for the bound in (Serra, Tjandraatmadja, and Ramalingam 2018). The upper bound from Theorem 2, which we denote as Empirical Upper Bound (Empirical UB), is computed at a small fraction of the time to obtain coefficients \bar{H}_i^l and \bar{H}_i^l for the lower bound. We denote as APP-k the average between the XOR-k Lower Bound (LB) and Empirical UB.

Table 1 shows the gap closed by Empirical UB. Figure 2 (top) compares the bounds with the number of linear regions. Figure 2 (bottom) compares the time for exact counting and approximation. Figure 3 compares APP-k with the accuracy of networks not having particularly narrow layers, in which case the number of regions relates to network accuracy (Serra, Tjandraatmadja, and Ramalingam 2018).

7 Conclusion

This paper introduced methods to obtain tighter bounds on the number of linear regions. These methods are consid-

Table 1: Gap (%) closed by Empirical UB between Configuration UB and the number of regions for widths $n_1; n_2; n_3$.

Widths	Gap	Widths	Gap	W	idths	Gap
1;21;10	73.1	8;14;10	0	15	5;7;10	0.5
2;20;10	17.8	9;13;10	0	16	5;6;10	1
3;19;10	10.4	10;12;10	1	17	7;5;10	1.8
4;18;10	3.1	11;11;10	0	18	3;4;10	3.4
5;17;10	3.9	12;10;10	0	19	9;3;10	9.5
6;16;10	2	13;9;10	0.1	20);2;10	44.5
7;15;10	1.1	14;8;10	0.2	21	;1;10	98.3

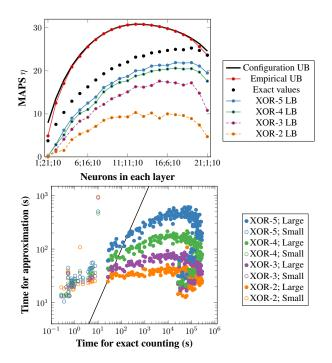


Figure 2: Top: Averages of the Empirical UB and XOR-k LBs with probability 95% compared with the Configuration UB and the exact number of regions for 10 networks of each type. Bottom: Comparison of approximation vs. exact counting times by XOR size and number of regions.

erably faster than direct enumeration, entail a probabilistic lower bound algorithm to count MILP solutions, and help understanding how ReLUs partition the input space.

Prior work on bounding the number of linear regions has first focused on the benefit of depth (Pascanu, Montúfar, and Bengio 2014; Montúfar et al. 2014), and then on the bottleneck effect that is caused by a hidden layer that is too narrow (Montúfar 2017) and more generally by small activation sets (Serra, Tjandraatmadja, and Ramalingam 2018). In our work, we looked further into how many units can possibly be active or not by taking into account the weights and the bias of each ReLU, which allows us to identify stable units. Stable units do not contribute as significantly to the number of linear regions. Consequently, we found that the bottleneck effect in the upper bound is even stronger in narrow layers, as evidenced in both extremes of Table 1.

The probabilistic lower bound is based on universal hashing functions to sample activation patterns, and more generally allows us to estimate the number of solutions on binary variables of MILP formulations. By exploiting callbacks that are typical of MILP solvers, the number of solver calls in the proposed algorithm MIPBound does not depend on the number of sizes for which we evaluate the probabilistic bounds like in related work. The algorithm is orders of magnitude faster than exact counting on networks with a large number of linear regions. These bounds can be parameterized for a balance between precision and speed. Nevertheless, we noted that lower bounds from XOR constraints

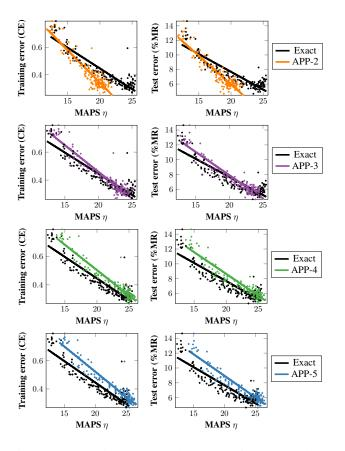


Figure 3: Regression on network accuracy for exact and approximated count in black and color, respectively. The approximated count averages lower and upper bounds. As the XOR size increases, these regressions become more parallel, and thus the approximate count regression is more accurate.

of size 2, which are faster to compute but not as accurate, can be used to compare relative expressiveness since the curves from XOR-2 to XOR-5 have a very similar shape.

When upper and lower bounds are combined, the weakest approximation still preserves a negative correlation with accuracy, hence indicating that it may suffice to compare networks for relative expressiveness. It is important to note that we do not need the exact count to compare two networks in terms of expressiveness or performance. Nevertheless, the stronger approximations produce more precise correlations, which is evidenced by the more parallel regressions and thus more stable gaps across network sizes.

A Convex Outer Approximation of a ReLU

Lemma 1. If $H_i^l = \arg \max_{h^{l-1}} \{W_i^l h^{l-1} + b_i^l\} \ge 0$ and $\bar{H}_i^l = \arg \max_{h^{l-1}} \{-W_i^l h^{l-1} - b_i^l\} \ge 0$, then the linear relaxation of (1)–(4) defines the convex outer approximation on (g_i^l, h_i^l) .

Proof. We begin with the linear relaxation of the formula-

tion defined by constraints (2)-(4):

(

$$g_i^l = h_i^l - \bar{h}_i^l \qquad \Leftrightarrow \qquad \bar{h}_i^l = h_i^l - g_i^l \qquad (10)$$

$$h_i^l \le H_i^l z_i^l \qquad \Leftrightarrow \qquad z_i^l \ge \frac{h_i^l}{H_i^l}$$
(11)

$$\bar{h}_i^l \le \bar{H}_i^l (1 - z_i^l) \qquad \Leftrightarrow \qquad z_i^l \le 1 - \frac{\bar{h}_i^l}{\bar{H}_i^l} \qquad (12)$$

$$h_i^l \ge 0 \tag{13}$$

$$\bar{h}_i^l \ge 0 \tag{14}$$

$$0 \le z_i^l \le 1 \tag{15}$$

We first project z_i^l out by isolating that variable on one side of each inequality, and then combining every lower bound with every upper bound. Hence, we replace (11), (12), and (15) with:

$$\frac{h_i^l}{H_i^l} \le 1 - \frac{\bar{h}_i^l}{\bar{H}_i^l} \qquad \Leftrightarrow \qquad \bar{h}_i^l \le \bar{H}_i^l \left(1 - \frac{h_i^l}{H_i^l}\right) \quad (16)$$

$$\frac{h_i^l}{H_i^l} \le 1 \qquad \Leftrightarrow \qquad h_i^l \le H_i^l \tag{17}$$

$$0 \le 1 - \frac{\bar{h}_i^l}{\bar{H}_i^l} \qquad \Leftrightarrow \qquad \bar{h}_i^l \le \bar{H}_i^l$$
 (18)

$$0 \le 1 \tag{19}$$

Next, we project \bar{h}_i^l through the same steps, also combining the equality with the lower and upper bounds on the variable. Hence, we replace (10), (14), (16), and (18) with:

$$h_i^l - g_i^l \ge 0 \tag{20}$$

$$h_i^l - g_i^l \le \bar{H}_i^l \left(1 - \frac{h_i^l}{H_i^l}\right) \tag{21}$$

$$h_i^l - g_i^l \le \bar{H}_i^l \tag{22}$$

$$\bar{H}_{i}^{l}\left(1-\frac{h_{i}^{i}}{H_{i}^{l}}\right) \ge 0 \tag{23}$$

$$\bar{H}_i^l \ge 0 \tag{24}$$

We drop (19) as a tautology and (24) as implicit on our assumptions. Similarly, for $\bar{H}_i^l > 0$, inequality (23) is equivalent to (17). Therefore, we are left with (13), (17), (20), (21), and (22). We show in Figure 4 that the first four inequalities define the convex outer approximation on (g_i^l, h_i^l) , whereas (22) is active at $(-\bar{H}_i^l, 0)$ and $(H_i^l, H_i^l + \bar{H}_i^l)$ and thus dominated by (21) in that region.

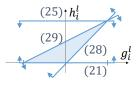


Figure 4: The projected inequalities (13), (17), (20), and (21) define the convex outer approximation on (g_i^l, h_i^l) .

B Parity Constraints on 0–1 Variables

Similarly to the case of SAT formulas, we need to find a suitable way of translating a XOR constraint to a MILP formulation. This is also discussed in (Ermon et al. 2013a) for a related application of probabilistic inference. Let w be the set of binary variables and $U \subseteq V$ the set of indices of w variables of a XOR constraint. To remove all assignments with an even sum in U, we use a family of canonical cuts on the unit hypercube (Balas and Jeroslow 1972):

$$\sum_{i \in U'} w_i - \sum_{i \in U \setminus U'} w_i \le |U'| - 1 \ \forall U' \subseteq U : |U'| \text{ even, } (25)$$

which is effectively separating each such assignment with one constraint. Although exponential in k, each of those constraints – and only those – are necessary to define a convex hull of the feasible assignments in the absence of other constraints (Jeroslow 1975). However, we note that we can do better when k = 2 by using

$$w_i + w_j = 1$$
 if U = { i, j }. (26)

C Deriving the Lower Bound Probabilities of Algorithm 1

The probabilities given to the lower bounds by Algorithm 1 are due to the main result for MBound in (Gomes, Sabharwal, and Selman 2006a), which is based on the following parameters: XOR size k; number of restrictions r; loop repetitions i; number of repetitions that remain feasible after j restrictions f[j]; deviation $\delta \in (0, 1/2]$; and precision slack $\alpha \geq 1$. We choose the values for the latter two.

A strict lower bound of $2^{r-\alpha}$ can be defined if

$$f[j] \ge i.(1/2 + \delta),$$
 (27)

and for $\delta \in (0, 1/2)$ it holds with probability $1 - \left(\frac{e^{\beta}}{(1+\beta)^{1+\beta}}\right)^{i/2^{\alpha}}$ for $\beta = 2^{\alpha} \cdot (1/2+\delta) - 1$. We choose $\alpha = 1$, hence making $\beta = 2.\delta$, and then set δ to the largest value satisfying condition (27).

D Previous Bounds on the Maximum Number of Linear Regions

We can obtain a bound for deep networks by recursively combining the bounds obtained on each layer. By assuming that every linear region defined by the first l - 1 layers is then subdivided into the maximum possible number of linear regions defined by the activation hyperplanes of layer l, we obtain the implicit bound of $\prod_{l=1}^{L} \sum_{j=0}^{n_{l-1}} {n_l \choose j}$ in (Raghu et al. 2017). By observing that the dimension of the input of layer l on each linear region is also constrained by the smallest input dimension among layers 1 to l - 1, we obtain the bound in (Montúfar 2017) of $\prod_{l=1}^{L} \sum_{j=0}^{d_l} {n_l \choose j}$, where $d_l = \min\{n_0, n_1, \ldots, n_l\}$. If we refine the effect on the input dimension by also considering that the number of units that are active on each layer varies across the linear regions, we obtain the tighter bound in (Serra, Tjandraatmadja, and Ramalingam 2018) of $\sum_{(j_1,\ldots,j_L)\in J} \prod_{l=1}^{L} {n_l \choose j_l}$, where $J = \{(j_1,\ldots,j_L)\in \mathbb{Z}^L: 0 \leq j_l \leq \min\{n_0,n_1 - j_{l-1},n_l\} \forall l \in \mathbb{L}\}$.

E Average-Case Complexity of Computing $A_l(k)$ and $I_l(k)$ for Any k

If we assume that each row of W^l and vector b^l have about the same number of positive and negative elements, then we can expect that each set I(l-1, j) contains half of the units in U_l . If these positive and negative elements are distributed randomly for each unit, then a logarithmic number of the units in layer l - 1 being active may suffice to cover U_l . In such case, we would explore $O(n_{l-1})$ subsets on average.

F Approximation Algorithms for Computing $A_l(k)$ and $I_l(k)$

In Section 5, the assume these bounds for $\mathcal{I}_l(k)$ and $\mathcal{A}_l(k)$:

$$\mathcal{I}_{l}(k) \leq \max_{S} \left\{ \left| \bigcup_{j \in S} I(l-1,j) \right| : S \subseteq \{1,\dots,n_{l-1}\}, |S| \leq k \right\}$$
$$\mathcal{A}_{l}(k) \leq n_{l}^{+} + |U_{l}^{+}| +$$

$$\max_{S} \left\{ \left| \bigcup_{j \in S} I^{-}(l-1,j) \right| : S \subseteq \{1, \dots, n_{l-1}\}, |S| \le k \right\}$$

The maximization terms on the right hand side of the inequalities for $\mathcal{I}_l(k)$ and $\mathcal{A}_l(k)$ can be seen as finding a set of k subsets of the form I(l-1,j) or $I^-(l-1,j)$, respectively, and whose union achieves the largest cardinality. This can be shown to be directly related to the maximum k-coverage problem with $(1 - \frac{1}{e})$ -approximation using an efficient greedy algorithm (Feige 1998). Note that the maximum k-coverage problem is actually a special case of the maximization of submodular functions, which are discrete analogue of convex functions (Nemhauser, Wolsey, and Fisher 1978). For large networks, the use of greedy algorithms can be beneficial to get good approximations for $\mathcal{I}_l(k)$ and $\mathcal{A}_l(k)$ efficiently.

G Additional Information on Networks and Experiments

To compare with exact counting, the networks used in the experiments are those originally described in (Serra, Tjandraatmadja, and Ramalingam 2018). They consist of rectifier networks trained on the MNIST benchmakrk dataset (LeCun et al. 1998), each with two hidden layer summing to 22 units and an output layer having another 10 units. For each possible configurations of units in the hidden layers, there are 10 distinct networks that were trained for 20 epochs. The linear regions considered are in the $[0, 1]^{n_0}$ box of the input x. In the cases where no layer has 3 or less units, the number of linear regions was shown to relate to the network accuracy.

In our experiments, the code is written in C++ (gcc 4.8.4) using CPLEX Studio 12.8 as a solver and ran in Ubuntu 14.04.4 on a machine with 40 Intel(R) Xeon(R) CPU E5-2640 v4 @ 2.40GHz processors and 132 GB of RAM.

Acknowledgements We would like to thank Christian Tjandraatmadja, Michele Lombardi, and Tiago F. Tavares for their helpful suggestions and comments on this work.

References

- [Achlioptas and Jiang 2015] Achlioptas, D., and Jiang, P. 2015. Stochastic integration via error-correcting codes. In *UAI*.
- [Achlioptas, Hammoudeh, and Theodoropoulos 2018]
- Achlioptas, D.; Hammoudeh, Z.; and Theodoropoulos, P. 2018. Fast and flexible probabilistic model counting. In *SAT*.
- [Anderson et al. 2019] Anderson, R.; Huchette, J.; Tjandraatmadja, C.; and Vielma, J. P. 2019. Strong mixed-integer programming formulations for trained neural networks. In *IPCO*.
- [Arora et al. 2018] Arora, R.; Basu, A.; Mianjy, P.; and Mukherjee, A. 2018. Understanding deep neural networks with rectified linear units. In *ICLR*.
- [Balas and Jeroslow 1972] Balas, E., and Jeroslow, R. G. 1972. Canonical cuts on the unit hypercube. *SIAM J. Appl. Math.* 23:61–69.
- [Bartlett, Maiorov, and Meir 1998] Bartlett, P.; Maiorov, V.; and Meir, R. 1998. Almost linear VC-dimension bounds for piecewise polynomial networks. *Neural computation*.
- [Bastani et al. 2016] Bastani, O.; Ioannou, Y.; Lampropoulos, L.; Vytiniotis, D.; Nori, A.; and Criminisi, A. 2016. Measuring neural net robustness with constraints. In *NeurIPS*.
- [Beise, Cruz, and Schröder 2018] Beise, H.-P.; Cruz, S. D. D.; and Schröder, U. 2018. On decision regions of narrow deep neural networks. *CoRR* abs/1807.01194.
- [Bengio 2009] Bengio, Y. 2009. Learning deep architectures for AI. *Foundations and Trends* (*R)in Machine Learning* 2(1):1–127.
- [Carter and Wegman 1979] Carter, J. L., and Wegman, M. N. 1979. Universal classes of hash functions. *J. Comput. Syst. Sci.* 18:143–154.
- [Chakraborty, Meel, and Vardi 2013] Chakraborty, S.; Meel, K. S.; and Vardi, M. Y. 2013. A scalable approximate model counter. In *CP*.
- [Chakraborty, Meel, and Vardi 2014] Chakraborty, S.; Meel, K. S.; and Vardi, M. Y. 2014. Balancing scalability and uniformity in SAT witness generator. In *DAC*.
- [Chakraborty, Meel, and Vardi 2016] Chakraborty, S.; Meel, K. S.; and Vardi, M. Y. 2016. Algorithmic improvements in approximate counting for probabilistic inference: From linear to logarithmic SAT calls. In *IJCAI*.
- [Charisopoulos and Maragos 2018] Charisopoulos, V., and Maragos, P. 2018. A tropical approach to neural networks with piecewise linear activations. *CoRR* abs/1805.08749.
- [Cheng, Nührenberg, and Ruess 2017] Cheng, C.-H.; Nührenberg, G.; and Ruess, H. 2017. Maximum resilience of artificial neural networks. In *ATVA*.
- [Cook 1971] Cook, S. A. 1971. The complexity of theoremproving procedures. In *STOC*.
- [Croce, Andriushchenko, and Hein 2019] Croce, F.; Andriushchenko, M.; and Hein, M. 2019. Provable robustness

of ReLU networks via maximization of linear regions. In UAI.

- [Cybenko 1989] Cybenko, G. 1989. Approximation by superpositions of a sigmoidal function. *Math. Control Signals Syst.* 2(4):303–314.
- [Danna et al. 2007] Danna, E.; Fenelon, M.; Gu, Z.; and Wunderling, R. 2007. Generating multiple solutions for mixed integer programming problems. In *IPCO*.
- [Dutta et al. 2018] Dutta, S.; Jha, S.; Sankaranarayanan, S.; and Tiwari, A. 2018. Output range analysis for deep feed-forward networks. In *NFM*.
- [Ehlers 2017] Ehlers, R. 2017. Formal verification of piecewise linear feed-forward neural networks. In *ATVA*.
- [Elsayed et al. 2018] Elsayed, G. F.; Krishnan, D.; Mobahi, H.; Regan, K.; and Bengio, S. 2018. Large margin deep networks for classification. In *NeurIPS*.
- [Ermon et al. 2013a] Ermon, S.; Gomes, C. P.; Sabharwal, A.; and Selman, B. 2013a. Optimization with parity constraints: From binary codes to discrete integration. In *UAI*.
- [Ermon et al. 2013b] Ermon, S.; Gomes, C. P.; Sabharwal, A.; and Selman, B. 2013b. Taming the curse of dimensionality:discrete integration by hashing and optimization. In *ICML*.
- [Ermon et al. 2014] Ermon, S.; Gomes, C. P.; Sabharwal, A.; and Selman, B. 2014. Low-density parity constraints for hashing-based discrete integration. In *ICML*.
- [Feige 1998] Feige, U. 1998. A threshold of ln n for approximating set cover. J. ACM.
- [Fischetti and Jo 2018] Fischetti, M., and Jo, J. 2018. Deep neural networks as 0-1 mixed integer linear programs: A feasibility study. In *CPAIOR*.
- [Glorot, Bordes, and Bengio 2011] Glorot, X.; Bordes, A.; and Bengio, Y. 2011. Deep sparse rectifier neural networks. In *AISTATS*.
- [Gomes et al. 2007a] Gomes, C. P.; Hoeve, W.-J. V.; Sabharwal, A.; and Selman, B. 2007a. Counting CSP solutions using generalized XOR constraints. In *AAAI*.
- [Gomes et al. 2007b] Gomes, C. P.; Hoffmann, J.; Sabharwal, A.; and Selman, B. 2007b. Short XORs for model counting: From theory to practice. In *SAT*.
- [Gomes, Sabharwal, and Selman 2006a] Gomes, C. P.; Sabharwal, A.; and Selman, B. 2006a. Model counting: A new strategy for obtaining good bounds. In *AAAI*.
- [Gomes, Sabharwal, and Selman 2006b] Gomes, C. P.; Sabharwal, A.; and Selman, B. 2006b. Near-uniform sampling of combinatorial spaces using XOR constraints. In *NeurIPS*.
- [Guang-He Lee 2019] Guang-He Lee, David Alvarez-Melis, T. S. J. 2019. Towards robust, locally linear deep networks. In *ICLR*.
- [Hahnloser et al. 2000] Hahnloser, R. H. R.; Sarpeshkar, R.; Mahowald, M. A.; Douglas, R. J.; and Seung, H. S. 2000. Digital selection and analogue amplification coexist in a cortex-inspired silicon circuit. *Nature* 405.

[Hanin and Rolnick 2019a] Hanin, B., and Rolnick, D. 2019a. Complexity of Linear Regions in Deep Networks. In *ICML*.

- [Hanin and Rolnick 2019b] Hanin, B., and Rolnick, D. 2019b. Deep ReLU Networks Have Surprisingly Few Activation Patterns. In *NeurIPS*.
- [He et al. 2016] He, K.; Zhang, X.; Ren, S.; and Sun, J. 2016. Deep residual learning for image recognition. In *CVPR*.
- [Huchette 2018] Huchette, J. 2018. Advanced mixed-integer programming formulations: Methodology, computation, and application. Ph.D. Dissertation, Massachusetts Institute of Technology.
- [Ivrii et al. 2016] Ivrii, A.; Malik, S.; Meel, K. S.; and Vardi, M. Y. 2016. On computing minimal independent support and its applications to sampling and counting. *Constraints* 21:41–58.
- [Jain, Kadioglu, and Sellmann 2010] Jain, S.; Kadioglu, S.; and Sellmann, M. 2010. Upper bounds on the number of solutions of binary integer programs. In *CPAIOR*.
- [Jeroslow 1975] Jeroslow, R. G. 1975. On defining sets of vertices of the hypercube by linear inequalities. *Discrete Math* 11:119–124.
- [Kumar, Serra, and Ramalingam 2019] Kumar, A.; Serra, T.; and Ramalingam, S. 2019. Equivalent and approximate transformations of deep neural networks. *CoRR* abs/1905.11428.
- [LeCun, Bengio, and Hinton 2015] LeCun, Y.; Bengio, Y.; and Hinton, G. 2015. Deep learning. *Nature* 521.
- [LeCun et al. 1998] LeCun, Y.; Bottou, L.; Bengio, Y.; and Haffner, P. 1998. Gradient-based learning applied to document recognition. *Proceedings of the IEEE*.
- [Lin and Jegelka 2018] Lin, H., and Jegelka, S. 2018. ResNet with one-neuron hidden layers is a universal approximator. In *NeurIPS*.
- [Lomuscio and Maganti 2017] Lomuscio, A., and Maganti, L. 2017. An approach to reachability analysis for feed-forward ReLU neural networks. *CoRR* abs/1706.07351.
- [Montúfar et al. 2014] Montúfar, G.; Pascanu, R.; Cho, K.; and Bengio, Y. 2014. On the number of linear regions of deep neural networks. In *NeurIPS*.
- [Montúfar 2017] Montúfar, G. 2017. Notes on the number of linear regions of deep neural networks. In *SampTA*.
- [Nair and Hinton 2010] Nair, V., and Hinton, G. E. 2010. Rectified linear units improve restricted Boltzmann machines. In *ICML*.
- [Nemhauser, Wolsey, and Fisher 1978] Nemhauser, G. L.; Wolsey, L. A.; and Fisher, M. L. 1978. An analysis of the approximations for maximizing submodular set functions. *Mathematical Programming* 14:265–294.
- [Nguyen, Mukkamala, and Hein 2018] Nguyen, Q.; Mukkamala, M. C.; and Hein, M. 2018. Neural networks should be wide enough to learn disconnected decision regions. *CoRR* abs/1803.00094.
- [Pascanu, Montúfar, and Bengio 2014] Pascanu, R.; Montúfar, G.; and Bengio, Y. 2014. On the number

of response regions of deep feed forward networks with piece-wise linear activations. In *ICLR*.

- [Raghu et al. 2017] Raghu, M.; Poole, B.; Kleinberg, J.; Ganguli, S.; and Sohl-Dickstein, J. 2017. On the expressive power of deep neural networks. In *ICML*.
- [Serra, Tjandraatmadja, and Ramalingam 2018] Serra, T.; Tjandraatmadja, C.; and Ramalingam, S. 2018. Bounding and counting linear regions of deep neural networks. In *ICML*.
- [Sipser 1983] Sipser, M. 1983. A complexity theoretic approach to randomness. In *STOC*.
- [Stockmeyer 1985] Stockmeyer, L. 1985. On approximation algorithms for #P. *SIAM Journal on Computing* 14(4):849–861.
- [Tjeng, Xiao, and Tedrake 2019] Tjeng, V.; Xiao, K.; and Tedrake, R. 2019. Evaluating robustness of neural networks with mixed integer programming. In *ICRL*.
- [Toda 1989] Toda, S. 1989. On the computational power of PP and (+)P. In *FOCS*.
- [Valiant and Vazirani 1986] Valiant, L., and Vazirani, V. 1986. NP is as easy as detecting unique solutions. *Theoretical Computer Science* 47:85–93.
- [Wong and Kolter 2018] Wong, E., and Kolter, J. Z. 2018. Provable defenses against adversarial examples via the convex outer adversarial polytope. In *ICML*.
- [Xiao et al. 2018] Xiao, K. Y.; Tjeng, V.; Shafiullah, N. M.; and Madry, A. 2018. Training for faster adversarial robustness verification via inducing ReLU stability. *CoRR* abs/1809.03008.
- [Zaslavsky 1975] Zaslavsky, T. 1975. Facing up to Arrangements: Face-Count Formulas for Partitions of Space by Hyperplanes. AMS.
- [Zhang, Naitzat, and Lim 2018] Zhang, L.; Naitzat, G.; and Lim, L.-H. 2018. Tropical geometry of deep neural networks. In *ICML*.
- [Zhao et al. 2016] Zhao, S.; Chaturapruek, S.; Sabharwal, A.; and Ermon, S. 2016. Closing the gap between short and long XORs for model counting. In *AAAI*.