## Scalable Edge Partitioning\*

Sebastian Schlag<sup>†</sup>

Christian Schulz<sup>‡</sup>

Daniel Seemaier<sup>§</sup>

Darren Strash<sup>¶</sup>

#### Abstract

Edge-centric distributed computations have appeared as a recent technique to improve the shortcomings of thinklike-a-vertex algorithms on large scale-free networks. In order to increase parallelism on this model, *edge parti*tioning—partitioning edges into roughly equally sized blocks—has emerged as an alternative to traditional (node-based) graph partitioning. In this work, we give a distributed memory parallel algorithm to compute highquality edge partitions in a scalable way. Our algorithm scales to networks with billions of edges, and runs efficiently on thousands of PEs. Our technique is based on a fast parallelization of split graph construction and a use of advanced node partitioning algorithms. Our extensive experiments show that our algorithm has high quality on large real-world networks and large hyperbolic random graphs—which have a power law degree distribution and are therefore specifically targeted by edge partitioning.

<sup>\*</sup>Partially supported by DFG grant SA 933/10-2. The research leading to these results has received funding from the European Research Council under the European Union's Seventh Framework Programme (FP/2007-2013) / ERC Grant Agreement no. 340506.

 $<sup>^\</sup>dagger {\rm Institute}$  for Theoretical Informatics, Karlsruhe Institute of Technology, Karlsruhe, Germany.

 $<sup>^{\</sup>ddagger}\mbox{Faculty}$  of Computer Science, University of Vienna, Vienna, Austria.

 $<sup>^{\</sup>S}$ Institute for Theoretical Informatics, Karlsruhe Institute of Technology, Karlsruhe, Germany.

<sup>&</sup>lt;sup>¶</sup>Department of Computer Science, Hamilton College, Clinton, NY, USA.

#### 1 Introduction

With the recent stagnation of Moore's law, the primary method for gaining computing power is to increase the number of available cores, processors, or networked machines (all of which are generally referred to as processing elements (PEs)) and exploit parallel computation. One increasingly useful method to take advantage of parallelism is found in graph partitioning [6, 8, 44], which attempts to partition the vertices of a graph into roughly equal disjoint sets (called *blocks*), while minimizing some objective function—for example minimizing the number of edges crossing between blocks. Graph partitioning is highly effective, for instance, for distributing data to PEs in order to minimize communication volume [18], and to minimize the overall running time of jobs with dependencies between computation steps [45].

This traditional (node-based) graph partitioning has also been essential for making efficient distributed graph algorithms in the Think Like a Vertex (TLAV) model of computation [35]. In this model, nodecentric operations are performed in parallel, by mapping nodes to PEs and executing node computations in parallel. Nearly all algorithms in this model require information to be communicated between neighbors — which results in network communication if stored on different PEs — and therefore high-quality graph partitioning directly translates into less communication and faster overall running time. As a result, graph partitioning techniques are included in popular TLAV platforms such as Pregel [34] and GraphLab [33].

However, node-centric computations have serious shortcomings on power law graphs — which have a skewed degree distribution. In such networks, the overall running time is negatively affected by very highdegree nodes, which can result in more communication steps. To combat these effects, Gonzalez et al. [17] introduced edge-centric computations, which duplicates node-centric computations across edges to reduce communication overhead. In this model, *edge partitioning* partitioning edges into roughly equally sized blocks must be used to reduce the overall running time. This variant of partitioning is also NP-hard [7].

Similar to (node-based) graph partitioning, the quality of the edge partitioning can have a dramatic effect on parallelization [32]. Noting that edge partitioning can be solved directly with hypergraph partitioners, such as hMETIS [26, 27] and PaToH [9], Li et al. [32] showed that these techniques give the highest quality partitionings; however, they are also slow. Therefore, a balance of solution quality and speed must be taken into consideration. This balance is struck well for the split-and-connect (SPAC) method introduced by Li et al. [32]. In the SPAC method, vertices are duplicated and weighted so that a (typically fast) standard node-based graph partitioner can be used to compute an edge partitioning; however, this method was only studied in the sequential setting. While this is a great initial step, the graphs that benefit the most from edge partitioning are massive—and therefore do not fit on a single machine [22].

However, distributed algorithms for the problem fare far worse [7, 17]. While adding much computational power with many processing elements (PEs), edge partitioners such as PowerGraph [17] and Ja-Be-Ja-VC [39], produce partitionings of significantly worse quality than those produced with hypergraph partitioners or SPAC. Thus, there is no clear winning algorithm that gives high quality while executing quickly in a distributed setting.

**1.1** Our Results. In this paper, we give the first high-quality distributed memory parallel edge partitioner. Our algorithm scales to networks with billions of edges, and runs efficiently on thousands of PEs. Our technique is based on a fast parallelization of split graph construction and a use of advanced node partitioning algorithms. Our experiments show that while hypergraph partitioners outperform SPAC-based graph partitioners in the sequential setting regarding both solution quality and running time, our new algorithms compute significantly *better* solutions than the distributed memory hypergraph partitioner Zoltan [14] in *shorter* time. For large random hyperbolic graphs, which have a power law degree distribution and are therefore specifically targeted by edge partitioning, our algorithms compute solutions that are more than a factor of two better. Moreover, our techniques scale well to 2560 PEs, allowing for efficient partitioning of graphs with billions of edges within seconds.

#### 2 Preliminaries

**2.1** Basic Concepts. Let  $G = (V = \{0, \ldots, n - 1\}, E, c, \omega)$  be an undirected graph with edge weights  $\omega : E \to \mathbb{R}_{>0}$ , node weights  $c : V \to \mathbb{R}_{\geq 0}$ , n = |V|, and m = |E|. We extend c and  $\omega$  to sets, i.e.,  $c(V') := \sum_{v \in V'} c(v)$  and  $\omega(E') := \sum_{e \in E'} \omega(e)$ .  $N(v) := \{u : \{v, u\} \in E\}$  denotes the neighbors of v and  $E(v) := \{e : v \in e\}$  denotes the edges incident to v. A node  $v \in V_i$  that has a neighbor  $w \in V_j, i \neq j$ , is a boundary node. We are looking for blocks of nodes  $V_1, \ldots, V_k$  that partition V, i.e.,  $V_1 \cup \cdots \cup V_k = V$  and  $V_i \cap V_j = \emptyset$  for  $i \neq j$ . The balance constraint demands that  $\forall i \in \{1..k\} : c(V_i) \leq L_{\max} := (1 + \varepsilon) \lceil \frac{c(V)}{k} \rceil$  for some imbalance parameter  $\varepsilon$ . The objective is to minimize the total  $\operatorname{cut} \sum_{i < j} w(E_{ij})$  where  $E_{ij} := \{\{u, v\} \in E : u \in V_i, v \in V_j\}$ . Similar to the node partitioning problem, the edge partitioning prob-

lem asks for blocks of edges  $E_1, \ldots, E_k$  that partition E, i.e.  $E_1 \cup \cdots \cup E_k = E$  and  $E_i \cap E_j = \emptyset$  for  $i \neq j$ . The balance constraint demands that  $\forall i \in \{1..k\} : \omega(E_i) \leq (1 + \varepsilon) \left\lceil \frac{\omega(E)}{k} \right\rceil$ . The objective is to minimize the vertex cut  $\sum_{v \in V} |I(v)| - 1$  where  $I(v) := \{i : E(v) \cap E_i \neq \emptyset\}$ . Intuitively, the objective expresses the number of required replicas of nodes: if a node v has to be copied to each edge partition that has edges incident to v, the number of required replicas of that node is |I(v)| - 1.

A clustering is also a partition of the nodes. However, k is usually not given in advance and the balance constraint is removed. A size-constrained clustering constrains the size of the blocks of a clustering by a given upper bound U such that  $c(V_i) \leq U$ . Note that by adjusting the upper bound one can somewhat control the number of blocks of a feasible clustering.

**2.2 Hypergraphs.** An undirected hypergraph H = $(V, E, c, \omega)$  is defined as a set of n vertices V and a set of m hyperedges/nets E with vertex weights  $c: V \to \mathbb{R}_{>0}$ and net weights  $\omega: E \to \mathbb{R}_{>0}$ , where each net is a subset of the vertex set V (i.e.,  $e \subseteq V$ ). The vertices of a net are called *pins*. As before, c and  $\omega$  are extended to work on sets. A vertex v is *incident* to a net e if  $v \in e$ . The size |e| of a net e is the number of its pins. A k-way partition of a hypergraph H is a partition of its vertex set into kblocks  $\Pi = \{V_1, \ldots, V_k\}$  such that  $\bigcup_{i=1}^k V_i = V, V_i \neq \emptyset$ for  $1 \le i \le k$  and  $V_i \cap V_j = \emptyset$  for  $i \ne j$ . A k-way partition  $\Pi$  is called  $\varepsilon$ -balanced if each block  $V_i \in \Pi$  satisfies the balance constraint:  $c(V_i) \leq L_{\max} := (1 + \varepsilon) \lceil \frac{c(V)}{k} \rceil$ for some parameter  $\varepsilon$ . Given a k-way partition  $\Pi$ , the number of pins of a net e in block  $V_i$  is defined as  $\Phi(e, V_i) := |\{v \in V_i \mid v \in e\}|$ . For each net e,  $\Lambda(e) := \{V_i \mid \Phi(e, V_i) > 0\}$  denotes the connectivity set of e. The *connectivity* of a net e is the cardinality of its connectivity set:  $\lambda(e) := |\Lambda(e)|$ . A net is called *cut net* if  $\lambda(e) > 1$ . The k-way hypergraph partitioning problem is to find an  $\varepsilon$ -balanced k-way partition  $\Pi$  of a hypergraph H that minimizes an objective function over the cut nets for some  $\varepsilon$ . The most commonly used cost functions are the *cut-net* metric  $\operatorname{cut}(\Pi) := \sum_{e \in E'} \omega(e)$  and the *connectivity* metric  $(\lambda - 1)(\Pi) := \sum_{e \in E'} (\lambda(e) - 1) \omega(e)$ , where E' is the set of all cut nets [13, 15]. Optimizing both objective functions is known to be NP-hard [30].

**2.3** The Split-and-Connect (SPAC) Method. If the input graph fits into memory, edge partitioning can be solved by forming a hypergraph with a node for each edge in E, and a hyperedge for each node, consisting of the edges to which it is incident. Thus, hypergraph partitioners optimizing the connectivity metric can be applied to this problem [32]; however, they are more

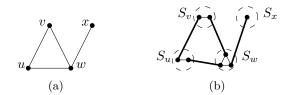


Figure 1: (a) The input graph. (b) The resulting split graph. Each node v is replaced by a set  $S_v$  of split nodes that form a cycle (if  $|S_v| \ge 3$ ). Auxiliary edges are drawn thin, dominant edges are drawn thick.

powerful than necessary, as this conversion has mostly small hyperedges.

The problem can also be solved with nodebased graph partitioning by creating a new graph G'with the *split-and-connect transformation* (SPAC) of Li et al. [32]. More precisely, given an undirected, unweighted graph G = (V, E), they construct the split graph  $G' = (V', E', c', \omega')$  as follows: for each node  $v \in$ V, create a set of split nodes  $S_v := \{v'_1, \ldots, v'_{d(v)}\}$  that are connected to a cycle by auxiliary edges with edgeweight one, i.e. edges  $\{v'_i, v'_{i+1}\}$  for i = 1, ..., d(v) - 1and  $\{v'_{d(v)}, v'_1\}$ . In the connect phase, split nodes are connected by edges, i.e. for each edge  $e = \{u, v\}$  in G, a corresponding dominant edge  $\{u', v'\}$  in G' is created. This is done such that overall both  $u' \in S_u$  and  $v' \in S_v$  are connected to one and only one dominant edge. Those dominant edges get assigned edge weight infinity. Figure 1 gives an example.

Note that the original version of the SPAC method connects the split nodes of the same split set to an induced path rather than a cycle. Exchanging them for cycles simplifies implementation and does not change the theoretical approximation bound [32].

To partition the edges of G, a node-based partitioning algorithm is run on G'. Since dominant edges have edge weight infinity, it is infeasible to cut dominant edges for the node-based partitioning algorithm. Thus, both endpoints of a dominant edge are put into the same partition. To obtain an edge partition of the input graph, one transfers the block numbers of those endpoints to the edge in G that induced the dominant edge.

Each distinct node partition occurring in a split node set cuts at least one auxiliary edge, unless the set is fully contained in a single partition. Hence, the number of node replicas is at most the number of edge cuts.

Since the vertex cut is always smaller than or equal to the edge cut, a good node partition of the split graph intuitively leads to a good edge partition of the input graph. Note that the node-based partitioning algorithm is a parameter of the algorithm. Overall, their approach is shown to be up to orders of magnitude faster than the hypergraph partitioning approaches using hMETIS [24] and PaToH [10] and considered competitive in terms of the number of replicas [32].

#### 3 Related Work

There has been a *huge* amount of research on graph and hypergraph partitioning so that we refer the reader to existing literature [6, 8, 37, 44] for most of the material. Here, we focus on issues closely related to our main contributions. Since both graph partitioning algorithms using the method by Li et al. [32] and hypergraph partitioning algorithms are useful to solve the edge partitioning problem, we start this section with reviewing literature for those problems and then finish with edge partitioning algorithms.

**3.1** Node Partitioning. All general-purpose methods that are able to obtain high-quality node partitions for large real-world graphs are based on the multilevel method. In the *multilevel graph partitioning* (MGP) method, the input graph is recursively *contracted* to achieve smaller graphs which should reflect the same basic structure as the input graph. After applying an *initial partitioning* algorithm to the smallest graph, the contraction is undone and, at each level, a *local search* method is used to improve the partitioning induced by the coarser level. Well-known software packages based on this approach include KaHIP [41], Jostle [50], METIS [25] and Scotch [11].

Most probably the fastest available parallel code is the parallel version of METIS, ParMETIS [23]. This parallelization has difficulty maintaining the balance of the partitions since at any particular time, it is difficult to say how many nodes are assigned to a particular block. PT-Scotch [11], the parallel version of Scotch, is based on recursive bipartitioning.

Within this work, we use sequential and distributed memory parallel algorithms of the open source multilevel graph partitioning framework KaHIP [41] (Karlsruhe High Quality Partitioning). This framework tackles the node partitioning problem using the edge cut as objective. ParHIP [36] is a distributed memory parallel node partitioning algorithm. The algorithm is based on parallelizing and adapting the *label propagation* technique originally developed for graph clustering [38]. By introducing size constraints, label propagation becomes applicable for both the coarsening and the refinement phase of multilevel graph partitioning. The resulting system is more scalable and achieves higher quality than state-of-the-art systems like ParMETIS and PT-Scotch.

**3.2 Hypergraph Partitioning.** HGP has evolved into a broad research area since the 1990s. Well-known

multilevel HGP software packages with certain distinguishing characteristics include PaToH [9] (originating from scientific computing), hMETIS [26, 27] (originating from VLSI design), KaHyPar [1, 19, 42] (general purpose, *n*-level), Mondriaan [48] (sparse matrix partitioning), MLPart [3] (circuit partitioning), Zoltan [14], and SHP [22] (distributed), UMPa [47] (directed hypergraph model, multi-objective), and kPaToH (multiple constraints, fixed vertices) [4].

Edge Partitioning. While hypergraph parti-3.3tioning and the SPAC method are effective for computing an edge partitioning of small graphs, different techniques are used for graphs that do not fit in the memory of a single computer. Gonzalez et al. [17] study the streaming case, where edges are assigned to partitions in a single pass over the graph. They investigate randomly assigning edges to partitions, as well as a greedy strategy. Using their greedy method, the average number of replicas is around 5 for power-law graphs. Bourse et al. [7] later improved the replication factor by performing a similar process, but weighting each vertex by its degree. With Ja-Be-Ja-VC, Rahimian et al. [39] present a distributed parallel algorithm for edge-based partitioning of large graphs which is essentially a local search algorithm that iteratively improves upon an initial random assignment of edges to partitions.

#### 4 Engineering a Parallel Edge Partitioner

We now present our algorithm to quickly compute high quality edge partitions in the distributed memory setting. Roughly speaking, we engineer a distributed version of the SPAC algorithm (dSPAC) and then use a distributed memory parallel node-based graph partitioning to partition the model. We start this section by giving a description of the data structures that we use and then explain the parallelization of the SPAC algorithm.

**4.1 Graph Data Structure.** We start with details of the parallel graph data structure and the implementation of the methods that handle communication. First of all, each PE gets a subgraph, i.e. a contiguous range of nodes a..b, of the whole graph as its input, such that the subgraphs combined correspond to the input graph. Each subgraph consists of the nodes with IDs from the interval I := a..b and the edges incident to at least one node in this interval, and includes vertices not in I that are adjacent to vertices in I. These vertices are referred to as *ghost* nodes (also referred to elsewhere in the literature as *halo* nodes). Note that each PE may have edges it shares with another PE and the number of edges assigned to the PEs may therefore vary significantly. The

subgraphs are stored using a standard adjacency array representation—we have one array to store edges and one array for nodes, which stores head pointers into the edge array. However, for the parallel setting, the node array is divided into two parts: the first part stores local nodes and the second part stores ghost nodes. The method used to keep local node IDs and ghost node IDs consistent is explained next.

Instead of using the node IDs provided by the input graph (i.e., the global IDs), each PE p maps those IDs to the range  $0..n_p - 1$ , where  $n_p$  is the number of distinct nodes of the subgraph on that PE. Note that this number includes the number of ghost nodes stored on PE p. The number of local nodes is denoted by  $\ell_p$ . Each global ID  $i \in a \dots b$  is mapped to a local node ID i-a. The IDs of the ghost nodes are mapped to the remaining  $n_p - (b - a + 1)$  local IDs in the order in which they appeared during the construction of the graph data structure. Transforming a local node ID to a global ID or vice versa, can be done by adding or subtracting a. We store the global ID of the ghost nodes in an extra array and use a (local) hash table to transform global IDs of ghost nodes to their corresponding local IDs. Additionally, we store for each ghost node the ID of its corresponding PE, using an array PE for  $\mathcal{O}(1)$  lookups. We call a node an *interface node* if it is adjacent to at least one ghost node. The PE associated with the ghost node is called an *adjacent PE*.

Similar to node IDs, directed edges are mapped to the range  $0 \dots m_p - 1$  of local edge IDs, where  $m_p$  denotes the number of local directed edges of the subgraph on PE p. Edges that start from node  $v \in V(G)$ have consecutive edge IDs  $e_v \dots e_{v+d(v)-1}$ . A roughly equal distribution of nodes to PEs is suboptimal for the SPAC algorithm since the size of the split graph mostly depends on the number of edges. Hence, we improve load imbalance by distributing the graph such that the *number of edges* is roughly the same on each PE.

**4.2** Distributed Split Graph Construction. We use G to denote the input graph with  $n_p$  nodes and  $m_p$  edges on PE p and construct the split graph G' with  $n'_p$  nodes and  $m'_p$  edges on the same PE. A pseudocode description of our distributed SPAC algorithm (dSPAC) is given in Algorithm 1.

First, recall that the split graph contains a set  $S_v$ of d(v) split nodes for each node  $v \in V(G)$ . For a node v, we create the nodes of the split graph on the PE that owns v. Thus, the number of local split graph nodes on PE p is equal to the number of local edges of the input graph on PE p, i.e.  $n'_p = m_p$ . Since the edges incident to the same node have consecutive IDs, we can use edge IDs from G as local node IDs in the split graph **Algorithm 1:** Our dSPAC algorithm on PE p

**Input:** Graph G with  $n_p$  nodes,  $m_p$  edges on PE p **Input:** Empty split graph G' $n'_p := m_p$ // one split node per local edge  $m_p^{\text{global}} := \texttt{prefixSum}(m_p)$  $// i.e., \sum_{p'=0}^{p-1} m_p$  $\begin{array}{l} \text{for } i := 0; \ i < n'_p; \ ++i \ \text{do} \\ & \boxed{ G'.\texttt{insertNode}(m_p^{\texttt{global}} + i) } \end{array} // \begin{array}{l} \textit{create split nodes } \dots \\ \textit{ // } \textit{ minsertNode}(m_p^{\texttt{global}} + i) \end{array}$ // compute  $\mathcal{E}_p'$  values for all interface nodes  $// i.e., u \in 0..l_p - 1$ foreach  $u \in V(G)$  do p' := -1 $// i.e., e \in e_u ... e_{u+d(u)-1}$ foreach  $e \in E(u)$  do v := edgeTarget(e)if  $PE[v] \neq p'$  then  $\begin{bmatrix} p' := \mathbf{PE}[v] \\ \mathcal{E}_{p'}(a+u) := m_p^{\text{global}} + e \end{bmatrix}$ 

// exchange  $\mathcal{E}_p'$  values with adjacent PEs foreach  $PE p' \neq p$  do send  $\mathcal{E}_{p'}$  values to PE p'receive  $\mathcal{E}_p$  values from PE p'// insert auxiliary and dominant edges foreach  $u \in V(G)$  do  $// i.e., u \in 0...l_p - 1$  $// i.e., e \in e_u ... e_{u+d(u)-1}$ foreach  $e \in E(u)$  do v := edgeTarget(e)v' := globalID(v) $u' := e + m_p^{\text{global}}$ // global ID of split node u'// insert dominant edge with edge-weight  $\infty$ G'.insertEdge $(u', \mathcal{E}_p(v'), \infty)$  $\mathcal{E}_p(v') := \mathcal{E}_p(v') + 1$ if d(u) > 1 then // insert auxiliary edges // compute target nodes for aux. edge  $u_{\text{prev}} := e - e_u - 1 \mod d(u)$  $u_{\text{next}} := e - e_u + 1 \mod d(u)$ // local  $\rightarrow$  global ID for target node  $v' := e_u + m_p^{\text{global}} + u_{\text{next}}$ G'.insertEdge(u', v', 1)if  $u_{prev} \neq u_{next}$  then  $\begin{array}{l} \begin{array}{l} \label{eq:approx_product} a_{prev} \neq u_{next} \text{ birch} \\ \label{eq:approx_product} \\ \label{eq:approx_product} \label{eq:approx_product} \label{eq:approx_product} \\ \label{eq:approx_product} \label{eq:approx_product} \\ \label{eq:approx_product} \label{eq:approx_product} \label{eq:approx_product} \label{eq:approx_product} \label{eq:approx_product} \\ \label{eq:approx_product} \label{eq:approduct} \$ 

**Output:** distributed split graph G'

G'. To transform those local node IDs to global ones, we need the overall number of edges on PEs that have a smaller PE ID than p. This can be easily computed in parallel by computing a prefix sum over the number of local edges  $m_p$  of each PE p. This takes  $\mathcal{O}(\log p)$  time and linear work [28].

Afterwards, the SPAC transformation requires us to connect split nodes by auxiliary edges and domi-

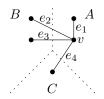


Figure 2: A node  $v \in V(G)$  on PE A with neighbors on PEs A, B and C. Neighbors are traversed in the order of the edges. PEs are ordered A < B < C.

nant edges. Auxiliary edges with edge-weight one are inserted between split nodes  $v \in S_v$  to connect them to an induced cycle. Since  $S_v$  is fully contained on a single PE, we can create the auxiliary edges independently on each PE.

Recall that dominant edges are induced by undirected edges  $\{u, v\}$  in G. These edges connect split nodes, i.e. nodes from the sets  $S_u$  and  $S_v$ , such that each split node is incident to precisely one (undirected) dominant edge. To construct dominant edges, global coordination is required: say that u has neighbors on two different PEs. Both neighbors do not know about each other, since u is only available as ghost node on those PEs, i.e. without information about its adjacency. Yet, both neighbors must choose a unique split node from the set  $S_u$ .

Our algorithm solves this problem as follows. First, the adjacency lists of each node are ordered by their global node ID. We assume that this is already the case for the input network, otherwise one can simply run a sorting algorithm on the neighborhood of each vertex. Since nodes are assigned consecutively among the processors, this implies that the adjacency list of each interface node in the input graph is ordered by the target processor, i.e. the processor that owns the target of the edge. Figure 2 gives an example.

For an interface node  $u \in V(G)$  on PE p, let  $\mathcal{E}_{p'}(u)$ be the global ID of the first edge  $\{u, v\}$  with  $v \in V(G)$ on PE p'. In the split graph G' this ID corresponds to the global ID of the first split node in  $S_u$  that will be adjacent to a split node of  $S_v$  on PE p'. Due to the order of the vertices, these values can be easily computed for all adjacent PEs by scanning the neighborhood of that We send the corresponding value to PE p'. vertex. Using this information, we will be able to construct dominant edges in the desired way. To avoid startup overheads, we first compute all  $\mathcal{E}_{p'}(v_I)$  values for all adjacent interface nodes  $v_I$  and then send a *single* message from p to p' that contains all values. Hence, the total message size for PE p is  $\mathcal{O}(n_I^p P_A^p)$  where  $n_I^p$  is the number of interface nodes on PE p and  $P^p_A$  is the number of PEs adjacent to PE p.

We now create dominant edges by using the just computed values as follows. First of all, each processor traverses its nodes in the order of their IDs. Let  $u \in V(G)$  be a node on PE p with its ordered neighbors being  $v_1, \ldots, v_{d(v)}$ . For each edge  $\{u, v_i\}$ , we create a dominant edge from u's *i*-th split node to  $\mathcal{E}_p(v_i)$ , i.e. we create the dominant edge  $\{u'_i, \mathcal{E}_p(v_i)\}$ . Note that the value  $\mathcal{E}$  was initially sent from the PE that contains  $v_i$ . Afterwards, we increment  $\mathcal{E}_p(v_i)$  by one, so that the next neighbor of  $v_i$  that is on PE p connects a dominant edge to  $v_i$ 's next split node.

# LEMMA 4.1. Our parallel SPAC algorithm creates a valid split graph.

**Proof.** First note that, by the process above, we create precisely one dominant edge for each split node. Hence, it is sufficient to show that the resulting split graph is undirected. Consider a pair of adjacent nodes  $u, v \in V(G)$  where u is owned by PE p and v is owned by PE p'. We show that both vertices pick the correct split node — hence, forming an undirected (dominant) edge.

Roughly speaking, by the order in which the nodes and their incident edges are traversed it is ensured that the values  $\mathcal{E}$  used for the creation of the edges point to the correct split node. More precisely, let  $u \in V(G)$ be a node of the input graph and its ordered neighbors be  $v_1, \ldots, v_{d(u)}$ . We consider  $\{u, v_i\}$  and argue that its induced dominant edge is indeed undirected. For this purpose, let u be owned by PE p and  $v_i$  be owned by PE p'. On PE p, we create a directed edge  $(u'_i, v')$ , where  $u'_i$  is u's *i*-th split node and v' is some split node of v defined by the process above. We argue that PE p', creates an edge  $(v', u'_i)$  which makes the graph undirected. It is sufficient to argue that both edges include  $u'_i$ , since we can use the same argument with u and  $v_i$  reversed to imply that the other endpoint is correct too. Node u chooses  $u'_i$  for the dominant edge from  $S_u$  to  $S_{v_i}$ , because it traverses its neighbors in order and  $v_i$  is its *i*-th neighbor. In the other direction,  $v_i$  chooses the split node of u based on  $\mathcal{E}_{p'}(u)$ . We claim that it chooses  $u'_i$ . Let  $v_j$  be the first neighbor of u on PE p'. Since the neighborhood is ordered as described above,  $v_j, \ldots, v_i$  are all on PE p' and moreover, they are traversed in the same order on PE p' (thus construct their dominant edges in the same order). Thus,  $v_i$ connects the dominant edge to  $\mathcal{E}_{p'}(u) + (i - j)$ , since that is the total increment of  $\mathcal{E}_{p'}(u)$  at the time when  $v_i$ constructs its dominant edges. But by the definition of  $\mathcal{E}_{p'}(u)$ , we have that  $\mathcal{E}_{p'}(u)$  is the global split node ID of  $u'_i$ . Thus,  $v_i$  connects to u's j + (i - j) = i-th split node.

Assuming that the adjacency list of the nodes are already sorted by global ID, our algorithm performs a lin-

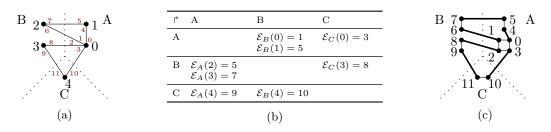


Figure 3: (a) The input graph, distributed across three PEs (indicated by the dashed delimiters). IDs of directed edges are drawn next to their sources. (b) The  $\mathcal{E}_p(\cdot)$  messages each PE sends to other PEs: the messages in the *i*-th row and *j*-th column are sent from PE *i* to PE *j*. (c) The constructed split graph. Auxiliary edges are drawn thin, dominant edges are drawn thick.

ear amount of work. Thus split graph construction takes  $\mathcal{O}(m/p + \log p)$  time, if edges are distributed evenly.

After computing the split graph, we use the distributed parallel node-partitioning algorithms ParHIP [36] and ParMETIS [23] to partition it. To obtain an edge partition of the input graph, we transfer the block numbers of those endpoints to the edge in G that induced the dominant edge.

#### 5 Experimental Evaluation

In this section we evaluate the performance of the proposed algorithm. We start by presenting our methodology and setup, the system used for the evaluation and the benchmark set that we used. We then look at solution quality, running time, and scalability of (d)SPACbased GP as well as HGP, and compare our algorithm to those systems.

**5.1** Methodology and Setup. We implemented the distributed split graph construction algorithm described in Section 4 in the ParHIP graph partitioning framework [36]. In the following, we use SPAC when referring to sequential split graph construction and use dSPAC to denote our algorithm in the distributed setting. The code is written in C++, compiled with g++ 7.3.0, and uses OpenMPI 1.10 as well as KaHIP v2.0.

In order to establish the state-of-the-art regarding edge partitioning, we perform a large number of experiments using several partitioning tools including sequential and distributed graph and hypergraph partitioners. More precisely, our experimental comparisons use the KaHIP [40] and METIS [25] sequential graph partitioners as well as their respective distributed versions ParHIP [36] and ParMETIS [23]. Furthermore we use the k-way (hMETIS-K) and the recursive bisection variant (hMETIS-R) of hMETIS 2.0 (p1) [26, 27], PaToH [9], and KaHyPar-MF [20]. These hypergraph partitioners were chosen because they provide the best solution quality for sequential hypergraph partitioning [20]. To evaluate distributed hypergraph partitioning approaches, we include Zoltan [14]. We also tried to use  $\operatorname{Par}k$  way [46], but were not able work with the current version provided online<sup>1</sup>, because the code has deadlocks and hangs on many instances. Since there is no implementation of the Ja-Be-Ja-VC algorithm [39] publicly available, we include our own implementation. Judging from the results presented in [39], both implementations provide comparable solution quality. However, since Ja-Be-Ja-VC performed significantly worse than all other partitioning approaches in our experiments, we only consider it in a sequential setting. Furthermore we do not report running times, because all other systems are highly engineered, while our Ja-Be-Ja-VC implementation is a prototype. For partitioning, we use  $\varepsilon = 0.03$  as imbalance factor for all tools except h-METIS-R, which treats the imbalance parameter differently. We therefore use an adjusted imbalance value as described in [43].

For each algorithm, we perform five repetitions with different seeds and use the arithmetic mean to average solution quality and running time of the different runs. When averaging over different instances, we use the *geometric mean* in order to give every instance a comparable influence on the final result.

We furthermore use *performance plots* [42] to compare the best solutions of competing algorithms on a per-instance basis. For each algorithm, these plots relate the smallest vertex cut of all algorithms to the corresponding vertex cut produced by the algorithm on a per-instance basis. A point close to one indicates that the partition produced by the corresponding algorithm was considerably worse than the partition produced by the best algorithm. A value of zero therefore indicates that the corresponding algorithm produced the best solution. Thus an algorithm is considered to outperform another algorithm if its corresponding ratio values are below those of the other algorithm.

<sup>&</sup>lt;sup>1</sup>https://github.com/parkway-partitioner/parkway

**5.2** System and Instances. We use the ForHLR II cluster (Forschungshochleistungsrechner) for our experimental evaluation. The cluster has 1152 compute nodes, each of which is equipped with 64 GB main memory and two Intel Xeon E5-2660 Deca-Core v3 processors (Haswell) clocked at 2.6 GHz. A single Deca-Core processor has 25 MB L3-Cache, and every core has 256 KB L2-Cache and 64 KB L1-Cache. All cluster nodes are connected by an InfiniBand 4X EDR interconnect.

We evaluate the algorithms on the graphs listed in Table 1. Random geometric rggX graphs have  $2^X$ nodes and were generated using code from [21]. Random hyperbolic rhgX graphs are generated using [16] with power law exponent 2.2 and average degree 8. SPMV graphs are bipartite locality graphs for sparse matrix vector multiplication (SPMV), which were also used to evaluate the sequential SPAC algorithm in [32]. Given a  $n \times n$  matrix M (in our case the adjacency matrix of the corresponding graph), an SPMV graph corresponding to an SPMV computation Mx = y consists of 2n vertices representing the  $x_i$  and  $y_i$  vector entries and contains an edge  $(x_i, y_j)$  if  $x_i$  contributes to the computation of  $y_i$ , i.e. if  $M_{ij} \neq 0$ .

To evaluate the hypergraph approaches, we transform the graphs into hypergraphs. As described in Section 2.3, a hypergraph instance contains one hypernode for each undirected edge in the graph and a hyperedge for each graph node that contains the hypernodes corresponding to its incident edges.

**5.3** Solution Quality of SPAC+X and HGP. We start by exploring the solution quality provided by the different *sequential* algorithmic approaches to the edge partitioning problem, i.e., we consider the vertex cut that is obtained by applying the partition of the SPAC or hypergraph model to the input graph.

We restrict the benchmark set to the Walshaw graphs, SPMV graphs with up to 1M nodes<sup>2</sup> and rhg10 – rhg18, since the running times for hypergraph partitioners were too high for larger instances. We run all partitioners on *one* PE, i.e., one core of a single node. Each instance is partitioned into k blocks for  $k \in \{2, 4, 8, 16, 32, 64, 128\}$ .

In the experiments of Li et al. [32], the SPAC approach combined with METIS as graph partitioner was significantly faster than the hypergraph partitioners hMetis and PaToH, while achieving comparable solution quality. Since this comparison was restricted to five graphs, we first compare a larger number of high quality graph and hypergraph partitioners on a larger benchmark set.

Graph	n	m	Type	Ref.				
	Walshaw G	raph Archive		1				
Walshaw Graph Archiveadd20 $\approx 2.3 \mathrm{K}$ $\approx 7.4 \mathrm{K}$ M[49]								
data	$\approx 2.8 \mathrm{K}$	$\approx 15 \mathrm{K}$	M	[49]				
3elt	$\approx 2.6 \mathrm{K}$ $\approx 4.7 \mathrm{K}$	$\approx 13.7 \text{K}$ $\approx 13.7 \text{K}$	M	[49]				
uk	$\approx 4.8 \text{K}$	$\approx 10.1 \mathrm{K}$ $\approx 6.8 \mathrm{K}$	M	[49]				
add32	$\approx 4.9 \mathrm{K}$	$\approx 9.4 \mathrm{K}$	M	[49]				
bcsstk33	$\approx 4.5 \text{K}$ $\approx 8.7 \text{K}$	$\approx 291 \mathrm{K}$	M	[49]				
whitaker3	$\approx 9.8 \mathrm{K}$	$\approx 289 \mathrm{K}$	M	[49]				
crack	$\approx 10 \text{K}$	$\approx 200 \text{K}$ $\approx 30 \text{K}$	M	[49]				
wing_nodal	$\approx 10 \text{K}$ $\approx 10 \text{K}$	$\approx 50 \text{K}$ $\approx 75 \text{K}$	M	[49]				
fe_4elt2	$\approx 10 \text{K}$ $\approx 11 \text{K}$	$\approx 32 \mathrm{K}$	M	[49]				
vibrobox	$\approx 12 \mathrm{K}$	$\approx 165 \mathrm{K}$	M	[49]				
bcsstk29	$\approx 12$ K $\approx 13$ K	$\approx 302 \mathrm{K}$	M	[49]				
4elt	$\approx 15 \text{K}$ $\approx 15 \text{K}$	$\approx 302 \mathrm{K}$ $\approx 45 \mathrm{K}$	M	[49]				
fe_sphere	$\approx 16 \text{K}$	$\approx 49 \mathrm{K}$ $\approx 49 \mathrm{K}$	M	[49]				
-	$\approx 10 \text{K}$ $\approx 16 \text{K}$	$\approx 49 \mathrm{K}$ $\approx 48 \mathrm{K}$	M	1 2 2				
cti memplus	$\approx 10 \text{K}$ $\approx 17 \text{K}$	$\approx 48 \text{K}$ $\approx 54 \text{K}$	M	[49] [49]				
cs4	$\approx 17 \mathrm{K}$ $\approx 22 \mathrm{K}$	$\approx 34 \mathrm{K}$ $\approx 43 \mathrm{K}$	M	1 2 2				
cs4 bcsstk30	$\approx 22 \text{K}$ $\approx 28 \text{K}$	$\approx 43 \text{K}$ $\approx 1 \text{M}$	M	[49]				
bcsstk30 bcsstk31	$\approx 28 \text{K}$ $\approx 35 \text{K}$	$\approx 1 M$ $\approx 572 K$	M	[49]				
				[49]				
fe_pwt	$\approx 36 K$	$\approx 144 \mathrm{K}$	M	[49]				
bcsstk32	$\approx 44 \mathrm{K}$	$\approx 985 \mathrm{K}$	M	[49]				
fe_body	$\approx 45 \text{K}$	$\approx 163 \mathrm{K}$	M	[49]				
t60k	$\approx 60 \mathrm{K}$	$\approx 89 \mathrm{K}$	М	[49]				
wing	$\approx 62 K$	$\approx 121 \mathrm{K}$	M	[49]				
brack2	$\approx 62 \mathrm{K}$	$\approx 366 \mathrm{K}$	М	[49]				
finan512	$\approx 74 \mathrm{K}$	$\approx 261 \mathrm{K}$	Μ	[49]				
fe_tooth	$\approx 78 \mathrm{K}$	$\approx 452 \mathrm{K}$	Μ	[49]				
fe_rotor	$\approx 99 \mathrm{K}$	$\approx 662 \mathrm{K}$	М	[49]				
598a	$\approx 110 \mathrm{K}$	$\approx 741 \mathrm{K}$	Μ	[49]				
fe_ocean	$\approx 143 \mathrm{K}$	$\approx 409 \mathrm{K}$	Μ	[49]				
144	$\approx 144 \mathrm{K}$	$\approx 1 \mathrm{M}$	М	[49]				
wave	$\approx 156 \mathrm{K}$	$\approx 1 \mathrm{M}$	М	[49]				
m14b	$\approx 214 \mathrm{K}$	$\approx 1.6 \mathrm{M}$	М	[49]				
auto	$\approx 448 \mathrm{K}$	$\approx 3.3 \mathrm{M}$	М	[49]				
rhgX	$2^{10} - 2^{18}$	$\approx 3.6K - 976K$	S	[16]				
	SPMV	Graphs						
cant_spmv	$\approx 125 \mathrm{K}$	$\approx 2 M$	SP	[51]				
scircuit_spmv	$\approx 350 \mathrm{K}$	$\approx 100 \mathrm{K}$	SP	[12]				
mc2depi_spmv	$\approx 1 \mathrm{M}$	$\approx 2.1 \mathrm{M}$	SP	[51]				
in-2004_spmv	$\approx 2.5 \mathrm{M}$	$\approx 17 \mathrm{M}$	SP	[29]				
circuit5M_spmv	$\approx 11 \mathrm{M}$	$\approx 60 {\rm M}$	SP	[12]				
	Large	Graphs						
amazon	$\approx 407 \mathrm{K}$	$\approx 2.3 \mathrm{M}$	S	[31]				
eu-2005	$\approx 862 \mathrm{K}$	$\approx 16.1 {\rm M}$	$\mathbf{S}$	[5]				
youtube	$\approx 1.1 \mathrm{M}$	$\approx 2.9 {\rm M}$	$\mathbf{S}$	[31]				
in-2004	$\approx 1.4 \mathrm{M}$	$\approx 27 \mathrm{M}$	$\mathbf{S}$	[5]				
packing	$\approx 2.1 \mathrm{M}$	$\approx 17.4 \mathrm{M}$	Μ	[5]				
channel	$\approx 4.8 \mathrm{M}$	$\approx 42.6 \mathrm{M}$	Μ	[5]				
road_central	$\approx 14 \mathrm{M}$	$\approx 34 \mathrm{M}$	R	[5]				
hugebubble-10	$\approx 18.3 \mathrm{M}$	$\approx 27.5 \mathrm{M}$	М	[5]				
uk-2002	$\approx 18.5 \mathrm{M}$	$\approx 262 \mathrm{M}$	S	[29]				
nlpkkt240	$\approx 27.9 \mathrm{M}$	$\approx 373 \mathrm{M}$	M	[12]				
europe_osm	$\approx 51 \mathrm{M}$	$\approx 108 \mathrm{M}$	R	[5]				
rhgX	$2^{20} - 2^{26}$	$\approx 4M - 280M$	S	[16]				
Huge Graphs								
rggX	$12^{25} - 2^{28}$	$\approx 550M - 5G$	М	[21]				
-00			141	[ <sup>22</sup> - ]				

Table 1: Our benchmark set. Type 'S' stands for social or web graphs, 'M' is used for mesh type networks, 'R' is used for road networks, SP(MV) is used for graphs for sparse matrix-vector multiplication.

<sup>&</sup>lt;sup>2</sup>scircuit\_spmv, cant\_spmv and mc2depi\_spmv

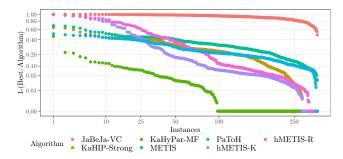


Figure 4: Performance plot comparing SPAC+X, several HGP systems, and Ja-Be-Ja-VC on small graphs.

Туре	S (	(rhgX)	M & SP			
Algorithm	VC	Time	VC	Time		
KaHyPar-MF	433	$510.61~{\rm s}$	1350	$20.75~\mathrm{s}$		
hMETIS-R	625	$17.19~\mathrm{s}$	1684	$66.64~\mathrm{s}$		
hMETIS-K	524	$14.81 { m \ s}$	1587	$43.44~\mathrm{s}$		
PaToH	508	$0.46 \mathrm{~s}$	1679	$0.51 \mathrm{~s}$		
Zoltan	943	$0.66~{\rm s}$	1962	$1.31 \mathrm{~s}$		
KaHIP-Strong	517	$84.33~\mathrm{s}$	1638	$191.36~\mathrm{s}$		
METIS	595	$0.63~{\rm s}$	1829	1.92 s		
Ja-Be-Ja-VC	6336	_	18441	_		

Table 2: Mean vertex cuts and running times for rhg10 – rhg18 (left) and Walshaw graphs and SPMV graphs with up to 1M nodes (right).

As can be seen in Figure 4 and Table 2, partitioning the hypergraph model with KaHyPar-MF overall results in the lowest vertex cuts. Moreover we see that all hypergraph partitioners except Zoltan on average perform better than SPAC+METIS, with PaToH even being faster. This is true not only for meshes and SPMV graphs, but also for rhgX graphs with power law degree distribution. This effect could be explained by the choice of k—the number of blocks used for partitioning. While we use standard values for (node-based) graph partitioning benchmarks [49], Li et al. [32] choose k such that each block contains *approximately* 10 240 edges. Thus some instances are partitioned into up to 1 692 and 5 952 blocks, which might be too large for current partitioning tools.

Looking at the solution quality of different SPAC+X approaches, we see that KaHIP performs better than METIS when using its *strong* configuration and even outperforms all hypergraph partitioners except KaHyPar-MF. However on Walshaw and SPMV graphs, it is also the slowest partitioning approach.

As can be seen in the additional performance plots in Appendix B, KaHyPar-MF dominates all other hypergraph partitioners in terms of solution quality. Compared to hMETIS and PaToH, its solutions are 18% and 19% better on average. In a sequential edge partitioning setting with a reasonable number k of blocks, we therefore conclude that hypergraph partitioning performs better than SPAC+X regarding both solution quality (using KaHyPar-MF) and running time (using PaToH). Finally we note that the distributed edge partitioner Ja-Be-Ja-VC can not compete with high quality graph or hypergraph partitioning systems. Since its solutions are more than an order of magnitude worse, we do not consider it in the following comparisons.

5.4 Solution Quality of dSPAC+X and dHGP. We now investigate state-of-the-art methods for computing edge partitions in the distributed memory setting. Here, we use the large graphs from Table 1 including rhg20 – rhg26, as well as the large two SPMV graphs in-2004\_spmv and circuit5M\_smpv. Since Ja-Be-Ja-VC [39] already produced low quality solutions on small graphs, we restrict the following comparison to distributed memory hypergraph partitioning with Zoltan and distributed graph partitioning using our distributed split graph construction (dSPAC) in combination with both ParMETIS and ParHIP. All instances are again partitioned into  $k \in \{2, 4, 8, 16, 32, 64, 128\}$ blocks. This time, we run all algorithms on 32 cluster nodes (i.e., with 640 PEs in total).

As can be seen in Table 3 and Figure 5, dSPACbased graph partitioning outperforms the hypergraph partitioning approach using Zoltan in both solution quality and running time. While dSPAC+ParMETIS is the fastest configuration, dSPAC+ParHIP-Eco provides the best solution quality. On irregular social networks and web graphs (type S), the solutions of ParHIP-Fast and ParMETIS are on average 15% and 18% worse, respectively, while the vertex cuts produced by Zoltan are worse by more than a factor of two. Furthermore dSPAC+X also performs better than HGP with Zoltan for meshes, road networks and SPMV graphs. Since dSPAC+X outperforms HGP with Zoltan in a distributed setting regarding both solution quality and running time, we thus conclude that is is currently the best approach for computing edge partitions of large graphs, in particular if the graphs do not fit into the memory of a single machine.

5.5 Scalability and Solution Quality of dSPAC+X. Finally, we look at the scaling behavior of distributed SPAC graph construction and partitioning using ParMetis and ParHIP-Fast. To simplify the evaluation, we restrict the experiments in this section to partitioning the eight largest graphs

Туре	S	M & R & SP		
Algorithm	VC Time	VC Time		
ParHIP-Fast	$22321\  \  17.92\  s$	8380 9.54 s		
ParHIP-Eco	$18952\ \ 65.91\ s$	7255 37.30 s		
ParMETIS	23221 3.01 s	9432 1.66 s		
Zoltan	50780 51.82 s	13516 51.80 s		

Table 3: Mean vertex cuts and running times for large social graphs (left), as well as meshes, road networks, and SPMV graphs (right).

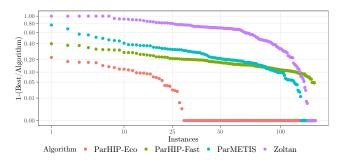
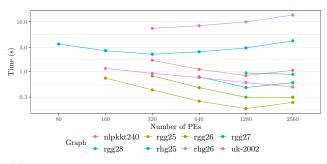
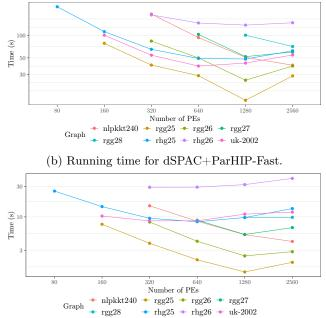


Figure 5: Solution quality for distributed approaches on large social graphs, meshes, road networks, and SPMV graphs. Instances<sup>3</sup> where Zoltan required too much memory were set to 1.

(including rgg25 - rgg28) into k = 2 blocks on an increasing number of PEs. We start with a single PE on a single node and then go up to all 20 PEs of a single node. From there on we double the number of nodes in each step, until we arrive at 128 nodes with a total of 2560 PEs. The results are shown in Figure 6. Results for the remaining large graphs can be found in Figure 8 in Appendix C. The running times of dSPAC+X are dominated by the running times of the distributed graph partitioners. While dSPAC+ParMetis is faster than dSPAC+ParHIP-Fast, the latter scales slightly better than the former. Regarding solution quality, Table 5 in Appendix C shows that for large numbers of PEs, ParHIP-Fast computes better solutions than ParMETIS. By combining our distributed split graph construction algorithm with high quality distributed graph partitioning algorithm, we are now able to compute edge partitions of huge graphs that were previously not solvable on one a single PE, or even a small number of PEs.







(c) Running time for dSPAC+ParMETIS.

Figure 6: Comparing the running times of distributed split graph construction (a), dSPAC+ParHIP-Fast (b), and dSPAC+ParMETIS (c) for the eight largest graphs of our benchmark set on an increasing number of PEs.

#### 6 Conclusion and Future Work

We presented an efficient distributed memory parallel edge partitioning algorithm that computes solutions of very high quality. By efficiently parallelizing the split graph construction, our dSPAC+X algorithm scales to graphs with billions of edges and runs efficiently on up to 2560 PEs. Our extensive experiments furthermore show that in a *sequential* setting hypergraph partitioners still outperform node-based graph partitioning based on the SPAC approach regarding both solution quality and running time. Hence, we believe that fast high-quality hypergraph partitioners yet have to be developed in order to narrow the gap between dSPAC+X and dHGP.

In the future, we would like to run a working

<sup>&</sup>lt;sup>3</sup>nlpkkt240 with  $k \in \{2, 4, 8, 16, 32, 64, 128\}.$ 

implementation of Parkway in order to get a complete overview regarding the state-of-the-art in distributed HGP. Furthermore it would be interesting to combine ParHIP with the the shared memory parallel MT-KaHIP [2] partitioner in order to get a partitioner that uses shared memory parallelism within a cluster node, while cluster nodes themselves still work in a distributed memory fashion. Lastly, we plan to release our algorithm.

Acknowledgments. This work was performed on the computational resource ForHLR II funded by the Ministry of Science, Research and the Arts Baden-Württemberg and DFG ("Deutsche Forschungsgemeinschaft").

#### References

- Y. Akhremtsev, T. Heuer, P. Sanders, and S. Schlag. Engineering a direct k-way hypergraph partitioning algorithm. In 19th Workshop on Algorithm Engineering and Experiments, (ALENEX), pages 28–42, 2017.
- [2] Y. Akhremtsev, P. Sanders, and C. Schulz. High-Quality Shared-Memory Graph Partitioning. *ArXiv e-prints*, Oct. 2017.
- [3] C. J. Alpert, J.-H. Huang, and A. B. Kahng. Multilevel Circuit Partitioning. *IEEE Transactions* on Computer-Aided Design of Integrated Circuits and Systems, 17(8):655–667, 1998.
- [4] C. Aykanat, B. B. Cambazoglu, and B. Uçar. Multi-level Direct K-way Hypergraph Partitioning with Multiple Constraints and Fixed Vertices. *Journal of Parallel and Distributed Computing*, 68 (5):609–625, 2008. ISSN 0743-7315.
- [5] D. Bader, A. Kappes, H. Meyerhenke, P. Sanders, C. Schulz, and D. Wagner. Benchmarking for Graph Clustering and Partitioning. In *Encyclopedia of Social Network Analysis and Mining*. Springer, 2014.
- [6] C. Bichot and P. Siarry, editors. *Graph Partition*ing. Wiley, 2011.
- [7] F. Bourse, M. Lelarge, and M. Vojnovic. Balanced Graph Edge Partition. In Proc. 20th ACM SIGKDD International Conf. on Knowledge Discovery and Data Mining, KDD '14, pages 1456– 1465. ACM, 2014.
- [8] A. Buluç, H. Meyerhenke, I. Safro, P. Sanders, and C. Schulz. Recent Advances in Graph Partitioning.

In Algorithm Engineering - Selected Results and Surveys, pages 117–158. Springer, 2016.

- [9] Ü. V. Catalyürek and C. Aykanat. Hypergraph-Partitioning-Based Decomposition for Parallel Sparse-Matrix Vector Multiplication. *IEEE Transactions on Parallel and Distributed Systems*, 10(7): 673–693, Jul 1999. ISSN 1045-9219.
- [10] Ü. V. Catalyürek and C. Aykanat. PaToH: Partitioning Tool for Hypergraphs. http://bmi.osu. edu/umit/PaToH/manual.pdf, 1999.
- [11] C. Chevalier and F. Pellegrini. PT-Scotch. Parallel Computing, 34(6-8):318–331, 2008.
- [12] T. Davis. The University of Florida Sparse Matrix Collection, http://www.cise.ufl.edu/ research/sparse/matrices, 2008.
- [13] M. Deveci, K. Kaya, B. Uçar, and Ü. V. Çatalyürek. Hypergraph partitioning for multiple communication cost metrics: Model and methods. *Journal of Parallel and Distributed Computing*, 77: 69–83, 2015.
- [14] K. D. Devine, E. G. Boman, R. T. Heaphy, R. H. Bisseling, and Ü. V. Catalyürek. Parallel Hypergraph Partitioning for Scientific Computing. In 20th International Conference on Parallel and Distributed Processing (IPDPS), pages 124–124. IEEE, 2006.
- [15] W. Donath. Logic partitioning. Physical Design Automation of VLSI Systems, pages 65–86, 1988.
- [16] D. Funke, S. Lamm, P. Sanders, C. Schulz, D. Strash, and M. von Looz. Communication-free massively distributed graph generation. In *IEEE International Parallel and Distributed Processing Symposium*, *IPDPS*, 2018.
- [17] J. E. Gonzalez, Y. Low, H. Gu, D. Bickson, and C. Guestrin. PowerGraph: Distributed Graph-Parallel Computation on Natural Graphs. In Presented as part of the 10th USENIX Symposium on Operating Systems Design and Implementation (OSDI 12), pages 17–30. USENIX, 2012. ISBN 978-1-931971-96-6.
- [18] B. Hendrickson and T. G. Kolda. Graph Partitioning Models for Parallel Computing. *Parallel Computing*, 26(12):1519–1534, 2000.
- [19] T. Heuer and S. Schlag. Improving Coarsening Schemes for Hypergraph Partitioning by Exploiting

Community Structure. In 16th International Symposium on Experimental Algorithms, (SEA), pages 21:1–21:19, 2017.

- [20] T. Heuer, P. Sanders, and S. Schlag. Network Flow-Based Refinement for Multilevel Hypergraph Partitioning. In 17th International Symposium on Experimental Algorithms (SEA), volume 103, pages 1:1–1:19, 2018.
- [21] M. Holtgrewe, P. Sanders, and C. Schulz. Engineering a Scalable High Quality Graph Partitioner. Proceedings of the 24th IEEE International Parallal and Distributed Processing Symposium, pages 1-12, 2010.
- [22] I. Kabiljo, B. Karrer, M. Pundir, S. Pupyrev, A. Shalita, A. Presta, and Y. Akhremtsev. Social Hash Partitioner: A scalable distributed hypergraph partitioner. *Proceedings VLDB Endow.*, 10(11):1418–1429, August 2017.
- [23] G. Karypis and V. Kumar. Parallel Multilevel k-way Partitioning Scheme for Irregular Graphs. In Proceedings of the ACM/IEEE Conference on Supercomputing'96, 1996.
- [24] G. Karypis and V. Kumar. hmetis: A hypergraph partitioning package, version 1.5. 3. user manual, 23, 1998.
- [25] G. Karypis and V. Kumar. A Fast and High Quality Multilevel Scheme for Partitioning Irregular Graphs. SIAM Journal on Scientific Computing, 20(1):359–392, 1998.
- [26] G. Karypis and V. Kumar. Multilevel K-way Hypergraph Partitioning. In Proceedings of the 36th ACM/IEEE Design Automation Conference, pages 343–348. ACM, 1999. ISBN 1-58113-109-7.
- [27] G. Karypis, R. Aggarwal, V. Kumar, and S. Shekhar. Multilevel Hypergraph Partitioning: Applications in VLSI Domain. *IEEE Transactions* on Very Large Scale Integration VLSI Systems, 7 (1):69–79, 1999. ISSN 1063-8210.
- [28] V. Kumar, A. Grama, A. Gupta, and G. Karypis. Introduction to parallel computing: design and analysis of algorithms, volume 400. Benjamin/Cummings Redwood City, 1994.
- [29] U. o. M. Laboratory of Web Algorithms. Datasets, http://law.dsi.unimi.it/datasets.php.
- [30] T. Lengauer. Combinatorial Algorithms for Integrated Circuit Layout. John Wiley & Sons, Inc., 1990. ISBN 0-471-92838-0.

- [31] J. Lescovec. Stanford Network Analysis Package (SNAP). http://snap.stanford.edu/index. html.
- [32] L. Li, R. Geda, A. B. Hayes, Y. Chen, P. Chaudhari, E. Z. Zhang, and M. Szegedy. A simple yet effective balanced edge partition model for parallel computing. *SIGMETRICS Perform. Eval. Rev.*, 45 (1):6–6, June 2017.
- [33] Y. Low, J. Gonzalez, A. Kyrola, D. Bickson, C. Guestrin, and J. M. Hellerstein. GraphLab: A new parallel framework for machine learning. In P. Grünwald and P. Spirtes, editors, *Proc.* 26th Conf. on Uncertainty in Artificial Intelligence (UAI), pages 340–349. AUAI Press, 2010.
- [34] G. Malewicz, M. H. Austern, A. J. Bik, J. C. Dehnert, I. Horn, N. Leiser, and G. Czajkowski. Pregel: A System for Large-scale Graph Processing. In Proc. 2010 ACM SIGMOD International Conf. on Management of Data, SIGMOD '10, pages 135– 146. ACM, 2010.
- [35] R. R. McCune, T. Weninger, and G. Madey. Thinking Like a Vertex: A Survey of Vertex-Centric Frameworks for Large-Scale Distributed Graph Processing. ACM Comput. Surv., 48(2):25:1–25:39, Oct. 2015.
- [36] H. Meyerhenke, P. Sanders, and C. Schulz. Parallel graph partitioning for complex networks. In 2015 IEEE International Parallel and Distributed Processing Symposium, pages 1055–1064, May 2015.
- [37] D. A. Papa and I. L. Markov. Hypergraph Partitioning and Clustering. In T. F. Gonzalez, editor, *Handbook of Approximation Algorithms and Metaheuristics.* Chapman and Hall/CRC, 2007.
- [38] U. N. Raghavan, R. Albert, and S. Kumara. Near Linear Time Algorithm to Detect Community Structures in Large-Scale Networks. *Physical Review E*, 76(3), 2007.
- [39] F. Rahimian, A. H. Payberah, S. Girdzijauskas, and S. Haridi. Distributed vertex-cut partitioning. In K. Magoutis and P. Pietzuch, editors, *Distributed Applications and Interoperable Systems*, pages 186–200, Berlin, Heidelberg, 2014.
- [40] P. Sanders and C. Schulz. Engineering Multilevel Graph Partitioning Algorithms. In *Proceedings* of the 19th European Symposium on Algorithms, volume 6942 of *LNCS*, pages 469–480. Springer, 2011. ISBN 978-3-642-23718-8.

- [41] P. Sanders and C. Schulz. Think Locally, Act Globally: Highly Balanced Graph Partitioning. In Proceedings of the 12th International Symposium on Experimental Algorithms (SEA'12), LNCS. Springer, 2013.
- [42] S. Schlag, V. Henne, T. Heuer, H. Meyerhenke, P. Sanders, and C. Schulz. k-way Hypergraph Partitioning via n-Level Recursive Bisection. In 18th Workshop on Algorithm Engineering and Experiments (ALENEX), pages 53–67, 2016.
- [43] S. Schlag, V. Henne, T. Heuer, H. Meyerhenke, P. Sanders, and C. Schulz. k-way Hypergraph Partitioning via n-Level Recursive Bisection. In 18th Workshop on Algorithm Engineering and Experiments (ALENEX), pages 53–67, 2016.
- [44] K. Schloegel, G. Karypis, and V. Kumar. Graph Partitioning for High Performance Scientific Simulations. In *The Sourcebook of Parallel Computing*, pages 491–541, 2003.
- [45] C. Schulz and D. Strash. Graph Partitioning Formulations and Applications to Big Data. In *Encyclopedia on Big Data Technologies*, 2018, to appear.
- [46] A. Trifunovic and W. J. Knottenbelt. Parkway 2.0: A Parallel Multilevel Hypergraph Partitioning Tool. In *Computer and Information Sciences -ISCIS 2004*, volume 3280, pages 789–800. Springer, 2004. ISBN 978-3-540-23526-2.
- [47] Ü. V. Çatalyürek and M. Deveci and K. Kaya and B. Uçar. UMPa: A multi-objective, multilevel partitioner for communication minimization. In D. A. Bader, H. Meyerhenke, P. Sanders, and D. Wagner, editors, Graph Partitioning and Graph Clustering - 10th DIMACS Implementation Challenge Workshop, Georgia Institute of Technology, Atlanta, GA, USA, February 13-14, 2012. Proceedings, volume 588 of Contemporary Mathematics, pages 53-66. AMS, 2012.
- [48] B. Vastenhouw and R. H. Bisseling. A Two-Dimensional Data Distribution Method for Parallel Sparse Matrix-Vector Multiplication. SIAM Review, 47(1):67–95, 2005. ISSN 0036-1445.
- [49] C. Walshaw and M. Cross. Mesh Partitioning: A Multilevel Balancing and Refinement Algorithm. SIAM Journal on Scientific Computing, 22(1):63– 80, 2000.

- [50] C. Walshaw and M. Cross. JOSTLE: Parallel Multilevel Graph-Partitioning Software – An Overview. In Mesh Partitioning Techniques and Domain Decomposition Techniques, pages 27–58. Civil-Comp Ltd., 2007.
- [51] S. Williams, L. Oliker, R. Vuduc, J. Shalf, K. Yelick, and J. Demmel. Optimization of sparse matrix-vector multiplication on emerging multicore platforms. *Parallel Computing*, 35(3):178 – 194, 2009. Revolutionary Technologies for Acceleration of Emerging Petascale Applications.

### A Full Experimental Data

Algorithm	VC (avg)	Runtime	Algorithm	VC (avg)	Runtime
KaHyPar-MF	1 283	17.30 s	KaHyPar-MF	1 283	162.84 s
hMETIS-K	1518	$35.06 \mathrm{~s}$	hMETIS-K	2620	$493.26~\mathrm{s}$
hMETIS-R	1617	$51.85 \mathrm{~s}$	hMETIS-R	2664	$1144.71~{ m s}$
PaToH	1604	$0.42 \mathrm{~s}$	РаТоН	2813	$4.69 \mathrm{\ s}$
Zoltan(1)	1875	$1.06 \mathrm{\ s}$	Zoltan(1)	3289	$14.39~\mathrm{s}$
Zoltan(20)	1967	$0.25 \ s$	Zoltan(20)	3874	$3.40 \mathrm{~s}$
KaHIP-Fast	1869	1.66 s	KaHIP-Fast	3120	11.21 s
KaHIP-Eco	1663	$7.76 \mathrm{\ s}$	KaHIP-Eco	2754	$52.53 \mathrm{\ s}$
KaHIP-Strong	1572	$160.02~\mathrm{s}$	KaHIP-Strong	2598	1428.63 s
METIS	1750	$1.55 \mathrm{~s}$	METIS	3014	20.60 s
ParHIP-Fast $(20)$	1947	0.66 s	ParHIP-Fast $(20)$	4039	12.77 s
ParHIP-Eco $(20)$	1737	$108.26~\mathrm{s}$	ParHIP-Eco (20)	3289	$146.06~\mathrm{s}$
ParMETIS $(20)$	1970	$0.08 \ s$	ParMETIS $(20)$	3403	$0.63 \mathrm{\ s}$
Ja-Be-Ja-VC	15077	_	Ja-Be-Ja-VC	180762	_
(a) V	Valshaw graphs.		(b) SPMV gra	phs with up to 1M	edges.
Algorithm	VC (avg)	Runtime	Algorithm	VC (avg)	Runtime
KaHyPar-MF	433	$510.75 \ s$	KaHyPar-MF	1 0 9 1	43.58 s
hMETIS-K	524	$14.81~\mathrm{s}$	hMETIS-K	1321	$37.99~\mathrm{s}$
hMETIS-R	625	$17.19~\mathrm{s}$	hMETIS-R	1443	$55.00 \mathrm{\ s}$
PaToH	508	$0.46 \mathrm{\ s}$	PaToH	1342	$0.54 \mathrm{~s}$
Zoltan(1)	1301	$0.36 \ s$	Zoltan(1)	1846	$1.06 \mathrm{\ s}$
Zoltan(20)	1481	$0.19 \mathrm{~s}$	Zoltan(20)	1979	$0.30 \mathrm{\ s}$
KaHIP-Fast	658	1.04 s	KaHIP-Fast	1593	1.81 s
KaHIP-Eco	580	$4.50 \mathrm{~s}$	KaHIP-Eco	1412	$8.43 \mathrm{~s}$
KaHIP-Strong	517	$84.33~\mathrm{s}$	KaHIP-Strong 131		$173.79 \ s$
METIS	595	$0.63 \mathrm{\ s}$	METIS	1480	$1.64~{\rm s}$
ParHIP-Fast (20)	613	0.52 s	ParHIP-Fast (20)	1651	0.80 s
ParHIP-Eco $(20)$	538	$106.20~\mathrm{s}$	ParHIP-Eco $(20)$	1459	$110.39~\mathrm{s}$
ParMETIS (20)	676	$0.06 \mathrm{~s}$	ParMETIS (20) 1679		$0.08 \mathrm{\ s}$
Ja-Be-Ja-VC	6 3 3 6	_	Ja-Be-Ja-VC	15774	_

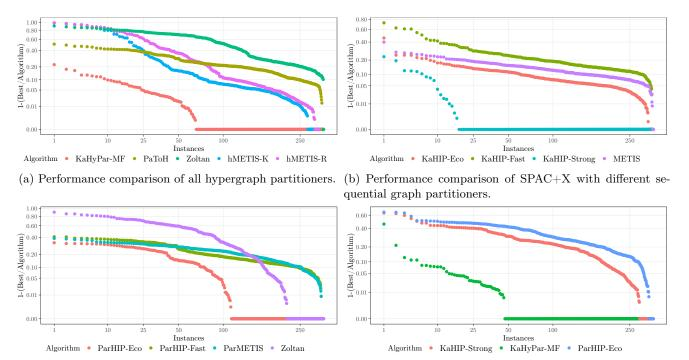
(c) Small random hyperbolic graphs, rhg10 - rhg18.

(d) All small graphs.

Table 4: Full comparison of Walshaw, SPMV graphs with up to 1M nodes and rhg10 – rhg18. The results for Zoltan are reported for one PE, Zoltan (1), and 20 PEs, Zoltan (20). For ParHIP and ParMETIS, only results on 20 PEs are shown. All algorithms were executed on a single node.

#### **Additional Performance Plots** В

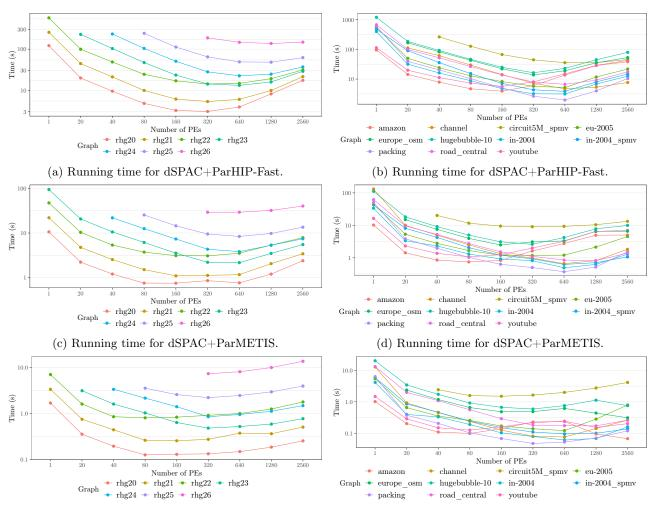
The following performance plots are based on the Walshaw graphs, SPMV graphs with up to 1M nodes and the random hyperbolic graphs rhg10 - rhg18.



distributed graph partitioners and Zoltan.

(c) Performance comparison of dSPAC+X with different (d) Comparing the best sequential SPAC+X (KaHIP-Strong) and HGP (KaHyPar-MF) approaches with the best dSPAC+X implementation (dSPAC+ParHIP-Eco).

Figure 7: Additional performance plots comparing hypergraph partitioning algorithms (a), sequential SPAC+X approaches (b), dSPAC+X and dHGP approaches (c), as well as the best algorithm of each category (d).



#### C Additional Experimental Results for dSPAC+X

(e) Running time for distributed split graph construction.

(f) Running time for distributed split graph construction.

Figure 8: Running times for dSPAC+ParHIP-Fast (a, b), dSPAC+ParMETIS (c, d) and the time it takes to compute the distributed split graph (e, f) on increasing numbers of PE.

Graph			Verte	ex cut o	n differen	t number	s of PEs		
1	1	20	40	80	160	320	640	1280	2560
			F	ParHIP-	Fast				
in-2004_spmv	232	366	307	235	202	195	194	189	185
circuit5M_spmv	202	- 500	1526	1529	1544	1363	1 3 1 6	1426	1475
amazon	22740	23501	1520 25432	1525 23537	22987	1503 23577	23364	24493	22788
eu-2005	1658	1600	1478	1662	1533	1562	1560	1489	1435
youtube	60838	63 129	72 033	63284	63018	65684	63535	67324	66867
in-2004	412	333	394	472	417	359	264	248	263
packing	3137	3324	3179	3 282	3335	3193	3423	3494	4272
channel	5157	14575	16551	3202 26542	21975	19212	14996	14779	15233
road_central	118	14575	10 551	125	128	13 212	14990 125	14779	13233 122
hugebubble-10	1699	1934	1836	$123 \\ 1798$	$128 \\ 1783$	$120 \\ 1773$	$120 \\ 1770$	$132 \\ 1760$	1752
uk-2002	1 099	1 904	1 0 0 0	1790	1703 130548	110529	126 918	115485	1752 135790
nlpkkt240	_	_	_	_	130 340	110 <i>529</i> 187 <i>0</i> 71	120918 181478	113483 178162	133790 181843
-	_	196	$194^{$	201	195	187 071	101 478	205	181 843
europe_osm	567	890	194 700	$\frac{201}{756}$	$\frac{195}{657}$	199 637	$195 \\ 580$	$\frac{205}{581}$	$192 \\ 590$
rhg20	507 850	$\frac{890}{1361}$	$100 \\ 1077$	$\frac{750}{1037}$	$\frac{657}{924}$	637 878	$\frac{580}{846}$	581 821	$\frac{590}{759}$
rhg21									
rhg22	1215	1809	1478	1269	1126	$1044 \\ 1399$	1011	$1020\\1304$	965 1 204
rhg23	_	1960	$\frac{2061}{2822}$	1465	1503		1480		1 394
rhg24	_	_		$2795\ 3186$	2688	2131	2056	1907	1726
rhg25	_	_	_		3014	2535	2811	2380	2324
rhg26	_	_	_	_	_	3741	3416	3281	3 0 3 6
rgg27	_	_	_	_	-	- 0.611	24 213	22 547	21810
rgg25	_	_	_	_	10710	9611	8804	8 0 5 8	7777
rgg26	_	_	_	_	_	16041	13133	$13140\ 17897$	$12581 \\ 17846$
rgg28							_	11 891	17 840
	100	<b>F</b> 00		ParME		F10	F10	40.4	F10
in-2004_spmv	400	588	509	566	558	513	516	494	513
circuit5M_spmv	-	-	1 346	1314	1 445	1374	1 390	1 453	1 563
amazon	19219	22114	21 619	21 010	20 417	20358	20 269	20338	20174
eu-2005	2453	2696	2 3 3 9	2 405	2 455	2855	2618	2554	2756
youtube	56 207	62 012	61 790	61 342	61 200	61 151	60 899	61007	61 249
in-2004	586	804	787	753	774	733	740	687	707
packing	2962	3567	3472	3602	3469	3 323	3 327	3268	3169
channel	10 995	12057	12185	12147	12 209	12418	12247	12145	12054
road_central	240	223	222	221	210	201	224	234	229
hugebubble-10	1710	1773	1831	1779	1775	1746	1 729	1718	1713
uk-2002	_	_	_	_	72346	71 476	71 084	71 689	72477
nlpkkt240	_	-	-	-	-	143 048	141 947	142 466	141 491
europe_osm		257	257	240	239	241	248	246	233
rhg20	475	652	649	633	647	647	619	582	583
rhg21	646	839	934	889	868	856	816	777	809
rhg22	761	1175	1116	1217	1094	1 086	1062	1 106	1 0 3 5
rhg23	1297	1598	1625	1554	1666	1705	1 598	1545	1459
rhg24	_	_	2249	2 294	2277	2 252	2112	2144	2 001
rhg25	_	_	_	2876	2942	2952	2746	2 693	2755
rhg26	_	_	_	_	_	3923	3 902	3785	3 6 6 9
rgg27	_	_	_	_	0.020	-	20141	19672	20 208
rgg25	_	_	_	_	8832	8 882	8 9 9 9 1 2 4 0 5	8782	8725
rgg26	_	_	_	_	_	13373	13405	13097	12880
rgg28		-	-	-	_	_	-	29864	29742

Table 5: Solution quality of dSPAC+X for the largest graphs on an increasing number of PEs.