Prosody Modifications for Question-Answering in Voice-Only Settings

Aleksandr Chuklin¹, Aliaksei Severyn¹, Johanne R. Trippas², Enrique Alfonseca¹, Hanna Silen³, Damiano Spina²

Google – Zürich, Switzerland
RMIT University – Melbourne, Australia
Google – London, UK

{chuklin, severyn, ealfonseca, silen}@google.com {johanne.trippas, damiano.spina}@rmit.edu.au

Abstract

Many popular form factors of digital assistants—such as Amazon Echo, Apple Homepod, or Google Home-enable the user to hold a conversation with these systems based only on the speech modality. The lack of a screen presents unique challenges. To satisfy the information need of a user, the presentation of the answer needs to be optimized for such voice-only interactions. In this paper, we propose a task of evaluating the usefulness of audio transformations (i.e., prosodic modifications) for voice-only question answering. We introduce a crowdsourcing setup where we evaluate the quality of our proposed modifications along multiple dimensions corresponding to the informativeness, naturalness, and ability of the user to identify key parts of the answer. We offer a set of prosodic modifications that highlight potentially important parts of the answer using various acoustic cues. Our experiments show that some of these modifications lead to better comprehension at the expense of only slightly degraded naturalness of the audio.

Index Terms: speech generation, human-computer interaction, prosody

1. Introduction

Recent advances in technology have transformed the ways we access information. With the rise of voice-only digital assistant devices, such as Amazon Echo, ¹ Apple Homepod, ² or Google Home ³ users can express information needs verbally and receive answers exclusively via voice. However, providing answers via voice in the absence of a screen is a challenging task which leads to different interaction strategies employed by both users and the system.

Searching is traditionally considered as a visual task since reading information-dense sections such as search snippets is already a cognitively demanding undertaking. Thus, screen-based systems typically provide visual cues to *highlight* key parts of text responses (e.g., boldfacing key parts in passages) which helps to identify answers while skimming a results page. However, the serial nature of audio-only communication channels hampers "skimming" the information as can be done in a visual interface [1]. Moreover, the processing of spoken information has a major impact on user satisfaction due to cognitive and memory limitations [2].

To overcome these challenges imposed by speech-only interactions it has been suggested that systems should become actively involved in the search process [3]. Previous research shows that users tend to express more complex queries and engage in a dialog with the system [3], while for the system it appears to be beneficial to summarize and shorten the answers [4].

In this paper, we explore different prosody modifications—such as insertion of pauses, decreasing of speaking rate, and increase in pitch—to highlight key answer parts in audio responses. While these features of prosody in natural speech have been associated with positive effects, to our knowledge they have not been analysed empirically for presenting answers in voice-only channels. Moreover, it remains unclear which effects it would have when incorporated in a voice QA system and how these effects can be evaluated at scale.

We propose to address this problem by asking the following research questions:

- **RQ1** Can we use crowdsourcing to quantify the utility of the prosody modifications for voice-only question-answering?
- RQ2 Which effects do prosody modification techniques have on informativeness and perceived naturalness of the response?
- **RQ3** What type of answers benefit the most from which prosody modifications?

The paper is organized as follows. Section 2 discusses related work. Section 3 describes our proposed methodology to evaluate prosody modifications in voice question answering. Section 4 details the crowdsourcing experimental setup and Section 5 discusses the obtained results. Finally, Section 6 concludes the work by summarizing the answers to the research questions and drawing possible directions for future work.

2. Related Work

Most of the related work on question answering systems with speech interfaces focuses on the problem of spoken language recognition and understanding of voice-based questions [5, 6, 7, 8]. The scope of our work is to understand better how to *present* answers when delivered via the audio-channel.

Presenting search results over an audio-channel introduces cognitive challenges for the users because audio is a transient and temporal medium and can blend with environmental sounds [9]. Thus, a user's short term memory is required to listen and manipulate the presented information to extract the answer from the search results. However, presenting search results over an audio-only channel can take advantage of the audio signal itself by manipulating the speech synthesis [10]. These audio manipulations could similar support the graphical interface provides (e.g., highlighting answers) for users to identify

¹https://www.amazon.com/echo

²https://www.apple.com/homepod/

³https://home.google.com

the answer.

In contrast to traditional desktop search, there are no commonly agreed task and evaluation guidelines for assessing audio modifications for voice-only question answering. In [4] the authors used a crowdsourcing setup to evaluate sentence compression techniques in terms of readability and informativeness using human raters. In contrast to that work, we propose an evaluation setup where human raters are asked to *listen* and assess the voice answers across *multiple* dimensions, as well as to *extract* the key answer part, which we later check for correctness.

The audio modifications presented in this paper alter the prosody of the spoken answer (i.e., the patterns of stress and intonation in speech). Speech prosody is one of the major quality dimensions of synthetic speech alongside voice naturalness, fluency, and intelligibility [11]. It refers to the suprasegmental characteristics of speech such as tune and rhythm. Acoustically, prosody manifests itself in pitch, duration, intensity, and spectral tilt of speech. Prosody has an essential cognitive role in speech perception [12]. Sentence stress seems to ease comprehension of stressed words and has been shown to lower reaction time independent of a word's syntactic function [13]. Human listeners attend to those word onsets they are least able to predict [14] and high activation levels allow extra cognitive resources to be allocated for processing these words by the listeners [15]. At signal-level, low-probability regions of pitch and energy trajectories show a strong correlation with the perception of stress, providing further evidence of the connection between attention and unpredictability [16]. Simultaneously, pauses in speech convey information about intonational boundaries [17] and changes in pausing can alter syntactic parsing of a sentence [18]. However, interruptions also have a role in comprehension. Filler words, pauses, or even artificial tones have been reported to improve the human word recognition [19]. This kind of inherent delays and filler words are frequent in spontaneous speech but typically omitted in synthetic speech.

3. Methodology

Assume that for a user's *question* we have an *answer sentence* where we identify the *answer key* (key answer part) with the help of some algorithm. Table 1 provides an example of such a tuple. This pattern is used by commercial search engines, e.g.,

Table 1: Example question and the answer sentence from the SQuAD dataset [20].

| Question | Which guitarist inspired Queen? | | | | |
|-----------------|---|--|--|--|--|
| Answer Sentence | Queen drew artistic influence from British rock acts of the 60s [] in addition to American guitarist Jimi Hendrix , with Mercury also inspired by the gospel singer Aretha Franklin. | | | | |
| Answer Key | Jimi Hendrix | | | | |

Google's featured snippets⁴ or Bing Distill answers [21], where the most important parts of the answer are highlighted or calledout separately. Additionally, there are datasets available for researchers to study text-based QA, such as MS MARCO [22] or the Stanford Question-Answering Dataset (SQuAD) [20], which we use in this paper.

When providing an answer to a user's query on display or screen, it is possible to use visual cues, such as highlighting or bolding of key answer parts or related terms, which may ease and speed up comprehension of the answer. In contrast, when serving voice-only answers, one could employ prosody modifications to the speech to cue the user about the key answer parts.

The problem of identifying key parts is an active area of research in QA and is beyond the scope of the current work. Note that, unlike human-curated datasets mentioned above, the quality of the automatically extracted answer keys may not be high enough for them to be surfaced as stand-alone answers in a production system. Without the context of the entire sentence, the risk of misleading the user by a low-quality short answer is high. This potential risk motivates our work on how to *emphasize* the key part of the answer when presented via voice.

We propose to ask *crowd workers* to evaluate the prosody modifications. Given a *question* and verbalization of a corresponding *answer sentence* (see Figure 1), crowd workers need to give feedback on the quality of the audio response as well as identify the phrase in the audio that corresponds to the answer key (see the Evaluation section below).

We hypothesize that highlighting the key answer part by modifying the prosody during the audio generation step, makes it easier for the worker to understand the answer, potentially at the expense of naturalness of the audio.

Prosody modification. We perform four different prosody modifications in the Text-to-Speech (TTS) generation:

- pause: inserted before and after the key answer part;
- rate: the speaking rate of the answer key is decreased;
- **pitch**: the key answer part is spoken in a higher pitch than the rest of the answer sentence;
- emphasis: the answer key is spoken with prominence, which is typically implemented as a combination of prosody modifications such as speaking rate and pitch.

For instance, the following text input for a TTS engine generates an audio response with **rate** prosodic modification for the example in Table 1:

The TTS generated audio with no intervention is used as a baseline against the corresponding TTS system.

Collection of judgments. The judgments were collected using the Figure Eight crowdsourcing platform (http://www.figure-eight.com).⁵ Figure 1 shows a question-response pair as presented in the crowdsourcing interface. The platform randomly assigned tasks to workers, restricting to residents of English-speaking countries.

Evaluation. We study the following four explicit dimensions to evaluate the utility of highlighting via prosody modifications and naturalness of the audio response: *informativeness* (how satisfactorily the audio-response answers the user's question on the scale of 0 to 4), *elocution* (whether the words in the full

⁴https://blog.google/products/search/ reintroduction-googles-featured-snippets

⁵All experiments were performed under Ethics Application BSEH 10-14 at RMIT University.

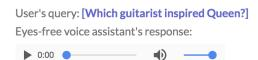


Figure 1: Question and audio response as presented to crowd workers

answer sentence were pronounced correctly, 0 to 2), presence of unwarranted interruptions (0 or 1), appropriateness of the audio length (-1 to 1). These dimensions are based on the guidelines for evaluating speech in the Google Assistant, [23] and the exact version used for crowdsourcing, along with the dataset and judgments collected can be accessed at https: //github.com/rmit-ir/clef2019-prosody. In addition to collecting the aforementioned judgments, we also calculate one objective measure, the correctness of the workers' typed answer key. To compute correctness, we compare the answer key typed by the worker against the given short answer from the dataset (what we treat as the gold answer key for highlighting). We convert both into a Metaphone representation [24] to account for typos and misheard words, and then compute the difference using the Ratcliff-Obershelp algorithm [25]. The correctness value ranges from 0 to 1.

Quality control. To detect whether a worker is reliable, we use two different types of *test questions*: (i) we ask the worker to type in the short answer after listening to the full audio and then compare the provided short answer against the ground-truth, and (ii) we include questions that are off-topic and do not contain an answer. In the first case, we filter out workers who achieve answer *correctness* below 0.5 while in the second case we expect the worker to give the lowest rating on the *informativeness* scale.

4. Experimental Setup

In our study, we use question/answer pairs from the widely used SQuAD question-answering dataset [20]. The SQuAD dataset consists of crowdsourced questions related to a set of Wikipedia articles. Each Wikipedia article is split into paragraphs, and each paragraph has a set of questions. Answers to those questions correspond to text segments of the corresponding paragraph. In our experiments, the paragraph is fed to a TTS to generate the audio response and the ground truth answers are used to highlight the key part of it.

In particular, for our set of experiments, we used the first 300 Wikipedia articles and their corresponding question/audio pairs. We further split these 300 articles into four groups of 75 question/audio pairs (one group per modification: pause, rate, pitch, and emphasis). Choosing different questions for each prosody modification reduces the chance that each crowd worker is exposed to the same question multiple times, something that we cannot easily enforce in the crowdsourcing platform we used. We then generated the audio of the baseline and modified versions of the answer sentence. Three crowd workers rated each of the resulting question/audio pairs.

We use two different TTS platforms in our experiments: IBM Watson [26] and Google Wavenet [27], accessed at https://ibm.com/watson/services/text-to-speech and https://cloud.google.com/text-to-speech respectively. The settings are

Table 2: Prosody modification settings: strength parameter of the
break> SSML tag, rate / pitch parameters of of <emphasis>.

| TTS engine | Voice | pause | rate | pitch | emphasis |
|---------------|-------------------|-------|----------------|-------|---------------|
| IBM Google | Lisa Wavenet-F | _ | x-slow slow | _ | n/a strong |

summarized in Table 2.6 Note that these settings are chosen ad-hoc based on the subjective perception of the authors and test runs. The perceived size of the effect depends on the TTS engine and voice used, as well as on the sentence being modified. We leave the optimization of the level of prosodic modifications for future work.

After removing judgments used for quality control, we have 1,454 rows of judgments for the IBM engine from 99 workers for 450 question-audio pairs (75 for each of the three modifications (pause, rate, pitch), plus an equal number of baseline pairs); 1,820 rows of judgments for the Google TTS engine from 85 workers for 600 question-audio pairs (75 for each of the four modifications, plus an equal number of baseline pairs).

The agreement between crowd workers is rather low when measured by Krippendorff's alpha as seen in Table 3, especially for *elocution* and *interruption* scores (e.g., only for **pauses** modification did we have meaningful agreement for *interruption* score). For *informativeness* and *length* the scores are low, but are comparable with similar crowdsourcing judgment collections [29]. When it comes to majority agreement, however, it was substantially high across all dimensions/modifications/voices, meaning that two out of three workers selected the same rating label for almost all items.

Judgments are treated as Likert scale and, in case of *length*, the absolute value is taken, effectively making it binary ("OK" vs. "too short or too long"). We use the median to aggregate judgments per item. Given that the ratings are not on the interval scale, we use the Wilcoxon signed-rank test [30] on a per-item level to report statistical significance. We use * (**) to indicate statistical significance with p < 0.05 (p < 0.01 respectively). Equivalent results were obtained when the t-test and/or average instead of median was used.

5. Results and Discussion

This section is structured as follows. First we discuss the results of the audio modifications against the baseline audio which had no modifications for all the different question answering pairs (§5.1). Then we investigate the differences for question answering pairs where the key answer part was short (§5.2), where the answer sentence was long (§5.3), and finally we analyze the offset of the answer key from the end of answer sentence (§5.4).

5.1. General Results

Table 4 shows the difference in terms of the judgments obtained for the proposed prosody modifications, using the two TTS systems, against the baseline for each corresponding TTS system, without prosody modification. We only report the difference in the score given by the raters (absolute numbers) to avoid a direct comparison between two commercial systems. Note also

⁶The emphasis feature is currently only available in the Google TTS and the implementation details are not specified in the SSML standard [28] nor the documentation.

Table 3: Krippendorff's α and ratio of items where majority of the raters agree on the rating; ranges given for different modifications.

| score | α (IBM) | α (Google) | majority (IBM) | majority (Google) |
|-----------------|----------------|-------------------|----------------|-------------------|
| informativeness | 0.270.31 | 0.060.22 | 0.840.87 | 0.790.89 |
| elocution | 0.150.27 | -0.040.08 | 0.870.97 | 0.991.00 |
| interruption | 0.000.08 | -0.010.12 | 0.991.00 | 1.001.00 |
| length | 0.270.37 | 0.170.43 | 0.970.99 | 0.991.00 |

that the results are not comparable across two systems because the prosody modifications with the same name have a noticeably different effect on them.

The main pattern that emerges from the data is an increase in informativeness and correctness, and a decrease in speech quality through naturalness, as captured by *elocution* or *interruption* ratings. Interestingly, only **rate** modification was deemed to significantly hurt elocution and no significant *length* change were reported. As expected, workers identified more unexpected *interruptions* when **pauses** are used to highlight the answer keys in both TTS engines.

Note, that there were also *interruptions* reported for other modifications in the Google TTS engine. This is due to the peculiarity of that engine, which always adds sentence breaks—and therefore small pauses—around prosody> and <emphasis> tags. We expect that once that issue is resolved, no interruptions will be reported.

We also observe that our prosody modifications either improve or leave the *correctness* score unchanged, and most of them—although not all—are perceived by workers as more useful for the job of identifying the answer (*informativeness*).

Next, we look at whether particular prosody modifications are especially effective (or not) on specific slices of the data. We do it by splitting the data by the median length of the key answer part and its median position in the answer sentence, thereby roughly halving the data into two similarly-sized slices in each case. Table 5 demonstrates how different prosody modifications strategies perform depending on the length of the short answer. Table 6 shows the split by the *sentence* length. Finally, Table 7 shows how results change depending on the short answer offset from the end of the support sentence. Both offset and length were measured in number of words, but similar results were obtained when measuring the number of characters.

5.2. Answer Key Length

As we can see from Table 5, **rate** change in the IBM engine is perceived to increase *informativeness* for shorter keys, while **pitch** appears to work better for the longer ones. For the Google engine, we observe a similar pattern for **pauses** which are very effective for emphasizing short answer keys. However, pauses has a negative effect when the answer keys are longer, as measured by both subjective (*informativeness*) and objective (*correctness*) scores. On the other hand, **emphasis**, has a positive effect on both slices. We also see that the effect mentioned above of unwanted interruptions in the Google engine is not noticeable when longer phrases are emphasized. Note that the implementations differ between TTS engines, especially for **rate** and **pitch** settings where we were unable to exactly match the perceived strength of the modifications in two engines.

5.3. Answer Sentence Length

Table 6 shows similar breakdown, in this case by the length of the answer sentence.

We can see that long answer sentences are naturally hard to digest which leads to lack of statistical significance in the *informativeness* and *correctness* scores. For the short sentences we see a picture similar to the overall results presented in Table 4, but the **rate** modification of the IBM engine now statistically significantly improves *informativeness* and *correctness* (p < 0.05).

5.4. Answer Key Offset From the End of the Sentence

Finally, Table 7 shows a breakdown by the offset to the end of the answer sentence. Intuitively, when the answer key is closer to the end of the audio, it should be easier to understand. For these answers we observed only weak significant improvement of the **rate** modification for the IBM engine as measured by *correctness* and, to a certain extent, by *informativeness*. On the same slice the Google engine benefits from both **rate** and **emphasis** modifications as measured by both *informativeness* and *correctness*.

Overall, the **emphasis** modification in the Google engine obtains the highest (and statistically significant) gain in terms of *informativeness* and *correctness* (see Figure 2 for a visual representation of the distribution shift). That means that the combination of prosody modifications developed by the engineers of this feature outperforms modifications of just one dimension. Further exploration of how to combine these modifications needs to be done.

6. Conclusions

We investigate how prosody modifications can help users to identify answers from audio responses in a question answering setting. To answer our first research question (RQ1) we conclude that, yes, the proposed crowdsourcing setup is viable and gives an actionable breakdown of quality dimensions. To our knowledge, this is the first experiment that validates the use of a crowdsourcing methodology to analyze prosody modification in voice-only question answering.

Answering our second research question (**RQ2**), we show that emphasizing the answer—via lowering speaking rate and simultaneously increasing pitch—provides subjectively more informative responses and makes workers more effective in identifying the answers, at the expense of the naturalness in the audio (interruptions), which is an artifact of a particular implementation.

Finally, to answer the last research question (RQ3) we conclude that the sentences where the key part is found closer to the end, are more likely to get benefit from audio transformations for highlighting the answer key. In general, however, different highlighting techniques work best on different answer slices.

The near future work includes further studies to find the

⁷We selected maximum strength for **rate** and **pitch** in the IBM TTS engine, but the settings with the same labels in the Google TTS were subjectively too strong and unnatural, so we chose to tune them down.

Table 4: Difference relative to the baseline (no modifications); absolute value. The higher the better for *informativeness*, *correctness*, and *elocution* (\uparrow); the lower the better for *interruption* and *length* (\downarrow).

| | $informativeness \uparrow$ | correctness† | elocution† | $interruption \downarrow$ | $length \downarrow$ |
|----------|----------------------------|--------------|------------|---------------------------|---------------------|
| IBM | | | | | |
| pauses | -0.21 | +0.04 | -0.03 | +0.37** | +0.08 |
| rate | +0.26 | +0.02 | -0.24** | +0.03 | +0.03 |
| pitch | +0.02 | -0.03 | -0.11 | +0.01 | -0.03 |
| Google | | | | | |
| pauses | +0.21 | +0.09 | -0.04 | +0.15** | +0.00 |
| rate | +0.22 | +0.07 | -0.18** | +0.18** | +0.03 |
| pitch | -0.03 | +0.08 | +0.08 | +0.13** | +0.07 |
| emphasis | +0.87** | +0.28** | -0.07 | +0.13** | -0.07 |

Table 5: Difference relative to the baseline (no modifications); absolute value. Short answer keys are equal in length or shorter than the median ones (two words), while long is the rest.

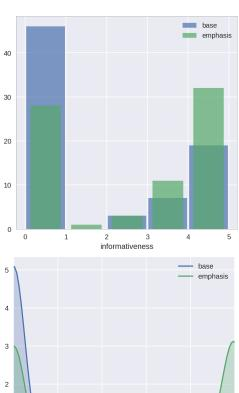
| | $informativeness \uparrow$ | correctness† | elocution† | $interruption \downarrow$ | length↓ | | |
|-------------------------|----------------------------|--------------|-------------|---------------------------|---------|--|--|
| IBM (short answer keys) | | | | | | | |
| pauses | -0.12 | +0.09 | -0.05 | +0.37** | +0.16 | | |
| rate | +0.48 | +0.07 | -0.16 | +0.00 | -0.10 | | |
| pitch | -0.14 | -0.08 | -0.06 | +0.02 | -0.05 | | |
| IBM (long | answer keys) | | | | | | |
| pauses | -0.33 | -0.03 | +0.00 | +0.36** | -0.03 | | |
| rate | -0.02 | -0.05 | -0.35^{*} | +0.06 | +0.20 | | |
| pitch | +0.24 | +0.05 | -0.18 | +0.00 | -0.02 | | |
| Google (she | ort answer keys) | | | | | | |
| pauses | +1.09** | +0.27** | -0.07 | +0.19** | -0.05 | | |
| rate | +0.11 | +0.08 | -0.19** | +0.25** | +0.03 | | |
| pitch | -0.05 | +0.10 | +0.02 | +0.16** | +0.07 | | |
| emphasis | +0.54 | $+0.21^*$ | -0.12 | +0.17** | -0.05 | | |
| Google (lor | Google (long answer keys) | | | | | | |
| pauses | -0.97^* | -0.16^* | +0.00 | +0.09 | +0.06 | | |
| rate | +0.38 | +0.06 | -0.16^* | +0.09 | +0.03 | | |
| pitch | +0.00 | +0.05 | +0.16 | +0.10 | +0.06 | | |
| emphasis | +1.26** | +0.36** | +0.00 | +0.09 | -0.09 | | |

Table 6: Difference between the baseline (without modifications) and the various prosody modification and various answer sentence lengths. Short sentences are equal in length or shorter than the median sentence (measured by the number of words), long is the rest.

| | $informativeness \uparrow$ | correctness† | elocution↑ | interruption↓ | length↓ | |
|-------------------------|----------------------------|--------------|------------|---------------|-----------|--|
| IBM (short sentences) | | | | | | |
| pauses | -0.47 | -0.05 | -0.01 | +0.35** | +0.24* | |
| rate | $+0.98^*$ | $+0.17^*$ | -0.35** | +0.03 | -0.19^* | |
| pitch | +0.04 | -0.01 | -0.13 | +0.02 | +0.04 | |
| IBM (long | sentences) | | | | | |
| pauses | +0.10 | +0.14 | -0.04 | +0.39** | -0.10 | |
| rate | -0.23 | -0.09 | -0.17 | +0.02 | +0.18 | |
| pitch | -0.02 | -0.06 | -0.06 | +0.00 | -0.19 | |
| Google (she | Google (short sentences) | | | | | |
| pauses | +0.32 | +0.06 | +0.03 | $+0.12^*$ | +0.03 | |
| rate | +0.48 | +0.17 | -0.30** | +0.33** | +0.04 | |
| pitch | +0.00 | +0.12 | -0.02 | $+0.11^*$ | +0.09 | |
| emphasis | +0.96** | $+0.32^{**}$ | -0.09 | +0.13** | -0.09 | |
| Google (long sentences) | | | | | | |
| pauses | +0.12 | +0.11 | -0.10 | +0.17** | -0.02 | |
| rate | +0.08 | +0.02 | -0.11^* | +0.10* | +0.03 | |
| pitch | -0.07 | +0.00 | +0.24** | $+0.17^*$ | +0.03 | |
| emphasis | +0.64 | +0.19 | +0.00 | +0.14 | +0.00 | |

Table 7: Difference relative to the baseline (no modifications); absolute value. "Easy" answers have answer key positioned at equal or less than median offset from the sentence end, while "hard" are the rest.

| | $informativeness \uparrow$ | correctness† | elocution† | $interruption \downarrow$ | length↓ |
|---------------|----------------------------|--------------|------------|---------------------------|---------|
| IBM (easy) | | | | | |
| pauses | +0.02 | +0.08 | -0.05 | +0.31** | +0.06 |
| rate | +0.60 | $+0.12^*$ | -0.26^* | +0.06 | -0.03 |
| pitch | -0.20 | -0.08 | -0.10 | +0.02 | +0.01 |
| IBM (hard) | | | | | |
| pauses | -0.53 | -0.02 | +0.00 | +0.45** | +0.11 |
| rate | -0.02 | -0.07 | -0.23^* | +0.00 | +0.07 |
| pitch | +0.28 | +0.04 | -0.12 | +0.00 | -0.09 |
| Google (easy) | | | | | |
| pauses | +0.61 | $+0.15^*$ | -0.07 | +0.15** | -0.04 |
| rate | +1.01** | +0.24** | -0.15^* | +0.19** | -0.07 |
| pitch | +0.09 | +0.08 | +0.07 | +0.14* | +0.12 |
| emphasis | +1.23** | +0.35** | -0.16 | +0.13* | -0.03 |
| Google (hard) | | | | | |
| pauses | -0.41 | -0.02 | +0.00 | +0.14* | +0.07 |
| rate | -0.49 | -0.07 | -0.20** | +0.17** | +0.13 |
| pitch | -0.19 | +0.07 | +0.09 | +0.12* | +0.00 |
| emphasis | +0.61 | $+0.23^{*}$ | +0.00 | +0.14* | -0.09 |



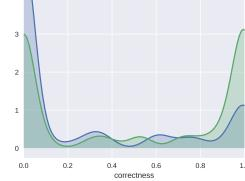


Figure 2: Distributions of the *informativeness* (above) and *correctness* (below) of the audio with emphasis (red narrow bars) vs. the baseline (blue wider bars). Higher scores are better.

optimal combination of prosody modification to highlight answers in a given audio response depending on the different answer features (and possibly on the user features). Another open question for future work is to better understand how modifying the prosody impacts the users' comprehension and satisfaction in a more general context, such as when users are not asked to extract answers.

7. References

- [1] S. Love, *Understanding Mobile Human-Computer Interaction*. Butterworth-Heinemann, 2005.
- [2] F. Weng, L. Cavedon, B. Raghunathan, D. Mirkovic, H. Cheng, H. Schmidt, H. Bratt, R. Mishra, S. Peters, S. Upson et al., "A Conversational Dialogue System for Cognitively Overloaded Users," in Proceedings of the Eighth International Conference on Spoken Language Processing, 2004.
- [3] J. R. Trippas, D. Spina, L. Cavedon, H. Joho, and M. Sanderson, "Informing the Design of Spoken Conversational Search," in CHIIR'18 Proceedings of the ACM SIGIR Conference on Human Information Interaction and Retrieval, 2018, pp. 32–41.
- [4] K. Filippova, E. Alfonseca, C. A. Colmenares, L. Kaiser, and O. Vinyals, "Sentence Compression by Deletion with LSTMs," in *EMNLP*. ACL, 2015, pp. 360–368.
- [5] E. W. D. Whittaker, J. Mrozinski, and S. Furui, "Factoid Question Answering with Web, Mobile and Speech Interfaces," in *Proceedings of NAACL'06*, 2006, pp. 288–291.
- [6] T. Mishra and S. Bangalore, "Qme!: A Speech-based Question-answering System on Mobile Devices," in *Proceedings* of NAACL'10, 2010, pp. 55–63.
- [7] P. Rosso, L. Hurtado, E. Segarra, and E. Sanchis, "On the Voice-Activated Question Answering," *IEEE Transactions on Systems, Man, and Cybernetics, Part C (Applications and Reviews)*, vol. 42, no. 1, pp. 75–85, 2012.
- [8] A. J. Kumar, C. Schmidt, and J. Köhler, "A Knowledge Graph-Based Speech Interface for Question Answering systems," *Speech Communication*, vol. 92, pp. 1–12, 2017.
- [9] J. Lai and N. Yankelovich, "Speech Interface Design," in Encyclopedia of Language & Linguistics (Second Edition), K. Brown, Ed. Elsevier, 2006, pp. 764–770.

- [10] B. Arons, "SpeechSkimmer: A System for Interactively Skimming Recorded Speech," ACM TOCHI, vol. 4, no. 1, pp. 3–38, 1997.
- [11] F. Hinterleitner, C. Norrenbrock, and S. Möller, "Is Intelligibility Still the Main Problem? A Review of Perceptual Quality Dimensions of Synthetic Speech," in *Eighth ISCA Workshop on Speech Synthesis*, 2013.
- [12] A. A. Sanderman and R. Collier, "Prosodic phrasing and comprehension," *Language and Speech*, vol. 40, no. 4, pp. 391–409, 1997.
- [13] A. Cutler and D. J. Foss, "On the Role of Sentence Stress in Sentence Processing," *Language and Speech*, vol. 20, pp. 1–10, 1977
- [14] L. B. Astheimer and L. D. Sanders, "Predictability Affects Early Perceptual Processing of Word Onsets in Continuous Speech," *Neuropsychologia*, vol. 49, pp. 3512–3516, 2011.
- [15] J. Cole, Y. Mo, and M. Hasegawa-Johnson, "Signal-based and Expectation-based Dactors in the Perception of Prosodic Prominence," *Laboratory Phonology*, vol. 1, pp. 425–452, 2010.
- [16] S. Kakouros and O. Räsänen, "Perception of sentence stress in speech correlates with the temporal unpredictability of prosodic features," *Cognitive Science*, vol. 40, no. 7, pp. 1739–1774, 2016.
- [17] A. Pannekamp, U. Toepel, K. Alter, A. Hahne, and A. D. Friederici, "Prosody-driven Sentence Processing: An Event-related Brain Potential Study," *Journal of Cognitive Neuroscience*, vol. 17, pp. 407–421, 2005.
- [18] K. G. Bailey and F. Ferreira, "Disfluencies Affect the Parsing of Garden-path Sentences," *Journal of Memory and Language*, vol. 49, no. 2, pp. 183–200, 2003.
- [19] M. Corley and R. J. Hartsuiker, "Why Um Helps Auditory Word Recognition: The Temporal Delay Hypothesis," *PLOS ONE*, vol. 6, no. 5, pp. 1–6, 05 2011.
- [20] P. Rajpurkar, J. Zhang, K. Lopyrev, and P. Liang, "SQuAD: 100,000+ Questions for Machine Comprehension of Text," in EMNLP, 2016.
- [21] B. Mitra, G. Simon, J. Gao, N. Craswell, and L. Deng, "A Proposal for Evaluating Answer Distillation from Web Data," in Proceedings of the SIGIR 2016 WebQA Workshop, 2016.
- [22] T. Nguyen, M. Rosenberg, X. Song, J. Gao, S. Tiwary, R. Majumder, and L. Deng, "MS MARCO: A Human Generated MAchine Reading Comprehension Dataset," arXiv preprint arXiv:1611.09268, 2016.
- [23] E. Alfonseca, "Evaluation of Speech for the Google Assistant," https://ai.googleblog.com/2017/12/ evaluation-of-speech-for-google.html, 2017.
- [24] L. Philips, "The Double Metaphone Search Algorithm," *C/C++ Users Journal*, vol. 18, no. 6, pp. 38–43, 2000.
- [25] J. W. Ratcliff and D. E. Metzener, "Pattern Matching: the Gestalt Approach," *Dr. Dobb's Journal*, vol. 13, no. 7, p. 46, 1988.
- [26] A. Sorin, S. Shechtman, and A. Rendeli, "Semi Parametric Concatenative TTS with Instant Voice Modification Capabilities," *Proceedings of INTERSPEECH 2017*, pp. 1373–1377, 2017.
- [27] A. Van Den Oord, S. Dieleman, H. Zen, K. Simonyan, O. Vinyals, A. Graves, N. Kalchbrenner, A. Senior, and K. Kavukcuoglu, "Wavenet: A generative Model for Raw Audio," arXiv:1609.03499, 2016.
- [28] W3C, "Speech Synthesis Markup Language (SSML) Version 1.1," https://www.w3.org/TR/speech-synthesis11/, 2010, accessed: 2019-01-30.
- [29] A. Chuklin and M. de Rijke, "Incorporating Clicks, Attention and Satisfaction into a Search Engine Result Page Evaluation Model," in CIKM, 2016.
- [30] F. Wilcoxon, "Individual Comparisons by Ranking Methods," *Biometrics Bulletin*, vol. 1, no. 6, pp. 80–83, 1945.