# Enhanced low-energy $\gamma$ -decay strength of $^{70}$ Ni and its robustness within the shell model

A. C. Larsen, <sup>1,\*</sup> J. E. Midtbø, <sup>1,†</sup> M. Guttormsen, <sup>1</sup> T. Renstrøm, <sup>1</sup> S. N. Liddick, <sup>2,3</sup> A. Spyrou, <sup>2,4,5</sup> S. Karampagia, <sup>2</sup> B. A. Brown, <sup>2,4</sup> O. Achakovskiy, <sup>6</sup> S. Kamerdzhiev, <sup>7</sup> D. L. Bleuel, <sup>8</sup> A. Couture, <sup>9</sup> L. Crespo Campo, <sup>1</sup> B. P. Crider, <sup>2,10</sup> A. C. Dombos, <sup>2,4,5</sup> R. Lewis, <sup>2,3</sup> S. Mosby, <sup>9</sup> F. Naqvi, <sup>2</sup> G. Perdikakis, <sup>11,2,5</sup> C. J. Prokop, <sup>2</sup> S. J. Quinn, <sup>2,4,5</sup> and S. Siem<sup>1</sup>

<sup>1</sup>Department of Physics, University of Oslo, N-0316 Oslo, Norway

<sup>2</sup>National Superconducting Cyclotron Laboratory, Michigan State University, East Lansing, Michigan 48824, USA

<sup>3</sup>Department of Chemistry, Michigan State University, East Lansing, Michigan 48824, USA

<sup>4</sup>Department of Physics and Astronomy, Michigan State University, East Lansing, Michigan 48824, USA

<sup>5</sup>Joint Institute for Nuclear Astrophysics, Michigan State University, East Lansing, Michigan 48824, USA

<sup>6</sup>Institute of Physics and Power Engineering, 249033 Obninsk, Russia

<sup>7</sup>National Research Centre Kurchatov Institute, 123182 Moscow, Russia

<sup>8</sup>Lawrence Livermore National Laboratory, Livermore, California 94551, USA

<sup>9</sup>Los Alamos Neutron Science Center, Los Alamos National Laboratory, Los Alamos, New Mexico 87545, USA

<sup>10</sup>Department of Physics and Astronomy, Mississispip State University, Mississippi State, MS 39762, USA

<sup>11</sup>Department of Physics, Central Michigan University, Mount Pleasant, Michigan, 48859, USA

(Dated: May 23, 2018)

Neutron-capture reactions on very neutron-rich nuclei are essential for heavy-element nucleosynthesis through the rapid neutron-capture process, now shown to take place in neutron-star merger events. For these exotic nuclei, radiative neutron capture is extremely sensitive to their  $\gamma$ -emission probability at very low  $\gamma$  energies. In this work, we present measurements of the  $\gamma$ -decay strength of <sup>70</sup>Ni over the wide range  $1.3 \le E_{\gamma} \le 8$  MeV. A significant enhancement is found in the  $\gamma$ -decay strength for transitions with  $E_{\gamma} < 3$  MeV. At present, this is the most neutron-rich nucleus displaying this feature, proving that this phenomenon is not restricted to stable nuclei. We have performed E1-strength calculations within the quasiparticle time-blocking approximation, which describe our data above  $E_{\gamma} \simeq 5$  MeV very well. Moreover, large-scale shell-model calculations indicate an M1 nature of the low-energy  $\gamma$  strength. This turns out to be remarkably robust with respect to the choice of interaction, truncation and model space, and we predict its presence in the whole isotopic chain, in particular the neutron-rich  $^{72,74,76}$ Ni.

## I. INTRODUCTION

One of the most intriguing and long-standing scientific quests is the understanding of the fundamental building blocks in nature. Indeed, new paradigms have been established as new and improved measurements have been made available. A striking example is the standard model of particle physics [1], proven to be extremely robust and predictive. On the nuclear scale, significant progress has been made as well, but a unified theory describing all facets of nuclear structure and dynamics for all nuclei is still lacking (see, e.g., Ref. [2]).

A particularly challenging task is to properly describe nuclear properties in the energy regime where the average spacing, D, between the available quantum states is still larger than the width  $\Gamma$  of the state, but so small that conventional spectroscopy is impractical or nearly impossible. This region, generally known as the *quasi-continuum*, is of particular interest for studying nuclear dynamics such as breaking of nucleon-Cooper pairs [3], as well as  $\gamma$ -decay resonances (see, *e.g.*, Refs. [4–7] and references therein).

In addition to the pure nuclear-structure motivation, the quasi-continuum is of vital importance to properly describe and understand the creation of elements heavier than iron [8, 9], which has been identified as one of the "Eleven Science"

Questions for the New Century" [10]. A clear signature of the rapid neutron-capture process (r-process) has finally been observed: Gravitational waves from a neutron-star merger event were observed with the Advanced LIGO and Advanced Virgo detectors [11], and electromagnetic counterparts show that the r-process has indeed taken place in this event [12]. Our detailed understanding of the r-process is, however, still largely hampered by the lack of crucial nuclear-physics input, such as masses,  $\beta$ -decay probabilities, and radiative neutron-capture,  $(n, \gamma)$ , rates [9].

Two of the needed nuclear properties for understanding nuclear dynamics in the quasi-continuum as well as calculating astrophysical  $(n, \gamma)$  reaction rates are the nuclear level density (NLD) and the  $\gamma$ -strength function ( $\gamma$ SF). The former is simply the average number of quantum levels per energy bin as a function of excitation energy, while the latter is a measure of the *average*, reduced  $\gamma$ -decay probability. The  $\gamma$ SF is dominated by the *E*1 Giant Dipole Resonance (GDR, *e.g*, Refs. [13, 14]).

In recent years, an unexpected enhancement in the  $\gamma$ SF at low  $\gamma$  energies ( $E_{\gamma} < 3-4$  MeV) has been observed in many fp-shell and medium-mass nuclei (e.g., Refs. [15–19]), with  $^{138-140}$ La [20, 21] and  $^{151,153}$ Sm [22] being the heaviest so far. The multipolarity of this low-energy enhancement, referred to as the *upbend* in the following, has been experimentally verified to be of dipole type [16, 22, 23]. However, theoretical attempts to describe the upbend differ on the underlying mechanism and electromagnetic character. The authors of Ref. [24] find an enhancement in the theoretical E1

<sup>\*</sup>Electronic address: a.c.larsen@fys.uio.no

<sup>†</sup>Electronic address: j.e.midtbo@fys.uio.no

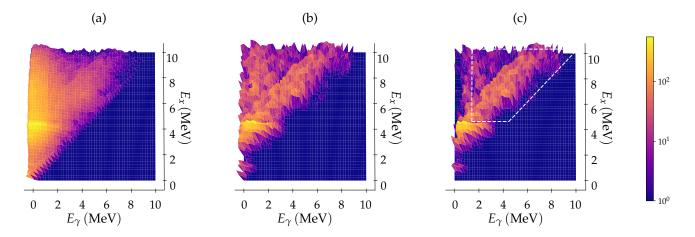


FIG. 1: (Color online) (a)  $^{70}$ Ni raw  $\gamma$  spectra versus  $E_x$ ; (b) unfolded  $\gamma$  spectra corrected for the SuN response functions for both  $E_{\gamma}$  and  $E_x$ ; (c) distribution of primary  $\gamma$  rays for each  $E_x$  bin. The dashed lines show the region used for the analysis. The pixels are 200 keV wide.

strength, while shell-model approaches [25–27] demonstrate a large low-energy M1 enhancement at high excitation energies. Shell model calculations including both E1 and M1 components confirm the M1 upbend, but also predict the E1  $\gamma$ SF to be constant for low energies [28]. A recent experiment on  $^{56}$ Fe, although hampered by limited statistics, indicates that the low-energy enhancement could be a mix of both components, with a small magnetic bias between 1.5 and 2 MeV [29].

Turning to the r-process, the presence of an upbend could increase the astrophysical  $(n, \gamma)$  reaction rates up to  $\sim 2$  orders of magnitude for very neutron-rich nuclei [30]. Prompt neutron-star merger ejecta correspond to a cold and neutron-rich r-process where an  $(n, \gamma) - (\gamma, n)$  equilibrium will never be established [9, 31]. Hence,  $(n, \gamma)$  rates will have a significant impact on the r-process reaction flow and final abundance distribution. It is therefore crucial to understand the nature of this upbend and search for its presence in nuclei far from stability.

In this article, we present NLD and  $\gamma$ SF measurements of the neutron-rich nucleus  $^{70}$ Ni, using the newly developed  $\beta$ -Oslo method [32, 33]. Furthermore, we have calculated the E1 strength within the quasiparticle time-blocking approximation (QTBA), and performed large-scale shell-model (SM) calculations for a wide range of effective interactions and model spaces, exploring the M1 strength within this framework. We find that the upbend is indeed explained by the shell-model calculations, and we predict its presence in the whole isotopic chain, in particular the neutron-rich  $^{72,74,76}$ Ni.

# II. EXPERIMENTAL DETAILS AND DATA ANALYSIS

The experiment has already been described in Refs. [33–35]; a brief summary is given in the following. The experiment was conducted at the National Superconducting Cyclotron Laboratory, Michigan State University, where <sup>70</sup>Co

fragments were produced from a primary beam of 86Kr with energy 140 MeV/A impinging on a  $\approx 400 \text{ mg/cm}^2$  Be target and selected with the A1900 fragment separator [36]. The fragments were implanted in a double-sided silicon strip detector (DSSD) of 1-mm thickness mounted in the center of the Summing NaI (SuN) total absorption spectrometer [37]. SuN is a large-volume barrel consisting of eight optically isolated segments, providing information on the individual  $\gamma$  rays, while the sum of all detected  $\gamma$  rays gives the initial excitation energy of the daughter nucleus. Coincidences between  $\beta^$ particles and the fragment were determined by the DSSD using the implantation and  $\beta$ -decay pixel positions in the DSSD and absolute times of the signals. The  $\gamma$  rays measured with SuN were gated on the implantation- $\beta$ -decay events to obtain the  $\gamma$ -ray spectra of the daughter nuclei. The summing efficiency of SuN varies with  $\gamma$  multiplicity and initial excitation energy, and is, on average,  $\approx 25 - 30\%$ .

The individual  $\gamma$ -ray spectra versus the summed  $\gamma$ -ray energies (*i.e.*, initial excitation energy  $E_x$ ) of <sup>70</sup>Ni are shown in Fig. 1a; the total number of counts are about 72,000. The  $\gamma$  spectra were unfolded along the  $E_{\gamma}$  axis with the technique described in Ref. [38] using SuN response functions generated with GEANT4 [39, 40] simulations of the full setup. Furthermore, due to the possibility of incomplete summing and a high-energy tail induced by electrons from the  $\beta$ -decay ( $Q_{\beta} = 12.3$  MeV), we have also developed an unfolding technique for the summed  $\gamma$ -rays. This technique is based on the one in Ref. [38] and will be presented thoroughly in a forthcoming article [41]. The resulting unfolded matrix is shown in Fig. 1b.

After unfolding, the distribution of primary  $\gamma$  rays for each 200-keV  $E_x$  bin was extracted by an iterative subtraction technique described in detail in Refs. [42, 43]. The basic principle behind this technique is that, for a given excitation-energy bin  $E_j$ , the distribution of the first-emitted  $\gamma$  rays (*i.e.* branchings) is determined by subtracting the  $\gamma$ -ray spectra from the lower excitation-energy bins  $E_{i < j}$ . This is true if, for a given  $E_x$  bin,

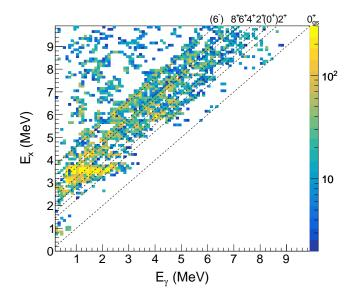


FIG. 2: (Color online) Matrix of primary  $\gamma$  rays as a function of excitation energy. The dashed lines show the direct decay to the low-energy levels marked with their spin/parity assignment (see text). The bin width is 100 keV both on the  $\gamma$ -ray and  $E_x$  axis.

approximately the same spin distribution is populated directly from the  $\beta$ -decay and by the  $\gamma$  decay into this bin from above.

Previous experiments have shown that the ground-state spin/parity of  $^{70}$ Co is  $(6^-, 7^-)$  [44, 45]. Assuming a spin/parity of  $6^-$ , the  $\beta$ -decay will mainly populate levels with spin/parity  $5^-, 6^-, 7^-$  in the initial  $E_x$  bins through Gamow-Teller transitions. With one dipole  $\gamma$  transition either of electric or magnetic type, the spins populated in the underlying bins are J = 4 - 8 (both parities). On the other hand, if the <sup>70</sup>Co ground state has spin/parity 7<sup>-</sup>, the initial levels of  $^{70}$ Ni will have spin/parity  $6^-, 7^-, 8^-$ , and the final levels following one dipole transition will be J = 5 - 9. Further, although the timing requirements in the data analysis strongly favors population in  $^{70}$ Ni from the short-lived  $\approx 100$ -ms  $(6^-,7^-)$  level in  $^{70}$ Co, a small contribution from the longerlived  $\approx 500$ -ms (3<sup>+</sup>) level could be present. We also note that in a recent study of the decay chain  $^{70}\text{Fe} \rightarrow ^{70}\text{Co} \rightarrow ^{70}\text{Ni}$ by Morales et al. [46], it is suggested that the spin/parity of the longer-lived level could be  $(1^+, 2^+)$ .

In Fig. 2, we display the matrix of primary  $\gamma$  rays for each excitation-energy bin, where the decay to some of the low-energy levels are indicated with the dashed lines. It is obvious that there is no direct decay to the ground state or to the  $(0^+)$  state at 1567 keV [50], as can be expected from an initial spin population of J > 1. Thus, it is doubtful that the long-lived level in  $^{70}$ Co is  $(1^+)$  as indicated as a possibility in Ref. [46]. However, our data are fully consistent with both the suggested  $(2^+)$  [46] and the  $(3^+)$  [44, 50] assignments. We will in the following use  $(2^+, 3^+)$  for the spin/parity assignment of this level. Further, we observe some direct  $\gamma$  decay to the second  $2^+$  level at 1866 keV, as well as a much weaker direct

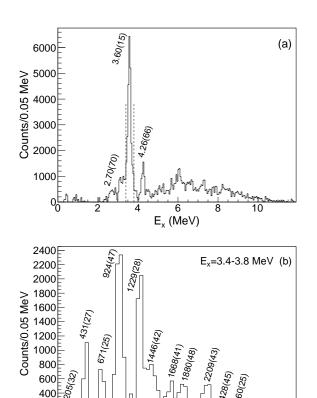


FIG. 3: Projections of the unfolded  $E_x - E_\gamma$  matrix onto (a) the  $E_x$  axis, and (b) the  $E_\gamma$  axis for a gate on  $E_x = 3.4 - 3.8$  MeV (dashed lines in the upper panel). Transitions are labeled with their  $\gamma$ -ray energies in keV.

E<sub>γ</sub> (MeV)

2.5

3.5

200

0.5

 $\gamma$  decay to the first  $2^+$  level at 1259 keV. This indicates that even though the  $\beta$  decay from the  $^{70}$ Co  $(6^-,7^-)$  level is the dominant component, there is also a weaker contribution from the  $(2^+,3^+)$  long-lived state in our data. By inspection of the decay curve, we find that the  $(2^+,3^+)$  contribution is indeed small, of the order of 5-10%.

Moreover, we observe direct  $\gamma$ -decay to the  $4^+$  level at  $E_x=2229$  keV, which could be reached through E1 transitions from  $5^-$  levels, or by M1 transitions from  $3^+$  and  $4^+$  levels populated from the long-lived  $(2^+,3^+)$  state in  $^{70}$ Co. As the strongest decay to the  $4^+$  level is seen at  $E_x\approx 5.4$  and 6.0 MeV, one would expect E1 dominance at such high excitation energies, which is further supported by our calculations presented in Sec. IV. Hence, we find that  $^{70}$ Co most likely has spin/parity  $6^-$  in its ground state, although the  $7^-$  assignment cannot be completely ruled out.

In Fig. 3a we show the projection of the unfolded  $\gamma$ -ray matrix onto the excitation-energy axis. This spectrum represents the distribution of level population in <sup>70</sup>Ni through  $\beta$  decay of <sup>70</sup>Co, and effectively demonstrates that there is no direct population of levels below  $E_x \approx 2.5$  MeV. This proves that there is

no direct feeding from the  $(2^+,3^+)$  level to the low-lying levels. Further, in Fig. 3b, we have projected the unfolded  $\gamma$ -ray matrix onto the  $\gamma$ -energy axis, showing all transitions in the  $\gamma$ -decay cascades for an excitation-energy gate of  $E_x = 3.4 - 3.8$  MeV. This gate includes the cascades from the strongly populated  $(6^-)$  level at 3592 keV stemming from the  $(6^-,7^-)^{70}$ Co ground state, as well as a contribution from the 3510-keV level populated via the  $(2^+,3^+)$  long-lived state. We clearly see strong lines that can be identified (within their uncertainties) to known decay cascades of the  $(6^-)$  level [50], but in addition we see weaker transitions of higher  $\gamma$ -ray energies, which are likely originating from the level at 3510 keV populated from the  $(2^+,3^+)$  level.

For the following analysis and comparison with the theoretical calculations, we would like to stress that there is no major change in the conclusions drawn if the  $(7^-)$  spin/parity assignment turns out to be the correct one. Further, the contribution from the  $(2^+, 3^+)$  level in  $^{70}$ Co is quite small compared to the  $(6^-, 7^-)$  one, as demonstrated by the dominance of decay to higher-spin levels in Figs. 2 and 3b. However, the very strong direct population of the  $(6^-)$  level at 3592 keV and the non-population of lower-lying levels could cause problems in the subtraction technique to obtain the primary  $\gamma$ -ray spectra. Further, considering that the initial levels are dominantly populated from the  $(6^-, 7^-)$  level we will expect, on average, to subtract somewhat too much of  $\gamma$  rays below  $\approx 3$  MeV, as the underlying  $E_x$  bins will contain  $\gamma$  rays from a broader spin range than what is populated directly through the  $\beta$ -decay. Indeed, this is also what we observe in Figs. 1c and 2: the higher-energy primary  $\gamma$  rays are not much affected as they are dominantly primary transitions, but we clearly see that there is a region for  $E_r \approx 7-9$  MeV where there are few low-energy  $\gamma$  rays. This will lead to a poor estimate of the NLD at high excitation energies, but will not hamper the extraction of the γSF.

#### III. RESULTS

Having the distributions of primary  $\gamma$  spectra on hand for each excitation-energy bin, we extracted the NLD and  $\gamma$ -transmission coefficient for <sup>70</sup>Ni using the least  $\chi^2$  method described in Ref. [47]. The main principle of this method is to fit all data points in the selected region of the two-dimensional landscape of primary  $\gamma$  rays with two functions; *i.e.*, the matrix of primary  $\gamma$  rays  $P(E_{\gamma}, E_x)$ , normalized for each  $E_x$  so that  $\sum_{E_{\gamma}=0}^{E_x} P(E_{\gamma}, E_x) = 1$ , can be described with the product  $\rho(E_f) \cdot \mathcal{T}(E_{\gamma})$  for the final excitation energy  $E_f = E_x - E_{\gamma}$ . Here,  $\rho(E_f)$  is the NLD and  $\mathcal{T}$  is the  $\gamma$  transmission coefficient; the  $\gamma$ SF for dipole strength,  $f(E_{\gamma})$ , is derived from  $\mathcal{T}$  through  $f(E_{\gamma}) = \mathcal{T}(E_{\gamma})/2\pi E_{\gamma}^3$ . Note that there are many more data points in the selected region than fit parameters; the simultaneous fit is thus providing a unique solution of the functional form of the NLD and  $\gamma$ SF.

The extracted NLD and  $\gamma$ SF functions are normalized as described in Ref. [33]; for the NLD, we make use of known, discrete levels of <sup>70</sup>Ni taken from Refs. [48–50]. and Hartree-Fock-Bogoliubov plus combinatorial (HFB-c) calculations

taken from Ref. [51] using an  $E_x$  shift  $\delta = -0.6, -0.8, -1.0$  MeV. With these shifts we reproduce the appearance of the first negative-parity level within  $\approx 300$  keV. The normalized NLD is displayed in the left panel of Fig. 4. The  $\gamma$ SF is normalized to the recently measured E1 strength above the neutron threshold of <sup>68</sup>Ni by Rossi *et al.* [52] and shown in the right panel of Fig. 4.

We observe that the present NLD displays a steeper slope at  $E_x \approx 1.5 - 2$  MeV than previously due to the unfolding of the  $E_x$  axis, thus achieving an excellent agreement with the discrete levels for  $E_x \approx 2 - 3$  MeV. Also, the  $\gamma$ SF clearly displays an upbend consistent with the findings in iron isotopes [15, 16] and  $^{60,64,65,69}$ Ni [35, 53–55]. This gives support to the hypothesis that the upbend is a general feature, and is not restricted to (near-)stable nuclei. Moreover, although rather scarce statistics at the very highest  $\gamma$  energies, our data indicate an increase in strength in the  $E_\gamma \approx 8 - 9$  MeV region. This feature is consistent with the pygmy dipole strength found in  $^{68}$ Ni [52, 56]. Hence, our data prove the existence of the upbend in  $^{70}$ Ni, and give a hint to the presence of a pygmy dipole resonance.

# IV. THEORETICAL CALCULATIONS AND COMPARISON WITH DATA

The high-energy part of the  $\gamma$ SF ( $E_{\gamma} > 4$  MeV) is expected to be dominated by the E1 tail of the GDR. To describe the GDR part, we have performed E1-strength calculations based on the self-consistent extended version of the theory of finite Fermi systems (ETFFS) within the quasiparticle time-blocking approximation (QTBA) [57–60] using the BSk17 Skyrme force [61]. The advantage of this approach is that it includes self-consistently the quasiparticle random phase approximation (one-particle-one-hole excitations on the ground state), phonon-coupling effects, and a discretized form of the single-particle continuum spectrum. The Skyrme force is used to calculate the mean field, effective nucleon-nucleon interaction and phonon properties [59]. We emphasize that phonon-coupling effects are crucial to obtain good agreement with data.[59, 60]

The resulting E1 strength is shown in Fig. 7. The agreement with the present data for  $E_{\gamma} \approx 5-9$  MeV is excellent, within the experimental error bars. As the QTBA calculation is built on the ground state, this indicates that the average E1 strength between excited levels of  $J_{\text{initial}} = 5^-, 6^-, 7^-$  and  $J_{\text{final}} = 4^+ - 8^+$  is very similar to that of the  $1^-$  levels decaying to the  $0^+$  ground state, in accordance with the Brink-Axel hypothesis [62–64].

To investigate the M1 radiation of  $^{70}$ Ni theoretically, we employ shell model calculations using the codes KSHELL [65] and NUSHELLX@MSU [66]. To probe the robustness of the results, we use several different effective interactions. For the KSHELL calculations we use JUN45 [67], which contains the orbitals  $\pi(p_{3/2}p_{1/2}f_{5/2}g_{9/2})$ ,  $\nu(p_{3/2}p_{1/2}f_{5/2}g_{9/2})$ ; and two interactions called CA48MH1 and CA48MH2, which include the  $\pi f_{7/2}$  but exclude  $\pi g_{9/2}$ . The CA48MH1 interaction is solely based on many-body perturbation theory (MBPT), *i.e.*, the two-body matrix elements (TBMEs) are not tuned to

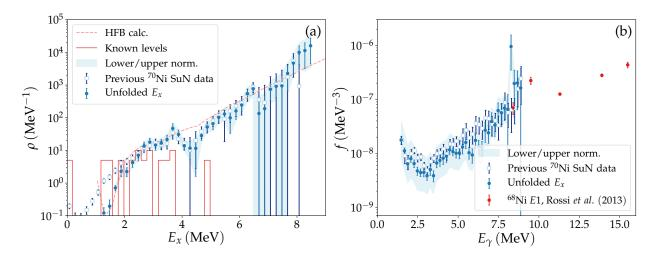


FIG. 4: (Color online) (a) Extracted NLD for  $^{70}$ Ni from the analysis in Ref. [33] (open squares) and the present  $E_x$ -unfolded SuN data (blue points) with upper/lower limits (blue shaded area) and the HFB+c calculations used for normalization (dashed line). (b) Extracted  $\gamma$ SF for  $^{70}$ Ni. The data of Rossi *et al.* [52] on  $^{68}$ Ni (red points) are used for normalization.

	Exp.	CA48MH1G	са48мн2	JUN45	CA40FPG
$B(E2; 2_1^+ \to 0_1^+) B(E2; 6_1^+ \to 4_1^+) B(E2; 8_1^+ \to 6_1^+)$	172(28)	154.8	161.4	15.6	35.2
$B(E2; 6_1^{\hat{+}} \rightarrow 4_1^{\hat{+}})$	43(1)	120.0	230.7	5.7	24.5
$B(E2; 8_1^{\hat{+}} \to 6_1^{\hat{+}})$	19(4)	21.7	139.7	2.2	9.5

TABLE I: Comparisons of yrast B(E2) strengths (in units of  $e^2$  fm<sup>4</sup>) between experiment [72] and SM calculations.

experimental data [68]. This is the same interaction that was used in a recent study of Fe isotopes [27]. Further, CA48MH2 is derived from CA48MH1 by replacing the neutron-neutron TBMEs with those of JJ44PNA [69], and modifying the diagonal  $\pi f_{7/2}$  matrix elements based on the experimental spectrum of <sup>54</sup>Fe.

For the NUSHELLX@MSU calculations we use an interaction based on the GXPF1A pf shell interaction [70], extended by MBPT-generated TBMEs to encompass the full fpg model space for both protons and neutrons. This interaction was also used to predict  $^{70}$ Co  $\beta$ -decay intensities for the present experiment [34]. In the following we will refer to this interaction as CA40FPG.

With the CA48MH model space, the full *M*-scheme basis size of <sup>70</sup>Ni is  $1.2 \times 10^9$  for each parity, and for CA40FPG it is even larger. For calculations in the CA48MH model space, we therefore restrict the maximum number of excited protons from the  $f_{7/2}$  orbital to 2, as has been done in previous studies [25–27], but with no truncations on neutrons. This reduces the basis size to  $2 \times 10^7$ . In the CA40FPG calculations we restrict the model space to the configurations  $\pi\left(f_{7/2}^{8-t_p}(f_{5/2}pg)^{t_p}\right)$ ,  $v\left((fp)^{20-t_n}g_{9/2}^{2+t_n}g_{7/2}^0\right)$  for  $t_p,t_n=0,1$ . For JUN45, no truncation is applied.

<sup>70</sup>Ni exhibits a complex low-energy structure. The second excited state is  $J^{\pi} = 0^+$  at  $E(0^+_2) = 1567$  keV [50], and cal-

culations indicate it has a very different structure from the ground state [49]. For the CA48MH1 interaction we find good agreement with experiment by increasing the single-particle energy of the  $vg_{9/2}$  orbital to 1.7 MeV. We will refer to the interaction with this modification as CA48MH1G. This interaction reproduces the low-lying spectrum to within a few hundred keV, including features such as the excited  $0^+_2$  state and the onset of negative-parity states at  $E_x \sim 3$  MeV. As shown in Table I, B(E2) transitions strengths of the yrast band are also excellently reproduced, with the exception of the  $B(E2; 6_1^+ \rightarrow 4_1^+)$  which is a factor of 3 too high. The drastic reduction in the experimental B(E2) strength of the yrast band from  $(2^+ \rightarrow 0^+)$  to  $(8^+ \rightarrow 6^+)$  is discussed in [72], and is attributed there to core polarization by the tensor interaction that come into play for the lowest-lying states. The fact that we reproduce this transitional behaviour of the B(E2) value supports the applicability of the CA48MH1G interaction to this nucleus, at least for the low-lying levels. Predicted level schemes of the various interactions are shown in Fig. 5.

The CA48MH2 interaction is complementary to CA48MH1G in that it overestimates the  $0_2^+$  energy. It correctly predicts the  $B(E2; 2_1^+ \rightarrow 0_1^+)$  value, but fails to catch the transitional behaviour along the yrast line. The JUN45 calculation systematically overestimates level energies, and underestimates the B(E2) strengths by an order of magnitude. Both calculations correctly reproduce the onset of negative parity states. The CA40FPG calculation does not reproduce the  $0_2^+$  band, but this is to be expected due to the significant truncations applied to the model space.

The fact that we have such a diverse ensemble of interactions that capture different features of  $^{70}$ Ni enables us to study the robustness of shell model calculations up to the quasicontinuum. We also probe the effects of model space truncations, using 0, 1 and 2 proton excitations from  $f_{7/2}$  as well as varying neutron truncations.

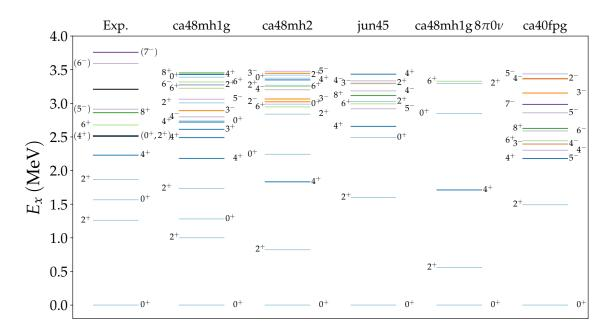


FIG. 5: (Color online) Comparison of the experimental low-energy structure of  $^{70}$ Ni to calculations with ca48mh1g and jun45. The experimental data is from [49] except the  $0_2^+$  state which is revised according to [50].

For each of the interactions, we calculate all states with  $J \in [0,8]$  ( $J \in [0,14]$ ), in the case of NUSHELLX (KSHELL) for both parities up to  $S_n = 7.3$  MeV or above, and B(M1) strengths of all allowed transitions between states. For the calculation of B(M1) values, effective  $g_s$  factors of  $g_s = 0.9g_s^{\rm free}$  have been used. We note that the recommended quenching factor for JUN45 is  $g_s = 0.9g_s^{\rm free}$ , because the core closure goes between spin-orbit partners  $(f_{7/2} - f_{5/2})$ . One could therefore argue that a somewhat larger quenching should be applied also for the  $^{48}$ Ca core interactions. This would serve to reduce the M1 strength function somewhat.

We extract the  $\gamma$ SF using the relation

$$f_{M1}(E_{\gamma}, E_i, J_i, \pi_i) = a\langle B(M1)\rangle (E_{\gamma}, E_i, J_i, \pi_i)\rho(E_i, J_i, \pi_i),$$

where  $a=11.5473\times 10^{-9}\,\mu_N^{-2}\,\mathrm{MeV^{-2}}$ , and  $\rho(E_i,J_i,\pi_i)$  and  $\langle B(M1)\rangle$  is the partial level density and the average reduced transition strength, respectively, of states with the given excitation energy, spin and parity [71]. By the generalized Brink-Axel hypothesis,  $f_{XL}(E_\gamma,E_i,J_i,\pi_i)\approx f_{XL}(E_\gamma)$ . Hence we obtain  $f_{M1}(E_\gamma)$  by averaging over  $E_i,J$  and  $\pi$ . Only  $E_i,J,\pi$  pixels where  $f_{M1}$  is non-zero are included in the average.

We find that all SM calculations excellently match the experimental NLD up to  $E_x \sim 6$  MeV, where they start to fall off because of the limited number of calculated states – see Fig. 6.

Considering transitions from initial states in the region  $4.0 \le E_x \le 6.5$  MeV, we obtain the results shown in panel a) of Fig. 7. In panel b) we show the M1  $\gamma$ SF for transitions originating from  $5^-$ ,  $6^-$  or  $7^-$  levels only, corresponding to the  $^{70}$ Co  $\beta$  decay. The trend of the data for  $1.5 \le E_\gamma \le 4.0$  MeV is well reproduced by all calculations, which all display an upbend peaking at  $E_\gamma = 0$  MeV. The absolute value of the M1 strength is lower than the experimental total strength, although

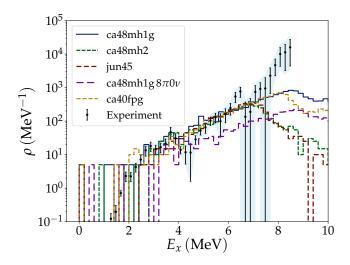


FIG. 6: (Color online) Calculated shell-model level densities compared to the  $^{70}$ Ni data. The grey band indicates the total experimental uncertainty, systematic and statistical.

for CA40FPG and CA48MH1G it is within the error band. The QTBA calculations predict a drop of E1 strength towards  $E_{\gamma}=0$ . However, the QTBA is not a realistic model for the low-energy E1 strength because it is built on the ground state, so there are no low- $E_{\gamma}$  transitions available. A recent E1 shell model study for <sup>44</sup>Sc predicts a flat behavior of the  $\gamma$ SF for low  $E_{\gamma}$  [28]. If we assume a similar behavior for <sup>70</sup>Ni, this brings the total strength into agreement with experiment, as sketched in Fig. 8.

There is also a discrepancy in the absolute strength between the different calculations, with CA40FPG and CA48MH1G

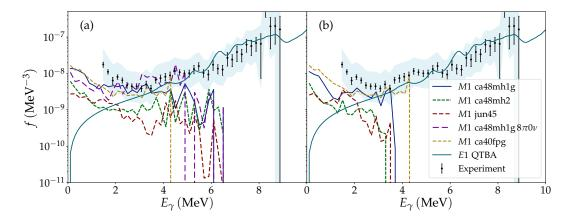


FIG. 7: (Color online) Calculated  $\gamma$ SFs within the shell model (for  $4.0 \le E_x \le 6.5$  MeV) and the QTBA (for all  $E_x$ ) compared with data. The blue shaded band indicates the total experimental uncertainty. In panel (a) all SM M1 transitions in the extraction region are included, while in (b) only transitions originating from levels with  $J^{\pi} = 5^{-}, 6^{-}$  or  $7^{-}$  are shown (see text).

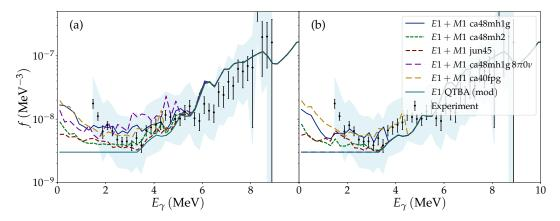


FIG. 8: (Color online) Sketch of a summed  $\gamma$ SF,  $f_{tot}(E_{\gamma}) = f_{E1}^{QTBA (mod)}(E_{\gamma}) + f_{M1}^{SM}(E_{\gamma})$  for the different shell model calculations. The QTBA calculation has been replaced by a flat E1 strength for  $E_{\gamma} < 3.5$  MeV, as suggested by recent shell model E1 calculations [28].

having higher strength than CA48MH2 and JUN45. The highest strength functions seem to be in best agreement with the experimental total strength. The slope is however remarkably similar between all interactions, and consistent with an exponential function  $Ae^{-E_\gamma/T}$ . For CA48MH1G and CA40FPG we find  $T \sim 1$  MeV, while T is somewhat lower (higher) for CA48MH2 (JUN45), respectively.

Considering the  $\beta$ -decay selected M1 strength functions, the shape of the  $\gamma$ SFs do not change much, indicating that the selectivity of the  $\beta$  decay does not introduce any significant bias in the experimental results. The reason for the abrupt drop in strength at  $\sim$  4 MeV is the absence of direct transitions to low-lying states because of the M1 selection rules.

We do see an upbend of equal slope even with the JUN45 interaction, *i.e.* without any excited protons, in contrast to previous findings [25]. To investigate this further, we ran the CA48MH1G calculations with a different truncation, locking all neutrons and allowing all protons to excite (labeled  $8\pi0v$  in Fig. 7). The upbend is present here as well, with approx-

imately the same slope, but disappears when applying the  $\beta$ -decay spin selection, because the protons-only truncation does not allow for any negative-parity states below  $S_n$ . We find that the upbend is a remarkably robust feature for <sup>70</sup>Ni within the shell model. During this work, we have explored a large parameter space of shell model interactions, of which only a subset is shown here. Try as we might, we did not find a single case where the upbend was not present.

Finally, we expanded our theoretical scope and applied the CA48MH1G interaction, with the same proton truncation, to the whole isotopic chain, calculating  $\gamma$  strength functions for  $^{56-69,72,74,76}$ Ni. We find an almost identical low-energy behaviour of the  $\gamma$  strength across all isotopes, as shown in Fig. 9. The calculations agree with the low-energy behaviour of the experimental  $\gamma$  strength for  $^{64,65}$ Ni [54, 55], as well as  $^{69}$ Ni [35], the other neutron-rich isotope measured so far with the  $\beta$ -Oslo method. This is an intriguing indication that high intensities for low-energy M1 transitions could be a general feature of nuclei at high excitation energy, and could be ex-

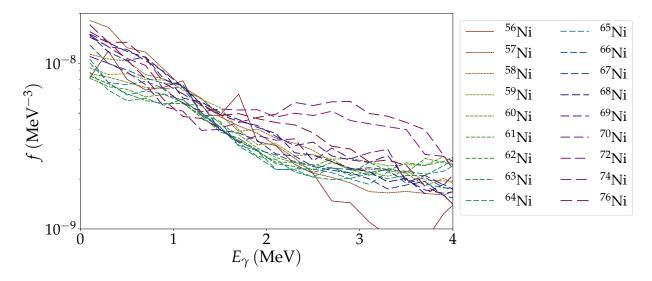


FIG. 9: (Color online) Calculated  $M1 \gamma$  strengths for a wide range of Ni isotopes with the shell model, using the CA48MH1G interaction.

pected all over the nuclear chart.

### V. SUMMARY AND OUTLOOK

In this work, we have presented level-density and  $\gamma$ SF data on  $^{70}$ Ni extracted with the  $\beta$ -Oslo method. The experimental level density is found to be fully compatible with shell-model calculations including both positive and negative parity levels.

Our  $\gamma$ SF data are well reproduced by QTBA calculations for transition energies above  $\approx 5$  MeV. On the other hand, at low transition energies, we find that the  $\gamma$ SF displays an upbend; thus  $^{70}$ Ni is the most neutron-rich isotope measured so far showing this feature. The upbend is described within the SM framework as an M1 component in the  $\gamma$ SF. SM calculations of the M1  $\gamma$ SF are also performed for  $^{56-69,70,72,74,76}$ Ni. The results indicate that the upbend is a general trend for nucleon excitations in the quasi-continuum. Theoretical calculations for an even broader range of model spaces and heavier nuclei are ongoing and new computational methods are in development to investigate this further.

The experimental data will be available at http://www.ocl.uio.no/compilation.

# Acknowledgments

A.C.L. gratefully acknowledges funding of this research from the European Research Council, ERC-STG-2014 Grant Agreement No. 637686. A. C. L. acknowledges support

from the ChETEC COST Action (CA16117), supported by COST (European Cooperation in Science and Technology). Financial support from the Research Council of Norway, Project Grant No. 210007 (L.C.C., T.R., and S.S.) is gratefully acknowledged. We would like to thank N. Shimizu and M. Hjorth-Jensen for valuable input to the shell model calculations, and T. Engeland and E. Osnes for stimulating discussions. A.C.L. and J.E.M. are grateful to the National Superconducting Cyclotron Laboratory at Michigan State University and to Lawrence Berkeley National Laboratory for their hospitality during parts of this work, as well as to the US-Norway Fulbright Foundation for Educational Exchange for supporting our stay in the United States. KSHELL calculations were performed on the Abel, Stallo and Fram HPC clusters at the University of Oslo and the University of Tromsø, respectively, supported by the Norwegian Research Council. The work of O. Achakovskiy and S. Kamerdzhiev has been supported by the Russian Science Foundation, grant No. 16-12-10155. D.L.B. acknowledges the support of LLNL under Contract No. DE-AC52- 07NA27344. This material is based upon work supported by the Department of Energy/National Nuclear Security Administration under Award Numbers DE-NA-0003180, de-na0003221, and DE-NA-0000979. This work was supported by the National Science Foundation under Grants No. PHY 1102511 (NSCL), PHY 1430152 (Joint Institute for Nuclear Astrophysics), PHY 1350234 (CA-REER) and PHY 1404442. The LANL work was carried out under the auspices of the NNSA of the U.S. Department of Energy at Los Alamos National Laboratory under Contract No. DE-AC52-06NA25396.

<sup>[1]</sup> R. Oerter, *The Theory of Almost Everything: The Standard Model, the Unsung Triumph of Modern Physics*, Pi Press, Pearson Education Inc., New York (2006).

<sup>[2]</sup> P. Ring and P. Schuck, *The Nuclear Many-Body Problem*, Springer-Verlag Berlin-Heidelberg, 3rd edition (2004).

<sup>[3]</sup> E. Melby, L. Bergholt, M. Guttormsen, M. Hjorth-Jensen, F. In-

- gebretsen, S. Messelt, J. Rekstad, A. Schiller, S. Siem, and S. W. Ødegård, Phys. Rev. Lett. 83, 3150 (1999).
- [4] K. Heyde et al., Rev. Mod. Phys. 82, 2365 (2010).
- [5] A. Schiller et al., Phys. Lett. B 633, 225 (2006).
- [6] M. Krtička et al., Phys. Rev. Lett. 92, 172501 (2004).
- [7] D. Savran, T. Aumann, and A. Zilges, Prog. Part. Nuc. Phys. 70, 210 (2013).
- [8] S. Goriely, Phys. Lett. **B436**, 10 (1998).
- [9] M. Arnould, S. Goriely, and K. Takahashi, Phys. Rep. 450, 97 (2007).
- [10] Connecting Quarks with the Cosmos: Eleven Science Questions for the New Century, Board on Physics and Astronomy, The National Academic Press, 2003.
- [11] B. P. Abbott et al., Phys. Rev. Lett. 119, 161101 (2017).
- [12] M. R. Drout et al., Science 10.1126/science.aaq0049 (2017).
- [13] S. S. Dietrich and B. L. Berman, At. Data Nucl. Data Tables 38, 199 (1988).
- [14] M. N. Harakeh and A. van der Woude, Giant Resonances, Oxford University Press (2001).
- [15] A. Voinov et al., Phys. Rev. Lett. 93, 142504 (2004).
- [16] A. C. Larsen et al., Phys. Rev. Lett. 111, 242504 (2013).
- [17] M. Guttormsen et al., Phys. Rev. C 71, 044307 (2005).
- [18] M. Wiedeking et al., Phys. Rev. Lett. 108, 162503 (2012).
- [19] T. Renstrøm *et al.*, Phys. Rev. C **93**, 064302 (2016).
- [20] B. V. Kheswa et al., Phys. Lett. B 744, 268 (2015).
- [21] B. V. Kheswa et al., Phys. Rev. C 95, 045805 (2017).
- [22] A. Simon et al., Phys. Rev. C 93, 034303 (2016).
- [23] A. C. Larsen et al., J. Phys. G: Nucl. Part. Phys. 44, 064005 (2017).
- [24] E. Litvinova et al., Phys. Rev. C 88, 031302(R) (2013).
- [25] R. Schwengner, S. Frauendorf, and A. C. Larsen, Phys. Rev. Lett. 111, 232504 (2013).
- [26] B. Alex Brown and A. C. Larsen, Phys. Rev. Lett. 113, 252502 (2014).
- [27] R. Schwengner, S. Frauendorf and B. A. Brown, Phys. Rev. Lett. 118, 092502 (2017).
- [28] K. Sieja, Phys. Rev. Lett. 119, 052502 (2017).
- [29] M. D. Jones et al., Phys. Rev. C 97, 024327 (2018).
- [30] A. C. Larsen and S. Goriely, Phys. Rev. C 82, 014318 (2010).
- [31] O. Just, A. Bauswein, R. Ardevol Pulpillo, S. Goriely, H.-T. Janka, Month. Not. Roy. Astron. Soc. 448, 541 (2015).
- [32] A. Spyrou, S. N. Liddick, A. C. Larsen, M. Guttorm-sen, K. Cooper, A. C. Dombos, D. J. Morrissey, F. Naqvi, G. Perdikakis, S. J. Quinn, T. Renstrøm, A. Simon, C. S. Sumithrarachchi, and J. A. Rodriguez, R. G. T. Zegers, Phys. Rev. Lett. 113, 232502 (2014).
- [33] S. N. Liddick et al., Phys. Rev. Lett. 116, 242502 (2016).
- [34] A. Spyrou et al., Phys. Rev. Lett. 117, 142701 (2016).
- [35] A. Spyrou, A. C. Larsen, S. N. Liddick, F. Naqvi, B. P. Crider, A. C. Dombos, M. Guttormsen, D. L. Bleuel, A. Couture, L. Crespo Campo, R. Lewis, S. Mosby, M. R. Mumpower, G. Perdikakis, C. J. Prokop, S. J. Quinn, T. Renstrøm, S. Siem and R. Surman, J. Phys. G: Nucl. Part. Phys. 44 044002 (2017).
- [36] D. J. Morrissey, B. M. Sherrill, M. Steiner, A. Stolz, and I. Wiedenhoever, Nucl. Instrum. Methods Phys. Res., Sect. B 204, 90 (2003).
- [37] A. Simon *et al.*, Nucl. Instrum. Methods Phys. Res., Sect. A 703, 16 (2013).
- [38] M. Guttormsen, T. S. Tveter, L. Bergholt, F. Ingebretsen, and J. Rekstad, Nucl. Instrum. Methods Phys. Res. A 374, 371 (1996).
- [39] S. Agostinelli *et al.*, Nucl. Instrum. Methods Phys. Res., Sect. A **506**, 250 (2003).
- [40] J. Allison et al., IEEE Trans. Nucl. Sci. 53, 270 (2006).

- [41] M. Guttormsen, A. C. Larsen, A. Spyrou and S. N. Liddick, in preparation (2017).
- [42] M. Guttormsen, T. Ramsøy, and J. Rekstad, Nucl. Instrum. Methods Phys. Res. A 255, 518 (1987).
- [43] A. C. Larsen et al., Phys. Rev. C 83, 034315 (2011).
- [44] W. F. Mueller et al., Phys. Rev. C 61, 054308 (2000).
- [45] M. Sawicka et al., Phys. Rev. C 68, 044304 (2003).
- [46] A. I. Morales et al., Phys. Lett. B 765, 328 (2017).
- [47] A. Schiller *et al.*, Nucl. Instrum. Methods Phys. Res. A **447** 498 (2000).
- [48] Data extracted using the NNDC On-Line Data Service from the ENSDF database, August 2013; http://www.nndc.bnl.gov/ensdf/.
- [49] C. J. Chiara et al., Phys. Rev. C 91, 044309 (2015).
- [50] C. J. Prokop et al., Phys. Rev. C 92, 061302(R) (2015).
- [51] S. Goriely, S. Hilaire, and A. J. Koning, Phys. Rev. C 78, 064307 (2008).
- [52] D. M. Rossi et al., Phys. Rev. Lett. 111, 242503 (2013).
- [53] A. V. Voinov et al., Phys. Rev. C 81, 024319 (2010).
- [54] L. Crespo Campo et al., Phys. Rev. C 94, 044321 (2016).
- [55] L. Crespo Campo et al., Phys. Rev. C 96, 014312 (2017).
- [56] O. Wieland *et al.*, Phys. Rev. Lett. **102**, 092502 (2009).
- [57] S. Kamerdzhiev, J. Speth, and G. Tertychny, Phys. Rep. 393, 1 (2004).
- [58] V. I. Tselyaev, Phys. Rev. C 75, 024306 (2007).
- [59] O. I. Achakovskiy, S. P. Kamerdzhiev, and V. I. Tselyaev, JETP Letters 104, 374 (2016).
- [60] O. I. Achakovskiy, A. Avdeenkov, S. Goriely, S. P. Kamerdzhiev and S. Krewald, Phys. Rev. C 91, 034620 (2015).
- [61] S. Goriely, E. Khan, and M. Samyn, Nucl. Phys. A 739, 331 (2004).
- [62] D. M. Brink, doctoral thesis, Oxford University, 1955.
- [63] P. Axel, Phys. Rev. 126, 671 (1962).
- [64] M. Guttormsen, A. C. Larsen, A. Görgen, T. Renstrøm, S. Siem, T. G. Tornyi, and G. M. Tveten, Phys. Rev. Lett. 116, 012502 (2016)
- [65] N. Shimizu, arXiv:1310.5431 (2013).
- [66] B. A. Brown and W. D. M. Rae, Nuclear Data Sheets 120, 115 (2014).
- [67] M. Honma et al., Phys. Rev. C 80, 064323 (2009).
- [68] M. Hjorth-Jensen T. T. S. Kuo, and E. Osnes, Phys. Rep. 261, 125 (1995); https://github.com/ManyBodyPhysics/ ManybodyCodes/.
- [69] A. F. Lisetskiy, B. A. Brown, M. Horoi, and H. Grawe, Phys. Rev. C 70, 044314 (2004).
- [70] M. Honma, B. A. Brown, T. Mizusaki, and T Otsuka, Nucl. Phys. A 704, 134c (2002).
- [71] G. A. Bartholomew, E. D. Earle, A. J. Ferguson, J. W. Knowles and M. A. Lone, Adv. Nucl. Phys. 7, 229 (1972).
- [72] O. Perru et al., Phys. Rev. Lett. 96, 232501 (2006).
- [73] S. Karampagia, B. A. Brown, and V. Zelevinsky, Phys. Rev. C 95, 024322 (2017).
- [74] Stéfan van der Walt, S. Chris Colbert and Gaël Varoquaux, Computing in Science & Engineering, 13, 22-30 (2011).
- [75] John D. Hunter, Computing in Science & Engineering, 9, 90-95 (2007).