GORENSTEIN STABLE LOG SURFACES WITH

$$(K_X + \Lambda)^2 = p_q(X, \Lambda) - 1$$

JINGSHAN CHEN

ABSTRACT. In this paper, we classify Gorenstein stable log surfaces with $(K_X + \Lambda)^2 = p_g(X, \Lambda) - 1$.

1. Introduction

Constructing and compactifying the moduli spaces of smooth varieties of general type with fixed invariants are two long-standing questions in algebraic geometry. In the one-dimensional case, it is well known that the moduli of genus g smooth curves \mathfrak{M}_g exists and can be compactified by $\overline{\mathfrak{M}}_g$ which parameterises stable curves. In two-dimensional case, we should first take canonical models of smooth surfaces of general type instead to construct the moduli. Such canonical models with fixed invariants $a = K_X^2$ and $b = \chi(\mathcal{O}_X)$ have a moduli $\mathfrak{M}_{a,b}$. In order to compactify this moduli, people introduce stable surfaces (see [1, 2, 12, 13, 14, 15]). Then $\mathfrak{M}_{a,b}$ has a Giesecker compactification $\overline{\mathfrak{M}}_{a,b}$, which parameterising stable surfaces.

When studying non-normal stale surfaces, it is natural to consider stable log surfaces where we allow a reduced boundary Λ . They are the two dimensional analogue of pointed stable curves. In general, stable (log) surfaces is difficult to classify. We may first focus on Gorenstein ones, i.e. K_X (resp. $K_X + \Lambda$) being Cartier

In [18], Liu and Rollenske gives several inequalities for the invariants of Gorenstein stable log surfaces. One important inequality among them is the stable log Noether inequality $(K_X + \Lambda)^2 \geq p_g(X, \Lambda) - 2$ (see [18, Thm 4.1]). This can be rephrased as $\Delta(X, K_X + \Lambda) \geq 0$, where Δ is Fujita's Δ -genus.

Gorenstein stable log surfaces with $\Delta(X, K_X + \Lambda) = 0$ have been classified in [18]. Normal Gorenstein stable log surfaces with $\Delta(X, K_X + \Lambda) = 1$ have been classified in [5]. Here we continue to classify non-normal Gorenstein stable log surfaces with $\Delta(X, K_X + \Lambda) = 1$. For the non-normal case, the main result is as follows.

Theorem 1.1 (Main Theorem). Let (X, Λ) be a Gorenstein stable log surface with $\Delta(X, K_X + \Lambda) = 1$ which is not normal.

If X is irreducible, then it is one of the followings:

(7) X is non-normal. Let $\pi \colon \tilde{X} \to X$ be the normalization. $\Delta(\tilde{X}, \pi^*(K_X + \Lambda)) = 0$.

If X is reducible, write $X = \bigcup X_i$, where X_i is an irreducible component. Then each component X_i has $\Delta(X_i, (K_X + \Lambda)|_{X_i}) = 1$ or 0. X has a unique minimal connected component U such that $\Delta(U, (K_X + \Lambda)|_U) = 1$, $X \setminus U$ is composed with

 $^{2010\} Mathematics\ Subject\ Classification.\ 14J10,\ 14J29.$

Key words and phrases. Gorenstein stable log surfaces, stable surfaces, stable log Noether inequality, Δ -genus.

several trees T_j with $\Delta(T_j, (K_X + \Lambda)|_{T_j}) = 0$ and X is glued by U and T_j along lines.

U is one of the followings:

- (8) X = U is a string of log surfaces X_i with $\Delta(X_i, (K_X + \Lambda)|_{X_i}) = 1$ and $|(K_X + \Lambda)|_{X_i}|$ composed with a pencil of elliptic curves. The connecting curves are all fibers. Moreover, in this case $|K_X + \Lambda|$ is composed with a pencil of elliptic curves.
- (9) U is a string of surfaces glued along lines. The end surfaces X_i of the string U are non-normal with $\Delta(X_i, (K_X + \Lambda)|_{X_i}) = 1$.
- (10) U is composed with a single irreducible log surface X_k with $\Delta(X_k, (K_X + \Lambda)|_{X_k}) = 1$ and $|(K_X + \Lambda)|_{X_k}|$ very ample. Moreover, in this case $K_X + \Lambda$ is very ample.
- (11) $U = X_j \cup X_k$ where X_j , X_k are two Gorenstein log surfaces with $\Delta(X_j, (K_X + \Lambda)|_{X_j}) = \Delta(X_k, (K_X + \Lambda)|_{X_k}) = 0$. All the connecting curves of X are lines except $X_j \cap X_k$.
- (12) U is a cycle of log surface X_i with $\Delta(X_i, (K_X + \Lambda)|_{X_i}) = 0$. All the connecting curves of X are lines.

Now we give a brief account of each section. In §2, we recall some definitions and facts about Gorenstein stable log surfaces. In §3, we recall the definition of Fujita's Δ -genus and include some results about normal Gorenstein stable log surfaces (X, Λ) with $\Delta(X, K_X + \Lambda) = 0$ or 1.

In §4, we include some results about non-normal Gorenstein stable log surfaces. In §5, we deal with the case that X is non-normal and irreducible. In §6, we deal with the case that X is reducible. Then we describe Gorenstein stable surfaces with $K_X^2 = p_g - 1$.

Acknowledgements: I am grateful to my tutor Jinxing Cai and Wenfei Liu for their instructions. I would also thank the anonymous referee for helpful advices and suggestions.

- 1.1. Notations and conventions. We work exclusively with schemes of finite type over the complex numbers \mathbb{C} .
 - . A surface is a connected reduced projective schemes of pure dimension two.
 - . By abuse of notation, we sometimes do not distinguish a Cartier divisor D and its associated invertible sheaf $\mathcal{O}_X(D)$.
 - . Σ_d denotes a Hirzebruch surface, which admits a \mathbb{P}^1 fibration over \mathbb{P}^1 . We denote Γ as a fiber. It has a unique 1-section Δ_0 whose self-intersection is -d.
 - . We use '≡' to denote linear equivalent relation of divisors.
 - . If D is a Cartier divisor on X, then we denote $\Phi_{|D|}: X \dashrightarrow \mathbb{P} := |D|^*$ as the rational map defined by the sections of |D|.
 - . A line l on a variety X with respect to $\mathcal{O}_X(1)$ is a rational curve such that $l \cdot \mathcal{O}_X(1) = 1$.

2. Preliminaries

Let X be a demi-normal surface, i.e. X satisfies S_2 and is at worst ordinary double at any generic point of codimension 1. Denote $\pi \colon \bar{X} \to X$ as the normalisation map of X. The conductor ideal $\mathcal{H}om_{\mathcal{O}_X}(\pi_*\mathcal{O}_{\bar{X}},\mathcal{O}_X)$ is an ideal sheaf both

on X and \bar{X} and hence defines subschemes $D \subset X$ and $\bar{D} \subset \bar{X}$, both reduced and of pure codimension 1; we often refer to D as the non-normal locus of X.

Let Λ be a reduced curve on X whose support does not contain any irreducible component of D. Then the strict transform $\bar{\Lambda}$ in the normalization is well defined. We have $\pi^*(K_X + \Lambda) = K_{\bar{X}} + \bar{D} + \bar{\Lambda}$ and $(K_X + \Lambda)^2 = (K_{\bar{X}} + \bar{D} + \bar{\Lambda})^2$.

Definition 2.1. We call a pair (X, Λ) as above a *log surface*; Λ is called the (reduced) boundary.

A log surface (X, Λ) is said to have semi-log-canonical (slc) singularities if it satisfies the following conditions:

- (1) $K_X + \Lambda$ is \mathbb{Q} -Cartier, that is, $m(K_X + \Lambda)$ is Cartier for some $m \in \mathbb{Z}^{>0}$; the minimal such m is called the (global) index of (X, Λ) .
- (2) The pair $(\bar{X}, \bar{\Lambda} + \bar{D})$ has log-canonical singularities.

The pair (X, Λ) is called stable log surface if in addition $K_X + \Lambda$ is ample. A stable surface is a stable log surface with empty boundary.

By abuse of notation we say (X, Λ) is a Gorenstein stable log surface if the index is equal to one, i.e. $K_X + \Lambda$ is an ample Cartier divisor.

2.1. Gorenstein slc singularities and semi-resolutions. Normalizing a deminormal surface looses all information on the gluing in codimension one. Often it is better to work on a simpler but still non-normal surface.

Definition 2.2. A surface X is called semi-smooth if every singularity of X is either double normal crossing or a pinch point ¹. The normalization of a semi-smooth surface is smooth.

A morphism of demi-normal surfaces $f \colon Y \to X$ is called a semi-resolution if the following conditions are satisfied:

- (1) Y is semi-smooth:
- (2) f is an isomorphism over the semi-smooth open subscheme of X;
- (3) f maps the singular locus of Y birationally onto the non-normal locus of X.

A semi-resolution $f: Y \to X$ is called minimal if no (-1)-curve is contracted by f, that is, there is no exceptional curve E such that $E^2 = K_Y \cdot E = -1$.

Semi-resolutions always exist and one can also incorporate a boundary [13, §10.5].

Remark 2.3 (Classification of Gorenstein slc singularities). Semi-log-canonical surface singularities have been classified in terms of their resolution graphs, at least for reduced boundary [15].

Let $x \in (X, \Lambda)$ be a Gorenstein slc singularity with minimal log semi-resolution $f: Y \to X$. Then it is one of the followings (see [11, Ch. 4], [13, Sect. 3.3], [12] and [18]):

Gorenstein lc singularities, $\Lambda = 0$: In this case $x \in X$ is a canonical singularity, or a simple elliptic respectively cusp singularity. For the latter the resolution graph is a smooth elliptic curve, a nodal rational curve, or a cycle of smooth rational curves (see also [17] and [20, Ch. 4]).

Gorenstein lc singularities, $\Lambda \neq 0$: Since the boundary is reduced, Λ has at most nodes. If Λ is smooth so is X because of the Gorenstein assumption.

¹A local model for the pinch point in \mathbb{A}^3 is given by the equation $x^2 + yz^2 = 0$.

If Λ has a node at x then x is a smooth point of X or (X,Λ) is a general hyperplane section of a cyclic quotient singularity. In the minimal log resolution the dual graph of the exceptional curves is

$$\bullet - c_1 - \cdots - c_n - \bullet \qquad (c_i \ge 1),$$

where c_i represents a smooth rational curve of self-intersection $-c_i$ and each • represents a (local) component of the strict transform of Λ . If $c_i = 1$ for some i then n = 1 and Λ is a normal crossing divisor in a smooth surface.

- non-normal Gorenstein slc singularities, $\Lambda = 0$: We describe the dual graph of the f-exceptional divisors over x: analytically locally X consists of k irreducible components, on each component we have a resolution graph as in the previous item, and these are glued together where the components intersect. In total we have a cycle of smooth rational curve.
- non-normal Gorenstein slc singularities, $\Lambda \neq 0$: The difference to the previous case is that the local components are now glued in a chain and the ends of the chain intersect the strict transform of the boundary. In this case X itself might not even be \mathbb{Q} -Gorenstein.

3. Normal Gorenstein stable log surfaces with small Δ -genus

Let X be a variety and \mathcal{L} be an ample line bundle on it. Fujita introduced several invariants for such polarized varieties. One important of them is the Δ genus $\Delta(X, \mathcal{L}) := \mathcal{L}^{\dim X} - h^0(X, \mathcal{L}) + \dim X$.

Theorem 3.1. Let (X,Λ) be a normal irreducible Gorenstein stable log surface. Then $\Delta(X, K_X + \Lambda) \geq 0$.

Moreover if '=' holds, then (X, Λ) is one of the followings:

- (i) X is \mathbb{P}^2 , $\mathcal{O}_X(K_X + \Lambda) = \mathcal{O}_{\mathbb{P}^2}(1)$ and $\Lambda \in |\mathcal{O}_{\mathbb{P}^2}(4)|$;
- (ii) X is \mathbb{P}^2 , $\mathcal{O}_X(K_X + \Lambda) = \mathcal{O}_{\mathbb{P}^2}(2)$ and $\Lambda \in |\mathcal{O}_{\mathbb{P}^2}(5)|$; (iii) X is Σ_d , $K_X + \Lambda \equiv \Delta_0 + \frac{N+d-1}{2}\Gamma$ and $\Lambda \in |3\Delta_0 + \frac{N+3d+3}{2}\Gamma|$; $(N-d-3 \ge 0)$ is an even number);
- (iv) X is a singular quadric C_2 in \mathbb{P}^3 , $\mathcal{O}_X(K_X + \Lambda) = \mathcal{O}_{C_2}(1) = \mathcal{O}_{\mathbb{P}^2}(1)|_{C_2}$ and $\Lambda \in |\mathcal{O}_{C_2}(3)|$;
- (v) X is a cone $C_{N-1} \hookrightarrow \mathbb{P}^N$, $\mathcal{O}_X(K_X + \Lambda) = \mathcal{O}_{\mathbb{P}^N}(1)|_{C_{N-1}}$ and the proper transformation $\bar{\Lambda}$ in the minimal resolution Σ_{N-1} is linearly equivalent to $2\Delta_0 + 2N\Gamma$. (N > 3)

Theorem 3.2. Let (X,Λ) be a normal Gorenstein stable log surface with $(K_X +$ $\Lambda)^2 = p_q(X, \Lambda) - 1.$

Then (X, Λ) is one of the followings:

- (1) X is a double cover of \mathbb{P}^2 . $\Phi_{|K_X+\Lambda|}\colon X\to \mathbb{P}^2$ is the double covering map. The branch curve $B \in |\mathcal{O}_{\mathbb{P}^2}(2k)|$ is a reduced curve which admits curve singularities of lc double-covering type, and $\Lambda \in |\Phi_{|K_{X}+\Lambda|}^*\mathcal{O}_{\mathbb{P}^2}(4-k)|$. $(p_q(X, \Lambda) = 3, \text{ and } k = 1, 2, 3, 4)$
- (2) X is a quadric in \mathbb{P}^3 , and $\Lambda \in |\mathcal{O}_{\mathbb{P}^3}(4)|_X$. $(p_q(X,\Lambda)=6)$
- (3) X is \mathbb{P}^2 blowing up k points (possible infinitely near), and $\Lambda \in [-2K_X]$. $(p_q(X, \Lambda) = 10 - k, \text{ and } k = 0, 1, ..., 7)$
- (4) X is a cone over an elliptic curve of degree N in \mathbb{P}^{N-1} , and $\Lambda \in [-2K_X]$. $(p_q(X,\Lambda)=N)$

- (5) X is obtained from \tilde{X} by contracting a (-n) curve G, where $n=p_g(X,\Lambda)-1$ and \tilde{X} is an elliptic surface (possible singular) with G as the rational zero section. Every elliptic fiber of \tilde{X} is irreducible. Λ is the image of a sum of two different elliptic fibers which admit at worst A_n type singularities.
- (6) X is a (possibly singular) Del Pezzo surface of degree 1, namely X has at most canonical singularities and elliptic singularities, $-K_X$ is ample and $K_X^2 = 1$. The curve Λ belongs to the system $|-2K_X|$, and $p_a(\Lambda) = 2$.
- (7) $\Lambda = 0$, $|K_X + \Lambda|$ is composed with a pencil of genus 2 curves. X is canonically embedded as a hypersurface of degree 10 in the smooth locus of $\mathbb{P}(1,1,2,5)$.

4. Non-normal Gorenstein stable log surfaces

Let (X, Λ) be a Gorenstein stable log surface which is non-normal. D is the non-normal locus of X.

Theorem 4.1. Let $C \subset D$ be a subcurve of the non-normal locus of a Gorenstein stable log surface (X, Λ) and $\nu \colon : \tilde{X} \to X$ be the partial normalization of X along C. Denote \tilde{C} and $\tilde{\Lambda}$ as the proper transformation of C and Λ .

Then $(\tilde{X}, \tilde{\Lambda} + \tilde{C})$ is a Gorenstein stable log surface.

Proof. We first notice that $\nu^*(K_X + \Lambda) = K_{\tilde{X}} + \tilde{\Lambda} + \tilde{C}$ is ample and Cartier. Second it is easy to verify that $(\tilde{X}, \tilde{\Lambda} + \tilde{C})$ still has Gorenstein slc singularities by the classification of Gorenstein slc singularities. Therefore $(\tilde{X}, \tilde{\Lambda} + \tilde{C})$ is a Gorenstein stable log surface as well.

The map $\nu|_{\tilde{C}} \colon \tilde{C} \to C$ is generically a double cover and thus induces a rational involution τ on \tilde{C} .

Proposition 4.2 ([13, Prop. 5.8]). If (X, Λ) is a non-normal Gorenstein stable log surface and ν , C, \tilde{C} , τ are defined as above, then $\nu^*H^0(X, K_X + \Lambda) \subset H^0(\tilde{X}, \nu^*(K_X + \Lambda))$ is the subspace of those sections s such that the restriction of s to \tilde{C} is τ -anti-invariant

Remark 4.3. It is easy to see that $\nu^*H^0(X, K_X + \Lambda)$ can not separate \tilde{C} . Actually, $\Phi_{\nu^*H^0(X,K_X+\Lambda)}|_{\tilde{C}} \circ \tau = \Phi_{\nu^*H^0(X,K_X+\Lambda)}|_{\tilde{C}}$ on \tilde{C} .

Corollary 4.4 (cf. [18, Remark 2.7]). Let (X, Λ) be a reducible Gorenstein stable log surface such that $X = X_1 \cup X_2$ and $C := X_1 \cap X_2$ is the connection curve. Write $(K_X + \Lambda)|_{X_i} := (\pi^*(K_X + \Lambda))|_{X_i} = K_{X_i} + C + \Lambda|_{X_i}$.

Let $\mathcal{R}_{X_i \to C} : H^0(X_i, (K_X + \Lambda)|_{X_i}) \to H^0(C, (K_X + \Lambda)|_C)$ be the restriction map. Then we have the following fiber product diagram of vector spaces

$$H^{0}(X, K_{X} + \Lambda) \xrightarrow{\longrightarrow} H^{0}(X_{1}, (K_{X} + \Lambda)|_{X_{1}})$$

$$\downarrow \qquad \qquad \downarrow^{\mathcal{R}_{X_{1} \to C}}$$

$$H^{0}(X_{2}, (K_{X} + \Lambda)|_{X_{2}}) \xrightarrow{\mathcal{R}_{X_{2} \to C}} H^{0}(C, (K_{X} + \Lambda)|_{C})$$

Moreover, denote $r_{X_i \to C}((K_X + \Lambda)|_{X_i}) := \dim \mathcal{R}_{X_i \to C}(H^0(X_i, (K_X + \Lambda)|_{X_i}))$. We have

$$h^{0}(X, K_{X} + \Lambda) \leq h^{0}(X_{1}, (K_{X} + \Lambda)|_{X_{1}}) + h^{0}(X_{2}, (K_{X} + \Lambda)|_{X_{2}}) - \max\{r_{X_{1} \to C}((K_{X} + \Lambda)|_{X_{1}}), r_{X_{2} \to C}((K_{X} + \Lambda)|_{X_{2}})\}.$$

5. IRREDUCIBLE NON-NORMAL GORENSTEIN STABLE SURFACES WITH $\Delta(X,K_X+\Lambda)=1$

Let (X, Λ) be an irreducible non-normal Gorenstein stable log surface and \bar{X} , π , D, \bar{D} , τ defined as before. As $H^0(X, K_X + \Lambda) \cong \pi^* H^0(X, K_X + \Lambda) \subset H^0(\bar{X}, \pi^*(K_X + \Lambda))$, we have $\Delta(X, K_X + \Lambda) \geq \Delta(\bar{X}, \pi^*(K_X + \Lambda))$, and '=' holds if and only if $\pi^* H^0(X, K_X + \Lambda) = H^0(\bar{X}, \pi^*(K_X + \Lambda))$.

Lemma 5.1. Let (X, Λ) be an irreducible non-normal Gorenstein stable log surface. Then $\Delta(X, K_X + \Lambda) \geq 1$.

Proof. We only need to show that the case $\Delta(X, K_X + \Lambda) = \Delta(\bar{X}, \pi^*(K_X + \Lambda)) = 0$ does not occur. First, $\Delta(\bar{X}, \pi^*(K_X + \Lambda)) = 0$ implies $\pi^*(K_X + \Lambda)$ is very ample by Cor 3.1, and $h^0(X, K_X + \Lambda) = h^0(\bar{X}, \pi^*(K_X + \Lambda))$ implies every section in $H^0(\bar{X}, \pi^*(K_X + \Lambda))$ is τ -anti-invariant restricting to \bar{D} . However, since $\pi^*(K_X + \Lambda)$ is very ample, thus $H^0(\bar{X}, \pi^*(K_X + \Lambda)) = H^0(X, K_X + \Lambda)$ separates points of \bar{D} , which is impossible by Remark 4.3.

Proposition 5.2. Let (X, Λ) be an irreducible non-normal Gorenstein stable log surface as before. Assume $\Delta(X, K_X + \Lambda) = \Delta(\tilde{X}, \nu^*(K_X + \Lambda)) = 1$. Then

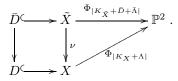
- X is a double cover of \mathbb{P}^2 induced by $\Phi_{|K_X+\Lambda|}$. The branched curve $B=2C+G\in |\mathcal{O}_{\mathbb{P}^2}(4-k+2m)|$, where C,G are reduced curves of degree m,k. $\Lambda\in |\Phi^*_{|K_X+\Lambda|}\mathcal{O}_{\mathbb{P}^2}(4-k-m)|$. The possible (m,k)'s are (1,3),(2,1),(2,2),(3,1).
- $\Lambda = 0$, $K_X^2 = (K_{\tilde{X}} + \tilde{D})^2 = 1$ and \tilde{X} is an elliptic surface over \mathbb{P}^1 . \tilde{D} is a 2 section with $p_a(\tilde{D}) = 2$. τ is induced from the double covering $\tilde{D} \to \mathbb{P}^1$.

Proof. We see that $\nu^* H^0(X, K_X + \Lambda) = H^0(\tilde{X}, \nu^*(K_X + \Lambda))$ and $(\tilde{X}, \bar{D} + \bar{\Lambda})$ is a stable log surface as in Thm 3.2.

First $\Phi_{|\nu^*(K_X+\Lambda)|}$ is not an embedding by Remark 4.3. Second $\Phi_{|\nu^*(K_X+\Lambda)|}$ is not composed with a pencil of genus 2 curves since $\bar{D} + \bar{\Lambda} \neq 0$.

If $\Phi_{|\nu^*(K_X+\Lambda)|}$ is composed with a pencil of elliptic curves, either $D+\Lambda$ is a 2-section of $\Phi_{|\nu^*(K_X+\Lambda)|}$ or $\bar{D}+\bar{\Lambda}$ consists of two elliptic fibers. For the former case, we see that $\bar{\Lambda}=0$ and \bar{D} is a genus 2 curve by Remark 4.3. Moreover, $(K_{\tilde{X}}+\bar{D})^2=1$. τ is induced from the double map $\bar{D}\to\mathbb{P}^1$. For the latter case, we see that \bar{D} is composed with several fibers by Remark 4.3. We have either $\bar{D}=F_1+F_2$ and $\bar{\Lambda}=0$, or $\bar{D}=F_1$ and $\bar{\Lambda}\neq 0$, where F_i is a fiber of the pencil map. Both cases can be excluded since the $F_1\cap F_2$ or $F_1\cap \bar{\Lambda}$ on \tilde{X} can not be glued into a Gorenstein slc singularity on X.

If \tilde{X} is a double cover of \mathbb{P}^2 , then $\bar{D}+\bar{\Lambda}\in |\Phi^*_{|K_{\bar{X}}+\bar{D}+\bar{\Lambda}|}\mathcal{O}_{\mathbb{P}^2}(4-k)|$, k=1,2,3. Remark 4.3 indicates $\bar{D}=\Phi^{-1}_{|K_{\bar{X}}+\bar{D}+\bar{\Lambda}|}(C)$, where C is a curve on \mathbb{P}^2 . Denote m as the degree of C. Then $\bar{\Lambda}\in |\Phi^*_{|K_{\bar{X}}+\bar{D}+\bar{\Lambda}|}\mathcal{O}_{\mathbb{P}^2}(4-k-m)|$. We see that X is also a double cover of \mathbb{P}^2 induced by $\Phi_{|K_X+\Lambda|}$. The branch curve $B=2C+G\in |\mathcal{O}_{\mathbb{P}^2}(4-k+2m)|$. $\Lambda\in |\Phi^*_{|K_X+\Lambda|}\mathcal{O}_{\mathbb{P}^2}(4-k-m)|$. We have the following commutative diagram:



Next we consider an irreducible non-normal Gorenstein stable log surface (X, Λ) with $\Delta(X, K_X + \Lambda) = 1$ and $\Delta(X, \nu^*(K_X + \Lambda)) = 0$.

We first have that $\nu^*H^0(X, K_X + \Lambda) \subset H^0(\tilde{X}, \nu^*(K_X + \Lambda))$ is of codimension one. Hence it has a base point $c \in \mathbb{P}(H^0(\tilde{X}, \nu^*(K_X + \Lambda)))$. We have the following commutative diagram:

$$\tilde{X} \stackrel{\Phi_{|\nu^*(K_X+\Lambda)|}}{\longrightarrow} \mathbb{P}(H^0(\tilde{X}, \nu^*(K_X+\Lambda))) .$$

$$\downarrow^{\nu} \qquad \qquad \downarrow^{pr_c} \qquad \qquad \downarrow^{pr_c} \qquad \qquad \downarrow^{q_{|K_X+\Lambda|}} \times \mathbb{P}(\nu^*H^0(X, K_X+\Lambda))$$

We regard $\Phi_{|\nu^*(K_X+\Lambda)|}$ as an inclusion. To describe the projection of \tilde{X} under pr_c , we use the following theorem (see [4, Thm 2.1]):

Theorem 5.3 (Linear section theorem). Let X be a non-degenerate irreducible subvariety of \mathbb{P}^r and L be a linear subspace of \mathbb{P}^r of dimension $s \leq r$ such that $L \cap X$ is a 0-dimensional scheme ζ . Then length $\zeta \leq \Delta(X, \mathcal{O}(1)) + s + 1$.

Corollary 5.4. Let X be a non-degenerate irreducible subvariety of \mathbb{P}^r with $\Delta(X, \mathcal{O}(1)) =$ 0 and L is a line intersecting X along a 0-dimensional scheme ζ . Then length $\zeta \leq 2$.

Corollary 5.5. Let X be a non-degenerate irreducible subvariety of \mathbb{P}^N with $\Delta(X, \mathcal{O}(1)) =$ 0 and $c \in \mathbb{P}^N$ be a point outside X. Denote $pr_c : \mathbb{P}^N \longrightarrow \mathbb{P}^{N-1}$ as the projection from c. Assume $pr_c|_X$ is birational and is not an isomorphism. Denote by W the image of $pr_c|_X$. Then W is non-normal and $pr_c|_X: X \to W$ is a normalization map. The non-normal locus D of W is a line in \mathbb{P}^{N-1} . The pre-image $\bar{D}:=pr_c|_X^{-1}(D)$ is described as follows:

- if X is \mathbb{P}^2 embedded in \mathbb{P}^5 , then $\bar{D} \in |\mathcal{O}_{\mathbb{P}^2}(1)|$. if X is a cone $C_{N-1} \hookrightarrow \mathbb{P}^N$, then \bar{D} is a sum of two rulings. if X is $\Sigma_d \hookrightarrow \mathbb{P}^N$, either $\bar{D} \in |\Delta_0 + \Gamma|$, N = d + 3, or $\bar{D} = \Delta_0$, N = d + 5.

Proof. $pr_c|_X \colon X \to W$ is a normalization map by Cor 5.4. We show that D is a line in \mathbb{P}^{N-1} by contradiction hypothesis. Assume D is not a line, then there is two points $p,q\in D$ such that the line $L_{p,q}$ passing p,q is not contained in D. Let $H_{p,q} \subset \mathbb{P}^N$ be the pre-image of $L_{p,q}$ with respect to pr_c . Then $H_{p,q} \cap X$ has length great than 4 which contradicts Thm 5.3. Therefore D is a line in \mathbb{P}^{N-1} .

Next we describe \bar{D} . In the case where X is a cone C_{N-1} , \bar{D} must be a sum of two rulings by considering the plane $H_{v,L} \subset \mathbb{P}^{N-1}$ containing v, L, where v is the vertex of C_{N-1} and L is a secant line of X passing through c.

For the case where X is \mathbb{P}^2 embedded in \mathbb{P}^5 , $\bar{D} \cdot \mathcal{O}_X(1) = 2$ as D is a line in \mathbb{P}^{N-1} . Then $\bar{D} \in |\mathcal{O}_{\mathbb{P}^2}(1)|$.

For the case where X is $\Sigma_d \hookrightarrow \mathbb{P}^N$, similarly as the former case we have $\bar{D} \cdot \mathcal{O}_X(1) = \bar{D} \cdot (\Delta_0 + \frac{N+d-1}{2}\Gamma) = 2$. Then we have either $\bar{D} \in |\Delta_0 + \Gamma|$, N = d+3, or $\bar{D} = \Delta_0$, N = d+5.

We first consider the cases that $c \in X$.

Case I) \tilde{X} is \mathbb{P}^2 and $\nu^*(K_X + \Lambda) = \mathcal{O}_{\mathbb{P}^2}(1)$. Then $\bar{\Lambda} + \bar{D} \in |\mathcal{O}_{\mathbb{P}^2}(4)|$ and $pr_c|_{\tilde{X}}$ is a fibration over \mathbb{P}^1 . By the classification of Gorenstein slc singularity, we see that $\bar{\Lambda} \cdot \bar{D}$ is even. Hence we have either $\bar{\Lambda}, \bar{D} \in |\mathcal{O}_{\mathbb{P}^2}(2)|$ or $\bar{D} \in |\mathcal{O}_{\mathbb{P}^2}(4)|$ and $\bar{\Lambda} = 0$. Examples will be given later. We note further that $c \notin \bar{D}$, otherwise it can not be glued into a Gorenstein slc singularity.

Case II) \tilde{X} is C_{N-1} and c is the vertex. We see that $\bar{\Lambda}$ is two rulings and $\bar{D} \in \mathcal{O}_{C_{N-1}}(2)$.

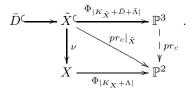
Case III) \tilde{X} is C_{N-1} and c is not the vertex. We show that this does not occur. By Cor 5.4 $pr_c|_{\tilde{X}}$ is an isomorphism outside the ruling l passing c. We see that \bar{D} should be l. However this is impossible as the vertex of C_{N-1} would not be glued into a Gorenstein slc singularity.

Case IV) \tilde{X} is Σ_d . We show that this does not occur as well. Similarly as in Case III), we see that \bar{D} should be a ruling Γ passing through c. However $\bar{D} \cdot \bar{\Lambda} = 3$ which is impossible.

Case V) \tilde{X} is \mathbb{P}^2 embedding in \mathbb{P}^5 . We show that this does not occur. Since by Cor 5.4, we see that $pr_c|_{\tilde{X}}$ is an isomorphism outside c, which is impossible.

Next we consider the cases that $c \notin X$. Then $pr_c|_{\tilde{X}}$ is a morphism of degree at most two by Cor 5.4 and it contracts no curve on \tilde{X} .

Case VI) $pr_c|_{\tilde{X}}$ is a double cover. In this case \tilde{X} is a quadric in \mathbb{P}^3 . $\bar{D} + \bar{\Lambda} \in |\mathcal{O}_{\tilde{X}}(3)|$. \bar{D} is the pre-image of a curve D on \mathbb{P}^2 under $pr_c|_{\tilde{X}}$. Denote m as the degree of D. We have the following commutative diagram:



We see that X is also a double cover of \mathbb{P}^2 induced by $\Phi_{|K_X+\Lambda|}$. The branch curve B=2D+G, where G is a reduced curve of degree 2. $\Lambda\in |\Phi_{|K_X+\Lambda|}^*\mathcal{O}_{\mathbb{P}^2}(3-m)|$.

If $pr_c|_{\tilde{X}}$ is birational, it must be a normalisation map. Its image must be X and $\nu = pr_c|_{\tilde{X}}$.

Case VII) \tilde{X} is \mathbb{P}^2 embedding in \mathbb{P}^5 . The non-normal locus D is a line in \mathbb{P}^5 and $\bar{D} \in |\mathcal{O}_{\mathbb{P}^2}(1)|$. Moreover $\bar{\Lambda} \in |\mathcal{O}_{\mathbb{P}^2}(4)|$.

Case VIII) \tilde{X} is C_{N-1} , N > 3. \bar{D} is two rulings. $\bar{\Lambda}$ is linearly equivalent to $2H_{\infty}$ where H_{∞} is a hyperplane.

Case IX) \tilde{X} is Σ_d embedded in \mathbb{P}^N , N > 3. Either N = d + 3, $\bar{D} \in |\Delta_0 + \Gamma|$ and $\bar{\Lambda} \in |2\Delta_0 + (2d + 2)\Gamma|$. Or N = d + 5, $\bar{D} = \Delta_0$ and $\bar{\Lambda} \in |2\Delta_0 + (2d + 4)\Gamma|$.

We summarize the above result in the following theorem:

Theorem 5.6. Let (X, Λ) be an irreducible non-normal Gorenstein stable log surface as before. Assume $\Delta(X, K_X + \Lambda) = 1$ and $\Delta(\tilde{X}, \nu^*(K_X + \Lambda)) = 0$. Then

• \tilde{X} is \mathbb{P}^2 . $\bar{\Lambda} \in |\mathcal{O}_{\mathbb{P}^2}(2)|$ and $\bar{D} \in |\mathcal{O}_{\mathbb{P}^2}(2)|$. Moreover, $c \notin \bar{D}$.

- \tilde{X} is \mathbb{P}^2 . $\bar{\Lambda} = 0$ and $\bar{D} \in |\mathcal{O}_{\mathbb{P}^2}(4)|$. Moreover, $c \notin \bar{D}$.
- \tilde{X} is C_{N-1} . $\bar{\Lambda}$ is two rulings and $\bar{D} \in \mathcal{O}_{C_{N-1}}(2)$.
- \tilde{X} is a quadric in \mathbb{P}^3 . X is a double cover of \mathbb{P}^2 induced by $\Phi_{|K_X+\Lambda|}$. The branch curve B=2D+G, where D,G are reduced curves of degree m, 2. $\Lambda \in |\Phi_{|K_X+\Lambda|}^*\mathcal{O}_{\mathbb{P}^2}(3-m)|$.
- X is a projection of a Veronese embedding of \mathbb{P}^2 . $\bar{D} \in |\mathcal{O}_{\mathbb{P}^2}(1)|$ and $\bar{\Lambda} \in |\mathcal{O}_{\mathbb{P}^2}(4)|$.
- X is a projection of $C_{N-1} \subset \mathbb{P}^N$, N > 3. \bar{D} is a sum of two lines passing the vertex, and $\bar{\Lambda} \in \mathcal{O}_{C_{N-1}}(2)$.
- X is a projection of Σ_d embedded in \mathbb{P}^N , N > 3. $D \subset X$ is a line. We have either N = d+3, $\bar{D} \in |\Delta_0 + \Gamma|$ and $\bar{\Lambda} \in |2\Delta_0 + (2d+2)\Gamma|$, or N = d+5, $\bar{D} = \Delta_0$ and $\bar{\Lambda} \in |2\Delta_0 + (2d+4)\Gamma|$.

Corollary 5.7. Let X be an irreducible non-normal Gorenstein stable surface with $\Delta(X, K_X) = 1$. Then X is one of the followings:

- \tilde{X} is \mathbb{P}^2 . $\bar{D} \in |\mathcal{O}_{\mathbb{P}^2}(4)|$.
- X is a double cover of \mathbb{P}^2 . The branch curve B = 2D + G, where D,G are reduced curves of degree m, k. The possible (m, k)'s are (3, 2), (1, 3), (2, 2), and (3, 1).
- X is obtained from an elliptic surface \tilde{X} by gluing a 2-section \bar{D} . (\tilde{X}, \bar{D}) is a normal Gorenstein stable log surface with $\Delta(\tilde{X}, \bar{D}) = 1$.

Remark 5.8. It is not clear whether there exist irreducible non-normal Gorenstein stable surfaces with $K_X^2 = p_g - 1 \ge 3$. It was conjectured that there are no such surfaces in [18].

Example 5.9. Let \bar{D} be a smooth quartic in \mathbb{P}^2 defined by $x^4 + y^4 + z^4 = 0$. τ acts on \bar{D} by $x \mapsto -x, y \mapsto -y, z \mapsto z$. Gluing \mathbb{P}^2 along \bar{D} by τ we get a non-normal Gorenstein stable surface X with $K_X^2 = p_q - 1 = 1$.

6. REDUCIBLE GORENSTEIN STABLE LOG SURFACES WITH $\Delta(X, K_X + \Lambda) = 1$

In this section we consider reducible Gorenstein stable log surfaces. They are glued by irreducible ones along some connecting curves.

Lemma 6.1. Let X be a connected S_2 scheme of pure dimension, \mathcal{L} be an invertible sheaf such that dim $Bs|\mathcal{L}| < \dim X - 1$ and C be a subscheme of codimension 1. Then

$$r_{X\to C}(\mathcal{L}) = \dim \langle \Phi_{|\mathcal{L}|}(C) \rangle + 1,$$

where $\langle \Phi_{|\mathcal{L}|}(C) \rangle$ is the projective subspace of $|\mathcal{L}|^*$ spanned by $\Phi_{|\mathcal{L}|}(C)$.

Proof. Denote $\mathbb{P} := |\mathcal{L}|^*$. We have the following commutative diagram:

$$H^{0}(\mathbb{P}, \mathcal{O}_{\mathbb{P}}(1)) \xrightarrow{\mathcal{R}_{\mathbb{P} \to \Phi_{|\mathcal{L}|}}(C)} H^{0}(\Phi_{|\mathcal{L}|}(C), \mathcal{O}_{\mathbb{P}}(1)|_{\Phi_{|\mathcal{L}|}(C)}) .$$

$$\downarrow^{\Phi^{*}_{|\mathcal{L}|}} \qquad \qquad \downarrow^{\Phi^{*}_{|\mathcal{L}|}} \qquad \qquad \downarrow^{\Phi^{*}_{|\mathcal{L}|}} \qquad \qquad \downarrow^{\Phi^{*}_{|\mathcal{L}|}} \downarrow^{\Phi^{*}_{|\mathcal{L}|}} H^{0}(X, \mathcal{L}) \xrightarrow{\mathcal{R}_{X \to C}} H^{0}(C, \mathcal{L}|_{C})$$

Therefore
$$r_{X\to C}(\mathcal{L}) = r_{\mathbb{P}\to\Phi_{|\mathcal{L}|}(C)}(\mathcal{O}_{\mathbb{P}}(1)) = \dim \langle \Phi_{|\mathcal{L}|}(C) \rangle + 1.$$

Still we call a curve C on a demi-normal scheme X a line if the proper transformation \bar{C} is a line on the normalization \bar{X} of X.

Lemma 6.2. Let (X,Λ) be an irreducible Gorenstein stable log surface with a reduced curve C on it. Then

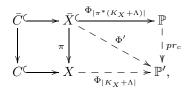
- (i) if X is normal and $\Delta(X, K_X + \Lambda) = 0$, then $r_{X \to C}(K_X + \Lambda) \ge 2$. Moreover '=' holds if and only if C is a line on X.
- (ii) if X is normal and $\Delta(X, K_X + \Lambda) = 1$, then $r_{X \to C}(K_X + \Lambda) \ge 1$. Moreover, '=' holds if and only if $|K_X + \Lambda|$ is composed with a pencil and C is a fiber on X.

If $|K_X + \Lambda|$ is not composed with a pencil, then $r_{X \to C}(K_X + \Lambda) \ge 2$ and '=' holds if and only if $\Phi_{|K_X + \Lambda|}(C)$ is a line in $|K_X + \Lambda|^*$.

- (iii) if X is non-normal and $\Delta(X, K_X + \Lambda) = 1$, then $r_{X \to C}(K_X + \Lambda) \ge 1$. Moreover, '=' holds if and only if $|K_X + \Lambda|$ has a base point, and C is a line passing through the base point.
- Proof. (i) and (ii) follows from Cor 3.1, Thm 3.2 and Lemma 6.1.

To prove (iii), we note that $H^0(X, K_X + \Lambda) \cong \pi^* H^0(X, K_X + \Lambda)$, which corresponds to the space of hyperplane sections passing through the base point c of $\pi^* H^0(X, K_X + \Lambda)$ in $\mathbb{P} := |\pi^*(K_X + \Lambda)|^*$. Denote $pr_c : \mathbb{P} \dashrightarrow \mathbb{P}' := |K_X + \Lambda|^*$ as the projection from the point c.

We have the following commutative diagram:



where Φ' is a map defined by the partial linear system $\pi^*H^0(X, K_X + \Lambda)$. We regard $\Phi_{|\pi^*(K_X + \Lambda)|}$ as an inclusion.

By Lemma 6.1, $r_{X\to C}(K_X+\Lambda)\geq 1$. If '=' holds, $\Phi_{|K_X+\Lambda|}(C)$ is a point. Hence $pr_c(\bar{C})$ is a point, which implies \bar{C} is a line passing c. Then C is a line passing through $\pi(c)$, which is the base point of $|K_X+\Lambda|$.

Lemma 6.3. Let (X, Λ) be a connected Gorenstein stable log surface. Assume $X = X_1 \cup X_2$, where X_1 is connected and X_2 is irreducible. Denote $C := X_1 \cap X_2$ as the connecting curve of X_1 and X_2 .

Then:

- (i) $\Delta(X, K_X + \Lambda) \geq \Delta(X_1, (K_X + \Lambda)|_{X_1}).$
- (ii) if '=' holds and $\Delta(X_2, (K_X + \Lambda)|_{X_2}) \leq 1$, then
 - either X_2 is non-normal and $\Delta(X_2, (K_X + \Lambda)|_{X_2}) = 1$. $r_{X_2 \to C}((K_X + \Lambda)|_{X_2}) = 1$. C is a line on X_2 passing through the base point of $|(K_X + \Lambda)|_{X_2}|$. Moreover, $r_{X_1 \to C}((K_X + \Lambda)|_{X_1}) \leq 1$.
 - X_2 is normal and $\Delta(X_2, (K_X + \Lambda)|_{X_2}) = 0$, $|(K_X + \Lambda)|_{X_2}|$ is very ample. $r_{X_2 \to C}((K_X + \Lambda)|_{X_2}) = 2$. C is a line on X_2 . Moreover, $r_{X_1 \to C}((K_X + \Lambda)|_{X_1}) \leq 2$;
 - or X_2 is normal and $\Delta(X_2, (K_X + \Lambda)|_{X_2}) = 1$, $|(K_X + \Lambda)|_{X_2}|$ is composed with a pencil of elliptic curves. $r_{X_2 \to C}((K_X + \Lambda)|_{X_2}) = 1$. C is a fiber on X_2 . Moreover, $r_{X_1 \to C}((K_X + \Lambda)|_{X_1}) \leq 1$.

Proof. $(K_X + \Lambda)^2 = (K_X + \Lambda)|_{X_1}^2 + (K_X + \Lambda)|_{X_2}^2$ together with Cor 4.4 gives $\Delta(X, K_X + \Lambda) \ge \Delta(X_1, (K_X + \Lambda)|_{X_1}) + \Delta(X_2, (K_X + \Lambda)|_{X_2})$

(6.1)
$$+ \max\{r_{X_1 \to C}((K_X + \Lambda)|_{X_1}), r_{X_2 \to C}((K_X + \Lambda)|_{X_2})\} - 2.$$

By Lemma 6.2 we see that $\Delta(X_2,(K_X+\Lambda)|_{X_2})+r_{X_2\to C}((K_X+\Lambda)|_{X_2})\geq 2$. Thus $\Delta(X,K_X+\Lambda)\geq \Delta(X_1,(K_X+\Lambda)|_{X_1})$. If '=' holds, then

$$\max\{r_{X_1 \to C}((K_X + \Lambda)|_{X_1}), r_{X_2 \to C}((K_X + \Lambda)|_{X_2})\} = 2 - \Delta(X_2, (K_X + \Lambda)|_{X_2}).$$

Therefore, by Lemma 6.2, $r_{X_2 \to C}((K_X + \Lambda)|_{X_2}) = 2$, if $\Delta(X_2, (K_X + \Lambda)|_{X_2}) = 0$. $r_{X_2 \to C}((K_X + \Lambda)|_{X_2}) = 1$, if $\Delta(X_2, (K_X + \Lambda)|_{X_2}) = 1$. Then other statements of (ii) follow from Lemma 6.2.

We then have some corollaries.

Corollary 6.4. Let (X, Λ) be a connected Gorenstein stable log surface. Assume $Y \subset X$ is a connected subsurface. Then we have $\Delta(X, K_X + \Lambda) \geq \Delta(Y, (K_X + \Lambda)|_Y)$.

Proof. If $X_i \subset X$ is an irreducible surface connected to Y, $\Delta(Y, (K_X + \Lambda)|_Y) \leq \Delta(Y \cup X_i, (K_X + \Lambda)|_{Y \cup X_i})$ by Lemma 6.3. Then by induction hypothesis, we have $\Delta(Y, (K_X + \Lambda)|_Y) \leq \Delta(X, K_X + \Lambda)$.

Definition 6.5. Let (X, Λ) be a reducible Gorenstein stable log surface. Write $X = \bigcup X_i$. We say that $\Phi := \Phi_{K_X + \Lambda}$ separates X_i and X_j , if $\Phi(X_i \setminus X_i \cap X_j) \cap \Phi(X_j \setminus X_i \cap X_j) = \emptyset$.

Lemma 6.6. Let (X, Λ) be a connected reducible Gorenstein stable log surface with $X = X_1 \cup X_2$ such that X_1 is connected and X_2 is irreducible. Then

(i) We have the following commutative diagram:

$$0 \longrightarrow \ker \mathcal{R}_{X \to X_{1}} \longrightarrow H^{0}(X, K_{X} + \Lambda) \xrightarrow{\mathcal{R}_{X \to X_{1}}} H^{0}(X_{1}, (K_{X} + \Lambda)|_{X_{1}})$$

$$\downarrow \cong \qquad \qquad \downarrow \mathcal{R}_{X_{1} \to X_{1} \cap X_{2}}$$

$$0 \longrightarrow \ker \mathcal{R}_{X_{2} \to X_{1} \cap X_{2}} \longrightarrow H^{0}(X_{2}, (K_{X} + \Lambda)|_{X_{2}}) \xrightarrow{\mathcal{R}_{X_{2} \to X_{1} \cap X_{2}}} H^{0}(X_{1}, (K_{X} + \Lambda)|_{X_{1} \cap X_{2}})$$

- (ii) If $\operatorname{im} \mathcal{R}_{X_1 \to X_1 \cap X_2} \subset \operatorname{im} \mathcal{R}_{X_2 \to X_1 \cap X_2}$, then $\mathcal{R}_{X \to X_1}$ is surjective.
- (iii) If $(K_X + \Lambda)|_{X_2}$ is very ample and $X_1 \cap X_2$ is a line on X_2 , then $\mathcal{R}_{X \to X_1}$ is surjective and $\Phi_{|K_X + \Lambda)|}$ separates X_1 and X_2 .
- (iv) If each $(K_X + \Lambda)|_{X_i}$ is very ample and $X_1 \cap X_2$ is a line on each X_i , then $K_X + \Lambda$ is very ample.

Proof. (i) and (ii) is obvious by chasing the diagram.

For (iii), $X_1 \cap X_2$ is a line implies $\mathcal{R}_{X_2 \to X_1 \cap X_2}$ is surjective. Then any section in $H^0(X_1, (K_X + \Lambda)|_{X_1})$ can be extended into a section in $H^0(X, K_X + \Lambda)$. Therefore $\mathcal{R}_{X \to X_1}$ is surjective. Next $\ker \mathcal{R}_{X_2 \to X_1 \cap X_2}$ is nontrivial and its base part is the line $X_1 \cap X_2$. Then $\ker \mathcal{R}_{X \to X_1}$ is nontrivial and its base part is X_1 . Therefore $\Phi_{|K_X + \Lambda_1|}$ separates X_1 and X_2 .

For (iv) we see that $\mathcal{R}_{X\to X_i}$ is surjective and the kernel is nontrivial by (ii). Then we have plenty of sections to separate points and tangents, which implies $K_X + \Lambda$ is very ample.

Corollary 6.7. Let (X, Λ) be a log surface as in Lemma 6.3. We assume further X_1 is irreducible and $\Delta(X, K_X + \Lambda) = \Delta(X_i, (K_X + \Lambda)|_{X_i}) \le 1$ for i = 1, 2. Then

- (i) if $\Delta(X, K_X + \Lambda) = 0$, then $X_1 \cap X_2$ is a line on each X_i . $|K_X + \Lambda|$ is very ample.
- (ii) if $\Delta(X, K_X + \Lambda) = 1$, then
 - either X_1 and X_2 are both normal. Each $|(K_X + \Lambda)|_{X_i}|$ is composed with a pencil. $X_1 \cap X_2$ is a fiber on each X_i . $|K_X + \Lambda|$ is composed with a pencil as well.
 - or X_1 and X_2 are both non-normal. The base points of $|(K_X + \Lambda)|_{X_i}|$ coincide into the unique base point of $|K_X + \Lambda|$. $X_1 \cap X_2$ is a line passing through the base point of $|(K_X + \Lambda)|_{X_i}|$ on each X_i .

Proof. (i) follows from Lemma 6.3 and Lemma 6.6.

For (ii), applying Lemma 6.3 we see that either X_i is non-normal or $(K_X + \Lambda)|_{X_i}$ is composed with a pencil. It is easy to see that either X_1 , X_2 are both non-normal or $(K_X + \Lambda)|_{X_1}$, $(K_X + \Lambda)|_{X_2}$ are both composed with a pencil of elliptic curve, since the geometric genus of $X_1 \cap X_2$ on X_1 or X_2 should coincide.

If $(K_X + \Lambda)|_{X_1}$, $(K_X + \Lambda)|_{X_2}$ are both composed with a pencil of elliptic curve, then by Lemma 6.3 each $(K_X + \Lambda)|_{X_i}$ is composed with a pencil and $X_1 \cap X_2$ is a fiber on each X_i . Therefore $|K_X + \Lambda|$ is composed with a pencil as well.

If X_1 and X_2 are both non-normal, then by Lemma 6.2, $X_1 \cap X_2$ is a line passing through the base point of $|(K_X + \Lambda)|_{X_i}|$ on each X_i . These two base points must coincide, otherwise no nontrivial section in $H^0(X_i, (K_X + \Lambda)|_{X_i})$ can be glued into a section of $H^0(X, K_X + \Lambda)$.

Lemma 6.8. Let (X, Λ) be a connected Gorenstein stable log surface which has two irreducible components X_1 , X_2 . Assume further $\Delta(X_1, (K_X + \Lambda)|_{X_1}) = \Delta(X_2, (K_X + \Lambda)|_{X_2}) = 0$ and $\Delta(X, K_X + \Lambda) = 1$. Then

$$r_{X_1 \to X_1 \cap X_2}((K_X + \Lambda)|_{X_1}) = r_{X_2 \to X_1 \cap X_2}((K_X + \Lambda)|_{X_2}) = 3.$$

Proof. By (6.1), we have $\max\{r_{X_1 \to X_1 \cap X_2}((K_X + \Lambda)|_{X_1}), r_{X_2 \to X_1 \cap X_2}((K_X + \Lambda)|_{X_2}\} \le 3$. Moreover $r_{X_i \to X_1 \cap X_2}((K_X + \Lambda)|_{X_i} \ge 2$ by Lemma 6.2. Thus there must be one $r_{X_i \to X_1 \cap X_2}((K_X + \Lambda)|_{X_i} = 3$.

Now we suppose $r_{X_1}(X_1 \cap X_2) = 2$ and $r_{X_2}(X_1 \cap X_2) = 3$ for a contradiction. Then $X_1 \cap X_2$ is a line on X_1 and not a line on X_2 . Thus nonzero elements of $\operatorname{imRes}_{X_i|X_1\cap X_2}$ have different degrees. Hence only those sections in $H^0(X_i, (K_X + \Lambda)|_{X_i})$ vanishing on $X_1 \cap X_2$ can be glued together. Therefore

$$\begin{split} p_g(X,\Lambda) &= \dim \ker \mathcal{R}_{X_1 \to X_1 \cap X_2} + \dim \ker \mathcal{R}_{X_2 \to X_1 \cap X_2} \\ &\leq p_g(X_1, (K_X + \Lambda)|_{X_1}) - 2 + p_g(X_2, (K_X + \Lambda)|_{X_2}) - 2 \\ &\leq (K_X + \Lambda)^2, \end{split}$$

a contradiction. This completes the proof.

Corollary 6.9. Let (X,Λ) be a connected Gorenstein stable log surface. Assume $X=X_1\cup X_2$, where X_i is irreducible. Assume further $\Delta(X,K_X+\Lambda)=\Delta(X_1,(K_X+\Lambda)|_{X_1})=1$ and $\Delta(X_2,(K_X+\Lambda)|_{X_2})=0$. Then

- (i) either each $(K_X + \Lambda)|_{X_i}$ is very ample and on each X_i the curve $X_1 \cap X_2$ is a line on each X_i . $K_X + \Lambda$ is very ample;
- (ii) or X_1 is non-normal. $X_1 \cap X_2$ is a line on each X_i .

Proof. First by Lemma 6.3, $X_1 \cap X_2$ will be a line on X_2 and $r_{X_1 \to X_1 \cap X_2}((K_X + \Lambda)|_{X_1}) = 1$, or 2.

For the case X_1 is normal, we claim that $r_{X_1 \to X_1 \cap X_2}((K_X + \Lambda)|_{X_1}) \neq 1$. Otherwise, by Lemma 6.2, $|(K_X + \Lambda)|_{X_1}|$ is composed with a pencil of elliptic curves and the connecting curve $X_1 \cap X_2$ will be an elliptic fiber on X_1 . While on X_1 the connecting curve $X_1 \cap X_2$ has geometric genus 0. This is impossible.

Therefore, $r_{X_1 \to X_1 \cap X_2}((K_X + \Lambda)|_{X_1}) = 2$. $(K_X + \Lambda)|_{X_1}$ is not composed with a pencil and the log canonical image of $X_1 \cap X_2$ is a line. Next we show that X_1 is not a double cover of \mathbb{P}^2 . Otherwise, on $X_1, X_1 \cap X_2$ is a double covering curve of \mathbb{P}^1 . Then nonzero sections in the image of $\mathcal{R}_{X_i \to X_1 \cap X_2}$ have different degrees. Hence only those sections of $H^0(X_i, (K_X + \Lambda)|_{X_i})$ vanishing on $X_1 \cap X_2$ can be glued together. Therefore,

$$p_g(X, \Lambda) = \dim \ker \mathcal{R}_{X_1 \to X_1 \cap X_2} + \dim \ker \mathcal{R}_{X_2 \to X_1 \cap X_2}$$

= $p_g(X_1, (K_X + \Lambda)|_{X_1}) + p_g(X_2, (K_X + \Lambda)|_{X_2}) - 4$
< $(K_X + \Lambda)^2$,

a contradiction. Therefore $(K_X + \Lambda)|_{X_1}$ is very ample. $X_1 \cap X_2$ is a line on X_1 . The other statements follow.

For the non-normal case, we take a partial normalization $\nu \colon \tilde{X} \to X$ along the non-normal locus on X_1 . $\tilde{X} = \tilde{X}_1 \cup X_2$, where \tilde{X}_1 is the normalization of X_1 . It is easy to check that $\Delta(\tilde{X}, \nu^*(K_X + \Lambda)) = 0$. Then we see that $X_1 \cap X_2$ is a line on each X_i . Hence we complete the proof.

The following theorem and corollary is first obtained in [18].

Theorem 6.10 (Stable log Noether inequality). Let (X, Λ) be a connected Gorenstein stable log surface. Then

$$\Delta(X, K_X + \Lambda) > 0.$$

Proof. This follows directly by Cor 3.1, Lemma 5.1 and Lemma 6.3.

Corollary 6.11. Let (X, Λ) be a Gorenstein stable log surface such that $\Delta(X, K_X + \Lambda) = 0$. Write $X = \bigcup X_i$, where X_i is an irreducible component. Then

- (1) $\Delta(X_i, (K_X + \Lambda)|_{X_i}) = 0.$
- (2) $K_X + \Lambda$ is very ample It defines an embedding $\phi: X \hookrightarrow \mathbb{P} = |K_X + \Lambda|^*$;
- (3) if $X_i \cap X_j \neq \emptyset$, then $X_i \cap X_j$ is a line on both X_i and X_j ;
- (4) X is a tree of X_i glued along lines.

In particular, $\Lambda \neq 0$.

Finally we are able to classify Gorenstein stable log surface with $\Delta(X, K_X + \Lambda) = 1$

Proposition 6.12. Let (X, Λ) be a reducible Gorenstein stable log surface with $\Delta(X, K_X + \Lambda) = 1$. Write $X = \bigcup X_i$, where X_i is an irreducible component.

Then X has a unique minimal connected component U such that $\Delta(U, (K_X + \Lambda)|_U) = 1$, $X \setminus U$ is composed with several trees T_j with $\Delta(T_j, (K_X + \Lambda)|_{T_j}) = 0$ and X is glued by U and T_j along lines.

U is one of the followings:

- (i) X = U is a string of log surfaces X_i with $\Delta(X_i, (K_X + \Lambda)|_{X_i}) = 1$ and $|(K_X + \Lambda)|_{X_i}|$ composed with a pencil of elliptic curves. The connecting curves are all fibers. Moreover, in this case $|K_X + \Lambda|$ is composed with a pencil of elliptic curves.
- (ii) U is a string of surfaces glued along lines whose end surfaces X_i of the string U are non-normal with $\Delta(X_i, (K_X + \Lambda)|_{X_i}) = 1$. Moreover, if U is reducible, $|K_X + \Lambda|$ has a base point $c \in X$ and all the connecting curves of U pass through c.
- (iii) U is composed with a single irreducible log surface X_k with $\Delta(X_k, (K_X + \Lambda)|_{X_k}) = 1$ and $|(K_X + \Lambda)|_{X_k}|$ very ample. Moreover, in this case $K_X + \Lambda$ is very ample.
- (iv) $U = X_j \cup X_k$ where X_j , X_k are two Gorenstein log surfaces with $\Delta(X_j, (K_X + \Lambda)|_{X_j}) = \Delta(X_k, (K_X + \Lambda)|_{X_k}) = 0$. All the connecting curves of X are lines except $X_j \cap X_k$.
- (v) U is a cycle of log surface X_i with $\Delta(X_i, (K_X + \Lambda)|_{X_i}) = 0$. All the connecting curves of X are lines.

Proof. First by Cor 6.4 we see each component X_i has $\Delta(X_i, (K_X + \Lambda)|_{X_i}) = 1$ or 0. Second, once we obtain a connected component $U \subset X$ such that $\Delta(U, (K_X + \Lambda)|_U) = 1$ and $\Delta(X_i, (K_X + \Lambda)|_{X_i}) = 0$ for each $X_i \subset X \setminus U$, we see that $X \setminus U$ will be composed with several trees of log surfaces T_j with $\Delta(T_j, (K_X + \Lambda)|_{T_j}) = 0$ by Lemma 6.3 and induction hypothesis. Therefore it remains to describe U.

We distinguish between two cases whether there is an irreducible component X_i such that $\Delta(X_i, (K_X + \Lambda)|_{X_i}) = 1$.

Case 1. There is a component X_i such that $\Delta(X_i, (K_X + \Lambda)|_{X_i}) = 1$. Then by Cor 6.7 and Cor 6.9, either $(K_X + \Lambda)|_{X_i}$ is composed with a pencil of elliptic curves, X_i is non-normal, or $(K_X + \Lambda)|_{X_i}$ is very ample.

If $(K_X + \Lambda)|_{X_i}$ is composed with a pencil of elliptic curves, then by Cor 6.7 and Cor 6.9, for each irreducible components X_j connected to X_i , $(K_X + \Lambda)|_{X_j}$ is composed with a pencil of elliptic curves as well, $X_i \cap X_j$ is a fiber and $\Delta(X_j, (K_X + \Lambda)|_{X_j}) = 1$. Therefore, inductively, every $(K_X + \Lambda)|_{X_k}$ is composed with a pencil of elliptic curves. Each X_i is connected to at most two other components, as there are at most two fibers as connecting curves which pass through the base point of $|(K_X + \Lambda)|_{X_i}|$ on X_i . Thus X = U is a string of such surfaces glued along fibers.

If $(K_X+\Lambda)|_{X_i}$ is very ample. Then by Cor 6.7 and Cor 6.9, every other irreducible component X_j connected to X_i has $\Delta(X_j, (K_X+\Lambda)|_{X_j})=0$ and the connecting curves of them are lines. It is easy to check $U=X_i$. Moreover, $K_X+\Lambda$ is very ample by Lemma 6.6.

If X_i is non-normal, then by Lemma 6.3 other component X_j is either non-normal or has $\Delta(X_j, (K_X + \Lambda)|_{X_j}) = 0$ and X is a tree of such surfaces. Let $\nu \colon \tilde{X} \to X$ be a partial normalization along the non-normal curves on X_j . It is easy to check that $\Delta(\bar{X}, \nu^*(K_X + \Lambda)) = 0$. $\nu^*H^0(X, K_X + \Lambda) \subset H^0(\bar{X}, \nu^*(K_X + \Lambda))$ has a base point $c \in \mathbb{P} := |\nu^*(K_X + \Lambda)|^*$. We see that c is also the base point of $|(K_X + \Lambda)|_{X_j}|$ for any non-normal X_j . If there is only one non-normal surface X_i , then $U = X_i$. If there are two non-normal surfaces X_i , X_j , then U is the unique

string of surfaces contained in X with X_i , X_j as the ends. If there are more than two non-normal surfaces, we claim that they lies on a unique minimal string of surfaces, which is U. Otherwise there are three non-normal surfaces contained in a fork of surfaces $Y \subset X$. By Lemma 6.3, we see that the base point c lies on each $X_k \subset Y$. However, in the central surface of Y, there are three connecting curve passing through c, which is impossible. Hence the claim is true.

Case 2. Each irreducible component X_i has $\Delta(X_i, (K_X + \Lambda)|_{X_i}) = 0$.

If there are two irreducible components X_j , X_k such that $\Delta(X_j \cup X_k, (K_X + \Lambda)|_{X_j \cup X_k}) = 1$, then by Lemma 6.8, $X_j \cap X_k$ is neither a line on X_j nor X_k , and $r_{X_j \to X_j \cap X_k}((K_X + \Lambda)|_{X_j}) = r_{X_k \to X_j \cap X_k}((K_X + \Lambda)|_{X_k}) = 3$. It is easy to see that X is a tree of log surfaces. Ungluing X along $X_j \cap X_k$, there will be two connected tree of surfaces $V_1 \supset X_j$, $V_2 \supset X_k$. We claim $\Delta(V_1, (K_X + \Lambda)|_{V_1}) = \Delta(V_2, (K_X + \Lambda)|_{V_2}) = 0$. Otherwise assume $\Delta(V_1, (K_X + \Lambda)|_{V_1}) = 1$, then $\Delta(V_1 \cup X_k, (K_X + \Lambda)|_{V_1 \cup X_k}) = 1$ implies $V_1 \cap X_k = X_j \cup X_k$ is a line on X_k , contradiction. Hence $U = X_j \cap X_k$ and X is a tree of log surfaces whose connecting curves are lines except $X_j \cap X_k$.

Finally we consider the case that all the connecting curve are lines. It is easy to see that X is not a tree, otherwise $\Delta(X, K_X + \Lambda) = 0$. Hence there is a minimal cycle of surfaces U of log surfaces such that $\Delta(U, (K_X + \Lambda)|_U) = 1$.

Corollary 6.13. Let X be a connected reducible Gorenstein stable surface with $K_X^2 = p_g - 1$. Then X is a union of two \mathbb{P}^2 glued along a quartic curve. X is a double cover of \mathbb{P}^2 and it can be deformed into a smooth one. $(K_X^2 = 2)$

Proof. If $X \setminus U$ is not empty, then there is a leaf log surface X_i such that $\Delta(X_i, K_X | X_i) = 0$. While $K_X |_{X_i} = K_{X_i} + \bar{D}_i$ and the connecting curve \bar{D}_i is a line, which is impossible. Hence X = U. A similar discussion tells us that X is not a string of X_i such that $|K_X|_{X_i}|$ is composed with a pencil. Therefore X is either a string of surfaces containing non-normal ones or a union of two irreducible components whose connecting curve is not a line. We show that the first case does not occur. Otherwise X = U is a string of surfaces glued along lines passing through $c \in X$ where c is the base point of $|K_X|$. However, in this case c would not be a Gorenstein slc singularity, a contradiction.

Let $X=X_1\cup X_2$ with $\Delta(X_i,K_X|_{X_i})=0$ and $r_{X_i\to X_1\cap X_2}(K_X|_{X_i})=3$. Then X_i is \mathbb{P}^2 , Σ_d or C_{n-1} . While in these cases $\ker \mathcal{R}_{X_i\to X_1\cap X_2}=0$ (otherwise $K_X|_{X_i}=K_{X_i}+X_1\cap X_2\geq X_1\cap X_2$ as divisors, which is impossible), thus $h^0(X_i,K_X|_{X_i})=r_{X_i\to X_1\cap X_2}(K_X|_{X_i})=3$. Hence X_i is \mathbb{P}^2 , and the connecting curve $X_1\cap X_2$ is a curve of degree 4.

REFERENCES

- [1] Valery Alexeev. Moduli spaces $M_{g,n}(W)$ for surfaces. In Higher-dimensional complex varieties (Trento, 1994), pages 1–22. de Gruyter, August 1996.
- [2] Valery Alexeev. Higher-dimensional analogues of stable curves. In *International Congress of Mathematicians*. Vol. II, pages 515–536. Eur. Math. Soc., Zürich, 2006.
- [3] Wolf P. Barth, Klaus Hulek, Chris A. M. Peters, and Antonius Van de Ven. Compact complex surfaces, volume 4 of Ergebnisse der Mathematik und ihrer Grenzgebiete. 3. Folge. Springer-Verlag, Berlin, second edition, 2004.
- [4] Marieamelie Bertin. On singular varieties having an extremal secant line[J]. Communications in Algebra, 2006, 34(3): 893-909.

- [5] Jingshan Chen. Normal Gorenstein stable log surfaces with $(K_X + \Lambda)^2 = p_q(X, \Lambda) 1$, Communications in Algebra (2018), DOI: 10.1080/00927872.2018.1435794
- Marco Franciosi, Rita Pardini, and Sönke Rollenske. Gorenstein stable surfaces with K_X^2 1 and $p_g > 0$. Mathematics (2015).
- Marco Franciosi, Rita Pardini, and Sönke Rollenske. Log-canonical pairs and Gorenstein
- stable surfaces with $K_X^2=1$. Mathematics 151.8(2015):1529-1542. Takao Fujita. On the structure of polarized varieties with Δ -genera zero. J.fac.sci.univ.tokyo Sect.ia Math 22(1975):103-115.
- Takao Fujita. Classification theories of polarized varieties. Cambridge University Press, 1990.
- [10] La Nave, Gabriele. Explicit stable models of elliptic surfaces with sections. Mathematics (2002).
- János Kollár and Shigefumi Mori. Birational geometry of algebraic varieties, volume 134 of Cambridge Tracts in Mathematics. Cambridge University Press, Cambridge, 1998. With the collaboration of C. H. Clemens and A. Corti, Translated from the 1998 Japanese original.
- [12] Janós Kollár. Moduli of varieties of general type. In G. Farkas and I. Morrison, editors, Handbook of Moduli: Volume II, volume 24 of Advanced Lectures in Mathematics, pages 131–158. International Press, 2012.
- [13] János Kollár. Singularities of the minimal model program, volume 200 of Cambridge Tracts in Mathematics. Cambridge University Press, Cambridge, 2013. With a collaboration of Sándor Kovács.
- János Kollár. Moduli of varieties of general type. 2014. book in preparation.
- [15] János Kollár and Nick Shepherd-Barron. Threefolds and deformations of surface singularities. Invent. Math., 91(2):299-338, 1988.
- [16] Janós Kollár, K. E. Smith, and A. Corti. Rational and nearly rational varieties. Cambridge University Press Cambridge (2004):vi,235.
- [17] Henry B. Laufer. On minimally elliptic singularities. Amer. J. Math., 99(6):1257-1295, 1977.
- Wenfei Liu and Sönke Rollenske. Geography of Gorenstein stable log surfaces[J]. Transactions of the American Mathematical Society, 2013, 368(4).
- Masayoshi Nagata. On rational surfaces I. Memoirs of the College of Science University of Kyoto, 33,(1960):351-370.
- [20] Miles Reid. Chapters on algebraic surfaces. In Complex algebraic geometry, volume 3 of IAS/Park City Math. Ser., pages 3-159. Amer. Math. Soc., Providence, RI, 1997.
- [21] Fumio Sakai. Semistable curves on algebraic surfaces and logarithmic pluricanonical maps. Math. Ann., 254(2):89-120, 1980.
- [22] Shuichiro Tsunoda and De-Qi Zhang. Noether's inequality for noncomplete algebraic surfaces of general type. Publ. Res. Inst. Math. Sci., 28(1):21-38, 1992.

Department of Mathematics, Peking University, Beijing 100871

Current address: Department of Mathematics, Peking University, Beijing 100871

E-mail address: chjingsh@math.pku.edu.cn