Quenched mean-field theory for the majority-vote model on complex networks

FENG HUANG¹, HANSHUANG CHEN² (a) and CHUANSHENG SHEN³

¹ School of Mathematics and Physics, Anhui Jianzhu University, Hefei 230601, China

² School of Physics and Material Science, Anhui University, Hefei, 230601, China

³ Department of Physics, Anging Normal University, Anging, 246011, China

PACS 89.75.Hc – Networks and genealogical trees PACS 05.45.-a – Nonlinear dynamics and chaos PACS 64.60.Cn – Order-disorder transformations

Abstract –The majority-vote (MV) model is one of the simplest nonequilibrium Ising-like model that exhibits a continuous order-disorder phase transition at a critical noise. In this paper, we present a quenched mean-field theory for the dynamics of the MV model on networks. We analytically derive the critical noise on arbitrary quenched unweighted networks, which is determined by the largest eigenvalue of a modified network adjacency matrix. By performing extensive Monte Carlo simulations on synthetic and real networks, we find that the performance of the quenched mean-field theory is superior to a heterogeneous mean-field theory proposed in a previous paper [Chen *et al.*, Phys. Rev. E 91, 022816 (2015)], especially for directed networks.

Introduction. – Dynamical processes taking place on complex networks are often used to model a wide variety of phenomena [1–5]. Examples include spreading of diseases or opinions through a population [6,7], neural activity in the brain [8], and cascading failure on power grid [9]. Owing to the inherent randomness and heterogeneity in the interacting patterns, it has lead to dynamics on complex networks drastically different from those on regular lattices in Euclidean space [10]. So far, unveiling the relationship between the topologies of the underlying networks and the dynamics on them is still a hot topic of considerable attention.

Mean-field theory (MFT) is the most commonly used to obtain (relatively) low-dimensional descriptions for the systems under study. For homogeneous networks, MFT is quite accurate. However, for heterogeneous networks such as scale-free networks (SFN), ordinary MFT fails since degrees of nodes are largely different from each other. An improved MFT, termed heterogeneous MFT (HMFT) was proposed for the analysis of general dynamical processes on heterogeneous networks. By assuming that nodes with the same degree are statistically equivalent, the HMFT writes down a set of degree-based equations for governing the evolutions of dynamical processes on complex networks [6, 10]. Some well-known conclusions of the HMFT include the absence of epidemic threshold in susceptibleinfected-susceptible (SIS) model [11, 12] and the anomalous behavior of Ising model [13–17] in SFN with degree exponent less than 3. It is widely accepted that the HMF theory is exact only when the underlying networks are annealed where dynamical correlations among neighboring nodes are absent [6, 10]. An annealed network requires that the time scale of network evolution is much faster than that of dynamics on it. In other words, an annealed network is far from static, in contrasts with a network where links are fixed permanently in time. While the latter network is referred to as a quenched network. Almost concurrently, a quenched MFT (QMFT) was proposed to study the dynamics on arbitrary quenched networks. The basic idea of QMFT is to derive evolution equations for each node by assuming that the dynamic state of each node is statistically independent of the state of its nearest neighbors. For example, the QMFT predicts that the epidemic threshold of SIS model equals to the inverse of the largest eigenvalue of the adjacency matrix of the underlying network [18–20]. Furthermore, there are several extensions of HMFT-based [21–26] and QMFT-based [27–29] theories have been developed that take into account the role of dynamical correlations.

The majority-vote (MV) model is a simple nonequilib-

 $^{^{(}a)}$ chenhshf@ahu.edu.cn

rium Ising-like system with up-down symmetry [30]. In the model, each individual is assigned to a binary spin variable ± 1 . In each time step, each spin tends to align with the local neighborhood majority but with a noise parameter f giving the probability of misalignment. As fincreases, the model presents a continuous order-disorder phase transition at a critical value f_c . The MV model has been extensively studied for various interacting substrates, such as regular lattices [31–34], random graphs [35,36], small-world networks [37–39], scale-free networks [40,41], and modular networks [42].

In a recent work [43], we have used the HMFT to derive the critical noise f_c , which is determined by

$$(1 - 2f_c) \sum_{k} \frac{k^2 P(k)}{\langle k \rangle} 2^{1-k} C_{k-1}^{\lceil (k-1)/2 \rceil} = 1,$$
(1)

where P(k) is degree distribution defined as the probability that a node chosen at random has degree k, and $\langle k \rangle$ is the average degree. $C_k^n = k!/[n!(k-n)!]$ is the binomial coefficient and $\lceil \cdot \rceil$ is the ceiling function. For large k, by Stirling's approximation, $C_{k-1}^{\lceil (k-1)/2 \rceil} \approx 2^{k-1}/\sqrt{k\pi/2}$, and f_c is thus given explicitly,

$$f_c = \frac{1}{2} - \frac{1}{2} \sqrt{\frac{\pi}{2}} \frac{\langle k \rangle}{\langle k^{3/2} \rangle},\tag{2}$$

where $\langle k^n \rangle = \sum_k k^n P(k)$ is the *n*th moment of degree distribution.

As mentioned before, HMFT is only exact for annealed networks. While for quenched networks, QMFT is expected to be more accurate than HMFT. To fill this gap, here we develop a QMFT for the dynamics of the MV model. We show that the critical noise can be determined by the leading eigenvalue of a modified adjacency matrix of the underlying network. By performing extensive Monte Carlo (MC) simulations on diverse types of networks, we find that the QMFT is superior to the HMFT.

Model. – Let us first define the MV model on an unweighed network with size N, where the network is described by an adjacency matrix **A**. The elements of **A** are defined as $A_{ij} = 1$ if there exists an edge from node i to node j, and $A_{ij} = 0$ otherwise. The spin of each node is assigned to a binary variable $\sigma_i \in \{-1, +1\}$ (i = 1, ..., N). The system evolves as follows: for each node i, we determine the majority spin of its neighborhood. With probability f the node i takes the opposite sign of the majority, otherwise it takes the same spin as the majority. f is called the noise parameter. In this way, the spin flipping probability of node i is given by

$$w_{i} = \frac{1}{2} \left[1 - (1 - 2f) \sigma_{i} S(\Theta_{i}) \right], \qquad (3)$$

with

$$\Theta_i = \sum_j A_{ij} \sigma_j,\tag{4}$$

where S(x) = sgn(x) if $x \neq 0$ and S(0) = 0. In the latter case the spin σ_i is flipped to ± 1 with equal probabilities 1/2. For f = 0, the MV model is equivalent to the zerotemperature Ising model with Glauber dynamics [44,45].

The MV model does not only play an important role in the study of nonequilibrium phase transitions, but also helps to understand opinion dynamics in social networks [46]. In this model, binary spins can represent two opposite opinions, and the noise parameter f plays the role of the temperature in equilibrium systems.

Results. – To proceed the QMFT, let us define p_i as the probability that the spin of node *i* takes $\sigma_i = 1$. The dynamical evolution of p_i is governed by the rate equation,

$$\frac{dp_i}{dt} = -p_i w_i^+ + (1 - p_i) w_i^-, \tag{5}$$

where w_i^+ (w_i^-) is the flipping probabilities of node *i* with spin +1 (-1). According to the dynamics of the MV model, w_i^+ can be written as the sum of two parts,

$$w_{i}^{+} = f\varphi_{i} + (1 - f)(1 - \varphi_{i}), \qquad (6)$$

where the first part is the product of the probability φ_i of the majority spin among the neighborhood of the node *i* being +1 and the probability *f* of the minority rule being applied, and the second part is the product of the probability $1 - \varphi_i$ of the minority spin among the neighborhood of the node *i* being +1 and the probability 1 - f of the majority rule being applied. Likewise, w_i^- is expressed as,

$$w_i^- = (1 - f) \varphi_i + f (1 - \varphi_i).$$
 (7)

Considering $w_i^+ + w_i^- = 1$, Eq. (5) reduces to

$$\frac{dp_i}{dt} = -p_i + w_i^-. \tag{8}$$

The probability φ_i can be written as

$$\varphi_i = \sum_{n = \lceil k_i^{out}/2 \rceil}^{k_i^{out}} \left(1 - \frac{1}{2} \delta_{n, k_i^{out}/2} \right) \xi_{n, k_i^{out}}, \tag{9}$$

where k_i^{out} is the outdegree of node *i*, and δ is the Kronecker delta function. $\xi_{n,k_i^{out}}(i)$ is the probability that there are *n* up spins among the neighborhood $\mathcal{N}(i)$ of node *i*, which can be calculated by

$$\xi_{n,k_i^{out}} = \sum_{\mathcal{U}(i) \subseteq \mathcal{N}(i)} \prod_{j \in \mathcal{U}(i)} p_j \prod_{j \in \bar{\mathcal{U}}(i)} (1-p_j), \qquad (10)$$

where $\mathcal{U}(i)$ are all the subsets of $\mathcal{N}(i)$ that contains n neighbor(s) of node i, $|\mathcal{U}(i)| = n \in [0, k_i^{out}]$. $\overline{\mathcal{U}}(i)$ is the complement of the subset $\mathcal{U}(i)$, i.e., $\mathcal{U}(i) \cup \overline{\mathcal{U}}(i) = \mathcal{N}(i)$ and $\mathcal{U}(i) \cap \overline{\mathcal{U}}(i) = \emptyset$. Obviously, there are $C_{k_i^{out}}^n$ possibilities for the subsets $\mathcal{U}(i)$.

Since $\varphi_i = 1/2$ at $p_i = 1/2$ for all *i*, one can easily check that $p_i = 1/2$ is always a stationary solution of Eq. (8). For convenience, let us note this trivial solution as \mathbf{p}^* . Such a trivial solution corresponds to a disordered phase. An ordered phase can emerge when the noise parameter f is lower than the so-called critical value, f_c , below which the trivial solution $p_i = 1/2$ loses its stability. Thus, f_c is determined by the maximal eigenvalue of Jacobian matrix that is null, $\Lambda_{\max}(\mathbf{J}) = 0$, where the elements of the matrix \mathbf{J} are given by,

$$J_{ij} = -\delta_{ij} + (1 - 2f) \left. \frac{\partial \varphi_i}{\partial p_j} \right|_{\mathbf{p}^*}.$$
 (11)

If $j \notin \mathcal{N}(i)$, φ_i is considered to be independent of p_j , so that $\frac{\partial \varphi_i}{\partial p_j} = 0$. If $j \in \mathcal{N}(i)$, $\frac{\partial \varphi_i}{\partial p_j}$ at \mathbf{p}^* can be derived as follows. For $j \in \mathcal{U}(i)$ and $|\mathcal{U}(i)| = n$, the remaining n-1 nodes different from node j are included in the set $\mathcal{U}(i)$. There exist $C_{k_i^{out}-1}^{n-1}$ possibilities for $\mathcal{U}(i)$, and its contribution to the partial derivation $\partial \varphi_i / \partial p_j$ is positive in terms of Eq. (10). For $j \in \overline{\mathcal{U}}(i)$, there exist $C_{k_i^{out}-1}^{n}$ possibilities for $\mathcal{U}(i)$, and its contribution to the partial derivation $\partial \varphi_i / \partial p_j$ have partial derivation is negative. $C_{k_i^{out}}^n = C_{k_i^{out}-1}^n + C_{k_i^{out}-1}^{n-1}$ holds for any n. Therefore, we have

$$\frac{\partial \varphi_{i}}{\partial p_{j}}\Big|_{\mathbf{p}^{*}} = A_{ij} \sum_{n=\lceil k_{i}^{out}/2 \rceil}^{k_{i}^{out}} \left(1 - \frac{1}{2}\delta_{n,k_{i}^{out}/2}\right) \times \left(C_{k_{i}^{out}-1}^{n-1} - C_{k_{i}^{out}-1}^{n}\right) \left(\frac{1}{2}\right)^{k_{i}^{out}-1} = A_{ij}C_{k_{i}^{out}-1}^{\lceil k_{i}^{out}/2 \rceil - 1} 2^{1-k_{i}^{out}}.$$
(12)

Substituting Eq. (12) into Eq. (11), we obtain

$$J_{ij} = -\delta_{ij} + (1 - 2f) A_{ij} C_{k_i^{out} - 1}^{\lceil k_i^{out}/2 \rceil - 1} 2^{1 - k_i^{out}}.$$
 (13)

Again, f_c is obtained when the largest eigenvalue of **J** is null, yielding

$$f_c = \frac{1}{2} \left(1 - \frac{1}{\Lambda_{max}(\tilde{\mathbf{A}})} \right), \tag{14}$$

where the elements of the matrix $\hat{\mathbf{A}}$ are

$$\tilde{A}_{ij} = A_{ij} C_{k_i^{out} - 1}^{\left\lceil k_i^{out}/2 \right\rceil - 1} 2^{1 - k_i^{out}}.$$
(15)

Eq. (14) is the central result of the present work. From the Perron-Frobenius theorem, since \tilde{A}_{ij} is non-negative, and assuming that it is irreducible, its largest eigenvalue is real and positive.

For $f < f_c$, analytically deriving nontrivial solution of p_i is generally impossible. To this end, one can numerically iterate N-intertwined Eq. (8) at stationary, $p_i = \varphi_i$. However, direct calculation of φ_i is not practical, since the combination number of the subsets $\mathcal{U}(i)$ is tremendously large, especially for nodes with high outdegrees. To overcome this difficulty, we adopt a recursive formulae developed in Ref. [47]. The probability $\xi_{n,k_i^{out}}$ in Eq. (10) can be calculated by

$$\xi_{k,j} = (1 - p_j)\xi_{k,j-1} + p_j\xi_{k-1,j-1}, 0 \le k \le j \le k_i^{out}.$$
 (16)

The boundary conditions for Eq.(16) are $\xi_{-1,j} = \xi_{j+1,j} = 0$ $(j = 0, \dots, k_i^{out})$, and $\xi_{0,0} = 1$. Once p_i is obtained, average magnetization of node *i* can be calculated as $m_i = 2p_i - 1$, and average magnetization per node as $m = \sum_{i=1}^N m_i/N$.

To numerically determine the critical noise f_c from MC simulations, we calculate the magnetization m and the susceptibility χ , defined as

$$m = \left\langle \frac{1}{N} \sum_{i=1}^{N} \sigma_i \right\rangle,\tag{17}$$

$$\chi = N\left(\left\langle m^2 \right\rangle - \left\langle m \right\rangle^2\right),\tag{18}$$

where $\langle \cdots \rangle$ denotes time averages taken in the stationary regime.

Let us now start the validation of the QMFT for a simple homogeneous network, the random k-regular networks (RkRN). For RkRN, all nodes have the same degree k and degree distribution follows $P(k) = \delta(\langle k \rangle)$, while the edges among nodes are linked at random. From $\Lambda_{\max}(\tilde{\mathbb{A}}) = C_{k-1}^{\lceil k/2 \rceil - 1} 2^{1-k} \Lambda_{\max}(\mathbb{A})$ and $\Lambda_{\max}(\mathbb{A}) = k$, we arrive at the critical noise of RkRN,

$$f_c^{RkRN} = \frac{1}{2} - \frac{1}{kC_{k-1}^{\lceil k/2 \rceil - 1}2^{2-k}}.$$
 (19)

For large $k,\ C_{k-1}^{\lceil k/2\rceil-1}\approx 2^{k-1}/\sqrt{(k-1)\pi/2}$ by Stirling's approximation, and thus

$$f_c^{RkRN} \approx \frac{1}{2} - \frac{1}{2k} \sqrt{\frac{(k-1)\pi}{2}} \approx \frac{1}{2} - \frac{1}{2} \sqrt{\frac{\pi}{2k}},$$
 (20)

which is consistent with the result of HMFT, Eq. (2). However, for any randomly heterogeneous networks, on the one hand, it is generally impossible to analytically obtain $\Lambda_{\max}(\mathbb{A})$, which can be instead calculated numerically. It should be noted that there were some attempts to examine the spectral properties of network adjacency matrices with given degree distributions [48], which might be a heuristic effect on the present work. On the other hand, the result of QMFT is different from that of HMFT.

Fig. 1(a) shows the magnetization m as a function of noise intensity f in RKRN with N = 10000 and three different average degree $\langle k \rangle = 6$, 10, and 20. The networks are generated according to the Molloy-Reed model [49]: each node is assigned a random number of stubs kthat is drawn from a given degree distribution. Pairs of unlinked stubs are then randomly joined. The lines and symbols in Fig. 1(a) indicate the QMFT and simulation results, respectively. Fig. 1(b) shows the susceptibility χ

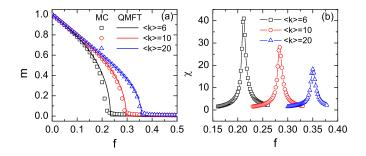


Fig. 1: (Color online). (a) The magnetization m and (b) the susceptibility χ as a function of the noise intensity f on RkRN with network size N = 10000. The lines and symbols in (a) indicate the QMFT and simulation results, respectively.

as a function of f. χ exhibits a sharp peak at the critical noise f_c . MC simulation gives $f_c = 0.212$, 0.284, and 0.350 for $\langle k \rangle = 6$, 10, and 20, respectively. The QMFT predicts $f_c = 0.233$, 0.297, and 0.358 for $\langle k \rangle = 6$, 10, and 20, respectively. The discrepancy between them becomes more apparent for smaller $\langle k \rangle$. The better accuracy of the QMFT for larger $\langle k \rangle$ is intuitive since topological distance among nodes decreases as the average degree increases making the mean-field premise a more credible hypothesis.

We next demonstrate the results on directed networks. A directed network is constructed as follows. We start with an undirected network, and then turn each undirected edge, $i \leftrightarrow j$, into a directed edge, $i \rightarrow j$ or $i \leftarrow j$ with equal probabilities 1/2. The average outdegree and the average indegree of the resulting directed network are $\langle k^{out} \rangle \equiv \langle k^{in} \rangle = \langle k \rangle / 2$, where $\langle k \rangle$ is the average degree of the original undirected network. Unlike HMFT, the QMFT does not require that the underlying networks are undirected. Fig. 2 shows m (left axis) and χ (right axis) as a function of f on a directed network, generated by a RkRN with N = 10000 and $\langle k \rangle = 10$ (named as D-RkRN for shorts). MC simulation and QMFT show the critical noises are respective $f_c = 0.196$ and 0.200, as shown by the symbols and lines (left axis). There are in excellent agreement between them. Moreover, we substitute k in Eq. (1) and Eq. (2) with k^{out} , which enables HMFT to be applied to directed networks. It is found that the HMFT result is $f_c = 0.230$ (see Table 1 for comparison). As expected, QMFT is obviously superior to HMFT in predicting critical point on directed networks.

To further test the potential of our QMFT on other networks, we consider synthetic networks: Erdös-Rényi (ER) random networks (undirected) [50] Barabási-Albert (BA) scale-free networks (undirected) [51], directed ER (D-ER) networks and directed BA (D-BA) networks, as well as real networks: the Email network of the University at Rovira i Virgili (containing 1133 nodes and 5451 directed edges) [52] and Wikivote network (containing 7115 nodes and 103689 directed edges) [53]. The sizes and the average degrees of the ER network and BA network we

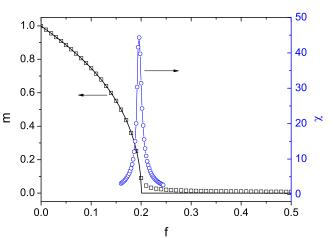


Fig. 2: (Color online). The magnetization m (left axis) and the susceptibility χ (right axis) as a function of the noise intensity f on a directed network with network size N = 10000 and $\langle k^{out} \rangle \equiv \langle k^{in} \rangle = 5$, generated by a RkRN. The lines and symbols (left axis) indicate the QMFT and simulation results, respectively.

use are both N = 10000 and $\langle k \rangle = 6$. The results for the critical noise are summarized in Table 1. One can see that the performances of the QMFT on all the listed networks are better than HMFT, especially for directed networks. The reason why HMFT does not work well in directed networks maybe lie in an assumption of degree uncorrelated networks used in HMFT to obtain explicitly the expression of f_c . In general, such an assumption is no longer valid for directed networks. While for QMFT, it is only based on the network adjacency matrix that attains the full information of the network topology, whether the network is undirected or directed.

Table 1: Comparison of critical noise f_c on seven networks.

Table 1. Comparison of critical holds $f_{\mathcal{E}}$ on seven networks				
Network	Type	MC	QMFT	HMFT
D-RkRN	directed	0.196	0.200	0.230
\mathbf{ER}	undirected	0.272	0.310	0.321
BA	undirected	0.236	0.261	0.265
D-ER	directed	0.116	0.121	0.180
D-BA	directed	0.190	0.207	0.259
Email	directed	0.073	0.102	0.268
Wikivote	directed	0.312	0.366	0.437

Recently, an inertial effect was added to the dynamics of the MV model, such that the spin-flip probability of each node depends not only on the its neighboring spins, but also on its own spin [54]. In the inertial MV model, Eq. (5) is rewritten as

$$\Theta_i = (1 - \theta) \sum_j A_{ij} \sigma_j / k_i^{out} + \theta \sigma_i, \qquad (21)$$

where $\theta \in (0, 0.5]$ controls the strength of the inertia. Note that for $\theta = 0$ one recovers the original MV model.

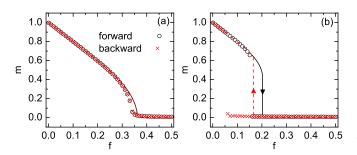


Fig. 3: (Color online). The magnetization m as a function of the noise intensity f on a ER network with $N = 10^4$ and $\langle k \rangle = 20$ for $\theta = 0.1$ (a) and $\theta = 0.3$ (b). The lines and symbols indicate the QMFT and simulation results, respectively.

Interestingly, the order-disorder phase transition is changed from a usual continuous or second-order type to a discontinuous or first-order one when θ is larger than a critical value θ_c [54,55]. If the inertia is placed to partial nodes, a mixture of discontinuous and continuous phase transitions from fully ordered phase to partially ordered phase and then to disordered phase was observed [56]. To derive QMFT in the inertial MV model, the probability φ_i in Eq. (7) and Eq. (8) should be replaced by φ_i^+ and φ_i^- , respectively. Here φ_i^+ (φ_i^-) is the conditional probability that the majority spin among the neighborhood of node *i* being +1, providing that the spin of node *i* is up (down). They can be written as,

$$\varphi_i^{\pm} = \sum_{n=n_i^{\pm}}^{k_i^{out}} \left(1 - \frac{1}{2} \delta_{n,n_i^{\pm}} \right) \xi_{n,k_i^{out}}, \qquad (22)$$

where $n_i^+ = k_i^{out}(1-2\theta)/[2(1-\theta)]$ and $n_i^- = k_i^{out}/[2(1-\theta)]$ satisfying $\Theta_i = 0$ in Eq. (21). In the steady state, one has that

$$p_i = \frac{w_i^-}{w_i^+ + w_i^-}.$$
 (23)

Fig. 3 shows m as a function of f for two different values of θ on a ER network with $N = 10^4$ and $\langle k \rangle = 20$. The simulation results (symbols) are obtained by performing forward and backward simulations, respectively. The former is done by calculating the stationary value of m as f increases from 0 to 0.5 in steps of 0.01 and using the final configuration of the last simulation run as the initial condition of the next run, while the latter is performed by decreasing f from 0.5 to 0 with the same step. For $\theta = 0.1$, forward and backward simulations coincide indicating that the order-disorder transition is continuous. For $\theta = 0.3$, forward and backward simulations form a hysteresis loop, a feature of a discontinuous phase transition. The lines shows the theoretical results obtained by numerically solving Eq. (23). Although the theory agrees qualitatively with MC simulation, there exist obvious disagreements between them in evaluating the critical point of the discontinuous phase transition.

Conclusions. – In conclusion, we have developed a QMFT for studying the MV model on complex networks. The QMFT can not only predict the phase transition behavior of the MV model, but also can analytically derive the critical point of the transition. Our proposed theory has shown that the critical point of the MV model is determined by the leading eigenvalue of a modified adjacency matrix of the underlying network. This result is similar but different from the results of QMFT in the SIS model and in the Ising model. In the latter two models, the critical points are directly determined by the leading eigenvalue of the adjacency matrix. By extensive MC simulations on various networks, we found that the QMFT is better than the HMFT in predicting the critical point, especially for directed networks. However, for networks with low average degrees, both of them overestimate the critical point. Therefore, in the future it will be desirable to develop high-order theories (such as pair approximation) to obtain more accurate estimation of the critical point of the networked MV model.

* * *

We acknowledge the supports from the National Natural Science Foundation of China (Grants No. 11405001, No. 11475003, No. 61473001), the Key Scientific Research Fund of Anhui Provincial Education Department (Grants No. KJ2016A015) and "211" Project of Anhui University (Grants No. J01005106).

REFERENCES

- BOCCALETTI S., LATORA V., MORENO Y., CHAVEZ M. and HWANG D.-U., *Phys. Rep.*, **424** (2006) 175.
- [2] ARENAS A., DÍAZ-GUILERA A., KURTHS J., MORENO Y. and ZHOU C., Phys. Rep., 469 (2008) 93.
- [3] BOCCALETTI S., BIANCONI G., CRIADO R., DEL GENIO C. I., GÓMEZ-GARDENES J., ROMANCE M., SENDINA-NADAL I., WANG Z. and ZANIN M., *Physics Reports*, 544 (2014) 1.
- [4] RODRIGUES F. A., PERON T. K., JI P. and KURTHS J., Phys. Rep., 610 (2016) 1.
- [5] BOCCALETTI S., ALMENDRAL J., GUAN S., LEYVA I., LIU Z., SENDIÑA-NADAL I., WANG Z. and ZOU Y., *Physics Reports*, 660 (2016) 1.
- [6] PASTOR-SATORRAS R., CASTELLANO C., VAN MIEGHEM P. and VESPIGNANI A., *Rev. Mod. Phys.*, 87 (2015) 925.
- [7] WANG Z., BAUCH C. T., BHATTACHARYYA S., D'ONOFRIO A., MANFREDI P., PERC M., PERRA N., SALATHÉ M. and ZHAO D., *Physics Reports*, **664** (2016) 1.
- [8] HONEY C. J., SPORNS O., CAMMOUN L., GIGANDET X., THIRAN J. P., MEULI R. and HAGMANN P., Proc. Natl. Acad. Sci. USA, 106 (2009) 2035.
- BULDYREV S. V., PARSHANI R., PAUL G., STANLEY
 H. E. and HAVLIN S., *Nature*, 464 (2010) 1025.
- [10] DOROGOVTSEV S. N., GOLTSEVE A. V. and MENDES J.
 F. F., *Rev. Mod. Phys.*, 80 (2008) 1275.

- [11] PASTOR-SATORRAS R. and VESPIGNANI A., Phys. Rev. Lett., 86 (2001) 3200.
- [12] BOGUÑÁ M., PASTOR-SATORRAS R. and VESPIGNANI A., *Phys. Rev. Lett.*, **90** (2003) 028701.
- [13] ALEKSIEJUK A., HOLYSTA J. A. and STAUFFER D., *Physica A*, **310** (2002) 260.
- [14] BIANCONI G., Phys. Lett. A, **303** (2002) 166.
- [15] DOROGOVTSEV S. N., GOLTSEV A. V. and MENDES J.
 F. F., *Phys. Rev. E*, 66 (2002) 016104.
- [16] LEONE M., A.VÁZQUEZ, VESPIGNANI A. and ZECCHINA R., *Eur. Phys. J. B*, **28** (2002) 191.
- [17] BRADDE S., CACCIOLI F., DALL'ASTA L. and BIANCONI G., Phys. Rev. Lett., **104** (2010) 218701.
- [18] WANG Y., CHAKRABARTI D., WANG C. and FALOUTSOS C., Epidemic spreading in real networks: An eigenvalue viewpoint in proc. of Reliable Distributed Systems, 2003. Proceedings. 22nd International Symposium on (IEEE) 2003 pp. 25–34.
- [19] MIEGHEM P. V., OMIC J. and KOOIJ R., *IEEE ACM Trans. Netw.*, **17** (2009) 1.
- [20] GÓMEZ S., ARENAS A., BORGE-HOLTHOEFER J., MEL-ONI S. and MORENO Y., Europhys. Lett., 89 (2010) 38009.
- [21] EAMES K. T. D. and KEELING M. J., Proc. Natl. Acad. Sci. U.S.A., 99 (2002) 13330.
- [22] GLEESON J. P., Phys. Rev. Lett., 107 (2011) 068701.
- [23] BOGUÑÁ M., CASTELLANO C. and PASTOR-SATORRAS R., *Phys. Rev. Lett.*, **111** (2013) 068701.
- [24] MATA A. S., FERREIRA R. S. and FERREIRA S. C., New J. Phys., 16 (2014) 053006.
- [25] KISS I. Z., RÖST G. and VIZI Z., Phys. Rev. Lett., 115 (2015) 078701.
- [26] CAI C.-R., WU Z.-X., CHEN M. Z. Q., HOLME P. and GUAN J.-Y., Phys. Rev. Lett., 116 (2016) 258301.
- [27] CATOR E. and VAN MIEGHEM P., Phys. Rev. E, 85 (2012) 056111.
- [28] MATA A. S. and FERREIRA S. C., Europhys. Lett., 103 (2013) 48003.
- [29] KISS I. Z., MORRIS C. G., SÉLLEY F., SIMON P. L. and WILKINSON R. R., Journal of mathematical biology, 70 (2015) 437.
- [30] DE OLIVEIRA M. J., J. Stat. Phys., 66 (1992) 273.
- [31] KWAK W., YANG J.-S., SOHN J.-I. and KIM I.-M., Phys. Rev. E, 75 (2007) 061110.
- [32] WU Z.-X. and HOLME P., Phys. Rev. E, 81 (2010) 011133.
- [33] ACUÑA LARA A. L., SASTRE F. and VARGAS-ARRIOLA J. R., *Phys. Rev. E*, **89** (2014) 052109.

- [34] ACUÑA LARA A. L. and SASTRE F., Phys. Rev. E, 86 (2012) 041123.
- [35] PEREIRA L. F. C. and MOREIRA F. G. B., *Phys. Rev. E*, 71 (2005) 016123.
- [36] LIMA F. W. S., SOUSA A. and SUMUOR M., Physica A, 387 (2008) 3503.
- [37] CAMPOS P. R. A., DE OLIVEIRA V. M. and MOREIRA F.
 G. B., *Phys. Rev. E*, 67 (2003) 026104.
- [38] LUZ E. M. S. and LIMA F. W. S., Int. J. Mod. Phys. C, 18 (2007) 1251.
- [39] STONE T. E. and MCKAY S. R., Physica A, 419 (2015) 437.
- [40] LIMA F. W. S., Int. J. Mod. Phys. C, 17 (2006) 1257.
- [41] LIMA F. W. S. and MALARZ K., Int. J. Mod. Phys. C, 17 (2006) 1273.
- [42] HUANG F., CHEN H. S. and SHEN C. S., Chin. Phys. Lett., 32 (2015) 118902.
- [43] CHEN H., SHEN C., HE G., ZHANG H. and HOU Z., Phys. Rev. E, 91 (2015) 022816.
- [44] ZHOU H. and LIPOWSKY R., Proc. Natl. Acad. Sci. USA, 102 (2005) 10052.
- [45] CASTELLANO C. and PASTOR-SATORRAS R., J. Stat. Mech., (2006) P05001.
- [46] CASTELLANO C., FORTUNATO S. and LORETO V., Rev. Mod. Phys., 81 (2009) 591.
- [47] KUO W. and ZUO M., Optimal Reliability Modeling: Principles and Applications (John Wiley and Sons, Inc.) 2003.
- [48] NADAKUDITI R. R. and NEWMAN M. E. J., Phys. Rev. E, 87 (2013) 012803.
- [49] MOLLOY M. and REED B., Random Struct. Algorithms, 6 (1995) 161.
- [50] ERDÖS P. and RÉNYI A., Publ. Math. Inst. Hung. Acad. Sci., 5 (1960) 17.
- [51] BARABÁSI A.-L. and ALBERT R., Science, 286 (1999) 509.
- [52] GUIMERÀ R., DANON L., DÍAZ-GUILERA A., GIRALT F. and ARENAS A., *Phys. Rev. E*, 68 (2003) 065103.
- [53] LESKOVEC J., HUTTENLOCHER D. and KLEINBERG J., (2010) 1361.
- [54] CHEN H., SHEN C., ZHANG H., LI G., HOU, Z. and KURTHS J., Phys. Rev. E, 95 (2017) 042304.
- [55] CHEN H., SHEN C., ZHANG H. and KURTHS J., Chaos, 27 (2017) 081102.
- [56] HARUNARI P. E., DE OLIVEIRA M. M. and FIORE, C. E., *Phys. Rev. E*, **96** (2017) 042305.