# Low and intermediate energy stopping power of protons and antiprotons in canonical targets

C. C. Montanari\* and J. E. Miraglia<sup>†</sup>

Consejo Nacional de Investigaciones Científicas y Técnicas - Universidad de Buenos Aires, Instituto de Astronomía y Física del Espacio, Pabellón IAFE, 1428 Buenos Aires, Argentina; and Universidad de Buenos Aires, Facultad de Ciencias Exactas y Naturales, Departamento de Física, Ciudad Universitaria, 1428 Buenos Aires, Argentina. (Dated: July 5, 2017)

In this work we propose a non-perturbative approximation to the electronic stopping power based on the central screened potential of a projectile moving in a free electron gas, by Nagy and Apagyi [Phys. Rev. A 58 (1998) R1653]. We used this model to evaluate the energy loss of protons and antiprotons in ten solid targets: Cr, C, Ni, Be, Ti, Si, Al, Ge, Pb, Li and Rb. They were chosen as canonicals because they have reliable Wigner-Seitz radius,  $r_s$ =1.48 to 5.31, which cover most of the possible metallic solids. Present low velocity results agree well with the experimental data for both proton and antiproton impact. Our formalism describes the binary collision of the projectile and one electron of the free electron gas. It does not include the collective or plasmon excitations, which are important in the intermediate and high velocity regime. The distinguishing feature of this contribution is that by using the present model for low to intermediate energies and the Lindhard dielectric formalism for intermediate to high energies, we describe the stopping due to the free electron gas in an extensive energy range. Moreover, by adding the inner-shell contribution using the shellwise local plasma approximation, we were able to describe all the available experimental data in the low, intermediate and high energy regions.

#### I. INTRODUCTION

The energy loss of ions in solids has historically been a subject of interest due to its importance in different fields of technological and biological interest, such as ion beam analysis, radiation damage, and range of ions in matter. The relevance of this subject can be noted in the extended compilation of experimental data in [1], very active up to the present time.

The theoretical developments cover from the Bethe theory for high energies in the 30s [2] up to the time-dependent DFT for very low impact velocities [3–6], going through the dielectric formalism by Lindhard [7–9] and later models [10–12], the free electron gas models [13, 14], and the binary theories [15–18]. Very effective too are the semiempirical descriptions and codes, the most extended of which is SRIM [19]. Many reviews on this subject have been published, see for example the classic ones by Fano [20] and Inokuti [21], or more recently by Arista [22] and Sigmund [23].

In the last decade, the stopping power has had a revival due to the requirement of more accurate experimental data, and to the possibilities and precision of the up to date techniques [24]. Perhaps the most challenging ones are the low-energy antiproton experiments at CERN and the future prospects of the Facility for Antiproton and Ion Research [25, 26] at Darmstadt.

Based on the publications of experimental works compiled in [1], the number of measured ion-target systems has increased from 74 in the period 2005-2008, to 96 in

2009-2012 and 158 in 2013-2016. The studied targets are approximately two-third compounds (mainly oxides and polymers) and one-third atomic targets, with special interest in the very low velocity range (i.e. v < 1). This revival is related not only to the direct interest in the stopping powers but also to the inclusion of these values in simulations with different purposes [27, 28]. It must be mentioned that most of the values included in these simulations come from SRIM [19], or the ICRU reports [29], and important discrepancies have been reported [24, 28, 30].

The impulse of the new experimental measurements of stopping by low energy projectiles (i.e. by antiprotons [31–33] and by protons [34–38]) beards the theoretical developments. The expected linear dependence with the velocity, the influence of d-electron excitation and the density of electrons involved in the projectile loss of energy, have attracted many of the stopping power experimental efforts in the last years [39–45]. The theoretical work on low energy stopping is extensive, such as by the groups of Echenique [46, 47], Nagy [48–50], Arista [17, 51–53], Cabrera-Trujillo [54], and more recently Kadyrov [18, 55] and Grande [56].

The accuracy of the new experimental techniques and the necessity of full theoretical data, lead us to wonder which is the highest theoretical precision to describe these low-energy new experimental measurements. For this purpose, we present here a non-perturbative binary collisional model to describe the electronic stopping power dS/dx of heavy charged projectiles in a free electron gas (FEG). The description at low impact velocities v is amplified by calculating the friction parameter Q = (dS/dx)/v. In order to have a clear view of the problem to solve, we analyze the case of protons and an

<sup>\*</sup> mclaudia@iafe.uba.ar

<sup>†</sup> miraglia@iafe.uba.ar

tiprotons (no charge state considerations), and targets of well-established Wigner-Seitz radius,  $r_s$ .

We define the canonical metallic solids as those of reliable  $r_S$ , thus any doubts arising from their description can be dispelled. The criterion we followed is that the theoretical  $r_S$  obtained considering the atomic density and the number of valence electrons do not defer more than 5% with respect to the value deduced from the experimental plasmon energy [57]. In this way, we state these canonical targets as settings for future theoretical and experimental comparisons.

We present in this work a non-perturbative binary collisional model to describe the electronic stopping power of heavy charged projectiles in a free electron gas (FEG). The present model is based on the central screened potential of a projectile moving in a free electron gas, by Nagy and Apagyi [48], corrected in order to verify the cusp condition. Thus, we have successfully faced the theoretical problem of negative induced density by negative charge intruders [58].

The main characteristics of our proposal are: i) the use of a central potential  $V_Z(r)$  that is Coulombic at the origin and decays exponentially at large distances; ii) an induced density that verifies the closure relation, which is finite at the origin and never becomes negative (as it happens if we use the Yukawa potential); iii) the cusp condition is imposed through an additional parameter  $\lambda$ . This strategy is valid at low energies, or at least where plasmons play a minor role. It only accounts for the outer electrons, so that inner-shell contributions have to be included in an independent form.

The goal of this work is to describe the stopping power of ions in solids in an extended energy region. For this purpose, we resort to two different descriptions for the valence electron contribution: the present binary non-perturbative model for low and intermediate energies, and the perturbative dielectric formalism in the intermediate to high energy region. The dielectric formalism is perturbative but contains not only binary but also the collective excitations. The inner-shell contribution is included by using the proved shellwise local plasma approximation (SLPA) [11, 59, 60].

We chose ten canonical targets, Cr, C, Be, Ti, Si, Al, Ge, Pb, Li and Rb, of Wigner-Seitz radius  $r_S = 1.48 - 5.31$ , covering most of the metallic solids. These targets belong to the groups of alcaline metals (Li, Rb, Be), the post transition metals (Al, C, Si, Ge, Pb), and the first groups of the transition metals (Ti and Cr). Among the transition metals, those elements with few d-electrons also have well-established  $r_s$  values (groups 3 to 6 of the periodic table of elements). Instead, we skip here groups 7 to 12, where d-electrons play a quasi FEG role depending on the impact velocity. There are very interesting targets that have been an object of extensive experimental research in the last decade, focused on targets such as Pd, Pt, Cu, Ag, Cu, Au, or Zn [39–45].

In this contribution we only consider targets for which there are low energy experimental data in the literature. For proton impact we use the compilation in [1], for antiproton impact the measurements by Möller and collaborators [31–33].

We describe the present formalism in section II. In section III we show the scope of the model by comparing it with the low energy measurements for protons and antiprotons. We extend the theoretical-experimental comparison from 0.25 to 500 keV by combining the binary and the dielectric formalisms for the FEG, and the SLPA for the inner shells. The experimental needs and future prospects are discussed in section IV. Atomic units are used in all this paper, except when it is explicitly stated.

#### II. THEORY

#### A. Potential and density

Consider a heavy bare Coulomb projectile of charge Z and velocity v travelling within a FEG. Let us model the projectile-electron interaction by means of the central effective potential  $V_Z(r)$  introduced by Nagy and Apagyi [48]:

$$V_Z(r) = -\frac{Z}{r} \left( V_1 e^{-\mu_1 r} + V_2 e^{-\mu_2 r} \right), \tag{1}$$

with

$$\begin{cases} V_1 = \frac{(\alpha + \beta)^2}{4\alpha\beta}, & \mu_1 = \alpha - \beta, \\ V_2 = -\frac{(\alpha - \beta)^2}{4\alpha\beta}, & \mu_2 = \alpha + \beta \end{cases},$$

This screened potential tends exponentially to zero at large distances and has the correct limit  $V_Z(r) \to -Z/r$  as  $r \to 0$  for any value of  $\alpha$  and  $\beta$ .

The induced density  $n_i$  can be determined by using the Poisson equation to get

$$n_i(r) = Z \frac{(\alpha^2 - \beta^2)^2}{16\pi\alpha\beta} (e^{-\mu_1 r} - e^{-\mu_2 r}).$$
 (2)

It can be easily checked that  $n_i$  verifies the desired closure relation

$$\int d\overrightarrow{r} \ n_i(r) = Z,\tag{3}$$

as far as  $Re(\alpha + \beta) > 0$ , and that it is finite at r = 0,

$$n_i(r) = \frac{Z}{8\pi} (\alpha^2 - \beta^2)^2 \left(\frac{1}{\alpha} - r\right) + O(r^2).$$
 (4)

Following Nagy and Echenique [61], the parameters  $\alpha$  and  $\beta$  are defined as

$$\alpha = \sqrt{b/\lambda + \omega_P/\sqrt{\lambda}},\tag{5}$$

$$\beta = \sqrt{b/\lambda - \omega_P/\sqrt{\lambda}},\tag{6}$$

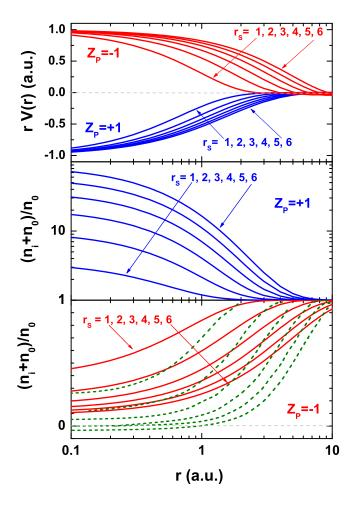


FIG. 1. Screening potentials and electronic densities generated by protons  $(Z_P = +1)$  and antiprotons  $(Z_P = -1)$  at rest in a FEG. We display it for different values of  $r_S = 1-6$  as indicated inside the figure. Curves: Solid-lines, present results, which verify the cusp condition at the origin, and have positive densities for any value of  $r_S$ ; dashed-lines, the results for antiprotons in a FEG by Singwi [58].

where b can be related to the real part of the Lindhard dielectric function,

$$b = \frac{v_F^2/3}{\frac{1}{2} + \frac{v_F^2 - v^2}{4v \ v_F} \log \left| \frac{v + v_F}{v - v_F} \right|},\tag{7}$$

with  $v_F$  being the Fermi velocity,  $v_F = 1.917 \ r_S^{-1}$ , and  $\omega_P = 1.732 \ r_S^{-3/2}$  is the plasmon frequency. As in [61], we leave  $\lambda$  as a free parameter determined by imposing the cusp condition to the density,

$$-2Z = \lim_{r \to 0} \frac{\frac{d}{dr} n_i(r)}{n_i(r) + n_0}.$$
 (8)

Note that Eq. (7) introduces the dependency of the potential with the ion velocity. The asymptotic limits of

(7) are

$$b \to \begin{cases} v_F^2/3, & as \ v \to 0 \\ v^2, & as \ v \to \infty \end{cases}$$
 (9)

The cusp condition greatly improves the behavior of  $n_i$  at the origin, erasing nonphysical negative electronic densities. For example, in the case of antiprotons at rest in a FEG,  $\lambda=1$  gives negative density,  $n_i(0)+n_0<0$ , for certain values of  $r_S$ . Instead, by imposing the cusp condition (8) to get  $\lambda$ , very reasonable values are obtained, i.e.  $-n_0 < n_i(0) < n_0$ . It is worth mentioning that, no matter the impact velocity, the electronic density always verifies the cusp condition at the origin.

In Fig. 1 we plotted the potentials and total electronic densities (solid lines) generated by protons (Z = +1) and antiprotons (Z = -1) at rest. We consider  $r_S$  ranging from 1 to 6, which covers by far all the known values. As expected, the potential tends to be Coulombic as  $r_S$ increases (the density of electrons decreases, and therefore the screening too). The induced densities displayed in Fig. 1 satisfy the cusp condition imposed by  $\lambda$ . As can be noted, even the densities originated by antiprotons never become negative. The shape of the density induced by a negative charge can also be interpreted as a pair distribution function. For the sake of comparison, we include in Fig. 1 the pair distribution function reported by Singwi et al. [58]. It is the best Random Phase Approximation (RPA), including short-range correlation and exchange effect. Even so, this RPA pair distribution function presents negative densities at the origin for  $r_S > 4$ .

At high velocities  $(v >> v_F)$ ,  $\lambda \to 1$ , and the following expected limits are verified:

$$V(r) \underset{v \to \infty}{\to} -\frac{Z}{r} e^{-\frac{\omega_P}{v} r}, \tag{10}$$

and

$$n_i(r=0) + n_0 \underset{v \to \infty}{\longrightarrow} n_0 \left(1 + 2 \frac{Z}{v}\right).$$
 (11)

Beyond the theoretical validity of these limits, the physics involved in the present model only describes binary collisional processes. The collective electronic excitations, also known as plasmon excitations, are not included. The plasmon contribution is important at high energies. Within the dielectric formalism, the minimum impact velocity  $v_P$  to excite plasmons can be approximated as [62]

$$v_P/v_F \simeq 1 + (3\pi v_F)^{-1/2}$$
. (12)

We will return to this point in section III where we compare our results (using the present non-perturbative model and using the Linhard dielectric formalism) to the existing experimental data.

#### B. Stopping power and friction

The calculation of stopping power, or energy loss per unit path length, dS/dx, implies the integration of the electron momentum  $\overrightarrow{k}_i$  over all the Fermi sphere [13],

$$\frac{dS}{dx}(v) = 2 \int \frac{d\overrightarrow{k}_i}{(2\pi)^3} \theta(k_i - k_F) \frac{ds}{dx}(\overrightarrow{k'}_i)$$
 (13)

with

$$\frac{ds}{dx}(\overrightarrow{k'}_i) = 2\pi \frac{k'_i}{v} \overrightarrow{k'_i} \cdot \overrightarrow{v} \sigma_{tr}(\overrightarrow{k'_i})$$
 (14)

and  $\overrightarrow{k_i'}=\overrightarrow{k_i}-\overrightarrow{v}$  the relative velocity. The transport cross section  $\sigma_{tr}(k)$  is

$$\sigma_{tr}(k) = \frac{4\pi}{k^2} \sum_{l=0}^{\infty} (l+1) \sin^2 \left[ \delta_l(k) - \delta_{l+1}(k) \right]$$
 (15)

with  $\delta_l(k)$  being the phase shifts generated by the potential  $V_Z(r)$ . The central potential given by (1) is expressed in terms of exponentials, so the first Born approximation to  $\sigma_{tr}(k)$  can be calculated straightforwardly.

An alternative expression to the transport cross section has been recently proposed by Grande [56], derived from the retarding force due to an asymmetrically-induced charge density acting on the projectile. This non-central density is calculated from the spherically symmetric potential using the partial-wave expansion in a frame fixed to the ion. The results by Grande [56] are interesting, mainly in the intermediate energy region, which is the conflictive zone where the validity of the high energy models (including plasmons) and the low energy ones (binary) compete.

The stopping power can also be expressed in terms of the friction parameter  $Q_Z(v)$  as

$$\frac{dS}{dx} = Z^2 \ v \ Q_Z(v),\tag{16}$$

According to Fermi and Teller, at low impact velocities the stopping power is expected to show a linear dependency with the velocity, and so  $Q_Z(v)$  tends to a constant. In the perturbative regime the stopping power is proportional to  $Z^2$ , so  $Q_Z(v)$  is independent of Z.

The linear response theory (LRT) by Ferrel and Ritchie [13], predicts  $\,$ 

$$Q^{LRT}(v \to 0) = \frac{2}{3\pi} \left( \ln \left( 1 + \frac{6.03}{r_S} \right) - \frac{1}{1 + \frac{r_S}{6.03}} \right). \tag{17}$$

This is a first perturbative approximation, therefore insensitive to the charge Z of the intruder.

Taking into account the projectile charge and velocity and the screening by the FEG, a reasonable criterion for the perturbative regime is

$$v/v_F > Z_P r_S. (18)$$

In fact, as  $v_F = 1.917/r_S$ , then this criteria is equivalent to  $v \ge 1.917 Z_P$ . We will return to this in the next section in view of the theoretical-experimental comparison.

TABLE I. The 10 solid targets studied here, their Wigner-Seitz radii,  $r_S$ , and Fermi velocity,  $v_F$  [57], the calculated minimum velocity for plasmon excitation,  $v_P$ , given by (12), and the present results for the friction in the limit  $v \to 0$  for proton,  $Q_{+1}(0)$ , and antiproton  $Q_{-1}(0)$  impact, as defined in (16). Atomic units are used throughout this table.

	$r_S$	$r_S^{exp}$	$v_F$	$v_P/v_F$	$Q_{+1}(0)$	$Q_{-1}(0)$
Cr	1.48	1.55	1.30	1.29	0.307	0.176
C	1.60	1.66	1.20	1.30	0.295	0.163
Be	1.87	1.78	1.03	1.32	0.269	0.141
Ti	1.92	1.93	1.00	1.33	0.264	0.137
Si	2.01	1.97	0.955	1.33	0.256	0.131
Al	2.07	2.12	0.927	1.34	0.250	0.127
Ge	2.09	2.02	0.918	1.34	0.248	0.126
Pb	2.30	2.26	0.834	1.36	0.229	0.113
Li	3.27	3.21	0.587	1.43	0.150	0.075
Rb	5.31	5.45	0.361	1.54	0.041	0.048

# III. RESULTS AND COMPARISON WITH THE EXPERIMENTAL DATA

In this section we display the results of the present formalism for antiproton and proton impact in Cr, C, Be, Ti, Si, Al, Ge, Pb, Li, and Rb. We chose them because they are typical canonical metals, i.e. their valence electrons act as a free electron gas of constant and well known value of  $r_S$ . As we will comment later in this work, there are many more metallic targets that could be described using the present model, but there are no experimental measurements at low energies to compare with (see section IV).

In table I we list the ten targets, their  $r_S$  and  $v_F$  values [57], the calculated  $v_P$  [62], and our non-perturbative results for  $Q_{+1}(v)$  and  $Q_{-1}(v)$  in the limit  $v \to 0$ . These values may be used as predictions for future low energy measurements by proton and antiproton impact.

# A. Proton and antiproton energy loss at low impact velocities

In what follows we compare our friction  $Q_Z(v)$  at low impact energies with the experimental data available in the literature. We focus on this energy region in order to have only the contribution of the valence electrons. In Fig. 2 we report our results for proton  $Q_{+1}$ , and for antiproton impact  $Q_{-1}$ , in the limit  $v \to 0$  as a function of  $r_S$ . The theoretical values displayed in table I for specific targets are also included in Fig. 2. These results confirm the experimental evidence that protons cede more energy to the FEG than antiprotons.

We also include in Fig. 2 (dotted line) the prediction of the linear response theory (LRT) by Ferrel and Ritchie [13], Eq. (17), which is independent of the projectile charge. The comparison of our non-perturbative

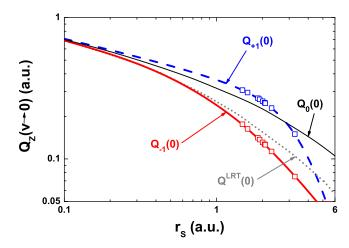


FIG. 2. The friction in the limit  $v \to 0$ , as a function of  $r_S$ . Curves: present results for antiprotons,  $Q_{-1}$ , solid-red line; protons,  $Q_{+1}$  dashed-blue line; and  $Q_0$  given by Eq. (19), thin black line; and grey dotted-line,  $Q^{LRT}(v)$  in the linear response theory by Ferrel and Ritchie [13] given by (17). Symbols: hollow squares are the theoretical values displayed in table I for specific targets.

values and the linear ones is very interesting. Our results correctly tend to the  $Q_{LRT}$  as  $r_s \to 0$ , where we can consider that the screening of the projectile is so high that it can be described as a perturbation. On the contrary, as  $r_S$  increases, the projectile becomes a huge perturbation to the FEG so the linear models cannot describe it.

To explore the perturbative limit we also calculated the friction for  $Z \to 0$ ,

$$Q_0(v) = \lim_{Z \to 0} Q_Z(v) \tag{19}$$

and plotted it in Fig. 2 (black solid line). For  $r_S > 1$ ,  $Q_0$  divides the region between  $Q_{+1}$  and  $Q_{-1}$ , the known Barkas effect [64].

The description of the energy loss by antiproton impact is a challenge for any model. But it has the advantage that there is no possibility of charge exchange [25]. The measurements by Moeller et al. [31–33] for antiprotons in several targets let us to test our theory with the Coulomb sign of the intruder. In Fig. 3 we display the present values for the friction as a function of the impact velocity for antiprotons in C, Si, and Al. Note that the agreement is very good in a linear-scale plot. We focused on the low velocity region in order to have only the valence electron contribution. Inner shells, however, may be contributing for Al above v = 1.5. The theoretical description of low-energy antiproton measurements is an open path for future experimental research [25]. Energy loss investigation is part of the physics program of the next-generation antiproton source FLAIR (Facility for Low-energy Antiproton and Ion Research) [63], planned for the next five years.

At low impact energies the stopping power depends

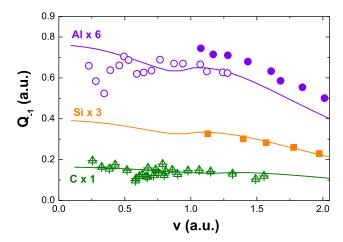


FIG. 3. The friction parameter  $Q_Z$  as a function of the impact velocity for antiprotons in C, Si and Al. Curves, present non-perturbative results; symbols, experimental data: for Al, empty circles [31], solid circles [33]; for Si, solid squares [33]; and for C, crossed triangles [32].

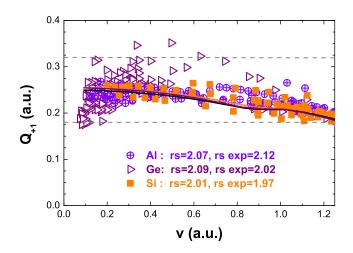


FIG. 4. The friction parameter Q as a function of the impact velocity for protons in Ge, Al and Si. Curves, present non-perturbative results; symbols, experimental data available, as compiled in [1].

only on the value of  $r_S$ , so it should be the same for different metals of similar  $r_S$ . In Fig. 4 we plot together the experimental data for protons in three targets of  $r_S \simeq 2$ , Al, Ge and Si. As can be noted in this figure, all the low energy measurements are quite close within the experimental spread. We also display in this figure our theoretical results for Al, Si and Ge, which are actually very close and nicely describe the low energy measurements in the three targets. This confirms that  $r_S$  is the only relevant parameter at low energies.

The experimental frictions displayed in Fig. 4 are  $Q_{+1}^{exp}=0.25\pm0.07$ , and so are our theoretical results,

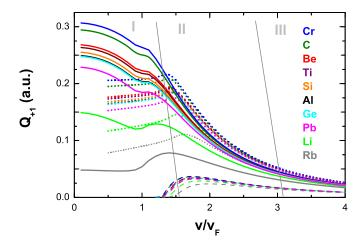


FIG. 5. [color online] Friction for protons in different targets as a function of the ratio of the impact velocity and the Fermi velocity. Curves: solid-lines, the present non-perturbative results; dotted-lines, the Lindhard dielectric formalism results; dashed-lines, the isolated plasmon excitation contribution included in the calculations using the dielectric formalism. The different targets are plotted following the order: from top to bottom they are Cr, C, Be, Ti, Al, Si, Ge, Li, and Rb.

with  $Q_{+1} \to 0.25$  as  $v \to 0$ . Similar values of the friction at low energies are expected for other metals of  $r_S \simeq 2$ , such as Zn, Ga or Te. The recent low energy measurements for protons in Zn [43] confirm this. But the most interesting point is the prediction of the value of  $Q_{+1}$  for future measurements in Te, with no data of stopping at all, or in Ga, with no low energy measurements [1].

#### B. Low to intermediate energy region

Above certain impact velocity  $v_P$ , the energy loss implies not only binary but also collective excitations (plasmons) [13]. Though the present non-linear binary theory has the correct high energy limit, in the intermediate energy region it lacks the collective contribution. The extension to impact velocities  $v>v_P$  can be performed by using the well-known Lindhard dielectric formalism [7, 8]. This formalism includes both binary and collective excitations, and tends to the Bethe limit at high energies. But it is a linear response approximation, therefore valid within the perturbative limits.

A detailed comparison of the friction as a function of the impact velocity by using the present model (non-perturbative) and the Lindhard dielectric formalism (perturbative) is presented in Fig. 5. The results for protons in Cr, C, Be, Ti, Si, Al, Ge, Pb, Li and Rb, are displayed in this figure from top to bottom. Note that the lowest the  $r_S$  the largest the stopping power. Three regions I, II and III, are indicated in Fig. 5, separated at  $v_P$  and 2  $v_P$ . In region I ( $v < v_P$ ), the present colli-

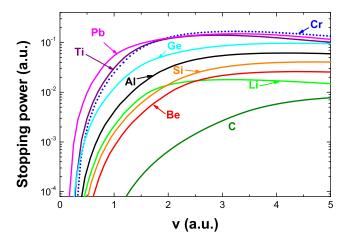


FIG. 6. [color online] Inner-shell contribution to the stopping power of protons in Cr, Pb, Ti, Ge, Al, Si, Li, Be and C, as function of the impact velocity. Curves, results obtained with the SLPA considering from the K-shell to the sub-valence one, according to each target. [11, 59, 60].

sional formalism (solid lines) is very appropriate because it includes all the perturbative orders and only binary collisions are involved. Instead, the dielectric formalism (dotted lines) is very poor, it underestimates the stopping power in this region. On the contrary, in region III  $(v>2\ v_P)$ , which is clearly perturbative, the dielectric formalism is correct since it includes both plasmons and single-electron excitations. The non-perturbative results are below the dielectric ones in this region. Region II is the intermediate one, in which non-linear effects and plasmon contribution compete in importance. The validity of each formalism in this region is subject to the comparison with the experimental data, as will be shown in section III D.

We also include in Fig. 5 the isolated plasmon contribution (dashed lines). Note that the impact velocity  $v_P$  above which the plasmon excitation starts contributing agrees quite well with the values in table I. It can be observed that for  $v > v_P$  plasmon excitation is not negligible at all. As predicted by Lindhard and Winter [8], at very high energies the equipartition rule holds and the binary stopping equals to the plasmon one.

# C. Extension to higher energies, the inner-shell contribution

At sufficiently high impact energies the impinging projectile will be able to remove sub-valence electrons. To extend the theoretical description to intermediate and high velocities we include the inner-shell contribution by resorting to the SLPA [11, 59, 60]. During the last years we have developed this model based on the dielectric formalism and the local plasma approximation by Lindhard

and Scharff [9]. The contribution of each sub-shell of target electrons is described including screening, collective response and correlation in the final state. The inputs are the densities and binding energies of each sub-shell. For non-relativistic atoms, i.e. atomic numbers up to 54, they can be obtained from the Hartree-Fock wave functions by Bunge et al. [65]. For targets of higher atomic numbers, the relativistic Dirac equation must be solved. The most interesting characteristic of the SLPA is that it is a density-based model, therefore capable of being used for molecular targets as far as a good description of the different shells electronic density is available [66, 67]. The great limitation is that it is a perturbative model.

In Fig. 6 we display the SLPA results for the stopping power due to the inner-shells of Cr, C, Be, Ti, Al, Si, Ge, Li and Pb. For Pb (Z=82, relativistic target) we used the results obtained by employing the GRASP code in [60]. For the rest, we used the atomic wave functions by Bunge [65]. As we are dealing with solids, the binding energies are slightly different from those of the gas phase. We use the experimental binding energies relative to the top of the Fermi level for metals compiled by Williams [68], instead of the theoretical values for single atoms, which correspond to gases.

It can be noted in Fig. 6 that the inner-shell contribution falls down several orders of magnitude when going from high to low energies. We are fully aware of the inability of the perturbative SLPA to describe the low energy region, but inner-shell contribution is relatively negligible in this energy region. On the contrary, as velocity increases, the relative importance of the inner-shells grows and, at the same time, the validity of the SLPA starts to hold.

# D. Comparison with the experiments in an extended energy range

We performed an extensive comparison of the present theoretical results and the experimental data in the IAEA database [1]. We analyzed the stopping of protons in Cr, C, Be, Ti, Si, Al, Ge, Pb and Li. We did not include Rb in this comparison because there are no measurements in the low energy region, which is our main interest. By combining our non-perturbative and perturbative calculations in different energy regions, we managed to cover an extended range of (0.25-500) keV. The extension to higher impact energies by using the dielectric formalism and the SLPA has already been demonstrated [11, 59, 60].

In Figs. 7-9 we compare our theoretical results with the available experimental data [1] for the nine targets mentioned above. We display the friction for the lowest velocities in order to heighten the low stopping values. Instead, for the highest velocities we plotted the stopping power.

We show in these three figures the total values using the non-perturbative approximation for the FEG (red solid lines), and the perturbative model for the FEG (blue dashed lines). The total stopping power was obtained by adding the SLPA results for the inner-shell contribution. The experimental data in Figs. 7-9 follow the same notation using different letters as symbols as in [1].

We separate three regions as in Fig. 5. Both boundaries, at  $v_P$  and 2  $v_P$ , are displayed with vertical dashedlines. These energy regions involve different physical regimes. In the low energy region I, valence electrons are the main contribution and a non-perturbative description is mandatory. The high energy region III corresponds to the perturbative regime. As mentioned before, the intermediate region II is very interesting because plasmon excitation starts to occur and the validity of the perturbative description will depend on each case. It is worth to note that the stopping maximum is in this region, for impact velocity  $v \gtrsim v_P$ .

Figure 7 displays the present results for Cr, C and Be  $(r_S = 1.48, 1.6 \text{ and } 1.87, \text{ respectively})$ . In the upper plot, for protons in Cr, our non-perturbative results clearly describe the experimental measurements in the whole energy range. The data by Eppacher and Semrad [69] of 1992 (represented by letter "F" in this plot) is the most recent one and covers an extended energy region from 20 - 700 keV. Only the low energy values, i.e. impact velocity below 1.2, seem to be too large. There is no experimental data for v < 1. New low energy measurements for this system are welcome. On the other hand, the FEG of Cr has the highest electronic density, or equivalently, the smallest  $r_S$  considered here. This implies a large screening of the projectile, and almost a perturbative regime in the whole velocity range. This explains the agreement of the perturbative calculations down to impact velocities  $v \geq 1.7$ .

Also displayed in Fig. 7 are the present results for stopping of protons in amorphous Carbon. This is one of the targets with more experimental measurements due to its different applications. However, the complexity of carbon (amorphous or cristal phases) also introduces dispersion among different sets of measurements. We show in this figure the available data since 1980. It can be noted that our non-perturbative friction reproduces the experiments in regions II and III, but overestimates a little in region I. As predicted, the perturbative results are reasonable for  $v \geq 1.917~Z_P$ . Note that for carbon we also reproduce very well the antiproton impact measurements, even for very low velocities (see Fig. 3).

Finally, for Beryllium, at the bottom part of Fig. 7, we begin to note the difference between the non-perturbative and the perturbative descriptions, the latter including plasmons. The separation between the curves is clear for  $v > v_P$ . The agreement of the present non-perturbative results with the low-energy data is very good. However for  $v \geq 1.5$  the non-perturbative results are too low, while the perturbative ones describe well the experiments. This difference is explained by the lack of plasmon contribution in the binary model. The experimental values represented by letters "E" and "I" correspond to the mea-

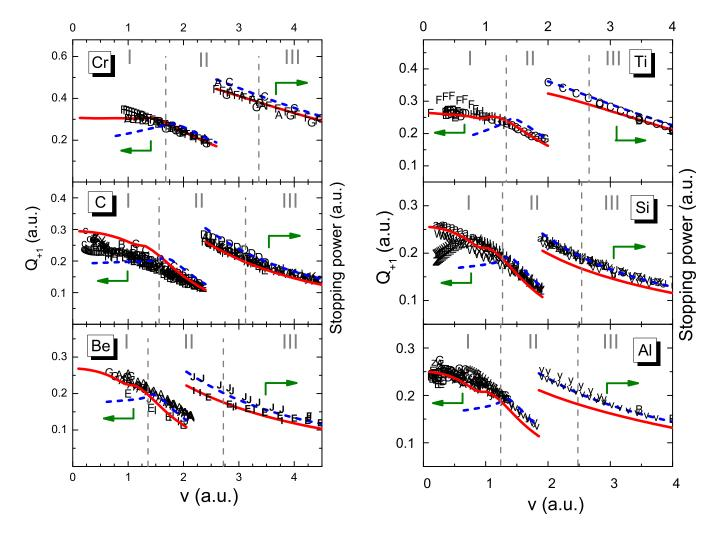


FIG. 7. Total friction  $(v < 1.5 \ v_P)$  and stopping power  $(v > 1.5 \ v_P)$  (including FEG and inner shells) as function of the impact velocity, for protons in Cr, C and Be. Curves: red solid lines, present results using the non-perturbative model for the FEG; blue dashed lines, present values using the Lindhard dielectric function for the FEG (linear response). In both cases the inner-shell contribution is included, calculated with the SLPA [11]. Symbols: letters, available experimental data in [1] and references therein.

surements by Warshaw [70] and by Kahn [71] in the 50s, which are below the general tendency of much recent data [1]. It can be said that the combination of the present non-perturbative model for  $v \leq v_P$  and the dielectric formalism for  $v \geq v_P$  gives a good description of the energy loss of protons in Be in the whole energy range.

Figure 8 displays the present results for Ti, Si and Al. Again the vertical dashed lines separate the three energy regions mentioned above. In the upper figure, the energy loss in Ti is nicely described in the whole energy range, showing a very good agreement with the experiments. For low velocities, v < 1.8 a.u., the present non-perturbative formalism describes the data correctly. Only the low energy measurements by Arkhipov *et al.* 

FIG. 8. Total friction  $(v < 1.5 v_P)$  and total stopping power  $(v > 1.5 v_P)$  (including FEG and inner shells) as function of the impact velocity, for protons in Ti, Si, and Al. Curves and symbols as in 7. For Si and Al the whole available data in [1] is abundant. We only include here the data since 1990. We added recent data for H in Al by Moeller *et al.* [31] (letter G), that was not in [1].

in 1969 [72] (letter "F") are higher than the rest. This detail would not be noticed if we plotted the stopping power instead of the friction coefficient at low energies. Some doubts on the normalization of Arkhipov's data have been stated by Paul in [1]. Titanium is a target of technological importance that deserves new stopping measurements, not only in the low energy region, but also around the stopping maximum, where only one set of data is available (by Ormrod in 1971 [73], letter "G" in this figure). In the intermediate region II, the binary model clearly underestimates the experimental values for  $v \geq 2$ . This can be adjudicated to the lack of plasmons, included in the dielectric formalism.

The energy loss of protons in Si have more than 600 experimental values for the different energies. Among all

these data, we show in Fig. 8 those measured since 1990. It is a criteria to have a clearer view of the experimental tendency and to avoid the great dispersion among the oldest measurements. The agreement of our results for protons in Si shown in Fig. 8 is very good from the very low to the high energies. This is more noticeable if we focus on the latest experimental measurements: the low energy data by Hobbler et al. in 2006 [35] (letter "a" in region I), by Fama et al. in 2002 [36] (letter "W" in regions I and II), and the high energy data by Abdesselam et al. in 2008 [74] (letter "b" in regions II and III). Instead, the measurements by Konac et al. in 1998 [75] (letters "Y" and "Z") are too low for v < 0.7. Again this difference in the friction would be very small if we plot the stopping power in the low velocity regime too. The friction plot acts as a magnifier of the low velocity behavior, which is very demanding for any theoretical description. We describe Si as a free electron gas with no energy gap, and we do not extend the calculations below v = 0.1. We do not discuss here the threshold of the Si as semiconductor [37, 76], which is below v = 0.03. For  $v > v_P$  the perturbative calculation improves the binary one. The combination of formalisms, the non-perturbative one in region I and the dielectric one in regions II and III, lead us to correctly describe the experimental data of stopping power of protons in Si in the whole energy range. This includes the stopping maximum, which is around 52 keV (v = 1.5). For Si, we obtain very good agreement with the experiments, not only for protons (Fig. 8) but also for antiprotons (Fig. 3).

In the bottom plot of Fig. 8 we display the theoretical-experimental comparison for Aluminum, which is one of the most studied targets. As for the previous case, we restrain the comparison to modern experiments (1990 up to now). The agreement at low energies is quite nice, specially with the newest low energy data by Primetzhofer et al. [38] in 2011 (with letters "E" and "D" in Fig. 8). Clearly the perturbative model underestimates the friction in this region. The results in regions II and III show that for  $v > v_P$  the non-perturbative formalism (binary) underestimates the measurements, while the dielectric results (binary and plasmos) nicely describe the data. Our proposal is that the combination of both models allows to describe the stopping of H in Al in the whole energy range, from the very low up to the high energies.

Finally, in Fig. 9 we plot the energy loss of protons in Ge, Pb and Li. We can note in these cases that all the physics involved is enhanced, i.e. the importance of a non-linear description as compared to the contribution of plasmons. For the case of Ge, in the upper part of Fig. 9, the validity ranges of the non-perturbative binary formalism and the dielectric formalism (binary+plamons) are very clear. The description of the experimental data by the non-perturbative calculation in region I is quite good. It nicely links the data by Eppacher and Semrad [69], (with letter "K"), and the most recent measurements (letters "N" and "M") by Bauer and collaborators in Linz [37]. On the other hand, the data by Arkhipov

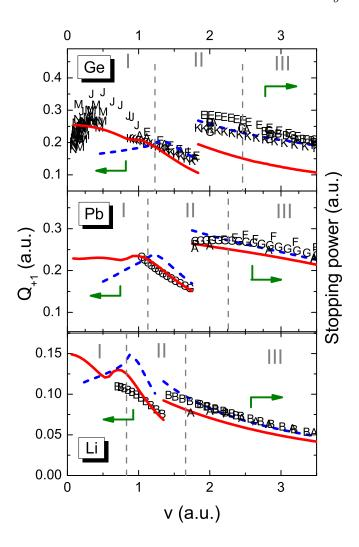


FIG. 9. Total friction  $(v < 1.5 \ v_P)$  and total stopping power  $(v > 1.5 \ v_P)$  (including FEG and inner shells) as function of the impact velocity, for protons in Ge, Pb and Li. Curves and symbols as in 7.

and Gott in 1969 [72] (letter "J") is clearly above the rest. Present results also agree with the TDFDT values for protons in Ge [77], which apply only to very low energies (i.e.  $v \leq 0.6$ ). In regions II and III, our binary formalism underestimates the measurements showing the importance of plasmon excitations in these energy regions. Instead, the perturbative results describe nicely the measurements for  $v > v_P$ , and clearly separate from the binary results. This behavior is the expected one, it has been already found for Si and Al in Fig. 8, but for Ge the difference is more pronounced.

The medium graphic in Fig. 9 corresponds to protons in Pb. This case is special because we are dealing with a relativistic target, 82 bound electrons, including the K-L-M-N-O shells and the 6s<sup>2</sup>-6p<sup>2</sup> electrons as free electron gas. We follow [60] to calculate the inner-shell contribution to the energy loss by using the SLPA together with the relativistic densities of electrons of each

subshell (spin-orbit split) obtained with the GrasP code. In the present calculations, the experimental binding energies were used [68]. This improves our previous results in [60] in the high energy region.

The  $r_S=2.3$  of Pb is higher than in the previous targets, hence it is more non-perturbative. This can be noted in the comparison of both models (solid and dashed curves) in the intermediate region II. We can say that the non-linear contributions are more important than the plasmons for Pb. The binary non-perturbative calculations for Pb clearly improve the perturbative ones for  $v \leq 1.5 \ v_P$ , with very good agreement with Eppacher data [69]. Unfortunately, there are no measurements of stopping of protons in lead below 25 keV. Our results indicate an almost linear tendency of the stopping of protons in Pb for  $v \leq 0.7$ , with  $Q_{+1} \sim 0.23$ . Low energy measurements would be a good test for this prediction.

Finally, we display in the bottom part of Fig. 9 our results and the experimental data for protons in Li. This is the target with the largest value of  $r_S = 3.27$  we here considered, and so the smallest electron density and the lowest Fermi velocity,  $v_F = 0.59$ . This makes Li a very interesting test of our model because it is highly nonperturbative around the stopping maximum, i.e. between 20-40 keV. Only two sets of data are available for this system [1], so more measurements are welcome, mainly for v < 1.5. The present non-perturbative model describes properly the experimental values in the intermediate region II, but it overestimates the data for v < 1. It is worth to mention that different theoretical calculations for H in solid Li by Kaneko [78], and by Cabrera Trujillo et al [79] are also above the measurements by Eppacher et al. [80] around the stopping maximum. In the high energy region III, the perturbative model is valid, and the good description of the experiments for impact velocities v > 1.7 shows the importance of plasmon excitations.

### IV. EXPERIMENTAL SCARCITY AND FUTURE PROSPECTS

The great absent in the comparisons of section III D is Rubidium, with a FEG characterized by  $r_S = 5.31$  and a very low Fermi velocity,  $v_F = 0.361$ . Protons introduce a huge perturbation to such a FEG, which can test any non-perturbative theoretical model to the limit. Unfortunately, the available measurements are for  $v \geq 1.1$ , which is 3 times  $v_F$ . This turns Rb a very interesting target to be studied, experimentally and theoretically, and an opportunity of future research.

We expect the predictions for low-velocity friction as a function of the  $r_S$  presented here (Fig. 2 and table I) to be benchmarks for future measurements. There are more canonical metals [57]. In general, these targets belong to the s and p-blocks of the periodic table of elements (alkaline metals and earth metals, with valence s-electrons; post transition metals and metalloids, with valence p-electrons). However, for many of them

there are no experimental stopping powers at low impact energies. For example, for proton impact in the s-block elements there is no data for impact energies  $E < 20~{\rm keV}$  for Mg  $(r_S{=}2.66)$ , Ca  $(r_S{=}3.27)$ , and Sr  $(r_S{=}3.59)$ , and there is no data at all for Na  $(r_S{=}3.99)$ . Also some relativistic targets, such as Cs  $(r_S{=}5.75)$  and Ba  $(r_S{=}3.74)$  have no stopping data at all. Among the elements of the p-block of metals, there is no low energy data for protons in Ga  $(r_S{=}2.19)$  for  $E < 70~{\rm keV}$ , in Sn  $(r_S{=}2.4)$  for  $E < 20~{\rm keV}$ , and there is no data at any impact energy for protons in Se  $(r_S{=}1.84)$  and Te  $(r_S{=}2.09)$ . Note that the latter is a very interesting case to test the universal predictions of Fig. 4 for the  $r_S \simeq 2$  elements.

The transition metals of groups 7 to 12 of the periodic table have been the focus of attention for the low energy experimental research during the last fifteen years. Unexpected experimental changes were found in friction when d-electrons start to be active in the collisions. It can be thought as an inhomogeneus  $r_S$ , depending on the impact velocity. However, even for the transition metals, those elements of groups 3 to 6 (the d sub-shells mostly empty) have canonical  $r_s$  values and could be tested by our non-perturbative model if low energy stopping data were available. Some examples are V  $(r_S=1.66)$ , with no data for E < 30 keV, Nb  $(r_S=3.07)$  with no data for E < 20 keV and great dispersion of the experimental data around the maximum of the sopping power, and Mo  $(r_S=1.61)$  with no data for E < 70 keV. Even the relativistic W  $(r_S=1.62)$  has no data for E < 80 keV. An interesting case is Ta, with very recent measurements for E < 10 keV by Bauer et al [45], and an unexplained high density of valence electrons. This target requires the relativistic treatment to determine the shell to shell electronic densities and binding energies for the SLPA calculation of the stopping by inner shells.

All the targets mentioned above are interesting aims for future experimental and theoretical research. Knowing their stopping values is important, not only as atomic solids, but also because they are known partners in compounds of technological interest [24], and most of the stopping calculations in compounds are obtained from their components, with bond corrections in some cases. So reliable predictions of their values would be very useful.

#### V. CONCLUSIONS

In this work we propose a non-linear model to deal with low and intermediate impact stopping based on a central screened potential for a projectile moving in a free electron gas. This potential induces a density of electrons that verifies the cusp condition at the origin, independently of the impact velocity, and the charge sign of the intruder.

In order to test this model for proton and antiproton impact we chose canonical solid targets (reliable value of the Wigner-Seitz radius  $r_s$ ), with experimental data

available in the low energy region: Cr, C, Be, Ti, Si, Al, Ge, Pb, and Li. The comparison at low impact velocities was done in terms of the friction (stopping power per impact velocity), which is a very sensitive parameter, and let us to test the linear dependency with the velocity.

We proved that the present non-perturbative model gives a good description of the low energy data for antiprotons in C, Si and Al, and for protons in Cr, Be, Ti, Si, Al, Ge and Pb. For protons in C and Li some small overestimation is found as discussed in the text.

By combining the present model for low to intermediate energies, and the dielectric formalism (including plasmons) for intermediate to high energies, a good description of the stopping power was obtained in an extended energy range. The inner shell contribution was included by using the perturbative SLPA model. A detailed theoretical-experimental comparison was performed considering all the data available. We analyzed our results in three energy regions: for low impact energies up to that of plasmon excitations (the non-perturbative regime); for high energies (the perturbative regime), and in the intermediate energy region. We showed that in this intermediate region the non-perturbative description and the

plasmon excitation compete in importance, depending on the  $r_S$ . We suggested that the perturbative description is valid for  $v/v_F \geq r_S Z_P$ . However, we found that for  $r_S < 2.1$  the perturbative results are valid even for lower impact velocities,  $v/v_F \simeq 1.3 Z_P$ .

We recall the importance of Rb as a highly non-perturbative case (very low  $v_F$ ) with no low energy measurements. We have also detected at least thirteen elements of well-known  $r_S$  but with unmeasured stopping power at low energies. These targets deserve future experimental and theoretical research.

#### ACKNOWLEDGMENTS

This work was supported by the following institutions of Argentina: Consejo Nacional de Investigaciones Científicas y Técnicas, Agencia Nacional de Promoción Científica y Tecnológica, and Universidad de Buenos Aires. The authors acknowledge Pedro Grande for useful comments on this work.

- [1] Stopping Power of Matter for Ions, Graphs, Data, Comments and Programs, https://wwwnds.iaea.org/stopping/.
- [2] H. Bethe, Zur Theorie des durchgangs schneller Korpuskularstrahlen durch materie, Ann. Phys. 5, 325 (1930).
- [3] M. A. L. Marques and E. K. U. Gross, Timedependent density functional theory, Annual Review of Physical Chemistry (2004), DOI: 10.1146/annurev.physchem.55.091602.094449
- [4] M. Quijada, A. G. Borisov, I. Nagy, R. Dez Muio, and P. M. Echenique, Time-dependent density-functional calculation of the stopping power for protons and antiprotons in metals, Phys. Rev. A 75, 042902 (2007).
- [5] A.A. Shukri, F. Bruneval, and L. Reining, Ab initio electronic stopping power of protons in bulk materials, Phys. Rev. B 93, 035128 (2007).
- [6] M. Ahsan Zeb, J. Kohanoff, D. Sánchez-Portal, A. Arnau, J.I. Juaristi, and Emilio Artacho, Electronic Stopping Power in Gold: The Role of d Electrons and the H=He Anomaly, Phys. Rev. Lett. 108, 225504 (2012).
- [7] J. Lindhard, On the properties of a gas of charged particles, Mat. Fys. Medd. Dan. Vid. Selsk 28, 1-57 (1954).
- [8] J. Lindhard and A. Winter, Stopping power of electron gas and equipartition rule, Mat. Fys. Medd. Dan. Vid. Selsk **34**, 1-22 (1964).
- [9] J. Lindhard and M. Scharff, Energy Dissipation by Ions in the kev Region, Phys. Rev. 124, 128 (1961).
- [10] I. Abril, R. Garcia-Molina, C. D. Denton, F. J. Pérez-Pérez, and N. R. Arista, Dielectric description of wakes and stopping powers in solids, Phys. Rev. A 58, 357 (1998).
- [11] C. C. Montanari and J. E. Miraglia, The Dielectric Formalism for Inelastic Processes in High-Energy IonMatter

- Collisions, Adv. Quant. Chem. **65**, edited by Dz. Belkic (Elsevier, Amsterdam, 2013), Chap. 7, pp. 165-201.
- [12] C. C. Montanari, J. E. Miraglia, and N.R. Arista, Dynamics of solid inner-shell electrons in collisions with bare and dressed swift ions, Phys. Rev. A 66, 042902 (2002).
- [13] T. L. Ferrell and R. H. Ritchie, Energy losses by slow ions and atoms to electronic excitation in solids, Phys. Rev. B 16, 115 (1977).
- [14] P. M. Echenique, F. Flores, and R. H. Ritchie, *Dynamic screening of ions in matter*, Solid State Phys. 43 229 (1990).
- [15] P. Sigmund and A. Schinner, Binary stopping theory for swift heavy ions, Eur. Phys. J. D 12, 425 (2000).
- [16] G. Schiwietz and P. L. Grande, Nucl. Instrum. Methods Phys. Res. B A unitary convolution approximation for the impact-parameter dependent electronic energy loss 153, 1 (1999); The unitary convolution approximation for heavy ions 195, 55 (2002).
- [17] N. R. Arista, Energy loss of ions in solids: Non-linear calculations for slow and swift ions, Nucl. Instrum. Methods Phys. Res. B 195, 91 (2002).
- [18] J. J. Bailey, A. S. Kadyrov, I. B. Abdurakhmanov, D. V. Fursa, and I. Bray, Antiproton stopping in atomic targets, Phys. Rev. A 92, 022707 (2015).
- [19] J. F. Ziegler, M. D. Ziegler, J. P. Biersack, SRIM The stopping and range of ions in matter, Nucl. Instrum. Methods Phys. Res. B 268, 1818 (2010); SRIM code, http://www.srim.org/.
- [20] U. Fano, Penetration of Protons, Alpha Particles, and Mesons, Annual Rev. Nucl. Science 13,1-66 (1963).
- [21] M. Inokuti, Inelastic collisions of fas charged particles with atoms and molecules - The bethe theory revisited, Rev. Mod. Phys. 43 297-347 (1971).
- [22] N. R. Arista and A. F. Lifschitz, Non-Linear Approach to

- the Energy Loss of Ions in Solids, Adv. Quantum Chem. 45, 47 (2004).
- [23] P. Sigmund, Six Decades of Atomic Collisions in Solids, Nucl. Instrum. Methods Phys. Res. B (2017), in press, http://dx.doi.org/10.1016/j.nimb.2016.12.004.
- [24] C. C. Montanari and P. Dimitrou, The IAEA stopping power database, following the trends in stopping power of ions in matter, Nucl. Instrum. Methods Phys. Res. B (2017), in press, http://doi.org/10.1016/j.nimb.2017.03.138
- [25] E. Widmann, Plans for a next-generation low-energy antiproton facility, Physica Scripta 72, C51C56 (2005).
- [26] Facility for Antiproton and Ion Research, http://www.fair-center.eu/.
- [27] J. Allison et al., Recent developments in Geant4, Nucl. Instrum. Meth. in Phys. Res. A 835, 186 (2016), and http://geant4.web.cern.ch/geant4/.
- [28] N. P Barradas and E. Rauhala, Data analysis software for ion beam analysis, Joint ICTP/IAEA Workshop on Advanced Simulation and Modelling for Ion Beam Analysis (2009).
- [29] International Commission on Radiation Units and Measurements, Rep. 37 (1984); Rep. 49 (1993); Rep. 73 (2005).
- [30] K. Wittmaack, On the origin of apparent Z1-oscillations in low-energy heavy-ion ranges, Nucl. Instrum. Methods Phys. Res. B 388, 15 (2016).
- [31] S.P. Moeller, A. Csete, T. Ichioka, H. Knudsen, U.I. Uggerhoej, and H. H. Andersen, Stopping Power in Insulators and Metals without Charge Exchange, Phys. Rev. Lett 93, 042502 (2004).
- [32] S.P. Moeller, A. Csete, T. Ichioka, H. Knudsen, U.I. Uggerhoej, and H. H. Andersen, Antiproton Stopping at Low Energies: Confirmation of Velocity-Proportional Stopping Power, Phys. Rev. Lett 88, 193201 (2002).
- [33] S.P. Moeller, U.I. Uggerhoej, H. Bluhme, H. Knudsen, U. Mikkelsen, K. Paludan, E. Morenzoni, Direct measurements of the stopping power for antiprotons of light and heavy targets, Phys. Rev. A 56, 2930 (1997).
- [34] J. E. Valdes, J. C. Eckardt, G. H. Lantschner, and N. R. Arista, Energy loss of slow protons in solids: Deviation from the proportionality with projectile velocity, Phys. Rev. A 49, 1083 (1994).
- [35] G. Hobler, K. K. Bourdelle, T. Akatsu, Random and channeling stopping power of H in Si below 100 keV, Nucl. Instrum. Methods Phys. Res. B 242, 617 (2006).
- [36] M. Fama, G. H. Lantschner, J. C. Eckardt, N. R. Arista, J. E. Gayone, E. Sanchez, F. Lovey, Energy loss and angular dispersion of 2200 keV protons in amorphous silicon, Nucl. Instrum. Methods Phys. Res. B 193, 91 (2002).
- [37] D. Roth, D. Goebl, D. Primetzhofer, P. Bauer, A procedure to determine electronic energy loss from relative measurements with TOF-LEIS, Nucl. Instrum. Methods Phys. Res. B 317, 61 (2013).
- [38] D. Primetzhofer, S. Rund, D. Roth, D. Goebl, P. Bauer, Electronic Excitations of Slow Ions in a Free Electron Gas Metal: Evidence for Charge Exchange Effects, Phys. Rev. Lett. 107, 163201 (2011).
- [39] E.A. Figueroa, E.D. Cantero, J.C. Eckardt, G.H. Lantschner, J.E. Valdés, and N.R. Arista, Threshold effect in the energy loss of slow protons and deuterons channeled in Au crystals, Phys. Rev. A 75, 010901 (2007).
- [40] E. D. Cantero, G.H. Lantschner, J.C. Eckardt, and N.R.

- Arista, Velocity dependence of the energy loss of very slow proton and deuteron beams in Cu and Ag, Phys. Rev. A 80, 032904 (2009).
- [41] S. N. Markin, D. Primetzhofer, M. Spitz, and P. Bauer, Electronic stopping of low-energy H and He in Cu and Au investigated by time-of-flight low-energy ion scattering, Phys. Rev. B 80, 205105 (2009).
- [42] D. Goebl, K. Khalal-Kouache, D. Roth, E. Steinbauer, and P. Bauer, Energy loss of low-energy ions in transmission and backscattering experiments, Phys. Rev. A 88, 032901 (2013).
- [43] D. Goebl, W. Roessler, D. Roth, and P. Bauer, Influence of the excitation threshold of d electrons on electronic stopping of slow light ions, Phys. Rev. A 90, 042706 (2014).
- [44] C.E. Celedon et al., E. A. Sanchez, L. Salazar Alarcon, J. Guimpel, A. Cortes, P. Vargas, and N. R. Arista, Band structure effects in the energy loss of low-energy protons and deuterons in thin films of Pt, Nucl. Instrum. Methods Phys. Res. B 360, 103 (2015).
- [45] D. Roth, B. Bruckner, M. V. Moro, S. Gruber, D. Goebl, J. I. Juaristi, M. Alducin, R. Steinberger, J. Duchoslav, D. Primetzhofer, and P. Bauer, Electronic Stopping of Slow Protons in Transition and Rare Earth Metals: Breakdown of the Free Electron Gas Concept, Phys. Rev. Lett 118, 103401 (2017).
- [46] P. M. Echenique, R. M. Nieminen, and R. H. Ritchie, Density functional calculation of stopping power of an electron gas for slow ions, Solid State Commun. 37 779 (1981).
- [47] E. Zaremba, A. Arnau, P.M. Echenique, Nonlinear screening and stopping powers at finite projectile velocities Nucl. Instrum. Methods Phys. Res. B 96, 619 (1995).
- [48] I. Nagy and B. Apagyi, Scattering-theory formulation of stopping powers of a solid target for protons and antiprotons with velocity-dependent screening, Phys. Rev. A 58, R1653 (1998).
- [49] I. Nagy and A. Bergara, A model for the velocitydependent screening, Nucl. Instrum. Methods Phys. Res. B 115, 58 (1996).
- [50] I. Nagy, Low-velocity antiproton stopping, A trialpotential approach, Nucl. Instrum. Methods Phys. Res. B 94, 377 (1994).
- [51] A. F. Lifschitz and N. R. Arista, Electronic energy loss of helium ions in aluminum using the extended-sum-rule method, Phys. Rev. A 58, 2168 (1998).
- [52] J. M. Fernández-Varea, and N.R. Arista, Analytical formula for the stopping power of low-energy ions in a free-electrongas, Radiat. Phys. Chem. 96, 88 (2014).
- [53] H. B. Nersisyan, J. M. Fernández-Varea, and N. R. Arista, Dynamic screening of an ion in a degenerate electron gas within the second-order Born approximation, Nucl. Instrum. Methods Phys. Res. B 354, 167 (2015).
- [54] R. Cabrera-Trujillo, Y. Öhrn, E. Deumens, and J. R. Sabin, Stopping cross section in the low- to intermediate-energy range: Study of proton and hydrogen atom collisions with atomic N, O, and F, Phys. Rev. A 62, 052714 (2000).
- [55] J. J. Bailey, A. S. Kadyrov, I. B. Abdurakhmanov, D. V. Fursa, and I. Bray, Antiproton stopping in H2 and H2O, Phys. Rev. A 92, 052711 (2015).
- [56] P. L. Grande, Alternative treatment for the energytransfer and transport cross section in dressed electron-

- ion binary collisions, Phys. Rev. A 94, 042704 (2016).
- [57] D. Isaacson, Compilation of rs values, NewYork University Rep. No. 02698 (National Auxiliary Publication Service, NY 1975).
- [58] K. S. Singwi, M. O. Tosi, R. H. Land, and A. Sjölander, Electron Correlations at Metallic Densities, Phys. Rev. **176**, 589 (1968).
- [59] E. D. Cantero, R. C. Fadanelli, C. C. Montanari, M. Behar, J. C. Eckardt, G. H. Lantschner, J. E. Miraglia, and N. R. Arista Experimental and theoretical study of the energy loss of Be and B ions in Zn, Phys. Rev. A 79, 042904 (2009).
- [60] C. C. Montanari, C. D. Archubi, D. M. Mitnik, J. E. Miraglia, Energy loss of protons in Au, Pb, and Bi using relativistic wave functions, Phys. Rev. A 79 032903 (2009).
- [61] I. Nagy and P. M. Echenique, Stopping power of an electron gas for antiprotons at intermediate velocities, Phys. Rev. A 47, 3050 (1993).
- [62] C. C. Montanari, J. E. Miraglia, and N. R. Arista, Suppression of projectile-electron excitations in collisions with a free-electron gas of metals, Phys. Rev. A 62, 052902 (2000).
- [63] http://www.fair-center.eu/public/experiment-program/appa-physics/sflairthtmhergy loss of slow protons in semiconductors http://www.flairatfair.eu/
- [64] P. Sigmund, Particle Penetration and Radiation Effects, General Aspects and Stopping of Swift Point Charges vol. 1 (Springer-Verlag, Berlin, Heidelberg, 2006).
- [65] C. F. Bunge, J. A. Barrientos, A. V. Bunge, and J. A. Cogordan, Hartree-Fock and Roothaan-Hartree-Fock energies for the ground states of He through Xe, Phys. Rev. A 46, 3691 (1992).
- [66] S.P. Limandri et al., Stopping cross sections of TiO2 for H and He ions, Eur. Phys. J. D 68, 194 (2014).
- [67] R.C. Fadanelli, C.D. Nascimento, C.C. Montanari, J.C. Aguiar, D. Mitnik, A. Turos, E. Guziewicz, and M. Behar, Stopping and straggling of H and He in ZnO, Eur. Phys. J. D 70, 178 (2016).
- [68] G. P. Williams, Electron Binding Energies of the Elements, CRC Handbook of Chemistry and

- Physics, Vol. F170 (CRC Press, Boca Raton, 1986); http://www.jlab.org/gwyn/ebindene.html.
- [69] Ch. Eppacher, D. Semrad, Dependence of proton and helium energy loss in solids upon plasma properties, Nucl. Instrum. Methods Phys. Res. B **69**, 33 (1992).
- [70] S. D. Warshaw, The Stopping Power for Protons in Several Metals, Phys. Rev. 76, 1759 (1949).
- [71] D. Kahn, The Energy Loss of Protons in Metallic Foils and Mica, Phys. Rev. 90, 503 (1953).
- E. P. Arkhipov and Yu. V. Gott, Slowing down of 0.5-30 keV protons in some materials, Sov. Phys. -JETP 29. 615 (1969).
- [73] J. H. Ormrod, Electronic stopping cross sections of deutrons in titanium, Nucl. Instrum. Methods 95, 49 (1971).
- [74] M. Abdesselam, S. Ouichaoui, M. Azzouz, A. C. Chami, and M.Siad, Stopping of 0.31.2 MeV/u protons and alpha particles in Si, Nucl. Instrum. Methods Phys. Res. B 266, 3899 (2008).
- [75] G. Konac, S. Kalbitzer, Ch. Klatt, D. Niemann, R. Stoll, Energy loss and straggling of H and He ions of keV energies in Si and C, Nucl. Instrum. Methods Phys. Res. B 136-138 159 (1998).
- [76] C.D. Archubi and N.R. Arista, A study of threshold efand insulators using dielectric and non-linear approaches, Eur. Phys. J. B **89**, 86 (2016).
- [77] R. Ullah, F. Corsetti, D. Sánchez-Portal and E. Artacho, Electronic stopping power in a narrow band gap semiconductor from first principles, Phys. Rev. B 91, 125203 (2015).
- [78] T. Kaneko, Partial and Total Electronic Stopping Cross Sections of Atoms and Solids for Protons, At. Data Nucl. Data Tables **53**, 271 (1993).
- [79] R. Cabrera Truiillo, J.R. Sabin, E. Deumens, and Y. Ahrn, Cross sections for H + and H atoms colliding with Li in the low-keV-energy region, Phys. Rev. A 78, 012707
- [80] Ch. Eppacher, R. Diez Muino, D. Semrad, and A. Arnau, Stopping power of lithium for hydrogen projectiles, Nucl. Instrum. Methods Phys. Res. B 96, 639 (1995).