PowerWalk: Scalable Personalized PageRank via Random Walks with Vertex-Centric Decomposition

Qin Liu¹, Zhenguo Li², John C.S. Lui¹, Jiefeng Cheng²

¹The Chinese University of Hong Kong

²Huawei Noah's Ark Lab

¹{qliu, cslui}@cse.cuhk.edu.hk

²{li.zhenguo, cheng.jiefeng}@huawei.com

ABSTRACT

Most methods for Personalized PageRank (PPR) precompute and store all accurate PPR vectors, and at query time, return the ones of interest directly. However, the storage and computation of all accurate PPR vectors can be prohibitive for large graphs, especially in caching them in memory for real-time online querying. In this paper, we propose a distributed framework that strikes a better balance between offline indexing and online querying. The offline indexing attains a fingerprint of the PPR vector of each vertex by performing billions of "short" random walks in parallel across a cluster of machines. We prove that our indexing method has an exponential convergence, achieving the same precision with previous methods using a much smaller number of random walks. At query time, the new PPR vector is composed by a linear combination of related fingerprints, in a highly efficient vertex-centric decomposition manner. Interestingly, the resulting PPR vector is much more accurate than its offline counterpart because it actually uses more random walks in its estimation. More importantly, we show that such decomposition for a batch of queries can be very efficiently processed using a shared decomposition. Our implementation, PowerWalk, takes advantage of advanced distributed graph engines and it outperforms the state-of-the-art algorithms by orders of magnitude. Particularly, it responses to tens of thousands of queries on graphs with billions of edges in just a few seconds.

Keywords

Personalized PageRank; random walks; vertex-centric decomposition

1. INTRODUCTION

Nowadays graph data is ubiquitous, usually in very large scale. It is of great interest to analyze these big graphs to gain insights into their formation and intrinsic structures, which can benefit services such as information retrieval and recommendations. Consequently, large-scale graph analysis becomes popular recently, especially in domains like social networks, biological networks, and the Internet, where big graphs are prevalent. It is found that generalpurpose dataflow systems like MapReduce and Spark are not suitable for graph processing [33, 17]. Instead, many graph computing engines such as Pregel [33] and PowerGraph [17] are being developed, which can be orders of magnitude more efficient than general-purpose dataflow systems [33, 17, 18]. A key feature of most graph engines is the adoption of a simple yet general vertexcentric programming model that can succinctly express a wide variety of graph algorithms [33, 18, 17, 12]. Here, a graph algorithm is formulated into a user-defined vertex-program which can be executed on each vertex in parallel. Each vertex runs its own instance

of the vertex-program which maintains only local data and affects the data of other vertices by sending messages to these vertices. To leverage the power of such a graph engine, it is thus important to formulate the algorithm into a vertex-centric program.

PageRank is a popular measure of importance of vertices in a graph [35]. This is particularly useful in large applications where data and information are crowded and noisy; a measure of their importance allows to process them by importance [35]. One prominent application is the web search engine of Google where the pages returned, in response to any query, are ordered by their importance measured by PageRank. The intuition behind PageRank is that a vertex is important if it is linked to by many important vertices. This "global" view of vertex importance does not reflect individual preferences, which is inadequate in modern search engines, online social networks, and e-commerce, where customizable services are in urgent need. Consequently, "personalized" PageRank (PPR) [35] attracts considerable attention lately that allows to assign more importance to a particular vertex in order to provide "personalized views" of a graph. PPR has been widely used in various tasks across different domains: personalization of web search [35], recommendation in online social networks [19] and mobile-app marketplaces [21], graph partitioning [1], and other applications [41]. While the enabling of "customization" in PageRank greatly expands its utility, it also brings a huge challenge on its computation - the customization to each vertex leads to a workload N times of the original PageRank, where N is the number of vertices in the graph, and the customization on any combination of vertices exponentially increases the complexity.

Despite significant progress, existing approaches to PPR computation are still restricted in large-scale applications. While the power iteration method is used in most graph engines to calculate the global PageRank [33, 18, 17, 12], it is impractical for PPR computation, which would take O(N(N+M)) time for all PPR vectors (N and M are the numbers of vertices and edges respectively) [6]. Furthermore, most algorithms for PPR computation are designed for single-machine in-memory systems which cannot deal with large-scale problems [38, 32, 31]. The Hub Decomposition algorithm [22] allows personalization only for a small set of vertices (hubs). To achieve full personalization (the computation of all NPPR vectors), it requires $O(N^2)$ space. Fogaras et al. [13] proposed a scalable Monte-Carlo solution to full personalization. This approach first simulates a large number of short random walks from each vertex, and store them in a database. Then it uses these random walks to approximate PPR vectors for online queries. As we will show in our evaluation (Section 4.3), to achieve high accuracy, the simulation of random walks is very time-consuming. Also, the precomputed database is usually too large to fit in the main memory for large graphs which makes this method undesirable in practice.

Bahmani et al. [5] suggested to concatenate the short random walks in the precomputed database to answer online queries. This extension can reduce the size of database, but it still incurs random access to the graph data and precomputed database. If implemented on a distributed graph engine, it would require thousands of iterations to concatenate short random walks together to form a long walk which makes it inefficient.

One can see that, given the great effort in scaling up PPR, it remains open for a practically scalable solution, in that: (1) it enables full personalization for all vertices in the graph; (2) it is scalable for very large problems; (3) it supports online query efficiently; and (4) it executes a large number of queries in reasonable time, which is critical to modern online services where numerous requests are fed to a system simultaneously [2].

In this paper, we present a novel framework, *PowerWalk*, for scalable PPR computation. We implement PowerWalk on distributed graph engines, in order to harness the power of a computing cluster. Furthermore, to enable fast online services, we separate the computation into *offline preprocessing* and *online query*, in a flexible way that *the computation can be shifted to the offline stage as much as the memory budget allows*. The offline stage uses a variant of the Monte-Carlo methods [13, 3] to compute an approximation for each PPR vector. We can tune the precision of PPR vectors according to the memory budget, so that all approximate PPR vectors can be cached in distributed memory. At query time, the PPR vectors of the querying vertices are computed efficiently based on the precomputed PPR approximate vectors by utilizing the Decomposition theorem in [22]. Our main contributions are:

- We propose a Monte-Carlo Full-Path (MCFP) algorithm for offline PPR computation, and prove that it converges exponentially fast. In practice, it requires only a fraction of random walks to achieve the same precision compared with the previous Monte-Carlo solution [13].
- We propose a Vertex-Centric Decomposition (VERD) algorithm which can provide results to online PPR queries in real-time and more accurate than their offline counterparts. More importantly, it is able to execute a large number of queries very efficiently with a shared decomposition.
- Combining the MCFP and VERD algorithms, we propose an
 efficient distributed framework, PowerWalk, for computing
 full personalization of PageRank. PowerWalk can adaptively
 trade off between offline preprocessing and online query, according to the memory budget.
- We evaluate PowerWalk on billion-scale real-world graphs and validate its state-of-the-art performance. On the Twitter graph with 1.5 billion edges, it responses to 10,000 queries in 3.64 seconds and responses to 100,000 queries in 17.96 seconds.

The rest of the paper is organized as follows. We elaborate our two algorithms for PPR computation in Section 2. Section 3 presents the implementation of PowerWalk. We extensively evaluate PowerWalk in Section 4. Section 5 reviews related work on PPR computation. Finally, Section 6 concludes the paper.

2. ALGORITHM

In this section, we propose two algorithms for computing *Personalized PageRank (PPR)* for web-scale problems. The first algorithm is called the *Monte-Carlo Full-Path* (MCFP) Algorithm, which is based on the Monte-Carlo simulation framework and can

be used to compute the fully PPR (or all PPR vectors of all vertices in the graph) in an offline manner. Our second algorithm is called the *Vertex-Centric Decomposition* (VERD) Algorithm, which is capable of computing the PPR vector for any vertex in an online manner. As we will show in Section 3, the proper coupling of these two algorithms can lead to a practically scalable solution to the PPR computation which can response to a large number of queries very efficiently. Before we proceed to our algorithms, let us first provide some preliminaries.

2.1 Preliminaries

Let G=(V,E) be a directed graph, where V is the set of vertices and E is the set of edges. An edge $(u,v)\in E$ is considered to be directed from u to v. We also call (u,v) as an out-edge of u and an in-edge of v, and call v as an out-neighbor of u and u as an in-neighbor of v. Let N=|V| and M=|E| denote the numbers of vertices and edges respectively, and O(v) denote the set of out-neighbors of v.

Personalized PageRank (PPR) measures the "importance" of all vertices from a perspective of a particular vertex. Let p_u be the stochastic row vector that represents the PPR vector of u (i.e., p_u is a non-negative row vector with entries summed up to 1), and $p_u(v)$ represents the Personalized PageRank of vertex v from the perspective of the source vertex u. If $p_u(v) > p_u(w)$, this means that, from the perspective of vertex u, vertex v is more important than vertex w. Finally, p_u can be defined as the solution of the following equation [13]:

$$\boldsymbol{p}_u = (1 - c)\boldsymbol{p}_u \boldsymbol{A} + c\boldsymbol{e}_u, \tag{2.1}$$

where ${\bf A}$ is a row-stochastic matrix 1 and ${\bf A}_{i,j}$ equals to 1/|O(i)| if $(i,j) \in E$, ${\bf e}_u$ is a unit row vector with the u-th entry ${\bf e}_u(u)$ being one and zero elsewhere, and $c \in (0,1)$ is a given teleport probability. Typically, c is set to 0.15, and empirical studies show that small changes in c have little effect in practice [35]. If i is a dangling vertex (i.e., one without any out-edge), to make sure ${\bf A}$ is row-stochastic, one typical adjustment is to add an artificial edge from i to u [6]. This is equivalent to setting row i of ${\bf A}$ as ${\bf e}_u$, and as a result, any visit to vertex i will immediately follow by a visit to vertex u. This reflects the intrinsic of ${\bf p}_u$, that is, it encodes the importance of all vertices from the perspective of vertex u.

The above equilibrium equation has the following random walk interpretation: a walk starts from vertex u; in each jump, it will move to one random out-neighbor with probability 1-c, or jump back (or teleport) to vertex u with probability c. Particularly, if the current vertex is a dangling vertex, then the next jump will surely go to vertex u. In summary, the PPR vector \mathbf{p}_u is exactly the stationary distribution of such a random walk model, and $\mathbf{p}_u(v)$ is the probability of the random walk visiting v at its equilibrium.

2.2 The MCFP Algorithm

The fact that $p_u(v)$ is the probability of a random walk visiting v at its equilibrium immediately suggests that one can approximate $p_u(v)$ by $x_n(v)/n$ for a large n, where $x_n(v)$ denotes the number of visits to v in n steps. However, simulating a long random walk (or a random walk with many jumps) on a large graphs is inefficient for the following reasons. As a large graph usually cannot be held in the main memory, it must be partitioned across multiple machines or to be stored on the disk. At each step, the random walk may jump to a vertex at another machine or access data on disk, incurring an expensive network or disk I/O and latency. Moreover, a long walk takes many iterations to reach the steady state solution, which can become a bottleneck for systems like MapReduce.

¹I.e., A is non-negative and the entries in each row sum up to 1.

Finally, there is an inherent restriction of implementing a long random walk on any graph computation engines: the dependency between adjacent moves prevents executing the walks in parallel.

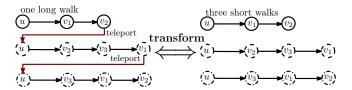


Figure 1: Breaking a long walk into three short ones

To overcome this inefficiency, we propose to transform the long random walk into *many* short walks by breaking it at every teleport move. This is illustrated in Figure 1. One crucial benefit of doing so is that these short random walks can be *executed in parallel*. In the next section, we will show how to simulate billions of short random walks on a distributed cluster. The above idea translates to our Monte-Carlo Full-Path (MCFP) algorithm for PPR computation as stated in Algorithm 1, and we show in Theorem 2.1 that it converges exponentially fast.

Algorithm 1: Monte-Carlo Full-Path (MCFP)

Input: vertex u, the number of random walks R

Output: an approximation of p_u

- 1 Simulate R random walks starting from u;
- 2 At each step, each of the R random walks terminates with probability c and takes a further step according to the matrix A with probability 1 c;
- 3 Approximate $p_u(v)$ by the fraction of moves resident at v, i.e., $p_u(v) \sim x_n(v)/n$, where $x_n(v)$ is the number of visits by all R random walks to vertex v, and n is the total moves in all R random walks;

Theorem 2.1. Let \hat{p}_u denote the estimator of p_u obtained from Algorithm 1. The probability of over-estimating p_u can be bounded as follows:

$$\Pr[\hat{\boldsymbol{p}}_u(v) - \boldsymbol{p}_u(v) \ge \gamma] \le \frac{1}{\sqrt{c}} \left(1 + \frac{\gamma c}{10} \right) \exp\left(\frac{-\gamma^2 R}{20} \right).$$

The same bound also holds for the probability of under-estimation.

Prior Art. Let us compare with one current state-of-the-art random walk method in computing PPR [13]. Consider a random walk starting from vertex u. At each step, the random walk terminates with probability c, or it jumps to other states according to the matrix A with probability 1-c. It has been proved in [22] that the last visited vertex of such a random walk has a distribution p_u which suggests another Monte-Carlo algorithm in approximating p_u . Note that the distribution p_u is achieved by simulating the random walk for many times, and each time, the random walk may end in a different vertex. So one needs to normalize all such ending vertex occurrences to have the probability distribution p_u . This state-of-the-art algorithm was proposed in [13] and it is illustrated in Algorithm 2.

Note that while Algorithm 2 takes only the ending vertex of each random walk into account, our proposed MCFP algorithm

Algorithm 2: Monte-Carlo End-Point (MCEP) in [13]

Input: vertex u, the number of random walks R

Output: an approximation of p_u

- Simulate R random walks starting from u;
- 2 At each step, each of the R random walks terminates with probability c and takes a further step according to the matrix A with probability 1 - c;
- 3 Approximate $p_u(v)$ by the fraction of R random walks that terminate at vertex v, i.e., $p_u(v) \sim y(v)/R$. Here, y(v) denotes the number of the random walks terminate at v;

leverages the *full trajectory* of each random walk. Our motivation is that the intermediate vertices on each trajectory contain significant information regarding the distribution of the random walk and should be included in approximating. Our theoretical analysis stated in Theorem 2.1 guarantees not only the validity of our algorithm but also the exponential convergence rate. Our evaluation in Section 4.2 confirms that this does lead to a much better approximation. In other words, our MCFP is far more efficient than the state-of-the-art under the same precision. For example, to achieve the same precision of our MCFP algorithm with 1,000 random walks, Algorithm 2 needs to simulate 6,700 random walks.

2.3 The VERD Algorithm

With the MCFP algorithm, we can approximate the fully PPR, i.e., we can compute an approximate vector \hat{p}_u of p_u for all $u \in V$, which can be carried out offline. Depending on our memory budget, we can adjust the precision of our approximations by varying R used in the MCFP algorithm, so that all approximations of PPR vectors fit in the distributed memory. For web-scale problems and with limited memory budget, this can lead to low-resolution approximations. In this section, we propose a method to recover in real-time a high-resolution PPR vector from low-resolution approximations. Our method is inspired by the decomposition theorem [22, Theorem 3].

Theorem 2.2 (Decomposition). Suppose p_u is the PPR vector of vertex u. We have

$$\boldsymbol{p}_{u} = c \cdot \boldsymbol{e}_{u} + \frac{1 - c}{|O(u)|} \sum_{v \in O(u)} \boldsymbol{p}_{v}. \tag{2.2}$$

This theorem basically says that the PPR vector of a vertex can be recovered from the PPR vectors of its out-neighbors. Another more important observation is that such an approximation is more accurate than those of its out-neighbors, because it actually uses $R \cdot |O(u)|$ random walks when $\boldsymbol{p}_v, \ v \in O(u)$, uses R random walks, and the error of \boldsymbol{p}_u is reduced by a factor of 1-c. Furthermore, the decomposition theorem can be applied recursively to achieve higher precision. This suggests Algorithm 3 in approximating the PPR vector \boldsymbol{p}_u of vertex u with T iterations. When T=0 (Lines 2 & 3), the algorithm simply returns the precomputed approximation obtained from our MCFP algorithm.

However, implementing such a recursive algorithm on distributed graph engines appears to be very challenging, because existing graph engines only provide vertex-centric programming interface which does not support recursion. On the other hand, there is a huge redundancy in Algorithm 3 because the out-neighbors of different vertices are likely to overlap. To illustrate our idea, consider the graph in Figure 2. To compute p_{v_1} with two iterations of recursion by calling $\text{decomp}(v_1, 2)$, $\text{decomp}(v_5, 0)$, $\text{decomp}(v_6, 0)$, and $\text{decomp}(v_7, 0)$ will be called twice.

Algorithm 3: Recursive Decomposition

```
\begin{array}{c|c} \textbf{1} & \textbf{function} \ \text{decomp} \, (u,T) \\ & & \textbf{Input:} \ \text{a vertex} \ u, \ \text{the number of iterations} \ T \\ & \textbf{Output:} \ \text{an approximation of} \ \boldsymbol{p}_u \\ \textbf{2} & & \textbf{if} \ T = 0 \ \textbf{then} \\ \textbf{3} & & \textbf{return} \ \text{the precomputed} \ \hat{\boldsymbol{p}}_u \\ \textbf{4} & & \textbf{return} \ c \cdot \boldsymbol{e}_u + \frac{1-c}{|O(u)|} \sum_{v \in O(u)} \text{decomp}(v,T-1); \end{array}
```

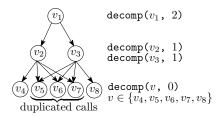


Figure 2: A simple graph to illustrate the VERD algorithm

To remove such redundancy in T levels of recursion, we suggest to unfold the T levels of recursion by applying the decomposition in Equation (2.2) iteratively T times:

$$p_u = s_u^{(T)} + \sum_{v \in V} f_u^{(T)}(v) p_v,$$
 (2.3)

where $\boldsymbol{s}_{u}^{(T)}$ and $\boldsymbol{f}_{u}^{(T)}$ are two row vectors given by

$$egin{aligned} m{s}_u^{(T)} &= m{s}_u^{(T-1)} + \sum_{w \in V} c \cdot m{f}_u^{(T-1)}(w) m{e}_w \ m{f}_u^{(T)} &= \sum_{w \in V} rac{1-c}{|O(w)|} \sum_{v \in O(w)} m{f}_u^{(T-1)}(w) m{e}_v. \end{aligned}$$

where

$$s_u^{(0)} = \vec{0}, f_u^{(0)} = e_u.$$

The benefits of the unfolded decomposition in Equation (2.3) are several-fold. First, besides the removal of redundancy, it enables vertex-centric programming, as we show in Algorithm 4. Consider Lines 6-9, the updates on the two vectors are carried entirely in a vertex-centric manner, which makes it easy to implement on existing graph engines as shown in Section 3.3. For this reason, we call Algorithm 4 the <u>Vertex-Centric Decomposition</u> (VERD) algorithm. Second, since the VERD algorithm is iterative, it will not overload the stack like the recursive decomposition algorithm (Algorithm 3) when T is large. Finally, as we show in Section 3.3, it allows to simultaneously compute multiple PPR vectors very efficiently by sharing network transfer, which is important to online services. Theorem 2.3 below shows that Algorithm 4 is equivalent to Algorithm 3.

Theorem 2.3. For $u \in V$ and $T \geq 0$,

$$decomp(u, T) = vc-decomp(u, T).$$

Proof. Please refer to Appendix B.

To illustrate how the VERD algorithm removes redundant calls, consider again the graph in Figure 2. Calling vc-decomp (v_1 , 2), we have $s_{v_1}^{(2)}$ equals to

$$\left(c, \frac{c(1-c)}{2}, \frac{c(1-c)}{2}, 0, 0, 0, 0, 0\right)$$

Algorithm 4: Vertex-centric Decomposition (VERD)

```
1 function vc-decomp (u, T)

Input: a vertex u, the number of iterations T

Output: an approximation of p_u

s_u^{(0)} \leftarrow \vec{0}, f_u^{(0)} \leftarrow e_u;

3 for i=1 to T do

4

5 foreach w \in V do

6 if f_u^{(i)}(w) > 0 then

7 foreach v \in O(w) do

8 f_u^{(i)}(v) \leftarrow f_u^{(i)}(v) + \frac{1-c}{|O(w)|}f_u^{(i-1)}(w);

9 return s_u^{(i)}(w) \leftarrow s_u^{(i-1)}(w) + c \cdot f_u^{(i-1)}(w);
```

and $\mathbf{f}_{v_1}^{(2)}$ equals to

$$\left(0,0,0,\frac{(1-c)^2}{8},\frac{(1-c)^2}{4},\frac{(1-c)^2}{4},\frac{(1-c)^2}{4},\frac{(1-c)^2}{8}\right).$$

Then the VERD algorithm simply returns a new approximation of p_{v_1} by computing

$$s_{v_1}^{(2)} + \sum_{i=4}^{8} f_{v_1}^{(2)}(i)\hat{\boldsymbol{p}}_{v_i}.$$

In this process, each involved precomputed approximation is loaded only once. In contrast, in the recursive decomposition algorithm, we have to load \hat{p}_{v_5} , \hat{p}_{v_6} , and \hat{p}_{v_7} twice.

The sizes of $\mathbf{s}_u^{(T)}$ and $\mathbf{f}_u^{(T)}$ grow with the number of iterations T, and in the worst case, they can be up to the size of \mathbf{p}_u , which is the number of vertices reachable from u. In practice, when T is small, $\mathbf{s}_u^{(T)}$ and $\mathbf{f}_u^{(T)}$ are usually highly sparse which can be stored in hash tables or sorted vectors. Also, we can discard values below a certain threshold ϵ in $\mathbf{s}_u^{(T)}$ and $\mathbf{f}_u^{(T)}$ to keep them sparse when T becomes larger. On distributed graph engines, network communication is mainly caused by the synchronization at each iteration. As we will show in Section 4.2, by utilizing the precomputed approximations, our VERD algorithm needs just a few iterations to achieve reasonable accuracy, which makes it quite efficient for online query.

Prior Art. In Algorithm 4, when $T \to \infty$, we have $f_u^{(T)} \to \mathbf{0}$. So when T is large enough, Algorithm 4 can be used to compute PPR vectors without any precomputed approximations by simply returning $s_u^{(T)}$ as an approximation of p_u . Similar approaches were also used in [7, 1]. The key difference between our algorithm and previous approaches is that our VERD algorithm can utilize the precomputed approximations to accelerate the online query of PPR vectors. As shown in Section 4.3, with precomputed approximations, the query response time can be reduced by 86%.

3. IMPLEMENTATION

We now present our complete solution to PPR computation, including its implementation details. Our proposed framework is called *PowerWalk*, which consists of two phases: *offline preprocessing* and *online query*. In the offline preprocessing, our MCFP algorithm is used to approximate the fully PPR (all the vectors p_u for all $u \in V$). The size and computation time of an approximate PPR vector depend on the number of random walks R in the

MCFP algorithm, which in turn depends on the available memory budget. In practice, R should be chosen such that the approximate fully PPR can be computed in reasonable time and can be cached in the allocated memory. We call these approximate PPR vectors the "PPR index". Recall that our MCFP algorithm simulates R random walks for each vertex in V. Therefore, the major challenge in generating the PPR index is how to efficiently simulate all $N \cdot R$ random walks. We will discuss our solution implemented on top of DrunkardMob [25] in Section 3.1.

For the PPR query to a vertex u (i.e., to compute p_u), we have two options: (1) we can return the approximate PPR vector $\hat{\boldsymbol{p}}_u$ in the PPR index directly; (2) we can use our proposed VERD algorithm to compute a new approximate PPR vector $\hat{\boldsymbol{p}}_u$ from the PPR index. In the first case, to achieve high accuracy, we need a very large R in the offline preprocessing. As we will show in Section 4.3, when R is large, the preprocessing is very time consuming. Also the resulting PPR index is too large to fit in the main memory which slows down the online query significantly. The key idea of PowerWalk is that, to achieve the same level of accuracy as the first case, the second case allows us to use a smaller R in the preprocessing and migrate the computation cost to the online query. More importantly, the smaller R allows us to cache the PPR index in the main memory which accelerates the online query greatly. We report in Section 4.3 that the second case is much more efficient in handling large batches of queries which is common in nowadays search engines [2]. We will discuss how to execute a large number of PPR queries efficiently on PowerGraph [17] in Section 3.3.

3.1 Preprocessing

In preprocessing, we use our MCFP algorithm to approximate p_u for every vertex $u \in V$. These approximate PPR vectors will constitute the PPR index which accelerates online query. The MCFP algorithm simulates R random walks per vertex, thus $N \cdot R$ random walks in total. Depending on the memory budget, there are two cases to consider. If the graph can be cached in the main memory of a single machine, we can use a simple loop to simulate one random walk for each source vertex, where the walk will be confined to one machine and no network or disk latency will be incurred. Repeating this procedure $N \cdot R$ times gives us R random walks per vertex.

If the graph is too large to be cached in the main memory of a single machine, it has to be partitioned and distributed across multiple machines or to be accessed from disk. Then at each step, the random walk may incur a network transmission or disk access. As network or disk I/O is much slower than memory access, the random walk simulation will be inefficient. To address this challenge, Kyrola proposes an algorithm called *DrunkardMob* to simulate billions of random walks on massive graphs on a single PC [25]. Since it has been shown to be an efficient solution for computing random walks and is also used in production by Twitter [25], we implement our offline preprocessing based on DrunkardMob, with several important improvements, as discussed below.

DrunkardMob is built on top of disk-based graph computation systems like GraphChi [26]. To improve the performance, DrunkardMob simulates a large number of random walks simultaneously and assumes that the states of all walks can be held in memory. The states of walks can be seen as a mapping from vertices to walks: for each vertex, DrunkardMob knows the walks whose last hop is in that vertex. In a graph computation system, the edges are usually sorted by their source vertex, which means we can load a chunk of vertices and their out-neighbors using a sequential disk I/O. At each iteration, the graph computation system performs a sequential scan over the whole graph. For each incoming vertex and its

out-neighbors, DrunkardMob first retrieves all walks on that vertex from memory and then moves these walks to the next hop.

To further accelerate the preprocessing, we reimplement DrunkardMob on our system, VENUS [30] (a disk-based graph computation system in C++) and extend it in a distributed environment using MPI [34]. PowerWalk distributes the simulation of random walks to a set of workers. One of the workers acts as the master to coordinate the remaining slave workers. The master divides the set of vertices of an input graph into disjoint intervals. When there is an idle slave, the master assigns an interval of vertices to that slave. Each slave works independently by using DrunkardMob to simulate R random walks for each vertex in the assigned interval and computes an approximate PPR vector for each vertex. Finally, all approximate PPR vectors compose the PPR index which is used to accelerate the online query.

Remark. Simulating random walks on graphs is a staple of many other ranking and recommendation algorithms [14, 23]. Our implementation of random walk simulation is highly competitive compared to previous solutions on general distribute dataflow systems. For example, to simulate 100 random walks from each vertex on the Twitter graph, DrunkardMob on VENUS takes 1728.2 seconds while an implementation on Spark takes 2967 seconds on the same cluster [29]. The detailed setup of our experiments is described in Section 4.

Next, we give a brief introduction to PowerGraph before we proceed to present our online query implementation.

3.2 PowerGraph

To achieve low query response time, it is essential to utilize the main memory. Hence we implement the query phase of PowerWalk on PowerGraph [17], which is a popular distributed in-memory graph engine. Note that it is also possible to implement PowerWalk on shared-memory graph processing systems like Galois [36] and Ligra [39]. However, we do not consider this case, since their maximum supported graph size is limited by the memory size of a single machine.

Many recent graph engines adopt a flexible *vertex-centric programming model* [33, 18, 17, 12], which is quite expressive in encompassing most graph algorithms. A graph algorithm can be formulated into a *vertex-program* which can be executed on each vertex in a parallel fashion, and a vertex can communicate with neighboring vertices either synchronously or asynchronously. Each vertex runs its own instance of the vertex-program which maintains only local information of the graph and performs user-defined tasks. The vertex-program can affect the data of other vertices by sending messages to these vertices.

Compared with other graph engines [33, 26], PowerGraph [17] is empowered by a more sophisticated vertex-centric GAS (Gather-Apply-Scatter) programming model. In the GAS model, a vertex-program is split into three conceptual phases: gather, apply, and scatter. In executing the vertex-program for a vertex, the gather phase assembles information from adjacent edges and vertices. The result is then used in the apply phase to update the vertex data. Finally, the scatter phase distributes the new vertex data to the adjacent vertices.

Next, we show how to formulate the query phase of our proposed framework, PowerWalk, on top of PowerGraph.

3.3 Batch Query

Most existing methods for fully PPR first compute and store the fully PPR in a database, and at query time, load the PPR vectors from the database directly [4, 25]. This is not scalable as the computation and storage of fully PPR can be prohibitively costly, es-

pecially for large graphs. For example, our evaluation shows that it takes more than 11 hours to compute the fully PPR for the ukunion graph with 133.6 million vertices and 5.5 billion edges when R=2000, and it needs 1.1 TB to store the PPR index. The required time and space increase with the size of the graph and the number of random walks starting from each vertex.

In practice, it is much desired to allow to allocate the computation and storage between the offline and online stages, according to the available budget in memory, response time, and precision. Motivated by this, our framework PowerWalk proposed in this paper computes an approximate of fully PPR offline, whose computation and storage cost can be decided based on the allowed time and memory. These precomputed approximate PPR vectors are called PPR index. At query time, we apply our VERD algorithm to efficiently compute a more precise approximation of the PPR vectors of interest based on the PPR index. Particularly, our VERD algorithm can execute a large number of queries efficiently in parallel, which is important to modern online services where multiple requests can come at the same time. Our key observation is that the computation of multiple PPR vectors shares the access to the graph and the PPR index, so the small network packets used to access the graph and the PPR index can be multiplexed and aggregated into packets with large payload. This reduces the average computation time of each PPR vector, because bulk network transfer workloads are more efficient. For online query, PowerWalk buffers the incoming PPR queries and computes a batch of PPR queries at a time. As we will show in Section 4.3, our evaluation indicates that we can compute thousands of PPR queries in several seconds.

We now elaborate further how we can perform batch PPR queries. We use a vertex set S to represent a batch of PPR queries: for each $u \in S$, we would like to approximate p_u . We can utilize our vertexprogram on PowerGraph to compute f_u and s_u for each $u \in S$ as shown in Algorithm 5. Each instance of the vertex-program maintains two maps: f_{-} map and s_{-} map. For the instance of vertex u, f_{-} map[v] and s_{-} map[v] represent $f_v(u)$ and $s_v(u)$ respectively. At the beginning of each iteration, f_{-} map is initialized with prev_f sent from the previous iteration (Line 7), except that at the first iteration we let $f_u = e_u$ for $u \in S$ (Line 5). In the method apply(), for each vertex w that $f_w(u)$ is not zero, we update $s_w(u)$ and $f_w(u)$ accordingly. The method scatter() will be invoked on each out-edge of vertex u, and f_{-} map will be sent to each out-neighbors of vertex u. At the end of each iteration, the PowerGraph engine will aggregate f_{-} map by their target vertices.

In summary, the online query can be split into two steps. First, we run the above vertex-program iteratively to compute \mathbf{f}_u and \mathbf{s}_u for $u \in S$. Suppose $\hat{\mathbf{p}}_u$ is the approximate PPR vector of u stored in the index. In the second step, we compute a refined approximation for each \mathbf{p}_u as discussed in Section 2.3:

$$ilde{oldsymbol{p}}_u = oldsymbol{s}_u + \sum_{v \in V} oldsymbol{f}_u(v) \hat{oldsymbol{p}}_v.$$

3.4 Analysis

In this subsection, we analyze the complexity of our MCFP algorithm and VERD algorithm. We also elaborate on some choices we made in designing PowerWalk.

Let us start with the MCFP algorithm for a single vertex u described in Algorithm 1. If the graph fits in the memory of a single machine, the time complexity is O(R/c), since we simulate R walks and the average length of these walks is 1/c. More importantly, the size of the obtained approximation \hat{p}_u is also O(R/c). So the size of the PPR index obtained in the preprocessing phase is bounded by $N \cdot R/c$. On the other hand, consider the VERD

Algorithm 5: VERD on PowerGraph

```
1 class VertexProgram(u)
         Data: f_map is a map and f_map[v] represents f_v(u)
         Data: s_map is a map and s_map[v] represents s_v(u)
 2
         procedure init(u, prev_f)
 3
              if first iteration then
                   if u \in S then
 4
                    f_{map}[u] \leftarrow 1;
 5
 6
                   f_map ← prev_f;
 7
         procedure apply (u)
 8
              foreach key-value pair \langle w, t \rangle \in f_map do
 9
                  \begin{aligned} \mathbf{s}_{-}\mathbf{map}[w] \leftarrow \mathbf{s}_{-}\mathbf{map}[w] + c \cdot t; \\ \mathbf{f}_{-}\mathbf{map}[w] \leftarrow \frac{1-c}{|O(u)|}t; \end{aligned}
10
11
         procedure scatter(u, edge(u, v))
12
              send f_map to vertex v;
```

algorithm for a single vertex u described in Algorithm 4. When the number of iterations T is large enough, the worst case time complexity is O(N+M), since the algorithm works in the same way as the breadth-first search. Similarly, in the worst case, the size of s_u , f_u , and the final approximation \tilde{p}_u is O(N).

To compute the PPR vectors for all vertices in a vertex set Sat query time, it is possible to use one of the two Monte-Carlo methods described in Section 2.2 instead of the VERD algorithm by starting a number of random walks from each vertex in S. To make sure that most random walks have terminated, we need to run a Monte-Carlo method for at least 10 iterations. On the other hand, if we use the VERD algorithm for online query, we only need two iterations to achieve reasonable accuracy as shown in our evaluation (Section 4.2). On distributed settings, the running time is mainly decided by the bulk network transfers in each iteration which makes the VERD algorithm a preferred approach. We compare the running time of the MCFP algorithm and the VERD algorithm in terms of online query in Section 4.3, and show that the VERD algorithm is more efficient. For example, to execute 10,000 PPR queries on a Twitter social network with 41 million vertices, the MCFP algorithm takes 179.38 seconds while the VERD algorithm takes only 3.64 seconds, which has orders of magnitude improvement in computational efficiency.

4. EVALUATION

In this section, we experimentally evaluate our framework, PowerWalk. In Section 4.2, we evaluate the accuracy of our MCFP algorithm and our VERD algorithm with various parameters. In Section 4.3, we evaluate the time and space costs of the offline preprocessing and also the running time of the online batch query in PowerWalk. Let us first introduce the setup of our experiments.

4.1 Experimental Setup

In the following experiments, unless we state otherwise, we set the teleport probability to 0.15.

Datasets. To evaluate PowerWalk, we run our experiments on six real-world graph datasets as shown in Table 1. Our datasets are of various types: wiki-Vote is a Wikipedia who-votes-on-whom network; twitter-2010 is an online social network; and web-BerkStan, web-Google, uk-1m, and uk-union are web graphs.

Cluster. We perform all experiments on a cluster of eight ma-

Table 1: Graph datasets

Dataset	N	M
wiki-Vote [27]	7,115	103,689
web-BerkStan [28]	685,230	7,600,595
web-Google [28]	875,713	5,105,039
uk-1m [9, 10]	1,000,000	41,247,159
twitter-2010 [24]	41,652,230	1,468,365,182
uk-union [9, 10]	133,633,040	5,507,679,822

chines, each with two eight-core Intel Xeon E5-2650 2.60 GHz processors, 377 GB RAM, and 20 TB hard disk, running Ubuntu 14.04. All machines are connected via Gigabit Ethernet.

4.2 Accuracy of Our Algorithms

In this subsection, we evaluate the accuracy of our MCFP algorithm and VERD algorithm.

Measurement. In most applications of PPR, the common approach is to return the top k ranked vertices of the PPR vector for the vertex in query [25]. For example, in Twitter's "Who to Follow" recommendation service, only the top-ranked users will be recommended [19]. So to compare the exact and approximate PPR vectors personalized to vertex u, it is important to measure the difference between the top k ranked vertices of exact PPR vector p_u and approximate PPR vector \hat{p}_u . Let T_k^u be the set of vertices having the k highest scores in the PPR vector p_u . We approximate T_k^u by $\widehat{T}_k^{\widehat{u}}$, which is the set of vertices having the k highest approximated scores in \hat{p}_u obtained from our algorithms or competitors. The relative aggregated goodness (RAG) [40] measures how well the approximate top-k set performs in finding a set of vertices with high PPR scores. RAG calculates the sum of exact PPR values in the approximate set compared to the maximum value achievable (by using the exact top-k set T_k^u):

$$RAG(k, u) = \frac{\sum_{v \in \widehat{T_k^u}} \boldsymbol{p}_u(v)}{\sum_{v \in T_k^u} \boldsymbol{p}_u(v)}.$$

Note that the higher the RAG, the higher is the accuracy. Also, RAG and its variant have been widely used in previous work [13, 37, 4]. Since the degrees in social or web graphs follow power law distributions, the vertices in tested graphs have widely different degrees. In order to observe the behavior of the algorithms for different degrees, we divide the vertices in each tested graph into B buckets, with bucket i including all vertices whose out-degrees are in the interval $[2^{i-1}, 2^i)$ for $i = 1, 2, \dots, B-1$ and bucket B including all vertices whose out-degrees are in the interval $[2^{B-1}, \infty)$. Since when B=10, bucket B only contains a very small number of vertices, so we set B to 10 in our evaluation. For each tested graph, we choose 10 vertices from each bucket randomly. Then we use the power iteration method to compute the ground truth PPR vectors for all 100 selected vertices, denoted by p_u for a vertex u. Then, we compute the average RAG for these vertices at different values of k. Because the computation of the ground truth is very costly, we evaluate the accuracy on four small graphs: wiki-Vote, web-BerkStan, web-Google, and uk-1m.

Comparison of Monte-Carlo methods. In Figure 3, we evaluate the accuracy of our proposed MCFP algorithm and the state-of-theart method described in Algorithm 2 (and we denote it by MCEP). From Figure 3, to achieve RAG larger than 0.99, it suffices to set R=2000 for MCFP, when k is 200. Also, we observe that the existing MCEP algorithm is less accurate given the same value of R, the number of random walks starting from each vertex.

Note that given R random walks, our MCFP algorithm generates $R/c \approx 6.7R$ dependent sample points, since the average

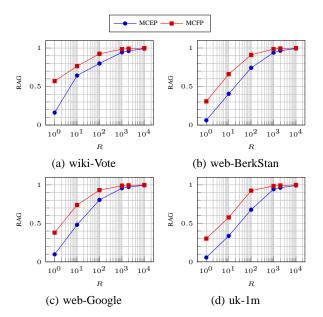


Figure 3: Effect of R on the MCFP algorithm (k = 200)

length of each walk is $1/c \approx 6.7$. In Figure 4, we observe that our MCFP algorithm with only 1,000 random walks achieves the same level of accuracy as the existing MCEP algorithm with 6,700 random walks. This means that the dependent sample points from the MCFP algorithm and the independent sample points from the MCEP algorithm actually have almost the same effect in approximating PPR vector. From Figure 4, we also observe that the RAG decreases as k increases. The reason is that when we have a larger value of k, it is more difficult to approximate the top-k set, because lower ranked vertices has smaller difference in PPR scores.

Effectiveness of the VERD algorithm. As described in Section 2, our VERD algorithm computes a new PPR vector based on the PPR index whose precision is decided by the number of random walks R used in the preprocessing. Obviously, if the precision of the PPR index is low, we have to run the VERD algorithm for more iterations. If the precision of the PPR index is high enough for online query, then PowerWalk can return the PPR vector in the index directly. In this experiment, we first use the preprocessing procedure described in Section 3.1 to generate the PPR index with R=10 or 100. Then, we use the batch query procedure based on our VERD algorithm described in Section 3.3 to execute the PPR queries. The results are shown in Figure 5. Here, when T=0, it means that the batch query procedure returns the PPR vector stored in the PPR index directly. Also, when R=0, it means we use the VERD algorithm directly without the precomputed PPR index. On all four graphs, to achieve RAG larger than 0.99, we need T = 7, 5, 2 iterations when R = 0, 10, 100 respectively. The results confirm with our hypothesis: with more random walks used in the preprocessing phase, we need less iterations during the batch query phase to achieve the same level of accuracy. However, more random walks also increase the overheads of the preprocessing phase. Let us examine the time and space costs of the preprocessing phase and also the running time of the batch query phase in the next subsection.

4.3 Performance

In this subsection, we first evaluate the space and time costs of the preprocessing phase of PowerWalk on two large graphs twitter-2010 and uk-union. Then, we compare the online query of Power-Walk with other previous state-of-the-art methods.

Offline Preprocessing. We show the preprocessing costs in Ta-

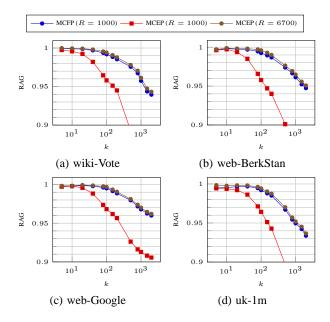


Figure 4: Comparison of the MCFP algorithm and MCEP algorithm with varying top set size \boldsymbol{k}

ble 2. The preprocessing time is *sublinear* to the number of random walks R starting from each vertex, which is an attractive property. When we set R=100, the preprocessing time of the uk-union graph is 53 mins and the index size is 1.6X compared to the graph size. As we will show later, we can achieve very fast online query when we set R=100.

Fogaras et al. [13] propose to use the Monte-Carlo methods to first compute the fully PPR, and then return the PPR vectors directly as query results. This approach can be considered as a special case of our PowerWalk when R is large. In the preprocessing, when R is large enough, the precomputed approximate PPR vectors are already accurate enough and can be returned directly as online query results. If we want to achieve RAG larger than 0.99, this special case can be achieved by setting R to 2000. However, as shown in Table 2, in this case, the preprocessing takes 11.6 hours for the uk-union graph to finish, which makes it undesirable for large graphs. More importantly, since the index size increases almost linearly with R, when R=2000, the PPR index (1.48 TB on the disk for the twitter-2010 graph) cannot fit in the distributed memory (around 2.9 TB in our cluster) due to the additional storage overhead of the hash tables. This significantly slows down the online query as we will show later. This means that for very large graphs, computing and storing the fully PPR with large R is impractical. In contrast, PowerWalk only computes and caches a light-weight PPR index which allows fast online query.

Online Query. In Section 4.2, we observe that to achieve RAG larger than 0.99, when R is set to 0, 10, and 100 in the preprocessing, the VERD algorithm should set the number of iterations T to 7, 5, and 2 respectively. We compare the query response time by using different values of R in the preprocessing, and these results are shown in Figure 6. We can observe that when R increases, the query response time decreases because it needs less iterations to achieve the same accuracy. Note that R=0 means that Power-Walk runs without the PPR index. In comparison, with the PPR index generated by setting R=100, the query response time is reduced by 86% on the uk-union graph when the number of queries is 10,000 vertices. Moreover, when the number of queries increases, the query response time increases very slowly. This means our

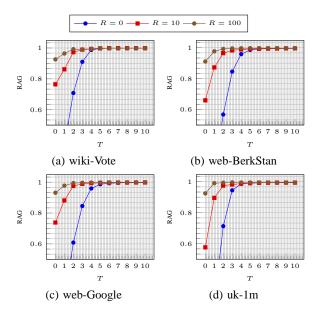


Figure 5: Effect of T on the VERD algorithm (k = 200)

batch query procedure is very efficient by sharing the computation and access to the underlying graph and index.

Finally, we compare our PowerWalk with other algorithms for online query:

- PI: We implement the naive power iteration method [35] on PowerGraph.
- MCFP: We also implement the MCFP algorithm as described in Section 2.2 for online query on PowerGraph. To achieve RAG > 0.99, we set R to 2000.
- Fully PPR (FPPR): As discussed above, our preprocessing phase can compute all PPR vectors offline. Then at the online query, the PPR vectors in the PPR index can be returned directly. However, in this case, the PPR index cannot fit in the main memory, so we store the PPR index in a constant key/value storage library called sparkey².

The results are summarized in Table 3. PowerWalk outperforms PI and MCFP significantly, especially when the number of queries is large. For example, as shown in Table 3, the MCFP algorithm takes 179.38 seconds to compute 10,000 PPR vectors on twitter-2010, while our VERD algorithm takes just 9.06 and 3.64 seconds when R=0 and 100 in preprocessing respectively. Note that the power iteration method cannot even handle multiple queries due to its large space requirement. When the number of queries is one, FPPR has the fastest response time. The reason is that all PPR vectors are already precomputed in the preprocessing phase and it only requires one disk I/O to retrieve the query result from sparkey. However, as the number of queries increases, the query response time of FPPR increases linearly, because the throughput of sparkey is bounded by disk I/O when the PPR index is larger than the main memory.

5. RELATED WORK

There are extensive studies on Personalized PageRank computation. Here, we highlight some examples. The idea of Personalized PageRank is first proposed in [35]. The simplest method for computing PPR is by the power iteration method [35]. To compute p_u ,

²https://github.com/spotify/sparkey

Table 2: Preprocessing Costs

Dataset	Data Size	Type	R = 10	R = 100	R = 2000
twitter-2010	25 GB	Preprocessing Time Index Size on Disk	933.8 s 12.4 GB	1728.2 s 95.5 GB	4.5 hours 1.48 TB
uk-union	93 GB	Preprocessing Time Index Size on Disk	2087.4 s 29.7 GB	3187.2 s 148.0 GB	11.6 hours 1.1 TB

Table 3: Comparison of PowerWalk with other PPR computation algorithms

Dataset	Number of	PI	MCFP	FPPR	PowerWalk		
	Queries				R = 0	R = 10	R = 100
twitter-2010	1	95.2 s	7.83 s	25 ms	3.10 s	2.28 s	1.65 s
	100	N/A	9.45 s	2.50 s	3.13 s	2.45 s	1.65 s
	10,000	N/A	179.38 s	117.50 s	9.06 s	8.74 s	3.64 s
	100,000	N/A	1739.74 s	978.25 s	55.65 s	52.20 s	17.96 s
uk-union	1	320 s	15.47 s	18 ms	5.57 s	4.81 s	3.70 s
	100	N/A	16.85 s	1.75 s	5.67 s	4.91 s	3.80 s
	10,000	N/A	20.14 s	125.25 s	6.84 s	5.78 s	3.96 s
	100,000	N/A	50.20 s	1037.25 s	58.10 s	44.19 s	7.68 s

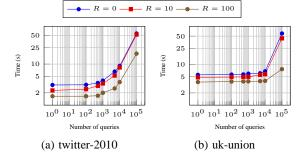


Figure 6: Running time of the online query with varying the number of queries

it starts with $p_u = e_u$ and repeatedly performs the update following Equation (2.1). Since the complexity of every iteration to compute only one PPR vector is O(N+M), the power iteration method is prohibitively expensive for large graphs. Many approximation techniques have been proposed to speed up the PPR computation since then.

The seminal work by Jeh and Widom [22] proposed the Hub Decomposition algorithm which approximates the PPR vectors for a small hub set H of high-PageRank vertices. However, to achieve full personalization, the hub set needs to include all vertices which requires $O(N^2)$ space, clearly impractical for large problems. Our VERD algorithm is partially inspired by the decomposition theorem in [22]. The key idea of our VERD algorithm is that it can utilize the precomputed PPR index to provide fast online query for any vertex. Compared to the Hub Decomposition algorithm, the size of the PPR index in PowerWalk is much more compact and thus can be cached in distributed memory, which is critical to efficient online query.

Note that most existing methods for PPR computation are designed for a single machine, and are therefore limited by its restricted computational power [37, 15, 31, 32, 38]. Fogaras et al. [13] proposed the Monte-Carlo End-Point algorithm which is the first scalable solution that achieves full personalization, although they do not provide an implementation. To the best of our knowledge, there are only two scalable implementations for [13]. The first system is designed for the MapReduce model, which aims to optimize the I/O efficiency [4]. The other system, called Drunkard-Mob [25], is designed for single-machine disk-based graph engines like GraphChi [26] and VENUS [30]. Although DrunkardMob

works on a single machine, since it stores the graph on disk, it can still handle graphs larger than the main memory. The two implementations can be used to compute the PPR vectors offline. However, since they both rely on disk heavily, they cannot handle online query efficiently unless they precompute all PPR vectors which is very costly. In this paper, we propose a more efficient Monte-Carlo Full-Path (MCFP) algorithm which utilizes the full trajectory of each random walk. Furthermore, we propose the VERD algorithm which can execute PPR queries online based on the PPR index obtained from the MCFP algorithm. Our VERD algorithm could also be realized on disk-based graph engines like GraphChi [26] and VENUS [30] that support vertex-centric programming. Since at each iteration, a disk-based graph engine will scan the entire graph on disk, the I/O cost is at least $\frac{M}{B}$, where B is the size (measured in edge) of block transfer. So due to the excessive I/O cost, the VERD algorithm, if implemented on disk-based graph engines, could be difficult to handle online PPR queries very efficiently. Fujiwara et al. [15] proposes a method to compute a single PPR vector via noniterative approach based on sparse matrix representation. Similar to PowerWalk, their solution also separates the computation into an offline phase and an online phase. However, in the offline phase, their approach needs to permute the adjacent matrix and precompute the OR decomposition of the matrix. For large matrix, this can be very time consuming. For example, even for a graph with only 0.35 million vertices and 1.4 million edges, the precomputation takes more than two hours which makes their method not suitable for large-scale graphs.

Avrachenkov et al. [3] proposed a Monte-Carlo complete path algorithm for computing the global PageRank which also utilizes the full trajectory of each random walk. Bahmani et al. [5] extended the Monte-Carlo method in [3] to incremental graphs and Personalized PageRank. Their approach stores a small number of precomputed random walks for each vertex, and then stitch short random walks to answer online (Personalized) PageRank queries [5]. However, this algorithm is not suitable for distributed graph engines for several reasons: (1) it requires random accesses to the graph data and precomputed index, (2) its algorithmic logic is not compatible with the vertex-centric programming model, and 3) it may require a large number of iterations.

Buehrer and Chellapilla [11] designed a graph compression algorithm for web graphs. To compute (Personalized) PageRank or other random walk based computations, they proposed to first compress the web graph, and then perform the computation on

the compressed graph using the power iteration method. However, this approach has two disadvantages: (1) it cannot be extended to weighted graphs like our approach; (2) its efficiency can degrade significantly on social networks since compressing social graphs is usually more costly and the compression ratios on social networks are much worse compared to web graphs [8]. Also, to our knowledge, there is no available implementation of the algorithm in [11].

6. CONCLUSION

In this paper, we present our system, PowerWalk, which adopts a novel framework for online PPR computation on distributed graph engines. PowerWalk uses the MCFP algorithm to compute a lightweight PPR index, and then uses the VERD algorithm to compute PPR vectors by a linear combination of the PPR index in an online manner. Our evaluation shows that our MCFP algorithm provides a more accurate approximation compared to the existing Monte-Carlo End-Point algorithm [13] by simulating the same number of random walks. Extensive experiments on two large-scale real-world graphs show that PowerWalk is quite scalable in balancing offline preprocessing and online query, and is capable of computing tens of thousands of PPR vectors in an order of seconds. We believe PowerWalk can be readily extended for many large-scale random walk models [29, 42].

7. REFERENCES

- R. Andersen, F. Chung, and K. Lang. Local Graph Partitioning using PageRank Vectors. In FOCS, pages 475–486, 2006.
- [2] J. Attenberg and R. Baeza-yates. Batch Query Processing for Web Search Engines. In WSDM, pages 137–146, 2011.
- [3] K. Avrachenkov, N. Litvak, D. Nemirovsky, and N. Osipova. Monte Carlo Methods in PageRank Computation: When One Iteration is Sufficient. SINUM, 45(2):890–904, 2007.
- [4] B. Bahmani, K. Chakrabarti, and D. Xin. Fast Personalized PageRank on MapReduce. In SIGMOD, pages 973–984, 2011.
- [5] B. Bahmani, A. Chowdhury, and A. Goel. Fast Incremental and Personalized PageRank. PVLDB, 4(3):173–184, jun 2010.
- [6] P. Berkhin. A Survey on PageRank Computing. *Internet Mathematics*, 2(1):73–120, 2005.
- [7] P. Berkhin. Bookmark-Coloring Approach to Personalized PageRank Computing. *Internet Mathematics*, 3(1):41–62, 2006.
- [8] P. Boldi, M. Rosa, M. Santini, and S. Vigna. Layered label propagation: A multiresolution coordinate-free ordering for compressing social networks. In WWW, pages 1–13, 2011.
- [9] P. Boldi, M. Santini, and S. Vigna. A Large Time-Aware Web Graph. ACM SIGIR Forum, 42(1):78–83, 2008.
- [10] P. Boldi and S. Vigna. The WebGraph Framework I: Compression Techniques. In WWW, pages 595–602, 2004.
- [11] G. Buehrer and K. Chellapilla. A scalable pattern mining approach to web graph compression with communities. In WSDM, pages 95–106, 2008.
- [12] J. Cheng, Q. Liu, Z. Li, W. Fan, J. C. Lui, and C. He. VENUS: Vertex-centric streamlined graph computation on a single PC. In *ICDE*, pages 1131–1142, apr 2015.
- [13] D. Fogaras, B. Rácz, K. Csalogány, and T. Sarlós. Towards Scaling Fully Personalized PageRank: Algorithms, Lower Bounds, and Experiments. *Internet Mathematics*, 2(3):333–358, jan 2005.
- [14] Y. Fujiwara, M. Nakatsuji, M. Onizuka, and M. Kitsuregawa. Fast and Exact Top-k Search for Random Walk with Restart. *PVLDB*, pages 442–453, 2012.
- [15] Y. Fujiwara, M. Nakatsuji, T. Yamamuro, H. Shiokawa, and M. Onizuka. Efficient Personalized PageRank with Accuracy Assurance. In KDD, pages 15–23, 2012.
- [16] D. Gillman. A Chernoff bound for random walks on expander graphs. SIAM Journal on Computing, 27(4):1203–1220, 1998.
- [17] J. E. Gonzalez, D. Bickson, and C. Guestrin. PowerGraph: Distributed Graph-Parallel Computation on Natural Graphs. In OSDI, pages 17–30, 2012.

- [18] J. E. Gonzalez, R. S. Xin, A. Dave, D. Crankshaw, M. J. Franklin, and I. Stoica. GraphX: Graph Processing in a Distributed Dataflow Framework. In OSDI, 2014.
- [19] P. Gupta, A. Goel, J. Lin, A. Sharma, D. Wang, and R. Zadeh. WTF: The Who to Follow Service at Twitter. In WWW, pages 505–514, 2013
- [20] T. Haveliwala and S. Kamvar. The second eigenvalue of the Google matrix. Technical report, Stanford University, 2003.
- [21] X. He, W. Dai, G. Cao, R. Tang, M. Yuan, and Q. Yang. Mining target users for online marketing based on app store data. In *IEEE BigData*, pages 1043–1052. IEEE, 2015.
- [22] G. Jeh and J. Widom. Scaling Personalized Web Search. In WWW, pages 271–279. Stanford University, 2003.
- [23] M. Kusumoto, T. Maehara, and K.-i. Kawarabayashi. Scalable similarity search for SimRank. In SIGMOD, pages 325–336, 2014.
- [24] H. Kwak, C. Lee, H. Park, and S. Moon. What is Twitter, a Social Network or a News Media? In WWW, 2010.
- [25] A. Kyrola. DrunkardMob: Billions of Random Walks on Just a PC. In RecSys, pages 257–264, 2013.
- [26] A. Kyrola, G. Blelloch, and C. Guestrin. GraphChi: Large-Scale Graph Computation on Just a PC. In OSDI, pages 31–46, 2012.
- [27] J. Leskovec, D. Huttenlocher, and J. M. Kleinberg. Predicting Positive and Negative Links in Online Social Networks. In WWW, pages 641–650, 2010.
- [28] J. Leskovec, K. J. Lang, and M. W. Mahoney. Community Structure in Large Networks: Natural Cluster Sizes and the Absence of Large Well-Defined Clusters. *Internet Mathematics*, 6(1):29–123, 2009.
- [29] Z. Li, Y. Fang, Q. Liu, J. Cheng, R. Cheng, and J. C. S. Lui. Walking in the Cloud: Parallel SimRank at Scale. PVLDB, 9(1):24–35, 2015.
- [30] Q. Liu, J. Cheng, Z. Li, and J. Lui. VENUS: A System for Streamlined Graph Computation on a Single PC. TKDE, 2015.
- [31] P. Lofgren, S. Banerjee, A. Goel, and C. Seshadhri. FAST-PPR: Scaling Personalized PageRank Estimation for Large Graphs. In KDD, apr 2014.
- [32] T. Maehara, T. Akiba, Y. Iwata, and K.-i. Kawarabayashi. Computing Personalized PageRank Quickly by Exploiting Graph Structures. PVLDB, 7(12):1023–1034, 2014.
- [33] G. Malewicz, M. Austern, and A. Bik. Pregel: a system for large-scale graph processing. In SIGMOD, pages 135–145, 2010.
- [34] Message Passing Interface Forum. MPI: A Message-Passing Interface Standard. Technical report, 2012.
- [35] L. Page, S. Brin, R. Motwani, and T. Winograd. The PageRank Citation Ranking: Bringing Order to the Web. Technical report, Stanford InfoLab, 1999.
- [36] K. Pingali, M. Méndez-Lojo, D. Prountzos, X. Sui, D. Nguyen, M. Kulkarni, M. Burtscher, M. A. Hassaan, R. Kaleem, T.-H. Lee, A. Lenharth, and R. Manevich. The Tao of Parallelism in Algorithms. In *PLDI*, pages 12–25, 2011.
- [37] T. Sarlós, A. Benczúr, K. Csalogány, D. Fogaras, and B. Rácz. To Randomize or Not To Randomize: Space Optimal Summaries for Hyperlink Analysis. In WWW, pages 297–306, 2006.
- [38] K. Shin, J. Jung, L. Sael, and U. Kang. BEAR: Block Elimination Approach for Random Walk with Restart on Large Graphs. In SIGMOD, 2015.
- [39] J. Shun and G. Blelloch. Ligra: a lightweight graph processing framework for shared memory. In PPoPP, pages 135–146, 2013.
- [40] P. K. C. Singitham, M. S. Mahabhashyam, and P. Raghavan. Efficiency-Quality Tradeoffs for Vector Score Aggregation. In VLDB, pages 624–635, 2004.
- [41] H. Tong, C. Faloutsos, and J.-Y. Pan. Fast Random Walk with Restarts and Its Applications. In *ICDM*, 2006.
- [42] X.-M. Wu, Z. Li, A. M.-C. So, J. Wright, and S.-F. Chang. Learning with partially absorbing random walks. In NIPS, pages 1–9, 2012.

APPENDIX

A. PROOF OF THEOREM 2.1

To prove Theorem 2.1, we first need the following result on random walks [16, Theorem 2.1].

Theorem A.1 (The Chernoff bound for Random Walks). *Consider* the random walk following the transition matrix P on a graph G = (V, E) with initial distribution q. Let $S \subset V$, and let t_n be the number of visits to S in n steps. For any $\gamma \geq 0$,

$$\Pr\left[t_n - n\sum_{v \in S} \boldsymbol{\pi}(v) \ge \gamma\right] \le \left(1 + \frac{\gamma\epsilon}{10n}\right) \sqrt{\sum_{w \in V} \left(\frac{\boldsymbol{q}(w)}{\sqrt{\boldsymbol{\pi}(w)}}\right)^2} \exp\left(\frac{-\epsilon\gamma^2}{20n}\right),$$

where π is the stationary distribution and ϵ is the eigenvalue gap of stochastic matrix P.

Proof of Theorem 2.1. For a given vertex u, we define the matrix \boldsymbol{P} as

$$\mathbf{P} = (1 - c)\mathbf{A} + c\mathbb{1}\mathbf{e}_u,$$

where $\mathbb{1}$ is a column vector whose elements are all 1's. It is easy to see that P is row-stochastic and Equation (2.1) can be rewritten as:

$$p_u = p_u P$$
.

As discussed in Section 2.2, the R random walks in Algorithm 1 can be seen as one long random walk from vertex u following the transition matrix P. Since the average length of each walk is 1/c, the total length of all R random walks or the length of the long random walk is $n \approx R/c$. By using Theorem A.1, we have

$$\Pr[\hat{\boldsymbol{p}}_{u}(v) - \boldsymbol{p}_{u}(v) \geq \gamma] = \Pr[\boldsymbol{x}_{n}(v) - n\boldsymbol{p}_{u}(v) \geq n\gamma]$$

$$\leq \left(1 + \frac{n\gamma\epsilon}{10n}\right) \sqrt{\sum_{w \in V} \left(\frac{\boldsymbol{q}(w)}{\sqrt{\boldsymbol{p}_{u}(w)}}\right)^{2}} \exp\left(\frac{-\epsilon(n\gamma)^{2}}{20n}\right).$$
(A.1)

Since ${m P}$ is a row-stochastic matrix, the largest eigenvalue λ_1 is 1, while the second largest eigenvalue, denoted as λ_2 , is 1-c [20]. So the eigenvalue gap ϵ is $\lambda_1-\lambda_2=c$. Since the merged long random walk always starts from u, the initial distribution is e_u . From Equation (2.1), it is easy to see that ${m p}_u(u) \geq c$. Hence, we have

$$\sqrt{\sum_{w \in V} \left(\frac{q(w)}{\sqrt{p_u(w)}}\right)^2} = \frac{1}{\sqrt{c}}.$$

Now we can apply the above results into Equation (A.1), and we have

$$\Pr[\hat{\boldsymbol{p}}_{u}(v) - \boldsymbol{p}_{u}(v) \geq \gamma]$$

$$\leq \left(1 + \frac{n\gamma c}{10n}\right) \frac{1}{\sqrt{c}} \exp\left(\frac{-c(n\gamma)^{2}}{20n}\right)$$

$$= \frac{1}{\sqrt{c}} \left(1 + \frac{\gamma c}{10}\right) \exp\left(\frac{-\gamma^{2} R}{20}\right),$$

which completes the bound of over-estimation.

Applying Theorem A.1 to the set $V \setminus \{v\}$ gives the same bound for the probability of under-estimation

$$\Pr[\hat{\boldsymbol{p}}_{u}(v) - \boldsymbol{p}_{u}(v) \leq -\gamma]$$

$$= \Pr[\boldsymbol{x}_{n}(v) - n\boldsymbol{p}_{u}(v) \leq -n\gamma]$$

$$= \Pr\left[\sum_{w \in V \setminus \{v\}} \boldsymbol{x}_{n}(w) - n\sum_{w \in V \setminus \{v\}} \boldsymbol{p}_{u}(w) \geq n\gamma\right]$$

$$\leq \frac{1}{\sqrt{c}} \left(1 + \frac{\gamma c}{10}\right) \exp\left(\frac{-\gamma^{2} R}{20}\right),$$

which completes the proof.

B. PROOF OF THEOREM 2.3

Proof. To prove Theorem 2.3, we claim that for $k = 0, 1, \dots, T$

$$\operatorname{vc-decomp}(u,T) = \boldsymbol{s}_u^{(T-k)} + \sum_{v \in V} \boldsymbol{f}_u^{(T-k)}(v) \operatorname{decomp}(u,k).$$

The proof is by induction on k. The case for k=0 is obvious. Suppose the claim is true for some $k \geq 0$. We show it holds for k+1 as follows:

$$\begin{split} & \text{vc-decomp}(u,T) \\ &= s_u^{(T-k)} + \sum_{v \in V} f_u^{(T-k)}(v) \text{decomp}(v,k) \\ &= \left(s_u^{(T-k-1)} + \sum_{w \in V} c \cdot f_u^{(T-k-1)}(w) e_w \right) \\ &+ \sum_{v' \in V} \left(\sum_{w \in V} \frac{1-c}{|O(w)|} \sum_{v \in O(w)} f_u^{(T-k-1)}(w) e_v \right) (v') \text{decomp}(v',k) \\ &= \left(s_u^{(T-k-1)} + \sum_{w \in V} c \cdot f_u^{(T-k-1)}(w) e_w \right) \\ &+ \left(\sum_{w \in V} \frac{1-c}{|O(w)|} \sum_{v \in O(w)} f_u^{(T-k-1)}(w) \text{decomp}(w,k) \right) \\ &= s_u^{(T-k-1)} \\ &+ \sum_{w \in V} f_u^{(T-k-1)}(w) \left(c \cdot e_w + \frac{1-c}{|O(w)|} \sum_{v \in O(w)} \text{decomp}(w,k) \right) \\ &= s_u^{(T-(k+1))} + \sum_{v \in V} f_v^{(T-(k+1))}(w) \text{decomp}(w,k+1) \end{split}$$

When k = T, we have

$$\begin{aligned} \text{vc-decomp}(u,T) &= \boldsymbol{s}_u^{(0)} + \sum_{v \in V} \boldsymbol{f}_u^{(0)}(v) \text{decomp}(v,T) \\ &= \text{decomp}(u,T). \end{aligned}$$