Configuration interaction in symmetry conserving covariant density functional theory

P. W. Zhao,^{1,2} P. Ring,^{3,2} and J. $Meng^{2,4}$

¹Physics Division, Argonne National Laboratory, Argonne, Illinois 60439, USA

School of Physics, Peking University, Beijing 100871, China

 $^{3}Physik$ Department, Technische Universität München, D-85747 Garching, Germany

⁴School of Physics and Nuclear Energy Engineering, Beihang University, Beijing 100191, China

A new method to calculate spectroscopic properties of deformed nuclei is proposed: configuration interaction on top of projected density functional theory (CI-PDFT). The general concept of this approach is discussed in the framework of covariant density functional theory and its validity is illustrated in an application to the yrast band of the nucleus 54 Cr. It is found that the experimentally observed excitation energies for the yrast band in 54 Cr can be well reproduced. In contrast to conventional shell model calculations, there is no core and only a relatively small number of configurations is sufficient for a satisfying description. No new parameters are necessary, because the effective interaction is derived from an universal density functional given in the literature.

PACS numbers: 21.60.Jz, 21.10.Re, 23.20.-g, 27.40.+z

Configuration interaction shell models [1] as well as energy density functional theories (DFTs) [2, 3] have been widely applied in the literature to the description of nuclear properties. The shell model has the advantage of allowing the description of all the spectroscopic properties of the system in the laboratory frame. The physics contained in this approach is mainly expressed in terms of strong mixing between different configurations, while a single configuration contains little physics. The configuration mixing is determined by effective interactions, which strongly depend on the choice of active shells and various truncation schemes. Therefore, no universal shell-model interaction can be used for all nuclei. Moreover, in order to preserve rotational symmetry connected with the quantum numbers of angular momentum, most of these calculations are carried out in a spherical basis. Within this scheme, calculations for heavy deformed nuclei usually have to be carried out in large valence spaces and, as a consequence, the dimensions of the corresponding matrices are huge. This limits most of the applications of the shell-model approach for heavy nuclei to spherical or nearly spherical systems.

Nuclear energy DFT has played an important role in the self-consistent description of nuclei. In contrast to the configuration interaction shell model, DFT is applicable for nuclei all over the nuclide chart. Over the years, several universal energy density functionals have been constructed, providing a successful description with only a few phenomenological parameters. They describe fruitful physics around the minima of the energy surfaces within a microscopic picture in terms of a self-consistent mean field and single-particle shells. Within this scheme, the complicated many-body problem is mapped onto a singleparticle problem, which is relatively easy to solve. Correlations are taken into account by breaking the essential symmetries, such as rotational symmetry in deformed systems or gauge symmetry in superfluid systems. The disadvantage of this method is that, in the first place, it is limited to nuclear ground states, and that many spectroscopic properties are not accessible within this approach.

It is clear that the shell model and DFT are really two complementary theoretical strategies to understand nuclear structure. Nuclear DFT is applicable for the description of ground states and of bulk properties of almost all nuclei in the nuclear chart, while shell-model calculations reproduce fully quantum-mechanically the spectroscopic details in specific regions of the periodic table.

Therefore, for the goal of a unified and comprehensive description of all nuclei, it is essential to develop a theory which combines the advantages from both approaches. In the DFT-regime, the Generator Coordinate Method (GCM) has been used to go beyond mean field and to study additional correlations [4, 5]. It is very successful for the description of collective motions with large amplitudes in transitional nuclei. Using the Gaussian overlap approximation (GOA), it can be considerably simplified through the derivation of a collective Hamiltonian. This opens the way to relatively simple applications for heavy systems [6–8].

The disadvantage of the GCM and the collective Hamiltonian methods is the fact that they are limited to the description of very specific correlations, such as quadrupole or octupole correlations in the adiabatic region and in the low-lying part of the spectra below the gap corresponding to two-quasiparticle excitations. Therefore, we propose here a method, which allows to include quasi-particle excitations; i.e., to mix collective and multi-particle excitations. We call it Configuration Interaction - Projected Density Functional Theory (CI-PDFT). In such a theory, we can start from a successful density functional in the literature. The self-consistent solution gives rise to a state in a minimum of the energy surface. This state contains already important physics. Then, additional correlations, as required for spectroscopic studies, can be taken into account with shell-model calculations in a configuration space built on top of the minimum state from DFT. The dimension of such a configuration space can be much smaller than that of a tra-

²State Key Laboratory of Nuclear Physics and Technology,

ditional shell-model calculation for heavy nuclei, because the basis is not arbitrary, but optimized to the ground state. The DFT solutions used here contain already important correlations. Therefore, one can hope that such a method will be able in the future to provide a global study of many nuclear properties with no additional parameters beyond those of the well-established density functional. Technically, this is reminiscent of the successful phenomenological projected shell model (PSM) based on the Nilsson potential proposed by Hara and Sun [9–11]. This model, however, is limited to a few valence shells. It is based on a pairing-plus-quadrupole interaction, and it contains several phenomenological parameters, which have to be adjusted in each region of the periodic table. Therefore, its predictive power is limited. In contrast, DFT is a more fundamental and selfconsistent theory based on more realistic two-body interactions, which include all important effects such as those resulting from core polarization and nuclear currents.

In principle, this new method is applicable for all kind of density functionals. In this investigation, we concentrate on relativistic functionals; i.e., on covariant density functional theory (CDFT), because it has very specific properties. It exploits basic properties of QCD at low energies, in particular, symmetries and the separation of scales [12]. One of the underlying symmetries of QCD is Lorentz invariance and, therefore, covariant density functionals are of particular interest in nuclear physics. Covariant density functionals provide a consistent treatment of the spin degrees of freedom, they describe the complex interplay between the large Lorentz scalar and vector self-energies induced on the QCD level by the inmedium changes of the scalar and vector quark condensates [13], and they include, without additional parameters, the nuclear currents induced by the spatial parts of the vector self-energies, which play an essential role in rotating nuclei.

During the past several decades, CDFT has achieved great success in describing many nuclear phenomena [3, 14–17]. Several extensions of CDFT have been carried out for describing nuclear spectroscopic properties. The GCM was used to perform configuration mixing of angular-momentum [18], and also particle-number projected [19] relativistic wave functions. This approach has been further developed by including the triaxial degree of freedom in Refs. [20, 21] and the octupole degree of freedom in Refs. [22, 23]. An alternative approach is the microscopic derivation of a collective Bohr Hamiltonian with parameters determined by CDFT calculations. This method has been applied for the quadrupole degree of freedom with triaxiality in Refs. [24–26] and for octupole shapes in Ref. [27]. However, all these methods are limited to relatively low-lying excited states [5].

For high-spin spectra, the cranking model [28] has proven to be very practical and successful as it is a firstorder approximation for a variation after projection onto good angular momentum [29]. Based on CDFT, principal axis cranking relativistic Hartree [30, 31], and also relativistic Hartree-Bogoliubov (RHB) calculations [32] have been carried out for many deformed bands. Moreover, the tilted axis cranking relativistic Hartree [33–35], and also RHB models [36] have been developed recently, and have achieved great success in many novel rotational bands [17, 37, 38]. However, the cranking models describe the physics only on average in a rotating mean field. They mix configurations at constant angular velocity and not at constant angular momentum. Therefore, level crossing phenomena such as the famous "backbending" are not described properly [39]. Attempts to include correlations due to symmetry breaking [40] and to mix configuration beyond the rotating mean field [41] are still in their infancy.

In the present paper, we present the new approach CI-PDFT for nuclear spectroscopic properties, and it will be discussed in general based on the example of covariant density functional theory with angular momentum projection and configuration interaction. The validity of this new approach will be illustrated in an example via calculations of the yrast band of the 54 Cr nucleus.

CDFT starts from a Lagrangian, and the corresponding Kohn-Sham equations derived from this Lagrangian have the form of a Dirac equation with effective fields $S(\mathbf{r})$ and $V^{\mu}(\mathbf{r})$ [42]. They are driven in a self-consistent way by the densities and current distributions. For openshell nuclei, pairing correlations have to be taken into account. The nuclear ground-state wavefunction $|\Phi\rangle$ corresponds to a quasiparticle vacuum, where the quasiparticle basis can be defined by a Bogoliubov transformation of a particle basis. Self-consistent solutions for the singlequasiparticle Kohn-Sham equation yield the ground-state wavefunction $|\Phi\rangle$; for details, see Refs. [5, 14, 43, 44].

Starting from the ground state obtained in this way, one easily finds many multi-quasiparticle states, and they, together with the ground state, form the configuration space. One has to note that, here, rotational symmetry is violated for deformed nuclei; i.e., none of the states in the above configuration space is an eigenstate of the angular momentum, and there are no good quantum numbers. This forbids a satisfying description of spectroscopic properties and, thus, angular momentum projection is required for these configurations [45].

Suppose that we have chosen the set $\{|\Phi_{\kappa}\rangle\}$ of multiquasiparticle states, the wave function $|\Psi\rangle$ in the laboratory frame with good angular momentum quantum numbers I and M is obtained by projection. For simplicity, we assume here axial symmetry of the basis; i.e., each of the multi-quasiparticle components $|\Phi_{\kappa}\rangle$ is characterized by a quantum number K, the projection of the angular momentum onto the intrinsic symmetry axis. We thus find

$$|\Psi_{IM}^{\alpha}\rangle = \sum_{\kappa} F_{\kappa}^{I\alpha} \hat{P}_{MK}^{I} |\Phi_{\kappa}\rangle.$$
(1)

Here, \hat{P}_{MK}^{I} is the angular momentum projection operator [45], and the expansion coefficients $F_{\kappa}^{I\alpha}$ of the eigenstate with the label α are determined by requiring that the energy expectation value is stationary with respect to an arbitrary variation of $F_{\kappa}^{I\alpha}$. This means that the Hamiltonian is diagonalized in the shell-model sub-space spanned by the non-orthogonal basis $\{\hat{P}_{MK}^{I}|\Phi_{\kappa}\rangle\}$, and this leads to the generalized eigenvalue equations

$$\sum_{\kappa'} \{ H^I_{\kappa\kappa'} - E^I_\alpha N^I_{\kappa\kappa'} \} F^{I\alpha}_{\kappa'} = 0, \qquad (2)$$

with the Hamiltonian overlap matrix $H^{I}_{\kappa\kappa'}$ and the norm overlap matrix $N^{I}_{\kappa\kappa'}$:

$$H^{I}_{\kappa\kappa'} = \langle \Phi_{\kappa} | \hat{H} \hat{P}^{I}_{KK'} | \Phi_{\kappa'} \rangle, \quad N^{I}_{\kappa\kappa'} = \langle \Phi_{\kappa} | \hat{P}^{I}_{KK'} | \Phi_{\kappa'} \rangle.$$
(3)

The weight functions $F_{\kappa}^{I\alpha}$ are normalized by the condition

$$\sum_{\kappa\kappa'} F^{I\alpha}_{\kappa} N^{I}_{\kappa\kappa'} F^{I\alpha'}_{\kappa'} = \delta_{\alpha\alpha'}.$$
 (4)

Here, \hat{H} represents the residual interaction [45], which, in the present framework of relativistic density functional theory, is found as the second derivative of the energy density functional with respect to the density matrix [46]:

$$V_{nmn'm'} = \frac{\delta^2 E[\hat{\rho}]}{\delta \hat{\rho}_{nm} \delta \hat{\rho}_{n'm'}}.$$
 (5)

Since the exchange terms are neglected in the mean-field calculations, for self-consistency, we should also neglect exchange terms in the present beyond mean-field level. Moreover, as the first step, we also neglect the contribution from the spacelike components of the vector channel in the present work due to the limitation of numerical costs.

As usual for generalized eigenvalue problems of the form (1), the basis functions $\hat{P}^{I}_{MK} |\Phi_{\kappa}\rangle$ are not orthogonal and, therefore, the coefficients $F^{I\alpha}_{\kappa}$ cannot be interpreted as probability amplitudes for the state κ . As discussed in Ref. [45], these probability amplitudes $G^{I\alpha}_{\kappa}$ are written as

$$G_{\kappa}^{I\alpha} = \sum_{\kappa\kappa'} \left(N^{I} \right)_{\kappa\kappa'}^{1/2} F_{\kappa'}^{I\alpha}.$$
(6)

Once the weights $F_{\kappa}^{I\alpha}$ of the nuclear collective wave functions $|\Psi_{IM}^a\rangle$ in Eq. (1) are known, it is straightforward to calculate all physical observables, such as the electromagnetic transition probabilities. The reduced transition probability for a transition between an initial state I_i and a final state I_f is defined by

$$B(E2; I_i, \alpha \to I_f, \alpha') = \frac{e^2}{2I_i + 1} \left| \left\langle \Psi_{I_f}^{\alpha'} || \hat{Q}_2 || \Psi_{I_i}^{\alpha} \right\rangle \right|^2.$$
(7)

Note that here e denotes the bare value of the proton charge, and there is no need to introduce effective charges.

In this paper, the results of the newly developed CI-PDFT are illustrated by taking the nucleus ⁵⁴Cr as an example. In order to simplify the evaluation of the Hamiltonian and the norm overlap, we used the relativistic point coupling Lagrangian PC-PK1 [44]. This avoids the complicated overlap integrals for functionals with finite range. The single-nucleon wave functions are solved via an expansion in a basis of cylindrical harmonic oscillator wave functions with $N_F = 12$ major shells, and the basis parameters are $\hbar\omega_0 = 41 \cdot A^{-1/3}$ and $\beta_0 = 0$ [47, 48]. Pairing correlations are treated by the BCS method with the density-independent δ -force given in Ref. [44]. In Fig. 1, we show the total energy curve for ⁵⁴Cr obtained in a constrained calculation with the axial quadrupole deformation β_2 . It is found that the lowest energy state has a prolate deformation of around $\beta_2 = 0.24$. This is in agreement with the experimental value $\beta_2 = 0.247\pm0.067$ of Ref. [49]. Moreover, we have checked that the oscillator expansion has converged well for $N_F = 12$.

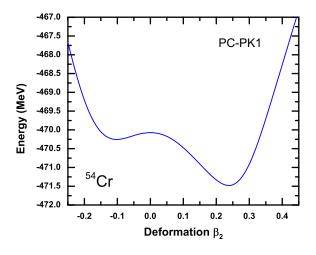


FIG. 1. (Color online) The total energy curve for 54 Cr calculated from the constrained solutions of covariant density functional theory in a cylindrical harmonic oscillator basis with $N_F = 12$ major shells.

The evaluation of the Hamiltonian and the norm overlap integrals in Eq. (3) can be carried out in particle space (see, for instance, Ref. [18]) or in quasi-particle space. In this work, we used the latter method following the expressions of Ref. [9] for separable effective interactions. For this purpose, we expressed the interaction terms in the zero-range functional PC-PK1 as a sum of separable terms in a similar way as it has been done in Refs. [46, 50] for the zero-range functionals PC-F1 [51] and DD-PC1 [52].

The neutron and proton single-particle levels are presented in Fig. 2 as functions of the quadrupole deformation β_2 . It is important to identify the single-particle states near the Fermi surfaces, which take part in the lowlying quasiparticle excitations. In the present work, the configuration space consists of the zero- and two-quasiparticle states

$$|0\rangle, \quad \alpha^{\dagger}_{\nu}\alpha^{\dagger}_{\nu'}|0\rangle, \quad \alpha^{\dagger}_{\pi}\alpha^{\dagger}_{\pi'}|0\rangle, \tag{8}$$

and the dimension of this configuration space is truncated with an cutoff in the two-quasi-particle excitation energy $E_{\rm cut} = 6.5$ MeV for both protons and neutrons. The corresponding configuration space consists of 37 states including 18 two-quasi-neutron, 18 two-quasi-proton excited states, and the quasi-particle vacuum $|0\rangle$. The convergence of the dimension of the configuration space has been tested by comparing with the results obtained with a larger energy cut-off $E_{\rm cut} = 7.0$ MeV, and it turns out that such a configuration space is sufficient to obtain convergent results for the states with I < 10 in ⁵⁴Cr.

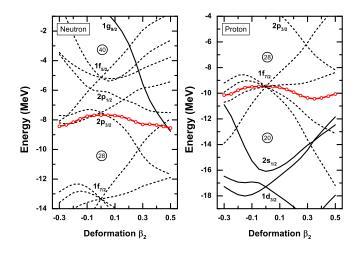


FIG. 2. (Color online) The neutron (left panel) and proton (right panel) single-particle levels for 54 Cr, as functions of the quadrupole deformation β_2 . The dashed and solid lines represent the levels with negative and positive parity, respectively. The thick lines with open circles denote the position of the Fermi energy.

In the inset of Fig. 3, the energies of angular momentum projected states for all the 37 configurations contained in the present calculation are shown as functions of the angular momentum together with the yrast band. Such a figure is also called a band diagram [9], in which the rotational behavior of each configuration, as well as its relative energy compared to other configurations is clearly visualized. Therefore, one has to trace the configuration of each band in the band diagram. Since axial symmetry is imposed in the present work, the K value (the projection of angular momentum on the symmetry axis of the deformed system) can be easily used to identify the configurations. Note that the angular momentum for each configuration does not always start from zero due to the fact that the starting angular momentum Ishould satisfy the relation $I \geq |K|$. Moreover, the starting angular momentum for each configuration is also not necessarily equal to the spin of the corresponding bandhead, since in some cases, as shown in Fig. 3, the band energies are not always increasing with the spin.

For even-even nuclei, the zero quasiparticle ground band has K = 0, whereas a two quasiparticle band has a K given by the coupling of the K values of its constituent quasiparticles. A superposition of them imposed by configuration mixing gives the final results at each spin. The ensemble of the lowest calculated states with the energy

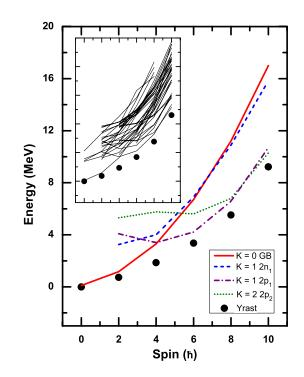


FIG. 3. (Color online) Theoretical yrast band (solid circles) and the angular momentum projected states for some important configurations which are explained in Table I in 54 Cr. Inset: Angular momentum projected states for all the configurations considered together with the yrast band (solid circles). Note that the energy of the yrast state 0^+ is renormalized to zero.

 E_0^I at each spin forms the yrast band, which is shown by solid circles in Fig. 3.

It is usually not necessary to put too many bands in a single band diagram, but to select instead some of the most important ones. In Fig. 3, the theoretical band diagram for some important configurations are given together with the yrast band; these different bands can be distinguished by different line styles. It has been found that, as the nucleus starts rotating, the energy of the ground-state band increases rapidly toward the higherenergy region. However, the two quasiparticle bands rise slowly with spin and, therefore, they can cross the ground-state band. Here, we use $2n_1$, $2p_1$, and $2p_2$ to label the relevant configurations, and the detailed information is listed in Table I.

After configuration mixing by diagonalizing the residual interaction in the projected configuration space, the yrast states are obtained (solid circles in Fig. 3), and these are the theoretical results to be compared with the data. In Fig. 4, the calculated energy levels and the $B(E2;\downarrow)$ transition probabilities are given in comparison with the available data [53] for the yrast band in ⁵⁴Cr.

In Table I, we show, for each of the yrast states with angular momentum I, the corresponding decomposition into the basis configurations. These configurations are characterized by their quasiparticle energies $E = E_1 + E_2$, their K values and their approximate quantum numbers

	E	K	Configurations	0	2	4	6	8	10
gs	0.00	0	-	0.959	0.856	0.623	0.280	0.150	0.113
2n1	2.68	1	$(2p_{3/2})_{k=1/2} \otimes (1f_{5/2})_{k=1/2}$		0.314	0.448	0.241	0.098	0.100
	3.36	1	$(2p_{3/2})_{k=1/2} \otimes (2p_{3/2})_{k=-3/2}$		0.225	0.308	0.164	0.055	0.000
	4.64	2	$(2p_{3/2})_{k=1/2} \otimes (1f_{5/2})_{k=3/2}$		-0.044	-0.146	-0.076	-0.037	-0.064
	4.64	1	$(2p_{3/2})_{k=1/2} \otimes (1f_{5/2})_{k=-3/2}$		0.068	0.126	0.085	0.037	0.028
	2.39	0	$(1f_{7/2})_{k=5/2} \otimes (1f_{7/2})_{k=-5/2}$	0.265	0.146	-0.084	-0.232	-0.228	-0.166
2p1	2.55	1	$(1f_{7/2})_{k=3/2} \otimes (1f_{7/2})_{k=-5/2}$		0.224	0.430	0.521	0.400	0.341
	2.55	4	$(1f_{7/2})_{k=3/2} \otimes (1f_{7/2})_{k=5/2}$			0.013	0.205	0.183	0.146
	2.71	0	$(1f_{7/2})_{k=3/2} \otimes (1f_{7/2})_{k=-3/2}$	-0.055	-0.028	0.020	0.283	0.297	0.280
2p2	3.56	2	$(1f_{7/2})_{k=1/2} \otimes (1f_{7/2})_{k=-5/2}$		-0.047	-0.127	-0.386	-0.416	-0.409
	3.56	3	$(1f_{7/2})_{k=1/2} \otimes (1f_{7/2})_{k=5/2}$			-0.018	-0.270	-0.320	-0.332
	3.71	1	$(1f_{7/2})_{k=1/2} \otimes (1f_{7/2})_{k=-3/2}$		0.076	0.159	-0.088	-0.277	-0.256
	3.71	2	$(1f_{7/2})_{k=1/2} \otimes (1f_{7/2})_{k=3/2}$		-0.043	-0.075	0.070	0.178	0.152
	4.42	1	$(1f_{7/2})_{k=5/2} \otimes (1f_{7/2})_{k=-7/2}$		-0.152	-0.142	-0.019	0.020	0.061
	4.42	6	$(1f_{7/2})_{k=5/2} \otimes (1f_{7/2})_{k=7/2}$				-0.130	-0.069	-0.054
	4.57	2	$(1f_{7/2})_{k=3/2} \otimes (1f_{7/2})_{k=-7/2}$		0.009	-0.073	-0.180	-0.204	-0.227
	4.57	5	$(1f_{7/2})_{k=3/2} \otimes (1f_{7/2})_{k=7/2}$				0.194	0.216	0.192
	5.58	3	$(1f_{7/2})_{k=1/2} \otimes (1f_{7/2})_{k=-7/2}$			0.032	0.148	0.286	0.367
	5.58	4	$(1f_{7/2})_{k=1/2} \otimes (1f_{7/2})_{k=7/2}$			-0.002	-0.152	-0.251	-0.355

TABLE I. Important configurations with their quasiparticle excitation energies and the amplitudes G_{κ}^{I} in the yrast state. Here, we list only the configurations whose contributions to the yrast state are larger than 1%.

in the spherical basis. The remaining columns represent the amplitudes G_{κ}^{I} of the yrast states in Eq. (6). As expected, it is found that the ground state with I = 0has only K = 0 admixtures. It corresponds essentially to the mean field ground state $|0\rangle$. With increasing angular momentum, we observe admixtures of higher-K values, in particular of the K = 1 two-neutron state $2n_1$, the K = 1 two-proton state $2p_1$ and the K = 2 two-proton state $2p_2$. This is in agreement with the band diagram in Fig. 3.

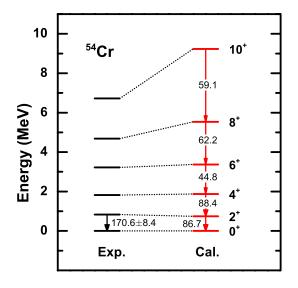


FIG. 4. (Color online) Comparison between the calculated energy levels (MeV) and $B(E2;\downarrow)$ transition probabilities $(e^2 \text{fm}^4)$ and the corresponding data available in Refs. [49, 53] for the yrast band with the angular momentum $I \leq 10$ in the nucleus ⁵⁴Cr.

It is found that the calculated energies for the lower

spin states with $I = 2, 4, 6\hbar$ are in good agreement with the data. However, the calculated $B(E2; 2^+ \rightarrow 0)$ transition probability is roughly a factor two smaller than the experimental value. This might have to do with the fact that, as seen in Table I, besides the quasi-particle vacuum $|0\rangle$, admixtures of 2-neutron configurations mostly contribute to the 2^+ state wavefunction, and these do not contribute to the $B(E2; 2^+ \rightarrow 0)$ value. For the higher spin states with $I = 8, 10\hbar$, the calculated band is too extended in comparison with the data, or in other words, the calculated moments of inertia are too small. The reason for this type of deviation could be the neglect of the time-odd components and, thus, the omission of the mixed currents in the present calculations. In fact, it has been shown that the time-odd components would influence the higher spin states in the previous investigation of rotational bands with cranking CDFT (see e.g., Refs [31, 54]). In this context, it was found that the inclusion of time-odd components can increase the moments of inertia and, thus, lead to more compressed rotational bands. On the other hand, it is possible that the influence of 4-qp configurations should be taken into account. In fact, investigations within the phenomenological projected shell model in this region of the periodic table [11], which include also 4qp-configurations, exhibit better agreement with the experimental data, however at the cost of phenomenological parameters. In order to answer such questions, more detailed investigations within CI-PDFT are definitely necessary.

We proposed a new method, called CI-PDFT, for the description of spectra of deformed nuclei all over the periodic table. Starting from a successful density functional, a minimum in the energy surface is found and a number of quasiparticle configurations is determined. Together with the deformed ground state, they are projected to restore the symmetries broken at the mean field level, and these projected states form the space for configuration mixing calculations using the effective interaction derived from the underlying energy density functional. In this way, one keeps all the advantages of the mean field theory, and goes beyond mean-field through mixing of states with good symmetries, which is a concept of the standard shell model. This method will provide a tool for a global study of many nuclear properties with no parameters beyond those of the well-established underlying density functional.

A computer code was developed for relativistic point coupling models and first calculations have been carried out for the Lagrangian PC-PK1. Pairing correlations are taken into account with a δ force. The method has been tested in the case of the yrast line of the ⁵⁴Cr nucleus. It has been found that the ground state is formed by a minimum of the potential energy curve with a quadrupole deformation $\beta_2 = 0.24$. By using this minimum as a basis for the projection and after configuration mixing by diagonalizing the residual interaction in a sufficient projected configuration space, the experimentally observed excitation energies for the yrast band in ⁵⁴Cr can be reproduced in the low spin part of the band, while in

- E. Caurier, G. Martínez-Pinedo, F. Novacki, A. Poves, and A. P. Zuker, Rev. Mod. Phys. 77, 427 (2005).
- [2] M. Bender, P.-H. Heenen, and P.-G. Reinhard, Rev. Mod. Phys. 75, 121 (2003).
- [3] in Relativistic Density Functional for Nuclear Structure, International Review of Nuclear Physics, Vol. 10, edited by J. Meng (World Scientific, Singapore, 2016).
- [4] M. Bender, G. F. Bertsch, and P. H. Heenen, Phys. Rev. C 73, 034322 (2006).
- [5] T. Niksic, D. Vretenar, and P. Ring, Prog. Part. Nucl. Phys. 66, 519 (2011).
- [6] J. Libert, M. Girod, and J.-P. Delaroche, Phys. Rev. C 60, 054301 (1999).
- [7] E. K. Yuldashbaeva, J. Libert, P. Quentin, and M. Girod, Phys. Lett. B 461, 1 (1999).
- [8] Z. P. Li, T. Nikšić, D. Vretenar, P. Ring, and J. Meng, Phys. Rev. C 81, 064321 (2010).
- [9] K. Hara and Y. Sun, Int. J. Mod. Phys. E 4, 637 (1995).
- [10] Y. Sun, Y.-C. Yang, H.-L. Liu, K. Kaneko, M. Hasegawa, and T. Mizusaki, Phys. Rev. C 80, 054306 (2009).
- [11] Y. Yang, Y. Sun, K. Kaneko, and M. Hasegawa, Phys. Rev. C 82, 031304 (2010).
- [12] in Extended Density Functionals in Nuclear Structure Physics, Lecture Notes in Physics, Vol. 641, edited by G. A. Lalazissis, P. Ring, and D. Vretenar (Springer-Verlag, Heidelberg, 2004).
- [13] T. D. Cohen, R. J. Furnstahl, and D. K. Griegel, Phys. Rev. Lett. 67, 961 (1991).
- [14] P. Ring, Prog. Part. Nucl. Phys. 37, 193 (1996).
- [15] D. Vretenar, A. V. Afanasjev, G. A. Lalazissis, and P. Ring, Phys. Rep. 409, 101 (2005).
- [16] J. Meng, H. Toki, S. G. Zhou, S. Q. Zhang, W. H. Long,

 $\mathbf{6}$

comparison with the data, the calculated band is too extended for the high-spin part. The present investigation is quite simple. It can be improved in several ways: the effects of time-odd components in the residual interaction should be considered carefully, and higher configurations with more quasiparticles could be included. The present model also cannot describe collective vibrations. In principle, this is possible by considering a larger number of two-quasiparticle states in the basis. Work in this direction is in progress.

ACKNOWLEDGMENTS

We thank R. V. F. Janssens and Robert B. Wiringa for careful reading of the manuscript. This work is supported by U.S. Department of Energy (DOE), Office of Science, Office of Nuclear Physics, under contract DE-AC02-06CH11357, by the Chinese Major State 973 Program 2013CB834400, and by the NSFC Grant No. 11335002. We also acknowledge support from the Laboratory Computing Resource Center at Argonne National Laboratory, and the DFG Cluster of Excellence "Origin and Structure of the Universe" (www.universecluster.de).

and L. S. Geng, Prog. Part. Nucl. Phys. 57, 470 (2006).

- [17] J. Meng, J. Peng, S. Q. Zhang, and P. W. Zhao, Front. Phys. 8, 55 (2013).
- [18] T. Niksic, D. Vretenar, and P. Ring, Phys. Rev. C 73, 034308 (2006).
- [19] T. Niksic, D. Vretenar, and P. Ring, Phys. Rev. C 74, 064309 (2006).
- [20] J. M. Yao, J. Meng, P. Ring, and D. P. Arteaga, Phys. Rev. C 79, 044312 (2009).
- [21] J. M. Yao, J. Meng, P. Ring, and D. Vretenar, Phys. Rev. C 81, 044311 (2010).
- [22] J. M. Yao, E. F. Zhou, and Z. P. Li, Phys. Rev. C 92, 041304 (2015).
- [23] E.-F. Zhou, J. Yao, Z. Li, J. Meng, and P. Ring, Phys. Lett. B **753**, 227231 (2016).
- [24] T. Niksic, Z. P. Li, D. Vretenar, L. Prochniak, J. Meng, and P. Ring, Phys. Rev. C 79, 034303 (2009).
- [25] Z. P. Li, T. Nikšić, D. Vretenar, J. Meng, G. A. Lalazissis, and P. Ring, Phys. Rev. C 79, 054301 (2009).
- [26] Z. P. Li, T. Nikšić, D. Vretenar, and J. Meng, Phys. Rev. C 80, 061301 (2009).
- [27] Z. P. Li, B. Y. Song, J. M. Yao, D. Vretenar, and J. Meng, Phys. Lett. B 726, 866 (2013).
- [28] D. R. Inglis, Phys. Rev. 103, 1786 (1956).
- [29] R. Beck, H. J. Mang, and P. Ring, Z. Phys. 231, 26 (1970).
- [30] W. Koepf and P. Ring, Nucl. Phys. A 493, 61 (1989).
- [31] W. Koepf and P. Ring, Nucl. Phys. A 511, 279 (1990).
 [32] A. V. Afanasjev, J. König, and P. Ring, Phys. Rev. C 60, 051303R (1999).
- [33] H. Madokoro, J. Meng, M. Matsuzaki, and S. Yamaji, Phys. Rev. C 62, 061301(R) (2000).

- [34] J. Peng, J. Meng, P. Ring, and S. Q. Zhang, Phys. Rev. C 78, 024313 (2008).
- [35] P. W. Zhao, S. Q. Zhang, J. Peng, H. Z. Liang, P. Ring, and J. Meng, Phys. Lett. B 699, 181 (2011).
- [36] P. W. Zhao, S. Q. Zhang, and J. Meng, Phys. Rev. C 92, 034319 (2015).
- [37] P. W. Zhao, J. Peng, H. Z. Liang, P. Ring, and J. Meng, Phys. Rev. Lett. **107**, 122501 (2011).
- [38] P. W. Zhao, J. Peng, H. Z. Liang, P. Ring, and J. Meng, Phys. Rev. C 85, 054310 (2012).
- [39] I. Hamamoto, Nucl. Phys. A 271, 15 (1976).
- [40] K. Hara, A. Hayashi, and P. Ring, Nucl. Phys. A 385, 14 (1982).
- [41] J. L. Egido, M. Borrajo, and T. R. Rodríguez, Phys. Rev. Lett. **116**, 052502 (2016).
- [42] P. Ring, in *Relativistic Density Functional for Nuclear Structure*, Vol. 10, edited by J. Meng (World Scientific, Singapore, 2016) Chap. 1, pp. 1–20.
- [43] H. Kucharek and P. Ring, Z. Phys. A **339**, 23 (1991).
- [44] P. W. Zhao, Z. P. Li, J. M. Yao, and J. Meng, Phys. Rev. C 82, 054319 (2010).

- [45] P. Ring and P. Schuck, *The Nuclear Many-Body Problem* (Springer-Verlag, Berlin, 1980).
- [46] J. Daoutidis and P. Ring, Phys. Rev. C 80, 024309 (2009).
- [47] Y. K. Gambhir, P. Ring, and A. Thimet, Ann. Phys. (N.Y.) 198, 132 (1990).
- [48] T. Niksic, N. Paar, D. Vretenar, and P. Ring, Comp. Phys. Comm. 185, 1808 (2014).
- [49] B. Pritychenko, M. Birch, B. Singh, and M. Horoi, At. Data Nucl. Data Tables 107, 1 (2016).
- [50] I. Daoutidis and P. Ring, Phys. Rev. C 83, 044303 (2011).
- [51] T. Bürvenich, D. G. Madland, J. A. Maruhn, and P.-G. Reinhard, Phys. Rev. C 65, 044308 (2002).
- [52] T. Niksic, D. Vretenar, and P. Ring, Phys. Rev. C 78, 034318 (2008).
- [53] M. Devlin, D. R. LaFosse, F. Lerma, D. Rudolph, D. G. Sarantites, and P. G. Thirolf, Phys. Rev. C 61, 017301 (1999).
- [54] L. Liu and P. Zhao, Sci. China Phys. Mech. Astron. 55, 2420 (2012).