On optimal joint reflective and refractive dividend strategies in spectrally positive Lévy models

Benjamin Avanzi^{a,b,*}, José-Luis Pérez^c, Bernard Wong^a, Kazutoshi Yamazaki^d

^aSchool of Risk and Actuarial Studies, UNSW Australia Business School, UNSW Sydney NSW 2052, Australia ^bDépartement de Mathématiques et de Statistique, Université de Montréal, Montréal QC H3T 1J4, Canada ^cDepartment of Probability and Statistics, Centro de Investigación en Matemáticas A.C. Calle Jalisco s/n. C.P. 36240, Guanajuato, Mexico ^dDepartment of Mathematics, Faculty of Engineering Science, Kansai University, 3-3-35 Yamate-cho, Suita-shi, Osaka 564-8680, Japan

Abstract

The expected present value of dividends is one of the classical stability criteria in actuarial risk theory. In this context, numerous papers considered threshold (refractive) and barrier (reflective) dividend strategies. These were shown to be optimal in a number of different contexts for bounded and unbounded payout rates, respectively.

In this paper, motivated by the behaviour of some dividend paying stock exchange companies, we determine the optimal dividend strategy when both continuous (refractive) and lump sum (reflective) dividends can be paid at any time, and if they are subject to different transaction rates.

We consider the general family of spectrally positive Lévy processes. Using scale functions, we obtain explicit formulas for the expected present value of dividends until ruin, with a penalty at ruin. We develop a verification lemma, and show that a two-layer (a, b) strategy is optimal. Such a strategy pays continuous dividends when the surplus exceeds level a > 0, and all of the excess over b > a as lump sum dividend payments. Results are illustrated.

Keywords: Surplus models, Optimal dividends, Threshold strategy, Barrier strategy, Transaction costs JEL code: C44, C61, G24, G32, G35

1. Introduction

Actuarial surplus models were originally developed by pioneers Lundberg (1909) and Cramér (1930, 1955). The classical surplus model is hence referred to as the 'Cramér-Lundberg' model. Its 'dual' model (see Mazza and Rullière, 2004; Avanzi, Gerber, and Shiu, 2007) has gained considerable traction in recent years. Besides its intrisic interest, useful links and synergies to the Cramér-Lundberg model can be found (see, e.g. Afonso, Cardoso, and dos Reis, 2013, and also Remark 3.1).

In this paper, we focus on the development of a new type of optimal dividend strategies in the dual model. While the probability of ruin is the traditional measure of stability (see Asmussen and Albrecher (2010) for a comprehensive reference and Bühlmann (1970) for a description of the stability problem), an alternative criterion was introduced by de Finetti (1957). Bruno de Finetti argued the surplus should not implicitly be assumed to go to infinity when studying the probability of ruin—the only way for the probability of ruin not to be certain is for the surplus to grow to infinity. Recognising that surplus leakages were bound to happen, he suggested to study their expected present value instead. This led to a very prolific literature (see Albrecher and Thonhauser, 2009; Avanzi, 2009, for comprehensive reviews).

^{*}Corresponding author.

Email addresses: b.avanzi@unsw.edu.au (Benjamin Avanzi), jluis.garmendia@cimat.mx (José-Luis Pérez),

bernard.wong@unsw.edu.au(Bernard Wong), kyamazak@kansai-u.ac.jp(Kazutoshi Yamazaki)

One has to determine when and how much dividends to pay—the answer to which is referred to as a *dividend strategy*. Traditionally, researchers focused on determining the dividend strategy that maximises the expected present value of dividends (without modifications). Main references are Gerber (1969); Loeffen (2008) for the Cramér-Lundberg model, and Bayraktar and Egami (2008); Avanzi, Shen, and Wong (2011); Bayraktar, Kyprianou, and Yamazaki (2013) for the dual model. In absence of fixed transaction costs, such optimal strategies are often of the *barrier* (more generally, band) type if dividend payouts are not constrained (see Bayraktar, Kyprianou, and Yamazaki, 2013, for the dual model), and of *threshold* type if dividend payouts are subject to a maximum payment rate (see Yin and Wen, 2013). These two main types lead to *reflection* or *refraction* strategies, respectively; see also Gerber and Shiu (2006). In presence of fixed transaction costs, impulse strategies appear (see, e.g. Bayraktar, Kyprianou, and Yamazaki, 2014).

Often, reflection and refraction strategies are studied separately. However, a combination of both can be observed sometimes in practice, and can be justified from an economic point of view; see also Gerber and Loisel (2012), who argue that companies often have distribution strategies that have barrier and threshold components. In essence, the dividend optimisation determines whether surplus dollars are best distributed now, or kept for generating dividends in the future. The existence of a surplus (a buffer) is justified by the existence of frictional costs between capital injections and dividends. In other words, the existence of transaction costs (taxes, financial intermediaries, delays) mean that one should minimise any back and forth movements between companies and their investors. Because of this, if there is not much free money available (if the surplus is low) then it makes sense to minimise distribution. If there is a healthy cushion (arguably the most frequent situation) then a regular flow of dividends can be distributed. If there is a lot of excess money available (due to a particularly profitable year of operation), diminishing marginal profit returns suggest that any excess beyond that comfortable cushion should be distributed to investors.

The situation we just described is likely to occur when gains follow a stochastic behaviour such as in the dual model. Examples include discovery, commission-based, and mining companies. For instance, in the global mining industry, both BHP Billiton and Rio Tinto (which correspond to two of the largest listed mining companies globally), have declared dividend policies that involve both refractive and reflective components (BHP Billiton, 2016; Rio Tinto, 2016). Indeed, BHP Billiton states the following in its dividend policy declaration (BHP Billiton, 2016): "The Board will assess, every reporting period, the ability to pay amounts *additional to the minimum payment*, in accordance with the capital allocation framework." This behaviour is clearly observed in practice. In the United States, 'extra dividends' are often paid on top of regular dividends. In this instance, we interpret regular dividends as continuous payments that would be paid under the refraction regime, whereas extra payments are reflective payments. Additionally, 'extra' dividends have the advantage of *not* being considered regular (by definition), which presents advantages as investors expect stable, nondecreasing dividend payments (see, e.g., Avanzi, Tu, and Wong, 2016, and the references therein). Any increase in regular dividends would likely be locked in.

The central question in this paper is how to define the three areas described above in an optimal way. The first area corresponds to no dividend payment, the second to a steady flow of payments—a refraction area, and the third area corresponds to an excess lump sum payment area—a reflection area. The boundaries between the three areas will be denoted a and b > a. The reason for the name of "two-layer (a, b) dividend strategy" is now transparent, as there are two dividend paying layers: (i) between a and b, where dividends are paid continuously and are subject to a maximum payout rate, and (ii) above b, where all excess dividends are immediately paid as lump sum dividends to bring back the surplus to level b.

As explained earlier, it is very inefficient to distribute money and then raise money again if needed. This is why a money buffer—the surplus—is required. The mathematical way of defining this inefficiency is via transaction costs. Along those lines, it can be arguable that the cost of a barrier type dividend (modelled as costs based on a singular

component of dividend payments) would be higher than the cost of a threshold type dividend (modelled as costs based on the absolutely continuous component). Furthermore, extra dividends have a signalling effect in that they may be interpreted as an indirect commitment to higher returns in future years.

The two-layer (a, b) strategy was first considered by Ng (2010), who investigated the present value of dividends under a combined threshold and barrier strategy for the compound Poisson dual model, although the issue of optimality was not considered. This is also related to the *multilayer* dividend strategy (see, e.g. Albrecher and Hartinger, 2007). We consider the much more general case of a spectrally positive Lévy process, and investigate the optimality of the two-layer strategy. We show that the global optimality of such a strategy will depend on the relative level of expenses for the different types of dividend payments. The possibility of the optimal strategy involving liquidation, or with persistent refraction but no liquidation, is also highlighted.

Numerical examples are further used to obtain additional insights. First, we consider a compound Poisson dual model with diffusion and phase-type jumps, that admits an analytical form of scale function; see also Appendix A.1. In particular, our problem is a mixture of the cases with only reflective and refractive dividend payments as in Bayraktar, Kyprianou, and Yamazaki (2014) and Yin and Wen (2013) in the dual model. We confirm through a series of numerical examples that the solutions approach to those in Bayraktar, Kyprianou, and Yamazaki (2014) and Yin and Wen (2013) as the parameters describing the problem approach to some limits. Then with exponential jumps and no diffusion (such as in Avanzi, Gerber, and Shiu, 2007, for instance), we study the impact of the volatility of stochastic gains on the optimal dividend strategy.

The paper is arranged as follows. In section 2 the surplus model is formally introduced. A useful link between our model and a version of the optimal dividend problem with additional capital injection of threshold-type (with ruin) is also made. Section 3 introduces the two-layer (a, b) strategy formally and develops explicit formulas for the expected present value of dividends until ruin and payoff at ruin with the help of scale functions. Existence and uniqueness of optimal parameters (a^*, b^*) , which satisfy certain smoothness conditions, are established in Section 4. A verification lemma is developed in Section 5, which is subsequently used to show that the two-layer (a^*, b^*) strategy is indeed optimal. Numerical illustrations are discussed in Section 6. Section 7 concludes.

2. Model

2.1. Surplus model

We consider the surplus $Y = (Y_t; t \ge 0)$ which is a Lévy process defined on a probability space $(\Omega, \mathcal{F}, \mathbb{P})$. For $x \in \mathbb{R}$, we denote by \mathbb{P}_x the law of Y when it starts at x and write for convenience \mathbb{P} in place of \mathbb{P}_0 . Accordingly, we write \mathbb{E}_x and \mathbb{E} for the associated expectation operators. We shall assume throughout that Y is spectrally positive, meaning here that it has no negative jumps and that it is not a subordinator. This allows us to define the Laplace exponent $\psi_Y(\theta) : [0, \infty) \to \mathbb{R}$, i.e.

$$\mathbb{E}\left[e^{-\theta Y_t}\right] =: e^{\psi_Y(\theta)t}, \qquad t, \theta \ge 0,$$

given by the Lévy-Khintchine formula

$$\psi_Y(\theta) := \gamma_Y \theta + \frac{\sigma^2}{2} \theta^2 + \int_{(0,\infty)} \left(e^{-\theta x} - 1 + \theta x \mathbf{1}_{\{x<1\}} \right) \Pi(\mathrm{d}x), \quad \theta \ge 0,$$
(2.1)

where $\gamma_Y \in \mathbb{R}, \sigma \ge 0$, and Π is a measure on $(0, \infty)$ called the Lévy measure of Y that satisfies

$$\int_{(0,\infty)} (1 \wedge x^2) \Pi(\mathrm{d}x) < \infty.$$

It is well-known that Y has paths of bounded variation if and only if $\sigma = 0$ and $\int_{(0,1)} x \Pi(dx) < \infty$; in this case, Y can be written as

$$Y_t = -c_Y t + S_t, \qquad t \ge 0,$$

where

$$c_Y := \gamma_Y + \int_{(0,1)} x \Pi(\mathrm{d}x) \tag{2.2}$$

and where $(S_t; t \ge 0)$ is a driftless subordinator. Note that necessarily $c_Y > 0$, since we have ruled out the case that Y has monotone paths. Its Laplace exponent is given by

$$\psi_Y(\theta) = c_Y \theta + \int_{(0,\infty)} \left(e^{-\theta x} - 1 \right) \Pi(\mathrm{d}x), \quad \theta \ge 0.$$

2.2. Introduction of dividends

A dividend strategy is a pair $\pi := (A_t^{\pi}, S_t^{\pi}; t \ge 0)$ of nondecreasing, right-continuous, and adapted processes (with respect to the filtration generated by Y) such that $A_{0-}^{\pi} = S_{0-}^{\pi} = 0$. In addition, with $\delta > 0$ fixed, we require that A^{π} is absolutely continuous with respect to the Lebesgue measure of the form $A_t^{\pi} = \int_0^t a_s^{\pi} ds$, $t \ge 0$, with a^{π} restricted to take values in $[0, \delta]$ uniformly in time. The controlled risk process becomes

$$U_t^{\pi} := Y_t - A_t^{\pi} - S_t^{\pi}, \quad t \ge 0.$$

Here and throughout the paper, let $\Delta \zeta_t = \zeta_t - \zeta_{t-}$ for any process ζ . Let \mathcal{A} be the set of all admissible strategies that satisfy the above conditions and

$$\Delta S_t^{\pi} \le U_{t-}^{\pi} + \Delta Y_t, \quad t \ge 0.$$

Proportional costs are incurred for A^{π} and S^{π} , and are denoted ε_A and ε_S , respectively. As explained in the introduction, we assume that the former is less than the latter:

$$\varepsilon_A < \varepsilon_S,$$

with net dividend rates

$$\beta_A := 1 - \varepsilon_A > 1 - \varepsilon_S =: \beta_S,$$

respectively. We additionally assume $\varepsilon_S < 1$ so that $\beta_A > \beta_S > 0$. Note that $\varepsilon_A, \varepsilon_S$ could technically be negative.

We want to maximize over all admissible strategies π the total expected dividends until ruin less transaction costs and terminal payoff $\tilde{\rho} \in \mathbb{R}$ (more precisely a penalty if negative): with q > 0,

$$V_{\pi}(x) := \mathbb{E}_x \left(\beta_A \int_0^{\sigma^{\pi}} e^{-qt} a_t^{\pi} \mathrm{d}t + \beta_S \int_{[0,\sigma^{\pi}]} e^{-qt} \mathrm{d}S_t^{\pi} + \tilde{\rho} e^{-q\sigma^{\pi}} \right), \quad x \ge 0,$$
(2.3)

where

$$\sigma^{\pi} := \inf\{t > 0 : U_t^{\pi} < 0\},\$$

is the time to ruin. Here and throughout the paper, let $\inf \emptyset = \infty$.

For the rest of the paper, for notational convenience we will consider the equivalent problem of maximizing

$$v_{\pi}(x) := \frac{V_{\pi}(x)}{\beta_A} = \mathbb{E}_x \left(\int_0^{\sigma^{\pi}} e^{-qt} a_t^{\pi} dt + \beta \int_{[0,\sigma^{\pi}]} e^{-qt} dS_t^{\pi} + \rho e^{-q\sigma^{\pi}} \right), \quad x \ge 0,$$
(2.4)

where $\beta := \beta_S / \beta_A \in (0, 1)$ and $\rho := \tilde{\rho} / \beta_A \in \mathbb{R}$. Our objective is to compute the value function

$$v(x) = \sup_{\pi \in \mathcal{A}} v_{\pi}(x), \quad x \ge 0,$$

and obtain the optimal strategy that attains it, if such a strategy exists. It is clear that $\beta_A v(x) = \sup_{\pi \in \mathcal{A}} V_{\pi}(x)$, which are both maximized by the same strategy.

For the rest of the paper, we assume that the expected profit per unit of time (drift of the surplus before dividends)

$$\mathbb{E}[Y_1] = -\psi'_Y(0+) < \infty, \tag{2.5}$$

so that the considered problem will have nontrivial solutions.

Remark 2.1. There are alternative ways of interpreting the two-layer (a, b) strategy. Assume that the deterministic drift in the middle layer is the actual expense rate. The top layer corresponds then to a 'traditional' barrier strategy. The main difference is in the bottom layer, where the drift is effectively pushed up by continuous capital injections. As shown below, maximisation of dividends net of capital injections in this context is a problem which is equivalent to that considered in this paper.

The underlying surplus process is again a spectrally positive Lévy process \hat{Y} . The strategy is given by a pair $\vartheta = (L^{\vartheta}, S^{\vartheta})$ where L^{ϑ} models the capital injection while S^{ϑ} models the (usual) dividend. We require that L^{ϑ} (as in A^{π} above) is absolutely continuous with respect to the Lebesgue measure of the form $L_t^{\vartheta} = \int_0^t l_s^{\vartheta} ds, t \ge 0$, with l^{ϑ} restricted to take values in $[0, \delta]$ uniformly in time. The controlled surplus process is then $U_t^{\vartheta} = \hat{Y}_t - S_t^{\vartheta} + \hat{L}_t^{\vartheta}, t \ge 0$.

The problem is to maximize, over all admissible strategies ϑ , the total dividend until ruin less capital injection with additional terminal payoff: for $\beta_A > \beta_S$ and $\hat{\rho} \in \mathbb{R}$,

$$\hat{V}_{\vartheta}(x) := \mathbb{E}_x \left(\beta_S \int_{[0,\sigma^\vartheta]} e^{-qt} \mathrm{d}S_t^\vartheta - \beta_A \int_0^{\sigma^\vartheta} e^{-qt} l_t^\vartheta \mathrm{d}t + \hat{\rho} e^{-q\sigma^\vartheta} \right), \quad x \ge 0,$$

where

$$\sigma^{\vartheta} := \inf\{t > 0 : U_t^{\vartheta} < 0\}.$$

This can be easily transformed to the problem of maximizing (2.3) above. To see this, define

$$Y_t := \hat{Y}_t + \delta t \quad and \quad A_t^{\vartheta} := \delta t - L_t^{\vartheta}, \quad t \ge 0.$$

 $\textit{Then } U_t^\vartheta = (\hat{Y}_t + \delta t) - S_t^\vartheta + (\hat{L}_t^\vartheta - \delta t) = Y_t - S_t^\vartheta - A_t^\vartheta \textit{ and for all } x \ge 0$

$$\hat{V}_{\vartheta}(x) = \mathbb{E}_{x} \left(\beta_{S} \int_{[0,\sigma^{\vartheta}]} e^{-qt} \mathrm{d}S_{t}^{\vartheta} + \beta_{A} \int_{0}^{\sigma^{\vartheta}} e^{-qt} \mathrm{d}A_{t}^{\vartheta} - \beta_{A}\delta \int_{0}^{\sigma^{\vartheta}} e^{-qt} \mathrm{d}t + \hat{\rho}e^{-q\sigma^{\vartheta}} \right) \\ = \mathbb{E}_{x} \left(\beta_{S} \int_{[0,\sigma^{\vartheta}]} e^{-qt} \mathrm{d}S_{t}^{\vartheta} + \beta_{A} \int_{0}^{\sigma^{\vartheta}} e^{-qt} \mathrm{d}A_{t}^{\vartheta} + \tilde{\rho}e^{-q\sigma^{\vartheta}} \right) - \frac{\beta_{A}\delta}{q},$$

with $\tilde{\rho} = \hat{\rho} + \beta_A \delta/q$. In other words, the problem reduces to maximizing (2.3). Here, for Y to be a spectrally positive Lévy process (so that it is not a subordinator), it is required, when $\sigma = 0$, the drift parameter \hat{c}_Y of \hat{Y} must be larger than δ .

3. The two-layer (a, b) strategy

The objective of this paper is to show the optimality of what we call the *two-layer* (a, b) *strategy* for a suitable choice of (a, b). In this section, we shall first define the strategy and compute the expected present value (2.4) under this strategy. Toward this end, we give a brief review of the *refracted-reflected Lévy process* of Pérez and Yamazaki (2015) and also the *scale function*.

3.1. Definition of the two-layer (a, b) strategy

We conjecture that the type of strategy that will maximise (2.3) is such that

- 1. (no-dividend area) dividends are not paid when the surplus is less than some level $a \ge 0$;
- 2. (refractive area) dividends are paid continuously at maximum rate δ when the surplus is more than a, but less than b > a;
- 3. (reflective area) dividends are paid as a lump sum such that the process is reflected at *b* if the process exceeds *b*; in other words, any excess is immediately paid as a lump sum.

Such a strategy will be called a two-layer (a, b) strategy and is denoted by $\pi_{a,b}$ throughout this paper. This is illustrated on the left hand side of Figure 1.

Remark 3.1. It is remarkable that maximisation of (2.3) as discussed in this paper is a problem that is intimately related to the maximisation of dividends under a threshold strategy in a spectrally negative model with (forced) capital injections. This is because one controlled sample path is a reflection of the other; see Figure 1. Thanks to this nice property, some quantities can be drawn directly from Pérez and Yamazaki (2015) after appropriate change of variables. Note that neither optimal strategy parameters nor optimality of the strategy were considered in Pérez and Yamazaki (2015). In any case, optimisation would be different, because ruin occurs in this paper's framework, whereas it never occurs in the framework of Pérez and Yamazaki (2015).

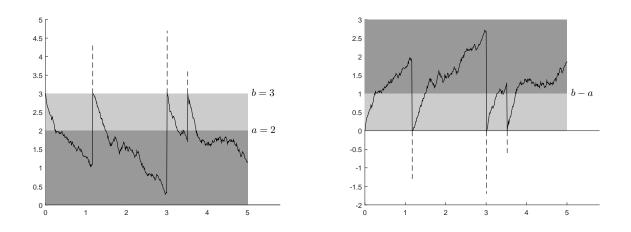


Figure 1: A sample path of $U^{a,b}$ under a two-layer (a, b) strategy (left), and its corresponding spectrally negative refracted-reflected Lévy process $\tilde{U}^{0,b-a} \equiv b - U^{a,b}$ (right) as in (3.5).

3.2. Surplus after dividends

The controlled surplus process, after the distribution of dividends according to a two-layer (a, b) strategy, is denoted by

$$U_t^{a,b} = Y_t - A_t^{a,b} - S_t^{a,b}, \quad t \ge 0,$$
(3.1)

where $A_t^{a,b}$ and $S_t^{a,b}$ are the (cumulative) amounts of dividends collected until $t \ge 0$ in the refractive and reflective areas, respectively. In particular, we can write

$$A_t^{a,b} := \delta \int_0^t 1_{\{U_s^{a,b} > a\}} \mathrm{d}s, \quad t \ge 0.$$

These processes are well-defined by the following arguments.

For fixed $\delta > 0$ and $a \ge 0$, the *refracted spectrally positive Lévy process* H is defined as the unique strong solution to the stochastic differential equation (SDE)

$$H_t = Y_t - \delta \int_0^t \mathbb{1}_{\{H_s > a\}} \mathrm{d}s, \qquad t \ge 0;$$
(3.2)

see Kyprianou and Loeffen (2010) for the spectrally negative Lévy case and Pérez and Yamazaki (2016) for the discussion on the existence/uniqueness for the spectrally positive case. Informally speaking, a linear drift at rate δ is subtracted from the increments of the underlying Lévy process Y whenever it exceeds a. As a result, the process moves like Y below a, and above a it moves like a drift-changed process

$$X_t := Y_t - \delta t, \qquad t \ge 0. \tag{3.3}$$

We also define, for the process X, the Lévy process reflected at the upper boundary b > a given by

$$V_t := X_t - \sup_{0 \le s \le t} (X_s - b) \lor 0.$$
(3.4)

The supremum term pushes the process downward whenever it attempts to up-cross the level *b*; as a result the process only takes values on $(-\infty, b]$.

The process $U^{a,b}$ in (3.1) is a concatenation of the refracted process H and the reflected process V. It is welldefined because it is exactly the dual of the process recently considered in Pérez and Yamazaki (2015); see also Remark 3.1. To be more precise, we can write

$$U_t^{a,b} = b - \tilde{U}_t^{0,b-a}, \quad t \ge 0, \tag{3.5}$$

where $\tilde{U}^{0,b-a}$ corresponds to a refracted-reflected Lévy process of Pérez and Yamazaki (2015), driven by the spectrally negative Lévy process -X that is reflected from below at 0 and refracted at the threshold b-a. It admits a decomposition

$$\tilde{U}_{t}^{0,b-a} = -X_{t} - \tilde{A}_{t}^{0,b-a} + \tilde{S}_{t}^{0,b-a}, \quad t \ge 0,$$

where we can write

$$\tilde{A}_t^{0,b-a} = \delta \int_0^t \mathbf{1}_{\{\tilde{U}_s^{0,b-a} > b-a\}} \mathrm{d}s, \quad t \ge 0,$$

and where $\tilde{S}^{0,b-a}$ pushes the process upward so that it does not go below zero. In other words, below b-a, it moves like a reflected process driven by -X while, above b-a, it moves like a spectrally negative Lévy process -Y. Figure 1 shows the pathwise relation (3.5) between $U^{a,b}$ and $\tilde{U}^{0,b-a}$.

For the rest of this paper, let, for all $0 \le a < b$ and $x \ge 0$, the expected present value of dividends and additional terminal payoff (2.4) under the two-layer (a, b) strategy be denoted

$$v_{a,b}(x) := \mathbb{E}_x \left(\int_0^{\sigma_{a,b}} e^{-qt} \mathrm{d}A_t^{a,b} + \beta \int_{[0,\sigma_{a,b}]} e^{-qt} \mathrm{d}S_t^{a,b} + \rho e^{-q\sigma_{a,b}} \right),$$
(3.6)

with its ruin time

$$\sigma_{a,b} := \sigma^{\pi_{a,b}} = \inf\{t > 0 : U_t^{a,b} < 0\}$$

By the relationship (3.5) and the results in Pérez and Yamazaki (2015), this can be computed explicitly. To this end, we first review scale functions.

3.3. Scale functions

Scale functions are the primary tool to derive (3.6). We review some of the most relevant results in this section, so that we can easily refer to them later. For a comprehensive discussion on the scale function and its applications, we refer the reader to Kyprianou (2006) and Kuznetsov, Kyprianou, and Rivero (2013).

Fix q > 0. We use $\mathbb{W}^{(q)}$ and $W^{(q)}$, respectively, for the scale functions of the spectrally negative Lévy processes -Y and -X (see (3.3) for the latter). These are the mappings from \mathbb{R} to $[0, \infty)$ that take value zero on the negative half-line, while on the positive half-line they are continuous and strictly increasing functions that are defined by their Laplace transforms:

$$\int_{0}^{\infty} e^{-\theta x} \mathbb{W}^{(q)}(x) dx = \frac{1}{\psi_{Y}(\theta) - q}, \quad \theta > \varphi(q),$$

$$\int_{0}^{\infty} e^{-\theta x} W^{(q)}(x) dx = \frac{1}{\psi_{X}(\theta) - q}, \quad \theta > \Phi(q),$$
(3.7)

where ψ_Y is defined in (2.1), $\psi_X(\theta) := \psi_Y(\theta) + \delta\theta$, $\theta \ge 0$, is the Laplace exponent for X, and

$$\varphi(q):=\sup\{\lambda\geq 0: \psi_Y(\lambda)=q\} \quad \text{and} \quad \Phi(q):=\sup\{\lambda\geq 0: \psi_X(\lambda)=q\}.$$

By the strict convexity of ψ_Y , we derive the inequality $\varphi(q) > \Phi(q) > 0$. We also define c_X and γ_X for ψ_X analogously to c_Y and γ_Y .

We also define, for $x \in \mathbb{R}$,

$$\begin{split} \overline{\mathbb{W}}^{(q)}(x) &:= \int_0^x \mathbb{W}^{(q)}(y) \mathrm{d}y, \\ \mathbb{Z}^{(q)}(x) &:= 1 + q \overline{\mathbb{W}}^{(q)}(x), \\ \overline{\mathbb{Z}}^{(q)}(x) &:= \int_0^x \mathbb{Z}^{(q)}(z) \mathrm{d}z = x + q \int_0^x \int_0^z \mathbb{W}^{(q)}(w) \mathrm{d}w \mathrm{d}z \end{split}$$

Noting that $\mathbb{W}^{(q)}(x) = 0$ for $-\infty < x < 0$, we have

$$\overline{\mathbb{W}}^{(q)}(x) = 0, \quad \mathbb{Z}^{(q)}(x) = 1, \quad \text{and} \quad \overline{\mathbb{Z}}^{(q)}(x) = x, \quad x \le 0.$$
(3.8)

In addition, we define $\overline{W}^{(q)}$, $Z^{(q)}$ and $\overline{Z}^{(q)}$ analogously for -X.

Regarding their asymptotic values as $x \downarrow 0$ we have, as in Lemmas 3.1 and 3.2 of Kuznetsov, Kyprianou, and Rivero (2013),

$$\mathbb{W}^{(q)}(0) = \begin{cases} 0 & \text{if } Y \text{ is of unbounded variation,} \\ c_Y^{-1} & \text{if } Y \text{ is of bounded variation,} \\ W^{(q)}(0) = \begin{cases} 0 & \text{if } X \text{ is of unbounded variation,} \\ c_X^{-1} & \text{if } X \text{ is of bounded variation,} \end{cases}$$
(3.9)

and

$$\begin{split} \mathbb{W}^{(q)\prime}(0+) &:= \lim_{x \downarrow 0} \mathbb{W}^{(q)\prime}(x+) = \begin{cases} \frac{2}{\sigma^2} & \text{if } \sigma > 0, \\ \infty & \text{if } \sigma = 0 \text{ and } \Pi(0,\infty) = \infty, \\ \frac{q + \Pi(0,\infty)}{c_Y^2} & \text{if } \sigma = 0 \text{ and } \Pi(0,\infty) < \infty, \end{cases} \\ W^{(q)\prime}(0+) &:= \lim_{x \downarrow 0} W^{(q)\prime}(x+) = \begin{cases} \frac{2}{\sigma^2} & \text{if } \sigma > 0, \\ \infty & \text{if } \sigma = 0 \text{ and } \Pi(0,\infty) = \infty, \\ \frac{q + \Pi(0,\infty)}{c_X^2} & \text{if } \sigma = 0 \text{ and } \Pi(0,\infty) < \infty. \end{cases} \end{split}$$

Remark 3.2. Scale functions are reasonably smooth. Indeed, if Y is of unbounded variation or the Lévy measure is atomless, it is known that $\mathbb{W}^{(q)}$ and $W^{(q)}$ are $C^1(\mathbb{R}\setminus\{0\})$. For more comprehensive results on smoothness of scale functions, see Chan, Kyprianou, and Savov (2011).

3.4. Expected present value of dividends with terminal payoff/penalty

We shall now obtain the expected present value of dividends and terminal payoff/penalty (3.6) using the scale function. Define, for all $z, c \in \mathbb{R}$,

$$\begin{split} r_c^{(q)}(z) &:= Z^{(q)}(z) + q\delta \int_c^z \mathbb{W}^{(q)}(z-y) W^{(q)}(y) \mathrm{d}y, \\ \tilde{r}_c^{(q)}(z) &:= R^{(q)}(z) + \delta \int_c^z \mathbb{W}^{(q)}(z-y) Z^{(q)}(y) \mathrm{d}y, \end{split}$$

with

$$R^{(q)}(z) := \overline{Z}^{(q)}(z) + \frac{\psi'_X(0+)}{q}, \quad z \in \mathbb{R}.$$

The following is a direct consequence of the results obtained in Pérez and Yamazaki (2015).

Lemma 3.1. For all $0 \le a < b$ and $x \ge 0$, we have

$$v_{a,b}(x) = -\frac{\Gamma(a,b)}{q} \frac{r_{b-a}^{(q)}(b-x)}{r_{b-a}^{(q)}(b)} + \frac{\delta}{q} \mathbb{Z}^{(q)}(a-x) - \beta \tilde{r}_{b-a}^{(q)}(b-x),$$
(3.10)

where we define, for $0 \le a \le b$,

$$\Gamma(a,b) := \delta \mathbb{Z}^{(q)}(a) - q\rho - q\beta \tilde{r}_{b-a}^{(q)}(b).$$
(3.11)

In particular for $x \ge b$, $v_{a,b}(x) = \beta(x-b) + v_{a,b}(b)$.

Proof. Let $\tilde{\mathbb{E}}_{b-x}$ be the expectation under which $\tilde{U}_{0-}^{0,b-a} = -X_0 = -Y_0 = b - x$ and

$$\tilde{\tau}_b^+ := \inf\{t > 0 : \tilde{U}_t^{0,b-a} > b\}$$

see also Figure 1. Using the relation (3.5) and Proposition 5.1 in Pérez and Yamazaki (2015), we obtain that

$$\mathbb{E}_{x}\left(\int_{[0,\sigma_{a,b}]} e^{-qt} \mathrm{d}S_{t}^{a,b}\right) = \tilde{\mathbb{E}}_{b-x}\left(\int_{[0,\tilde{\tau}_{b}^{+}]} e^{-qt} \mathrm{d}\tilde{S}_{t}^{0,b-a}\right) = \tilde{r}_{b-a}^{(q)}(b)\frac{r_{b-a}^{(q)}(b-x)}{r_{b-a}^{(q)}(b)} - \tilde{r}_{b-a}^{(q)}(b-x).$$
(3.12)

Also, by Corollary 4.2 of Pérez and Yamazaki (2015),

$$\mathbb{E}_x\left(e^{-q\sigma_{a,b}}\right) = \tilde{\mathbb{E}}_{b-x}\left(e^{-q\tilde{\tau}_b^+}\right) = \frac{r_{b-a}^{(q)}(b-x)}{r_{b-a}^{(q)}(b)}$$

In a similar way, by using the proof of Corollaries 4.2 and 4.3 in Pérez and Yamazaki (2015),

$$\mathbb{E}_{x}\left(\int_{[0,\sigma_{a,b}]} e^{-qt} \mathrm{d}A_{t}^{a,b}\right) = \delta \tilde{\mathbb{E}}_{b-x}\left(\int_{[0,\tilde{\tau}_{b}^{+}]} e^{-qt} \mathrm{d}t\right) - \tilde{\mathbb{E}}_{b-x}\left(\int_{[0,\tilde{\tau}_{b}^{+}]} e^{-qt} \mathrm{d}\tilde{A}_{t}^{0,b-a}\right)$$
$$= \frac{\delta}{q} - \frac{\delta}{q} \mathbb{Z}^{(q)}(a) \frac{r_{b-a}^{(q)}(b-x)}{r_{b-a}^{(q)}(b)} + \delta \overline{\mathbb{W}}^{(q)}(a-x).$$

Putting the pieces together we obtain the result.

Note that for all $0 \le a < b$ and $x \in \mathbb{R}$,

$$\begin{aligned} r_{b-a}^{(q)}(b-x) &= Z^{(q)}(b-x) + q\delta \int_0^{a-x} \mathbb{W}^{(q)}(y) W^{(q)}(b-x-y) \mathrm{d}y, \\ \tilde{r}_{b-a}^{(q)}(b-x) &= R^{(q)}(b-x) + \delta \int_0^{a-x} \mathbb{W}^{(q)}(y) Z^{(q)}(b-x-y) \mathrm{d}y, \end{aligned}$$

where in particular

$$r_{b-a}^{(q)}(b) = Z^{(q)}(b) + q\delta \int_0^a \mathbb{W}^{(q)}(y)W^{(q)}(b-y)dy,$$
$$\tilde{r}_{b-a}^{(q)}(b) = R^{(q)}(b) + \delta \int_0^a \mathbb{W}^{(q)}(y)Z^{(q)}(b-y)dy.$$

These results are useful in the later sections.

4. Optimal layer levels (a^*, b^*)

Based on our conjecture that a two-layer (a, b) strategy is optimal, the first step is to identify the candidates (a^*, b^*) so that the degree of smoothness of v_{a^*,b^*} at these points increases by one. As we will see in the verification step, this will guarantee that the slope of v_{a^*,b^*} becomes 1 at a^* and β at b^* .

4.1. Smooth fit conditions

We will find conditions on the thresholds a and b to ensure that the function $v_{a,b}$ as in (3.10) is smooth enough. This translates into the requirement that it is continuously differentiable in the bounded variation case, and that it is twice continuously differentiable in the unbounded variation case.

We begin by computing the first derivative of (3.10). By the continuity of the scale function on $(0, \infty)$, the function $v_{a,b}$ is differentiable on $(0, \infty) \setminus \{a^*, b^*\}$ with

$$v_{a,b}'(x) = \frac{\Gamma(a,b)}{q} \frac{r_{b-a}^{(q)\prime}(b-x)}{r_{b-a}^{(q)}(b)} - \delta \mathbb{W}^{(q)}(a-x) + \beta \tilde{r}_{b-a}^{(q)\prime}(b-x).$$
(4.1)

Here, for $x \in (0,\infty) \backslash \{a^*, b^*\}$,

$$\begin{aligned} r_{b-a}^{(q)\prime}(b-x) &= q \Big[W^{(q)}(b-x) + \delta \Big(\mathbb{W}^{(q)}(0) W^{(q)}(b-x) + \int_{x}^{a} \mathbb{W}^{(q)\prime}(u-x) W^{(q)}(b-u) \mathrm{d}u \Big) \mathbf{1}_{\{x < a\}} \Big], \\ \tilde{r}_{b-a}^{(q)\prime}(b-x) &= Z^{(q)}(b-x) + \delta \Big(\mathbb{W}^{(q)}(0) Z^{(q)}(b-x) + \int_{x}^{a} \mathbb{W}^{(q)\prime}(u-x) Z^{(q)}(b-u) \mathrm{d}u \Big) \mathbf{1}_{\{x < a\}}, \end{aligned}$$

and, in particular,

$$r_{b-a}^{(q)\prime}(0+) = qW^{(q)}(0), \quad \tilde{r}_{b-a}^{(q)\prime}(0+) = 1,$$
(4.2)

and, for all $b > a \ge 0$,

$$r_{b-a}^{(q)\prime}((b-a)+) - r_{b-a}^{(q)\prime}((b-a)-) = q\delta W^{(q)}(b-a)\mathbb{W}^{(q)}(0),$$

$$\tilde{r}_{b-a}^{(q)\prime}((b-a)+) - \tilde{r}_{b-a}^{(q)\prime}((b-a)-) = \delta \mathbb{W}^{(q)}(0)Z^{(q)}(b-a).$$
(4.3)

Furthermore, for the case of unbounded variation where $W^{(q)}$ and $W^{(q)}$ are both differentiable on $\mathbb{R}\setminus\{0\}$ by Remark 3.2, the function $v_{a,b}$ is twice-differentiable on $(0,\infty)\setminus\{a^*,b^*\}$ with

$$v_{a,b}''(x) = -\frac{\Gamma(a,b)}{q} \frac{r_{b-a}^{(q)\prime\prime}(b-x)}{r_{b-a}^{(q)}(b)} + \delta \mathbb{W}^{(q)\prime}(a-x) - \beta \tilde{r}_{b-a}^{(q)\prime\prime}(b-x).$$
(4.4)

Here, integration by parts gives, for $x \in (0,\infty) \setminus \{a^*, b^*\}$,

$$r_{b-a}^{(q)\prime\prime}(b-x) = q \Big[W^{(q)\prime}(b-x) + \delta \Big(\mathbb{W}^{(q)\prime}(a-x) W^{(q)}(b-a) + \int_{x}^{a} \mathbb{W}^{(q)\prime}(u-x) W^{(q)\prime}(b-u) \mathrm{d}u \Big) 1_{\{x < a\}} \Big],$$

$$\tilde{r}_{b-a}^{(q)\prime\prime}(b-x) = q W^{(q)}(b-x) + \delta \Big(\mathbb{W}^{(q)\prime}(a-x) Z^{(q)}(b-a) + \int_{x}^{a} \mathbb{W}^{(q)\prime}(u-x) Z^{(q)\prime}(b-u) \mathrm{d}u \Big) 1_{\{x < a\}},$$

(4.5)

and, in particular,

$$r_{b-a}^{(q)\prime\prime}(0+) = qW^{(q)\prime}(0+), \quad \tilde{r}_{b-a}^{(q)\prime\prime}(0+) = qW^{(q)}(0) = 0, \tag{4.6}$$

and, for all $b > a \ge 0$,

$$r_{b-a}^{(q)\prime\prime}((b-a)+) - r_{b-a}^{(q)\prime\prime}((b-a)-) = q\delta \mathbb{W}^{(q)\prime}(0+)W^{(q)}(b-a),$$

$$\tilde{r}_{b-a}^{(q)\prime\prime}((b-a)+) - \tilde{r}_{b-a}^{(q)\prime\prime}((b-a)-) = \delta \mathbb{W}^{(q)\prime}(0+)Z^{(q)}(b-a).$$
(4.7)

Using these, we pursue the pair (a, b) such that the $v_{a,b}$ becomes smoother at a and b.

Smoothness at *b***:** By (4.1) and (4.2),

$$v_{a,b}'(b-) = \frac{W^{(q)}(0)}{r_{b-a}^{(q)}(b)} \Gamma(a,b) + \beta \quad \text{and} \quad v_{a,b}'(b+) = \beta.$$

By this and (3.9), the continuous differentiability holds (i.e., $v'_{a,b}(b-) = v'_{a,b}(b+) = \beta$) for any choice of (a, b) for the unbounded variation case while, in the bounded variation case, it holds if and only if

$$\mathbf{C}_b: \Gamma(a,b) = 0 \tag{4.8}$$

holds. For the unbounded variation case we further pursue twice continuous differentiability. By (4.4) and (4.6),

$$v_{a,b}^{\prime\prime}(b-) = -\frac{\Gamma(a,b)}{r_{b-a}^{(q)}(b)} W^{(q)\prime}(0+) \quad \text{and} \quad v_{a,b}^{\prime\prime}(b+) = 0,$$

and hence the twice continuous differentiability holds (i.e., $v''_{a,b}(b-) = v''_{a,b}(b+) = 0$) if and only if (4.8) holds. **Smoothness at** *a*: Regarding the differentiability at *a*, if a > 0, by (4.1) and (4.3),

$$v_{a,b}'(a-) - v_{a,b}'(a+) = \delta \mathbb{W}^{(q)}(0) \Big[\Gamma(a,b) \frac{W^{(q)}(b-a)}{r_{b-a}^{(q)}(b)} - \beta \gamma(a,b) \Big],$$

where we define, for $0 \le a < b$,

$$\gamma(a,b) := \beta^{-1} - Z^{(q)}(b-a).$$
(4.9)

Hence the continuous differentiability at a holds automatically for the case of unbounded variation, while for the case of bounded variation (by (3.9)) it holds on condition that

$$\mathbf{C}_{a} : \frac{W^{(q)}(b-a)}{r_{b-a}^{(q)}(b)} \Gamma(a,b) - \beta \gamma(a,b) = 0.$$
(4.10)

In the unbounded variation case we further pursue twice continuous differentiability. By (4.4) and (4.7), if a > 0,

$$v_{a,b}''(a-) - v_{a,b}''(a+) = -\delta \mathbb{W}^{(q)\prime}(0+) \Big[\Gamma(a,b) \frac{W^{(q)}(b-a)}{r_{b-a}^{(q)}(b)} - \beta \gamma(a,b) \Big].$$

Hence, the twice continuous differentiability at a holds if and only if (4.10) holds.

Note that, if (4.8) holds, then condition (4.10) simplifies to

$$\mathbf{C}_a': \gamma(a, b) = 0. \tag{4.11}$$

In summary, we have the following lemma.

- **Lemma 4.1.** 1. For $0 \le a < b$, if condition C_b as in (4.8) holds, then $v_{a,b}$ is continuously differentiable (resp. twice continuously differentiable) at b when Y has paths of bounded (resp. unbounded) variation.
 - 2. For 0 < a < b, if condition C_a as in (4.10) holds, then $v_{a,b}$ is continuously differentiable (resp. twice continuously differentiable) at a when Y has paths of bounded (resp. unbounded) variation.

4.2. Existence and uniqueness of optimal layer levels (a^*, b^*)

We shall now pursue our candidate optimal two-layer (a^*, b^*) that simultaneously satisfies conditions C_a and C_b (and hence C'_a) when $a^* > 0$ and $b^* > 0$, respectively. We will see that $a^* = 0$ and/or $b^* = 0$ can happen and in this case C_a and/or C_b do not necessarily hold: these correspond to the persistent refraction and liquidation strategies, respectively. The key observation here is that the functions $\Gamma(\cdot, \cdot)$ and $\gamma(\cdot, \cdot)$ as in (3.11) and (4.9), respectively, are related by the following:

$$\frac{\partial}{\partial a}\Gamma(a,b) = \delta q \mathbb{W}^{(q)}(a) - q\beta \delta \mathbb{W}^{(q)}(a) Z^{(q)}(b-a) = \delta q\beta \mathbb{W}^{(q)}(a)\gamma(a,b).$$
(4.12)

Because $\delta q \beta W^{(q)}(a)$, for a > 0, is positive, if we can find a pair (a^*, b^*) such that the curve $a \mapsto \Gamma(a, b^*)$ gets tangent to the *x*-axis at $a^* > 0$, then necessarily $\Gamma(a^*, b^*) = \gamma(a^*, b^*) = 0$. See the plots of Figure 2 in Section 6.

Now, for each fixed $b \ge 0$, we consider the function

$$\Gamma(\cdot, b) : a \mapsto \Gamma(a, b), \quad a \in [0, b).$$

In view of (4.9), $\gamma(\cdot, b) : a \mapsto \gamma(a, b)$ is monotonically increasing on [0, b] and ends at

$$\gamma(b-,b) = \beta^{-1} - 1 > 0.$$

Hence, in view of the relation (4.12), $\Gamma(\cdot, b)$ on [0, b] is either (1) decreasing and then increasing or (2) increasing. This implies that its minimum

$$\underline{\Gamma}(b) := \min_{0 \le a \le b} \Gamma(a, b), \tag{4.13}$$

is attained at, say a(b), which is, for the case (1), the local minimizer \hat{a} such that $\gamma(\hat{a}, b) = 0$ or, for the case (2), zero. On the other hand, because

$$\frac{\partial}{\partial b}\Gamma(a,b) = -q\beta r_{b-a}^{(q)}(b) < 0, \quad 0 \le a < b, \tag{4.14}$$

we must have that $\underline{\Gamma}(b)$ is monotonically (strictly) decreasing and continuous in $b \ge 0$.

In view of these, we first start at b = 0 and increase b until we attain the desired pair (a^*, b^*) . More precisely, we first compute for the case b = 0:

$$\underline{\Gamma}(0) = \Gamma(0,0) = \delta - q\rho - \beta \psi'_X(0+).$$

(i) For the case $\underline{\Gamma}(0) \leq 0$, we set $a^* = b^* = 0$.

(ii) Otherwise we shall increase the value of b until we get b^* such that $\underline{\Gamma}(b^*) = 0$. Because (4.14) gives a bound:

$$\max_{0 \le a \le b} \frac{\partial}{\partial b} \Gamma(a, b) \le -q\beta < 0,$$

it is clear that $\underline{\Gamma}(b) \xrightarrow{b\uparrow\infty} -\infty$. Hence, there are two scenarios:

(ii-1) $\underline{\Gamma}(b^*) = \min_{0 \le a \le b^*} \Gamma(a, b^*) = 0$ is attained at zero: then we set $a^* = 0$;

(ii-2) $\underline{\Gamma}(b^*) = \min_{0 \le a \le b^*} \Gamma(a, b^*) = 0$ is attained at a local minimum, which we call a^* .

In both cases (ii-1) and (ii-2), the pair (a^*, b^*) satisfy \mathbf{C}_b . In addition, for (ii-1), we must have that $\Gamma(\cdot, b^*)$ is increasing (or $\gamma(\cdot, b^*) \ge 0$) on $[0, b^*]$ and hence

$$\gamma(a^*, b^*) = \gamma(0, b^*) = \beta^{-1} - Z^{(q)}(b^*) \ge 0.$$

For (ii-2), C_a (and hence C'_a as well) holds.

We summarize these in the following lemma.

Lemma 4.2. There exist a pair (a^*, b^*) such that one of the following holds.

(i) $a^* = b^* = 0$ and $\underline{\Gamma}(0) = \delta - q\rho - \beta \psi'_X(0+) \le 0$. (ii-1) $a^* = 0 < b^*$ such that $\Gamma(a^*, b^*) = 0$ and $\beta^{-1} - Z^{(q)}(b^*) \ge 0$, and $\underline{\Gamma}(0) > 0$. (ii-2) $0 < a^* < b^*$ such that $\Gamma(a^*, b^*) = \gamma(a^*, b^*) = 0$, and $\underline{\Gamma}(0) > 0$.

In fact, the criteria for (ii-1) and (ii-2) can be concisely given as follows. When $\underline{\Gamma}(0) > 0$, we can define the unique root of $\Gamma(0, b_0) = 0$, which is explicitly written:

$$b_0 := (\overline{Z}^{(q)})^{-1} \Big(\frac{\delta - q\rho}{q\beta} - \frac{\psi'_X(0+)}{q} \Big).$$

By construction, $a^* > 0$ if and only if $\underline{\Gamma}(b_0) < 0$. This holds if and only if $\Gamma(\cdot, b_0)$ attains a local minimum— $\gamma(\hat{a}, b_0) = \beta^{-1} - Z^{(q)}(b_0 - \hat{a}) = 0$ for some $\hat{a} \in (0, b_0)$, or equivalently $b_0 > (Z^{(q)})^{-1}(\beta^{-1})$. In sum, we have the following.

Remark 4.1. When $\underline{\Gamma}(0) > 0$, (ii-1) holds if $b_0 \leq (Z^{(q)})^{-1}(\beta^{-1})$ and (ii-2) holds otherwise. For both cases, we have $b_0 \wedge (Z^{(q)})^{-1}(\beta^{-1}) \leq b^* \leq b_0$.

Remark 4.2. Interestingly, in the formulation (2.3), the condition expressed in case (i) in Lemma 4.2 can be rewritten as

$$\beta_A \frac{\delta}{q} + \beta_S \frac{\mu_X}{q} \le \tilde{\rho},\tag{4.15}$$

where $\mu_X = -\psi'_X(0+)$ is the drift of the process X (after payment of continuous dividends). Equation (4.15) considers the expected present value of net dividends coming from refractive and reflective dividends (respectively), as opposed to the terminal payoff/penalty.

5. Optimality of the two-layer (a^*, b^*) strategy

For the selected layer levels (a^*, b^*) , the form of v_{a^*,b^*} can be written concisely. For $b^* > 0$ (i.e. the case (ii)), because \mathbf{C}_b as in (4.8) holds, (3.10) simplifies to

$$v_{a^*,b^*}(x) = \frac{\delta}{q} \mathbb{Z}^{(q)}(a^* - x) - \beta \tilde{r}_{b^* - a^*}^{(q)}(b^* - x), \quad x \ge 0,$$
(5.1)

where in particular

$$v_{a^*,b^*}(x) = \frac{\delta}{q} - \beta R^{(q)}(b^* - x), \quad a^* \le x,$$
(5.2)

$$v_{a^*,b^*}(x) = \beta \left(x - b^* - \frac{\psi_X'(0+)}{q} \right) + \frac{\delta}{q}, \quad x \ge b^*.$$
(5.3)

On the other hand, for $a^* = b^* = 0$ (i.e. the case (i)),

$$v_{0,0}(x) = \beta x + \rho, \quad x \ge 0.$$
 (5.4)

For both cases, it can be confirmed that

$$v_{a^*,b^*}(0) = \lim_{x \downarrow 0} v_{a^*,b^*}(x) = \rho.$$
(5.5)

We shall now show the optimality of the two-layer (a^*, b^*) strategy. To this end, we first obtain the verification lemma and then show that the candidate value function v_{a^*,b^*} solves the required variational inequalities.

5.1. Verification lemma

We call a measurable function g sufficiently smooth if g is $C^1(0,\infty)$ (resp. $C^2(0,\infty)$) when X has paths of bounded (resp. unbounded) variation. We let \mathcal{L}_Y be the operator for Y acting on a sufficiently smooth function g, defined by

$$\mathcal{L}_Y g(x) := -\gamma_Y g'(x) + \frac{\sigma^2}{2} g''(x) + \int_{(0,\infty)} [g(x+z) - g(x) - g'(x)z\mathbf{1}_{\{0 < z < 1\}}] \Pi(\mathrm{d}z).$$
(5.6)

Lemma 5.1 (Verification lemma). Suppose $\hat{\pi}$ is an admissible dividend strategy such that $v_{\hat{\pi}}$ is sufficiently smooth on $(0, \infty)$, and satisfies

$$\sup_{0 \le r \le \delta} \left((\mathcal{L}_Y - q) v_{\hat{\pi}}(x) - r v'_{\hat{\pi}}(x) + r \right) \le 0, \quad x > 0,$$

$$v'_{\hat{\pi}}(x) \ge \beta, \quad x > 0.$$
(5.7)

In addition suppose $\rho = v_{\hat{\pi}}(0) \leq \lim_{x \downarrow 0} v_{\hat{\pi}}(x)$. Then $v_{\hat{\pi}}(x) = v(x)$ for all $x \geq 0$ and hence $\hat{\pi}$ is an optimal strategy.

Proof. By the definition of v as a supremum, it follows that $v_{\hat{\pi}}(x) \leq v(x)$ for all $x \geq 0$. We write $w := v_{\hat{\pi}}$ and show that $w(x) \geq v_{\pi}(x)$ for all $\pi \in \mathcal{A}$ and $x \geq 0$. Fix $\pi \in \mathcal{A}$.

Let $(T_n)_{n\in\mathbb{N}}$ be the sequence of stopping times defined by $T_n := \inf \{t > 0 : U_t^{\pi} > n \text{ or } U_t^{\pi} < \frac{1}{n}\}$. Since U^{π} is a semi-martingale and w is sufficiently smooth on $(0, \infty)$ by assumption, we can use the change of variables/Itô's formula (see Theorems II.31 and II.32 of Protter, 2005) to the stopped process $(e^{-q(t \wedge T_n)}w(U_{t \wedge T_n}^{\pi}); t \ge 0)$ to deduce under \mathbb{P}_x that

$$\begin{split} \mathrm{e}^{-q(t\wedge T_{n})}w(U_{t\wedge T_{n}}^{\pi}) - w(x) &= -\int_{0}^{t\wedge T_{n}} \mathrm{e}^{-qs}qw(U_{s-}^{\pi})\mathrm{d}s + \int_{[0,t\wedge T_{n}]} \mathrm{e}^{-qs}w'(U_{s-}^{\pi})\mathrm{d}(Y_{s} - A_{s}^{\pi}) \\ &- \int_{0}^{t\wedge T_{n}} \mathrm{e}^{-qs}w'(U_{s-}^{\pi})\mathrm{d}S_{s}^{\pi,c} - \sum_{0\leq s\leq t\wedge T_{n}} \mathrm{e}^{-qs}\Delta w(U_{s-}^{\pi} + \Delta S_{s}^{\pi}) \\ &+ \frac{\sigma^{2}}{2}\int_{0}^{t\wedge T_{n}} \mathrm{e}^{-qs}w''(U_{s-}^{\pi})\mathrm{d}s + \sum_{0\leq s\leq t\wedge T_{n}} \mathrm{e}^{-qs}[\Delta w(U_{s-}^{\pi} + \Delta Y_{s}) - w'(U_{s-}^{\pi})\Delta Y_{s}], \end{split}$$

where we use the following notation: $\Delta w(\zeta_s) := w(\zeta_s) - w(\zeta_{s-})$ and ζ^c for the continuous part for any process ζ . Rewriting the above equation leads to

$$e^{-q(t\wedge T_{n})}w(U_{t\wedge T_{n}}^{\pi}) - w(x) = \int_{0}^{t\wedge T_{n}} e^{-qs}(\mathcal{L}_{Y} - q)w(U_{s-}^{\pi})ds - \int_{0}^{t\wedge T_{n}} e^{-qs}w'(U_{s-}^{\pi})dA_{s}^{\pi} - \int_{0}^{t\wedge T_{n}} e^{-qs}w'(U_{s-}^{\pi})dS_{s}^{\pi,c} - \sum_{0\leq s\leq t\wedge T_{n}} e^{-qs}\Delta w(U_{s-}^{\pi} + \Delta S_{s}^{\pi}) + M_{t\wedge T_{n}}$$

where

$$M_{t} := \int_{0}^{t} \sigma e^{-qs} w'(U_{s-}^{\pi}) dB_{s} + \lim_{\varepsilon \downarrow 0} \int_{[0,t]} \int_{(\varepsilon,1)} e^{-qs} w'(U_{s-}^{\pi}) y(N(ds \times dy) - \Pi(dy) ds) + \int_{[0,t]} \int_{(0,\infty)} e^{-qs} (w(U_{s-}^{\pi} + y) - w(U_{s-}^{\pi}) - w'(U_{s-}^{\pi}) y \mathbf{1}_{\{y \in (0,1)\}}) (N(ds \times dy) - \Pi(dy) ds), \quad t \ge 0,$$
(5.8)

where $(B_s; s \ge 0)$ is a standard Brownian motion and N is a Poisson random measure in the measure space $([0, \infty) \times (0, \infty), \mathcal{B}[0, \infty) \times \mathcal{B}(0, \infty), ds \times \Pi(dx))$.

Hence we derive that

$$w(x) = -\int_{0}^{t\wedge T_{n}} e^{-qs} \left[(\mathcal{L}_{Y} - q)w(U_{s-}^{\pi}) - a_{s}^{\pi}w'(U_{s-}^{\pi}) + a_{s}^{\pi} \right] ds$$

+
$$\int_{0}^{t\wedge T_{n}} e^{-qs}w'(U_{s-}^{\pi})dS_{s}^{\pi,c} + \sum_{0 \le s \le t\wedge T_{n}} e^{-qs}\Delta w(U_{s-}^{\pi} + \Delta S_{s}^{\pi})$$

+
$$\int_{0}^{t\wedge T_{n}} e^{-qs}a_{s}^{\pi}ds - M_{t\wedge T_{n}} + e^{-q(t\wedge T_{n})}w(U_{t\wedge T_{n}}^{\pi}).$$

Using the assumption (5.7) and $a_s^{\pi} \in [0, \delta]$ a.s. for all $s \ge 0$, we have

$$w(x) \ge \int_0^{t \wedge T_n} e^{-qs} a_s^{\pi} ds + \beta \int_{[0, t \wedge T_n]} e^{-qs} dS_s^{\pi} - M_{t \wedge T_n} + e^{-q(t \wedge T_n)} w(U_{t \wedge T_n}^{\pi}).$$
(5.9)

In addition by the compensation formula (see Corollary 4.6 of Kyprianou, 2006), $(M_{t \wedge T_n} : t \ge 0)$ is a zero-mean \mathbb{P}_x -martingale. On the other hand,

$$\mathbb{E}_x\left(\mathrm{e}^{-q(t\wedge T_n)}w(U_{t\wedge T_n}^{\pi})\right) = \mathbb{E}_x\left(\mathbf{1}_{\{t< T_n\}}\mathrm{e}^{-qt}w(U_t^{\pi})\right) + \mathbb{E}_x\left(\mathbf{1}_{\{t> T_n\}}\mathrm{e}^{-qT_n}w(U_{T_n}^{\pi})\right),$$

where the former vanishes as $t \to \infty$ because w is bounded on [0, n]. For the latter for sufficiently large n such that w(n) > 0 (note that $w(\infty) = \infty$), we have, because $\rho = w(0) \le \lim_{x \downarrow 0} w(x), x \ge 0$, by assumption,

$$\mathbb{E}_{x}\left(1_{\{t>T_{n}\}}\mathrm{e}^{-qT_{n}}w(U_{T_{n}}^{\pi})\right) = \mathbb{E}_{x}\left(1_{\{t>T_{n},U_{T_{n}}^{\pi}\leq 1/n\}}\mathrm{e}^{-qT_{n}}w(U_{T_{n}}^{\pi})\right) + \mathbb{E}_{x}\left(1_{\{t>T_{n},U_{T_{n}}^{\pi}>n\}}\mathrm{e}^{-qT_{n}}w(U_{T_{n}}^{\pi})\right)$$
$$\geq \mathbb{E}_{x}\left(1_{\{t>T_{n},U_{T_{n}}^{\pi}\leq 1/n\}}\mathrm{e}^{-qT_{n}}w(U_{T_{n}}^{\pi})\right).$$

By dominated convergence and because T_n converges to σ^{π} a.s., we have

$$\lim_{t,n\to\infty} \mathbb{E}_x \left(\mathbb{1}_{\{t>T_n, U_{T_n}^{\pi} \le 1/n\}} \mathrm{e}^{-qT_n} w(U_{T_n}^{\pi}) \right) \ge \rho \mathbb{E}(e^{-q\sigma^{\pi}}).$$

In sum,

$$\liminf_{t,n\to\infty} \mathbb{E}_x \left(e^{-q(t\wedge T_n)} w(U_{t\wedge T_n}^{\pi}) \right) \ge \rho \mathbb{E}(e^{-q\sigma^{\pi}}).$$
(5.10)

Now taking expectations in (5.9) and letting t and n go to infinity $(T_n \nearrow \infty \mathbb{P}_x$ -a.s.), the monotone convergence theorem and (5.10) give

$$w(x) \ge \mathbb{E}_x \left(\int_0^{\sigma^\pi} e^{-qs} a_s^{\pi} ds + \beta \int_{[0,\sigma^\pi]} e^{-qs} dS_s^{\pi} + \rho e^{-q\sigma^{\pi}} \right) = v_{\pi}(x).$$
oof.

This completes the proof.

5.2. Proof of optimality

We shall now show that the function v_{a^*,b^*} satisfies all the requirements given in Lemma 5.1. We shall first see that the function v_{a^*,b^*} is concave with its slope $v'_{a^*,b^*}(a^*) = 1$ and $v'_{a^*,b^*}(b^*) = \beta$, respectively, when $a^* > 0$ and $b^* > 0$.

Lemma 5.2. The function v_{a^*,b^*} is concave and the following holds:

1. For $x > a^*$, we have $\beta \le v'_{a^*,b^*}(x) \le 1$;

2. For $0 < x < a^*$, we have $v'_{a^* \ b^*}(x) \ge 1 > \beta$.

Proof. The case $b^* = 0$ holds trivially in view of (5.4). Hence, we focus on the case $b^* > 0$. By (4.1) and (4.8),

$$v_{a^*,b^*}'(x) = -\delta \mathbb{W}^{(q)}(a^* - x) + \beta \tilde{r}_{b^* - a^*}^{(q)\prime}(b^* - x), \quad x > 0,$$

and, differentiating it,

$$v_{a^*,b^*}'(x) = \delta \mathbb{W}^{(q)\prime}(a^* - x) - \beta \tilde{r}_{b^* - a^*}^{(q)\prime\prime}(b^* - x), \quad x \in (0,\infty) \setminus \{a^*, b^*\}.$$

In particular, for $x > a^*$, by (4.5),

$$v_{a^*,b^*}'(x) = -q\beta W^{(q)}(b^* - x) \le 0,$$
(5.11)

and, if $a^* > 0$ (which means C'_a is satisfied) for $x < a^*$, by (4.5) and (4.11),

$$v_{a^*,b^*}'(x) = -\beta \Big(q W^{(q)}(b^* - x) + \delta \int_x^{a^*} \mathbb{W}^{(q)\prime}(u - x) Z^{(q)\prime}(b^* - u) \mathrm{d}u \Big) \le 0.$$
(5.12)

This shows that v_{a^*,b^*} is concave on $(0,b^*)$. This can be extended to $(0,\infty)$ by the continuous differentiability at b^* as in Lemma 4.1 and $v'_{a^*,b^*}(x) = \beta$ for $x > b^*$.

To show (1) and (2), by the obtained concavity and $v_{a^*,b^*}(b^*) = \beta$, it is left to show for the case $a^* > 0$ that $v'_{a^*,b^*}(a^*) = 1$ and for the case $a^* = 0$ that $v'_{0,b^*}(0+) \le 1$. Indeed, for the former, by (4.11), $v'_{a^*,b^*}(a^*) = \beta Z^{(q)}(b^* - a^*) = 1$. For the latter, by Lemma 4.2 (ii-1), $v'_{0,b^*}(0+) = \beta Z^{(q)}(b^*) \le 1$.

We shall now compute the generator terms appearing in the variational inequalities. Toward this end, we use the following lemma, which is a direct consequence of the well-known results that can be shown by the martingale arguments. Similarly to \mathcal{L}_Y as in (5.6), let \mathcal{L}_X be the operator for X acting on sufficiently smooth function g, defined by

$$\mathcal{L}_X g(x) := \mathcal{L}_Y g(x) - \delta g'(x) = -\gamma_X g'(x) + \frac{\sigma^2}{2} g''(x) + \int_{(0,\infty)} [g(x+z) - g(x) - g'(x)z \mathbf{1}_{\{0 < z < 1\}}] \Pi(\mathrm{d}z).$$

Lemma 5.3. (i) For $x < a^*$, $(\mathcal{L}_Y - q)\mathbb{Z}^{(q)}(a^* - x) = 0$. (ii) For $x < b^*$, $(\mathcal{L}_X - q)R^{(q)}(b^* - x) = 0$. (iii) For $x < \bar{b} \le b^*$, $(\mathcal{L}_Y - q)(\int_x^{\bar{b}} \mathbb{W}^{(q)}(u - x)Z^{(q)}(b^* - u)\mathrm{d}u) = Z^{(q)}(b^* - x)$.

Proof. (i) and (ii) hold immediately by, for instance, the proof of Theorem 2.1 in Bayraktar, Kyprianou, and Yamazaki (2013). (iii) holds by applying the result in the proof of Lemma 4.5 in Egami and Yamazaki (2013). \Box

Using this, we have the following lemma.

Lemma 5.4. (i) Suppose $a^* > 0$. For $0 < x < a^*$, we have $(\mathcal{L}_Y - q)v_{a^*,b^*}(x) = 0$.

(ii) Suppose $b^* > 0$. For $a^* < x < b^*$, we have $(\mathcal{L}_X - q)v_{a^*,b^*}(x) + \delta = 0$.

(*iii*) For $x > b^*$, $(\mathcal{L}_X - q)v_{a^*, b^*}(x) + \delta \le 0$.

Proof. (i) We first rewrite (5.1) as

$$v_{a^*,b^*}(x) = \frac{\delta \mathbb{Z}^{(q)}(a^* - x)}{q} - \beta \Big(R^{(q)}(b^* - x) + \delta \int_x^{a^*} \mathbb{W}^{(q)}(u - x) Z^{(q)}(b^* - u) \mathrm{d}u \Big).$$

We notice that by Lemma 5.3 (ii)

$$(\mathcal{L}_Y - q)R^{(q)}(b^* - x) = -\delta Z^{(q)}(b^* - x).$$

Recall also Lemma 5.3 (i) and (iii). Putting the pieces together, we have the result.

(ii) In view of the form (5.2), Lemma 5.3 (ii) shows the result.

(iii) When $b^* > 0$, by (5.3), for $x > b^*$,

$$(\mathcal{L}_X - q)v_{a^*, b^*}(x) = -\beta \psi'_X(0+) - \beta q(x - b^*) - \delta + \beta \psi'_X(0+)$$

= $-\delta - \beta q(x - b^*) < -\delta.$

When $b^* = 0$, by Lemma 4.2 (i), $\delta - q\rho - \beta \psi'_X(0+) \le 0$ and hence, for x > 0,

$$(\mathcal{L}_X - q)v_{0,0}(x) = -\beta\psi'_X(0+) - (\beta qx + q\rho) \le -\delta$$

Using the above lemmas, we now confirm that v_{a^*,b^*} satisfies the variational inequalities (5.7). First, proceeding like in the proof of Lemma 6 in Kyprianou, Loeffen, and Pérez (2012) (see also the proof of Lemma 4.3 of Hernández-Hernández, Pérez, and Yamazaki, 2016), Lemmas 5.2 and 5.4 imply the first item of (5.7). The second item of (5.7) is immediate by Lemma 5.2. Finally, (5.5) guarantees the last requirement in the lemma. Therefore we have our main result as follows.

Theorem 5.1. The two-layer (a^*, b^*) strategy for (a^*, b^*) selected as in Lemma 4.2 is optimal, and the value function is given by $v(x) = v_{a^*,b^*}(x)$ for all $0 \le x < \infty$.

5.3. Convergence results

We conclude this section with some asymptotic results with respect to the parameters β and δ . Here, we show in the limit that the absolutely continuous control A^{a^*,b^*} and/or the singular control S^{a^*,b^*} will vanish or get persistent; i.e. $(b^* - a^*) \rightarrow 0$, $b^* \rightarrow \infty$ or $a^* \rightarrow 0$. Motivated by these results, we confirm numerically in the next section the convergence of the optimal solutions to those in Bayraktar, Kyprianou, and Yamazaki (2014) and Yin and Wen (2013).

Recall as in Lemma 4.2 that $b^* > 0$ if and only if $\underline{\Gamma}(0) = \delta - q\rho - \beta \psi'_X(0+) > 0$.

- (i) Limits as β ↓ 0 (i.e. β_S ↓ 0): Note that <u>Γ</u>(0) ^{β↓0}→ δ − qρ. Here, we are comparing the sizes of ρ (the liquidation value) and δ/q (the value from the refractive barrier; see also Remark 4.2). When β is approaching 0, it does not make sense to keep paying reflective dividends any more. Therefore, a decision between paying only refractive dividends (b^{*} → ∞), and liquidating (b^{*} = 0) has to be made. We have:
 - Suppose qρ/δ < 1. For sufficiently small β > 0, <u>Γ</u>(0) > 0 and hence b* > 0 by Lemma 4.2. In view of Remark 4.1, because both b₀ and (Z^(q))⁻¹(β⁻¹) go to infinity as β ↓ 0, we must have b* ^{β↓0}/_→ ∞. In words, the value of refractive dividends is greater than that of liquidating.
 - 2. Suppose $q\rho/\delta > 1$. For sufficiently small $\beta > 0$, we must have $\underline{\Gamma}(0) \leq 0$, and hence $a^* = b^* = 0$. In words, the value of liquidating is greater than that of refractive dividends.

- 3. Suppose qρ/δ = 1 and ψ'_X(0+) < 0. Then, <u>Γ</u>(0) > 0 and hence b^{*} > 0. In view of Remark 4.1, because b₀ = (Z^(q))⁻¹(−ψ'_X(0+)/q) (which does not depend on β) and (Z^(q))⁻¹(β⁻¹) → ∞, we must have that b^{*} → (Z^(q))⁻¹(−ψ'_X(0+)/q). This also shows that a^{*} → 0. In this case, both the values are equal. Furthermore, the drift in the refractive layer μ_X = −ψ'_X(0+) is greater than 0 (positive drift). Therefore, there is value in trying to harvest those positive prospects. It is then optimal to distribute refractive dividends as much as we can, until ruin, i.e. a^{*} = 0.
- 4. Suppose qρ/δ = 1 and ψ'_X(0+) ≥ 0. Then for β > 0, we must have δ − qρ − βψ'_X(0+) ≤ 0. Hence, by Lemma 4.2, a* = b* = 0 for all β > 0. This is similar to case [3.] immediately above, except that we are having a non-positive drift. Unsurprisingly, it is then optimal to liquidate the company immediately, i.e. a* = b* = 0.
- (ii) Limits as β ↑ 1: Note that we have Γ(0) ^{β↑1}/_Y -ψ'_Y(0+) qρ. Here, we are comparing the sizes of ρ (the liquidation value) and μ_Y/q := -ψ'_Y(0+)/q (the value from the reflective barrier). When β is approaching 1, the two-layer dividend strategy converges to the pure reflective (barrier) strategy when transaction costs are the same (see, e.g. Bayraktar, Kyprianou, and Yamazaki, 2014). The value of the reflective payment is μ_Y/q (since β → 1), and here the four cases boil down to two: whether one should have a positive barrier b* (case [1,] below), or liquidate immediately (cases [2.-4.] below):
 - 1. Suppose $\psi'_Y(0+) + q\rho < 0$. Then, for sufficiently large $\beta < 1$, Lemma 4.2 guarantees that $b^* > 0$. We have $(Z^{(q)})^{-1}(\beta^{-1}) \xrightarrow{\beta\uparrow 1} 0$ and $b_0 \xrightarrow{\beta\uparrow 1} (\overline{Z}^{(q)})^{-1}(-(q\rho + \psi'_Y(0+))/q) > 0$. Hence for sufficiently large $\beta < 1$ we have $(Z^{(q)})^{-1}(\beta^{-1}) < b_0$ and hence, by Remark 4.1, $0 < a^* < b^*$ and therefore $Z^{(q)}(b^* a^*) = \beta^{-1}$. This implies $b^* a^* \xrightarrow{\beta\uparrow 1} 0$.
 - 2. Suppose $\psi'_V(0+) + q\rho > 0$. Then, for sufficiently large $\beta < 1$, Lemma 4.2 guarantees that $a^* = b^* = 0$.
 - 3. Suppose $\psi'_Y(0+) + q\rho = 0$ and $\psi'_X(0+) > 0$. We have $\partial \underline{\Gamma}(0)/\partial \beta = -\psi'_X(0+) < 0$. Hence for $\beta < 1$, we must have $\delta q\rho \beta \psi'_X(0+) > 0$. This means $b^* > 0$. Because $b^* \le b_0$ and $b_0 \xrightarrow{\beta\uparrow 1} (\overline{Z}^{(q)})^{-1} \left(-\rho \frac{\psi'_Y(0+)}{q}\right) = 0$, we have $\lim_{\beta\uparrow 1} a^* = \lim_{\beta\uparrow 1} b^* = 0$.
 - 4. Suppose $\psi'_Y(0+) + q\rho = 0$ and $\psi'_X(0+) \le 0$. We have $\partial \underline{\Gamma}(0) / \partial \beta = -\psi'_X(0+) \ge 0$. Hence for $\beta < 1$, we must have $\delta q\rho \beta \psi'_X(0+) \le 0$, and by Lemma 4.2 that $a^* = b^* = 0$ for all $\beta < 1$.
- (iii) <u>Limits as $\delta \uparrow \infty$ </u>: We have $\underline{\Gamma}(0) \xrightarrow{\delta \uparrow \infty} \infty$. Hence, for sufficiently large δ , we must have $b^* > 0$. Note that $\overline{Z^{(q)}(x)} \xrightarrow{\delta \uparrow \infty} 1$ and hence $(Z^{(q)})^{-1}(\beta^{-1}) \xrightarrow{\delta \uparrow \infty} \infty$. Also,

$$b_0 := (\overline{Z}^{(q)})^{-1} \left(\frac{\delta - q\rho}{q\beta} - \frac{\psi'_X(0+)}{q} \right) \xrightarrow{\delta \uparrow \infty} \infty.$$

Now in view of Remark 4.1, $b^* \ge b_0 \land (Z^{(q)})^{-1}(\beta^{-1}) \xrightarrow{\delta \uparrow \infty} \infty$. This means that when refractive payouts can be higher (δ is higher), while still being cheaper in terms of transaction costs, then a pure threshold strategy a^* (with $b^* \to \infty$) becomes optimal.

6. Numerical Examples

In this section, we focus on the compound Poisson dual model (with diffusion), where Y and X have i.i.d. phasetype distributed jumps. In this case, their scale functions have analytical expressions, and hence the optimal strategy and the value function can be computed instantaneously. The class of processes of this type is important because it can approximate any spectrally one-sided Lévy process (see Asmussen, Avram, and Pistorius, 2004; Egami and Yamazaki, 2014). Full specifications are given in Appendix A.1. In Section 6.1, we show how the value function and optimal levels a^* and b^* interact, whereas Section 6.2 investigates sensitivity to the main model parameters. In Section 6.3 we investigate the impact of volatility of the surplus process on the optimal parameters a^* , b^* and the gap between them $b^* - a^*$. For simplicity, in that last section, we focus on a plain vanilla compound Poisson dual model with exponential jumps.

6.1. Computation of the value function

We first illustrate the computation of the pair (a^*, b^*) and the value function v_{a^*,b^*} . As in our discussion in Section 4.2, the function $a \mapsto \gamma(a, b)$ is increasing and hence the minimizer a(b) of the function $a \mapsto \Gamma(a, b)$ over [0, b] is either positive or zero; for the former case it becomes a local minimum as well. Thus, by a usual bisection method, we can obtain, for $b \ge 0$, a(b) and the infimum function $\underline{\Gamma}(b)$. When $\underline{\Gamma}(0) \le 0$ then $a^* = b^* = 0$, and otherwise b^* becomes the root of $\underline{\Gamma}(b) = 0$. The function $\underline{\Gamma}(b)$ is again monotonically decreasing in b, and hence another bisection method can be applied to obtain b^* . We then set $a^* = a(b^*)$ and compute the value function v_{a^*,b^*} by the formula (5.1) or (5.4).

In Figure 2 we plot the functions $a \mapsto \gamma(a, b)$, $a \mapsto \Gamma(a, b)$, and $x \mapsto v_{a^*, b^*}(x)$ for Case 1 ($\bar{\rho} := q\rho/\delta = 0$ with ρ the terminal payoff at ruin) where $0 < a^* < b^*$ (left column) and for Case 2 ($\bar{\rho} = 1.01$) where $0 = a^* < b^*$ (right column). In the first and second rows, we plot $\Gamma(\cdot, b)$ and $\gamma(\cdot, b)$, respectively, for $b = b^* - 2, b^* - 1, b^*, b^* + 1, b^* + 2$. The down-pointing triangles indicate the points at a(b). In Case 1, it is confirmed that $a \mapsto \gamma(a, b)$ is increasing and the value of a^* becomes the point at which the curve $a \mapsto \Gamma(a, b^*)$ gets tangent to the x-axis. In Case 2, the curve $a \mapsto \gamma(a, b^*)$ starts at a positive value and increases monotonically (hence it is uniformly positive). Because b^* is chosen so that $\Gamma(0, b^*) = 0$, the curve $a \mapsto \Gamma(a, b^*)$ is a curve that starts at zero and monotonically increasing.

In the last row, the value functions are shown by solid lines with a^* and b^* indicated by down- and up-pointing triangles, respectively. In order to confirm the optimality, we also plot $v_{a,b}$ for perturbed values of a and b. For Case 1 (left), we plot $v_{a,b}$ for $(a,b) = (a^* - 1, b^* - 1), (a^* - 1, b^* + 1), (a^* + 1, b^* - 1), (a^* + 1, b^* + 1)$. For Case 2 (right), we plot $v_{a,b}$ for $(a,b) = (a^* + 1, b^* - 1), (a^* + 1, b^* + 1)$. We see that v_{a^*,b^*} indeed dominates these uniformly in x. In addition, the smoothness of v_{a^*,b^*} as in Lemma 4.1 as well as the slope conditions as in Lemma 5.2 can also be confirmed.

6.2. Sensitivity analysis

We shall now analyze the sensitivity of (a^*, b^*) and v_{a^*,b^*} with respect to the parameters describing the problem. We first study the sensitivity with respect to $\bar{\rho} := q\rho/\delta$ with q and δ fixed.

In Figure 3, we plot the value function v_{a^*,b^*} for $\bar{\rho}$ ranging from -0.2 to 1.2. The points a^* and b^* are, respectively, indicated by down- and up-pointing triangles; for the case $a^* = b^* = 0$, these are indicated by squares. The value function is monotonically increasing in $\bar{\rho}$ uniformly in x. For sufficiently large $\bar{\rho}$ (in particular when $\bar{\rho} = 1.2$), it is optimal to liquidate ($a^* = b^* = 0$). As we decrease the value of $\bar{\rho}$ we arrive at $0 = a^* < b^*$ (when $\bar{\rho} = 1.1$) where persistent refraction is optimal. For sufficiently small $\bar{\rho}$, we have $0 < a^* < b^*$. In general, we see that both a^* and b^* increase as $\bar{\rho}$ decreases. This is consistent with our intuition: as the terminal payoff at ruin decreases, one tries to avoid ruin and hence decreases the dividend payment.

Next, as motivated by the results in Section 5.3, we shall analyze the relations between our problem and the following existing results:

1. Bayraktar, Kyprianou, and Yamazaki (2014) considered the case with only singular control that maximizes

$$v_{\pi}^{S}(x) := \mathbb{E}_{x}\left(\int_{[0,\sigma^{\pi}]} e^{-qt} \mathrm{d}S_{t}^{\pi}\right), \quad x \ge 0.$$

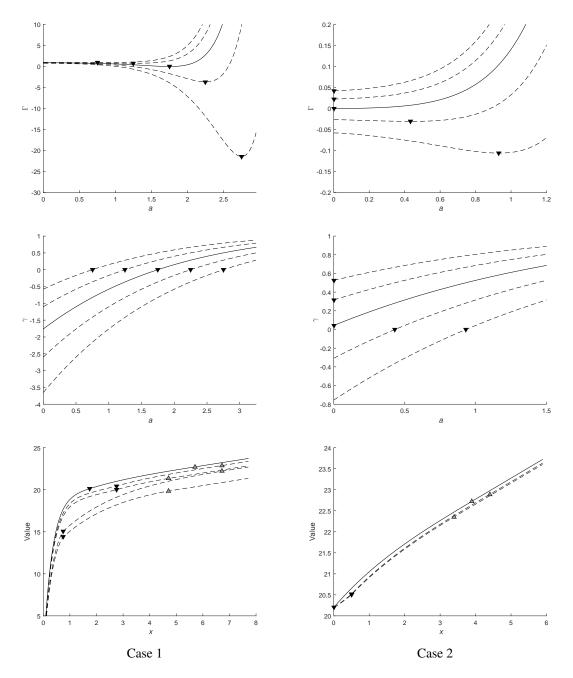


Figure 2: (Top row) Plots of $a \mapsto \Gamma(a, b)$, (middle row) $a \mapsto \gamma(a, b)$, and (last row) the value function v_{a^*, b^*} with suboptimal net present values $v_{a,b}$.

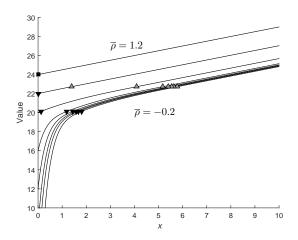


Figure 3: Sensitivity of the value function v(x) with respect to $\bar{\rho} := q\rho/\delta$.

On condition that $\psi'_Y(0) < 0$, it is optimal to reflect at b_S such that $\Gamma_S(b_S) = 0$ where

$$\Gamma_S(b) := \overline{\mathbb{Z}}^{(q)}(b) + \frac{\psi'_Y(0+)}{q},$$

and the value function is given by

$$v^{S}(x) = -\overline{\mathbb{Z}}^{(q)}(b_{S} - x) - \frac{\psi'_{Y}(0+)}{q}, \quad x \ge 0.$$
 (6.1)

2. Yin and Wen (2013) considered the case with only absolutely continuous control that maximizes

$$v_{\pi}^{A}(x) := \mathbb{E}_{x}\left(\int_{0}^{\sigma^{\pi}} e^{-qt} \mathrm{d}A_{t}^{\pi}\right), \quad x \ge 0.$$

On condition that $\psi'_Y(0) < 0$, it is optimal to refract at a_A such that $\Gamma_A(a_A) = 0$ where

$$\Gamma_A(a) := \delta \mathbb{Z}^{(q)}(a) - \frac{q}{\Phi(q)} e^{\Phi(q)a} \left(1 + \delta \Phi(q) \int_0^a \mathbb{W}^{(q)}(y) e^{-\Phi(q)y} \mathrm{d}y \right).$$

and the value function is given by

$$v^{A}(x) = -e^{\Phi(q)(a_{A}-x)}\delta \int_{0}^{a_{A}-x} \mathbb{W}^{(q)}(z)e^{-\Phi(q)z}dz + \frac{\delta}{q}\mathbb{Z}^{(q)}(a_{A}-x) - \frac{e^{\Phi(q)(a_{A}-x)}}{\Phi(q)}, \quad x \ge 0.$$
(6.2)

We now analyze the sensitivity with respect to $\beta_S = \beta$ (with $\beta_A = 1$ fixed). In Figure 4, we plot (in dashed black) v_{a^*,b^*} for various rate β ranging from 0.01 to 0.99. The value function v_{a^*,b^*} is monotonically increasing in β uniformly in x. In order to verify numerically the convergence as β goes to 1 and to 0, we also plot the value functions (in solid black) v^S as in (6.1) and v^A as in (6.2) (with their optimal barriers indicated by squares). As in Section 5.3 (ii), as β approaches 1 (as the cost of singular control relative to absolutely continuous control decreases to zero), the distance between a^* and b^* shrinks. We confirm in the plot that the optimal barriers as well as the value function converge to those under Bayraktar, Kyprianou, and Yamazaki (2014). On the other hand, as the value β decreases to zero, as in Section 5.3 (i), b^* goes to ∞ . We also confirm that a^* as well as the value function converge to those of Yin and Wen (2013).

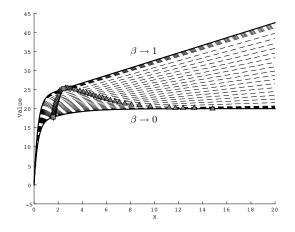


Figure 4: Sensitivity of the value function v(x) with respect to $\beta = [0.01, 0.02, 0.03, 0.04, 0.05, 0.1, ..., 0.90, 0.95, 0.96, 0.97, 0.98, 0.99].$

Finally, we study the sensitivity with respect to δ . Figure 5 plots (in dashed black) the value function for δ ranging from 0.1 to 3 along with the value functions (in solid black) (6.1) and (6.2) under Bayraktar, Kyprianou, and Yamazaki (2014) and Yin and Wen (2013) (with $\delta = 3$). As δ decreases to zero, the contribution of the absolutely continuous control decreases. Consequently, b^* and value function converge to those under Bayraktar, Kyprianou, and Yamazaki (2014). On the other hand, as we increase the value of δ , as in Section 5.3 (iii) the value of b^* increases quickly and hence even for a moderate value $\delta = 3$, the effect of singular control gets negligible, and converges quickly to the value under Yin and Wen (2013) with the same δ .

6.3. Impact of the volatility on the optimal layer levels a^* and b^*

In this section, we set $\sigma = 0$, and consider exponential jumps Z with rate ω . The variance (volatility) of the surplus process (per unit time) is $2\kappa/\omega^2$ and the mean of the surplus process is $\mu_Y = \kappa/\omega - c_Y$. We vary the parameter ω while keeping the ratio κ/ω constant as well as the parameter c_Y . A large value of ω corresponds to a small variance (volatility) of the process. We plot the barrier levels a^* , b^* and $b^* - a^*$ against the volatility of the surplus process defined in Appendix A.1.

In Figure 6, optimal levels a^* and b^* (and their difference) are displayed for varying levels of volatility, and when there is a penalty of $-\rho = 2$ at ruin (top left), a reward of $\rho = 2$ at ruin (top right), or absence of cash flow $\rho = 0$ at ruin (bottom). In all cases, both the optimal reflective barrier b^* , and the spread $b^* - a^*$ increase with volatility. The story about the optimal refractive level a^* is less clear. In presence of a penalty, it keeps increasing. When there is no penalty or reward, a^* increases initially when the volatility is increasing. However, after it reaches the peak level, it starts to decrease and shows a convergent behavior (to a non-zero value).

Interestingly, when the terminal payoff ρ is large (such as in the top right case) and when volatility increases, it is initially optimal to increase the refractive level a^* , but then it vanishes to 0, which seems counterintuitive. In fact, this is because in this case the reward associated to ruin ($\rho > 0$) becomes more interesting than future prospects when volatility is too high. However, the reflective level b^* does not vanish, probably due to higher transaction costs. To some extent, this graph provides some insights into the distinction between cases (ii-1) and (ii-2) in Lemma 4.2.

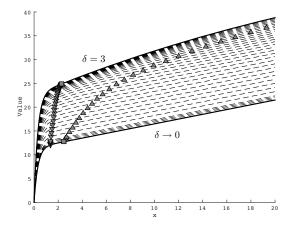


Figure 5: Sensitivity of the value function v(x) with respect to $\delta = [0.01, 0.04, 0.07, 0.1, 0.2, \dots, 2.9, 3]$.

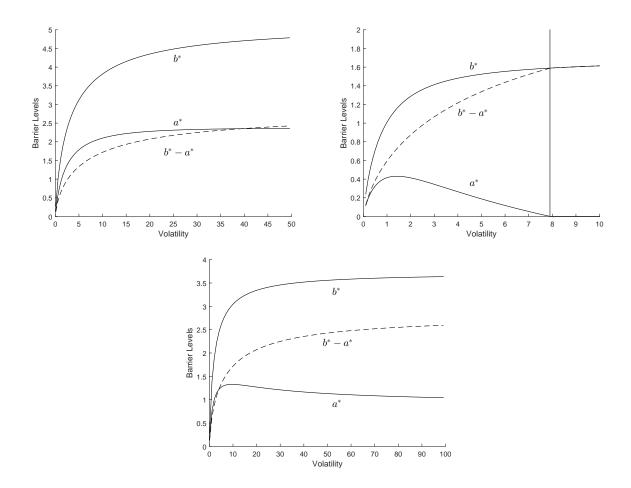


Figure 6: Optimal levels a^* and b^* (and their difference) for varying levels of volatility, and when there is a penalty of $-\rho = 2$ at ruin (top left), a reward of $\rho = 2$ at ruin (top right), or absence of cash flow $\rho = 0$ at ruin (bottom).

7. Conclusion

In this paper we considered the impact and combination of absolutely continuous (refractive) and singular (reflective) dividend payments under the assumption of a spectrally positive surplus model. By developing and proving an appropriate verification lemma, we showed that a two-layer (a, b) strategy is the one that will maximise the expected present value of dividends (with any fixed liquidation payment/penalty) in this context. In fact, such a dividend strategy is observed in practice (e.g. Gerber and Loisel, 2012; BHP Billiton, 2016; Rio Tinto, 2016). We derived the value function explicitly with the help of scale functions, and discussed the convergence of our results with the most closely related references Bayraktar, Kyprianou, and Yamazaki (2014) and Yin and Wen (2013).

The results in this paper could possibly be generalised so as to allow the top layer to be a refractive one as well (although one should ensure that payout rates are higher in that layer). In fact, the model can be seen as *multilayer* dividend strategy (see, e.g. Albrecher and Hartinger, 2007). We conjecture that there could be as many optimal layers with increasing maximum payout as desired, as long as the transaction costs are ranked in the same way. This is left to future research.

Acknowledgments

The authors are grateful to a referee for helpful comments, and to Hayden Lau for research assistance. B. Avanzi and B. Wong acknowledge support under Australian Research Council's Linkage Projects funding scheme (project number LP130100723). J. L. Pérez is supported by CONACYT, project no. 241195. K. Yamazaki is in part supported by MEXT KAKENHI Grant Number 26800092. The views expressed herein are those of the authors and are not necessarily those of the supporting organisations.

Appendix A. Specification of the numerical illustrations

Appendix A.1. Dual model with diffusion and phase-type jumps

Let Y be of the form

$$Y_t - Y_0 = -c_Y t + \sigma B_t + \sum_{n=1}^{N_t} Z_n, \quad 0 \le t < \infty,$$
(A.1)

for some $c_Y \in \mathbb{R}$ and $\sigma \ge 0$. Here $B = (B_t; t \ge 0)$ is a standard Brownian motion, $N = (N_t; t \ge 0)$ is a Poisson process with arrival rate κ , and $Z = (Z_n; n = 1, 2, ...)$ is an i.i.d. sequence of phase-type-distributed random variables with representation (m, α, T) ; see Asmussen, Avram, and Pistorius (2004). These processes are assumed mutually independent. The Laplace exponents of Y and X are then (with t = -T1 where 1 = [1, ..., 1]')

$$\psi_Y(s) = c_Y s + \frac{1}{2}\sigma^2 s^2 + \kappa \left(\boldsymbol{\alpha}(s\boldsymbol{I} - \boldsymbol{T})^{-1}\boldsymbol{t} - 1\right),$$

$$\psi_X(s) = (c_Y + \delta)s + \frac{1}{2}\sigma^2 s^2 + \kappa \left(\boldsymbol{\alpha}(s\boldsymbol{I} - \boldsymbol{T})^{-1}\boldsymbol{t} - 1\right),$$

which are analytic for every $s \in \mathbb{C}$ except at the eigenvalues of T.

Suppose $(-\zeta_{i,q}; i \in \mathcal{I}_q)$ and $(-\xi_{i,q}; i \in \mathcal{I}_q)$ are the sets of the roots with negative real parts of the equalities $\psi_Y(s) = q$ and $\psi_X(s) = q$, respectively. We assume that the phase-type distribution is minimally represented and hence $|\mathcal{I}_q| = m + 1$ (if $\sigma = 0$, $|\mathcal{I}_q| = m$); see Asmussen, Avram, and Pistorius (2004). As in Egami and Yamazaki (2014), if these values are assumed distinct, then the scale functions of -Y and -X can be written, for all $x \ge 0$,

$$\mathbb{W}^{(q)}(x) = \frac{e^{\varphi(q)x}}{\psi'_{Y}(\varphi(q))} - \sum_{i \in \mathcal{I}_{q}} B_{i,q} e^{-\zeta_{i,q}x} \quad \text{and} \quad W^{(q)}(x) = \frac{e^{\Phi(q)x}}{\psi'_{X}(\Phi(q))} - \sum_{i \in \mathcal{I}_{q}} C_{i,q} e^{-\xi_{i,q}x}, \tag{A.2}$$

respectively, where

$$B_{i,q} := \left. \frac{s + \zeta_{i,q}}{q - \psi_Y(s)} \right|_{s = -\zeta_{i,q}} = -\frac{1}{\psi'_Y(-\zeta_{i,q})} \quad \text{and} \quad C_{i,q} := \left. \frac{s + \xi_{i,q}}{q - \psi_X(s)} \right|_{s = -\xi_{i,q}} = -\frac{1}{\psi'_X(-\xi_{i,q})}.$$

In Sections 6.1 and 6.2, we set $c_Y = 0.5$, $\sigma = 0.2$, and $\kappa = 2$ and, for the jump size distribution, we use the phase-type distribution given by m = 6 and

$$\boldsymbol{T} = \begin{bmatrix} -5.6546 & 0.0000 & 0.0000 & 0.0000 & 0.0000 & 0.0000 \\ 0.6066 & -5.6847 & 0.0000 & 0.0166 & 0.0089 & 5.0526 \\ 0.2156 & 4.3616 & -5.6485 & 0.9162 & 0.1424 & 0.0126 \\ 5.6247 & 0.0000 & 0.0000 & -5.6786 & 0.0000 & 0.0000 \\ 0.0107 & 0.0000 & 0.0000 & 5.7247 & -5.7420 & 0.0000 \\ 0.0136 & 0.0000 & 0.0000 & 0.0024 & 5.7022 & -5.7183 \end{bmatrix}, \quad \boldsymbol{\alpha} = \begin{bmatrix} 0.0000 \\ 0.0007 \\ 0.9961 \\ 0.0000 \\ 0.0001 \\ 0.0031 \end{bmatrix};$$

this gives an approximation to the Weibull random variable with parameter (2, 1) (see Egami and Yamazaki, 2014, for the accuracy of the approximation). For other parameters, unless stated otherwise, we set $\beta_A = 1$, $\beta_S = 0.5$ (and hence $\beta = 0.5$), q = 0.05, $\delta = 1$ (and hence $c_X = 1.5$), and $\rho = 0$. For Section 6.3, the parameters used in the models are $\mu_Y = 1$, $\kappa/\omega = 2$, $c_Y = 1$, q = 0.2, $\delta = 0.1$, $\beta_A = 1$, $\beta_S = 0.6$ (and hence $\beta = 0.6$).

References

- Afonso, L. B., Cardoso, R. M., dos Reis, A. D. E., 2013. Dividend problems in the dual risk model. Insurance: Mathematics and Economics 53 (3), 906 918.
- Albrecher, H., Hartinger, J., 2007. A risk model with multilayer dividend strategy. North American Actuarial Journal 11 (2), 43-64.
- Albrecher, H., Thonhauser, S., 2009. Optimality results for dividend problems in insurance. RACSAM Revista de la Real Academia de Ciencias; Serie A, Mathemáticas 100 (2), 295–320.
- Asmussen, S., Albrecher, H., 2010. Ruin Probabilities, 2nd Edition. Vol. 14 of Advanced Series on Statistical Science and Applied Probability. World Scientific Singapore.
- Asmussen, S., Avram, F., Pistorius, M. R., 2004. Russian and American put options under exponential phase-type Lévy models. Stochastic Processes and their Applications 109 (1), 79–111.
- Avanzi, B., 2009. Strategies for dividend distribution: A review. North American Actuarial Journal 13 (2), 217-251.
- Avanzi, B., Gerber, H. U., Shiu, E. S. W., 2007. Optimal dividends in the dual model. Insurance: Mathematics and Economics 41 (1), 111–123.
- Avanzi, B., Shen, J., Wong, B., 2011. Optimal dividends and capital injections in the dual model with diffusion. ASTIN Bulletin 41 (2), 611–644. Avanzi, B., Tu, V. W., Wong, B., 2016. A note on realistic dividends in actuarial surplus models. Risks 4 (37).
- Bayraktar, E., Egami, M., 2008. Optimizing venture capital investments in a jump diffusion model. Mathematical Methods of Operations Research 67 (1), 21–42.
- Bayraktar, E., Kyprianou, A. E., Yamazaki, K., 2013. On optimal dividends in the dual model. ASTIN Bulletin 43 (3), 359-372.
- Bayraktar, E., Kyprianou, A. E., Yamazaki, K., 2014. Optimal dividends in the dual model under transaction costs. Insurance: Mathematics and Economics 54, 133–143.
- BHP Billiton, 2016. Investors & media, shareholder information, FAQ webpage: http://www.bhpbilliton.com/investors/ shareholderinfo/faq (last checked 16 March 2016).
- Bühlmann, H., 1970. Mathematical Methods in Risk Theory. Grundlehren der mathematischen Wissenschaften. Springer-Verlag, Berlin, Heidelberg, New York.
- Chan, T., Kyprianou, A. E., Savov, M., 2011. Smoothness of scale functions for spectrally negative Lévy processes. Probability Theory and Related Fields 150, 697–708.
- Cramér, H., 1930. On the mathematical theory of risk. Skand. Jubilee Volume. Stockholm.
- Cramér, H., 1955. Collective Risk Theory: A Survey of the Theory from the Point of View of the Theory of Stochastic Processes. Ab Nordiska Bokhandeln, Stockholm.
- de Finetti, B., 1957. Su un'impostazione alternativa della teoria collettiva del rischio. Transactions of the XVth International Congress of Actuaries 2, 433–443.
- Egami, M., Yamazaki, K., 2013. Precautionary measures for credit risk management in jump models. Stochastics 85 (1), 111-143.

- Egami, M., Yamazaki, K., 2014. Phase-type fitting of scale functions for spectrally negative Lévy processes. Computational and Applied Mathematics 264, 1–22.
- Gerber, H. U., 1969. Entscheidungskriterien für den zusammengesetzten Poisson-Prozess. Bulletin de l'Association Suisse des Actuaires 1969 (2), 185–228.
- Gerber, H. U., Loisel, S., 2012. Why risk theory should be of interest for insurance practitioners and risk managers nowadays. In: Proceedings of the AFMATH Conference. pp. 17–21.
- Gerber, H. U., Shiu, E. S. W., 2006. On optimal dividends: From reflection to refraction. Journal of Computational and Applied Mathematics 186 (1), 4–22.
- Hernández-Hernández, D., Pérez, J.-L., Yamazaki, K., 2016. Optimality of refraction strategies for spectrally negative Lévy processes. SIAM Journal on Control and Optimization 54 (3), 1126–1156.
- Kuznetsov, A., Kyprianou, A. E., Rivero, V., 2013. The theory of scale functions for spectrally negative Lévy processes. In: Lévy Matters II, Springer Lecture Notes in Mathematics. Springer.

Kyprianou, A. E., 2006. Introductory lectures on fluctuations of Lévy processes with applications. Springer, Berlin.

Kyprianou, A. E., Loeffen, R. L., 2010. Refracted Lévy processes. Annales de l'Institut Henri Poincaré 48, 26-44.

- Kyprianou, A. E., Loeffen, R. L., Pérez, J. L., 2012. Optimal control with absolutely continuous strategies for spectrally negative Lévy processes. Journal of Applied Probability 49 (1), 150–166.
- Loeffen, R. L., 2008. On optimality of the barrier strategy in de Finetti's dividend problem for spectrally negative Lévy processes. Annals of Applied Probability 18 (5), 1669–1680.

Lundberg, F., 1909. Über die Theorie der Rückversicherung. Transactions of the VIth International Congress of Actuaries 1, 877-948.

Mazza, C., Rullière, D., 2004. A link between wave governed random motions and ruin processes. Insurance: Mathematics and Economics 35 (2), 205–222.

Ng, A. C., 2010. On the upcrossing and downcrossing probabilities of a dual risk model with phase-type gains. ASTIN Bulletin 40 (1), 281–306.

Pérez, J. L., Yamazaki, K., 2015. On the refracted-reflected spectrally negative Lévy processes. Tech. Rep. 1511.06027, arXiv.

Pérez, J. L., Yamazaki, K., 2016. Refraction-reflection strategies in the dual model. ASTIN Bulletin in press.

Protter, P., 2005. Stochastic Integration and Differential Equations, 2nd Edition. Springer-Verlag, Berlin-Heidelberg.

Rio Tinto, 2016. Investors, shareholder information, dividends webpage: http://www.riotinto.com/investors/dividends-7988.aspx (last checked 1 July 2016).

Yin, C., Wen, Y., 2013. Optimal dividend problem for a spectrally positive Lévy process. Insurance: Mathematics and Economics 53 (7), 769–773.