Enhancing Transparency and Control when Drawing Data-Driven Inferences about Individuals

Daizhuo Chen Columbia Business School, 2960 Broadway, New York, NY 10029 USA

Samuel P. Fraiberger

Robert Moakler

Network Science Institute at Northeastern University, 177 Huntington Avenue, Boston, MA 02114 USA

Foster Provost NYU Stern School of Business, 44 West 4th Street, New York, NY 10012 USA

Abstract

Recent studies have shown that information disclosed on social network sites (such as Facebook) can be used to predict personal characteristics with surprisingly high accuracy. In this paper we examine a method to give online users transparency into why certain inferences are made about them by statistical models, and control to inhibit those inferences by hiding ("cloaking") certain personal information from inference. We use this method to examine whether such transparency and control would be a reasonable goal by assessing how difficult it would be for users to actually inhibit inferences. Applying the method to data from a large collection of real users on Facebook, we show that a user must cloak only a small portion of her Facebook Likes in order to inhibit inferences about their personal characteristics. However, we also show that in response a firm could change its modeling of users to make cloaking more difficult.

1. Introduction

Successful pricing strategies as well as marketing and political campaigns depend on the ability to target consumers or voters accurately. This generates incentives to acquire and exploit information about personal characteristics such as gender, marital status, religion, and sexual or political orientation. Personal characteristics are often hard to observe because of lack of data or privacy restrictions. As a result, firms and governments increasingly depend on statistical inferences drawn from available information.

Online user targeting systems increasingly are trained using information on users' fine-grained behaviors (Perlich et al., 2013). A growing trend is to base targeting on information disclosed by users on social networks. For instance, Facebook has recently deployed a system that allows third party applications to display ads on their platform using their user's profile information, such as the things they indicate that they "Like."¹²

While some individuals may benefit from being targeted based on inferences of their personal characteristics, others may find such inferences unsettling. These inferences may be incorrect due to a lack of data, inadequate models, or simply the probabilistic nature of the inference. Moreover, some users may not wish to have certain personal characteristics inferred at all. To many, privacy invasions via statistical inferences are at least as troublesome as privacy invasions based on revealing personal data (Barocas, 2014). However, social networks such as Facebook lack features that allow for transparency and fine-grained control over how users' profiles and behavioral information are used to determine targeted content and advertisements.

Transparency is based on understanding the reasons for data-driven inferences. We ask: what is the minimal set of evidence such that, if it had not been present, an inference about a user would not have been drawn? We introduce the idea of a "cloaking device" as a vehicle to offer users control over inferences, and we show that a user needs to only cloak a small portion of her Likes in

DCHEN16@GSB.COLUMBIA.EDU

S.FRAIBERGER@NEU.EDU

RMOAKLER@STERN.NYU.EDU

FPROVOST@STERN.NYU.EDU

²⁰¹⁶ ICML Workshop on Human Interpretability in Machine Learning (WHI 2016), New York, NY, USA. Copyright by the author(s).

 $^{^{1}} https://developers.facebook.com/blog/post/2014/10/07/audience-network$

²We will capitalize "Like" when referring to the action or its result on Facebook.

order to inhibit inference, based on the modeling presented by (Kosinski et al., 2013).

2. Privacy, Cloakability, and the Evidence Counterfactual

Online privacy is becoming an increasing concern for consumers, regulators and policy makers (White House, 2012). The analytics literature has traditionally focused on the issue of privacy of personal information (see (Smith et al., 2011; Pavlou, 2011) for an overview). However, with the rapid increase in the amount of social media data available, statistical inference about personal characteristics is a growing concern (Barocas, 2014; Gayo-Avello et al., 2013). A series of papers have shown the predictive power of information disclosed on Facebook to infer users' personal characteristics (Kosinski et al., 2013; Bachrach et al., 2012; Schwartz et al., 2013). A recent study based on a survey of Facebook users found that users do not feel that they have the appropriate tools to mitigate their privacy concerns when it comes to social network data (Johnson et al., 2012).

The method we propose to provide transparency over inferences is based on the idea of explaining individual model predictions by examining the "evidence" in the input feature vectors that, if removed, would lead the model not to make the prediction (introduced in the context of data-driven document classifications (Martens & Provost, 2014)). As a shorthand, we refer to this counterfactual notion of "what would the model have done if this evidence hadn't been present" as an "evidence counterfactual." The prior work can be generalized directly to any domain where the features taken as input can be seen as interpretable pieces of evidence for or against a particular non-default inference.³ Figure 1 illustrates the case of two users, their probabilities of being gay as predicted by the inference procedure of (Kosinski et al., 2013), and the effect of removing evidence from their data. As evidence is removed by cloaking Likes, we see that removing fewer than ten Likes for one user results in a dramatic drop in the predicted probability of being gay, whereas for the other user, removing the same number of Likes reduces the probability hardly at all. This motivating example leads us to propose a general method of cloaking.

2.1. A Model for Cloaking

We will now formally describe cloaking in the context of a linear model (for extension to non-linear models, follow (Martens & Provost, 2014)). Consider predictions

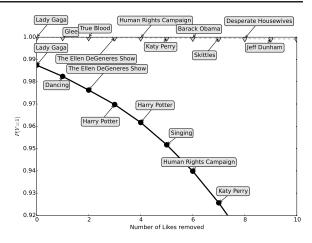


Figure 1. The predicted probability of being gay as a function of Like cloaking for two users. For each line, the leftmost point is the estimated probability of being gay for the user before cloaking. Moving left to right, for each user, Likes are removed one-byone from consideration by the inference procedure in order of greatest effect on the estimated score. One user's probability drops dramatically after cloaking fewer than ten Likes; the other's is hardly affected at all.

of personal traits based on binary Likes as features. Let β_j be the coefficient associated with Like $j \in \{1; ...; J\}$. Without loss of generality, assume that these are ranked by decreasing value of β . Each such coefficient corresponds to the marginal increase in a user's score if he chooses to Like j. For a target trait s, let s_i be the model output score for user *i*, calculated as $\sum_{j=1}^{J} \beta_j x_{ij}$ where x_{ij} is set to 1 if user i has Liked j and zero otherwise. We consider "targeted" users to be those in the top δ -quantile of the score distribution. Define the cutoff score s_{δ} to be the score of the highest-ranked user in the quantile directly below the targeted users. Thus the set of targeted users T_s for classification task s is $T_s = \{i \mid s_i > s_\delta\}.$

To analyze the difficulty or ease of cloaking for each user in the targeted group, we iteratively remove Likes from his profile in order of the largest effect on the output score. A user is considered to be successfully cloaked when his score falls below s_{δ} (and thus he no longer would be targeted). Given a linear model, the Like with the largest effect on the output score is the Like present in the user's data instance that has the largest coefficient in the model. For each user and trait the model is static; models are not retrained after each Like is removed. Figure 1 shows two examples. The absolute effort to cloak a particular classification target s for user i, $\eta_{i,\delta}^s$, is given by counting the number of Likes that must be removed for that user to drop below the threshold score. The (average) absolute effort to cloak characteristic s is given by averaging across users in T_s , 22

³The explanation for a default prediction—namely, that there is no evidence for any alternative-often will be viewed as either trivial or unsatisfying. See (Martens & Provost, 2014) for further discussion and other nuances of explaining model-based inferences.

$$\eta^s_{\delta} = \frac{\sum_{i \in T_s} \eta^s_{i,\delta}}{|T_s|}.$$
(1)

For the rest of this paper we use $\delta = 0.90$ to indicate that the top 10% of users are being targeted. For other values of δ the results hold qualitatively.

3. Results

Let us now examine the effort required to cloak the inferences of a variety of personal characteristics based on data on Facebook users. We first describe the data, and then assess the effort required to cloak user characteristics.

3.1. Data

Our data were collected through a Facebook application called myPersonality.⁴ Users of the application have opted in and given their consent to have their data recorded for analysis. The data comprise 164,883 individuals from the United States, including their responses to survey questions and a subset of their Facebook profiles, including Likes. Subsets of users are characterized by their sexual orientation, gender, political affiliation, religious views, IQ, alcohol and drug use, personality dimensions, and lifestyle choices. The personal characteristics are the target variables for the various modeling and inference problems and the Likes are the features. The feature data are very sparse: a user displays less than 0.5% of the set of Likes on average. Table 1 presents summary statistics.

We replicated the predictive modeling and inference procedure reported by (Kosinski et al., 2013). Specifically, we build the predictive models on the top 100 SVD components using logistic regression as implemented in the scikitlearn package in Python (LRSVD). For each model, we choose the regularization parameter by 5-fold nested crossvalidation (Provost & Fawcett, 2013).

3.2. Cloaking Difficulty

Table 2 reports the effort necessary to cloak users in the top 10% of users as ranked by model score. Column 1 shows that although users display hundreds of Likes, on average they need to cloak less than 10 of them to successfully inhibit inference. This corresponds to cloaking only about 2 - 3% of a user's Likes, on average. The averages give a fair picture: with only a couple exceptions the proportion of information needed to inhibit inference is around 2-4%.

To put these results in context it would be useful to know how strongly the cloakability of a trait is related to

Task	# Users		Avg. Likes
age ≥ 37	145,400	0.127	216
agreeableness ≥ 5	136,974	0.014	218
conscientiousness ≥ 5	136,974	0.018	218
extraversion ≥ 5	136,974	0.033	218
$iq \ge 130$	4,540	0.130	186
iq < 90	4,540	0.073	186
is democrat	7,301	0.596	262
is drinking	3,351	0.485	262
is female	164,285	0.616	209
is gay	22,383	0.046	192
is homosexual	51,703	0.035	257
is lesbian	29,320	0.027	307
is muslim	11,600	0.050	238
is single	124,863	0.535	226
is smoking	3,376	0.237	261
life satisfaction ≥ 6	5,958	0.125	252
network density ≥ 65	32,704	0.012	214
neuroticism ≥ 5	136,974	0.004	218
num friends ≥ 585	32,704	0.140	214
openness ≥ 5	136,974	0.043	218
s belief $= 1$	13,900	0.178	229
ss belief $= 5$	13,900	0.079	229
uses drugs	2,490	0.172	264

Table 1. Summary statistics of the dataset. Number of Users indicates how many unique users are associated with the given task. Percent positive shows the percentage of users with true labels for each task. Average Likes indicates the average number of Likes a user associated with the given task has.

the statistical dependency structure of the data-generating process. One might think that people who indeed hold a particular trait would exhibit it throughout their behavior, and in particular throughout the things that they Like. How do these cloakability results compare to what one would expect if Likes and the trait were not actually interrelated? Figure 3 shows the difference between $\eta_{0.9}$ in the no-dependency population and the true $\eta_{0.9}$. Additional details on this test can be found in the extended working paper (Chen et al., 2015).

Although it is indeed relatively easy to inhibit inference by cloaking Likes, the statistical dependencies among the

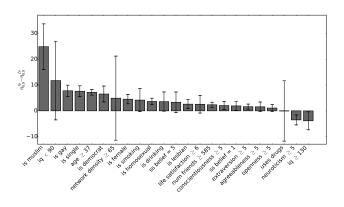


Figure 2. Difference in cloaking, $\eta_{0.9}$, for true positive and false positive users using the LRSVD model. Error bars depict the 95% confidence interval.

⁴Thanks to the authors of (Kosinski et al., 2013) for sharing the data.

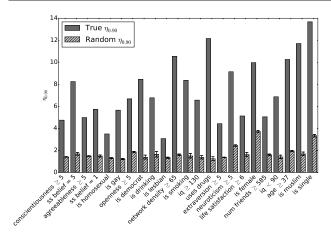


Figure 3. Comparison between absolute effort $(\eta_{0.9})$ to cloak in the LRSVD model. Results from the normal cloaking procedure are compared to those of a randomization test for each task. Error bars depict the 95% confidence interval.

Likes and the predicted trait makes it more difficult than it would be without such dependencies.

3.3. Cloaking True Positives vs. False Positives

There are multiple settings where one might want to inhibit inference. Possibly the most important distinction is between inhibiting an inference that is in fact true (a true positive inference) and inhibiting an inference that is false (a false positive inference). Based on the prior results, one might expect that a false positive inference would be easier to cloak because the statistical dependency to the (positive) trait is by definition missing. The false positive user was "accidentally" classified as positive, similarly to how the top-decile randomized users "accidentally" were classified. In neither case was the presence of the trait reflected in the behavior of the user. For a more detailed discussion see the working paper (Chen et al., 2015).

In table 2, we show that cloaking is indeed generally more difficult for true-positive users than for false-positive (p < 0.05, sign test). The differences in cloakability between true-positive and false-positive users are shown in figure 2.

3.4. Modeling Behavior

Table 3 presents the values for our cloaking measure across different models.⁵ As expected, the cloaking effort required for the LR and LRSVD models are similar. In contrast, cloaking is indeed substantially more difficult for NB. Rather than needing to cloak only a half-dozen or so Likes in the LR and LRSVD models, the NB model's users on average have to cloak 50 Likes.

Mechanically, we can explain this difference through the

		$\eta_{0.9}$	
Task	All	TP	FP
is lesbian	3.075	5.437	2.829
is homosexual	3.493	6.572	2.888
extraversion ≥ 5	4.428	5.944	4.300
conscientiousness ≥ 5	4.746	6.746	4.670
agreeableness ≥ 5	4.985	6.508	4.957
num friends ≥ 585	5.043	6.556	4.197
life satisfaction ≥ 6	5.128	7.214	4.642
is gay	5.653	10.944	3.161
ss belief $= 1$	5.738	6.880	4.946
$iq \ge 130$	6.566	3.429	7.283
openness ≥ 5	6.674	7.677	6.571
is drinking	6.771	7.463	3.875
iq < 90	6.867	16.318	4.582
ss belief = 5	8.251	11.098	7.760
is smoking	8.357	9.800	5.621
is democrat	8.462	8.533	2.000
neuroticism ≥ 5	9.140	5.667	9.173
is female	9.971	10.015	5.475
age ≥ 37	10.259	13.011	5.847
network density ≥ 65	10.545	15.308	10.388
is muslim	11.706	27.804	2.930
uses drugs	12.161	12.143	12.176
is single	13.665	15.514	7.888
Mean	7.465	9.851	5.572

assumptions made by each of the predictive models. The main different between the LR/LRSVD models and the NB model is that the NB algorithm treats Likes as if they are conditionally independent of each other given the target (the trait). When the Likes in fact are highly correlated, this creates a pathology in predictive behavior: the resulting inference model will tend to "double count" when users present correlated Likes. This result indicates that a targeter could choose to make cloaking more difficult without imposing any restrictions on their users simply by changing its predictive model choice (possibly incurring a small loss in predictive performance.)

4. Conclusion

The results show that the amount of effort users must exert in order to successfully hide themselves is quite small. Although it is higher than if there were no statistical dependency among the Likes and the personal traits, the users still need only to cloak about a half-dozen of their hundreds of Likes on average to inhibit inference of a personal trait. Users for whom the inference made is actually wrong have an even easier time cloaking the inference. However, organizations engaging in such modeling could alter their modeling choices to make cloaking much more difficult.

⁵The generalization performance for the NB model is slightly lower than that for the logistic regression models.

Table 3. The effort to cloak different users' characteristics using logistic regression with 100 SVD components (LRSVD), logistic regression on the raw Likes (LR), and naive Bayes (NB).

		$\eta_{0.9}$	
Task	LRSVD	LR	NB
is lesbian	3.075	2.507	15.518
is homosexual	3.493	3.396	17.046
extraversion ≥ 5	4.428	3.617	58.048
conscientiousness ≥ 5	4.746	3.357	24.471
agreeableness ≥ 5	4.985	2.871	8.727
num friends ≥ 585	5.043	4.748	57.596
life satisfaction ≥ 6	5.128	4.061	11.959
is gay	5.653	9.073	17.796
ss belief $= 1$	5.738	4.550	19.908
$iq \ge 130$	6.566	2.920	21.947
openness ≥ 5	6.674	3.700	37.433
is drinking	6.771	5.398	17.687
iq < 90	6.867	3.681	7.664
ss belief = 5	8.251	4.692	25.450
is smoking	8.357	7.012	44.821
is democrat	8.462	9.396	65.363
neuroticism ≥ 5	9.140	2.292	125.232
is female	9.971	11.619	320.665
age ≥ 37	10.259	7.263	37.746
network density ≥ 65	10.545	2.569	75.717
is muslim	11.706	8.934	31.131
uses drugs	12.161	8.161	20.532
is single	13.665	10.233	101.658
Mean	7.465	5.48	50.614

These results raise the question of whether organizations would want to give users such transparency and control. One argument is that a firm should because, in line with other "fair information practices" it simply is the right thing to do. As certain firms become indispensable, individuals would pay a heavy social cost simply to opt out. An alternative argument is that doing so would increase customer satisfaction, and few people would actually exercise their option for control. In 2014, Facebook introduced a feature called "Why am I seeing this ad?" which gives users partial transparency into why they are being targeted. Users can also selectively cloak particular categories of ads or advertisers; they can also modify their "ad preferences" to hide categories of information from being used for targeting. Transparency would be greatly enhanced by revealing which data actually led to the provision of particular content or ads, as well as tools to help users to cloak just the right data.

References

Bachrach, Yoram, Kosinski, Michal, Graepel, Thore, Kohli, Pushmeet, and Stillwell, David. Personality and patterns of facebook usage. In *Proceedings of the 4th Annual ACM Web Science Conference*, pp. 24–32. ACM, 2012.

- Barocas, S. *Panic Inducing: Data Mining, Fairness, and Privacy*. PhD thesis, New York University, 2014.
- Chen, Daizhuo, Fraiberger, Samuel P., Moakler, Robert, and Provost, Foster. Enhancing Transparency and Control When Drawing Data-Driven Inferences About Individuals. Social Science Research Network Working Paper Series, May 2015. URL http://ssrn.com/abstract=2611542.
- Gayo-Avello, Panagiotis Takis Metaxas, Eni Mustafaraj Markus Strohmaier Harald Schoen, Peter Gloor, Daniel, Schoen, Harald, Gayo-Avello, Daniel, Takis Metaxas, Panagiotis, Mustafaraj, Eni, Strohmaier, Markus, and Gloor, Peter. The power of prediction with social media. *Internet Research*, 23(5):528–543, 2013.
- Johnson, Maritza, Egelman, Serge, and Bellovin, Steven M. Facebook and privacy: it's complicated. In *Proceedings of the eighth symposium on usable privacy and security*, pp. 9. ACM, 2012.
- Kosinski, Michal, Stillwell, David, and Graepel, Thore. Private traits and attributes are predictable from digital records of human behavior. *Proceedings of the National Academy of Sciences*, 2013.
- Martens, D and Provost, F. Explaining data-driven document classifications. *MIS Quarterly*, 38(1):73–99, 2014.
- Pavlou, Paul A. State of the information privacy literature: where are we now and where should we go? *MIS quarterly*, 35(4):977–988, 2011.
- Perlich, C, Dalessandro, B, Raeder, T, and Stitelman, O. Machine learning for targeted display advertising: Transfer learning in action. *Machine Learning*, 2013.
- Provost, Foster and Fawcett, Tom. Data Science for Business: What you need to know about data mining and data-analytic thinking. O'Reilly Media, Inc, 2013.
- Schwartz, H Andrew, Eichstaedt, Johannes C, Kern, Margaret L, Dziurzynski, Lukasz, Ramones, Stephanie M, Agrawal, Megha, Shah, Achal, Kosinski, Michal, Stillwell, David, Seligman, Martin EP, et al. Personality, gender, and age in the language of social media: The open-vocabulary approach. *PloS one*, 8(9):e73791, 2013.
- Smith, H Jeff, Dinev, Tamara, and Xu, Heng. Information privacy research: an interdisciplinary review. *MIS quarterly*, 35(4):989–1016, 2011.
- White House. Consumer data privacy in a networked world: A framework for protecting privacy and promoting innovation in the global economy. Technical report, 2012.