Massively-Parallel Lossless Data Decompression

Evangelia Sitaridi*, Rene Mueller[†], Tim Kaldewey[‡], Guy Lohman[†] and Kenneth A. Ross*

*Columbia University: {eva, kar}@cs.columbia.edu

†IBM Almaden Research: {muellerr, lohmang}@us.ibm.com

[‡]IBM Watson: tkaldew@us.ibm.com

Abstract—Today's exponentially increasing data volumes and the high cost of storage make compression essential for the Big Data industry. Although research has concentrated on efficient compression, fast decompression is critical for analytics queries that repeatedly read compressed data. While decompression can be parallelized somewhat by assigning each data block to a different process, break-through speed-ups require exploiting the massive parallelism of modern multi-core processors and GPUs for data decompression within a block. We propose two new techniques to increase the degree of parallelism during decompression. The first technique exploits the massive parallelism of GPU and SIMD architectures. The second sacrifices some compression efficiency to eliminate data dependencies that limit parallelism during decompression. We evaluate these techniques on the decompressor of the DEFLATE scheme, called Inflate, which is based on LZ77 compression and Huffman encoding. We achieve a 2× speed-up in a head-to-head comparison with several multi-core CPU-based libraries, while achieving a 17 % energy saving with comparable compression ratios.

I. INTRODUCTION

With exponentially-increasing data volumes and the high cost of enterprise data storage, data compression has become essential for reducing storage costs in the Big Data era. There exists a plethora of compression techniques, each having a different trade-off between its compression ratio (compression efficiency) and its speed of execution (bandwidth). Most research so far has focused on the speed of compressing data as it is loaded into an information system, but the speed of decompressing that data can be even more important for Big Data workloads – usually data is compressed only once at load time but repeatedly decompressed as it is read when executing analytics or machine learning jobs. Decompression speed is therefore crucial to minimizing response time of these applications, which are typically I/O-bound.

In an era of flattening processor speeds, parallelism provides our best hope of speeding up any process. In this work, we leverage the massive parallelism provided by Graphics Processing Units (GPUs) to accelerate decompression. GPUs have already been successfully used to accelerate several other data processing problems, while concomitantly providing a better Performance/Watt ratio than conventional CPUs, as well. However, accelerating decompression on massively parallel processors like GPUs presents new challenges. Straightforward parallelization methods, in which the input block is simply split into many, much smaller data blocks that are then processed independently by each processor, result in poorer compression efficiency, due to the reduced redundancy in the smaller blocks, as well as diminishing performance

returns caused by per-block overheads. In order to exploit the high degree of parallelism of GPUs, with potentially thousands of concurrent threads, our implementation needs to take advantage of both intra-block parallelism and interblock parallelism. For intra-block parallelism, a group of GPU threads decompresses the same data block concurrently. Achieving this parallelism is challenging due to the inherent data dependencies among the threads that collaborate on decompressing that block.

In this paper, we propose and evaluate two approaches to address this intra-block decompression challenge. The first technique exploits the SIMD-like execution model of GPUs to coordinate the threads that are concurrently decompressing a data block. The second approach avoids data dependencies encountered during decompression by proactively eliminating performance-limiting back-references during the compression phase. The resulting speed gain comes at the price of a marginal loss of compression efficiency. We present Gompresso/Bit, a parallel implementation of an Inflate-like scheme [1] that aims at high decompression speed and is suitable for massively-parallel processors such as GPUs. We also implement Gompresso/Byte, based on LZ77 with byte-level encoding. It trades off slightly lower compression ratios for an average $3 \times$ higher decompression speed.

In summary, the contributions of this paper are:

- A technique to achieve massive intra-block parallelism during decompression by exploiting the SIMD-like architecture of GPUs.
- Improved intra-block parallelism by eliminating data dependencies during compression at a slight cost of compression efficiency.
- An evaluation of the impact of both techniques on compression ratio and speed.
- Comparisons of Gompresso's decompression speed and energy efficiency on the Tesla K40 GPU against several state-of-the-art multi-core CPU libraries, in which we show that Gompresso/Bit is 2× faster while achieving a 17% energy saving.

Section II gives background on the essentials of the GPU architecture, and in Section II-C we discuss related work. Section III analyzes how Gompresso parallelizes decompression to harvest the massive parallelization of GPUs. Section IV focuses on the alternative dependency resolution strategies we designed for LZ77. Section V presents the experimental results of tuning and comparing Gompresso against state-of-the-art

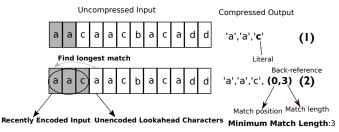


Fig. 1: Illustration of LZ77 compression: (1) Literal is emitted because there was no match for 'c'. (2) Back-reference is emitted for a match on 'aac'.

parallel CPU libraries. Finally, in Section VI we summarize our conclusions and suggest some interesting directions for future work. A shorter version of the paper to appear as is[2].

II. BACKGROUND AND RELATED WORK

A. LZ77 Compression

A common type of data compression replaces frequently-occurring sequences with references to earlier occurrences. This can be achieved by maintaining a dictionary of frequently-occurring patterns, such as in the LZ78 [3] and LZW [4] algorithms, or by maintaining a sliding window over the most recent data, as in the LZ77 algorithm [5]. A further space reduction can be achieved by encoding individual characters or dictionary symbols as variable-length code words. This so-called *entropy encoding* assigns code words with fewer bits to more frequently occurring symbols. Popular entropy encoding schemes are Huffman [6] or Arithmetic [7] coding.

Compression schemes typically combine a dictionary-based technique and entropy coding. In this paper, we study a variant of the popular DEFLATE [1] compression scheme, which is used in the gzip, ZIP, and PNG file formats. More precisely, we focus on the decompression process, called Inflate. DEFLATE uses the LZ77 dictionary scheme followed by Huffman coding. The dictionary in LZ77 is a sliding window over the recently processed input. The LZ77 compressor produces a stream of token symbols, in which each token is either a backreference to a position in the sliding window dictionary, or a literal containing a sequence of characters, if that sequence does not appear in the sliding window. A back-reference is represented as a tuple with the offset and the length of a match in the sliding window. Figure 1 illustrates both token types in a simple example. In the first step, the sequence 'aa' has already been processed and is in the sliding window dictionary. 'caac...' is the input to be processed next. Since the window does not contain any sequence starting with 'c', LZ77 emits a literal token 'c' and appends 'c' to the window. The sequence to be processed in the subsequent step is 'aacb...'. 'aac' is found in the window at position 0. The match is 3 characters long, hence, LZ77 emits back-reference token (0,3).

The resulting stream of literal and back-reference tokens are then converted into sequences of codewords by an entropy coder. DEFLATE uses Huffman coding, which yields code

words with varying bit-lengths. We also consider entropy encoding that operates at the level of bytes rather than bits. This sacrifices some compression efficiency for speed. Existing dictionary-based compression schemes that use byte-level coding are LZRW1 [8], Snappy [9], and LZ4 [10]. We refer to the implementation using bit-level encoding as **Gompresso/Bit**. Similarly, the entropy encoder in **Gompresso/Byte** operates at the byte level.

B. GPU Background

We use the NVIDIA CUDA terminology and programming model; however, our work can be extended to other standards, such as OpenCL. GPU-accelerated applications are implemented as a number of kernels. A kernel is a function that is invoked by the host CPU and is executed on the GPU device. A kernel function is executed by a number of thread-groups. 1 A thread-group is further divided into smaller units of 32 threads, called a warp. The threads in a given warp execute all the same instructions in lock step. Understanding this seemingly minor architectural detail is essential for our first data dependency resolution technique, described in Section III. The execution model of a warp is essentially equivalent to a 32-way single-instruction, multipledata (SIMD) architecture that allows branch instructions. In the presence of branches, the threads in a warp may have to follow different execution paths (diverge), based upon the outcome of the branch condition on each thread. Due to the lock-step execution of the threads within a warp, however, these different paths will be serialized. Thus, for better performance, ideally threads in a warp should not diverge and instead follow the same execution path.

Because of the significance of warps as the unit of execution, GPUs provide several instructions that allow threads within a warp to exchange data and reach consensus. We will use the following two instructions in this paper: The ballot (b) instruction combines a binary voting bit b_i from each thread i and returns them to threads as a 32-bit value $b_{31}2^{31}+\cdots+b_{1}2+b_{0}$ that represents the individual votes. The "shuffle" ${\tt shfl}({\tt v},{\tt i})$ instruction broadcasts the value v of thread i to all other threads of the warp.

C. Related Work

Although there are numerous compression schemes, we focus in this section on just the parallelization attempts of the best-known compression schemes.

a) Parallel CPU Implementations: A parallel implementation for CPUs of gzip compression in the pigz library [11] achieves a linear speed-up of compression with the number of CPU cores. Decompression in pigz, however, has to be single-threaded because of its variable-length blocks. Another CPU compression library, pbzip [12], parallelizes the set of algorithms implemented by the bzip2 scheme. The input is

¹In CUDA, thread-groups are called *thread blocks* and in OpenCL *work groups*. We use the term "group" instead of "block" to avoid confusion with the term *data blocks*.

split into data blocks that can be compressed and decompressed in parallel. As already described in the Introduction, this inter-block parallelism alone is insufficient and results in poor performance on GPUs.

b) Hardware-Accelerated Implementations: Parallelizing compression schemes within a block is a bigger challenge for massively-parallel processors. For example, the GPU implementation of bzip2 did not improve performance against the single-core CPU bzip2 [13]. The major bottleneck was the string sort required for the Burrow-Wheeler-Transform (BWT) compression layer. Future compressor implementations could be accelerated by replacing string sort with suffix array construction [14], [15], [16].

Most research has focused on accelerating compression, rather than decompression [17]. Here, we address the thread dependencies that limit the parallelism of the LZ77 decompression. In our implementation each thread writes multiple back-reference characters at a time, avoiding the high per character cost. A parallel algorithm for LZ decompression, depending on the type of data dependencies, does not guarantee efficient GPU memory access[18]. Huffman encoding is typically added to improve the compression ratio[19]. However, decoding is hard to parallelize because it has to identify codeword boundaries for variable-length coding schemes. Our parallel decoding method splits data blocks into smaller subblocks to increase the available parallelism. We trade-off a little of compression efficiency but only make only one pass over the encoded data. Alternative parallel decoding algorithms do not affect the compression ratio but they require multiple passes to decode the data for BWT decompression: A first pass to determine the codeword boundaries and a second for the actual decoding [15].

Simpler compression schemes have been implemented on GPUs in the context of a database system [20], but while these algorithms achieve good compression ratios for database columns, they are not efficient for Big Data workloads that might be unstructured. FPGAs and custom hardware have also been used to accelerate compression, resulting in high speedups [21], [22]. However, these hardware devices have very different characteristics and constraints than GPUs, so their parallelization techniques generally aren't applicable to GPUs.

III. GOMPRESSO OVERVIEW

In this section, we provide an overview of **Gompresso**, which exploits parallelism between and also within data blocks. The most important design goal for **Gompresso** is a high decompression speed, while maintaining a "reasonable" compression ratio. **Gompresso** implements both compression and decompression, and defines its own file format.

Figure 2 gives an overview of the **Gompresso** compression and decompression algorithms. We first briefly outline the parallel compression phase before describing parallel decompression, which is the focus of this paper.

A. Parallel Compression

In the first step, **Gompresso** splits the input into equallysized data blocks, which are then compressed independently

and in parallel. The block size is a configurable run-time parameter that is chosen depending on the total data size and the number of available processing elements on the GPU. Each block is LZ77-compressed by a group of threads using an exhaustive parallel matching technique we described earlier [23]. For Gompresso/Byte, the pipeline ends here, and the resulting token streams are written into the output file using a direct byte-level encoding. Gompresso/Bit requires an additional step in which the tokens are encoded using a Huffman coder. Similar to DEFLATE, Gompresso/Bit uses two separate Huffman trees to facilitate the encoding, one for the match offset values and the second for the length of the matches and the literals themselves. Both trees are created from the token frequencies for each block. To facilitate parallel decoding later on, the tokens of the data blocks are further split into smaller sub-blocks during encoding. A run-time parameter allows the user to set the number of sub-blocks per data block; more sub-blocks per block increases parallelism and hence performance, but diminishes sub-block size and hence compression ratio. Each encoded sub-block is written to the output file, along with its compressed size in bits. The parallel decoder can determine the location of the encoded sub-blocks in the compressed bitstream with this size information. Finally, the Huffman trees are written in a canonical representation [6].

Figure 3 shows the structure of the compressed file format in detail.

B. Parallel Decompression

Gompresso/Byte can combine decoding and decompression in a single pass because of its fixed-length byte-level coding scheme. The token streams can be read directly from the compressed output. Gompresso/Bit uses a variable-length coding scheme for a higher compression ratio, and therefore needs to first decode the bitstream into a stream of tokens before proceeding with the LZ77 decompression. Gompresso assigns a group of GPU threads to collaborate on the Huffman decoding and LZ77 decompression on the independently compressed data blocks. This permits an additional degree of parallelism within data blocks.

- 1) Huffman Decoding: Each thread of a group decodes a different sub-block of the compressed data block. The starting offset of each sub-block in the bitstream is computed from the sub-block sizes in the file header. All sub-blocks of a given data block decode their bitstreams using look-up tables created from the same two Huffman trees for that block and stored in the software-controlled, on-chip memories of the GPU. We can retrieve the original token symbol with a single lookup in each table, which is much faster than searching through the (more compact) Huffman trees, which would introduce branches and hence divergence of the threads' execution paths. The output of the decoder is the stream of literal and back-reference tokens, and is written back to the device memory.
- 2) LZ77 Decompression: Each data block is assigned to a single GPU warp (32 threads operating in lock-step) for decompression. We chose to limit the group size to one warp in order to be able to take advantage of the efficient voting

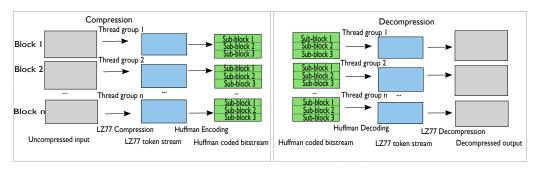


Fig. 2: **Gompresso** splits the input into equally-sized blocks, which are then LZ77-compressed independently and in parallel. In **Gompresso/Bit**, the resulting token streams are further split into equal-sized sub-blocks and Huffman-encoded. The inverse process follows for decompression.

and shuffling instructions within a warp. Larger thread groups would require explicit synchronization and data exchange via on-chip memory. We found that the potential performance gain by the increased degree of parallelism is canceled out by this additional coordination overhead.

We first group consecutive literals into a single literal string. We further require that a literal string is followed by a backreference and vice versa, similar to the LZ4 [10] compression scheme. A literal string may have zero length if there is no literal token between two consecutive back-references. A pair consisting of a literal string and a back-reference is called a sequence. We assign each sequence to a different thread (see Figure 4). In our experiments, we found that this grouping results in better decompression speed, since it not only assigns each thread a larger unit of work but its uniformity suits the lock-step execution model of the GPU. All threads in the warp concurrently alternate between executing instructions for string literals and for back references. For each sequence, its thread performs: (a) read its sequence from device memory and compute the start position of its string literal, (b) determine the output position of its literal, and copy its string literal to the output buffer, and (c) resolve and write its back-reference. We now describe each step in more detail:

- a) Reading sequences: Each warp uses the block offset to determine the location of the first decoded token in the device memory. Each thread in the warp will read a different sequence (see Figure 4). The threads then need to determine the start location of their literal strings in the token stream. This is accomplished by computing an intra-warp exclusive prefix sum from the literal lengths of their sequences, in order to locate the start positions from which they can copy their literal strings. We use NVIDIA's shuffle instructions to efficiently compute this prefix sum without memory accesses, a common GPU technique.
- b) Copying literal strings: Next, the threads compute write positions in the decompressed output buffer. Since all blocks, except potentially the last, have the same uncompressed size, the threads can also easily determine the start position of their block in the uncompressed output stream. The start position of each thread's literal string is determined by a second exclusive prefix sum, which is then added to the

start position of the block. This prefix sum is computed from the total number of bytes that each thread will write for its sequence, i.e., the length of its literal string plus the match length of the back-reference. Once the source and destination positions are determined from the two prefix sums, the threads can copy the literal strings from the token stream into the output buffer.

c) Copying back-references: This is the most challenging step for parallel decompression, because of the data dependencies between threads in a warp. These dependencies arise

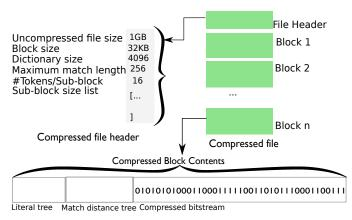


Fig. 3: The **Gompresso** file format, consisting of: (1) a file header, (2) a sequence of compressed data blocks, each with its two Huffman trees (**Gompresso/Byte** does not use Huffman trees.) and encoded bitstream.

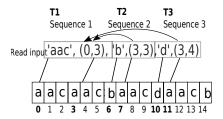


Fig. 4: Nested back-references: back-references in Sequence 2 and 3 depend on Sequence 1, and cannot be resolved before the output of Sequence 1 is available.

```
1: function MRR(HWM, read pos, write pos, length)
       pending ← true ▷ thread has not written any output
2:
3:
           if pending and read_pos+length \le HWM then
4:
               copy length bytes from read pos to write pos
5:
               pending \leftarrow false
6:
7:
           end if
8:
           votes \leftarrow ballot(pending)
9:
           last_writer ← count_leading_zero_bits(votes)
           HWM \leftarrow shfl(write\_pos+length, last\_writer)
10:
       while votes> 0
                              ▶ Repeat until all threads done
11:
       return HWM
12:
13: end function
```

Fig. 5: Multi-Round Resolution (MRR) Algorithm

when a back-reference points to another back-reference, and thus cannot be resolved before the former has been resolved. We address these nested back-references in Section IV. After all the back-references have been resolved, the warp continues with the next 32 sequences.

IV. DATA DEPENDENCIES IN NESTED BACK-REFERENCES

Before processing a back-reference, the data pointed to by this reference needs to be available in the output. This introduces a data dependency and stalls threads with dependent references until the referenced data becomes available. The problem is illustrated in Figure 4. Threads T2 and T3 will have to wait for T1 to finish processing its sequence, because they both have back-references that point into the range that is written by T1. Resolving back-references sequentially would produce the correct output, but would also under-utilize the available thread resources. To maximize thread utilization, we propose two strategies to handle these data dependencies. The first strategy uses warp shuffling and voting instructions to process dependencies as soon as possible, i.e., as soon as all of the referenced data becomes available. The second strategy avoids data dependencies altogether by prohibiting construction of nested back-references during compression. This second approach unfortunately reduces compression efficiency somewhat, which we will quantify experimentally in Section V.

A. Multi-Round Resolution (MRR) of Nested back-references

Figure 5 shows the Multi-Round Resolution (MRR) algorithm for iterative resolution of nested back-references, which is executed by every thread in the warp. We follow the GPU programming convention in which each of the variables is *thread-private* unless it is explicitly marked as locally or globally shared. The Boolean variable *pending* is initially set on 2 and is cleared once the thread has copied its back-reference to the output (line 6).

Before calling MRR, all threads have written their literal string from their sequence to the output, but no thread in the warp has written a back-reference yet. In order to determine when the referenced data becomes available, the threads keep track of the high-water mark (HWM) position of the output that has been written so far without gaps. A back-reference whose referenced interval is below the HWM can therefore be resolved. In each iteration, threads that have not yet written their output use the high-water mark (HWM) to determine whether their back reference can be resolved (line 4). If so, they copy the data from the referenced sequence to the output, and indicate that they completed their work (lines 5 and 6).

The HWM is updated at the end of each iteration. The algorithm determines the last sequence that was completed by the warp, and sets the HWM past the highest write position of that sequence's back-reference. The threads can determine the last sequence without accessing shared memory by exploiting the warp-voting instruction ballot on the pending flag (line 8). This produces a 32-bit bitmap that contains the pending states of all threads in this warp. Each thread receives this bitmap and then counts the number of leading zeros in the bitmap in order to determine the ID of the last_writer thread that completed the last sequence. A subsequent warp-shuffle instruction broadcasts the new HWM computed by the last_writer thread to all other threads in the warp (line 10). The iteration completes when all threads have processed their back-references.

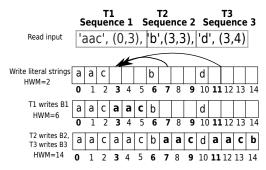


Fig. 6: Multi-Round Resolution (MRR) execution

Figure 6 illustrates the execution of MRR, for the set of 3 sequences from Figure 4. Initially, all threads write in parallel their string of literals. In the next step, T1 copies the backreference of Sequence 1. In the last step, after Sequence 1 has been processed, the dependencies of T2 and T3 are satisfied, so both threads can proceed to copy their back-references.

At least one back-reference is resolved during each iteration which guarantees termination of the algorithm. The HWM increases strictly monotonically. The degree of achievable parallelism depends on nesting of back-references. As soon as the referenced ranges falls below the HWM they can be resolved simultaneously. Back-references that do not depend on data produced by other back-references from the same warp can be resolved in one round leading to maximum parallelism of the warp. In the worst-case scenario all but one back-reference depends on another back-reference in the same warp. MRR then leads to sequential execution. The next section describes a strategy that avoids this scenario.

```
1: pos \leftarrow 0
 2: while pos<blocksize do
 3:
        warpHWM \leftarrow pos
        s \leftarrow 0
 4:
        literal\_str \leftarrow ```
 5:
        while s < 32 do
 6:
             match \leftarrow find match below hwm(dict, input,
 7:
8:
                                                    warpHWM)
 9.
             if match found then
                 emit_sequence((literal_str, match))
10:
                 update_dictionary_with_backref(dict, match)
11:
                 pos \leftarrow pos + match.length
12:
                 s \leftarrow s + 1
13:
                 literal\_str \leftarrow ""
14:
15:
                 b \leftarrow get next byte from input
16:
                 literal\_str \leftarrow literal\_str \mid b
17:
                 update_dictionary_with_literal_byte(dict, b)
18:
19.
                 pos \leftarrow pos + 1
20:
             end if
        end while
21:
22: end while
```

Fig. 7: Modified LZ77 compression algorithm with Dependency Elimination (DE)

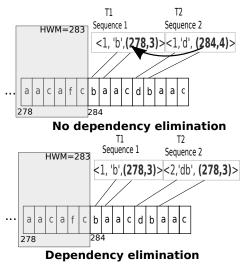


Fig. 8: Resulting token stream without and with dependency elimination (DE)

B. Dependency Elimination (DE)

In this strategy, we trade off some compression efficiency to avoid MRR's run-time cost of iteratively detecting and resolving dependencies during decompression. During compression, we prohibit nested back-references that would create data dependencies within the same warp. This does not eliminate *all* nested back-references, only those that would depend on other back-references *within the same warp*. Prohibiting these same-warp back-references generally results in a slightly lower compression ratio and more effort during compression,

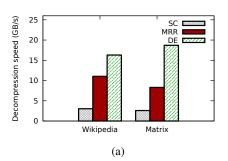
due to the additional checking and bookkeeping. As we will show in Section V, the degradation in compression ratio and compression speed is acceptable. In return, however, we get a $2-3\times$ gain in decompression speed.

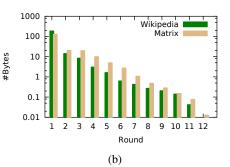
Dependency elimination works as follows: For every group of 32 sequences that will eventually be decompressed by the same warp of threads, we only look for dictionary matches below a certain warp high-water mark (warpHWM). By choosing the warpHWM to be the cursor position in the input that has been completed previously by the warp, we avoid backreferences that would otherwise lead to data dependencies. Figure 7 shows the modified LZ77 compression algorithm. The warpHWM is updated only after a group of 32 sequences have been completely processed (line 3). Threads that cooperate in the compression perform the string matching in parallel in find_match_below_hwm (line 8). They only look for a match below the current warpHWM. If no match is found, the next input byte is added to the literal string (line 17) and to the dictionary (line 18). Otherwise, if a match is found, the thread closes and emits the output sequence comprising the current literal string and the found match as a back-reference (line 10). Then the dictionary is updated with the found match. The variable "pos" keeps track of the cursor position in the processed input. Figure 8 illustrates the algorithm with an example. The dependency of T2 on T1 is avoided by choosing a shorter match in the back-references for Sequence 2.

Since our **Gompresso** work is focused on decompression, our implementation of the compressor is not as highly optimized as the most commonly used data compression libraries. We decided to implement the DE algorithm in the LZ4 compression library (CPU-only) [10] in order to measure the impact that the dependency elimination has on compression speed and the resulting compression ratio. In addition to the DE algorithm itself, we also had to implement the logic for find match below hwm() (line 8) by modifying the match-finding component in the LZ4 library so that it only returns matches below a certain HWM. To find matches, the compressor of the LZ4 library uses a hash table, a common choice for single-threaded implementations of LZ-based compression. The key in the hash table is a string of three bytes (trigram). The value is the most recent position in the input in which that trigram was encountered. This most recent position needs to be compared with the warpHWM. We modified the existing hash replacement policy to replace an occurrence with a more recent one only if the original entry is at more than some number of bytes behind the current byte position. We use a constant value for this "minimal staleness", which we determined experimentally. By testing different values ranging from 64-8 K on different datasets, we determined that 1 K results in the lowest compression ratio degradation.

V. EXPERIMENTAL EVALUATION

We evaluate **Gompresso** using two different datasets. The first is a 1 GB XML dump of the English Wikipedia [24]. The second dataset is the "Hollywood-2009" sparse matrix from the *University of Florida Sparse Matrix Collection*, stored as





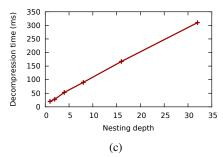


Fig. 9: (a) Decompression speed of **Gompresso/Byte** (data transfer cost not included), using different dependency resolution strategies for the two datasets. (b) Number of bytes processed on each round of MRR. (c) Decompression speed of MRR as a function of the number of resolution rounds, for an artificially generated dataset.

a 0.77 GB CSV file Matrix Market file [25]. Both sets are highly compressible. For comparison, the gzip tool achieves a compression ratio of 3.09:1 for the former and 4.99:1 for the latter, using the default compression level setting (-6). The performance measurements are conducted on a dual-socket system with two Intel E5-2620 v2 CPUs, 2×6 cores running 24 hardware threads. We add an NVIDIA Tesla K40 with 2,880 CUDA cores to the system for the GPU measurements. The device is connected via a PCI Express (PCIe) 3.0 x16 link with a nominal bandwidth of 16 GB/sec in each direction. We report bandwidth numbers that include PCIe transfers. In cases in which the PCIe bandwidth becomes the bottleneck, we report the bandwidth with input and output data residing in the GPU's device memory. ECC is turned on in our measurements. We determine the decompression bandwidth as the ratio of the size of the *uncompressed data* over the total processing time. Unless otherwise noted, we are using a data block size of 256 KB and a sliding window of 8 KB. For compression, we look at the next 64 bytes in the input for each match search in the 8 KB window. To facilitate parallel Huffman decoding in Gompresso/Bit, we split the sequence stream into sub-blocks that are 16 sequences long.

A. Performance Impact of Nested back-references

We first focus on just the LZ decompression throughput of **Gompresso/Byte**, i.e., with no entropy coding, for different resolution strategies in Figure 9a. *Sequential Copying (SC)* is our baseline, in which threads copy their back-references in a sequential order without intra-block parallelism. The figure shows that Dependency Elimination (DE) is the fastest strategy for decompression. It is at least $5\times$ faster than SC. We place the compressed input and the decompressed output in device memory in this setup, and ignore PCIe transfers. The figure shows that the decompression throughput is higher than the theoretical maximal bandwidth of the PCIe link. As expected, Multi-Round Resolution (MRR) performs better than SC due to the higher degree of parallelism, while DE out-performs MRR because it achieves an even higher degree of parallelism.

Figure 9b shows the average number of bytes that are resolved from back-references in each round. For example, for round 2, we sum the number of bytes copied by the active

threads in the second round divided by the number of MRR iterations executed for a dataset. The lower performance of MRR was surprising, given that we observed relatively few bytes processed after the first round. However, what limits performance is the number of rounds. For the Wikipedia dataset, the average number of resolution rounds is around 3, and for the Matrix dataset, 4.

To better understand the performance impact of multiple passes, we created a collection of artificial 1GB datasets that induce a specified depth of back-reference nesting. We generate each dataset such that it leads to the desired depth. The general idea is as follows: we repeat a 16-byte string with a one-byte change occurring in an alternating fashion at the first and last byte position. We chose the length of 16 to be close to the average back-reference match length in the two real datasets used in our evaluation. A separator byte, chosen from a disjoint set of bytes, is used to prevent accidental and undesired matches that cross different instances of the repeating string.

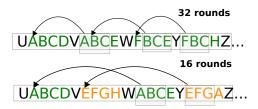


Fig. 10: Series of sequences inducing 32 and 16 rounds of resolution.

Figure 10 illustrates how sequences of nested back-references are created. We show two small examples for strings of length four, rather than 16 bytes, for space reasons. The separator bytes are printed in black, while the repeating string is shown in green and orange colors. The arrows show the dependencies in the MRR algorithm. LZ decompression of the dataset shown on top in Figure 10 will incur data dependencies of all 32 threads in the warp except the first, whose dependency does not cause a stall because it points to the data that was processed by this warp previously. The nesting depth in a warp is 32, so completing the resolution requires 32 rounds. In order

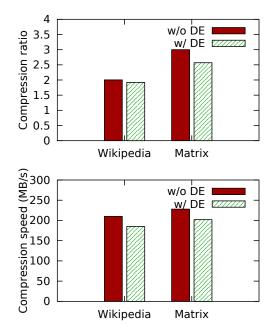


Fig. 11: Degradation in compression ratio and compression speed

to generate datasets with a smaller nesting depth, we alternate multiple distinct repeated strings. For example, two repeated strings result in depth 16, four repeated strings in depth 8, and so on. For a depth of 16, in each round, two back-references are copied, one for each repeated string. These two strings are marked in green and orange in the lower example in Figure 10. Figure 9c shows the decompression time for different nesting depths. The decompression time increases sharply until about 16 rounds. The primary reason for the slower performance of MRR is that all threads in a warp have to wait until the entire warp's back-references have been resolved. Threads that resolve on the first round will be underutilized while other threads do work in subsequent passes.

We also implemented an alternative variant of MRR that wrote nested back-references to device memory during each round. Each round is performed in a separate kernel. Later passes read unresolved back-references and all threads in a warp can be doing useful work. Because of the overhead of writing to and reading from memory, together with the increased complexity of tracking when a dependency can be resolved, the alternative variant did not improve the performance of MRR.

B. Impact of DE on Compression Ratio and Speed

Figure 11 shows the degradation in compression ratio and compression speed when eliminating dependencies using the Dependency Elimination (DE) algorithm we implemented by modifying the LZ4 library. The maximum degradation is 13% in compression speed and 19% in compression ratio, which is acceptable when we are aiming at fast decompression. In the remaining experiments, we use the DE method for decompression.

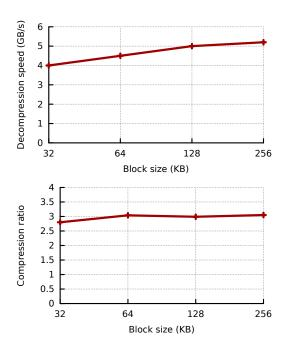


Fig. 12: Decompression speed (data transfer cost included) and ratio of **Gompresso/Bit** for different block sizes

C. Dependency on Data Block Size

Figure 12 shows the decompression speed and compression ratio for different data block sizes. Larger blocks increase the available parallelism for Huffman decoding because there are more parallel sub-blocks in flight. Threads operating on sub-blocks that belong to the same data block share the Huffman decoding tables, which are stored in the software-controlled, on-chip memory of the GPU. This intra-block parallelism leads to a better utilization of the GPU's compute resources by scheduling more data blocks on the GPU's processors for concurrent execution (inter-block parallelism). The space required by the Huffman decoding tables in the processors' on-chip memory limit the number of data blocks that can be decoded concurrently on a single GPU processor.

Each Huffman decoding table has 2^{CWL} entries, where CWL is the maximum codeword length. To fit the look-up tables in the on-chip memory, we are using limited-length Huffman encoding with a maximum length of CWL = $10 \, \mathrm{bits}$. Figure 12 shows that the compression ratio only marginally degrades for smaller blocks, so the space overhead of storing the block header for each compressed data block is not significant.

D. GPU vs. Multi-core CPU Performance

Lastly, we compare the performance of **Gompresso** to state-of-the-art parallel CPU libraries regarding decompression speed and overall energy consumption. We used a power meter to measure energy consumption at the wall socket. For CPU-only environments, we physically removed the GPUs from our server to avoid including the GPU's idle power. We parallelized the single-threaded implementations of the CPU-

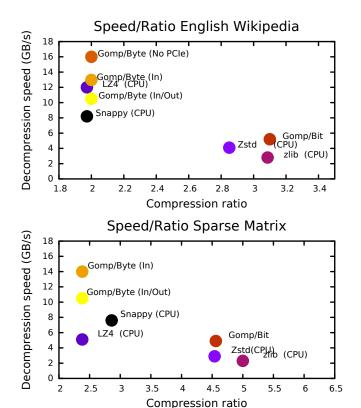


Fig. 13: GPU vs multicore CPU performance. Cost for transferring data to and from the GPU is included for **Gompresso/Bit**. For **Gompresso/Byte**, we show the performance both including and not including data transfers.

based state-of-the-art compression libraries by splitting the input data into equally-sized blocks that are then processed by the different cores in parallel. We chose a block size of 2 MB, as this size resulted in the highest decompression speeds for the parallelized libraries. Once a thread has completed decompressing a data block, it immediately processes the next block from a common queue. This balances the load across CPU threads despite input-dependent processing times for the different data blocks.

Figure 13 shows the trade-offs between decompression speed and compression ratio. In addition to the measurements of our **Gompresso** system, we include the performance of two byte-level compression libraries (LZ4, Snappy) and for two libraries using bit-level encoding (gzip, zlib) for comparison. Zstd implements a different coding algorithm on top of LZ-compression that is typically faster than Huffman decoding, and we include it in our measurements for completeness [26]. zlib implements the DEFLATE scheme for the CPU. For the GPU measurements, we show the end-to-end performance, including times for: (a) both compressed input and uncompressed output over PCIe, marked (*In/Out*) in Figure 13; (b) only the input transfers, marked as (*In*); and (c) ignoring data transfers altogether, marked as *No PCIe*.

For Gompresso/Byte, PCIe transfers turned out to be the

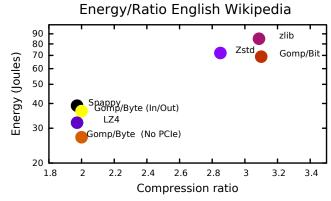


Fig. 14: GPU vs. multicore CPU energy consumption

bottleneck. In separate bandwidth tests, we were able to achieve a PCIe peak bandwidth of 13 GB/sec. Gompresso/Bit, though not PCIe-bound, is still $2\times$ faster than zlib and Gompresso/Byte is $1.35\times$ faster than LZ4. For the matrix dataset, the decompression speed of Gompresso/Bit is around $2\times$ faster than zlib. There is around 9% degradation in compression ratio because we use limited-length Huffman coding. Although it lowers the compression efficiency, it enables us to fit more Huffman decoding tables into the on-chip memory.

Finally, we compare the energy consumed to decompress the Wikipedia dataset. In general, faster decompression on the same hardware platform results in improved energy efficiency. This is because the power drawn at the system level, i.e., at the wall plug, does not differ significantly for different algorithms. More interesting is the energy efficiency when comparing different implementations on different hardware platforms, e.g., a parallel CPU vs. a GPU solution. Figure 14 shows the overall energy consumption versus the compression ratio for **Gompresso** and a number of parallelized CPU-based libraries. **Gompresso/Bit** consumes 17 % less energy than the parallel zlib library. It also has similar energy consumption to Zstd, which implements a faster coding algorithm.

VI. CONCLUSIONS AND FUTURE WORK

Here, we developed techniques within our compression framework, Gompresso, for massively parallel decompression using GPUs. We presented one solution for parallelizing Huffman decoding by using parallel sub-blocks, and two techniques to resolve back-references in parallel. The first technique iteratively resolves back-references and the second eliminates data dependencies during compression that will stall parallelism among collaborating threads concurrently decompressing that set of sub-blocks. Gompresso decompresses two real-world datasets 2× faster than the state-of-the-art blockparallel variant of zlib running on a modern multi-core CPU, while suffering no more than a 10% penalty in compression ratio. Gompresso also uses 17 % less energy by using GPUs. Future work includes determining the extent to which our techniques can be applied to alternative coding and contextbased compression schemes, and evaluating their performance.

ACKNOWLEDGMENT

Authors Evangelia Sitaridi and Kenneth Ross were partially supported by National Science Foundation grant IIS-1218222 and by an equipment gift from NVIDIA Corporation.

REFERENCES

- [1] P. Deutsch, "DEFLATE compressed data format specification version 1.3," RFC 1951 (Informational), IETF, may 1996.
- [2] E. Sitaridi, R. Mueller, T. Kaldewey, G. Lohman, and K. Ross, "Massively-parallel lossless data decompression," in ICPP, 2016.
- [3] J. Ziv and A. Lempel, "Compression of individual sequences via variable-rate coding," IEEE Trans. on Information Theory, vol. 24, no. 5, pp. 530-536, Sep 1978.
- [4] T. A. Welch, "A technique for high-performance data compression," Computer, vol. 17, no. 6, pp. 8-19, June 1984.
- [5] J. Ziv and A. Lempel, "A universal algorithm for sequential data compression," IEEE Trans. on Information Theory, vol. 23, no. 3, pp. 337-343, May 1977.
- [6] D. A. Huffman, "A method for the construction of minimum-redundancy codes," Proc. of the I.R.E., pp. 1098-1102, Sep 1952.
- [7] J. J. Rissanen, "Generalized Kraft inequality and arithmetic coding," IBM Journal of Research and Development, vol. 20, no. 3, pp. 198-
- [8] R. Williams, "An extremely fast Ziv-Lempel data compression algorithm," in Data Compression Conference, 1991. DCC '91., Apr 1991, pp. 362-371.
- [9] S. H. Gunderson, "Snappy a fast compressor/decompressor," https: //github.com/google/snappy, accessed: 2015-04-01.
- [10] Y. Collet, "LZ4-extremely fast compression," https://github.com/ Cyan4973/lz4, accessed: 2015-04-02.
- [11] M. Adler, "Parallel gzip," http://zlib.net/pigz/, accessed: 2015-04-02.

- [12] J. Gilchrist and Y. Nikolov, "Parallel BZIP2," http://compression.ca/ pbzip2/, accessed: 2015-04-02.
- [13] R. A. Patel, Y. Zhang, J. Mak, A. Davidson, and J. D. Owens, "Parallel lossless data compression on the GPU," in InPar, May 2012, p. 9.
- [14] M. Deo and S. Keely, "Parallel suffix array and least common prefix for the GPU," in PPoPP, 2013, pp. 197-206.
- [15] J. A. Edwards and U. Vishkin, "Parallel algorithms for Burrows-Wheeler compression and decompression," TCS, vol. 525, pp. 10 - 22, 2014.
- [16] L. Wang, S. Baxter, and J. D. Owens, "Fast parallel suffix array on the GPU," in Euro-Par, 2015, pp. 573-587.
- [17] A. Ozsoy and M. Swany, "CULZSS: LZSS lossless data compression on CUDA," in *CLUSTER*, 2011, pp. 403–411.
- [18] S. D. Agostino, "Speeding up parallel decoding of LZ compressed text on the PRAM EREW," in SPIRE, 2000, pp. 2-7.
- A. Ozsoy, D. M. Swany, and A. Chauhan, "Optimizing LZSS compression on GPGPUs," *FGCS*, vol. 30, pp. 170–178, 2014. [20] W. Fang, B. He, and Q. Luo, "Database compression on graphics
- processors," Proc. VLDB Endow., vol. 3, no. 1-2, pp. 670-680, 2010.
- [21] Xilinx, "GUNZIP/ZLIB/Inflate data decompression core," http:// www.xilinx.com/products/intellectual-property/1-79drsh.html, accessed:
- [22] M. S. Abdelfattah, A. Hagiescu, and D. Singh, "Gzip on a chip: High performance lossless data compression on FPGAs using OpenCL," in IWOCL, 2014, pp. 4:1-4:9.
- [23] E. A. Sitaridi, R. Mueller, and T. Kaldewey, "Parallel lossless compression using GPUs," in GPU Technology Conference GTC'13, 2013.
- M. Mahoney. Large text compression benchmark. [Online]. Available: http://mattmahoney.net/dc/enwik9.zip
- [25] UF sparse matrix collection. [Online]. Available: http://cise.ufl.edu/ research/sparse/MM/LAW/hollywood-2009.tar.gz
- [26] Y. Collet, "Zstandard-fast and efficient compression algorithm," https: //github.com/Cyan4973/zstd, accessed: 2015-04-02.