# Arbitrary *n*-Qubit State Transfer Using Coherent Control and Simplest Switchable Local Noise

Ville Bergholm,<sup>1,2,\*</sup> Frank K. Wilhelm,<sup>3,†</sup> and Thomas Schulte-Herbrüggen<sup>1,‡</sup>

<sup>1</sup>Dept. Chemistry, Technical University of Munich (TUM), D-85747 Garching, Germany

<sup>2</sup>Institute for Scientific Interchange Foundation (ISI), I-10126 Turin, Italy

<sup>3</sup>Institute for Theoretical Physics, University of Saarland, 66123 Saarbrücken, Germany

(Dated: November 13, 2017)

We study the reachable sets of open *n*-qubit quantum systems, the coherent parts of which are under full unitary control, with time-modulable Markovian noise acting on a single qubit as an additional degree of incoherent control. In particular, adding bang-bang control of amplitude damping noise (non-unital) allows the dynamic system to act transitively on the entire set of density operators. This means one can transform any initial quantum state into any desired target state. Adding switchable bit-flip noise (unital), on the other hand, suffices to explore all states majorised by the initial state. We have extended our open-loop optimal control package DYNAMO to also handle incoherent control so that these unprecedented reachable sets can systematically be exploited in experiments. We propose implementation by a GMon, a superconducting device with fast tunable coupling to an open transmission line, and illustrate how open-loop control with noise switching can accomplish all state transfers without the need for measurement-based closed-loop feedback schemes with a resettable ancilla.

PACS numbers: 03.67.-a, 03.67.Lx, 03.65.Yz, 03.67.Pp; 89.70.+c

Recently, dissipation was exploited for quantum state engineering [1, 2] so that evolution under constant noise leads to long-lived entangled fixed-point states. Earlier, Lloyd and Viola [3] showed that closed-loop feedback from one *resettable ancilla qubit* suffices to simulate any quantum dynamics of open systems. Both concepts were used to combine coherent dynamics with optical pumping on an ancilla qubit for dissipative preparation of entangled states [4] or quantum maps [5]. Clearly full control over the Kraus operators [6] or the environment [7] allows for interconverting arbitrary quantum states.

Manipulating quantum systems with high precision is paramount to exploring their properties for pioneering experiments, and also in view of new technologies [8, 9]. Superconducting qubits count among the most promising designs for implementing scalable quantum simulation and quantum information processing. Recently, *tunable couplers* were implemented for flux qubits, where the fast tunable-coupler-qubit design [10] devised in the Martinis group is called GMon [10–12]. Thus it is most desirable to extend the current toolbox of optimal control [13, 14] by incorporating dissipative control parameters.

In this letter, first we prove that it suffices to include as a new control parameter a single bang-bang switchable Markovian noise amplitude on one qubit (no ancilla) into an otherwise noiseless and coherently controllable network to increase the power of the dynamic system so that any target state can be reached from any initial state. We extend our numerical optimal control platform DYNAMO [14] by controls over Markovian noise sources. Then we illustrate implementation by a GMon with tunable coupling to an open transmission line. We demonstrate the initialisation, erasure and preparation steps [15] of quantum computing, as well as noise-assisted generation of maximally entangled states.

Theory. We treat the quantum Markovian master equation [16] of an *n*-qubit system as a bilinear control system  $(\Sigma)$ :

$$\dot{\rho}(t) = -(i\ddot{H}_u + \Gamma)\rho(t) \quad \text{and} \quad \rho(0) = \rho_0 \tag{1}$$

with  $H_u := H_0 + \sum_j u_j(t)H_j$  comprising the freeevolution Hamiltonian  $H_0$ , the control Hamiltonians  $H_j$  switched by piecewise constant control amplitudes  $u_j(t) \in \mathbb{R}$  and  $\hat{H}_u$  as the corresponding commutator superoperator. Take  $\Gamma$  to be of Lindblad form

$$\Gamma(\rho) := -\sum_{\ell} \gamma_{\ell}(t) \left( V_{\ell} \rho V_{\ell}^{\dagger} - \frac{1}{2} (V_{\ell}^{\dagger} V_{\ell} \rho + \rho V_{\ell}^{\dagger} V_{\ell}) \right), \quad (2)$$

where now  $\gamma_{\ell}(t) \in [0, \gamma_*]$  with  $\gamma_* > 0$  will be used as additional piecewise constant control parameters.

In the sequel we will consider mostly systems with a single Lindblad generator. In the *non-unital case* it is the Lindblad generator for *amplitude damping*,  $V_a$ , while in the *unital case* [17] it is the one for *bit flip*,  $V_b$ , defined as

$$V_a := \mathbb{1}_2^{\otimes (n-1)} \otimes |0\rangle \langle 1| \quad \text{and} \quad V_b := \mathbb{1}_2^{\otimes (n-1)} \otimes X/2 \ . \tag{3}$$

Here we follow the Lie-algebraic setting along the lines of [18–22]. As in [22], we say the control system on nqubits meets the condition for (weak) Hamiltonian controllability if the Lie closure under commutation is

$$\langle iH_0, iH_j \mid j = 1, \dots, m \rangle_{\mathsf{Lie}} = \mathfrak{su}(N) \text{ with } N := 2^n.$$
 (4)

<sup>\*</sup> ville.bergholm@iki.fi

<sup>&</sup>lt;sup>†</sup> fwm@lusi.uni-sb.de

<sup>&</sup>lt;sup>‡</sup> tosh@ch.tum.de

Now the reachable set  $\operatorname{reach}_{\Sigma}(\rho_0)$  is defined as the set of all states  $\rho(\tau)$  with  $\tau \geq 0$  that can be reached from  $\rho_0$ following the dynamics of  $\Sigma$ . If Eqn. (4) holds, without relaxation one can steer from any initial state  $\rho_0$  to any other state  $\rho_{\text{target}}$  with the same eigenvalues. In other words, for  $\gamma = 0$  the control system  $\Sigma$  acts transitively on the unitary orbit  $\mathcal{U}(\rho_0) := \{U\rho_0 U^{\dagger} | U \in SU(N)\}$  of the respective initial state  $\rho_0$ . This holds for any  $\rho_0$  in the set of all density operators, termed  $\mathfrak{pos}_1$  henceforth.

Under coherent control and constant noise ( $\gamma > 0$  nonswitchable) it is difficult to give precise reachable sets for general *n*-qubit systems that satisfy Eqn. (4) only upon including the system Hamiltonian ( $H_0$ ) [22, 23]. Based on seminal work by Uhlmann [24–26], majorisation criteria that are powerful if  $H_0$  is not needed to meet Eqn. (4) [27, 28] now just give upper bounds to reachable sets by inclusions. But with increasing number of qubits *n*, these inclusions become increasingly inaccurate and have to be replaced by Lie-semigroup methods as described in [23].

In the presence of *bang-bang switchable relaxation on* a single qubit in an *n*-qubit system, here we show that the situation improves significantly and one obtains the following results, both proven in the Supplement [29]:

**Theorem 1** (non-unital). Let  $\Sigma_a$  be an n-qubit bilinear control system as in Eqn. (1) satisfying Eqn. (4) for  $\gamma = 0$ . Suppose the n<sup>th</sup> qubit (say) undergoes amplitudedamping relaxation, the noise amplitude of which can be switched in time between two values as  $\gamma(t) \in \{0, \gamma_*\}$ with  $\gamma_* > 0$ . If the free evolution Hamiltonian H<sub>0</sub> is diagonal (e.g., Ising-ZZ type), and if there are no further sources of decoherence, then the control system  $\Sigma_a$  acts transitively on the set of all density operators  $\mathfrak{pos}_1$ , i.e.

$$\operatorname{reach}_{\Sigma_a}(\rho_0) = \mathfrak{pos}_1 \quad for \ all \ \rho_0 \in \mathfrak{pos}_1 \ , \tag{5}$$

where the closure is understood as the limit  $\gamma_* \tau \to \infty$ .

**Theorem 2** (unital). Let  $\Sigma_b$  be an n-qubit bilinear control system as in Eqn. (1) satisfying Eqn. (4) ( $\gamma = 0$ ) now with the n<sup>th</sup> qubit undergoing bit-flip relaxation with switchable noise amplitude  $\gamma(t) \in \{0, \gamma_*\}$ . If again the free evolution Hamiltonian  $H_0$  is diagonal (e.g., Ising), and if there are no further sources of decoherence, then (in the limit  $\gamma_*\tau \to \infty$ ) the reachable set to  $\Sigma_b$  explores all density operators majorised by the initial state  $\rho_0$ , i.e.

$$\operatorname{\mathfrak{reach}}_{\Sigma_b}(\rho_0) = \{ \rho \in \mathfrak{pos}_1 \, | \, \rho \prec \rho_0 \} \text{ for any } \rho_0 \in \mathfrak{pos}_1.$$
 (6)

The conditions for the drift Hamiltonian  $H_0$  in the theorems above can be relaxed. The details are given in the Supplement [29, App. A], along with the proofs. Moreover, in in the Supplement [29, App. B], the scenarios of Eqn. (3) are generalised to the Lindblad generator  $V_{\theta} := \begin{pmatrix} 0 & \cos(\theta/2) \\ \sin(\theta/2) & 0 \end{pmatrix} \text{ with } \theta \in [0, \frac{\pi}{2}] \text{ (or } \theta \in [0, \pi]).$ 

Before suggesting an experimental implementation of coherent control extended by simplest noise switching for a fast tunable-coupler-qubit design as devised in the Martinis group and called GMon [10–12], we show some basic features in simple illustrative models.

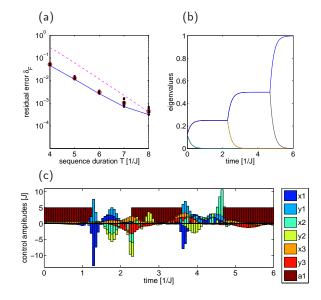


Figure 1. Cooling the max. mixed state  $\rho_{\rm th} = \frac{1}{8}\mathbf{1}$  to the ground state  $|000\rangle$  in a 3-qubit Ising-ZZ chain with controlled amplitude-damping noise on qubit one as in **Example 1**. (a) Quality versus total sequence duration  $\tau$ . The dashed line gives the upper bound from Eqn. (7), and the dots (red circles for averages) individual optimization runs with random initial sequences. Noise amplitudes were initialised in three distinct blocks of equal duration to help the optimisation towards an economic solution. (b) Evolution of the eigenvalues under the best of the  $\tau = 6/J$  solutions. This sequence (c) shows three relaxative periods with maximal noise amplitude  $\gamma_{a1}$  for transforming eigenvalues, while unitary actions governed by  $(u_{x\nu}, u_{y\nu})$  mainly take place in the intervals between. Each purely unitary segment is of the approximate duration 1/J, corresponding to the duration of a single isWAP.

Explorative Model Systems. To challenge our extended optimal control algorithm, we first consider two examples of state transfer where the target states are on the boundary of the respective reachable sets of the initial states, in other words, they can only be reached asymptotically  $(\gamma_* \tau \to \infty)$ . To illustrate Theorems 1 and 2, we then demonstrate noise-driven transfer (i) between random pairs of states under controlled amplitude damping noise and (ii) between random pairs of states satisfying  $\rho_{\text{target}} \prec \rho_0$  under controlled bit-flip noise in Examples 3 and 4.

In Examples 1–4, our system is an *n*-qubit chain with uniform Ising-ZZ nearest-neighbour couplings given by  $H_0 := \pi J \sum_k \frac{1}{2} Z_k Z_{k+1}$ , and piecewise constant x and y controls (that need not be bounded) on each qubit locally, so the control systems satisfy Eqn. (4). We add controllable noise (either amplitude-damping or bit flip) with amplitude  $\gamma(t) \in [0, \gamma_*]$  acting on one terminal qubit. In all the examples we set  $\gamma_* = 5J$ .

**Example 1.** Here, as for initialising a quantum computer [15], the task is to turn the high-*T* initial state  $\rho_{\text{th}} := \frac{1}{2^n} \mathbb{1}$  into the pure target state  $|00...0\rangle$  by unitary control and controlled amplitude damping. For *n* qubits,

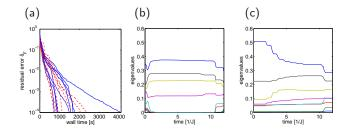


Figure 2. (a) Quality vs. computation time for state transfer between pairs ( $\rho_0$ ,  $\rho_{target}$ ) of random 3-qubit states using controlled amplitude-damping noise (solid) in addition to local unitary control. Same for random pairs ( $\rho_0$ ,  $\rho_{target}$ ) with  $\rho_{target} \prec \rho_0$  under controlled bit-flip noise (dashed). In both cases (a) shows the median of 9 optimisation runs for each of the eight random state pairs. Representative examples of evolution of the eigenvalues for an amplitude-damping transfer (b) and for a bit-flip transfer (c). In the former case, a typical feature is the initial zeroing of the smaller half of the eigenvalues while the larger half are re-distributed among themselves. Only at the very end are the smaller eigenvalues resurrected.

the task can be accomplished in an *n*-step protocol: let the noise act on each qubit q for the time  $\tau_q$  to populate the state  $|0\rangle\langle 0|$ , and permute the qubits between the steps. A linear chain requires  $\sum_{q=1}^{n} (q-1) = {n \choose 2}$  nearestneighbour SWAPs. Since all the intermediate states are diagonal, the SWAPs can be replaced with iSWAPs, each taking a time of  $\frac{1}{J}$  under the Ising-ZZ coupling. The residual Frobenius-norm error  $\delta_F$  is minimised when all the  $\tau_q$ are equal, giving  $\delta_{F_a}^2(\varepsilon) = 1-2\left(1-\frac{\varepsilon}{2}\right)^n + \left(1-\varepsilon+\frac{1}{2}\varepsilon^2\right)^n$ , where  $\varepsilon := e^{-\gamma_*\tau_n/n}$  and  $\tau_n := \sum_q \tau_q$ . Linearizing this expression and adding the time for the iSWAPs, the total duration  $\tau_a$  of this simple protocol as a function of  $\delta_F$ amounts (in first order) to

$$\tau_a \approx \binom{n}{2} \frac{1}{J} + \frac{n}{\gamma_*} \ln\left(\frac{\sqrt{n(n+1)}}{2\delta_{F_a}}\right). \tag{7}$$

Fig. 1 demonstrates that optimal control can outperform this simple scheme by parallelising part of the unitary transfer with the amplitude-damping driven 'cooling' steps. Interestingly, the initialisation task can still be accomplished to a good approximation when unavoidable constant dephasing noise on all the three qubits is added, as shown in the Supplement [29, App. E].

**Example 2.** In turn, consider 'erasing' the pure initial state  $|00...0\rangle$  to the high-*T* state  $\rho_{\rm th}$ . Under controlled amplitude damping, this can be accomplished exactly, each round splitting the populations in half with a total time of  $\tau'_a = \binom{n}{2} \frac{1}{J} + \frac{n}{\gamma_*} \ln(2)$ . However, with *bit-flip noise* this transfer can only be obtained asymptotically. One may use a similar *n*-step protocol as in the previous example, this time approximately erasing each qubit to a state proportional to 1. Again, optimal control greatly outperforms this simple scheme. Results and details are shown in the Supplement [29, App. E].

**Example 3.** We illustrate transitivity under controlled amplitude damping on one qubit plus general unitary control by transfers between pairs of random 3-qubit density operators. Fig. 2(a) shows the algorithm to converge well to  $\delta_F = 10^{-4}$ . As shown in Fig. 2(b), the best sequences seem to zero the smaller half of the eigenvalues as soon as possible just to revive them in the very end after the larger half has been balanced among themselves.

**Example 4.** Similarly allowing for controlled bit-flip noise on one qubit plus general unitary control, we address the transfer between arbitrary pairs of 3-qubit density operators with  $\rho_{\text{target}} \prec \rho_0$ . Fig. 2(a) again illustrates the good convergence of the algorithm. Many of these profiles exhibit "terraces" which could indicate local quasi-optima. The unital case may be harder to optimise in general: (1) the majorisation condition entails that a suboptimal transfer made early in the sequence cannot be outbalanced later in the control sequence; it can only be mended in a following iteration; (2) the necessity for simultaneous decoupling (like Trotterisation in the proof of Thm. 2) adds to the hardness of the optimisation.

In the Supplement [29, App. E] we add as final formal issue **Example 5** showing how to drive a system consisting of four trapped ion qubits coherently controlled by lasers as reported in [4] from the high-*T* initial state  $\rho_{\text{th}} := \frac{1}{2^n} \mathbb{1}$  to the pure entangled target state  $|\text{GHZ}_4\rangle = \frac{1}{\sqrt{2}}(|0000\rangle + |1111\rangle)$ . In contrast to [4], where the protocol resorts to an ancilla qubit to be added (following [3]) for a measurement-based circuit on the 4 + 1 system, we can do without the ancilla qubit by making just the terminal qubit subject to controlled amplitudedamping.

#### Suggested Experimental Implementation.

Superconducting charge and flux qubits have gone through various iterations of designs leading to transmons [30, 31], i.e. weakly anharmonic oscillator whose energy spectrum is insensitive to slow charge noise. For circuit QED, the coupling element is a spatially distributed resonator and qubits are frequency-tuned relative to it. Tunable couplers were implemented for flux qubits [32–37].

The *fast* tunable-coupler-qubit design devised in the Martinis group is called GMon [10–12] allowing to implement tunable couplings with similar parameters between qubits and between transmission lines [10] (one of them open). Thus there is no reason why the same should not work between a line and a qubit. Recently, the GMon has solved a lot of technological challenges, rendering it an effective tunable-coupling strategy between qubits and resonators (see also Refs. [38, 39]).

In the Supplement [29, App. C] we give a detailed derivation how this fast tunable coupling to an open transmission line can be used to experimentally implement switchable amplitude damping noise well within the Markov approximation. We discuss the weak-coupling limit as well as the singular-coupling limit and describe

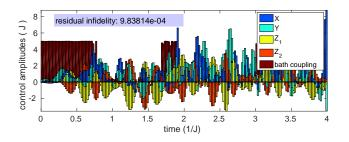


Figure 3. Sequence of coherent controls and bath-couplings for transfer from the maximally mixed state  $\rho_{\rm th} = \frac{1}{9}\mathbf{1}$  to a PPT-entangled 2-qutrit state [40] in a device of two coupled GMons [10–12] with a geometrized J coupling of  $4 \times 40$  MHz. Switchable amplitude-damping noise is implemented by a tunable coupling to an open transmission line. Coherent controls amount to joint x and y pulses on both GMon qutrits, while z pulses can be performed individually. The sequence shows noise controls close to bang-bang in parallel to the unitary actions.

scenarios ensuring that the Lamb-shift Hamiltonian term induced by switching on the noise commutes with the drift Hamiltonian  $H_0$ , and thus does not compromise Theorems 1 and 2.

Fig. 3 shows how the fast tunable coupling to an open transmission line can be used as variable coupling to a cold bath (with Boltzmann factor  $10^{-3}$ ) in parallel with coherent controls on the two coupled GMon qutrits for state transfer such as going from the maximally mixed state to a PPT-entangled state [40]. In the Supplement [29, App. C] we add further numerical results showing how initialisation to the ground state, erasure, and preparation of a GHZ-type state can be implemented likewise.

Discussion. By unitary controllability, we may diagonalise the initial and the target states. So transferring a diagonal initial state into a diagonal target state can be considered as the normal form of the state-transfer prob*lem.* It can be treated analytically, because it is easy to separate dissipation-driven changes of eigenvalues from unitary coherent actions of *permuting eigenvalues* and decoupling drift Hamiltonians. Now the difference between optimising amplitude-damping non-unital transfer (as in Thm. 1) and bit-flip unital transfer (as in Thm. 2) becomes evident: In the non-unital case, transitive action on the set of all density operators clearly helps to escape from suboptimal intermediate control sequences during the optimisation. Yet in the unital case, the majorisation condition  $\rho_{\text{target}} \prec \rho(t) \prec \rho_0$  for all  $0 \leq t \leq \tau$ and the boundary conditions  $\rho(0) = \rho_0$ ,  $\rho(\tau) = \rho_{\text{target}}$ (at worst for  $\gamma_* \tau \to \infty$ ) explain potential algorithmic traps: one may easily arrive at an intermediate state  $\rho_m(t) \prec \rho_0$  that comes closer to the target state, but will never reach it as it fails to meet the reachability condition  $\rho_{\text{target}} \prec \rho_m(t)$ .

One may contrast our method with the closed-loop control method in [3] originally designed for quantummap synthesis using projective measurement of a coupled resettable ancilla qubit plus full unitary control to enact arbitrary quantum operations (including state transfers), with Markovian evolution as the infinitesimal limit. Applied to state transfer, the present method instead relies on a switchable local Markovian noise source and requires *neither measurement nor an ancilla* [41].

Outlook. We have proven that by adding as a new control parameter bang-bang switchable Markovian noise on just one system qubit, an otherwise coherently controllable *n*-qubit network can explore unprecedented reachable sets: in the case of amplitude-damping noise (or any noise process in its unitary equivalence class, with compatible drift) one can convert any initial state  $\rho_0$  into any target state  $\rho_{\text{target}}$ , while under switchable bit-flip noise (or any noise process unitarily equivalent) one can transfer any  $\rho_0$  into any target  $\rho_{\text{target}} \prec \rho_0$  majorised by the initial state. These results have been further generalised and compared to equilibrating the system with a finite-temperature bath.

To our knowledge, this is the first time these features have been systematically explored as *open-loop* control problems and solved in a minimal setting by coherent local controls and bang-bang modulation of a single *local* Markovian noise source. For *state transfer*, our open-loop protocol ensures full state controllability and it is as powerful as the closed-loop measurement-based feedback scheme in [3]. So (in contrast to quantum-map synthesis, cf. [29, App. G]) it can simplify many experimental implementations of quantum state transfer and simulation.

Conclusions. We have extended our optimal-control platform DYNAMO [14] by controls over Markovian noise amplitudes in an otherwise coherently controllable system. For proof of principle, we demonstrated the initialisation step of quantum computing (i.e. the transfer from the high-T state to the pure zero-state [15]), state erasure, and the interconversion of random pairs of mixed states. At finite temperatures, combining coherent and incoherent controls supersedes algorithmic cooling [42]. We then proposed an experimental implementation of switchable noise by tunable coupling to an open transmission line in a GMon superconducting device. Along these lines, we anticipate that our approach of combining coherent with simplest incoherent controls will pave the way to many other applications.

For instance, bit flips may be induced by external random processes and amplitude damping may be mimicked by pumping. If needed to facilitate experimental implementation, our algorithm can be made to separate dissipative and unitary evolution. Otherwise, the algorithm parallelises coherent and incoherent controls to an extent usually going beyond analytical tractability.

# ACKNOWLEDGMENTS

We wish to thank Daniel Lidar, Lorenza Viola, Jens Siewert, and Alexander Pechen for useful comments mainly on the relation to their works. This research was supported by the EU projects SIQS and QUAINT, exchange with COQUIT, by *Deutsche Forschungsgemeinschaft* in SFB 631 and FOR 1482, and by the excellence network of Bavaria (ENB) through EXQM. Appendix A contains the proofs for Theorems 1 and 2.

In Appendix B we generalize our setting to finite-temperature systems.

In Appendix C we propose a concrete experimental implementation of our noise control method in the setting of a GMon coupled to an open transmission line [10-12].

Appendix D explains how DYNAMO handles incoherent controls.

We present some further numerical optimization results in Appendix E.

Appendix F gives a constructive scheme for transferring any diagonal initial state into any diagonal target state majorized by the initial state applying the classical work of Hardy Littlewood, and Pólya.

In Appendix G we discuss implications of our work on current notions of controllability and transitivity in Markovian maps.

#### Appendix A: Proofs of the Main Theorems and Generalising Remarks

**Theorem 1.** Let  $\Sigma_a$  be an n-qubit bilinear control system as in Eqn. (1) of the main text satisfying Eqn. (4) for  $\gamma = 0$ . Suppose the n<sup>th</sup> qubit (say) undergoes (non-unital) amplitude-damping relaxation by  $V_a := \begin{pmatrix} 0 & 1 \\ 0 & 0 \end{pmatrix}$ , the noise amplitude of which can be switched in time between two values as  $\gamma(t) \in \{0, \gamma\}$  with  $\gamma > 0$ . If the free evolution Hamiltonian  $H_0$ , e.g., of Ising-ZZ type (and the Lamb-shift term  $H_{LS}$ ) are diagonal, and if there are no further sources of decoherence, then the system  $\Sigma_a$  acts transitively on the set of all density operators  $\mathfrak{pos}_1$ :

$$\operatorname{\mathfrak{reach}}_{\Sigma_a}(\rho_0) = \mathfrak{pos}_1 \quad \text{for all } \rho_0 \in \mathfrak{pos}_1 , \tag{A1}$$

where the closure is understood as the limit  $\gamma \tau \rightarrow \infty$ .

*Proof.* We keep the proofs largely constructive. By unitary controllability  $\rho_0$  may be made diagonal, with  $r_0 := \sigma(\rho_0)$ . Since a diagonal  $\rho$  commutes with a diagonal free evolution Hamiltonian  $H_0$ , the evolution under noise and coupling remains purely diagonal. The evolution of the vector of diagonal elements follows

$$r(t) = R_a(t) r_0 := \left[ \mathbb{1}_2^{\otimes (n-1)} \otimes \begin{pmatrix} 1 & 1-\varepsilon \\ 0 & \varepsilon \end{pmatrix} \right] r_0, \tag{A2}$$

where  $\varepsilon := e^{-\gamma t}$  and  $R_a(t)$  is by construction a stochastic matrix. With the noise switched off, full unitary control includes arbitrary permutations of the diagonal elements. Any of the pairwise relaxative transfers between diagonal elements  $\rho_{ii}$  and  $\rho_{jj}$  (with  $i \neq j$ ) lasting a total time of  $\tau$  can be neutralised by permuting  $\rho_{ii}$  and  $\rho_{jj}$  after a time

$$\tau_{ij} := \frac{1}{\gamma} \ln \left( \frac{\left(\rho_{ii}/\rho_{jj}\right) e^{\gamma\tau} + 1}{\left(\rho_{ii}/\rho_{jj}\right) + 1} \right) \tag{A3}$$

and letting the system evolve under noise again for the remaining time  $\tau - \tau_{ij}$ . Thus with  $2^{n-1} - 1$  such switches all but the one desired transfer can be neutralised. As  $\rho(t)$  remains diagonal under all permutations, relaxative and coupling processes, one can obtain any state of the form

$$\rho(t) = \text{diag}(\dots, [\rho_{ii} + \rho_{jj} \cdot (1 - e^{-\gamma t})]_{ii}, \dots, [\rho_{jj} \cdot e^{-\gamma t}]_{jj}, \dots).$$
(A4)

Sequences of such transfers between single pairs of eigenvalues  $\rho_{ii}$  and  $\rho_{jj}$  and their permutations then generate (for  $\gamma \tau \to \infty$ ) the entire set of all diagonal density operators  $\Delta \subset \mathfrak{pos}_1$ . By unitary controllability one gets all the unitary orbits  $\mathcal{U}(\Delta) = \mathfrak{pos}_1$ . Hence the result.

**Theorem 2.** Let  $\Sigma_b$  be an n-qubit bilinear control system as in Eqn. (1) of the main text satisfying Eqn. (4) now with the n<sup>th</sup> qubit (say) undergoing (unital) bit-flip relaxation with  $V_b := \frac{1}{\sqrt{2}} \begin{pmatrix} 0 & 1 \\ 1 & 0 \end{pmatrix}$  with switchable noise amplitude  $\gamma(t) \in \{0, \gamma\}$ . If the free evolution Hamiltonian  $H_0$ , e.g., of Ising-ZZ type (and the Lamb-shift term  $H_{LS}$ ) are diagonal, and if there are no further sources of decoherence, then in the limit  $\gamma \tau \to \infty$  the reachable set to  $\Sigma_b$  explores all density operators majorised by the initial state  $\rho_0$ , i.e.

$$\mathfrak{reach}_{\Sigma_b}(\rho_0) = \{ \rho \in \mathfrak{pos}_1 \mid \rho \prec \rho_0 \} \text{ for any } \rho_0 \in \mathfrak{pos}_1 .$$
(A5)

*Proof.* Again start by unitarily diagonalizing the initial state, with  $r_0 := \sigma(\rho_0)$ . The evolution under the noise remains diagonal following

$$r(t) = R_b(t) r_0 := \left[ \mathbb{1}_2^{\otimes (n-1)} \otimes \frac{1}{2} \begin{pmatrix} (1+\varepsilon) & (1-\varepsilon) \\ (1-\varepsilon) & (1+\varepsilon) \end{pmatrix} \right] r_0,$$
(A6)

$$U_{12} := \mathbf{1}_2 \oplus R^{\oplus 2^{n-1} - 1},\tag{A7}$$

where  $R = e^{-\frac{\pi}{2}Y/2}$  is a  $\pi/2$  rotation around the y axis, to obtain  $\rho' := U_{12}\rho U_{12}^{\dagger}$ . Then the relaxation acts as a T-transform [43] on the first two eigenvalues of  $\rho'$ , while leaving the others invariant.

Yet the protected subspaces have to be decoupled from the free evolution Hamiltonian  $H_0$  and the Lamb-shift term  $H_{LS}$  (both assumed diagonal). Any diagonal  $(H_0 + H_{LS})$  decomposes as  $H_0 + H_{LS} =: H_{0,1} \otimes \mathbb{1}_2 + H_{0,2} \otimes Z$ , where  $H_{0,1}$  and  $H_{0,2}$  are again diagonal. The first term commutes with  $\rho'$  and can thus be neglected. The second term can be sign-inverted using  $\pi$ -pulses in the x-direction on the noisy qubit,

$$(\mathbf{1} \otimes e^{i\pi X/2})e^{-t(\Gamma+i\hat{H}_{0,2}\otimes Z)}(\mathbf{1} \otimes e^{-i\pi X/2}) = e^{-t(\Gamma-i\hat{H}_{0,2}\otimes Z)},$$
(A8)

which also leave the bit-flip noise generator invariant. Thus  $H_0$  and the Lamb-shift term  $H_{LS}$  may be fully decoupled in the Trotter limit:

$$\lim_{k \to \infty} \left( e^{-\frac{t}{2k}(\Gamma + i\hat{H}_{0,2} \otimes Z)} e^{-\frac{t}{2k}(\Gamma - i\hat{H}_{0,2} \otimes Z)} \right)^k = e^{-t\Gamma} .$$
(A9)

By combining permutations of diagonal elements with selective pairwise averaging by relaxation, any T-transform of  $\rho$  [44] can be obtained in the limit  $\gamma \tau \to \infty$ :

$$\rho(t) = \operatorname{diag}\left(\dots, \frac{1}{2}[\rho_{ii} + \rho_{jj} + (\rho_{ii} - \rho_{jj}) \cdot e^{-\gamma t}]_{ii}, \dots, \frac{1}{2}[\rho_{ii} + \rho_{jj} + (\rho_{jj} - \rho_{ii}) \cdot e^{-\gamma t}]_{jj}, \dots\right).$$
(A10)

Now recall that a vector  $y \in \mathbb{R}^N$  majorises a vector  $x \in \mathbb{R}^N$ , denoted  $x \prec y$ , if and only if there is a doubly stochastic matrix D with x = Dy, where D is a product of at most N-1 such T-transforms (e.g., Thm. B.6 in [45] or Thm. II.1.10 in [46]). The decomposition into T-transforms is essential, because *not every* doubly stochastic matrix can be written as a product of T-transforms [45]. Actually, by the work of Hardy, Littlewood, and Pólya [47] this sequence of T-transforms is constructive [45, p32] as will be made use of later. Thus in the limit  $\gamma \tau \to \infty$  all diagonal vectors  $r \prec r_0$  can be reached and hence by unitary controllability all the states  $\rho \prec \rho_0$ .

Finally, to see that one cannot go beyond the states majorised by the initial state, observe that controlled unitary dynamics combined with bit-flip relaxation is still completely positive, trace-preserving and *unital*. Thus it takes the generalised form of a *doubly-stochastic linear map*  $\Phi$  in the sense of Thm. 7.1 in [48], which for any hermitian matrix A ensures  $\Phi(A) \prec A$ . Hence (the closure of) the reachable set is indeed confined to  $\rho \prec \rho_0$ .

A physical system coupled to its environment can be described using a Markovian master equation in certain parameter regions, most notably in the weak-coupling limit. In the standard derivation (see Appendix B 2 and Ch. 3.3 in [49]) the real part of the Fourier transform of the bath correlation function enters the Lindbladian dissipator  $\Gamma$ , while the imaginary part induces a Lamb-shift term  $H_{\rm LS}$  to the system Hamiltonian. The Lamb shift is always switched alongside with the dissipation  $\Gamma$  with their ratio constant. Since  $H_{\rm LS}$  always commutes with  $H_0$  they may be simultaneously diagonalized [49, Eqn. (3.142)]). Hence, the presence of a Lamb shift of this type does not affect the validity the above two theorems.

The conditions for the drift Hamiltonian  $H_0$  in theorems above can be relaxed to the following generalisations. Any free evolution Hamiltonian  $H_0$  (and a Lamb-shift term  $H_{LS}$  commuting with it) may be diagonalised by a unitary transformation:  $H_0 + H_{LS} = U(H_0^{\text{diag}} + H_{LS}^{\text{diag}})U^{\dagger}$ . The same transformation U, when applied to the Lindblad generator V, yields a new Lindblad generator  $V' := UVU^{\dagger}$ . If V satisfies Theorem 1 or 2 with any diagonal free evolution Hamiltonian, then V' will satisfy them with  $H_0$ . Degenerate eigenvalues of  $H_0 + H_{LS}$  yield some freedom in choosing U which, together with arbitrary permutations, may be used to make V' simpler to implement (e.g. local).

Moreover, the theorems above are stated under very mild conditions. So

- 1. the theorems hold a forteriori if the noise amplitude is not only a bang-bang control  $\gamma(t) \in \{0, \gamma\}$ , but may vary in time within the entire interval  $\gamma(t) \in [0, \gamma]$ , the use of which will be demonstrated in more complicated cases elsewhere;
- 2. the theorems are stated independent of the choice of  $\gamma > 0$ ; however, for the Born-Markov approximation to hold such as to give a Lindblad master equation,  $\gamma$  may have to be limited according to the considerations in App. B.3 (vide infra); note that the theorems hold in particular also for  $\gamma$  sufficiently small to ensure adiabaticity [50];

8

- 3. if several qubits come with switchable noise of the same type (unital or non-unital), then the (closures of the) reachable sets themselves do not alter, yet the control problems can be solved more efficiently;
- 4. a single switchable non-unital noise process equivalent to amplitude damping on top of switchable unital ones suffices to make the system act transitively;
- 5. for systems with non-unital switchable noise equivalent to amplitude damping, the (closure of the) reachable set under non-Markovian conditions cannot grow, since it already encompasses the entire set of density operators (see Sec. G)—yet again the control problems may become easier to solve efficiently;
- 6. likewise in the unital case, the reachable set does not grow under non- Markovian conditions, since the Markovian scenario already explores all interconversions obeying the majorisation condition (see also Sec. G);
- 7. the same arguments hold for a *coded logical subspace* that is unitarily fully controllable and coupled to a single physical qubit undergoing switchable noise.

## Appendix B: Generalisation of Noise Generators and Their Relation to Coupling to Finite-Temperature Baths

In this section, we proceed in three steps before suggesting an experimental implementation of unitary control extended by (simplest) noise-switching:

- (1) In a formal step, we allow for more general Lindblad terms,
- (2) in a more physical step, we express dissipation by coupling to a bosonic (or fermionic) bath of finite temperature,
- (3) we examine the (weakest) conditions for obtaining a Lindblad master equation (a) in the Born-Markov approximation and (b) in the singular coupling limit such that the respective Lamb-shift terms commute with the system Hamiltonian.

## 1. Generalised Lindblad Terms

The noise scenarios of the above theorems can be generalised to the Lindblad term  $V_{\theta} := \begin{pmatrix} 0 & \cos(\theta/2) \\ \sin(\theta/2) & 0 \end{pmatrix}$  with  $\theta \in [0, \pi/2]$ . The Lindbladian and its exponential are now given by

$$\Gamma(\theta) = \begin{pmatrix} \sin^2(\frac{\theta}{2}) & 0 & 0 & -\cos^2(\frac{\theta}{2}) \\ 0 & \frac{1}{2} & -\frac{1}{2}\sin(\theta) & 0 \\ 0 & -\frac{1}{2}\sin(\theta) & \frac{1}{2} & 0 \\ -\sin^2(\frac{\theta}{2}) & 0 & 0 & \cos^2(\frac{\theta}{2}) \end{pmatrix}$$
 and (B1)

$$e^{-\gamma t \,\Gamma(\theta)} = \begin{pmatrix} 1 - (1 - \varepsilon) \sin^2(\frac{\theta}{2}) & 0 & 0 & (1 - \varepsilon) \cos^2(\frac{\theta}{2}) \\ 0 & \sqrt{\varepsilon} \cosh(\frac{\gamma t}{2} \sin(\theta)) & \sqrt{\varepsilon} \sinh(\frac{\gamma t}{2} \sin(\theta)) & 0 \\ 0 & \sqrt{\varepsilon} \sinh(\frac{\gamma t}{2} \sin(\theta)) & \sqrt{\varepsilon} \cosh(\frac{\gamma t}{2} \sin(\theta)) & 0 \\ (1 - \varepsilon) \sin^2(\frac{\theta}{2}) & 0 & 0 & 1 - (1 - \varepsilon) \cos^2(\frac{\theta}{2}) \end{pmatrix}$$
(B2)

with  $\varepsilon := e^{-\gamma t}$ . The eigenvalues of  $\Gamma(\theta)$  are  $\{0,1\}$  for the diagonal block and  $\frac{1}{2}(1 \pm |\sin(\theta)|)$  for the off-diagonal block. Choosing the initial state diagonal, the action on a diagonal vector of an *n*-qubit state takes the following form that

can be decomposed into a convex sum of a pure amplitude-damping part and a pure bit-flip part (cf. Eqs. (A2),(A6)):

$$R_{\theta}(t) = \mathbb{1}_{2}^{\otimes (n-1)} \otimes \left[ \cos(\theta) \begin{pmatrix} 1 & (1-\varepsilon) \\ 0 & \varepsilon \end{pmatrix} + (1-\cos(\theta)) \frac{1}{2} \begin{pmatrix} (1+\varepsilon) & (1-\varepsilon) \\ (1-\varepsilon) & (1+\varepsilon) \end{pmatrix} \right]$$
(B3)

In order to limit the entire dissipative action over some fixed time  $\tau$  to the first two eigenvalues (as in Thm. 1), one may switch again as in Eqn. (A3) after a time

$$\tau_{ij}(\theta) := \frac{1}{\gamma} \ln \left( \frac{e^{\gamma \tau} \left( \frac{\rho_{ii}}{\rho_{jj}} - \tan^2(\frac{\theta}{2}) \right) + \left( 1 - \tan^2(\frac{\theta}{2}) \frac{\rho_{ii}}{\rho_{jj}} \right)}{\left( 1 - \tan^2(\frac{\theta}{2}) \right) \left( \frac{\rho_{ii}}{\rho_{jj}} + 1 \right)} \right) = \frac{1}{\gamma} \ln \left( \frac{e^{\gamma \tau} \left( \frac{\rho_{ii}}{\rho_{jj}} b - 1 \right) + \left( b - \frac{\rho_{ii}}{\rho_{jj}} \right)}{\left( b - 1 \right) \left( \frac{\rho_{ii}}{\rho_{jj}} + 1 \right)} \right) \quad . \tag{B4}$$

$$\tan^2(\frac{\theta}{2}) \le \frac{\rho_{ii}}{\rho_{jj}} \le \cot^2(\frac{\theta}{2}) . \tag{B5}$$

If  $\theta \neq \frac{\pi}{2}$ , the noise qubit has the unique fixed-point state

$$\rho_{\infty}(\theta) = \begin{pmatrix} \cos^2(\frac{\theta}{2}) & 0\\ 0 & \sin^2(\frac{\theta}{2}) \end{pmatrix} .$$
(B6)

We notice that the parameter  $\theta$  corresponds to the inverse temperature

$$\beta(\theta) = \frac{2}{-\hbar\omega} \operatorname{artanh} \left(\delta(\theta)\right) \quad \text{with} \quad \delta(\theta) := \cos(\theta) \;. \tag{B7}$$

Thus the relaxation by the single Lindblad term  $V_{\theta}$  shares the fixed point with equilibrating the system via the noisy qubit with a local bath of temperature  $\beta(\theta)$ . As limiting cases, pure amplitude damping ( $\theta = 0$ ) is brought about by a bath of zero temperature, while pure bit-flip ( $\theta = \frac{\pi}{2}$ ) shares the fixed point with the infinite-temperature limit. See Sec. B 2 for the relation to physical heat baths.

Whereas in a single-qubit system with unitary control and bang-bang switchable noise generator  $V_{\theta}$  it is straightforward to see that one can (asymptotically) reach all states with purity less or equal to the larger of the purities of the initial state  $\rho_0$  and  $\rho_{\infty}(\theta)$  (a special case also treated in [51]),

$$\operatorname{\mathfrak{reach}}_{\operatorname{1qubit},\Sigma_{\theta}}(\rho_0) = \{\rho \mid \rho \prec \rho_0\} \cup \{\rho' \mid \rho' \prec \rho_{\infty}(\theta)\},$$
(B8)

the situation for  $n \ge 2$  qubits is more involved: relaxation of a diagonal state can only be limited to a single pair of eigenvalues if all the remaining ones can be arranged in pairs each satisfying Eqn. (B5).

However, Eqn. (B5) poses no restriction in an important special case, i.e. the task of cooling: starting from the maximally mixed state, optimal control protocols with period-wise relaxation by  $V_{\theta}$  interspersed with unitary permutation of diagonal density operator elements clearly include the partner-pairing approach [42] to algorithmic cooling with bias  $\delta(\theta)$  defined in Eqn. (B7) as long as  $0 \le \theta < \frac{\pi}{2}$ . Note that this type of algorithmic cooling proceeds also just on the diagonal elements of the density operator, but it involves no transfers limited to a single pair of eigenvalues. Let  $\rho_{\delta}$  define the state(s) with highest asymptotic purity achievable by partner-pairing algorithmic cooling with bias  $\delta$ . As the pairing algorithm is just a special case of unitary evolutions plus relaxation brought about by  $V_{\theta}$ , one arrives at

$$\overline{\operatorname{reach}}(\rho_0) \supseteq \overline{\operatorname{reach}}(\rho_\delta) \quad \text{for any } \rho_0 , \qquad (B9)$$

because any state  $\rho_0$  can clearly be made diagonal to evolve into a fixed-point state obeying Eqn. (B5), from whence the purest state  $\rho_{\delta}$  can be reached by partner-pairing cooling.

To see this in more detail, note that a (diagonal) density operator  $\rho_{\theta}$  of an *n*-qubit system is in equilibrium with a bath of inverse temperature  $\beta(\theta)$  coupled to its terminal qubit, if the pairs of consecutive eigenvalues satisfy

$$\frac{\rho_{ii}}{\rho_{i+1,i+1}} = \frac{1}{\tan^2(\theta/2)} \quad \text{for all odd } i < 2^n .$$
(B10)

Hence (for  $\theta \neq \pi/2$ ) such a  $\rho_{\theta}$  is indeed a fixed point under uncontrolled drift, i.e. relaxation by  $V_{\theta}$  and evolution under a diagonal Hamiltonian  $H_0$  thus extending Eqn. (B6) to *n* qubits. Now, if (say) the first pair of eigenvalues is inverted by a selective  $\pi$  pulse (which can readily be realized by unitary controls with relaxation switched off), a subsequent evolution under the drift term only affects the first pair of eigenvalues as

$$R_{\theta}(t) \begin{pmatrix} \sin^{2}(\frac{\theta}{2}) \\ \cos^{2}(\frac{\theta}{2}) \end{pmatrix} = \begin{bmatrix} 1 - (1 - \varepsilon)\sin^{2}(\frac{\theta}{2}) & (1 - \varepsilon)\cos^{2}(\frac{\theta}{2}) \\ (1 - \varepsilon)\sin^{2}(\frac{\theta}{2}) & 1 - (1 - \varepsilon)\cos^{2}(\frac{\theta}{2}) \end{bmatrix} \begin{pmatrix} \sin^{2}(\frac{\theta}{2}) \\ \cos^{2}(\frac{\theta}{2}) \end{pmatrix}$$
$$= \begin{pmatrix} \cos^{2}(\frac{\theta}{2}) + \varepsilon(\sin^{2}(\frac{\theta}{2}) - \cos^{2}(\frac{\theta}{2})) \\ \sin^{2}(\frac{\theta}{2}) - \varepsilon(\sin^{2}(\frac{\theta}{2}) - \cos^{2}(\frac{\theta}{2})) \end{pmatrix} = \begin{bmatrix} \varepsilon & (1 - \varepsilon) \\ (1 - \varepsilon) & \varepsilon \end{bmatrix} \begin{pmatrix} \sin^{2}(\frac{\theta}{2}) \\ \cos^{2}(\frac{\theta}{2}) \end{pmatrix}.$$
(B11)

In other words, the evolution then acts as a *T*-transform on the first eigenvalue pair. Since the switching condition Eqn. (B5) is fulfilled at any time, all *T*-transformations with  $\varepsilon \in [0, 1]$  on the first pair of eigenvalues can be obtained and preserved during transformations on subsequent eigenvalue pairs.

Hence from any diagonal fixed-point state  $\rho_{\theta}$  (including  $\rho_{\delta}$  as a special case), those other diagonal states (and their unitary orbits) can be reached that arise by pairwise *T*-transforms *only* as long as the remaining eigenvalues can be arranged such as to fulfill the stopping condition Eqn. (B5). Suffice this to elucidate why for  $n \geq 2$  a fully detailed determination of the asymptotic reachable set in the case of unitary control plus a single switchable  $V_{\theta}$  on one qubit is more involved. This will be made more explicit in Theorem 3 of the following section.

# 2. Bosonic (or Fermionic) Heat Baths

Here we discuss coupling to general heat baths: while the physically relevant scenario usually pertains to bosonic baths, fermionic ones can formally be handled analogously. Note that realistic baths composed of fermions at low energies typically consist of fermions being excited and de-excited rather than created or destroyed. These excitations are (hardcore) bosons and thus fall under the Bose case [52, 53]. For this reason, we focus on bosonic baths in later applications.

#### Bath model

We assume an ohmic bosonic (or fermionic) heat bath with the Hamiltonian

$$H_{\text{bath}} := \int_0^\infty \,\mathrm{d}\omega \,\omega \left( b_\omega^\dagger b_\omega + \frac{1}{2} \right) \,. \tag{B12}$$

The bath coupling operator is

$$B = \int_0^\infty d\omega \sqrt{J(\omega)} (b_\omega + b_\omega^{\dagger}), \qquad (B13)$$

where  $J(\omega) = \omega f(\frac{\omega}{\omega_{\text{cut}}})$  describes the ohmic spectral density of the bath, and  $f(x) = (1 + x^2)^{-1}$  is a smooth cutoff function. The bath correlation function in the interaction picture generated by  $H_{\text{bath}}$  is now

$$\langle B(s)B(0)\rangle = \int_0^\infty d\omega \int_0^\infty d\omega' \sqrt{J(\omega)J(\omega')} \langle \left(e^{-i\omega s}b_\omega + e^{i\omega s}b_\omega^\dagger\right) \left(b_{\omega'} + b_{\omega'}^\dagger\right) \rangle$$

$$= \int_0^\infty d\omega J(\omega) \left((1+n(\omega))e^{-i\omega s} + n(\omega)e^{i\omega s}\right),$$
(B14)

where  $n(\omega) = (e^{\beta\hbar\omega} \mp 1)^{-1}$  is the Planck (Fermi) function, and  $\beta = \frac{1}{k_B T_b}$  the inverse temperature of the bath. Fourier transforming the bath correlation function and then dividing it into hermitian and skew-hermitian parts,

$$C(\omega) = \int_0^\infty ds \, e^{is\omega} \langle B(s)B(0) \rangle = \frac{1}{2}\gamma(\omega) + iS(\omega), \tag{B15}$$

we obtain

$$\gamma(\omega) = \int_{-\infty}^{\infty} ds \, e^{is\omega} \langle B(s)B(0) \rangle. \tag{B16}$$

For a reasonable bath like the stationary Kubo-Martin-Schwinger (KMS) thermal state, we have

$$\gamma(-\omega) = e^{-\beta\hbar\omega}\gamma(\omega). \tag{B17}$$

The dissipation rates are given by

$$\gamma(\omega) = 2\pi (1 \pm n(\omega)) |\omega| f(|\omega|/\omega_{\rm cut}) Q(\omega), \tag{B18}$$

with  $Q(\omega) = \operatorname{sgn}(\omega)$  for bosons and  $Q(\omega) = 1$  for fermions.

11

### Physical Derivation of the Example Ising Control System

Assume a system consisting of a chain of qubits with Ising-ZZ coupling, with each qubit driven individually. The kth qubit Hamiltonian is (setting  $\hbar = 1$ )

$$H_k = \omega_k \frac{1}{2} Z_k + \sum_q \Omega_q(t) \cos(\tilde{\omega}_q t + \phi_q(t)) X_k.$$
(B19)

We further assume that the qubits are driven in resonance,  $\tilde{\omega}_q = \omega_q$ , and that the qubit splittings  $\omega_k$  are well separated. The qubit-qubit nearest-neighbour Ising couplings are given by

$$H_0 = \pi J \sum_{k=1}^{n-1} \frac{1}{2} Z_k Z_{k+1}.$$
 (B20)

The final, *n*th qubit is further coupled to a heat bath at inverse temperature  $\beta$ , as described in the previous section. The qubit-bath coupling is

$$H_{\rm int} = \kappa(t)A \otimes B,\tag{B21}$$

where  $\kappa(t)$  is a tunable coupling coefficient,  $A = X_n$ , and B is the bath coupling operator.

Following the standard derivation for the Lindblad equation using the Born-Markov approximation in the weakcoupling limit [49, Ch. 3.3.1], we transform to the rotating frame generated by

$$H_{\rm rot} = \sum_{k=1}^{n} \tilde{\omega}_k \frac{1}{2} Z_k + H_{\rm bath}.$$
 (B22)

Since the system part of  $H_{\rm rot}$  is diagonal,  $H_0$  is unaffected by the rotating frame. Assuming the qubit splittings  $\omega_k$  are well separated we may apply the RWA with no crosstalk, and the qubit Hamiltonians become

$$H'_k(t) \approx \frac{1}{2}\Omega_k(t) \Big(\cos(\phi_k(t))X_k + \sin(\phi_k(t))Y_k\Big).$$
(B23)

The bath degrees of freedom are traced over, and will appear in the equation of motion only as the Fourier transform of the bath correlation function, see Eq. (B15). Our choice of  $H_{\rm rot}$  yields two jump operators

$$A(\omega_n) = \mathbf{1} \otimes \sigma_- \quad \text{and} \quad A(-\omega_n) = \mathbf{1} \otimes \sigma_+.$$
(B24)

We obtain a Lindblad equation for the system in the rotating frame, with the Hamiltonian

$$H_u(t) = H_0 + \frac{1}{2} \sum_{k=1}^n \Omega_k(t) \big( \cos(\phi_k(t)) X_k + \sin(\phi_k(t)) Y_k \big) + H_{\rm LS},$$
(B25)

where the Lamb shift is

$$H_{\rm LS} = \kappa^2(t) \sum_{\omega} S(\omega) A^{\dagger}(\omega) A(\omega) = \kappa^2(t) \left( S(\omega_n) |0\rangle \langle 0|_n + S(-\omega_n) |1\rangle \langle 1|_n \right) = \underbrace{\kappa^2(t) \left( S(\omega_n) - S(-\omega_n) \right)}_{\lambda} \frac{1}{2} Z_n, \qquad (B26)$$

and the Lindblad dissipator

$$\Gamma(\rho) = -\kappa^{2}(t) \left( \gamma(\omega_{n}) \underbrace{\left( (\mathbb{1} \otimes \sigma_{-})\rho(\mathbb{1} \otimes \sigma_{-}^{\dagger}) - \frac{1}{2} \{ |0\rangle\langle 0|_{n}, \rho \} \right)}_{-\Gamma_{\sigma_{-}}(\rho)} + \gamma(-\omega_{n}) \underbrace{\left( (\mathbb{1} \otimes \sigma_{+})\rho(\mathbb{1} \otimes \sigma_{+}^{\dagger}) - \frac{1}{2} \{ |1\rangle\langle 1|_{n}, \rho \} \right)}_{-\Gamma_{\sigma_{+}}(\rho)} = \underbrace{\kappa^{2}(t)\gamma(\omega_{n})(b+1)}_{\gamma} \underbrace{\left( \frac{1}{b+1}\Gamma_{\sigma_{-}} + \frac{1}{b^{-1}+1}\Gamma_{\sigma_{+}} \right)}_{\Gamma'}(\rho), \tag{B27}$$

where we have introduced  $b := e^{-\beta \hbar \omega_n}$  to denote the Boltzmann factor of the bath-coupled qubit. We can see that regardless of the bath coupling coefficient  $\kappa(t)$ , the ratio of the Lamb shift magnitude  $\lambda$  and the dissipation rate  $\gamma$  is given by

$$\frac{\lambda}{\gamma} = \frac{S(\omega_n) - S(-\omega_n)}{2\gamma(\omega_n)(b+1)}.$$
(B28)

This ratio only depends on  $\omega_n/T_b$  (determined by b), and  $|\omega_n|/\omega_{\text{cut}}$ , which in our finite-temperature examples we fix to 1/5 (somewhat arbitrarily). Note that in our convention the ground state of a qubit is  $|0\rangle := \begin{pmatrix} 1 \\ 0 \end{pmatrix}$  in agreement with Ref. [54]. Thus we must have  $\omega_n < 0$ , and for nonnegative temperatures  $b \ge 1$ .

Acting on the Liouville space of the final qubit, the Lindblad superoperator  $\Gamma'$  takes the form

$$\Gamma' = \frac{1}{b+1} \begin{pmatrix} 1 & 0 & 0 & 0\\ 0 & \frac{1}{2} & 0 & 0\\ 0 & 0 & \frac{1}{2} & 0\\ -1 & 0 & 0 & 0 \end{pmatrix} + \frac{1}{b^{-1}+1} \begin{pmatrix} 0 & 0 & 0 & -1\\ 0 & \frac{1}{2} & 0 & 0\\ 0 & 0 & \frac{1}{2} & 0\\ 0 & 0 & 0 & 1 \end{pmatrix} = \begin{pmatrix} \frac{1}{b+1} & 0 & 0 & \frac{-1}{b^{-1}+1}\\ 0 & \frac{1}{2} & 0 & 0\\ 0 & 0 & \frac{1}{2} & 0\\ -\frac{1}{b+1} & 0 & 0 & \frac{1}{b^{-1}+1} \end{pmatrix}.$$
 (B29)

The eigenvalues of  $\Gamma'$  are  $\{0,1\}$  for the diagonal block and  $\{\frac{1}{2}, \frac{1}{2}\}$  for the off-diagonal block. In the zero-temperature limit  $T_b \to 0+$  one finds  $b \to \infty$  and thus only the  $\Gamma_{\sigma_+}$  term remains both for the bosonic as well as for the fermionic bath. This corresponds to the purely amplitude-damping case, with  $|0\rangle\langle 0|$  in the kernel of the Lindbladian.

In the limit  $T_b \to \infty$  we have  $b \to 1$ , and hence one obtains in both cases

$$\lim_{T_b \to \infty} \Gamma' =: \Gamma_{\infty} = \frac{1}{2} \begin{pmatrix} 1 & 0 & 0 & -1 \\ 0 & 1 & 0 & 0 \\ 0 & 0 & 1 & 0 \\ -1 & 0 & 0 & 1 \end{pmatrix} = \frac{1}{2} \Gamma_{\{\sigma_+, \sigma_-\}}.$$
 (B30)

This is equivalent to dissipation under the two Lindblad terms  $\{X, Y\}$  since  $\Gamma_{\{X,Y\}} = 2\Gamma_{\{\sigma_+,\sigma_-\}}$ . In contrast, X as the only Lindblad term (generating bit-flip noise) gives

$$\Gamma_{\{X\}} = \begin{pmatrix} 1 & 0 & 0 & -1 \\ 0 & 1 & -1 & 0 \\ 0 & -1 & 1 & 0 \\ -1 & 0 & 0 & 1 \end{pmatrix}$$
(B31)

in agreement with Eqn. (B1). The propagators  $e^{-\gamma t \Gamma_{\nu}}$  generated by  $\Gamma_{\{\sigma_+,\sigma_-\}}$  vs.  $\Gamma_{\{X\}}$  act indistinguishably on diagonal density operators (and those with purely imaginary coherence terms  $\rho_{12} = \rho_{21}^*$ ). However, the relaxation of the real parts of the coherence terms  $\rho_{12} = \rho_{21}^*$  differs:  $\Gamma_{\{X\}}$  leaves them invariant while  $\Gamma_{\{\sigma_+,\sigma_-\}}$  does not. In other words,  $\Gamma_{\{X\}}$  has the nontrivial invariant subspaces used in Eqn. (A7), while  $\Gamma_{\infty}$  does not.

The evolution of a diagonal state remains diagonal under the general dissipator of Eqn. (B29). The restriction of  $\Gamma'$  to the diagonal subspace is given by

$$\Gamma'' = \begin{pmatrix} \frac{1}{b+1} & \frac{-1}{b-1+1} \\ \frac{-1}{b+1} & \frac{1}{b^{-1}+1} \end{pmatrix}.$$
 (B32)

It has the eigenvalues  $\{0, 1\}$ , which makes it idempotent, and thus the corresponding propagator (using  $\varepsilon(t) := e^{-\gamma t}$ ) is given by

$$R_T(t) := e^{-\gamma t \Gamma''} = 1 + (\varepsilon(t) - 1) \Gamma'' .$$
(B33)

Noise propagator in the diagonal subspace is again a convex sum of a pure amplitude-damping part and a pure bit-flip part (cf. Eqs. (A2),(A6),(B3)):

$$R_T(t) = \mathbb{1}_2^{\otimes (n-1)} \otimes \left[ \frac{b-1}{b+1} \begin{pmatrix} 1 & (1-\varepsilon) \\ 0 & \varepsilon \end{pmatrix} + \frac{2}{b+1} \cdot \frac{1}{2} \begin{pmatrix} (1+\varepsilon) & (1-\varepsilon) \\ (1-\varepsilon) & (1+\varepsilon) \end{pmatrix} \right].$$
(B34)

We can now generalise the switching condition of Eqn. (A3) for a finite-temperature bosonic (fermionic) bath: we ask under which conditions one can undo the dissipative evolution for the populations of level *i* and *j* over a fixed time  $\tau$  by letting the system evolve for a time  $\tau_{ij}$ , then swapping the populations of levels *i* and *j*, letting the system evolve for the remaining time  $(\tau - \tau_{ij})$  and swapping again. Denoting the population swap by Q, for any  $\rho_{ii}, \rho_{jj}$  and  $\tau$ , in a formal step we thus need to find  $\tau_{ij}$  such that

$$Q \circ R_T(\tau - \tau_{ij}) \circ Q \circ R_T(\tau_{ij}) \begin{pmatrix} \rho_{ii} \\ \rho_{jj} \end{pmatrix} = \begin{pmatrix} \rho_{ii} \\ \rho_{jj} \end{pmatrix}.$$
(B35)

A somewhat lengthy but straightforward calculation yields

$$\tau_{ij} = \frac{1}{\gamma} \ln\left(\frac{e^{\gamma\tau} \left(\frac{\rho_{ii}}{\rho_{jj}} b - 1\right) + \left(b - \frac{\rho_{ii}}{\rho_{jj}}\right)}{(b - 1)\left(\frac{\rho_{ii}}{\rho_{jj}} + 1\right)}\right),\tag{B36}$$

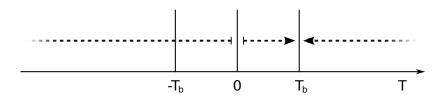


Figure 4. Thermalization of a qubit coupled to a bath of temperature  $T_b$ .

which in the limit of  $T \to 0+$  (i.e.  $b \to \infty$ ) reproduces Eqn. (A3) and in its general form it coincides with Eqn. (B4). Limiting the switching time  $\tau_{ij}$  to the physically meaningful interval  $0 \le \tau_{ij} \le \tau$  then translates into a restriction on the population ratios,

$$b^{-1} \le \frac{\rho_{ii}}{\rho_{jj}} \le b. \tag{B37}$$

Hence for both bosonic and fermionic baths the relaxative transfer between  $\rho_{ii}$  and  $\rho_{jj}$  can only be undone if their ratio falls into the above interval. On the other hand, in terms of a single qubit coupled to the bosonic (fermionic) bath this population ratio would relate to the thermal equilibrium state

$$\rho_{\rm eq} := \frac{1}{1+b} \begin{pmatrix} b & 0\\ 0 & 1 \end{pmatrix} \quad . \tag{B38}$$

Another way of understanding Eq. (B37) is in terms of temperatures. The population ratio  $\rho_{ii}/\rho_{jj}$  corresponds to an effective temperature  $T_q = \frac{-\hbar\omega_n}{k\ln(\rho_{ii}/\rho_{jj})}$  (possibly negative).  $T_q$  will always thermalize towards  $T_b$  (if negative,  $T_q$ will fall to  $-\infty$ , wrap around to  $+\infty$  and then fall towards  $T_b$ ), as illustrated in Fig. 4. A population swap negates  $T_q$ . Thus, iff  $|T_q| < T_b$ , the thermalization cannot be reversed (this is a no-return zone, bath is more "entropic" than the state). Also,  $T_q$  will never enter the forbidden zone  $|T| < \min(|T_q|, T_b)$ .

Summarizing, in baths of finite  $T_b$  one can always reverse dissipative population transfer between passive population pairs (as in Theorem 1) for some values of  $T_q$ , but one can not protect the inactive population pairs (as in Theorem 2), because the noise lacks the protected subspaces pure bit-flip noise has.

**Theorem 3.** Consider a system of n qubits with a coupling Hamiltonian leading to connected coupling topology, where the local controls and the coupling Hamiltonian  $H_0$  suffice to give full unitary control. If one of the n qubits is in a switchable way coupled to a bosonic or fermionic bath (of any temperature) such that the Lamb-shift term induced  $H_{LS}$  again commutes with the system Hamiltonian  $H_0$ , one finds

- (1) In the single-qubit case (n = 1), any T-transform can be performed; in particular, any pair  $(\rho_{ii}, \rho_{jj})$  can be averaged (and in a perfect way in finite time if the temperature is finite).
- (2) For several qubits  $(n \ge 2)$ , any T-transform can be performed only as long as all the other level populations can be arranged in pairs fulfilling the stopping condition.

Proof. Unitary permutations can always be used to arrange the population pair in a suitable location.

(1) In a single qubit, one may formally identify Eqn. (B33) with a T-transform,

$$\left(\mathbb{1} + \left(\varepsilon(\tau(\lambda)) - 1\right)\Gamma''\right) \begin{pmatrix} \rho_{ii} \\ \rho_{jj} \end{pmatrix} = \left((1 - \lambda)\mathbb{1} + \lambda Q\right) \begin{pmatrix} \rho_{ii} \\ \rho_{jj} \end{pmatrix}$$
(B39)

and solve for  $\varepsilon$ , yielding

$$\varepsilon(\tau(\lambda)) = e^{-\gamma\tau(\lambda)} = 1 - \lambda(1+b) \frac{1 - (\rho_{ii}/\rho_{jj})}{b - (\rho_{ii}/\rho_{jj})}.$$
(B40)

Assume first that (B37) is fulfilled. We may ensure that  $\rho_{ii}/\rho_{jj} \leq 1$  by doing a unitary SWAP if necessary, and can always find a physical  $0 < \varepsilon \leq 1$  for any  $0 \leq \lambda \leq 1$ . If (B37) is not fulfilled, the  $0 \leq \lambda \leq 1$  parameter interval can be divided into two subintervals, one requiring a SWAP, the other one not. The dividing  $\lambda$  point between the subintervals (corresponding to  $\rho_{eq}$ ) can only be reached in the limit  $\gamma \tau \to \infty$ .

(2) For *n*-qubit systems (with  $n \ge 2$ ), the second assertion then follows provided all passive population pairs can be ordered such that they simultaneously fulfill the stopping conditon Eqn. (B37).

Generalising Example 1 from zero temperature to finite temperatures (in some analogy to algorithmic cooling [42]), one can cool the maximally mixed state  $\frac{1}{N} \mathbb{1}_N$  to approximate the ground state by the following diagonal state:

$$\rho_{\text{alg}} := \frac{1}{Z} \operatorname{diag} \left( b^{\frac{N}{2}}, b^{\frac{N}{2}-1}, b^{\frac{N}{2}-1}, b^{\frac{N}{2}-2}, b^{\frac{N}{2}-2}, \dots, b^{k}, b^{k}, \dots, b^{1}, b^{1}, b^{0} \right) , \tag{B41}$$

where the partition function takes the form  $Z := 1 + 2\frac{b-b^{N/2}}{1-b} + b^{N/2}$ . One finds the following conservative inclusions for the reachable set at *finite temperatures*  $0 < T < \infty$  (while the limiting case  $T \to 0$  is exactly settled by Theorem 1 and the bit-flip analogue to  $T \to \infty$  yet with a single Lindblad term is settled by Theorem 2 [55]).

**Theorem 4.** For both bosonic and fermionic baths of finite temperatures  $0 < T < \infty$  and any initial state  $\rho_0 \in \mathfrak{pos}_1$ , the following observations hold in n-qubit systems (otherwise satisfying the conditions of Theorems 1 and 2):

- (1) From any initial state  $\rho_0 \in \mathfrak{pos}_1$ , the maximally mixed state  $\frac{1}{N}\mathbb{1}$  can be reached by averaging.
- (2) Regardless of the initial state, from the maximally mixed state  $\frac{1}{N}\mathbb{1}$  in turn, at least a state of the purity of the one by algorithmic cooling,  $\rho_{alg}$  of Eqn. (B41), can be reached.
- (3) From  $\rho_{alg}$  (or the purest diagonal state  $\rho_p$  reachable) all those states  $\rho \prec \rho_{alg}$  (or  $\rho \prec \rho_p$ ) can be reached that can be obtained by a sequence of T-transforms with each step fulfilling the stopping condition of Eqn. (B37).

*Proof.* (1) From any initial state  $\rho_0 \in \mathfrak{pos}_1$ , the maximally mixed state  $\frac{1}{N}\mathbb{1}$  can be reached by averaging, since by Theorem 3 we can always average any single pair of eigenvalues  $(\rho_{ii}, \rho_{jj})$ . All the eigenvalue pairs of  $\rho_0$  can be averaged noting that the pairs reaching the average can each be stabilised according to Eqn. (B37). After *n* rounds of averaging and sorting the max. mixed state is obtained, compare also the erasing task in Example 2 of Appendix D below.

(2) From  $\frac{1}{N}\mathbf{1}$  in turn, the diagonal state  $\rho_{\text{alg}}$  of Eqn. (B41) can be reached: In analogy to algorithmic cooling [42] (generalising Example 1 of the main text) after the first round of equilibration, half of the populations are (up to normalisation) proportional to b, the other half to 1. This procedure of sorting and splitting degenerate eigenvalues is to be repeated more than  $2^n$  times in *n*-qubit systems. Note that after sorting by descending magnitude, neighbouring eigenvalues always obey  $b^{-1} \leq \frac{\rho_{ii}}{\rho_{i+1,i+1}} \leq b$ . Yet finally the inner pairs of eigenvalues end up degenerate as in Eqn. (B41), because after sorting by descending magnitude, pairs ( $\rho_{ii}, \rho_{i+3,i+3}$ ) cannot be stabilised, because for these pairs the switching condition Eqn. (B36) is no longer fulfilled.

(3) Direct consequence of point (2) in Theorem 3 above.

It is important to note that Theorem 4 gives but a conservative estimate of the actual reachable set. It is limited by what we can readily prove rather than what one can physically achieve: numerical evidence shows that (1) states purer than the ones by algorithmic cooling can be obtained, and (2) it also shows that one may also go beyond T-transforms—both may be because the state transfer is not limited to happen between diagonal states only.

We may compare the performance of a switchable heat bath coupled to the system via a single qubit with algorithmic cooling by studying certain illuminating test cases numerically. Our test system is the one described in the beginning of this section, a linear chain of qubits with Ising-type nearest-neighbor couplings with local x and y controls on each qubit. The system is coupled to a bosonic heat bath. The bath coupling is assumed tunable with  $\gamma(t) \in [0, 5J]$ . We run two types of tests:

- Test 1: Starting from  $\rho = \mathbb{1}_N/N$ , can one get closer to  $|0\rangle\langle 0|$ , i.e. to a purer state using switchable noise than by using algorithmic cooling, which ends up in the state  $\rho_{alg}$ ?
- Test 2: Starting from  $\rho_{\text{alg}}$ , how close can one get to the state  $\rho_x = \frac{1}{Z} \text{diag}(1, x, x, ...)$  by virtue of switchable noise, where we define x = (Z 1)/(N 1)? Here  $\rho_x \prec \rho_{\text{alg}}$ , and  $\rho_x$  is the state obtained by averaging all the eigenvalues of  $\rho_{\text{alg}}$  except the highest one.

		Test 1		Test 2	
System	Boltzmann				
$\sharp$ qubits	Factor $\boldsymbol{b}$		Ground state population	Frobenius norm error $\delta_F$	
1 qubit	4	no	(going beyond $\rho_{alg}$ seems impossible)	0	
2 qubits	2	yes	$0.45336 > 4/9 \approx 0.44444$	$4.0604 \times 10^{-3}$	
	4	yes	$0.65308 > 16/25 \approx 0.64000$	$6.5486 \times 10^{-3}$	
	8	yes	$0.80004 > 64/81 \approx 0.79012$	$3.0545 \times 10^{-3}$	
3 qubits	2	not yet	$0.33561 < \frac{2^4}{3^2 \cdot 5} \approx 0.35556$	-	
	4	not yet	$0.58050 < \frac{2^8}{5^2 \cdot 17} \approx 0.60235$	-	
	8	not yet	$\begin{array}{l} 0.58050 < \frac{3^{-28}}{5^{-2}} \approx 0.60235\\ 0.76926 < \frac{2^{12}}{3^{4} \cdot 5 \cdot 13} \approx 0.77797 \end{array}$	-	

Table I. Noise-Switching Going beyond Algorithmic Cooling: Numerical Results

#### 3. Scenarios with Lamb-Shift Term Commuting with System Hamiltonian

For clarity, here we collect the results for two standard cases: (a) the usual weak-coupling limit [49] to baths covering the entire temperature range and (b) the singular coupling limit [49, 56, 57] which concomitantly invokes the high-temperature limit [57, 58]. We finally comment on the distinction to the recent adiabatic scenario of Lidar-Zanardi [50].

(a) In the weak-coupling limit, the derivation of Eqn. (B26) above gave

$$H_{\rm LS} = \kappa^2(t) \left( S(\omega_n) - S(-\omega_n) \right) \frac{1}{2} Z_n \,. \tag{B42}$$

So the Lamb shift commutes with the Ising-type system Hamiltonian  $H_0$  of Eqn. (B20). This is a general feature in weak-coupling invoking the rotating-wave approximation (RWA), because the bath coupling in the RWA leads to jump operators  $A(\omega_n)$  (Eqn. (B24)) expressed in terms of eigenoperators of the drift term  $H_0$ .

(b) In the singular coupling limit [56, 57, 59], we also obtain a master equation of the Lindblad form [49, Ch. 3.3.3]. With a system-bath coupling  $H_{\text{int}} = \kappa(t)A \otimes B$ , we obtain a Lamb shift

$$H_{\rm LS} = \kappa^2(t) \ S(0) \ A^2$$
 (B43)

and a Lindblad dissipator

$$\Gamma(\rho) = -\kappa^2(t) \ \gamma(0) \ \left(A\rho A - \frac{1}{2} \{A^2, \rho\}\right).$$
(B44)

Unlike in the weak-coupling case, where  $H_{\rm LS}$  always commutes with the system Hamiltonian  $H_0$ , in the singular coupling case the commutativity of the Lamb shift depends on the system: In our model system consisting of a string of qubits as described in Sec. B 2, we have  $A^2 = 1$  and consequently  $H_{\rm LS}$  always commutes trivially (effectively it vanishes).

In contrast, in the adiabatic regime [50] one has slow large-amplitude sweeps which thus go beyond the RWA. They do not relate to our work.

# Appendix C: Suggested Experimental Implementation of Switchable Amplitude-Damping Noise by a System of GMons Coupled to an Open Transmission Line

Superconducting qubits have gone through various iterations of designs, starting from intuitive ones with macroscopically distinct basis states like charge and flux qubits, to robust designs like the transmon [30, 31]. Transmons are weakly anharmonic oscillators whose energy spectrum is insensitive to slow charge noise—not only are they operated at a flat operating point of the parametric spectrum, but the total bandwidth of charge modulation is exponentially suppressed, so even higher-order noise contributions are small. These advances have led to superior coherence properties [60, 61]. In practical implementations, one has to be aware that the non-computational energy levels are relatively close by, which we consider to be a non-fundamental practicality for now. In the first generation of proposals for superconducting qubits, it was highlighted that *in situ* tunable couplers would be a desirable feature of the new platform. Still, for the next few generations of experiments, fixed coupling that could be made effective or noneffective by tuning the relative frequencies of the qubits was implemented. This technique is also used in the popular circuit QED approach, where the coupling element is a spatially distributed resonator and qubits are frequency-tuned relative to it. Tunable couplers were implemented for flux qubits [32–37].

The fast tunable-coupler-qubit design devised in the Martinis group is called GMon [10–12]. They have implemented tunable couplings with rather similar parameters between qubits and between transmission lines [10](one of them open) and there is absolutely no reason why the same should not work between a line and a qubit. Recently, the GMon [10–12] has solved a lot of technological challenges, rendering it an effective tunable-coupling strategy between qubits and resonators, which has also been achieved in Refs. [38, 39].

Here we assume a simple control scheme, where the chain of GMons is driven by a single microwave signal, and individual GMons are tuned in and out of resonance by adjusting their individual level splittings. GMons can be approximated as three-level systems with the Hamiltonian (setting  $\hbar = 1$ )

$$H_k := \omega_k(t)a^{\dagger}a - \Delta_k |2\rangle \langle 2| + \Omega(t)\cos(\tilde{\omega}t + \phi(t))(a + a^{\dagger}), \tag{C1}$$

where the level splittings  $\omega_k(t)/(2\pi)$  are tunable in the range 3–10 GHz, the anharmonicity  $\Delta_k/(2\pi) \approx 400$  MHz,  $\Omega(t)$  is the amplitude and  $\phi(t)$  the phase of a microwave drive at carrier frequency  $\tilde{\omega}$ , and a is the truncated lowering operator

$$a := \begin{pmatrix} 0 & 1 & 0 \\ 0 & 0 & \sqrt{2} \\ 0 & 0 & 0 \end{pmatrix}.$$
 (C2)

Our system consists of n GMons in a line, with nearest-neighbor couplings given by

$$H_0 := \sum_{k=1}^{n-1} g_k \left( a_k^{\dagger} a_{k+1} + a_k a_{k+1}^{\dagger} \right), \tag{C3}$$

where  $g_k/(2\pi) \approx 40$  MHz. The final GMon is further coupled to an open transmission line which functions as an ohmic bosonic bath at inverse temperature  $\beta$ , as described in Sec. B 2.

In practice, a transmission line is not infinite. In order to render it infinite, one needs to meet the condition of constant impedance—about 50  $\Omega$  for most practical devices—at all frequencies of interest. This can be achieved by terminating the line by a matched load [62] in the form of a resistor of that same impedance. Formally, one derives the bath modes as the collective fluctuations of the now compound system of line and termination as reviewed, e.g., in [63]. If that load is thermally anchored to a cold heat bath, this device still only allows for spontaneous emission. If, instead, a hot load is required, it is possible and has been shown in Ref. [64] that this resistor can also be mounted at room temperature thus leading to thermal radiation with the emission rate approximately equal the absorption rate.

The GMon-line coupling is

$$H_{\rm int} := \kappa(t) \ A \otimes B \tag{C4}$$

where  $\kappa(t)$  is a tunable coupling coefficient,  $A = a_n + a_n^{\dagger}$ , and B is the bath coupling operator. The bath spectral density cutoff frequency  $\omega_{\text{cut}} \approx 40$  GHz.

Following the standard derivation for the Lindblad equation using the Born-Markov approximation in the weakcoupling limit [49, Ch. 3.3.1], we transform to the rotating frame generated by

$$H_{\rm rot} = \sum_{k=1}^{n} \tilde{\omega} \ a_k^{\dagger} a_k + H_{\rm bath}.$$
(C5)

As in Eqn. (B15), after tracing over the bath we are left with the Fourier transform  $C(\omega)$  of the bath correlation function, which is separated into its hermitian part  $\gamma(\omega)$  and skew-hermitian part  $S(\omega)$ .

Since  $[a^{\dagger}a, a] = -a$ , we have  $e^{iH_{\text{rot}}t}a_k e^{-iH_{\text{rot}}t} = e^{-i\tilde{\omega}t}a_k$ . Thus  $H_0$  is unaffected by the rotating frame. Our choice of  $H_{\text{rot}}$  yields two jump operators,  $A(\tilde{\omega}) = a_n$  and  $A(-\tilde{\omega}) = a_n^{\dagger}$ . Assuming that  $\tilde{\omega}$  is large enough for the RWA to

hold, we obtain the Lindblad equation for the system in the rotating frame, with the Hamiltonian

$$H_{u}(t) = H_{0} + \sum_{k=1}^{n} \left[ (\omega_{k}(t) - \tilde{\omega}) a_{k}^{\dagger} a_{k} - \Delta_{k} |2\rangle \langle 2|_{k} + \frac{1}{2} \Omega(t) \left( e^{i\phi(t)} a_{k} + e^{-i\phi(t)} a_{k}^{\dagger} \right) \right] + H_{\rm LS}$$
(C6)

$$= H_0 + \sum_{k=1}^{n} \left[ (\omega_k(t) - \tilde{\omega}) a_k^{\dagger} a_k - \Delta_k |2\rangle \langle 2|_k + \frac{1}{2} \Omega(t) (\cos(\phi(t)) (a_k + a_k^{\dagger}) + \sin(\phi(t)) i (a_k - a_k^{\dagger}) \right] + H_{\rm LS}$$
(C7)

where the Lamb shift is

$$H_{\rm LS} = \kappa^2(t) \left( S(\tilde{\omega}) a_n^{\dagger} a_n + S(-\tilde{\omega}) a_n a_n^{\dagger} \right) = \underbrace{\kappa^2(t) \left( S(\tilde{\omega}) + S(-\tilde{\omega}) \right)}_{\lambda} a_n^{\dagger} a_n, \tag{C8}$$

and the Lindblad dissipator

$$\Gamma(\rho) = -\kappa^2(t) \left[ \gamma(\tilde{\omega}) \underbrace{\left( a_n \rho a_n^{\dagger} - \frac{1}{2} \{ a_n^{\dagger} a_n, \rho \} \right)}_{-\Gamma_a(\rho)} + \gamma(-\tilde{\omega}) \underbrace{\left( a_n^{\dagger} \rho a_n - \frac{1}{2} \{ a_n a_n^{\dagger}, \rho \} \right)}_{-\Gamma_a^{\dagger}(\rho)} \right]$$
(C9)

$$=\underbrace{2\kappa^{2}(t)\gamma(\tilde{\omega})(b+1)}_{\gamma} \underbrace{\frac{1}{2}\left(\frac{1}{b+1}\Gamma_{a} + \frac{1}{b^{-1}+1}\Gamma_{a^{\dagger}}\right)}_{\Gamma'}(\rho) \tag{C10}$$

with the Boltzmann factor  $b = e^{-\beta\hbar\tilde{\omega}} < 1$ .

We obtain for the ratio of the Lamb-shift magnitude  $\lambda$  and the dissipation rate  $\gamma$ 

$$\frac{\lambda}{\gamma} = \frac{S(\tilde{\omega}) + S(-\tilde{\omega})}{2\gamma(\tilde{\omega})(b+1)} = -\frac{1}{4} \cdot \frac{1-b}{1+b} \cdot \frac{\omega_{\text{cut}}}{\tilde{\omega}}.$$
(C11)

For a single-GMon system (n = 1), in the absence of driving  $(\Omega(t) = 0)$  the Hamiltonian H(t) is diagonal, and we obtain the instantaneous decay rates (a.k.a. Einstein coefficients)

$$\Gamma_{1\to0} = \langle 0|\Gamma(|1\rangle\langle 1|)|0\rangle = \kappa^2 \gamma(\tilde{\omega}) \tag{C12}$$

$$\Gamma_{0\to 1} = \kappa^2 \gamma(-\tilde{\omega}) \tag{C13}$$

$$\Gamma_{2 \to 1} = 2\kappa^2 \gamma(\tilde{\omega}) \tag{C14}$$

$$\Gamma_{1\to 2} = 2\kappa^2 \gamma(-\tilde{\omega}). \tag{C15}$$

For the GMon, one can readily implement the weak-coupling case as well as the singular-coupling case. (a) For the weak coupling limit, a perfectly matched coupler reaches Q = 1 or  $\gamma = \omega$ , i.e. the border of the weak-coupling regime. Mismatch increases Q quickly thus turning the scenario safely into weak-coupling territory. (b) The high temperature necessary for the singular-coupling limit would mean to artificially warm up the resonator to at least 400 mK (from 30 mK), which is feasible if needed. We mention the singular-coupling limit for completeness, because experimentally it seems (at best) of secondary importance.

Further numerical results for a system of two GMons include initialisation from the maximally mixed state to the ground state, its converse namely erasure from the ground state to the maximally mixed state, the preparation of a maximally entangled GHZ-type state as well as preparing a (slightly mixed) PPT-entangled two qutrit state [40]. In these examples we use a Boltzmann factor of b = 0.001 which corresponds to a bath temperature of  $T_b \approx 35$  mK, as well as the idealized zero-temperature case of b = 0. The sequence durations are given in terms of the inverse geometrized GMon-GMon coupling  $1/J \approx 6.25$  ns. Note that in the finite-temperature case the preparation of pure states is necessarily limited in fidelity, whereas in the zero-temperature case one can prepare a pure exactly in the limit  $\gamma \tau \to \infty$ .

### Appendix D: GRAPE Extended by Incoherent Controls

In state transfer problems the fidelity error function used in [14] is valid if the purity remains constant, or if the target state is pure. In contrast to closed systems, in open ones these conditions need not hold. Thus here we use

Table II. Summary of GMon Reachability Results

Application	Boltzmann Factor	Duration	Frobenius-norm error $\delta_F$
Initialisation to $ 00\rangle$	$10^{-3}$	4/J	$2.7163 \times 10^{-2}$
_ " _	0	8/J	$5.5726 \times 10^{-4}$
Erasure	$10^{-3}$	2/J	$1.7251 \times 10^{-3}$
GHZ-Type State	$10^{-3}$	4/J	$7.6750 \times 10^{-2}$
PPT Entangled Mixed State [40]	$10^{-3}$	4/J	$9.8381 \times 10^{-4}$
_ " _	0	3/J	$< 1 \times 10^{-4}$

a full Frobenius norm -based error function instead:  $\delta_F^2 := \|X_{M:0} - X_{\text{target}}\|_F^2$ , where  $X_{k:0} = X_k \cdots X_1 \text{vec}(\rho_0)$  is the vectorised state after time slice k,  $X_k = e^{-\Delta t L_k}$  is the propagator for time slice k in the Liouville space, and  $L_k := i\hat{H}_u(t_k) + \gamma(t_k)\Gamma$ . The gradient of the error is obtained as

$$\frac{\partial \delta_F^2}{\partial u_j(t_k)} = 2 \operatorname{Re} \operatorname{tr} \left( (X_{M:0} - X_{\operatorname{target}})^{\dagger} \frac{\partial X_{M:0}}{\partial u_j(t_k)} \right), \tag{D1}$$

where

$$\frac{\partial X_{M:0}}{\partial u_j(t_k)} = X_M \cdots X_{k+1} \frac{\partial X_k}{\partial u_j(t_k)} X_{k-1} \cdots X_1 \operatorname{vec}(\rho_0).$$
(D2)

The exact expression for the partial derivatives of  $X_k$  given in [14] require  $L_k$  to be normal, which does not hold in the general case of open systems of interest here. Instead we may use, e.g., the finite difference formula to compute the gradient. The optimal value of the difference is obtained as a trade-off between the accuracy of the gradient and numerical rounding error, which starts to deteriorate when h becomes very small. A more preferable option may be to use the auxiliary matrix method [65, 66] to compute the gradient via series expansions [67] based on the formal identity

$$\exp\left(\begin{pmatrix} -L_k & -i\hat{H}_j \\ 0 & -L_k \end{pmatrix}\Delta t\right) = \begin{pmatrix} X_k & \frac{\partial X_k}{\partial u_j(t_k)} \\ 0 & X_k \end{pmatrix}$$
(D3)

where an entirely analogous identity holds for the dissipative control amplitude

$$\exp\left(\begin{pmatrix} -L_k & -\Gamma\\ 0 & -L_k \end{pmatrix}\Delta t\right) = \begin{pmatrix} X_k & \frac{\partial X_k}{\partial \gamma(t_k)}\\ 0 & X_k \end{pmatrix}.$$
 (D4)

### **Appendix E: Further Numerical Results**

**Example 1b.** Interestingly, the initialisation task of Example 1 can still be accomplished to a good approximation if we add unavoidable constant dephasing noise on all the three qubits. This is shown in Fig. 5 for a range of dephasing rates reaching from 1% to 20% of the coupling constant. Though the dephasing does not affect the evolution of diagonal states, it interferes with the isWAPs needed to permute the eigenvalues. For  $\gamma_D = 0.2 J$ , numerical optimal control suggests the sequence Fig. 5 (c) with five dissipative steps and increasing time intervals for the isWAPs.

In **Example 2**, we considered erasing the pure initial state  $|00...0\rangle$  to the thermal state  $\rho_{\text{th}}$  by controlled bit-flip noise of Eqn. (2) to illustrate the scenario of Thm. 2. For *n* qubits, one may use a similar *n*-step protocol as in Example 1, this time approximately erasing each qubit to a state proportional to **1**. Again one finds that the residual error  $\delta_F$  is minimal for equal  $\tau_q$  to give

$$\delta_{F_b}^2(\varepsilon) = \frac{1}{2^n} \left( \left( 1 + \varepsilon^2 \right)^n - 1 \right),\tag{E1}$$

where  $\varepsilon := e^{-\gamma \tau_n/(2n)}$ . This yields

$$\tau_b = \binom{n}{2} \frac{1}{J} - \frac{n}{\gamma} \ln\left( (2^n \delta_{F_b}^2 + 1)^{1/n} - 1 \right).$$
(E2)

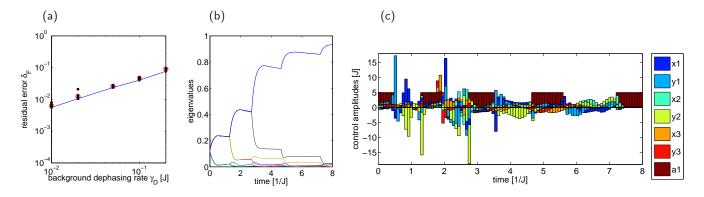


Figure 5. Same as in Fig. 1 of the main text, but with additional non-switchable background dephasing noise on all the three qubits. (a) Quality versus dephasing rate  $\gamma_D$  (with  $\gamma_D/J \in \{0.01, 0.02, 0.05, 0.1, 0.2\}$ ) for sequences of duration  $\tau = 8/J$ . The dots (red circles for averages) are individual numerical optimal control runs with random initial sequences. (b) Evolution of the eigenvalues under the best sequence for the strongest background noise ( $\gamma_D = 0.2J$ ) leading to the zero-state with a considerably low residual error of  $\delta_F \simeq 0.077$ . This sequence (c) shows five relaxative periods with maximal noise amplitude on qubit one ( $\gamma_{a1}$ ) for transforming eigenvalues, while the unitary actions again mainly take place in the intervals between them.

Once again Fig. 6(a) shows that numerical optimal control finds much faster solutions than this simplistic protocol. The noise amplitude tends to be maximised throughout the sequence with the unitaries fully parallelised, as shown in the example sequence (c), and reflected in the eigenvalue flow (b). This works so well because  $\rho_{\rm th}$  is the unique state majorised by every other state, and thus all admissible eigenvalue transfers lead towards the goal.

The advantage of optimal control -based erasure becomes evident when comparing it to free evolution: Pure bitflip noise on one qubit (without coherent controls) would just average pairs of eigenvalues once if the free evolution Hamiltonian is mere Ising-ZZ coupling, which commutes with the initial state. Hence free evolution does not come closer to the thermal state than  $\delta_F \simeq 0.61$  and only by allowing for unitary control, erasure becomes feasible for the Ising chain.

**Example 5** The final example addresses entanglement generation in a system similar to the one in [4]. It consists of four trapped ion qubits coherently controlled by lasers. On top of individual local z-controls  $(u_{z1}, \ldots, u_{z4})$  on each qubit, one can pulse on all the qubits simultaneously by the joint x and y-controls  $F_{\nu} := \frac{1}{2} \sum_{j=1}^{4} \sigma_{\nu j}$  with  $\nu = x, y$  as well as by the quadratic terms  $F_{\nu}^2 := (F_{\nu})^2$ . All the control amplitudes are expressed as multiples of an interaction strength a. In contrast to [4], where the protocol resorts to an ancilla qubit to be added (following [3]) for a measurement-based circuit on the 4+1 system, here we do without the ancilla qubit by making just the terminal qubit subject to controlled amplitude-damping noise with strength  $\gamma_{a1}$ , to drive the system from the high-T initial state  $\rho_{\text{th}} := \frac{1}{2^n} \mathbb{1}$  to the pure entangled target state  $|\text{GHZ}_4\rangle = \frac{1}{\sqrt{2}}(|0000\rangle + |1111\rangle)$ . As shown in Fig. 7, the optimised controls use the noise with maximal amplitude over its entire duration interrupted just by two short periods of purely unitary control.

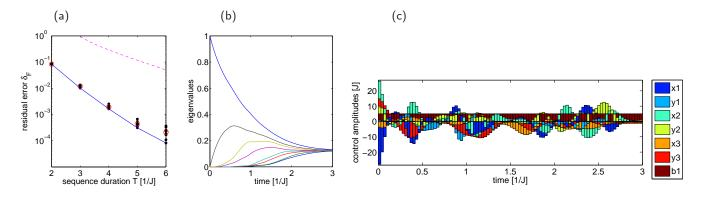


Figure 6. Transfer from the zero-state  $|000\rangle$  to the thermal state  $\rho_{\rm th} = \frac{1}{8}\mathbf{1}$  in a 3-qubit Ising-ZZ chain with controlled bit-flip on qubit one and local x, y-pulse controls on all qubits as in **Example 2**. (a) Quality versus total duration  $\tau$ , with the dashed line as the upper bound from Eqn. (E2). Dots (red circles for averages) denote individual numerical optimal control runs with random initial sequences. (b) Evolution of the eigenvalues under the controls of the best of the  $\tau = 3/J$  solutions. The corresponding control sequence (c) shows that the noise is always maximised, and the unitary actions generated by  $(u_{x\nu}, u_{y\nu})$ are fully parallelised with it.

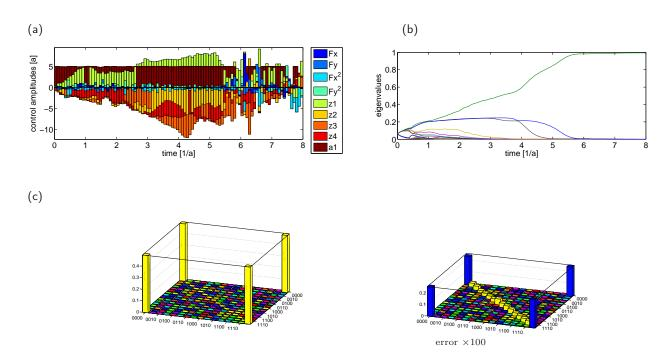


Figure 7. State transfer from the high-T state to the four-qubit GHZ state in the ion-trap system of **Example 5** similar to [4]. By controlled 'pumping' (amplitude damping) on one qubit, one can do without closed-loop measurement-based circuits involving an additional ancilla qubit as required in [3, 4]. Our sequence (a) drives the system to the state (c), which differs from the target state  $|\text{GHZ}_4\rangle$  by an error of  $\delta_F \simeq 5 \cdot 10^{-3}$ . The time evolution of the eigenvalues (b) illustrates parallel action on all the eigenvalues under the sequence.

#### Appendix F: Scheme for Constructing Majorized Diagonal States Following Hardy, Littlewood, and Pólya

The work of Hardy, Littlewood, and Pólya [47] (HLP) provides a *constructive* scheme ensuring the majorisation condition  $\rho_{\text{target}} \prec \rho(t) \prec \rho_0$  for all  $0 \le t \le \tau$  to be fulfilled for all intermediate steps. Let the initial and the target state be given as diagonal vectors with the eigenvalues of the respective density operator in descending order, so  $\rho_0 =: \text{diag}(y_1, y_2, \ldots, y_N)$  and  $\rho_{\text{target}} =: \text{diag}(x_1, x_2, \ldots, x_N)$ . Following [45, p32f], fix j to be the largest index such that  $x_j < y_j$  and let k > j be the smallest index with  $x_k > y_k$ . Define  $\delta := \min\{(y_j - x_j), (x_k - y_k)\}$  and  $\lambda := 1 - \delta/(y_j - y_k)$ . This suffices to construct

$$y' := \lambda y + (1 - \lambda)Q_{jk} y \tag{F1}$$

satisfying  $x \prec y' \prec y$ . Here the pair-permutation  $Q_{jk}$  interchanges the coordinates  $y_k$  and  $y_j$  in y. So y' is a T-transform of y, and Ref. [45] shows that by N-1 successive steps of T-transforming and sorting, y is converted into x. Now the T-transforms  $\lambda \mathbb{1} + (1-\lambda)Q_{jk}$  can actually be brought about by *switching on the bit-flip noise* according to Eqn. (A10) for a time interval of duration

$$\tau_{jk} := -\frac{2}{\gamma} \ln \left| 1 - 2\lambda \right| \,. \tag{F2}$$

With these stipulations one obtains an iterative analytical scheme for transferring any  $\rho_0$  by unitary control and switchable bit-flip noise on a terminal qubit into any  $\rho_{\text{target}}$  satisfying the reachability condition  $\rho_{\text{target}} \prec \rho_0$ .

Scheme for Transferring Any *n*-Qubit Initial State  $\rho_0$  into Any Target State  $\rho_{\text{target}} \prec \rho_0$  by Unitary Control and Switchable Bit-Flip Noise on Terminal Qubit:

- (0) switch off noise to  $\gamma = 0$ , diagonalise target  $U_x \rho_{\text{target}} U_x^{\dagger} =: \text{diag}(x)$  to obtain diagonal vector in descending order  $x = (x_1, x_2, \dots, x_N)$ ; keep  $U_x$ ;
- (1) apply unitary evolution to diagonalise  $\rho_0$  and set  $\tilde{\rho}_0 =: \operatorname{diag}(y);$
- (2) apply unitary evolution to sort diag(y) in descending order  $y = (y_1, y_2, \ldots, y_N)$ ;
- (3) determine index pair (j, k) by the HLP scheme (described in the text above);
- (4) apply unitary evolution to permute entries  $(y_1, y_j)$  and  $(y_2, y_k)$  of y, so diag $(y) = \text{diag}(y_j, y_k, \dots)$ ;
- (5) apply unitary evolution  $U_{12}$  of Eqn. (A7) to turn  $\rho_y = \text{diag}(y)$  into protected state;
- (6) switch on **bit-flip noise on terminal qubit**  $\gamma(t) = \gamma$  for duration  $\tau_{jk}$  of Eqn. (F2) to obtain  $\rho_{y'}$  (while decoupling as in Eqn. (A9));
- (7) to undo step (5), apply inverse unitary evolution  $U_{12}^{\dagger}$  to re-diagonalise  $\rho_{y'}$  and obtain next iteration of diagonal vector y = y' and  $\rho_y = \text{diag}(y)$ ;
- (8) go to (2) and terminate after N 1 loops  $(N := 2^n)$ ;
- (9) apply inverse unitary evolution  $U_x^{\dagger}$  from step (0) to take final  $\rho_y$  to  $U_x^{\dagger}\rho_y U_x \simeq \rho_{\text{target}}$ .

Note that the general HLP scheme need not always be time-optimal: For instance, a model calculation shows that just the dissipative intervals for transferring diag(1, 2, 3, ..., 8)/36 into  $\mathbb{1}_8/8$  under a bit-flip relaxation-rate constant  $\gamma = 5J$  and achieving the target with  $\delta_F = 9.95 \cdot 10^{-5}$  sum up to  $\tau_{\text{relax}} = 12/J$  in the HLP-scheme, while a greedy alternative can make it within  $\tau'_{\text{relax}} = 6.4/J$  and a residual error of  $\delta_F = 6.04 \cdot 10^{-5}$ .

#### Appendix G: Outlook on the Relation to Extended Notions of Controllability in Open Quantum Systems

The current results also pave the way to an outlook on controllability aspects of open quantum systems on a more general scale, since they are much more intricate than in the case of closed systems [3, 6, 7, 21–23, 28, 68–70].

Here we have taken profit from the fact that like in closed systems (where pure-state controllability is strictly weaker than full unitary controllability [71, 72]), in open quantum systems *Markovian state transfer* appears less demanding than the operator lift to the most general scenario of *arbitrary quantum-map generation* (including non-Markovian ones) first connected to *closed-loop feedback* control in [3]. Therefore in view of experimental implementation, the question arises how far one can get with *open-loop* control including noise modulation and whether the border to *closed-loop feedback* control is related to (if not drawn by) Markovianity [73]. As used for the mathematical definition of Markovianity in the main text, due to their defining divisibility properties [74, 75] that allow for an exponential construction (of the connected component) as *Lie semigroup* [22], *Markovian* quantum maps are indeed a well-defined special case of the more general completely positive trace-preserving (CPTP) semigroup of Kraus maps, which clearly comprise non-Markovian ones, too. While some controllability properties of general Kraus-map generation have been studied in [3, 6], a full account of controllability notions in open systems should also encompass state-transfer to give the following major scenarios:

- 1. Markovian state-transfer controllability (MSC),
- 2. Markovian map controllability (MMC),
- general (Kraus-map mediated) state controllability (KSC) (including the infinite-time limit of 'dynamic state controllability' (DSC) [6, 7]),
- 4. general Kraus-map controllability (KMC) [3, 6].

Writing ' $\subseteq$ ' and ' $\subsetneq$ ' in some abuse of language for 'weaker than' and 'strictly weaker than', one obviously has at least  $MSC \subseteq KSC$  and  $MMC \subseteq KMC$ , while  $DSC \subsetneq KMC$  was already noted in the context of control directly over the Kraus operators [6]. In pursuing control over environmental degrees of freedom, Pechen [7, 76] also proposed a scheme, where both coherent plus incoherent light (the latter with an extensive series of spectral densities depending on ratios over the difference of eigenvalues of the density operators to be transferred) were shown to suffice for interconverting arbitrary states with non-degenerate eigenvalues in their density-operator representations.

Yet the situation outlined above is more subtle, since unital and non-unital cases may differ. In this work, we have embarked on unital and non-unital Markovian state controllability, MSC [77]:

Somewhat surprisingly, in the *non-unital* case (equivalent to amplitude damping), the utterly mild conditions of unitary controllability plus bang-bang switchable noise amplitude on one single internal qubit (no ancilla) suffice for acting transitively on the set of all density operators (Theorem 1). Hence these features fulfill the maximal condition KSC already. In other words, for cases of non-unital noise equivalent to amplitude damping (henceforth indexed by 'nu'), KSC<sub>nu</sub> implies KSC. Moreover, under the reasonable assumption that the mild conditions in Theorem 1 are in fact the *weakest* for controlling Markovian state transfer  $MSC_{nu}$  in our context, Theorem 1 shows that  $MSC_{nu}$  implies KSC via  $KSC_{nu}$ . So in the (extreme) non-unital cases, there is no difference between Markovian and non-Markovian state controllability. — On the other hand in order to compare non-unital with unital processes, taking Theorems 1 and 2 together proves  $MSC_{u} \subsetneq MSC_{nu}$ , since the former is restricted by the majorisation condition of Theorem 2.

Similarly, in the *unital* case (equivalent to bit-flip), the mild conditions of unitary controllability plus bang-bang switchable noise amplitude on one single internal qubit suffice for achieving *all* state transfers obeying majorisation (Theorem 2). Hence again they fulfill the maximal condition  $KSC_u$  at the same time. This is because state transfer under *every* unital CPTP Kraus map (be it Markovian or non-Markovian) has to meet the majorisation condition; so we get  $KSC_u$ . On the other hand, the majorisation condition itself imposes the restriction  $KSC_u \subsetneq KSC$ . Again, under the reasonable assumption that the mild conditions in Theorem 2 are in fact the weakest for controlling Markovian state transfer  $MSC_u$  in our context, Theorem 2 shows that  $MSC_u$  implies  $KSC_u$ . Thus also in the unital case, there is no difference between Markovian and non-Markovian state controllability.

The results on these two cases, i.e. the non-unital and the unital one (in the light of Appendix B seen as the limits  $\theta = 0$  and  $\theta = \frac{\pi}{2}$ , respectively), can therefore be summarized as follows:

**Corollary 1.** In the two scenarios of Theorem 1 (non-unital) and 2 (unital), Markovian state controllability already implies Kraus-map mediated state controllability and one finds

$$\begin{array}{rcl} \mathsf{MSC}_{\mathsf{n}\mathsf{u}} \implies \mathsf{KSC}_{\mathsf{n}\mathsf{u}} \implies \mathsf{KSC} \\ & & & & \\ & & & & \\ & & & & \\ \mathsf{MSC}_{\mathsf{u}} \implies \mathsf{KSC}_{\mathsf{u}} \end{array} \end{array} \tag{G1}$$

However, whether  $MSC_{\theta} \Longrightarrow KSC_{\theta}$  also holds in the generalisation of Appendix B, where  $\theta$  can range over the entire interval  $\theta \in [0, \frac{\pi}{2}]$  (with  $\theta = 0$  giving the limiting cases  $MSC_{nu}, KSC_{nu}$  and  $\theta = \frac{\pi}{2}$  yielding  $MSC_{u}, KSC_{u}$ ), currently remains an open question.

This has an important consequence for experimental implementation of *state transfer* in open quantum systems: On a general scale in *n*-qubit systems, unitary control plus measurement-based closed-loop feedback from one resettable ancilla (as, e.g., in Ref. [4] following [3]) can be replaced by unitary control plus open-loop bang-bang switchable non-unital noise (equivalent to amplitude damping) on a single internal qubit. This is because both scenarios are sufficient to ensure Markovian and non-Markovian state controllability KSC. **Example 5** in the main part illustrates this general simplifying feature.

The privileged situation of quantum-state transfer and simulation can be elucidated by comparison to the aforementioned more demanding task of *quantum-map synthesis*: Even in the connected component of quantum maps (i.e. arbitrarily close to the identity) there exist non-Markovian maps which thus cannot be constructed exponentially. More precisely, Wolf and Cirac identified a class of indivisible single-qubit channels [74] (ibid. Thm. 23 on rank-three channels with diagonal Lorentz normal forms), which were shown to extend into the connected component [22]. Since (at least) those maps cannot be constructed exponentially and thus do not follow a Lindblad master equation, they serve as easy counter examples excluding that MMC already implies KMC. So Markovian map controllability is strictly weaker than Kraus-map controllability, i.e. MMC  $\subsetneq$  KMC.

Yet some questions with regard to the operator lift to map synthesis remain open: Assessing a demarcation between MMC and KMC (and their unital versus non-unital variants) seems to require different proof techniques than used here. In a follow-up study we will therefore further develop our lines of assessing the differential geometry of Lie semigroups in terms and their Lie wedges [22, 23] to this end, since judging upon Markovianity on the level of Kraus maps is known to be more intricate [75, 78]. More precisely, *time-dependent Markovian* channels come with a general form of a Lie wedge in contrast to *time-independent Markovian* channels, whose generators form the special structure of a Lie semialgebra (i.e. a Lie wedge closed under Baker-Campbell-Hausdorff multiplication). In [22], we have therefore drawn a detailed connection between these differential properties of Lie semigroups and the different notions of divisibility studied as a defining property of Markovianity in the seminal work [74].

Again, these distinctions will decide on simplest experimental implementations in the sense that measurementbased *closed-loop feedback* control may be required for non-Markovian maps in KMC, while *open-loop* noise-extended control may suffice for Markovian maps in MMC. More precisely, *closed-loop feedback* control was already shown to be *sufficient* for KMC in [3] (which was the aim that work set out for), yet it remains to be seen to which extent it is also *necessary*. Wherever it turns out to be unnecessary, measurement-based closed-loop feedback control on a system extended by one resettable ancilla [3–5] would be not be stronger than our open-loop scenario of full unitary control extended by (non-unital) noise modulation. This has direct bearing on the simplification of quantum simulation experiments [5]. Therefore a demarcation line between Markovian and non-Markovian maps in differential geometric terms will be highly useful.

- [1] F. Verstraete, M. M. Wolf, and J. I. Cirac, Nature Phys. 5, 633 (2009).
- [2] H. Krauter, C. A. Muschik, K. Jensen, W. Wasilewski, J. M. Petersen, J. I. Cirac, and E. S. Polzik, Phys. Rev. Lett. 107, 080503 (2011).
- [3] S. Lloyd and L. Viola, Phys. Rev. A 65, 010101 (2001).
- [4] J. Barreiro, M. Müller, P. Schindler, D. Nigg, T. Monz, M. Chwalla, M. Hennrich, C. Roos, P. Zoller, and R. Blatt, Nature 470, 486 (2011).
- [5] P. Schindler, M. Müller, D. Nigg, J. T. Barreiro, E. A. Martinez, M. Hennrich, T. Monz, S. Diehl, P. Zoller, and R. Blatt, Nat. Phys. 9, 361 (2013), arXiv:1212.2418.
- [6] R. Wu, A. Pechen, C. Brif, and H. Rabitz, J. Phys. A.: Math. Theor. 40, 5681 (2007).
- [7] A. Pechen, Phys. Rev. A 84, 042106 (2011).
- [8] J. P. Dowling and G. Milburn, Phil. Trans. R. Soc. Lond. A 361, 1655 (2003).
- [9] S. Glaser, U. Boscain, T. Calarco, C. Koch, W. Köckenberger, R. Kosloff, I. Kuprov, B. Luy, S. Schirmer, T. Schulte-Herbrüggen, D. Sugny, and F. Wilhelm, Eur. Phys. J. D 69, 279 (2015).
- [10] Y. Chen, C. Neill, P. Roushan, N. Leung, M. Fang, R. Barends, J. Kelly, B. Campbell, Z. Chen, B. Chiaro, A. Dunsworth, E. Jeffrey, A. Megrant, J. Y. Mutus, P. J. J. O'Malley, C. M. Quintana, D. Sank, A. Vainsencher, J. Wenner, T. C. White, M. R. Geller, A. N. Cleland, and J. M. Martinis, Phys. Rev. Lett 113, 220502 (2014).
- [11] M. Hofheinz, H. Wang, M. Ansmann, R. C. Bialczak, E. Lucero, M. Neeley, A. D. O'Connell, D. Sank, J. Wenner, J. M. Martinis, and A. N. Cleland, Nature 459, 546 (2009).
- [12] Y. Yin, Y. Chen, D. Sank, P. J. J. O'Malley, T. C. White, R. Barends, J. Kelly, E. Lucero, M. Mariantoni, A. Megrant, C. Neill, A. Vainsencher, J. Wenner, A. N. Korotkov, A. N. Cleland, and J. M. Martinis, Phys. Rev. Lett. 110, 107001 (2013).
- [13] H. M. Wiseman and G. J. Milburn, Quantum Measurement and Control (Cambridge University Press, Cambridge, 2009).
- [14] S. Machnes, U. Sander, S. J. Glaser, P. de Fouquières, A. Gruslys, S. Schirmer, and T. Schulte-Herbrüggen, Phys. Rev. A 84, 022305 (2011).
- [15] D. P. DiVincenzo, Fortschr. Phys. 48, 771 (2000).
- [16] In line with the seminal work of Wolf, Cirac *et al.* [74, 75], we start with the following precise mathematical definition of Markovianity: A quantum map F(t) is time-dependent (resp. time-independent) Markovian, if it is the solution of a time-dependent (resp. time-independent) Lindblad master equation

$$\dot{F}(t) = -(iH_u(t) + \Gamma(t)).$$

The above ensures that (in the connected component) F(t) is by construction infinitesimally (resp. infinitely) divisible in

the terminology of Refs. [22, 74, 75] hence Markovian, or in other words, F(t) can be exponentially constructed as a Lie semigroup [22] and thus has no memory terms. This notion is precise and well defined without invoking approximations for definition. In a second step (see Supplement), for a *physical realisation* in the operational setting of a concrete experiment, we check to which extent a Markov approximation in the sense of e.g. Refs. [49, 50] does hold.

- [17] A relaxation process driven by  $\Gamma$  is *unital* if it preserves multiples of the identity, i.e.  $\Gamma(1) = s1$ , otherwise it is *non-unital*; here we first consider the amplitude-damping extreme case of non-unital noise, before generalising non-unital processes in [29, App. B].
- [18] V. Jurdjevic and H. Sussmann, J. Diff. Equat. 12, 313 (1972).
- [19] S. G. Schirmer, H. Fu, and A. I. Solomon, Phys. Rev. A 63, 063410 (2001).
- [20] R. Zeier and T. Schulte-Herbrüggen, J. Math. Phys. 52, 113510 (2011).
- [21] C. Altafini, J. Math. Phys. 44, 2357 (2003).
- [22] G. Dirr, U. Helmke, I. Kurniawan, and T. Schulte-Herbrüggen, Rep. Math. Phys. 64, 93 (2009).
- [23] C. O'Meara, G. Dirr, and T. Schulte-Herbrüggen, IEEE Trans. Autom. Contr. (IEEE-TAC) 57, 2050 (2012), arXiv:1103.2703.
- [24] A. Uhlmann, Wiss. Z. Karl-Marx-Univ. Leipzig, Math. Nat. R. 20, 633 (1971).
- [25] A. Uhlmann, Wiss. Z. Karl-Marx-Univ. Leipzig, Math. Nat. R. 21, 421 (1972).
- [26] A. Uhlmann, Wiss. Z. Karl-Marx-Univ. Leipzig, Math. Nat. R. 22, 139 (1973).
- [27] H. Yuan, IEEE. Trans. Autom. Contr. 55, 955 (2010).
- [28] H. Yuan, in Proc. 50th IEEE CDC-ECC (2011) pp. 5565–5569.
- [29] See Supplemental Material at [URL will be inserted by publisher] for more details.
- [30] J. Koch, T. M. Yu, J. Gambetta, A. A. Houck, D. I. Schuster, J. Majer, A. Blais, M. H. Devoret, S. M. Girvin, and R. J. Schoelkopf, Phys. Rev. A 76, 042319 (2007).
- [31] J. A. Schreier, A. A. Houck, J. Koch, D. I. Schuster, B. R. Johnson, J. M. Chow, J. M. Gambetta, J. Majer, L. Frunzio, M. H. Devoret, S. M. Girvin, and R. J. Schoelkopf, Phys. Rev. B 77, 180502 (2008).
- [32] J. E. Mooij, T. P. Orlando, L. Levitov, L. Tian, C. H. V. der Wal, and S. Lloyd, Science 285, 1036 (1999).
- [33] T. P. Orlando, J. E. Mooij, L. Tian, C. H. Van der Wal, L. Levitov, S. Lloyd, and J. J. Mazo, Phys. Rev. B **60**, 15398 (1999).
- [34] Y. Makhlin, G. Schön, and A. Shnirman, Nature 398, 305 (1999).
- [35] Y. Makhlin, G. Schön, and A. Shnirman, Rev. Mod. Phys. 73, 305 (2001).
- [36] B. L. T. Plourde, J. Zhang, K. B. Whaley, F. K. Wilhelm, T. L. Robertson, T. Hime, S. Linzen, P. A. Reichardt, C. E. Wu, and J. Clarke, Phys. Rev. B 70, 140501 (2004).
- [37] T. Hime, P. A. Reichardt, B. L. T. Plourde, T. L. Robertson, C. E. Wu, A. V. Ustinov, and J. Clarke, Science 314, 1427 (2006).
- [38] A. J. Hoffman, S. J. Srinivasan, J. M. Gambetta, and A. A. Houck, Phys. Rev. B 84, 184515 (2011).
- [39] S. J. Srinivasan, A. J. Hoffman, J. M. Gambetta, and A. A. Houck, Phys. Rev. Lett. 106, 083601 (2011).
- [40] G. Sentís, C. Eltschka, and J. Siewert, "Quantifying Entanglement of Two-Qutrit States with Positive Partial Transpose," Personal communication and conference report.
- [41] The Supplement [29, App. G] explains how for state transfer, Markovian open-loop controllability already implies full state controllability (including transfers by non-Markovian processes), while for the lift to Kraus-map controllability it remains an open question, whether closed-loop feedback control is not only sufficient (as established in [3]), but also necessary in the sense that it could not be replaced by open-loop unitary control plus control over local Markovian noise.
- [42] L. J. Schulman, T. Mor, and Y. Weinstein, Phys. Rev. Lett. 94, 120501 (2005).
- [43] A T-transform is a convex combination  $\lambda \mathbf{1} + (1 \lambda)Q$ , where Q is a pair transposition matrix and  $\lambda \in [0, 1]$ .
- [44]  $R_b(t)$  of Eqn. (A6) covers  $\lambda \in [\frac{1}{2}, 1]$ , while  $\lambda \in [0, \frac{1}{2}]$  is obtained by unitarily swapping the elements before applying  $R_b(t)$ ;  $\lambda = \frac{1}{2}$  is obtained in the limit  $\gamma \tau \to \infty$ .
- [45] A. Marshall, I. Olkin, and B. Arnold, Inequalities: Theory of Majorization and Its Applications, 2nd ed. (Springer, New York, 2011).
- [46] R. Bhatia, Matrix Analysis (Springer, New York, 1997).
- [47] G. Hardy, J. E. Littlewood, and G. Pólya, Inequalities, 2nd ed. (Cambridge University Press, Cambridge, 1952).
- [48] T. Ando, Lin. Alg. Appl. **118**, 163 (1989).
- [49] H. Breuer and F. Petruccione, The Theory of Open Quantum Systems (Oxford University Press, Oxford, 2002).
- [50] T. Albash, S. Boixo, D. A. Lidar, and P. Zanardi, New Journal of Physics 14, 123016 (2012).
- [51] P. Rooney, A. M. Bloch, and C. Rangan, "Decoherence Control and Purification of Two-Dimensional Quantum Density Matrices under Lindblad Dissipation," (2012), arXiv:1201.0399.
- [52] U. Weiss, Quantum Dissipative Systems (World Scientific, Singapore, 1999).
- [53] U. Hartmann and F. K. Wilhelm, Phys. Rev. B 69, 161309 (2004).
- [54] R. R. Ernst, G. Bodenhausen, and A. Wokaun, Principles of Nuclear Magnetic Resonance in One and Two Dimensions (Clarendon Press, Oxford, 1987).
- [55] NB: Theorem 2 with a single Lindblad term does not correspond to a bath with  $T \to \infty$  and two Lindblad terms, since the latter lacks the protected subspaces. See the paragraph prior to Theorem 3.
- [56] V. Gorini and A. Kossakowski, J. Math. Phys. 17, 1298 (1976).
- [57] A. Frigerio and V. Gorini, J. Math. Phys. 17, 2123 (1976).
- [58] V. Gorini, A. Frigerio, A. Kossakowski, M. Verri, and E. Sudarshan, Rep. Math. Phys. 13, 149 (1978).

- [59] E. Davies, Commun. Math. Phys. 39, 91 (1974).
- [60] H. Paik, D. I. Schuster, L. S. Bishop, G. Kirchmair, G. Catelani, A. P. Sears, B. R. J. annd M. J. Reagor, L. Frunzio, L. I. Glazman, S. M. Girvin, M. H. Devoret, and R. J. Schoelkopf, Phys. Rev. Lett. 107, 240501 (2011).
- [61] F. Motzoi, J. M. Gambetta, P. Rebentrost, and F. K. Wilhelm, Phys. Rev. Lett. 103, 110501 (2009).
- [62] D. Pozar, Microwave Engineering, 3rd ed. (Wiley, New York, 2005).
- [63] F. Wilhelm, U. Hartmann, M. Storcz, and M. Geller, in *Manipulating Quantum Coherence in Solid State Systems*, Science Series II. Mathematics, Physics, and Chemistry, Vol. 244, edited by M. E. Flatte and I. Tifrea, NATO (Springer, Dordrecht, 2007) p. 195, quant-ph/0603637.
- [64] Y.-F. Chen, D. Hover, L. Maurer, S. Sendelbach, E. J. Pritchett, S. T. Merkel, F. K. Wilhelm, and R. McDermott, Phys. Rev. Lett. 107, 217401 (2011).
- [65] C. F. van Loan, IEEE Trans. Autom. Control, IEEE-TAC 23, 395 (1978).
- [66] D. L. Goodwin and I. Kuprov, J. Chem. Phys. 143, 084113 (2015).
- [67] J. J. Duistermaat and J. A. C. Kolk, Lie Groups (Springer, Berlin, 2000).
- [68] C. Altafini, Phys. Rev. A **70**, 062321 (2004).
- [69] H. Yuan, in Proc. 48th IEEE CDC-CCC (2009) pp. 2498–2503.
- [70] I. Kurniawan, G. Dirr, and U. Helmke, IEEE Trans. Autom. Contr. (IEEE-TAC) 57, 1984 (2012).
- [71] F. Albertini and D. D'Alessandro, IEEE Trans. Automat. Control 48, 1399 (2003).
- [72] S. G. Schirmer, A. I. Solomon, and J. V. Leahy, J. Phys. A 35, 4125 (2002).
- [73] Note that in favourable cases, one can absorb non-Markovian relaxation by enlarging the system of interest by tractably few degrees of freedom and treat the remaining dissipation in a Markovian way [79, 80].
- [74] M. M. Wolf and J. I. Cirac, Commun. Math. Phys. 279, 147 (2008).
- [75] M. M. Wolf, J. Eisert, T. S. Cubitt, and J. I. Cirac, Phys. Rev. Lett. 101, 150402 (2008).
- [76] A. Pechen, "Incoherent Light as a Control Resource: A Route to Complete Controllability of Quantum Systems," (2012), arXiv:1212.2253.
- [77] For simplicity, first we only consider the extreme case of non-unital maps (such as amplitude damping) allowing for pure-state fixed points and postpone the generalised cases parameterised by  $\theta$  in Appendix B till the very end.
- [78] T. S. Cubitt, J. Eisert, and M. M. Wolf, Phys. Rev. Lett. 108, 120503 (2012).
- [79] P. Rebentrost, I. Serban, T. Schulte-Herbrüggen, and F. K. Wilhelm, Phys. Rev. Lett. 102, 090401 (2009).
- [80] T. Schulte-Herbrüggen, A. Spörl, N. Khaneja, and S. J. Glaser, J. Phys. B 44, 154013 (2011), arXiv:quant-ph/0609037.