arXiv:1602.00299v2 [cond-mat.mes-hall] 18 Aug 2017

Protected ground states in short chains of coupled spins in circuit quantum electrodynamics

Adam Callison¹, Eytan Grosfeld² and Eran Ginossar¹

¹Advanced Technology Institute and Department of Physics,

University of Surrey, Guildford GU2 7XH, United Kingdom and

²Department of Physics, Ben-Gurion University of the Negev, Be'er-Sheva 84105, Israel

The two degenerate ground states of the anisotropic Heisenberg (XY) spin model of a chain of qubits (pseudo-spins) can encode quantum information, but their degree of protection against local perturbations is known to be only partial. We examine the properties of the system in the presence of non-local spin-spin interactions, possibly emerging from the quantum electrodynamics of the device. We find a phase distinct from the XY phase admitting two ground states which are highly protected against all local field perturbations, persisting across a range of parameters. In the context of the XY chain we discuss how the coupling between two ground states can be used to observe signatures of topological edge states in a small controlled chain of superconducting transmon qubits.

There is much interest in the use of a topological ground-state degeneracy in quantum systems to realise a quantum bit where quantum information can be encoded¹. In principle, such states can overcome significant obstacles to robust quantum computing since it is theorised that the topological nature of the encoding, essentially very non-local, would be protecting against sources of locally-acting noise². This scenario arises theoretically under certain conditions in models such as the Kitaev fermion chain³ in which the encoded information is protected against fluctuations in local electric potentials and can be relatively easy to isolate against external sources of charge. The Kitaev chain provided inspiration for looking at non-local encoding of qubits in the mathematically equivalent spin chain with nearest-neighbour interactions known as the anisotropic XY spin chain model, where a related topologically non-trivial phases can appear $^{4-7}$. Using spins (or pseudo-spins) to realise such states is attractive since there are several physical systems which can simulate spins, e.g., superconducting qubits, trapped ions, quantum dots, and impurities in silicon. Unfortunately spin chains are coupled to a gapless bosonic environment and the ground state qubit is not protected even against local uncorrelated noise. Consequently such noise can couple the two ground states and hence scramble the encoded information.

In this paper we explore a spin chain combining local and non-local spin-spin interactions and find that it admits a phase with a fully protected two-fold degenerate ground state manifold and gapped from the higher excited states. We show that, in sharp contrast to the XY chain, the quantum information encoded in these states will remain uncoupled from local external noise. We attribute this protection to the strong suppression of all matrix elements between the ground states for all possible local spin couplings and all the two-body couplings that arise from fluctuations in the Hamiltonian parameters. We demonstrate that the protection persists in a range of parameters remarkably even in short chains of 8-14 qubits which are subject to strong finite size effects. We explore the boundaries of the phase and discover that it is separated from the XY model by a phase transition, controlled by the anisotropy parameter. Finally, employing a ground-state averaged entanglement entropy as a measure, we find that it acquires a universal value within the new phase, distinct from the universal value of the XY model.

The phase we find is considered here, while other schemes for encoding with different complex spin systems have been of theoretical interest recently⁸⁻¹⁰. Owing to its protection, it avoids many of the shortcomings of the XY model in encoding quantum information in the ground state manifold. While a full discussion of its realisation is beyond the scope of this investigation, it is inspired by the types of Hamiltonians which typically arise for superconducting qubit-cavity systems. Superconducting qubits may prove an attractive venue due to the precision with which the inter-qubit coupling can be controlled¹¹⁻¹⁵ and due to progress in techniques for preparing, simulating and measuring correlated qubit states^{16–20}. Nevertheless, the model is general and can be potentially realised in other physical systems. The protection of the ground state manifold to all local spin perturbations suggests a certain robustness of the phase against additional couplings that may arise in an actual physical system. Such perturbations are suppressed by the gap to the first excited state as predicted by second order perturbation theory.

I. A MODEL OF HYBRID LOCAL AND NON-LOCAL INTERACTION

We consider the following coupled spin-chain model

$$H_{S} = -\frac{1}{2} \sum_{j=0}^{N-2} \left[(t+\Delta) \, \sigma_{j}^{x} \sigma_{j+1}^{x} + (t-\Delta) \, \sigma_{j}^{y} \sigma_{j+1}^{y} \right] \\ + \frac{\lambda_{FF}}{2} \sum_{i,j=0}^{N-1} \left[\sigma_{i}^{-} \sigma_{j}^{+} + \sigma_{i}^{+} \sigma_{j}^{-} \right] - \frac{\mu}{2} \sum_{j=0}^{N-1} \sigma_{j}^{z}.$$
(1)

Here nearest-neighbours (NN) interaction t > 0 can be realised for example in a system of superconducting qubits coupled to each other capacitively or inductively^{6,7}. A route to realising a general anisotropic

coupling was discussed recently 21 (anisotropic interactions are not critical for realising our proposed phase, but play an essential role in simulating the XY model). Related spin-spin interactions have been successfully realised also in trapped ions²². Non-local "flip-flop" interactions $\lambda_{FF} > 0$ arise naturally in the context of superconducting circuit QED setups, when the qubits are all strongly coupled to a common superconducting resonator and are well detuned from its resonance frequency 23,24 . For a homogeneous case the interactions can be expressed with a total pseudo-spin operator $S^{(x,y,z)} =$ $\sum_{i=1,N} \sigma_i^{(x,y,z)} \text{ as } \sum_{i,j=1,N} \left[\sigma_i^- \sigma_j^+ + \sigma_i^+ \sigma_j^- \right] = S^- S^+ + S^- S^+ = 2(\mathbf{S}^2 - S_z^2).$ The magnetic field μ is usually taken to be the detuning between the qubit transition frequency and the drive or measurement tones. Spin chains with negative NN and positive next-to-NN interactions were considered recently in quantum magnetism 25 .

We perform an exact diagonalisation study of the Hamiltonian H_S and identify a new phase of the spin chain which is most pronounced in the isotropic case of the NN couplings $\Delta \ll t, \lambda_{FF}$ and close to $\mu = 0, i.e.$, in the rotating frame. In the following we characterize the main properties of this phase and of its phase boundaries.

II. CHARACTERIZATION OF THE NEW PHASE

The first property of interest is the appearance of a quasi-degenerate doublet of ground states which is separated by a gap from the excited states. This occurs for a finite chain with open boundary conditions when the non-local coupling strength λ_{FF} , which couples each spin to N-1 other spins, is of the order of t/N and within a finite range of the anisotropy Δ close to $\Delta = 0$ (see Fig. 2). For larger values of Δ it can be seen that the bulk gap closes and reopens at the boundaries of the protected region (see Figs. 2,3), suggesting that the non-local interactions have introduced a distinct, correlated phase. As is apparent from the figure, the XY model also possesses a doublet of ground states. However, as we now turn to discuss, it is distinguished by its degree of protection to external perturbations.

The difference between the (non-interacting) XY phase and the new phase manifests most strikingly in the matrix elements of the local spin operators between the degenerate ground states and their dependence on the system parameters. These coupling patterns for the XY chain are presented in Fig. 1 (left), and are more or less constant and seem fairly unremarkable. The efficient coupling between the two ground states, seen in Fig. 1 and Fig. 5, can be understood in the case of $\lambda = 0, \Delta = t$ within the quantum Ising model with a transverse field μ . The two ground states are symmetric and anti-symmetric superpositions of $| \rightarrow, \rightarrow, ... \rangle$ and $| \leftarrow, \leftarrow, ... \rangle$ where $| \rightarrow (\leftarrow) \rangle$ denote eigenstates of σ^x . Hence it is easy to see that a local operator σ^x_i at site *i* can change one ground state into the other. In contrast,

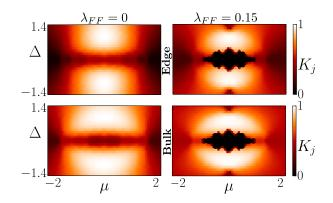


Figure 1. The effect of introducing cavity-mediated (nonlocal) interactions on the coupling of the ground states. The total coupling $K_j = |\langle 0| \sigma_j^x |1 \rangle|^2 + |\langle 0| \sigma_j^y |1 \rangle|^2 + |\langle 0| \sigma_j^z |1 \rangle|^2$ at the end of the chain (upper) vs. at a bulk (bottom) site without (left) vs. with (right) additional non-local interactions $U\sigma_{i,+}\sigma_{j,-}$ for all i, j and $\lambda_{FF} = 0.15$ on an N = 8 chain (similar features appear for N = 6 and N = 10). When the non-local interactions are added a region of only very weak total coupling ($\sim 10^{-3} - 10^{-4}$) opens at the central region of the parameters space. We set t = 1 for all cases.

when turning λ_{FF} on all three spin coupling strengths are suppressed within the new correlated phase, so the ground state manifold is completely protected against external perturbations of the type $\sigma^{x,y,z}$. This manifests as the striking black regions in Fig. 1 (r.h.s.) which are calculated for open boundary conditions²⁶. Due to this complete cancellation in all spin directions, also other choices of basis states must remain decoupled. Interestingly the protected phase survives in some finite region of parameters even in the presence of a moderate amount of 10% disorder in either site or NN coupling energies (see appendix F). It is also worth noting that the two-body perturbations, most likely to be introduced by fluctuations in the model parameters⁶ such as t, λ here do not couple the two degenerate ground states. This is in contrast to what is seen in related models such as the Majumdar-Ghosh model²⁷ where interactions extend only to next-nearest-neighbours.

We note that the splitting of near-degenerate ground states is much smaller than the other energy scales in the system. By inspecting chains of different lengths N = 6, 8, 10, 12, 14, 16 we see that the residual doublet splitting decreases with system size and most features sharpen. This suggests that the residual splitting is due to the finite size of the chain and it trends towards an exact degeneracy for the longer chains (see appendix D). This phase indeed requires a long-range interaction in order to appear which however can fall off gradually (see appendix E). The transition into this phase can be explored both from the direction of reducing the anisotropy Δ or from the direction of reducing the spin polarizing energy μ . In the former (Δ) first the degeneracy splits and the upper state (Fig. 2, blue curve) switches place with another excited state which descends from above

(Fig. 2, green curve). In the latter (μ) a transition from a single ground state into a gapped doublet appears at a certain critical value (see Fig. 3), while Δ is zero, distinguishing it from the XY phase. Increasing μ , positively or negatively, eventually leads to the closing of the gap and transition into a more polarised and less correlated states with a single ground state (see circles).

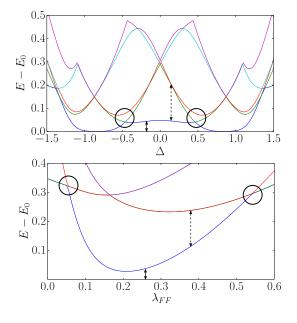


Figure 2. Low lying energy eigenvalues of the spin chain as a function of parameters show transition into the protected doublet phase shown as a function of decreasing anisotropy Δ (upper) or increasing non-local interactions (bottom) as the bulk gap closes and reopens at the transition point (black circle) leaving a quasi-degenerate ground state for a finite range. The plots are of differences between the *n*th lowest energy level, *E*, (for n = 1, 2, 3, 4, 5) and the lowest energy level E_0 for an N = 8 spin-chain with $\mu = 0, t = 1$ as a function of Δ (top, $\lambda_{FF} = 0.15$) and of λ_{FF} (bottom, $\Delta = 0$). The solid arrows shows the splitting between nearly degenerate groundstates and the dotted arrows shows the bulk gap. Plots are differentiated by colors/shades for clarity and t = 1 for all cases. The cases of N = 10, 12 are shown in appendix D.

Finally, we explore the bipartite entropy (BE) of the ground state which is obtained by splitting the chain to two equal left and right parts and is defined as the von Neumann entropy of the reduced density matrix of one side. In the Kitaev phase, for the mixed state of the two ground states $\rho = \frac{1}{2}(|0\rangle \langle 0| + |1\rangle \langle 1|)$ it is quantised at the value of $\ln(2)$ due to the topological nature of the states and their distinct parity symmetries. Here it is modified by the interactions, see Fig. 4, but still approaches the value of $\ln(2)$ asymptotically as Δ is increased. Interestingly, as Δ is decreased and the system enters the protected phase the same measure of EE jumps to a higher value of $\ln(4)$. It is plausible that the enhanced degree of correlations within the ground states, generated by longrange interactions, make it less sensitive to local perturbations.

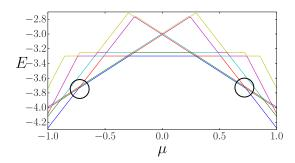


Figure 3. Low lying energy eigenvalues of the spin chain as a function of the spin polarising energy μ are shown to have different behaviour inside and outside the protected phase. The *n*th lowest energy level, *E*, (for n = 0, 1, 2, 3, 4, 5) for an N = 8 spin-chain with $\Delta = 0$, $\lambda_{FF} = 0.15$ as a function of μ . A transition from a single ground state into a gapped doublet appears at a certain critical value (black circle) even though the pairing energy Δ is zero and there are no Kitaev chain zero modes. Plots are differentiated by colors/shades for clarity and t = 1 for all cases.

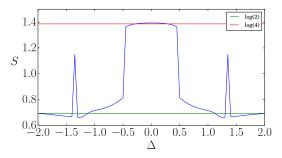


Figure 4. The correlations within the spin chain increase sharply as the system enters the protected phase. This is demonstrated with the entanglement entropy (EE) for partitioning the system into two equal chains, presented as function of the parameter Δ/t . Using the same parameters as in Fig. 2, the EE presents a $2\ln(2)$ plateau within the new phase, which rapidly drops at the phase transition. We set t = 1 for all cases.

Due to the small splitting between the ground states, the system will be found in a thermal mixture state. Initial pure state preparation is conceivable by preferentially driving the system to an excited state from which it decays the ground states (optical pumping) or by adiabatically turning on the interactions. We observe that the expectation values of $\langle 0 | \sigma_j^z | 0 \rangle$ and $\langle 1 | \sigma_j^z | 1 \rangle$ are generally different in most of parameter space. Therefore preparation of a ground state followed by a local measurement of σ_i^z can reveal the relaxation time. By crossing the protected phase boundary in the Δ direction, a significant difference should be observed as the states become coupled by external perturbations.

III. COMPARISON TO THE KITAEV MODEL

It is instructive to compare the situation to the fermionic Kitaev chain model where the qubit is encoded in the state of two Majorana zero-modes (MZMs)²⁸⁻³⁰ and realisation of MZMs in fermionic systems has been discussed extensively^{31–35}, with signatures compatible with MZMs observed recently^{36,37}. Although robust against certain types of local noise sources, some processes are predicted to still cause decoherence of the encoded qubit. The system is mostly sensitive to a fermion bath coupling at low energies. Such baths could couple mostly to the edge of the chain³⁸⁻⁴². As noted above the XY model was considered for potential realisation for the Kitaev chain as it can be straightforwardly simulated in highly controllable quantum systems such as superconducting qubits⁶. While formally equivalent to the Kitaev chain, the two models were understood to be physically different due to the non-locality of the mathematical mapping between them (see appendix A). Consequently, typical external perturbations affecting the XY spin chain model would act essentially different as compared to the perturbations affecting the fermionic Kitaev chain. In the former perturbations originate from the coupling to a bosonic reservoir while in the latter from the coupling to a fermion reservoir. As a consequence bosonic bath coupled locally to the spins at any point of the XY chain could directly couple the two encoded qubit ground states. Hence the XY model with only local interactions between the spins $(\lambda_{FF} = 0)$ shows virtually no protection of the ground state manifold but a large scale realisation of the XY model would be useful for the study of MZM decoherence.

When the femionic chain couples to a fermionic bath, a gauge invariant measure for the induced transitions between degenerate ground states is given by the following quantity

$$f_j = |\langle 0|a_j^{\dagger}|1\rangle|^2 + |\langle 0|a_j|1\rangle|^2,$$
(2)

at each site j, where $|0\rangle$, $|1\rangle$ are the lowest two states of the system and a_i, a_i^{\dagger} are fermionic annihilation and creation operators of the spinless chain at site j, respectively. The quantity f_i , as defined in Eq. 2, has been calculated numerically for an edge site (j = 0) and a bulk site (j = 1) for an 8-site Kitaev chain. f_0 and f_1 are shown in Fig. 5. This figure also shows a clear edge effect in the context of the Kitaev chain: it appears much easier to couple the two ground-states over most of the parameter range at the edge site than in the middle of the chain. This is consistent with the Majorana fermion picture: the MFs constituting the MZM are individually localised on the edge sites, rendering them easier to affect there. In fact, it can be seen that the edge site transition is strongest at the ideal points ($\mu = 0, \Delta = \pm 1$), where localisation is perfect; away from this point, the MFs decay into the bulk of the chain and f_0 is reduced. Conversely, the bulk site transition f_1 is 0 at the ideal point, where

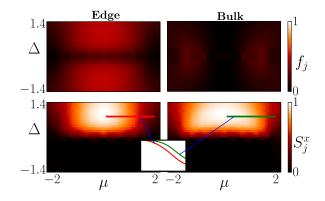


Figure 5. Degree of ground-state coupling induced by fermion injection perturbation (upper) vs. coupling induced by a spin-flipping perturbation in the analogue spin model (bottom). Transition strengths f_j for Kitaev model (top) and S_j^a for spin model between ground-states for edge (j = 0, left)and bulk (j = 1, right) site of an 8-site chain. For the Kitaev model, it can be seen that the transition strength is high (~ 0.5) in much of the parameter range for the edge site and low (~ 0) in much of the parameter range for the bulk site. For the spin model, it can be seen for both that the transition strength is high for much of the positive range of Δ , but close to 0 for much of the negative range. The difference between edge and bulk is much less pronounced for the spin model; for the bulk site, the high-strength region is slightly larger. This is shown also in at the positions of the green and red lines, chosen at $\Delta = 1$ (see inset). We set t = 1 for all cases.

it can have no effect on the MFs, and gradually increases away from this point as the MFs begin to decay into the bulk. This is consistent with the conductivity measured in an experiment like the one in³⁷. Importantly, this response could be observed in the spin-chain by recognising that $\left(a_{j}^{\dagger}, a_{j}\right)$ translate into the fictitious spin perturbations $\left[\prod_{i=0}^{j-1} -\sigma_{j}^{z}\right]\left(\sigma_{j}^{+}, \sigma_{j}^{-}\right)$. These are experimentally accessible for j = 0 by perturbing with $\left(\sigma_{0}^{+}, \sigma_{0}^{-}\right)$, respectively, and j = 1, by perturbing with $-\sigma_{0}^{z}\left(\sigma_{1}^{+}, \sigma_{1}^{-}\right)$. Extracting the response of the spin-system is a test for the Kitaev chain behaviour in the spin system.

As noted above, local spin perturbations can strongly couple these ground states in the XY model. This can be seen and studied through the quantity S_j^x , defined in Eq. 3,

$$S_j^x = |\langle 0|\sigma_j^x|1\rangle|^2 \tag{3}$$

which has been calculated numerically for parameters in the range $-2 \leq \mu < 2$ and $-1 \leq \Delta < 1$ for an edge site (j = 0) and a bulk site (j = 1) for an 8-site spin chain. S_0^x and S_1^x are shown in Fig. 5 (bottom). While for negative Δ the states appear uncoupled for σ_j^x , they are coupled for the σ_j^y in this region, namely the graph is symmetrically inverted. For σ_j^z the states are uncoupled however overall the states are unprotected for the spin XY model.

Fig. 5 also shows some edge effect for the local spin

5

operator σ_j^x . The difference in the response between the edge and bulk for spins can be shown to be directly related to the edge-localised Majorana wave function in the analogue fermionic chain, using the Bogoliubov de-Gennes formalism (see appendix appendices A to C).

In conclusion, the results indicate existence of a phase with highly correlated spin ground state doublet in the presence of non-local interactions. We studied the properties of this phase and discovered a remarkable resilience to perturbations that extends beyond the protection offered by the XY model. These properties are suggestive of a topological phase which is distinct from the phase of the XY model. This phase may offer resourceefficient quantum state encoding with enhanced protection against uncorrelated local perturbations. The nonlocal interactions appear naturally in circuit quantum electrodynamics but may be realized in other systems with effective long range exchange interactions.

ACKNOWLEDGMENTS

EGr acknowledges support from the Israel Science Foundation under grant No. 1626/16, the European Union?s Seventh Framework Programme (FP7/2007-2013) under grant No. 303742, and the United States-Israel Binational Science Foundation under grant No. 2014345.EGi acknowledges support from EPSRC (EP/L026082/1). EGr and EGi acknowledge support from the Royal Society International Exchanges programme, Grant No. IE121282.

Appendix A: Bogoliubov de-gennes Method

Quasiparticle operators in the local operator basis

For completeness we review the BdG method which is used to obtain Fig. 5. The Kitaev Hamiltonian, defined with fermion creation and annihilation operators a_j^{\dagger}, a_j for site j is

$$H = -\mu \sum_{j=0}^{N-1} \left(a_j^{\dagger} a_j - \frac{1}{2} \right) + \sum_{j=0}^{N-2} \Delta a_j a_{j+1} + \Delta^* a_{j+1}^{\dagger} a_j^{\dagger}$$
(A1)
$$- \sum_{j=0}^{N-2} t \left(a_j^{\dagger} a_{j+1} + a_{j+1}^{\dagger} a_j \right)$$

can be written as

$$H = \mathcal{C}^{\dagger} \mathcal{H} \mathcal{C}$$

where

$$\mathcal{C} = \begin{pmatrix} a_0 \\ \vdots \\ a_{N-1} \\ a_0^{\dagger} \\ \vdots \\ a_{N-1}^{\dagger} \end{pmatrix}$$

and \mathcal{H} is a 2N-by-2N (where N is the number of chain sites) hermitian matrix which depends on μ , t and Δ . Let the 2N eigenvalues of \mathcal{H} be written $E_{\pm n}$ for $0 \leq n < N - 1$ and be indexed such that $E_a \leq E_b$ if a < b. These eigenvalues represent the single-particle spectrum of the Kitaev model, symmetric about E = 0, where $E_{-n} = -E_n$. The corresponding eigenvectors, $d_{\pm n}^{\dagger}$ where $d_{-n}^{\dagger} = d_n$, are the creation and annihilation operators for the elementary excitation quasiparticles, expressed in the a_n , a_n^{\dagger} basis. This picture is illustrated in fig. 6.

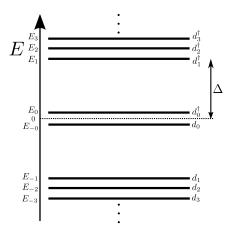


Figure 6. A schematic of the quasi-particle spectrum in the Kitaev chain model. The quasiparticles are created (d_n^{\dagger}) with a minimal energy of $E_1 = \Delta$.

The unitary transformation, U, which diagonalises \mathcal{H} with $U^{\dagger}\mathcal{H}U$ can be written as

$$U = \begin{pmatrix} u_0^{(-N+1)} & \dots & u_0^{(-0)} & u_0^{(+0)} & \dots & u_0^{(N-1)} \\ \vdots & \vdots & \vdots & \vdots & \vdots & \vdots \\ u_{N-1}^{(-N+1)} & \dots & u_{N-1}^{(-0)} & u_{N-1}^{(+0)} & \dots & u_{N-1}^{(N-1)} \\ v_0^{(-N+1)} & \dots & v_0^{(-0)} & v_0^{(+0)} & \dots & v_0^{(N-1)} \\ \vdots & \vdots & \vdots & \vdots & \vdots & \vdots \\ v_{N-1}^{(-N+1)} & \dots & v_{N-1}^{(-0)} & v_{N-1}^{(+0)} & \dots & v_{N-1}^{(N-1)} \end{pmatrix}$$

and so the fermionic quasiparticle operators can be found

by the matrix-vector multiplication

$$\begin{pmatrix} a_0 \\ \vdots \\ a_{N-1} \\ a_0^{\dagger} \\ \vdots \\ a_{N-1}^{\dagger} \end{pmatrix} = U \begin{pmatrix} d_{N-1} \\ \vdots \\ d_0 \\ d_0^{\dagger} \\ \vdots \\ d_{N-1}^{\dagger} \end{pmatrix}$$

It is worth noting that, by comparing $d_{\pm n}^{\dagger} = \sum_{i=0}^{N-1} u_i^{(\pm n)} a_n + v_i^{(\pm n)} a_n^{\dagger}$ with $d_{\pm n} = d_{\mp n}^{\dagger} = \sum_{i=0}^{N-1} u_i^{(\pm n)*} a_n^{\dagger} + v_i^{(\pm n)*} a_n$, it can be seen that $u_i^{(\pm n)}, v_i^{(\pm n)} = v_i^{(\mp n)*}, u_i^{(\mp n)*}$.

Ground-state coupling for fermions

To contrast the simplicity of applying BdG to the fermion system with the complexity of doing the same to the spin system, we first turn our attention to the quantity $f_j = |\langle 0 | a_j^{\dagger} | 1 \rangle |^2 + |\langle 0 | a_j | 1 \rangle |^2$, which we write as

$$f_j = |f_j^+|^2 + |f_j^-|^2$$

where $(f_j^+, f_j^-) = \langle 0 \mid (a_j^\dagger, a_j) \mid 1 \rangle.$

The operators of interest are

$$(a^{\dagger}, a)_{i} = \sum_{n=0}^{N-1} (u, v)_{i}^{(-n)} d_{n} + (u, v)_{i}^{(+n)} d_{n}^{\dagger}$$

and so $(f_j^+, f_j^-) = \langle 0 | \sum_{n=0}^{N-1} \left(u_j^{(-n)}, v_j^{(-n)} \right) d_n d_0^{\dagger} + \left(u_j^{(+n)}, v_j^{(+n)} \right) d_n^{\dagger} d_0^{\dagger} | 0 \rangle$. Since the $d_{\pm n}^{\dagger}$ (for all $0 \leq n < N-1$) are eigenoperators of \mathcal{H} and $| 0 \rangle$, $| 1 \rangle$ are eigenstates of \mathcal{H} , the only non-vanishing term in the sum is the one containing $d_0 d_0^{\dagger}$. Thus,

$$f_j^+, f_j^- = u_j^{(-0)}, v_j^{(-0)}$$

An alternative way to achieve the same expression, which involves the BCS correlators, is to instead use the substitution $d_0^{\dagger} = \sum_{n=0}^{N-1} u_n^{(+0)} a_n + v_n^{(+0)} a_n^{\dagger}$. Now,

$$\begin{split} & \left(f_{i}^{+}, f_{i}^{-}\right) = \\ & \left\langle 0 \mid \sum_{j=0}^{N-1} u_{n}^{(+0)} \left\langle 0 \mid (a_{i}, a_{i}^{\dagger}) a_{j} \mid 0 \right\rangle + v_{n}^{(+0)} \left\langle 0 \mid (a_{i}, a_{i}^{\dagger}) a_{j}^{\dagger} \mid 0 \right\rangle \\ & = \sum_{j=0}^{N-1} u_{j}^{(+0)} \left(F_{i,j}', C_{i,j}\right) + v_{j}^{(+0)} (C_{i,j}', F_{i,j}) \end{split}$$

where

$$(C_{i,j}, F_{i,j}) = \langle 0 \mid a_i^{\dagger} \left(a_j, a_j^{\dagger} \right) \mid 0 \rangle$$
$$= \sum_{n=0}^{N-1} v_i^{(-n)} (u_j^{(+n)}, v_j^{(+n)})$$

$$F'_{i,j}, C'_{i,j} = (F^*_{j,i}, \delta_{ij} - C_{j,i})$$

= $\langle 0 \mid a_i \left(a_j, a_j^{\dagger} \right) \mid 0 \rangle$
= $\sum_{n=0}^{N-1} u_i^{(-n)} (u_j^{(+n)}, v_j^{(+n)}).$

Thus,

$$\begin{split} f_i^+, f_i^- &= \sum_{n=0}^{N-1} \sum_{m=0}^{N-1} u_n^{(+0)} \left(u_i^{(-m)} u_j^{(+m)}, v_i^{(-m)} u_j^{(+m)} \right) \\ &+ v_n^{(+0)} \left(u_i^{(-m)} v_j^{(+m)}, v_i^{(-m)} v_j^{(+m)} \right) \\ &= \sum_{m=0}^{N-1} (u, v)_i^{(-m)} \sum_{m=0}^{N-1} u_n^{(+0)} u_j^{(+m)} + v_n^{(+0)} v_j^{(+m)} \\ &= \sum_{m=0}^{N-1} (u, v)_i^{(-m)} \left\{ d_m^{\dagger}, d_0 \right\} \\ &= u_i^{(-0)}, v_i^{(-0)}. \end{split}$$

Additionally, this equivalence proves that

$$\left(u_{i}^{(-0)}, v_{i}^{(-0)}\right) = \sum_{j=0}^{N-1} u_{j}^{(+0)} \left(F_{i,j}', C_{i,j}\right) + v_{j}^{(+0)} (C_{i,j}', F_{i,j})$$
(A2)

Thus, expressions have been found for the couplings f_i^+, f_i^- , and thus for f_j .

Ground-state coupling for spins

The BdG formalism can also be useful for spins by recognising that σ_j^x can be related to a_j^{\dagger} and a_j by the Jordan-Wigner transformation (JWT). That is,

$$S_{j}^{x} = |\langle 0 | \sigma_{j}^{x} | 1 \rangle|^{2} = |\langle 0 | \prod_{n=0}^{j-1} (2a_{n}a_{n}^{\dagger} - 1) (a_{j}^{\dagger} + a_{j}) | 1 \rangle|^{2}$$

For the first site of the chain, j = 0, the translation is straightforward

$$\begin{split} S_0^x &= |\langle 0 \mid a_0^{\dagger} + a_0 \mid 1 \rangle \mid^2 \\ &= |A_0^+ + A_0^- \mid^2 \\ &= |u_0^{(-0)} + v_0^{(-0)} \mid^2 \end{split}$$

where $A_i^- = \langle 0 \mid a_i \mid 1 \rangle$ and $A_i^+ = \langle 0 \mid a_i^{\dagger} \mid 1 \rangle$. At the second site, j = 1, the translation is

$$S_1^x = |\langle 0 | (2a_0a_0^{\dagger} - 1) (a_1^{\dagger} + a_1) | 1 \rangle |^2$$

= |2\langle 0 | (a_0a_0^{\dagger}) (a_1^{\dagger} + a_1) | 1 \rangle - (A_1^+ + A_1^-) |^2

which is more complicated but still simple enough to analyse.

An analysis of this reveals that

$$S_{1}^{x} = \left| 2 \sum_{m=0}^{N-1} u_{m}^{(+0)} \left[F_{0m}^{\prime} \left(F_{01} + C_{01} \right) - C_{0m} \left(F_{01}^{\prime} + C_{01}^{\prime} \right) + \left(C_{1m} + F_{1m}^{\prime} \right) \left(C_{00}^{\prime} - \frac{1}{2} \right) \right] + 2 \sum_{m=0}^{N-1} v_{m}^{(+0)} \left[C_{0m}^{\prime} \left(F_{01} + C_{01} \right) - F_{0m} \left(F_{01}^{\prime} + C_{01}^{\prime} \right) + \left(C_{1m}^{\prime} + F_{1m} \right) \left(C_{00}^{\prime} - \frac{1}{2} \right) \right] \right|^{2}.$$
(A3)

Now, analytical expressions for sites j = 0, 1 with

straightforward interpretations have been found. Using eq. A2 multiple times, eq. A3 can be simplified to

$$S_{1}^{x} = \left| 2 \left(F_{01} + C_{01} \right) u_{0}^{(-0)} - 2 \left(F_{01}' + C_{01}' \right) v_{0}^{(-0)} + 2 \left(C_{00}' - \frac{1}{2} \right) \left(u_{1}^{(-0)} + v_{1}^{(-0)} \right) \right|^{2}$$
$$= \sum_{i=0}^{1} w_{u,i}^{(-0)} u_{i}^{(-0)} + w_{v,i}^{(-0)} v_{i}^{(-0)}$$

where

$$w_{u,0}^{(-0)} = 2(F_{01} + C_{01})$$

$$w_{v,0}^{(-0)} = -2(F'_{01} + C'_{01})$$

$$w_{u,1}^{(-0)} = w_{v,1}^{(-0)} = 2C'_{00} - 1$$

or, equivalently

$$w_{u,0}^{(-0)} = 2(F_{01} + C_{01})$$

$$w_{v,0}^{(-0)} = -2(F_{10}^* - C_{10}) \cdot$$

$$w_{u,1}^{(-0)} = w_{v,1}^{(-0)} = 1 - 2C_{00}$$

Appendix B: Intrinsic edge signatures of the spin chain

If for simplicity we focus on the immediate neighbour of the edge site, the two probes $\langle 0 \mid \sigma_0^x \mid 1 \rangle$ and $\langle 0 \mid \sigma_1^x \mid 1 \rangle$ can be represented by the JWT as $S_0^x = \langle 0 \mid (a_0 + a_0^{\dagger}) \mid 1 \rangle$ and $S_1^x = \langle 0 \mid (2a_0a_0^{\dagger} - 1)(a_1 + a_1^{\dagger}) \mid 1 \rangle$, respectively. The former can be represented, using the Bogoliubov de-Gennes (BdG) formalism, as simply the combined strength of the amplitudes of the zero mode $u_0^{(-0)} + v_0^{(-0)}$ at the edge site, where $u_i^{(-n)}, v_i^{(-n)}$ are the wave function amplitudes for the *n*'th single-particle excitation state on site *i*. The presence of the string operator of the JWT in the latter means that σ_1^x does not simply probe the strength of the wave function of the MZM as is. Using BdG we can represent this coupling as a weighted sum of the amplitudes $u_i^{(-0)}, v_i^{(-0)}$ of the zero-mode on all the sites of the chain including the edge

$$S_1^x = \sum_{i=0}^{1} \left[w_{u,i}^{(-0)} u_i^{(-0)} + w_{v,i}^{(-0)} v_i^{(-0)} \right]$$
(B1)

where the weight factors can be expressed via the BCS correlation functions $C_{i,j} = \langle 0 \mid a_i^{\dagger} a_j \mid 0 \rangle$, $F_{i,j} = \langle 0 \mid a_i^{\dagger} a_j^{\dagger} \mid 0 \rangle$,

$$\begin{aligned}
 & w_{u,0}^{(-0)} = 2(C_{0,1} + F_{0,1}) \\
 & w_{v,0}^{(-0)} = -2(F_{1,0}^* - C_{1,0}) \\
 & w_{u,1}^{(-0)} = u_{v,1}^{(-0)} = 1 - 2C_{0,0}
 \end{aligned}$$
(B2)

and hence the edge-bulk difference is expected to be much less pronounced.

Appendix C: The asymmetric spin response to local spin perturbations in the XY-chain

The asymmetric be unspin response can derstood in terms of the Kitaev chain by recognising that σ_{i}^{x} translates into the fictitious perturbation $\left[\prod_{i=0}^{j-1} 2a_i^{\dagger}a_i - 1\right] \left(a_j^{\dagger} + \frac{\Delta}{|\Delta|}a_j\right)$ at the ideal points. For $\Delta > 0$, this can be shown to be equivalent to $\prod_{n=0}^{j-1} (-i\gamma_n \eta_n) \gamma_j = \frac{\Delta}{|\Delta|} \left(a_j^{\dagger} + \frac{\Delta}{|\Delta|}a_j\right)$ $\gamma_0 \prod_{n=1}^{j} (-i\eta_{n-1}\gamma_n) = \gamma_0 \prod_{n=1}^{j} (2d_n^{\dagger}d_n - 1).$ Thus, $S_j^x = |\langle 0 | \gamma_0 \left[\prod_{i=0}^{j-1} 2d_i^{\dagger} d_i - 1 \right] |1\rangle |^2$. At the ideal point, it is clear that $d_i^{\dagger} d_i \mid 1 \rangle = 0$ for all 0 < i < N. Thus, $S_j^x = |\langle 0 \mid (-1)^j \gamma_0 \mid 1 \rangle |^2 = |\langle 0 \mid \gamma_0 \mid 1 \rangle |^2$ at all j. This is equivalent to $S_j^x = |\langle 0 | \gamma_0 d_0^{\dagger} | 0 \rangle|^2 =$ $\frac{1}{4} \mid \langle 0 \mid \gamma_0 \eta_{N-1} \mid 0 \rangle - i \langle 0 \mid \gamma_0 \gamma_0 \mid 0 \rangle \mid^2$ and thus $S_{i}^{x} = \frac{1}{4} |i\langle 0| (2d_{0}^{\dagger}d_{0} - 1) |0\rangle - i\langle 0| \gamma_{0}\gamma_{0} |0\rangle|^{2} = 1.$ If, however, the opposite point is taken, where $\Delta = -1$, it is found that $\sigma_j^x = -i \left[\prod_{i=0}^{j-1} 2a_i^{\dagger}a_i - 1 \right] \eta_j$. By performing similar MF operator algebra, it can be shown that

 $S_j^x = |\langle 0 | \eta_{j-1}\eta_j | 0 \rangle|^2$. These two MF operators are completely uncorrelated at the ideal points, and thus $S_j^x = 0$. This explains the asymmetry along Δ in terms of Majorana formalism. Away from these ideal points, the values move away from 1 and 0 as correlations begin to break or build up for positive or negative Δ respectively. However, the boundary between these regions is sharply defined around the line of $\Delta = 0$, where the bulk gap closes in the Kitaev model. This is further support for the features being related to the topological order of the Kitaev chain.

Appendix D: Results for a longer chains (N > 8)

One of the important features that was discussed is the appearance of a gapped phase with a double quasidegeneracy. This happens when long range interactions of the 'flip-flop' type are added with sufficient strength and the correct positive sign. One of the immediate questions that is raised is whether the degeneracy is not absolute because of a finite size effect. The trend can be clearly seen, fig. 7, by looking at the spectra for increasingly large chains e.g. N = 8 - 14 scanning on the interaction parameter, λ , indicating that the phase is robust for larger chains.

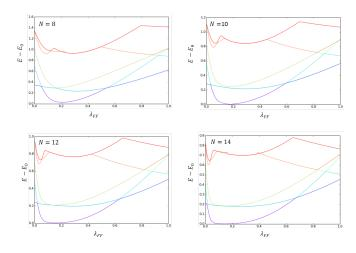


Figure 7. The transition towards protected doublet phase and increased degeneracy is shown as a function of the strength of non-local interactions λ_{FF} for different chain lengths. The plots show energy differences $(E - E_0)$ between the nth level denoted E (plotted for levels $E = E_n$, n = 1; 2; 3; 4; 5) and the lowest energy level E_0 with parameters $\mu = 0, t = 1, \Delta = 0$ as a function of the interaction strength λ_{FF} . The range of the parameter λ_{FF} where strong degeneracy and protected phase exist is seen to increase with the length of the chain N.

In fig. 8 the spectrum is shown as a function of the anisotropy parameter Δ and when compared to fig. 2 that even the incremental increase from N = 8 to N = 10 has a strong effect of strengthening the degeneracy.

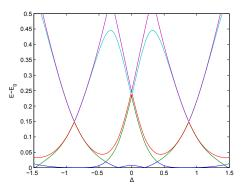


Figure 8. The transition towards the protected doublet phase shown as a function of the anisotropy parameter Δ . The difference between the nth lowest energy level, E, (for n = 1; 2; 3; 4; 5) and the lowest energy level E0 for an N = 10 spin-chain with $\mu = 0, t = 1, \lambda_{FF} = 0.15$.

Appendix E: Required extent of the interaction

Realistic interaction potentials often have an effective range and a gradual decay and it is instructive to check the influence of interaction range on the extent of the protected states phase. For example, the results of choosing an exponentially decaying potential are shown in Fig. 9. We observe that a significant extent of the interaction, measured in sites is required in order to observe the protected state but it does not need to cover the whole chain. We have checked other models of algebraic decay and we find similar results.

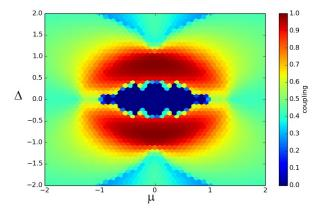


Figure 9. Using soft potential instead of a global all-to-all interaction indicates that while the range of the interaction needs to be long in order to find the protected states it can have an effective range and different functional forms. Here the potential is chosen to be exponential in the distance between sites $\lambda \exp(-\eta |i - j|)$ with $\lambda = 0.21$, an exponent of $\eta = 0.1$ and chain length N = 8.

Appendix F: Resilience against disorder

In realistic physical systems we expect a certain variation in the local Hamiltonian parameters μ , t and λ . Since inside the protected phase there is a gap between the degenerate ground states and the first excited state we expect that small variations will not destroy the protection against external fields at least within some finite region.

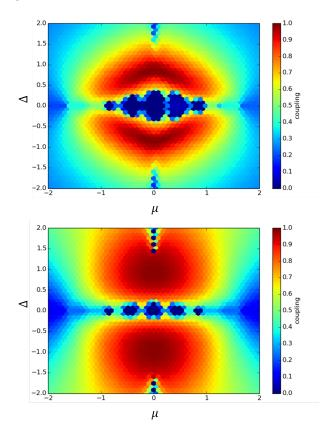


Figure 10. Examples of the influence of disorder in the parameters μ and t on the region of protection in parameter space. In the upper panel a case with specific realisation of disorder (10% variation) in μ is shown and in the lower panel the disorder is in the coupling parameter t.

- ¹ E. Dennis, A. Kitaev, A. Landahl, and J. Preskill, J. Math. Phys. **43**, 4452 (2002).
- ² C. Nayak, S. H. Simon, A. Stern, M. Freedman, and S. D. Sarma, Rev. Mod. Phys. **80**, 1083 (2008).
- ³ A. Y. Kitaev, Phys. Usp. **44**, 131 (2001).
- ⁴ T. Schultz, D. Mattis, and E. Lieb, Rev. Mod. Phys. 36, 856 (1964).
- ⁵ M. Greiter, V. Schnells, and R. Thomale, Ann. Phys. **351**, 1026 (2014).
- ⁶ J. You, Z. Wang, W. Zhang, and F. Nori, Sci. Rep. 4 (2014).
- ⁷ L. Levitov, T. Orlando, J. Majer, and J. Mooij, arXiv

cond-mat/0108266 (2001).

- ⁸ F. L. Pedrocchi, S. Chesi, S. Gangadharaiah, and D. Loss, Phys. Rev. B 86, 205412 (2012).
- ⁹ E. Kapit, J. T. Chalker, and S. H. Simon, Phys. Rev. A 91, 062324 (2015).
- ¹⁰ P. Milman, W. Maineult, S. Guibal, L. Guidoni, B. Douçot, L. Ioffe, and T. Coudreau, Phys. Rev. Lett. **99**, 020503 (2007).
- ¹¹ S. Van der Ploeg, A. Izmalkov, A. M. van den Brink, U. Hübner, M. Grajcar, E. Il Ichev, H.-G. Meyer, and A. Zagoskin, Phys. Rev. Lett. **98**, 057004 (2007).
- ¹² T. Hime, P. Reichardt, B. Plourde, T. Robertson, C.-E.

In figs. 10 and 11 we show an example of this. In fig. 10 a specific random realisation of the Hamiltonian parameters is chosen where either μ or t is varied to an extent of $\pm 10\%$ and the protected region is plotted. We see that even in the presence of such significant disorder there are region of protection. In fig. 11 the resilience of the degeneracy is tested and since perturbations will lift it when these are of the order of the spectral gap a variation of $\pm 5\%$ of the gap of N = 8 is chosen. It can be seen that the degeneracy and gap remain resilient at this finite level of disorder.

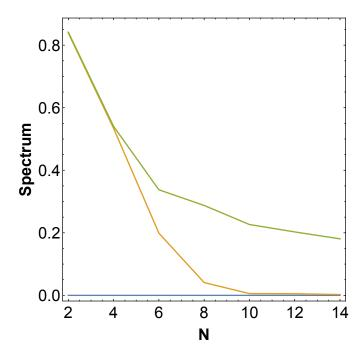


Figure 11. The energies of the lowest three states as a function of chain size N. Here the disorder is in the parameter μ with a strength of 5% of the gap at N = 8. The ground states are essentially remaining quasi-degenerate and the gap to the first excited state is maintained showing some finite tolerance to imperfections.

Wu, A. Ustinov, and J. Clarke, Science **314**, 1427 (2006).

- ¹³ A. Niskanen, K. Harrabi, F. Yoshihara, Y. Nakamura, S. Lloyd, and J. Tsai, Science **316**, 723 (2007).
- ¹⁴ D. C. McKay, R. Naik, P. Reinhold, L. S. Bishop, and D. I. Schuster, Phys. Rev. Lett. **114**, 080501 (2015).
- ¹⁵ Y. Chen, C. Neill, P. Roushan, N. Leung, M. Fang, R. Barends, J. Kelly, B. Campbell, Z. Chen, B. Chiaro, A. Dunsworth, E. Jeffrey, A. Megrant, J. Y. Mutus, P. J. J. O'Malley, C. M. Quintana, D. Sank, A. Vainsencher, J. Wenner, T. C. White, M. R. Geller, A. N. Cleland, and J. M. Martinis, Phys. Rev. Lett. **113**, 220502 (2014).
- ¹⁶ L. DiCarlo, M. Reed, L. Sun, B. Johnson, J. Chow, J. Gambetta, L. Frunzio, S. Girvin, M. Devoret, and R. Schoelkopf, Nature **467**, 574 (2010).
- ¹⁷ S. Hacohen-Gourgy, V. V. Ramasesh, C. De Grandi, I. Siddiqi, and S. M. Girvin, Phys. Rev. Lett. **115**, 240501 (2015).
- ¹⁸ Y. Salathé, M. Mondal, M. Oppliger, J. Heinsoo, P. Kurpiers, A. Potočnik, A. Mezzacapo, U. Las Heras, L. Lamata, E. Solano, S. Filipp, and A. Wallraff, Phys. Rev. X 5, 021027 (2015).

- ¹⁹ U. L. Heras, A. Mezzacapo, L. Lamata, S. Filipp, A. Wallraff, and E. Solano, Phys. Rev. Lett. **112**, 200501 (2014).
- ²⁰ L. L. R. Barends, A. Shabani, J. Kelly, A. Mezzacapo, U. L. Heras, R. Babbush, A. G. Fowler, B. Campbell, Y. Chen, Z. Chen, B. Chiaro, A. Dunsworth, E. Jeffrey, E. Lucero, A. Megrant, J. Y. Mutus, M. Neeley, C. Neill, P. J. J. O'Malley, C. Quintana, P. Roushan, D. Sank, A. Vainsencher, J. Wenner, T. C. White, E. Solano, H. Neven, and J. M. Martinis, arXiv:1511.03316 (2015).
- ²¹ E. Kapit, Phys. Rev. A **92**, 012302 (2015).
- ²² K. Kim, M.-S. Chang, S. Korenblit, R. Islam, E. E. Edwards, J. K. Freericks, G.-D. Lin, L.-M. Duan, and C. Monroe, Nature **465**, 590 (2010).
- ²³ A. Blais, R.-S. Huang, A. Wallraff, S. M. Girvin, and R. J. Schoelkopf, Phys. Rev. A 69 (2004).
- ²⁴ S.-B. Zheng and G.-C. Guo, Phys. Rev. Lett. 85, 2392 (2000).
- ²⁵ S. Furukawa, M. Sato, S. Onoda, and A. Furusaki, Phys. Rev. B 86, 094417 (2012), arXiv:1207.1059 [cond-mat.strel].
- ²⁶ Central site pertrurbations do couple the ground states however this coupling diminishes with the chain length and vanishes altogether for the case of periodic boundary conditions.
- ²⁷ C. K. Majumdar and D. K. Ghosh, Journal of Mathematical Physics **10**, 1388 (1969).
- ²⁸ E. Majorana, Nuovo Cimento **14**, 171 (1937).
- ²⁹ S. D. Sarma, M. Freedman, and C. Nayak, arXiv:1501.02813 (2015).
- ³⁰ N. Read and D. Green, Phys. Rev. B **61**, 10267 (2000).
- ³¹ L. Fu and C. L. Kane, Phys. Rev. Lett. **100**, 096407 (2008).
- ³² J. D. Sau, R. M. Lutchyn, S. Tewari, and S. D. Sarma, Phys. Rev. Lett. **104**, 040502 (2010).
- ³³ Y. Oreg, G. Refael, and F. von Oppen, Phys. Rev. Lett. 105, 177002 (2010).
- ³⁴ E. Ginossar and E. Grosfeld, Nat. Commun. 5 (2014).
- ³⁵ E. Ginossar, K. Yavilberg, and E. Grosfeld, Phys. Rev. B 92, 075143 (2015).
- ³⁶ V. Mourik, K. Zuo, S. Frolov, S. Plissard, E. Bakkers, and L. Kouwenhoven, Science **336**, 1003 (2012).
- ³⁷ S. Nadj-Perge, I. K. Drozdov, J. Li, H. Chen, S. Jeon, J. Seo, A. H. MacDonald, B. A. Bernevig, and A. Yazdani, Science **346**, 602 (2014).
- ³⁸ S.-H. Ho, S.-P. Chao, C.-H. Chou, and F.-L. Lin, New J. Phys. 16, 113062 (2014).
 ³⁹ C. Liller in a Contract of Contract of Contract on Contra
- ³⁹ G. Goldstein and C. Chamon, Phys. Rev. B 84, 205109 (2011).
- ⁴⁰ M. J. Schmidt, D. Rainis, and D. Loss, Phys. Rev. B 86, 085414 (2012).
- ⁴¹ D. Rainis and D. Loss, Phys. Rev. B **85**, 174533 (2012).
- ⁴² H. Ng, Sci. Rep. **5**, 12530 (2014).