Committed activists and the reshaping of status-quo social consensus

Dina Mistry,¹ Qian Zhang,¹ Nicola Perra,¹ and Andrea Baronchelli²

¹Laboratory for the Modeling of Biological and Socio-technical Systems, Northeastern University, Boston MA 02115 USA

²Department of Mathematics, City University London, London EC1V 0HB, UK

The role of committed minorities in shaping public opinion has been recently addressed with the help of multi-agent models. However, previous studies focused on homogeneous populations where zealots stand out only for their stubbornness. Here, we consider the more general case in which individuals are characterized by different propensities to communicate. In particular, we correlate commitment with a higher tendency to push an opinion, acknowledging the fact that individuals with unwavering dedication to a cause are also more active in their attempts to promote their message. We show that these *activists* are not only more efficient in spreading their message but that their efforts require an order of magnitude fewer individuals than a randomly selected committed minority to bring the population over to a new consensus. Finally, we address the role of communities, showing that partisan divisions in the society can make it harder for committed individuals to flip the status-quo social consensus.

INTRODUCTION

Social change is often produced by committed groups that challenge the status-quo [1, 2]. Sometimes the transformation is significant, and the new social order is a-posteriori considered an improvement over the old regime. Examples include universal suffrage [3], the abolition of the transatlantic slave trade, and racial desegregation in the public sphere^[4]. More often, the change consists of the emergence of a new social consensus on opinions and behaviors that do not seem to be better than the ones they replaced. A prominent example concerns shifts in the adoption of social conventions, which by definition are arbitrary behaviors or rules of action [5]. This is the case of the constant renewal of current day slang [6], cultural fads, and fashion [7]. In both cases, the reshaping of consensus can be extremely fast, and the coexistence between supporters of the old and new status-quo short-lived.

A natural question concerns the dynamics leading a minority opinion backed by committed supporters to become dominant. Insight into this problem was recently obtained by theoretical work and multi-agent modeling [8–15]. In particular, refs [8–10] introduced commitment in the context of the Naming Game model of convention formation [16, 17], which has recently been shown to reproduce accurately experimental results on the spontaneous emergence of conventions [18]. The model allows agents to hold more than one opinion at the same time, and thus describes 'undecided' or 'neutral' agents naturally. In the model [16], agents interact in pairs, chosen uniformly at random; one of them playing as speaker and the other as hearer, or listener. The speaker randomly selects one of her opinions and transmits it to the hearer. If the hearer holds it in her list, then both speaker and listener retain only that opinion. Otherwise, the listener adds the opinion to her inventory. Thus, when the number of opinions is constrained to two, agents can be divided into three groups, namely those who hold opinion A, those who hold opinion B and those who hold both opinions, AB [19]. A committed minority of individuals that only retain and propagate one opinion can easily flip a majority of individuals initially holding the other opinion provided that its size exceeds a critical value $p_c \simeq 10\%$ [8, 9]. Interestingly, this value that holds also for the general Naming Game case of O(N) opinions in the system [20] and for a different model on interdependent networks [21].

However, previous studies did not consider that committed individuals are not only less prone to abandon the opinion they have, but they are usually also more *active* in trying to convince other people [22–24]. Activitydriven networks appear particularly suitable to take these *activists* into account, as they attach to each node an variable, called "activity", that describe the propensity of the node to establish new connections at a given time [25]. Committed activists are then easily described by assigning a large value of activity to them. It is important to notice that in the classic Naming Game each node is selected uniformly at random, a scenario that corresponds to a homogenous distribution of activity.

In this paper, we consider the Naming Game model with committed activists on activity driven networks. To this end, we first study a variant of the Naming Game in which only the listeners update their opinion post interaction [26]. The listener only model allows us to separate the role of speaker and listener, which is useful in activity driven networks where multiple nodes can be speakers at the same time. This variant of the model has never been studied in presence of committed minorities. Consequently, in this first stage we consider a system characterized by homogenous activity. We show that the threshold of the minimal required committed minority p_c for the listener only variant is around 7% of the population, i.e. smaller than the $\simeq 10\%$ obtained when both agents negotiate their position [8, 9]. Then, we extend our analysis considering a population of agents described by an heterogeneous distribution of activity. If the activity of the individuals is not correlated to their role (i.e., to be committed or not), the threshold p_c turns out to

be the same as found in previous case where each node is selected uniformly at random. Interestingly, we show that a much smaller minority can quickly influence the whole system when committed individuals are more active than the rest of the population. Finally, we consider how a polarized social network, where individuals thinking alike tend to be more connected with each other than to individuals retaining a different opinion, can hinder the effectiveness of a committed minority [8, 27].

RESULTS

The microscopic rules of the Naming Game (NG) model are simple [16]. At every time step two agents are selected to interact uniformly at random, one as a speaker and the other as a listener. The speaker randomly selects one of her opinions and shares it with the listener. If the listener has the opinion in her inventory, then both agents retain that opinion and forget all others. If not, the listener adds the opinion to her inventory. This process repeats until all agents agree upon one opinion and only that opinion. Agents begin the game with no prior knowledge of any opinions and new opinions are created by speakers who have none to share.

Here, we will focus on the case where only 2 opinions are possible [19], also known as the binary NG[9, 26]. Thus agents belong to one of three possible groups; those with opinion A, n_A , those with opinion B, n_B , or those with both A and B, n_{AB} . With A as the opinion of the committed minority, the group holding opinion A can be further split into two; those who can be influenced and persuaded to adopt opinion B, n_A , and zealots committed to opinion A, p.

In the NG, and also in previous studies with committed individuals, both speakers and listeners negotiate their opinion state for each interaction. In this paper, we will focus on the listener only or hearer only NG a variant where only the listener updates their opinion after an interaction, which yields the same scaling of convergence time with population size N as observed in the usual NG [26].

With our interests lying in the study of collective opinion flipping, we consider the case in which only the committed minority know of the new convention (A) at the beginning, while everyone agrees on the old convention (B). Previous studies of the NG with committed minorities considered this scenario resulting in a critical size of the committed minority $p_c \simeq 10\%$ [8, 9]. In the hearer only NG variant (hereafter referred to as the NG) we find the critical size becomes smaller with $p_c \simeq 7\%$. This result is derived from a fixed point stability analysis of the mean field rate equations for the densities of agents in the separate states A and B, as detailed below.

Speaker	Listener	Listener
	before interaction	after interaction
A, A_c	A, AB	A
	B	AB
	A_c	A_c
В	A	AB
	B,AB	B
	A_c	A_c
$AB \xrightarrow{A}$	A, AB	A
	B	AB
	A_c	A_c
$AB \xrightarrow{B}$	A	AB
	B,AB	B
	A_c	A_c

TABLE I. Interaction outcomes for different speaker-listener pairs in the 2 state (hearer only) NG. For speakers in the state AB there are two possible opinions to share indicated by the arrow.

Committed minority threshold for the Hearer-Only Naming Game

With the density of committed agents fixed to p and all agents having a priori knowledge of at least one opinion, the fraction of the population knowing A and B is given by $n_{AB} = 1 - n_A - n_B - p$.

The mean field rate equations of the states are then easily obtained by considering the possible interactions listed in Table I. They read:

$$\dot{n_A} = -n_A n_B + \frac{1}{2} n_A n_{AB} + \frac{1}{2} n_{AB}^2 + p n_{AB} \qquad (1)$$

$$\dot{n_B} = -n_A n_B + \frac{1}{2} n_B n_{AB} + \frac{1}{2} n_{AB}^2 - p n_B \qquad (2)$$

The terms on the right of (1) describe the number of agents leaving and joining the state n_A according to different interaction pairs. In particular, the first considers individuals who leave n_A after hearing from a speaker with only B in their memory. The second is a combined term describing those who join n_A from n_{AB} after hearing from a speaker with only A in their memory and those who leave n_A after hearing B from a speaker with A and B, where both have equal probability to be transmitted. The terms on the right of (2) are similar but describing the number of agents leaving and joining state n_B .

Following the analysis of Xie, et al [9], we determine the conditions of existence for the fixed points of the above mean field rate equations. Simplifying our notation by replacing n_A with x and n_B with y, we get the following:

$$\dot{x} = -xy + \frac{1}{2}x(1 - x - y - p) + \frac{1}{2}(1 - x - y - p)^2 \qquad (3)$$
$$+ p(1 - x - y - p)$$
$$\dot{y} = -xy + \frac{1}{2}y(1 - x - y - p) + \frac{1}{2}(1 - x - y - p)^2 - py$$
$$(4)$$

The fixed points of this system correspond to (x,y) points which satisfy $\dot{x} = \dot{y} = 0$, giving us:

$$x = \frac{(1-y)^2 - p^2}{1+y+p} \tag{5}$$

$$y = \frac{(1 - x - p)^2}{1 + x + p} \tag{6}$$

With (3) substituted into (4) we get:

$$2y(1+y+p)\left(3y^2+4(p-1)y+(p+1)^2\right) = 0 \qquad (7)$$

The fixed point values of y, y*, are given by solutions of this expression.

Neglecting trivial solutions, the third factor in (7) gives one or two additional fixed points depending on the parameter p:

$$y^* = \frac{-2(p-1) \pm \sqrt{p^2 - 14p + 1}}{3} \tag{8}$$

The only physical solution gives $p_c = 7 - 4\sqrt{3} \approx 0.0718$. At p_c the additional fixed points afforded by (8) collapse to a single point to give the fixed state $(n_A, n_B) = (0.0829, 0.6188)$, a saddle point which splits off into two fixed points for $0 \le p \le p_c$. The existence of fixed points where $y \ne 0$ indicates the possibility of stable states for the population in which opinion *B* persists and convergence is never met. Then p_c also represents a critical threshold around which convergence time T_{conv} diverges (see Figure 1).

Figure 1 shows that as $p \to p_c$, average convergence time begins to diverge in simulations of the NG for a population of 10^4 agents. At minimum then ~ 7% of the population must be committed to opinion A in order to strike an effective mutiny against the prevailing opinion B.

Committed minorities in heterogeneous populations

Thus far we have considered the NG in homogeneous populations, where all individuals have the same probability of speaking. However, real life social networks are comprised of individuals heterogeneous in their tendency to connect and communicate. To take this into account, we consider activity-driven networks[25, 28, 29],

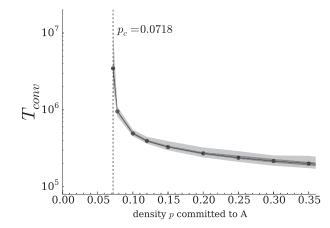


FIG. 1. Numerical results for convergence time T_{conv} in the binary NG with a randomly selected committed minority for a population of $N = 10^4$ agents. Only two opinions are possible: A or B, with a state of consensus reached when everyone knows only opinion A. Committed agents begin with knowledge of A and introduce this new opinion to the rest of the population who initially know opinion B. The median of 100 simulations show that convergence time diverges at the analytically derived critical threshold of $p_c \approx 0.0718$. The 95% and 50% confidence intervals are shown shaded in dark and light grey.

in which nodes are assigned an activity rate a which describes their propensity to communicate. At the start of each time step t nodes activate with a probability $a\Delta t$ and connect to m random neighbours, where Δt is the duration of the step. At the next time step $t + \Delta t$ all links are broken and the network is built anew. For our model we only consider the case where *active* nodes connect to *inactive* nodes. Activity rates are values in the interval $(\epsilon, 1)$, where $\epsilon \ll 1$, and are given according to a probability distribution function P(a). For a wide set of large datasets describing social interactions the function P(a) is shown to be a power law function of a such that $P(a) \propto a^{-\gamma}$ [25, 28, 30]. This results in a heavy-tailed activity distribution with a lower activity cut-off ϵ . We will use with this functional form for P(a) to produce populations with wide varying rates of activity from which we will select our *activists*, where $\gamma = 2.5$, $\epsilon = 10^{-3}$, and each active agent connects to m = 1 inactive neighbors per time step $\Delta t = 1$.

We now consider the NG on these time varying networks where speakers are active nodes and listeners are their *m* inactive neighbours. In this setting, listeners update their opinion at the end of the time step. After all speakers have communicated each listener will retain the mode of their opinions. However, nodes have a probability $\propto N^{-2}$ of being a listener for *s* speakers during a given time step, so that in large populations listeners typically receive only one opinion in a given time step.

To determine the critical threshold p_c it is convenient to write down equations for each activity rate or class *a*. Thus, n_y^a represents the fraction of population whose activity is *a* which holds opinion *y*, and p^a is the fraction of committed individuals with activity a. The rate equations for the density of states A and B at each class a are:

$$\dot{n_A^{a}} = -n_A^{a} \sum_{a'} n_B^{a'} a' + n_{AB}^{a} \sum_{a'} n_A^{a'} a' - \frac{1}{2} n_A^{a} \sum_{a'} n_{AB}^{a'} a' + \frac{1}{2} n_{AB}^{a} \sum_{a'} n_{AB}^{a'} a' + \frac{1}{2} n_{AB}^{a} \sum_{a'} n_{AB}^{a'} a' + n_{AB}^{a} \sum_{a'} p^{a'} a'$$
(9)

$$\dot{n_B^a} = -n_B^a \sum_{a'} n_A^{a'} a' + n_{AB}^a \sum_{a'} n_B^{a'} a' - \frac{1}{2} n_B^a \sum_{a'} n_{AB}^{a'} a' + \frac{1}{2} n_{AB}^a \sum_{a'} n_{AB}^{a'} a' - n_B^a \sum_{a'} p^{a'} a'$$
(10)

where each summation is an average over all activity classes for speakers in different states. For each term in the above the left side describes the state of the listener in class a, the right side is the average speaker communicating with them who can cause them to change their position, while the factor in front is the probability for this change. We can simplify these equations with the use of the following notation: $n_A = x$, $n_B = y$, $n_{AB} = z = 1 - x - y - p$, $\tilde{X} = \sum_a n_A^a a$, $\tilde{Y} = \sum_a n_B^a a$, $\tilde{Z} = \sum_a n_{AB}^a a$.

Summing (9) and (10) over all classes of a then gives us the full rate equations:

$$\dot{x} = -x\widetilde{Y} + z\widetilde{X} - \frac{1}{2}x\widetilde{Z} + \frac{1}{2}z\widetilde{Z} + zp\langle a \rangle \qquad (11)$$

$$\dot{y} = -y\widetilde{X} + z\widetilde{Y} - \frac{1}{2}y\widetilde{Z} + \frac{1}{2}z\widetilde{Z} - yp\langle a\rangle \qquad (12)$$

where $\sum_{a} p^{a}a = p\langle a \rangle$. This comes from committed agents being randomly distributed among activity classes resulting in p^{a} being proportional to the probability of agent having activity class a, thus $p^{a} = pP(a)$ so that when summed over all classes the total density of committed agents is p.

With some consideration on the definition for z (see Methods: Activity driven networks), we find that $\widetilde{Z} = \langle a \rangle - \widetilde{X} - \widetilde{Y} - p \langle a \rangle$. We note the existence of solutions for x and y relies only on the existence of valid solutions for \widetilde{X} and \widetilde{Y} . Three steady state solutions are found for \widetilde{X} and \widetilde{Y} through a fixed point stability analysis of their rate equations (Appendix: Activity-driven networks). Adopting the same line of reasoning seen for homogeneously mixing populations, we find $p_c = 7 - 4\sqrt{3}$.

This is the same critical threshold for p_c obtained for the case of a homogeneous activity distribution, and numerical simulations support this result, once time is rescaled so as to take into account multiple speakers at each time step rather than a single speaker (I_{conv} now instead of T_{conv} for the number of interactions needed to reach convergence; see Figure 2). Thus, the introduction of varying rates of communication through activity driven networks has no effect on p_c when our committed minority is selected at random while I_{conv} increases by less than two orders of magnitude near p_c .

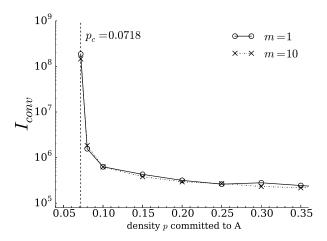


FIG. 2. (Top) Average number of interactions required to reach convergence I_{conv} vs p in the NG in activity driven networks for a population of $N = 10^4$ agents for 100 simulations. I_{conv} diverges at the same p_c for random committed minorities as in systems with homogenous activity distributions (Figure 1). (Bottom) Activists (commitment correlated with high probability to speak) on the other hand show considerable advantage in needing fewer interactions to reach consensus and a numerical threshold of $p_c \approx 2 \times 10^{-3}$, agreeing well with the analytically derived $p_c \approx 1 \times 10^{-3}$.

From Figure 3 we see that increasing the number of neighbors m speakers communicate with at each step by an order of magnitude also has no effect on p_c nor I_{conv} with committed agents selected at random.

Activists

Individuals committed to a cause are not only less likely to leave their position but are also far more active in recruiting others for their cause [22–24]. To describe the presence of activists, we select the committed minority to be the most active agents in the population, thus correlating the agent's activity rate a with commitment. These activists will communicate the most often in our population and have many more opportunities to share their message. Concretely, activists are now chosen to be the Np agents with the highest activity rates a. This results in a different definition of a committed agent of activity class a. Only a range of high activity classes are now selected according to $p^a \propto P(a)$, while $p^a = 0$ holds for the rest of the population since by definition no activist comes from a low activity class. Hence,

$$p^{a} = \begin{cases} P(a) & a_{c} \leq a \leq 1\\ 0 & a < a_{c}p \end{cases}$$
(13)

where a_c is the lower limit of activity classes for activists defined from the integral:

$$p = \int_{a_c}^{1} P(a)da, \qquad (14)$$

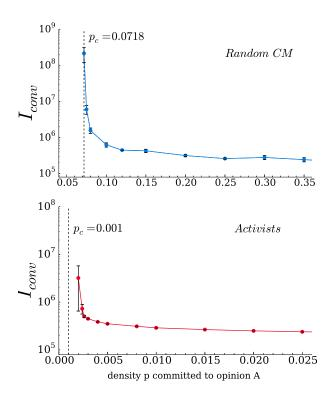


FIG. 3. Comparison of average number of interactions required to reach convergence I_{conv} vs p in the NG in activity driven networks with $N = 10^4$ agents for m = 1 and 10 listeners per speaker per time step. I_{conv} and the critical threshold p_c remains the same despite a tenfold increase in communication per step. Error bars are not visible at the scale of the plot.

as the integral of all activists of the higher activity classes must equal the total density of activists p in the population. The lower limit of activity classes for activists is:

$$a_c = \left(1 - p(1 - \epsilon^{-\gamma + 1})\right)^{\frac{1}{-\gamma + 1}}$$
(15)

The rate equations (11) and (12) need to be modified accordingly, resulting in

$$\sum_{a} p^{a}a = \int_{a_{c}}^{1} P(a)ada = \left(\frac{-\gamma+1}{-\gamma+2}\right) \left(\frac{1-a_{c}^{-\gamma+2}}{1-\epsilon^{-\gamma+1}}\right)$$
(16)

We will refer to this term as $\langle a_c \rangle$; it is the average activity of activists. Using this \widetilde{Z} becomes:

$$\widetilde{Z} = \langle a \rangle - \widetilde{X} - \widetilde{Y} - \langle a_c \rangle \tag{17}$$

and the rate equations for \widetilde{X} and \widetilde{Y} become:

$$\dot{\widetilde{X}} = -\widetilde{X}\widetilde{Y} + \frac{1}{2}\widetilde{X}\widetilde{Z} + \frac{1}{2}\widetilde{Z}^2 + \widetilde{Z}\langle a_c \rangle$$
(18)

$$\dot{\widetilde{Y}} = -\widetilde{X}\widetilde{Y} + \frac{1}{2}\widetilde{Y}\widetilde{Z} + \frac{1}{2}\widetilde{Z}^2 - \widetilde{Y}\langle a_c \rangle$$
(19)

Real solutions for \tilde{X} and \tilde{Y} yield the value $p_c \approx 1.0 \times 10^{-3}$ for the critical threshold. Below $p_c \approx 1.0 \times 10^{-3}$ then we can expect to find stable states for the population where opinion *B* never dies out and convergence is never reached. Figure 2 shows that numerical simulations for the case of *activists* agree well this theoretical prediction. Convergence occurs for a significantly lower range of *p* compared to a random committed minority where $p_c \approx 0.0718$. The number of interactions needed to reach convergence with activists begins to diverge around $p \approx 2 \times 10^{-3}$.

Community structure

In the real world, the effectiveness of activism might be hindered by the tendency of individuals to communicate preferentially with like-minded peers [31, 32]. To investigate this point, we consider the simple case of two weakly connected communities by examining the network of online political blogs analysed in Adamic and Glance's work on the polarized political blogosphere two months before the 2004 U.S. Presidential Election [27], which shows two distinct communities: Democratic and Republican leaning blogs.

The original dataset constructs a directed network so we will focus on the greatest weakly connected component which contains 1222 blogs and 19089 links out of the total 1490 blogs and 19090 links and use an undirected representation of this network. The remaining network is split nearly into two equal sized communities: 586 liberal blogs and 636 conservative blogs. The two community structure of this network then provides a natural division for knowledge of the two opinions in the binary NG with one community being the source for the new social convention. For this network then we will focus on two scenarios of the NG:

- 1. In the first scenario agents begin with knowledge of opinion A or B dependent on the community they are a part of, with a select group from the first community committed to A;
- 2. In the second scenario everyone knows opinion B except for the group committed to A in the first community.

The activity is defined as the propensity of each node to engage in social interactions. For each node *i*, it is proportional to the ratio between the number of interactions involving the node and the total number of interactions in the system. Formally, the activity is then $a_i = \eta \frac{s_i}{\sum_i s_j}$

where s_i is the strength of *i*, i.e. total number of interaction of i, and η is a rescaling factor. In the dataset we consider here, we have information just about the number different peers, the degree k_i , in contact with *i*. For this reason, we generate the activity rates from the real data considering the normalized degree for individual blogs or agents in the network $a_i = \eta \frac{k_i}{\sum_i k_i}$. At each time step active agents connect to an inactive neighbor chosen among those for which they have an existing link to in the original dataset. This preserves the community structure, allows for an activity-driven creation of links in the network and produces a ranking of agents by which we can select *activists*. In contrast to the activity driven networks previously considered, where the distribution of activity rates were given by a power law with exponent $\gamma = 2.5$, this political blogosphere network exhibits a power law distribution of normalized degrees with $\gamma \approx 1.465$. We use $\eta = 50$ to raise the activities so that the number of active agents per time step in this network is at least 1.

Figure 4 shows the results of the NG played out in this community structured network in comparison to a random rewiring of the network (shown in the inset) in the first scenario detailed above. Agents begin with knowledge of opinion A or B depending on the community they are a part of and we select a group within community A to be committed. I_{conv} is now the number of interactions required to get 95% or more of the network to hold only opinion A. We lower the conditions for convergence from 100% of the network holding only opinion A to 95% to guarantee a faster yet accurate estimation of the threshold.

Rewired networks are obtained by reshuffling the end points of the links, which destroys the community structure without altering the degree, and therefore activity, of each blog. The comparison of the results obtained in the real network against those obtained in the rewired network is crucial to highlight and isolate the effects of the community structure. Numerical results, shown in Figure 4, indicate that once again *activists* demonstrate a considerable advantage over a randomly selected committed minority in both the original two community network $(p_{ca} = 0.04 \text{ vs } p_{cr} = 0.15, \text{ thresholds for activists and})$ randomly selected committed minority, respectively) and the rewired network shown in the inset $(p_{ca} = 4.0 \times 10^{-3})$ vs $p_{cr} = 0.05$; 62 blogs vs 5 blogs) with activists needing a significantly smaller minimal committed group to convince the rest of the population to their position.

Figure 5 shows the results of the NG in the second scenario. All agents begin with knowledge of opinion B except for a small segment of the population in one community who introduce opinion A and remain committed to their cause. This scenario is similar to the initial configuration we previously considered for activists in activity-driven networks. Again I_{conv} is the number of interactions required to get 95% or more of the network to hold only opinion A. Here activists show the same advantage over a random committed minority, needing

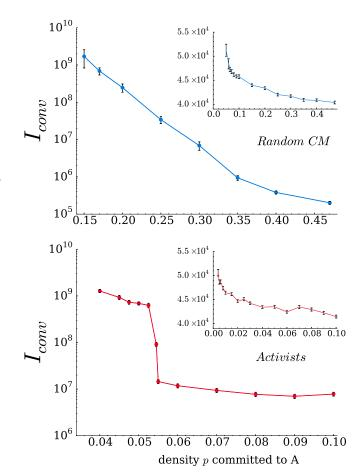


FIG. 4. I_{conv} in the NG on a real network of N = 1222 agents containing two weakly connected communities vs a random rewiring of the network. Agents begin with knowledge of opinion A or Bdependent upon the community they are originally a part of with a select group in community A remaining committed to A. I_{conv} is the number of interactions at which 95% or more of the network agrees upon opinion A. In both the original community based network and the rewired network *activists* show considerable advantage over randomly selected committed minorities, shown in the insets, in needing fewer committed agents.

a smaller minimal committed group in both the original network ($p_{ca} = 0.05$ vs $p_{cr} = 0.15$) and the rewired network ($p_{ca} = 9 \times 10^{-3}$ vs $p_{cr} = 0.088$).

Finally, Figures 4 and 5 also show that the original network (main panels) requires a larger minimal committed group to persuade the rest of the population to their position than the rewired networks (insets). Thus, community structures present in the network inhibit the spreading of opinion A and hinder the effectiveness of committed agents. Even activists in the community structured network need a larger minimum a size of the network (at least $\sim 4\%$) to spread their message, an order of magnitude higher than required in the rewired network for the first scenario.

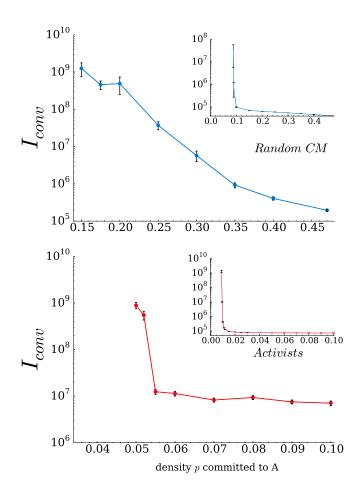


FIG. 5. I_{conv} in the NG on a real network of N = 1222 agents containing two weakly connected communities vs a random rewiring of the network. All agents begin with knowledge of opinion B, regardless of their original community membership except for a select group in community A who remain committed to A. I_{conv} is the number of interactions at which 95% or more of the network agrees upon opinion A. In both the original community based network and the rewired network *activists* show considerable advantage over randomly selected committed minorities, shown in the insets, in needing fewer committed agents.

DISCUSSION

We investigated the role of committed individuals in the Naming Game model on activity-driven networks. First, we considered a variant of the Naming Game, in which only the listeners update their opinion, considering a homogenous distribution of activity. Interestingly, we found the critical threshold p_c , defining the minimal fraction of committed individuals needed for a fast opinion flipping of the majority, to be smaller than the same value obtained when both agents negotiate their positions. Then we considered the presence of heterogeneous activity patterns in the propensity to communicate. Surprisingly, we found that this characteristic, observed in many networks, does not alter the critical threshold p_c . Furthermore, we considered the effects of activists by correlating activity, or propensity to speak, with commitment. We found that *activists* can reduce their numbers by two orders of magnitude compared to random committed agents and still persuade their peers to adopt their opinion or social convention. Finally, we considered the presence of communities in a real social network. We showed that communities inhibit the ability of committed agents to effectively spread their message and subsequently require larger committed groups to convince the rest of the population to join their position.

Taken together our results indicate that selecting strategically individuals for a given cause or social convention can greatly reduce the cost of associated campaigns in terms of the sheer number of individuals needed for its success. Recent results on the effects of social memory and the heterogeneity of social ties on spreading phenomena suggests that future work may benefit from including more realistic partner selection mechanisms to better reflect what observed in real social networks [28, 33–35]. We believe that our results may be of interest not only to better understand collective social behavior, but also to design more effective marketing campaigns in social networks.

METHODS

Activity-driven networks

To find a critical threshold for the NG in activity driven networks we need to find the conditions under which solutions for x and y exist. The rate equations for both tell us that their solutions rely on the existence of valid solutions for \widetilde{X} , \widetilde{Y} , and \widetilde{Z} . First we will consider our definition for $\widetilde{Z} = \sum_{a} z^{a}a$. To determine the existence of valid solutions for \widetilde{Z} we need an expression for z^{a} . The definition for z gives us a hint of how to define z^{a} : it is the density of agents with activity class a who are not in state in A or B:

$$z^{a} = \frac{N^{a}}{N} - x^{a} - y^{a} - p^{a}$$
(20)

The term N^a/N is simply the density of all agents with activity class a and with activity rates fixed a priori this term must also be fixed. On the other hand the probability of agents being in activity class a is given by the probability distribution function P(a), therefore $N^a/N = P(a)$. With this z^a and \tilde{Z} become:

$$z^{a} = P(a) - x^{a} - y^{a} - pP(a)$$
(21)

$$\widetilde{Z} = \sum_{a} z^{a} a = \left\langle a \right\rangle - \widetilde{X} - \widetilde{Y} - p \left\langle a \right\rangle$$
(22)

Now we see that the existence of solutions for x and y relies only on the existence of valid solutions for \widetilde{X} and \widetilde{Y} . The steady states for \widetilde{X} and \widetilde{Y} are found through a fixed point stability analysis of their rate equations.

These rate equations are obtained by multiplying (11) and (12) by a and then summing over all classes to yield:

$$\dot{\widetilde{X}} = -\widetilde{X}\widetilde{Y} + \frac{1}{2}\widetilde{X}\widetilde{Z} + \frac{1}{2}\widetilde{Z}^2 + \widetilde{Z}p\langle a\rangle$$
(23)

$$\dot{\widetilde{Y}} = -\widetilde{X}\widetilde{Y} + \frac{1}{2}\widetilde{Y}\widetilde{Z} + \frac{1}{2}\widetilde{Z}^2 - \widetilde{Y}p\langle a\rangle \qquad (24)$$

The steady state solutions for \widetilde{X} and \widetilde{Y} are then found to be:

$$(\widetilde{X}, \widetilde{Y}) = \begin{cases} a - ap, 0\\ \frac{a}{6} \left(1 - 7p - \sqrt{\delta}\right), \frac{a}{3} \left(2 - 2p + \sqrt{\delta}\right)\\ \frac{a}{6} \left(1 - 7p + \sqrt{\delta}\right), \frac{a}{3} \left(2 - 2p - \sqrt{\delta}\right)\\ \delta = 1 - 14p + p^2 \end{cases}$$
(25)

- [1] F. Harary, (1959).
- [2] C. Tilly, From mobilization to revolution (McGraw-Hill New York, 1978).
- [3] A. Przeworski and F. Limongi, The journal of economic perspectives, 51 (1993).
- [4] D. Chong, Collective action and the civil rights movement (University of Chicago Press, 1991).
- [5] D. Lewis, Convention: A philosophical study (Cambridge: Harvard University Press, 1969).
- [6] H. Wentworth and S. B. Flexner, (1967).
- [7] S. Bikhchandani, D. Hirshleifer, and I. Welch, Journal of political Economy, 992 (1992).
- [8] Q. Lu, G. Korniss, and B. K. Szymanski, Journal of Economic Interaction and Coordination 4, 221 (2009).
- [9] J. Xie, S. Sreenivasan, G. Korniss, W. Zhang, C. Lim, and B. K. Szymanski, Physical Review E 84, 011130 (2011).
- [10] S. A. Marvel, H. Hong, A. Papush, and S. H. Strogatz, Physical review letters 109, 118702 (2012).
- [11] S. Galam and F. Jacobs, Physica A 381, 366 (2007).
- [12] M. Mobilia, A. Petersen, and S. Redner, J. Stat. Mech. P08029 (2007).
- [13] E. Yildiz, D. Acemoglu, A. E. Ozdaglar, A. Saberi, and A. Scaglione, (2011).
- [14] M. Mobilia, Physical Review Letters. 91, 028701 (2003).
- [15] M. Mobilia and I. T. Georgiev, Physical Review Letters. 71, 046102 (2005).
- [16] A. Baronchelli, M. Felici, V. Loreto, E. Caglioti, and L. Steels, J. Stat. Mech. P06014 (2006).
- [17] L. Steels, Artificial life **2**, 319 (1995).
- [18] D. Centola and A. Baronchelli, Proceedings of the National Academy of Sciences **112**, 1989
- [19] A. Baronchelli, L. Dall'Asta, A. Barrat, and V. Loreto,

The first of these solutions represents the trivial case where the entire population begins in the state knowing only opinion A (consensus), whether they are committed or not since $\tilde{Y} = 0$ and thus y = 0.

The other two solutions lead to stable opinion states of the population with restrictions on the value of p. The first of these restrictions comes from the fact that opinion states must remain physical and thus the discriminant $\delta = 1 - 14p + p^2 \ge 0$. From this two limiting values of presult: $p_c = 7 \pm 4\sqrt{3}$, however only the lesser of these is valid as a value of p since p is a density and must be in the interval of (0, 1).

This is the same critical threshold for p_c obtained from the fixed point stability analysis of the NG on homogeneous or non-activity driven networks.

Phys. Rev. E 76, 051102 (2007).

- [20] A. Waagen, G. Verma, K. Chan, A. Swami, and R. D'Souza, Physical Review E 91, 022811 (2015).
- [21] A. Halu, K. Zhao, A. Baronchelli, and G. Bianconi, EPL (Europhysics Letters) 102, 16002 (2013).
- [22] J. Downton and P. Wehr, Journal of Peace Research 35, 531 (1998).
- [23] I. M. Young, Political theory, 670 (2001).
- [24] I. Botetzagias and W. van Schuur, Environment and Behavior, 0013916510393278 (2010).
- [25] N. Perra, B. Gonçalves, R. Pastor-Satorras, and A. Vespignani, Scientific reports 2 (2012).
- [26] A. Baronchelli, Physical Review E 83, 046103 (2011), 10.1103/PhysF
- [27] L. A. Adamic and N. Glance, in *Proceedings of the 3rd international workshop on Link discovery* (ACM, 2005) pp. 36–43.
- [28] M. Karsai, N. Perra, and A. Vespignani, Scientific Reports 4, 4001 (2014).
- [29] M. V. Tomasello, N. Perra, C. J. Tessone, M. Karsai, and F. Schweitzer, Scientific Reports 4 (2014).
- [30] B. Ribeiro, N. Perra, and A. Baronchelli, Scientific reports 3 (2013).
- [31] M. McPherson, L. Smith-Lovin, and J. M. Cook, Annual review of sociology, 415 (2001).
- [32] M. Conover, J. Ratkiewicz, M. Francisco, B. Gonçalves, F. Menczer, and A. Flammini, in *ICWSM* (2011).
- [33] M. Karsai, M. Kivelä, R. Pan, K. Kaski, J. Kertész, et al., Phys. Rev. E 83, 025102 (2010).
- [34] G. Miritello, E. Moro, and R. Lara, Physical Review E 83, 045102 (2011).
- [35] J.-P. Onnela, J. Saramäki, J. Hyvönen, G. Szabó,
- (2015). Lazer, K. Kaski, J. Kertész, and A.-L. Barabási, Proceedings of the National Academy of Sciences 104, 7332 (2007).